#### MODAL IDENTIFICATION EXPERIMENT

Presented by Raymond G. Kvaternik Spacecraft Dynamics Branch NASA Langley Research Center

#### ABSTRACT

The Modal Identification Experiment (MIE) is a proposed on-orbit experiment being developed by NASA's Office of Aeronautics and Space Technology wherein a series of vibration measurements would be made on various configurations of Space Station Freedom (SSF) during its on-orbit assembly phase. The experiment is to be conducted in conjunction with station reboost operations and consists of measuring the dynamic responses of the spacecraft produced by station-based attitude control system and reboost thrusters, recording and transmitting the data, and processing the data on the ground to identify the natural frequencies, damping factors, and shapes of significant vibratory modes. The experiment would likely be a part of the Space Station on-orbit verification.

Basic research objectives of MIE are to evaluate and improve methods for analytically modeling large space structures, to develop techniques for performing in-space modal testing, and to validate candidate techniques for in-space modal identification. From an engineering point of view, MIE will provide the first opportunity to obtain vibration data for the fully-assembled structure because SSF is too large and too flexible to be tested as a single unit on the ground. Such full-system data is essential for validating the analytical model of SSF which would be used in any engineering efforts associated with structural or control system changes that might be made to the station as missions and uses evolve over time.

Extensive analytical simulations of on-orbit tests, as well exploratory laboratory simulations using small-scale models, have been conducted in-house and under contract to develop a measurement plan and evaluate its potential performance. In particular, performance trade and parametric studies conducted as part of these simulations were used to resolve issues related to the number and location of the measurements, the type of excitation, data acquisition and data processing, effects of noise and nonlinearities, selection of target vibration modes, and the appropriate type of data analysis scheme.

The purpose of this talk is to provide an executive-summary-type overview of the modal identification experiment which has emerged from the conceptual design studies conducted to-date. Emphasis throughout is on those aspects of the experiment which should be of interest to those attending the subject utilization conference. The presentation begins with some preparatory remarks to provide background and motivation for the experiment, describe the experiment in general terms, and cite the specific technical objectives. This is followed by a summary of the major results of the conceptual design studies conducted to define the baseline experiment. The baseline experiment which has resulted from the studies is then described.

## MODAL IDENTIFICATION EXPERIMENT

Raymond G. Kvaternik NASA Langley Research Center Hampton, Virginia

Space Station Freedom Utilization Conference Huntsville, Alabama August 3-6, 1992

#### OUTLINE

- Introductory Remarks
- Experiment Definition Studies
- Baseline Experiment Design

, 2.4

• Summary and Concluding Remarks

PRESEDING PAGE BLANK NOT FILMED

#### **INTRODUCTORY REMARKS**

#### MOTIVATION

- Dynamic characteristics of spacecraft traditionally verified by ground vibration tests
- Emerging space structures (such as Space Station Freedom) too large/flexible to test as complete systems on ground
- Complete reliance on math models to verify dynamic behavior
- Math models must be validated to establish accuracy
- Vibration mode shapes for fully-assembled structure essential for validating/updating dynamic models
- Required data can only be obtained on-orbit

352

i

Ī

÷

- I I I MANAGARI I I

. . . . . . .

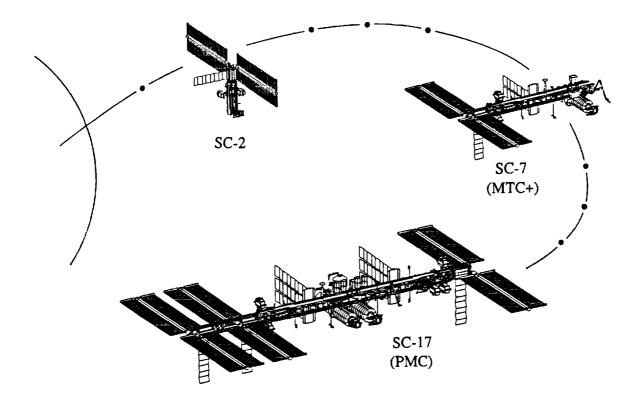
### BACKGROUND

- Modal Identification Experiment (MIE) utilizing Space Station Freedom (SSF) proposed in 1984
- Element of NASA's space technology program
  - Sponsor is Office of Aeronautics and Space Technology
  - Object is in-space research and technology
- Not element of Space Station program

### ESSENCE OF PROPOSED EXPERIMENT

- Collect vibration measurements on various configurations of SSF during its on-orbit assembly phase
- Conduct experiment in conjunction with station reboost operations
- Key Steps:
  - Excite structure
  - Measure dynamic responses
  - Record and transmit data
  - Apply system identification techniques to data
- Identify significant vibratory modes

#### ON-ORBIT ASSEMBLY OF SPACE STATION PERMITS UNIQUE RESEARCH OPPORTUNITY



## SPECIFIC TECHNICAL OBJECTIVES

- Engineering
  - Data essential for verifying dynamic math models of integrated system
  - Enhanced model for changes/growth studies

#### Research

- Technology for predicting dynamics of large space structures
- Techniques for performing on-orbit modal testing
- Spacecraft scale model ground vibration test technology

Helevilla.

- Techniques for in-space system identification
- Improved dynamics modeling techniques

## **EXPERIMENT DEFINITION STUDIES**

## MAJOR PARTICIPANTS

- McDonnell Douglas Space Systems Company
  - Phase A Study Determine feasibility Phase B Study - Conceptual design definition Delta Phase B Study - Assess impact of new SS design
- Structural Dynamics Research Corporation
  Develop simulation and evaluation methods
- University of Cincinnati
  Modal parameter estimation techniques
- NASA Langley Research Center
  Analytical simulation
  Dynamic scale model test simulation

## SCHEDULE FOR STUDIES

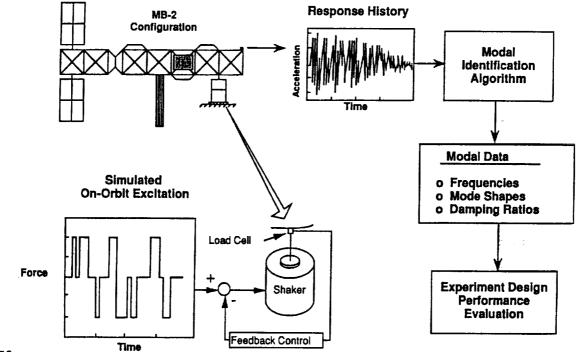
FY	88	89	90	91	92	93
TASKS	1 2 3 4	1 2 3 4	1 2 3 4	1 2 3 4	1 2 3 4	1 2 3 4
Phase A Concept Definition Study						
Phase B Selected Studies						
Phase B Concept Definition Study						
Delta Phase B Concept Definition Study					<u>م</u>	
Phase C Preliminary Design and Analysis						2

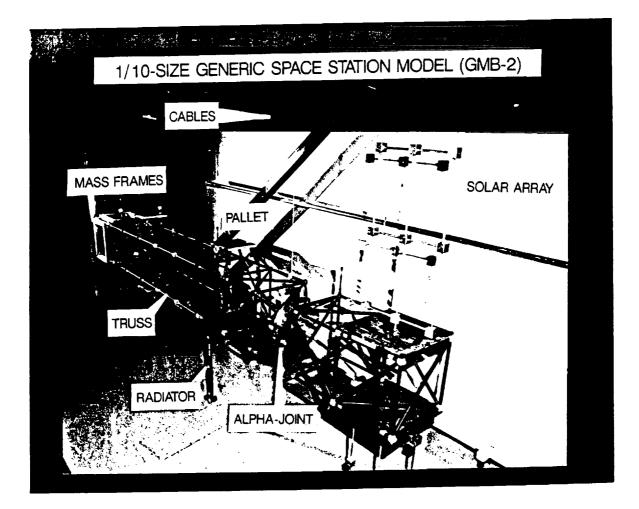
# LABORATORY SIMULATION USING SCALE MODELS

1.000

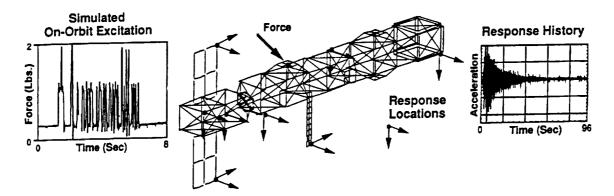
A COMPANY IN COMPANY

tratus distanting the line of






# MIE SIMULATIONS USING GENERIC MODEL

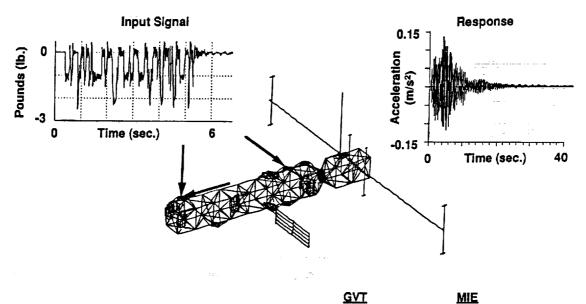


### MIE simulations correlated well with modal test results

# of sensors	MODAL TESTS 96	MIE SIMULATIONS 16
# of shakers	2	1
# of modes identified	20	16
# of primary modes	13	11



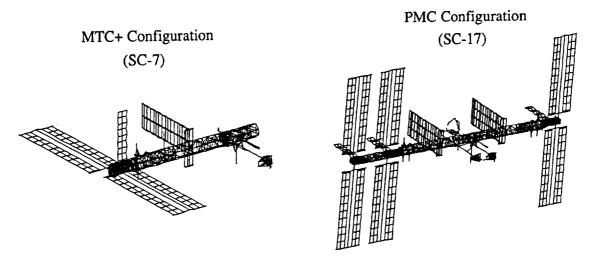
## MIE SIMULATIONS USING HYBRID MODEL



107	13
3	3
54	22
	3

**BASELINE EXPERIMENT DESIGN** 

# FINITE ELEMENT MODELS



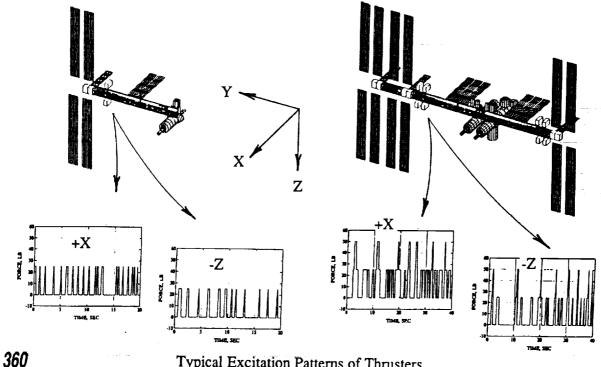
Degrees of Freedom in Preliminary Design Model

Unreduced	20500	52500
Reduced	996	2467

## **SELECTION OF IMPORTANT MODES**

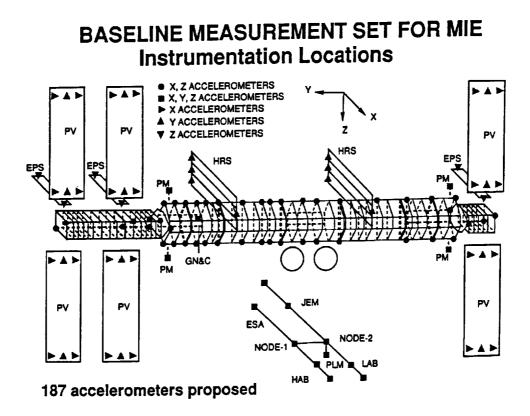
- Emphasis on global structural modes of integrated structure with frequencies below 5 Hz
- Several global mode indicators used in selection
- Resultant mode set includes truss bending and torsion modes, as well as solar array and radiator modes
- Frequencies of all modes below 2 Hz •
- For MTC+: 13 Modes (0.53 2.09 Hz) . For PMC: 18 Modes (0.17 - 1.32 Hz)

# **MIE RANDOM EXCITATION PATTERNS**



i

Typical Excitation Patterns of Thrusters



#### **BASELINE SIMULATIONS**

- Intended to demonstrate adequacy of baseline experiment design to identify important modes
- Simulated experimental data contained expected types and levels of data acquisition errors
- Eigensystem Realization Algorithm (ERA) used to extract modal parameters from time-domain free-decay responses
- Modal characteristics of all target modes for MTC+ identified
- All target modes except the two with highest frequencies identified for PMC

#### SUMMARY AND CONCLUDING REMARKS

- Modal Identification Experiment utilizing Space Station Freedom feasible
- · Conceptual design of baseline experiment completed
- Simulations of experiment demonstrated adequacy of design to identify selected important modes
- If implemented, experiment would yield data of both engineering and research value
- Accelerometer complement proposed by SSFP as part of on-orbit verification instrumentation suite does not meet all MIE requirements
- Doubtful if additional sensors will be authorized
- Need to make best use of whatever number of accelerometers will be on Space Station

(1) South State State

In the second mean of the second secon

362

. .. .

100

INCOME.

Ē