NASA/TM-2000-209941



Recent Advances and Applications in Cryogenic Propellant Densification Technology

Thomas M. Tomsik Glenn Research Center, Cleveland, Ohio Since its founding, NASA has been dedicated to the advancement of aeronautics and space science. The NASA Scientific and Technical Information (STI) Program Office plays a key part in helping NASA maintain this important role.

The NASA STI Program Office is operated by Langley Research Center, the Lead Center for NASA's scientific and technical information. The NASA STI Program Office provides access to the NASA STI Database, the largest collection of aeronautical and space science STI in the world. The Program Office is also NASA's institutional mechanism for disseminating the results of its research and development activities. These results are published by NASA in the NASA STI Report Series, which includes the following report types:

- TECHNICAL PUBLICATION. Reports of completed research or a major significant phase of research that present the results of NASA programs and include extensive data or theoretical analysis. Includes compilations of significant scientific and technical data and information deemed to be of continuing reference value. NASA's counterpart of peerreviewed formal professional papers but has less stringent limitations on manuscript length and extent of graphic presentations.
- TECHNICAL MEMORANDUM. Scientific and technical findings that are preliminary or of specialized interest, e.g., quick release reports, working papers, and bibliographies that contain minimal annotation. Does not contain extensive analysis.
- CONTRACTOR REPORT. Scientific and technical findings by NASA-sponsored contractors and grantees.

- CONFERENCE PUBLICATION. Collected papers from scientific and technical conferences, symposia, seminars, or other meetings sponsored or cosponsored by NASA.
- SPECIAL PUBLICATION. Scientific, technical, or historical information from NASA programs, projects, and missions, often concerned with subjects having substantial public interest.
- TECHNICAL TRANSLATION. Englishlanguage translations of foreign scientific and technical material pertinent to NASA's mission.

Specialized services that complement the STI Program Office's diverse offerings include creating custom thesauri, building customized data bases, organizing and publishing research results . . . even providing videos.

For more information about the NASA STI Program Office, see the following:

- Access the NASA STI Program Home Page at http://www.sti.nasa.gov
- E-mail your question via the Internet to help@sti.nasa.gov
- Fax your question to the NASA Access Help Desk at (301) 621-0134
- Telephone the NASA Access Help Desk at (301) 621-0390
- Write to:
 NASA Access Help Desk
 NASA Center for AeroSpace Information
 7121 Standard Drive
 Hanover, MD 21076

NASA/TM-2000-209941



Recent Advances and Applications in Cryogenic Propellant Densification Technology

Thomas M. Tomsik Glenn Research Center, Cleveland, Ohio

Prepared for the 12th Intersociety Cryogenic Symposium, Spring Conference and Exhibit sponsored by the American Institute of Chemical Engineers Atlanta, Georgia, March 5–9, 2000

National Aeronautics and Space Administration

Glenn Research Center

Available from

NASA Center for Aerospace Information 7121 Standard Drive Hanover, MD 21076 Price Code: A03

National Technical Information Service 5285 Port Royal Road Springfield, VA 22100 Price Code: A03

Recent Advances and Applications in Cryogenic Propellant Densification Technology

Thomas M. Tomsik
National Aeronautics and Space Administration
Glenn Research Center
Cleveland, Ohio 44135

Abstract

This purpose of this paper is to review several historical cryogenic test programs that were conducted at the NASA Glenn Research Center (GRC), Cleveland, Ohio over the past fifty years. More recently these technology programs were intended to study new and improved denser forms of liquid hydrogen (LH2) and liquid oxygen (LO2) cryogenic rocket fuels. Of particular interest are subcooled cryogenic propellants. This is due to the fact that they have a significantly higher density (e.g. triple-point hydrogen, slush etc.), a lower vapor pressure and improved cooling capacity over the normal boiling point cryogen. This paper, which is intended to be a historical technology over-view, will trace the past and recent development and testing of small and large-scale propellant densification production systems. Densifier units in the current GRC fuels program, were designed and are capable of processing subcooled LH2 and LO2 propellant at the X33 Reusable Launch Vehicle (RLV) scale. One final objective of this technical briefing is to discuss some of the potential benefits and application which propellant densification technology may offer the industrial cryogenics production and end-user community. Density enhancements to cryogenic propellants (LH2, LO2, CH4) in rocket propulsion and aerospace application have provided the opportunity to either increase performance of existing launch vehicles or to reduce the overall size, mass and cost of a new vehicle system.

Introduction

The NASA Glenn Research Center (GRC) has led the nations' effort in the development of production and handling technology of densified cryogenic propellant systems for aerospace and launch vehicle application. The technology of subcooling cryogenic propellants below their normal boiling point and thereby making the fluid denser is one of the key process technologies necessary to meet the challenge of single-stage-to-orbit (SSTO) and reusable launch vehicles (RLV). Densified propellants are critical to lowering payload to orbit costs because they enable more cryogenic propellant to be packed into a given unit volume, thereby improving the performance of a launch vehicle by reducing its overall size and weight. Density improvements of 8% for LH2 and 10% for LO2 are expected to reduce the gross lift-off weight of a launch vehicle system by up to 20 percent.

Glenn research engineers are currently working on providing methods and critical test data for the continuous large-scale production of densified liquid hydrogen and densified liquid oxygen. Five years ago, the prototype equipment and process technology for continuously subcooling LH2 propellant below the normal boiling point was initiated at GRC. Recent analysis and test results have led the aerospace community to accept the notion that high-density propellants are an enabling technology for a viable RLV system. Going further back in time, the batch production and testing of slush hydrogen (SLH2), a 50 wt% mixture of liquid and solid hydrogen, was performed at the GRC during the early 1990's to support the National Aerospace Plane (NASP) program. Large 800 gallon batch quantities of 50 wt% SLH2 were produced using a freeze-thaw evaporative cooling technique. The very early history of cryogenics research at the GRC ultimately began with the space race initiative. The push to develop manned space technologies started in the 1950's when LH2 was the rocket propellant of choice to fuel the upper stage of several classes of launch vehicles.

This paper will qualitatively and briefly describe several past and recent programs initiated at the Glenn Research Center involving cryogenic fuels and propellant densification. Densified propellant research and testing conducted and sponsored by the National Aeronautics and Space Administration (NASA) to date has principally involved cryogenic fluids most commonly used in the aerospace community. These include liquid nitrogen, oxygen, hydrogen and liquid helium. A basic technological overview of the NASP slush hydrogen program including production equipment and test results will be presented. A descriptive summary of the cryogenic processing hardware used in each propellant densification system approach, along with a summary of test results are reported. Finally, thoughts on other practical approaches to densifying propellants and potential commercially viable methods for the production and end-use application of densified-subcooled cryogenic fluids will be described. Densifier refrigeration concepts extending over the temperature range from normal boiling point liquid methane (201 °R) down to liquid helium (3.9 °R λ) are of more interest to chemical engineers working in the cryogenics industry and thus from an applications viewpoint will be briefly reflected upon.

Cryogenic Research at LeRC from 1945 to 1988¹

The history of cryogenic research at the NASA Lewis Research Center (LeRC), which was recently renamed in 1999 to the "NASA Glenn Research Center at Lewis Field," began in the mid-1940's. At that time when the agency was referred to as the National Advisory Committee for Aeronautics (NACA), researchers at the Lewis Laboratory were studying alternate potential rocket fuels. The rocket research group, established at Lewis in 1945, knew then that a liquid hydrogen/liquid oxygen powered vehicle could provide a 40% increase in payload capability over other propellant combinations.

In the early 1950s', a Lewis team began to develop pioneering techniques in the handling of liquid hydrogen² and liquid oxygen and had operated small chemical rocket engines with LH2 as a fuel. By 1954, the rocket research group at the Lewis Laboratory had developed the nations' first regeneratively cooled liquid hydrogen-liquid fluorine rocket with 5000 pounds of thrust. Then for the first time in aviation history, a test with a single LH2 fueled modified Curtis Wright J-65 jet engine on a B-57B bomber was conducted in 1955. The test nicknamed "Project Bee", had not only led to a successful flight demonstration over nearby Lake Erie but established early procedures for the storage, handling and transfer of liquid hydrogen propellant.

The completion of the Rocket Engine Test Facility (RETF) in 1957 provided the Lewis Laboratory with a significant LH2-LO2 hot-fire experimental capability. This facility provided test conditions up to 20,000 pounds of thrust at either sea-level or vacuum exhaust. Much of the Pratt & Whitney's RL10 expander cycle LH2-LO2 rocket engine development tests were conducted at the RETF. With the start of the Saturn program, the decision to fuel the upper stage of the Saturn V with liquid hydrogen versus kerosene fuel was controversial within the NACA agency. In December of 1959, Dr. Abe Silverstein, a senior NASA engineer had convinced the Von-Braun supporters of conventional fuels that the upper stage should use liquid hydrogen to power men to the moon.

In the 1960s, under the leadership of LeRC Center Director Dr. Abe Silverstein, the basic research into LH2 technology was truly a milestone in modern cryogenics history. He led the investigation and development of liquid hydrogen as the principal fuel for the Centaur upper stage. In 1962, LeRC was named the lead center for the Centaur program. Classical experimental heat transfer studies⁴⁻⁵ with liquid hydrogen were carried out by a LeRC group working in the Cryogenic Heat Transfer Section. Between 1961 and 1966, their testing had proven the feasibility of using LH2 as an engine coolant.

As a pre-validation test of the Apollo program Saturn V application, the LH2/LO2 powered Centuar upper stage would ride on top of an Atlas rocket. This mission sent a space probe named Surveyor to land and photograph the moons lunar surface in May 1966. The highlight of the Apollo era occurred in 1969 when Apollo 11 astronauts first set foot onto the surface of the moon. As the race to the moon and the Apollo program³ ended, between 1970 and the mid-1980s, much of the cryogenic research and testing at LeRC focused on cryogenic storage, supply and transfer in support of deep-space exploration programs. Research and testing involved LH2 tank thermodynamic studies, tank pressurization testing, no-vent cryogenic fill, tank thermal control with Multi-Layer Insulation (MLI) materials and in-space propellant technology management work. Meanwhile, the development of the LH2-LO2 fueled Space Shuttle, a reusable space transport plane, had other NASA centers coming to the LeRC for fundamental cryogenic research in support of pumps, seals, injectors and combustion chamber heat transfer technology. These and other significant events, tracing the history of cryogenic propellant research and testing that has occurred at the LeRC between 1945 to present is summarized in Table 1.0.

Table 1.0: Historical events in cryogenic research and testing at LeRC from 1945 to present.

Year	Cryogenic Research Event / Accomplishment at LeRC				
1945	Rocket Research Group established to study fuels and LH2				
1953	Hydrogen liquifier installation completed				
1954	Regeneratively cooled LH2-LF2 rocket developed (5000 lb _f thrust)				
1955	LH2 fueled modified J-65 jet engine flight test of B-57B bomber				
1957	Rocket Engine Test Facility completed - 20,000 lb _f LH2-LO2 test capability at sea-				
	level or vacuum exhaust condition				
1958	NACA becomes new NASA organization. Lewis Laboratory renamed to the				
	NASA Lewis Research Center				
1959	NASA selects LH2 to fuel Upper Stage of Saturn V launch vehicle				
1962	LeRC named lead center for Centaur program - Pratt & Whitney RL10 H-O engine				
	development commences at RETF				
1961 - 1966	Classical LH2 heat transfer studies prove LH2 as an engine coolant				
1966	LH2/LO2 powered Atlas-Centuar upper stage sends Surveyor probe to land and				
	photograph moons lunar surface.				
1969	Apollo 11 astronauts land on the Moon powered w/H-O upper stage				
1970 - 1985	LeRC cryogenic research and testing focuses on cryogen storage, supply and				
	transfer to support space exploration programs				
1988 - 1994	NASP Slush Hydrogen Technology Program - large scale production, transfer and				
	in-tank thermodynamics testing with SLH2				
1995 - 1997	LH2 densification prototype system - 2 lb _m /sec rig testing at K-Site				
1996	Hot fire ignition test of RL10B-2 engine with densified LH2				
1998	Demonstration of LH2 thermal stratification in a composite prototype flight weight				
	dual-lobe tank conducted at K-Site				
1997- Present	Design and test of large scale LO2-LH2 propellant densification units for				
	X-33/RLV flight experiment with high-density propellant				

Cryogenic Research at LeRC from 1988 to Present

During the last eleven years, extensive research into the production and handling of densified propellants has been conducted at LeRC. The benefits of densified propellants, LH2 and LO2 to reduced launch vehicle size and increased payload to orbit were well demonstrated during the 1980's. Several programs were initiated to bring this technology from the laboratory to the launch site.

Properties of High Density Cryogenic Propellants⁶

High performance rocket propellants are fuels with special desirable characteristics. These include high energy, high density, good heat capacity for cooling, fast mixing and rapid combustion kinetics. With the exception of the high-density property, LH2 is the only known propellant with all of these advantageous features. When reacted with liquid oxygen, LH2 has the highest energy release per pound of any propellant combination. The energy release of a propellant, notably referred to as specific impulse (I_{SP}) is ~390 seconds for the LH2-LO2 system. The I_{SP} relates thrust F (I_{SP}) to chamber propellant mass flow rate W_{tc} (I_{SP}) and is a useful measure of propellant efficiency in terms of thrust per unit I_{SP} .

$$I_{SP} = \frac{F}{W_{K}}$$

The principle disadvantage of liquid hydrogen however is its' remarkably low density. The density of liquid hydrogen at its normal boiling point is only 4.42 lb_m/ft³. In contrast to the density of water at 62.4 lb_m/ft³, hydrogen has the lowest density of any known fluid. When subcooled to the triple point (TP) of 24.8 °R, LH2 becomes 9% greater in density and provides a 12% increase in cooling capacity compared to the Normal Boiling Point (NBP) condition of 36.4 °R. Like all cryogenic liquids, as you move further along the LH2 saturation curve (fig 1.0), the vapor pressure decreases as temperature decreases and the fluid density rises. It is this type of fluid behavior that enables one to control propellant density by simply changing the vapor pressure above the cryogenic liquid.

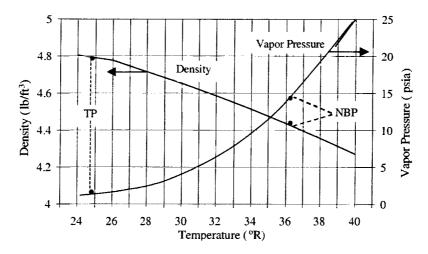


Figure 1.0—Liquid hydrogen density and vapor pressure curves.

Certain physical properties in Table 2.0 demonstrate the effect of subcooling on density for cryogenic methane, parahydrogen and oxygen at TP and for slush mixtures. A fifty weight percent mixture of SLH2 is 15% denser, and has 18% greater cooling capacity than NBP LH2. Similar density increases are achievable with subcooled liquid methane and triplepoint or slush oxygen.

Table 2.0: Density effect and fluid properties for methane, hydrogen and oxygen.

Property	methane	p-hydrogen	oxygen
Molecular Weight (lb _m /lb-mol)	16.042	2.016	32.000
Normal Boiling Point (°R)	201.0	36.4	162.4
Density @ NBP (lb _m /ft ³)	26.37	4.42	70.8
Triple Point Temperature (°R)	163.3	24.8	97.8
Triple Point Pressure (psia)	1.70	1.022	0.022
Triple Point Liquid Density (lbm/ft3)	28.20	4.81	81.6
Solid Density (lb _m /ft ³)	31.90	5.40	84.9
Heat of Fusion (Btu/lb _m)	26.10	25.05	5.967
Heat of Vaporization (Btu/lb _m)	219.6	191.7	91.63
Slush Density @ 50% solid (lb _m /ft ³)	30.05	5.10	83.25
% Density Increase, NBP-to-Slush	14.0	15.4	17.6

Slush Hydrogen Experimentation⁷⁻⁹

In 1988, an extensive program was started at the LeRC, Plum Brook Station, in Sandusky, Ohio to develop large scale slush hydrogen production capabilities in support of the National Aerospace Plane Program (NASP). By 1990, the first slush hydrogen test series began at a modified K-Site Propellant Tank Research Facility. The slush hydrogen production system designed by Air Products included a 1300 gallon SLH2 generator, a mixer, a 10000 scfm vacuum pumping system and extensive instrumentation. An aerial photograph of the K-Site test facility and SLH2 generator equipment tower is shown in figs. 2.0 and 3.0, respectively.

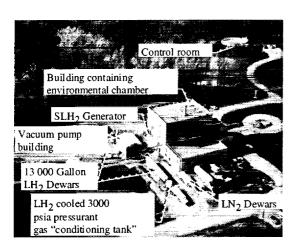


Figure 2.0—NASA Plum Brook K-Site facility.




Figure 3.0—K-Site SLH2 production equipment.

Production, fluid transfer and in-tank thermodynamics testing with SLH2 continued through 1994. Over 200,000 gallons of 50 – 60 weight percent solids SLH2 were produced in 800 gallon batch quantities using a freeze-thaw vacuum pumping process. A typical production batch cycle time with this system was two to three hours. The SLH2 data base created by GRC researchers included production, storage, pressurized and pumped transfer, tank pressure control, propellant mixing, condensation of recirculated gH2, thermodynamic response to sloshing, and SLH2 densiometer development. Results of SLH2 flow experiments 10 showed that pressure drop (ΔP) for two-phase slush followed the traditional fluid flow model given by a relation derived from the Darcy-Weisbach equation

$$m = \sqrt{\frac{288 \ D \ A^2 \ g_c \ \rho \ \Delta P}{f \ L}}$$

where A is the flow area (ft²); D is pipe diameter (ft); f is friction factor; g_c is 32.2 ft/sec²; L is flow length (ft); m is mass flow rate (lb/sec); ΔP is pressure drop (psi); and ρ is fluid density (lb/ft³).

Densification Technology Description

Propellant densification refers to processing techniques designed to increase the fluids' mass per unit volume (ρ_f) . The GRC concept of the propellant conditioning unit shown in fig. 4.0 is based on a thermodynamic vent approach. The system consists of a cryogenic heat exchanger, a compressor and a recirculating pump. Depending on the application, a single tank can be used to densify the fluid by recirculation in a closed-loop through the refrigeration unit. A two tank densifier configuration would involve flow of NBP from a supply dewar through the refrigeration unit then to a densified product receiver dewar.

In this case, propellant densification is achieved by flowing normal boiling point liquid through a heat exchanger. To generate the subcooled densified propellant, the heat exchanger bath is filled with a coolant. For densifying LH2 to an outlet temperature of 27 °R, the cold side of the heat exchanger is a bath of liquid hydrogen saturated at a sub-atmospheric pressure of 1.1 psia. This produces a "heat sink" of 25.4 °R. Densification of LO2 to a temperature of 120 °R employs a bath of saturated liquid nitrogen at 2.5 psia and 117 °R. Thus, by using a bank of compressors to decrease the pressure below atmospheric, the liquid bath is forced to boil down to a lower temperature creating a heat sink relative to the propellant flowing through the "warm side" of the heat exchanger. The compressor is designed to reject the low-pressure boil-off gas to an atmospheric pressure vent system. In some cases, the refrigeration enthalpy capacity of the vented gas may be used either to cool some secondary stream or the gas itself can be recovered for reuse as a purge, a fuel, etc.

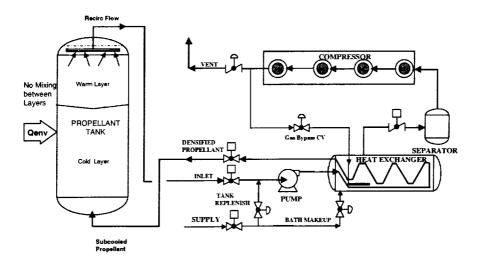


Figure 4.0—Schematic diagram of propellant densification (refrigeration) unit.

Densified Propellant Testing

In 1995, with the reusable launch vehicle (RLV) program emerging, production technology work once again began at GRC¹¹. The effort was driven by the significant vehicle mass reduction offered to RLV with subcooled LO2-LH2. By December of 1996, a 2.0 lb_m/sec LH2 prototype densification system (fig. 5.0) was successfully tested at K-Site. The unit first underwent check-out trials by densifying LN2 to 120 °R. Following this was a series of performance tests¹² that proved the hardware and design concept as LH2 was subcooled down to 30 °R. One year later, under a cooperative agreement with Lockheed Martin Michoud Space Systems, a repeat test series was completed with the LH2 prototype densifier to further expand the performance data-base. In parallel with that effort, GRC engineers had the opportunity to conduct a hot-fire ignition test¹³ using near-triple point LH2 with a Pratt & Whitney RL10B-2 engine. This short duration test, performed at NASA Plum Brook Station in 1996, successfully demonstrated that the engine, shown in fig. 6.0, could be ignited outside of its' original "ignition design window" using subcooled LH2.




Figure 5.0—Skid mounted 2 lb/sec LH₂ propellant densification assembly.




Figure 6.0—RL10B-2 rocket engine mounted in the B-2 facility for densified LH₂ ignition test.

The current densification program ¹⁴⁻¹⁵ that started at the GRC in 1997, involves the development and test of two large scale LO2 and LH2 propellant densification production units. These systems were designed to support a future X-33 flight experiment with high-density propellants on-board. Each densifier is configured with a high-efficiency, sub-atmospheric boiling bath heat exchanger to cool the working fluid. A near triple-point LH2 boiling bath is used to condition and subcool hydrogen product down to 27 °R, and a nitrogen boiling bath at 117 °R provides the heat sink to cool liquid oxygen to 120 °R. Multistage high-speed centrifugal compressors operating at cryogenic inlet conditions maintain each heat exchanger bath and vapor pressure below one atmosphere. The LO2 propellant densification unit shown in fig. 7.0 has a processing capacity of 30 lb_m/sec (190 gpm). The LH2 unit is designed to produce 8 lb_m/sec (820 gpm) of high-density LH2. Both of these large cryogenic densification systems are enhanced 4:1 scaled-up versions of the 2 lb_m/sec LH2 densifier that was previously operated in 1996.

After all fabrication and check-out work is completed sometime in the spring of 2000, each densification unit will be integrated with the South-Forty test area located at the GRC. This is where LO2 and LH2 densifier performance tests will be performed with another large propellant tank designated the Structural Test Article (STA). The STA liquid oxygen tank is a full-scale, flight-weight, prototype aluminum tank designed for X-33. The STA has a capacity of 20,000 gallons of LO2. This years' planned loading and recirculation testing with the STA will provide the data necessary for full-scale implementation of propellant densification technology for the flight experiment, RLV or potential Space Shuttle Upgrades.




Figure 7.0—Assembly of the X-33 sized liquid oxygen propellant densification unit designed and fabricated by the NASA Glenn Research Center.

Densification Technology in Commercial Application

Production and use of densified propellants have several potential non-aerospace applications. These applications extend from laboratory research to low temperature industrial gas processing.

- Subcooling cryogenic fluids below their normal boiling point (NBP) can provide researchers in low-temperature physics with "intermediate constant-temperature-bath" cold sinks. Temperatures in-between the NBP and TP of cryogenic fluids typically used in laboratories is shown in fig. 8.0. By controlling the heat exchanger pressure, the Thermodynamic Vent System (TVS) concept can be applied to variable temperature refrigeration. Temperatures differentials of these particular cryogenic fluids span from liquid methane at 37.7 °R, LO2 at 64.6 °R, LN2 at 25.5 °R, LH2 at 11.6 °R, all the way down to a liquid helium ΔT of 3.7 °R.
- The development of the GRC densification system cryogenic compressor hardware has alternate technology uses of its own. In a gas compression cycle, the power requirement of the compressor is directly proportional to inlet gas temperature. For the same mass flow and compression ratio, the power needed to compress saturated gN2 vapor at 140 °R is approximately four times less than the power required at ambient inlet temperature conditions. This energy savings potential

could be extended to typical compressed air plants and distribution systems. The application may find use in a manufacturing facility which utilizes both LN2 and also requires a source of relatively low temperature refrigeration.

• Densification technology may even be applied to liquid air separation plants. The same type of densification system could be used to increase the fluid density of the product cryogenic liquids. Other subtle benefits include: (a) reduced boil-off loss of cryogens in storage resulting from the lower vapor pressure, and (b) increased delivery loads of cryogenic fluids to a customers site given a fixed capacity tanker-trailer to transport the liquids. Another benefit resulting from the higher density fluid can lead to reduced product storage cost of CH4, LN2 and LO2 dewars. Figure 9.0 compares cost estimates of commercial storage dewars for NBP LN2 from 6 kgal to 50 kgal sizes. The three curves shown below the NBP LN2 line represents the same storage capacity based on equal mass of triple-point fluid as well as the lower associated capital cost for the smaller volume dewar.

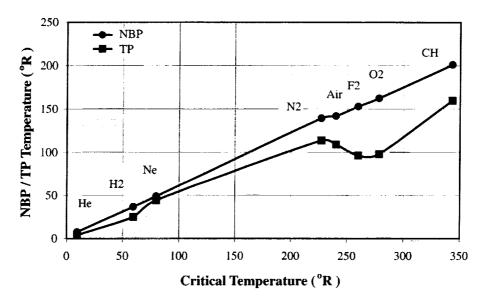


Figure 8.0—Cryogenic fluid temperature differential between normal boiling point and triple point.

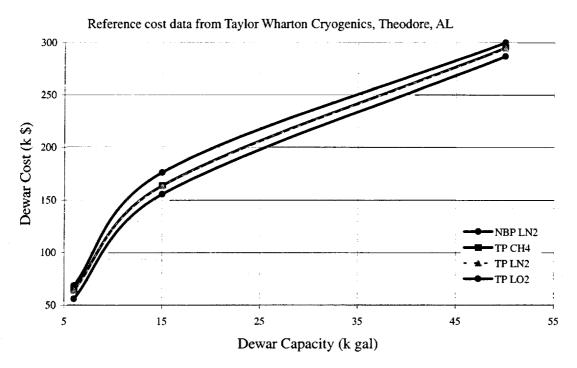


Figure 9.0—Cryogenic fluid storage dewar costs for NBP LN2 in comparison to densified triple-point LN2, CH4 and LO2.

Concluding Remarks

The NASA GRC has a traditionally unique history in the field of cryogenics research and testing. Over the past ten years, subcritical cryogenic propellants research at the GRC has focused on developing production techniques, demonstrating handling capabilities, and defining performance characteristics of high-density cryogenic propellants. Recent emphasis has been placed on the development of predictive analytical models¹⁶ that describe the thermodynamic state and fluid dynamic environment for the propulsion system during loading and take-off. Experimental programs have been designed with propellant quantities scalable for full-size propulsion systems. Research areas have included densified liquid hydrogen and oxygen, slush hydrogen, metallized gelled Earth storables (NTO, MMH, RP-1), gelled liquid hydrogen¹⁷⁻¹⁸, atomic hydrogen¹⁹ and high-energy density propellants. Interest continues to grow in the aerospace community with the use of high-density propellants. Just recently, Aerojet²⁰ ran NK-33 engine tests with LO2 subcooled to 145 °R and RP-1 hydrocarbon rocket fuel cooled down to -37 °F. These propellants were processed by densification hardware similar to the GRC units. Additionally, with the advancement of "high-temperature" superconductors approaching LN2 temperature, the commercial use of densified cryogens is more than likely to expand for cooling of conductors.

References

- 1) Dawson, V.P., "Engines and Innovation, Lewis Laboratory and American Propulsion Technology, The NASA History Series", NASA SP-4306, 1991.
- 2) Sloop, J., "Liquid Hydrogen as a Propulsion Fuel, 1945 1959", NASA SP-4404, 1978.
- 3) Brooks, C., Grimwood, J., and Swenson, L., "Chariots for Apollo: A History of Manned Lunar Spacecraft", NASA SP-4205, 1975.
- 4) Hendricks, R., Graham, R., Hsu, Y., and Friedman, R., "Experimental Heat Transfer and Pressure Drop of Liquid Hydrogen Flowing Through a Heated Tube", NASA TN D-765, May 1961.
- 5) Ibid, "Experimental Heat Transfer Results for Cryogenic Hydrogen Flowing in Tubes at Subcritical and Supercritical Pressures to 800 psi Absolute", NASA TN D-3095, March 1966.
- 6) Timmerhaus K. and Flynn, T., "Cryogenic Process Engineering", Plenum Press, New York, 1989.
- 7) DeWitt, R., Hardy, T., Whalen, M., Richter, G., and Tomsik, T., "Background, Current Status, and Prognosis of the Ongoing Slush Hydrogen Technology Development Program for the NASP", NASA TM-103220, July 1990.
- 8) McNelis, N., Hardy, T., Whalen, M., Kudlac, M., Moran, M., and Tomsik, T., "A Summary of the Slush Hydrogen Technology Program for the National Aero-Space Plane", NASA TM-106863, AIAA-95-6056, April 1995.
- 9) Moran, M., Haberbusch, M., and Satornino, G., "Densified Propellant Technology: Fueling Vehicles in the New Era", AIAA-97-2824, July 1997.
- 10) Hardy, T., and Whalen, M., "Slush Hydrogen Transfer Studies at the NASA K-Site Test Facility", NASA TM-105596, AIAA-92-3384, July 1992.
- 11) Lak T., Lozano, M., and Tomsik, T., "Advancement in Cryogenic Propulsion System Performance through Propellant Densification", AIAA-96-3123, July 1996.
- 12) Tomsik, T., "Performance Tests of a Liquid Hydrogen Propellant Densification Ground Support System for the X33/RLV", NASA TM-107469, AIAA-97-2976, July 1997.
- 13) McNelis, N., and Haberbusch, M., "Hot Fire Ignition Test with Densified Liquid Hydrogen Using a RL10B-2 Cryogenic H2/O2 Rocket Engine", AIAA-97-2688, July 1997.
- 14) Greene, W., Knowles, T., and Tomsik, T., "Propellant Densification for Launch Vehicles: Simulation and Testing", AIAA-99-2335, June 1999.
- 15) Jurns, J., Tomsik, T., and Greene, W., "Testing of Densified Liquid Hydrogen Stratification in a Scale Model Propellant Tank", 1999 Cryogenic Engineering and International Cryogenic Materials Conference, Montréal, Québec, Canada.
- 16) Anthony, M., and Greene, W., "Analytical Model of an Existing Propellant Densification Unit Heat Exchanger", AIAA-98-3689, July 1998.
- 17) Palaszewski, B., "Gelled Liquid Hydrogen: A White Paper", NASA LeRC, Cleveland, OH, Feb. 1997, SBIR Fuels & Propellants WebSite, http://www.grc.nasa.gov/WWW/TU/launch/foctopsb.htm.
- 18) Wong, W., Starkovich, J., Adams, S., and Palaszewski, B., "Cryogenic Gellant and Fuel Formulation for Metallized Gelled Propellants: Hydrocarbons and Hydrogen With Aluminum", AIAA Paper 94-3175, June 1994.
- 19) Palaszewski, B., Atomic Hydrogen Propellants-Historical Perspectives and Future Possibilities. AIAA Paper 93-0244, 1993.
- 20) Personnel communication with Mike L. Meyer, NASA GRC, Dec. 8, 1999.

REPORT DOCUMENTATION PAGE

Form Approved OMB No. 0704-0188

Public reporting burden for this collection of information is estimated to average 1 hour per response, including the time for reviewing instructions, searching existing data sources, gathering and maintaining the data needed, and completing and reviewing the collection of information. Send comments regarding this burden estimate or any other aspect of this collection of information, including suggestions for reducing this burden, to Washington Headquarters Services, Directorate for Information Operations and Reports, 1215 Jefferson Davis Highway, Suite 1204, Artington, VA 22202-4302, and to the Office of Management and Budget, Paperwork Reduction Project (0704-0188), Washington, DC 20503.

		2202-4302, and to the Office of Management ar			· · · · · · · · · · · · · · · · · · ·		
1.	AGENCY USE ONLY (Leave blank	GENCY USE ONLY (Leave blank) 2. REPORT DATE March 2000 3. REPORT TYPE AND DATE Technic					
4.	TITLE AND SUBTITLE	Match 2000	11	chnical Mer			
••		lications in Cryogenic Propellant					
6.	AUTHOR(S)			WU-242-33-0C-00			
	Thomas M. Tomsik						
7.	PERFORMING ORGANIZATION N	IAME(S) AND ADDRESS(ES)		8. PERFORMING ORGANIZATION			
	National Aeronautics and S	Space Administration		REPORT	IUMBER		
	John H. Glenn Research Co		E-12189				
	Cleveland, Ohio 44135-3	191		L 1210			
9.		ENCY NAME(S) AND ADDRESS(ES)			RING/MONITORING REPORT NUMBER		
	National Aeronautics and S Washington, DC 20546-0		NASA TM—2000-209941				
11.	SUPPLEMENTARY NOTES						
		society Cryogenic Symposium, S neers, Atlanta, Georgia, March 5- 16) 977–7519.					
12a	. DISTRIBUTION/AVAILABILITY	STATEMENT		12b. DISTRIB	UTION CODE		
	Unclassified - Unlimited Subject Category: 28	Distrib	ution: Nonstandard				
	This publication is available from	m the NASA Center for AeroSpace Inf	formation, (301) 621–0390.				
13.	ABSTRACT (Maximum 200 word						
	Research Center (GRC), Clintended to study new and if fuels. Of particular interest higher density (eg. triple-ponormal boiling point cryogorecent development and test the current GRC fuels prog X33 Reusable Launch Vehi potential benefits and application and end-user communicaerospace application have	is to review several historical crycleveland, Ohio over the past fifty improved denser forms of liquid are subcooled cryogenic propellation thydrogen, slush etc.), a loweren. This paper, which is intended ting of small and large-scale program, were designed and are capacle (RLV) scale. One final object cation which propellant densificative. Density enhancements to crycle provided the opportunity to either standard cost of a new vehicle system.	years. More recently the hydrogen (LH2) and liquents. This is due to the form vapor pressure and impose to be a historical technological technology may of the pellant densification proble of processing subcontive of this technical brightion technology may of the period propellants (LH2) or increase performance	ese technologuid oxygen (act that they broved cooling overvied duction system of the LH2 and fing is to disfer the indust, LO2, CH4)	gy programs were LO2) cryogenic rocket have a significantly ng capacity over the ew, will trace the past and ems. Densifier units in d LO2 propellant at the ccuss some of the trial cryogenics produc- in rocket propulsion and		
14.	SUBJECT TERMS	15.	NUMBER OF PAGES				
	Propellant densification; Su	uid hydrogen	16.	15 PRICE CODE A03			
17.	SECURITY CLASSIFICATION OF REPORT	18. SECURITY CLASSIFICATION OF THIS PAGE	19. SECURITY CLASSIFICA OF ABSTRACT	TION 20.	LIMITATION OF ABSTRACT		
	Unclassified	Unclassified	Unclassified				