### **Investigation of Vehicle Requirements and Options for Future Space Tourism**

### **Final Report**

for

### NASA Langley Research Center Grant NAG-1-2280



Performed by:

Dr. John R. Olds, PI Space Systems Design Lab School of Aerospace Engineering Georgia Institute of Technology Atlanta, GA 30332-0150

December 20, 1999 - December 19, 2000

### Final Report Sections

<ol> <li>I. Grant Su</li> </ol>	ımmary
---------------------------------	--------

- II. Collages of Sub-orbital and Orbital Space Tourism Concepts
- III. Space Tourism Categorized Reference List a collection of references applicable to future space tourism
- IV. December 2000 Project Status and Final Summary Presentation
   Space Tourism: Making It Work for Fun and Profit
   presented at the 2000 SSDL Open House and Review Day, Atlanta, GA
- V. 2000 International Astronautical Federation Technical Paper
   IAA-00-IAA.1.3.05, Space Tourism: Making It Work for Fun and Profit presented at the 2000 IAF Congress, Rio de Janeiro, Brazil, October, 2000
- VI. 2000 International Astronautical Federation Technical Presentation Charts presented at the 2000 IAF Congress, Rio de Janeiro, Brazil, October, 2000
- VII. December 1999 Project Status Presentation
  - Investigation of Space Tourism Business Opportunities
    presented at the 1999 SSDL Open House and Review Day, Atlanta, GA

### **Grant Summary**

The research in support of this grant was performed by the PI, Dr. John Olds, and graduate students in the Space Systems Design Lab (SSDL) at Georgia Tech over the period December 1999 to December 2000. The work was sponsored by Dr. Ted Talay, branch chief of the Vehicle Analysis Branch at the NASA Langley Research Center. The objective of the project was to examine the characteristics of future space tourism markets and to identify the vehicle requirements that are necessary to enable this emerging new business segment.

### **Approach**

As reported in the following documentation, the team first performed a literature search to collect background information on the size and price elasticity of the space tourism market, information on previous studies, and examples of space vehicles that could service this market. Once the literature search was completed, the team created a new computer simulation of space tourism markets called "Launch Markets for Normal People" — LMNoP. LMNoP was then used to evaluate a range of vehicle options for entering the space tourism market and for evaluating the key design and economic prerequisites of each. Key economic conclusions were drawn and are documented in the attached material.

### **LMNoP**

"Launch Markets for Normal People" (LMNoP) is a custom, probabilistic space tourism market simulation tool created for this study at Georgia Tech. It models the economic performance of a fictitious new company entering the space tourism business. LMNoP is a multisheet Excel® workbook with dynamic links between cells on various pages. The model contains a price elastic market size simulation that is used to predict the number of annual space tourism passengers as a function of ticket price in any given year between 2005 and 2030. The base market data was collected from a number of published sources. Adjustment factors to the base market size were made to account for vehicle characteristics, orbital destinations, and the consequences of unreliability. For example, a vehicle that is only capable of suborbital flight would tend to enable a smaller than normal market at a given price. A vehicle with multiple launch/recovery sites or one with multiple windows for Earth viewing would produce a higher number of passengers at a given price. A vehicle with a complementary orbital destination (e.g. a space hotel) would produce still more passengers.

Of particular note is the treatment of vehicle failure in LMNoP. A loss-of-vehicle failure event in a given year is assumed to temporarily shut down the space tourism business for two years after which recovery is assumed to slowly ramp back up to pre-accident passenger levels over a user defined period of time (nominally 2 - 3 years). If a second failure occurs before the market is fully recovered, the market is assumed to collapse completely with no subsequent recovery.

Given a year-by-year pricing strategy, vehicle development costs, vehicle production costs, vehicle operations cost, vehicle design features (suborbital vs. orbital capability, number of passengers, arrangement of windows, etc.), and loss-of-vehicle reliability, the LMNOP model estimates the key economic metrics expected from the corresponding space tourism business. Internal Rate of Return (IRR) and Net Present Value (NPV) of the project at a user-specified discount rate are typical metrics available.

Due to the significant <u>uncertainties</u> that exist in many of the key assumptions input into LMNoP (most notably, the passenger market size at a given ticket price), the model is run probabilistically in order to generate statistical <u>distributions</u> of the key output metrics. The distributions are determined using 3000 - 5000 direct Monte Carlo simulations for each economic scenario. Crystal Ball<sup>®</sup> is used to perform the probabilistic analysis. Given triangular input distributions for vehicle-level costs and a weighted normal distribution for expected the market size (decreasing uncertainty with increasing price), the Monte Carlo simulation produces mean, standard deviation, and confidence levels for NPV and IRR. For economic scenarios with similar mean IRR's, the scenario with the lower standard deviation represents lower uncertainty and risk. 80% or 90% confidence levels are also commonly used as a single comparison metric.

### Space Tourism Vehicles Considered

As documented in the attached presentations and technical papers, the research team considered four different space tourism scenarios that spanned the range of near-term and farterm vehicle options.

- 1. Near-term Existing Passenger Capsule on an ELV system (Soyuz)
- 2. Near-term Sub-orbital RLV (X-prize follow-on class)
- 3. Mid-term Space Tourism Carrier for "Pre-existing" Gen2 RLV
- 4. Far-term Custom Gen3 Space Tourism RLV

With the exception of the Soyuz vehicle, representative performance and economic data for the candidate vehicle approaches was extracted from previous vehicle design work performed by the Space Systems Design Lab. Key data included vehicle reliability, orbital capability, number of passengers, initial operational year, vehicle non-recurring cost, and vehicle recurring cost.

## Sub-Orbital Vehicles





### Orbital Vehicles





<del></del>			
		•	

### Space Tourism Categorized Reference List

### **Table of Contents**

ACTIVITY REPORTS	
BUSINESS PREDICTIONS	
DATABASES	
GOVERNMENT INCENTIVES	6
LEGAL IMPACTS	6
MARKET RESEARCH	
ORGANIZATIONS	
SIMILAR ADVERTISING	
SIMILAR VENTURES	
SPACE ARCHITECTURE SYNERGY	
TECHNOLOGY RESEARCH	
TOURISM MODELING	
TRAVEL BUSINESS MODELING	12
VEHICLE DECICNS	

### **Activity Reports**

- "Hilton Grounds Idea of Space," Reuters, Los Angeles, September 24, 1999, available online at http://abcnews.go.com/sections/travel/DailyNews/space\_hotel990924.html
- "Hilton Looks to Space," The Associated Press, Los Angeles, September 22, 1999, available online at http://abcnews.go.com/sections/travel/DailyNews/space\_hotel990922.html
- "NASA's 2001: A Leaner Space Odyssey," The Associated Press, Kennedy Space Center, March 2, 2001, available online at http://www.cnn.com/2001/TECH/space/03/02/no.spaceodyssey.ap/index.html
- Collins, P. "Japanese Rocket Society's space tourism study program," Engineering Construction and Operations in Space 5, ASCE, pp. 399-405, 1996.

- Collins, P. and Isozaki, K., "JRS Research Activities for Space Tourism," Advances in the Astronautical Sciences, 0065-3438, Vol. 91, pp. 521-528, 1996.
- Collins, P., Isozaki, K., "Recent Progress in Japanese Space Tourism Research," Proceedings of the IAF Congress, Paper no. IAA-97-IAA.1.2.02., 1997
- Collins, P., Isozaki, K., "The Japanese Rocket Society's Space Tourism Research,"
   International Symposium on Space Tourism, Bremen, 1997, available online at http://www.spacefuture.com
- Collins, P., Isozaki, K., "The JRS Space Tourism Study Program Phase 2," 7th ISCOPS, Nagasaki, 1997, available online at http://www.spacefuture.com, also in 0065-3438 7th Pacific Basin Societies International Space Conference, VOL 96, pp. 631-646, 1997.
- Collins, P., Isozaki, K., Wakamatsu, P., "Progress Towards Space Tourism in Japan," 49th International Astronautical Congress, paper IAA-98-IAA.1.5.04, 1998
- David, L., "NASA Starts Space Tourism Enterprise Study," Space News, Vol. 6, No. 36, 1995.
- McLucas, J., "Space Commerce," Harvard University Press, Cambridge, London, 1991.
- Olds, J., McCormick, D, Charania, A., and Marcus, L., "Space Tourism: Making It Work for Fun and Profit," IAF paper IAA-00-IAA.1.3.05, 51st Congress of the International Astronautical Federation, October 2000.
- Space Adventures: 1-888-85-SPACE, http://www.spaceadventures.com/
- Stenger, R., "Space Adventurers Keep Eyes on X-Prize," CNN, June 9, 2000, available online at http://www.cnn.com/2000/TECH/space/06/09/x.prize/index.html.
- Xprize Foundation // New Race to Space, http://www.xprize.org/.

### **Business Predictions**

- "Financial, Economic, Business Planning, and Market Requirements to Start a Viable Space Tourism Business," NASA CONFERENCE PUBLICATION 0191-7811, ISSUE 209146, 1999.
- "Hilton Grounds Idea of Space," Reuters, Los Angeles, September 24, 1999, available online at http://abcnews.go.com/sections/travel/DailyNews/space\_hotel990924.html

- "Hilton Looks to Space," The Associated Press, Los Angeles, September 22, 1999, available online at http://abcnews.go.com/sections/travel/DailyNews/space\_hotel990922.html
- "Space Tourism: A Flight of Fantasy or the Next Major Space Product?," Space exploration and utilization for the good of the world, 31st Space Congress, Proceedings of the Space Congress, Vol. 31, pp.8-35 8-42, 1994.
- Abitzsch, S., "Prospects of Space Tourism," 9th European Aerospace Congress, Berlin, 1996, available online at http://www.spacefuture.com
- Collins, P. "Japanese Rocket Society's space tourism study program," Engineering Construction and Operations in Space 5, ASCE, pp. 399-405, 1996.
- Collins, P. and Isozaki, K., "JRS Research Activities for Space Tourism," Advances in the Astronautical Sciences, 0065-3438, Vol. 91, pp. 521-528, 1996.
- Collins, P., Isozaki, K., "Recent Progress in Japanese Space Tourism Research," Proceedings of the IAF Congress, Paper no. IAA-97-IAA.1.2.02., 1997
- Collins, P., Isozaki, K., "The Japanese Rocket Society's Space Tourism Research,"
   International Symposium on Space Tourism, Bremen, 1997, available online at <a href="http://www.spacefuture.com">http://www.spacefuture.com</a>
- Collins, P., Isozaki, K., "The JRS Space Tourism Study Program Phase 2," 7th ISCOPS, Nagasaki, 1997, available online at http://www.spacefuture.com, also in 0065-3438 7th Pacific Basin Societies International Space Conference, VOL 96, pp. 631-646, 1997.
- Collins, P., Iwasaki, Y., Kanayama, H. and Ohnuki, M, "Commercial Implications of Market Research on Space Tourism," Journal of Space Technology and Science, vol.10, No. 2, pp. 3-11, 1994, available online at http://www.spacefuture.com
- Collins, P., Stockmans, R. and Maita, M., "Demand for Space Tourism in America and Japan, and its Implications for Future Space Activities," Advances in the Astronautical Sciences, Vol 91, pp 601-610, 1995, available online at http://www.spacefuture.com
- CSTS Alliance, Commercial Space Transportation Study Final Report, 1994.
- David, L., Walker, C., Citron, R., and Rogers, T., "The Space Tourist," Proceedings of Fourth Annual L5 Space Development Conference, AAS Science and Technology Series, vol 68, pp.179-209, 1985.
- Ehricke, K., "Space Tourism," Advances in the Astronautical Sciences, 23, 1968.

- Eilingsfeld, F., and Abitzsch, S., "Space Tourism for Europe -A Case Study," paper IAA.1.2-93-654, 44th Congress of the International Astronautical Federation, October 1993.
- Fowler, C., and Sherwood, B., "Feasibility of Commercial Resort Hotels in Low Earth Orbit," presented at the 1991 ISDC Conference, San Antonio, Texas.
- Hazelrigg, G., and Hymowitz, M., "Space Commercialization Lessons from History," Space Policy, May 1985.
- Institute of Electrical and Electronics Engineers, "What the United States Must Do To Realize the Economic Promise of Space," The Aerospace Research and Development Policy committee of the Institute of Electrical and Electronics Engineers, Inc. (IEEE),
   United States Activities, December 17, 1993.
- Koelle, D., "A Cost Engineered Launch Vehicle for Space Tourism,: 49th International Astronautical Congress, paper IAA-98-IAA.1.5.07, 1998.
- Lauer, C., "Places in Space," Ad Astra, March-April 1996.
- McLucas, J., "Space Commerce," Harvard University Press, Cambridge, London, 1991.
- Michalopoulos, A., "The Future of Commercial Airlines," 2nd International Symposium on Space Tourism, Bremen, 1999, available online at http://www.spacefuture.com
- Mueller, H., Elingshausen,-Bluhm, M., "Space Tourism New Business Opportunity or a Remaining Fiction?," 49th International Astronautical Congress, paper IAA-98-IAA.1.5.03, 1998.
- Nagatomo, M., "Space Tourism: Spaceflight for the General Public," The Journal of Practical Applications in Space, Vol. 5, No. 4.
- Nagatomo, M., Collins, P., "A Common Cost Target of Space Transportation for Space Tourism and Space Energy Development," Advances in the Astronautical Sciences, Vol. 96, pp. 617-630, 1997.
- Nagatomo, M., Hanada, T., Naruo, Y., "Study on Airport Services for Space Tourism," Advances in Astronautical Sciences, 0065-3438, Vol. 91, pp. 563-582, 1996.
- Office of Technology Assessment, "Civilian Space Stations and the U.S. Future in Space," Washington, DC: U.S. Congress, Office of Technology Assessment, OTA-STI-241, November 1984.

- Olds, J., McCormick, D, Charania, A., and Marcus, L., "Space Tourism: Making It Work for Fun and Profit," IAF paper IAA-00-IAA.1.3.05, 51st Congress of the International Astronautical Federation, October 2000.
- Olly, B., "An evaluation of the potential demand for Space Tourism within the United Kingdom," Bournemouth University, Dorset, England, 1999, available online at http://www.spacefuture.com
- O'Neil, D. et al, "General Public Space Travel and Tourism Volume 1 Executive Summary," NASA and Space Transportation Association, Space Act Agreement study NP-1998-03-11-MSFC, available online at http://www.reston.com/nasa/03.25.98.sta.report.html
- Pelton, J., "Organizing Large Space Activities: Why the Private Sector Model Usually Wins," Space Policy, August 1992.
- Penn, J., Lindley, C., "Space Tourism Optimized Reusable Spaceplane Design," AIP Conference Proceedings, 0094-243X, Next Generation Launch Systems Conference, Issue 38, Pt. 3, pp. 1073-1090, 1997.
- Rogers, T.F., "Homesteading the New Frontier," Space World, June 1985.
- Stone, B. A., "Space Tourism: Exploring a New Industry," 20th International Symposium on Space Technology and Science, Vol 20, No. 2, pp. 1353-1358, 1996.
- Tumilnson, R., "The First Human Town In Space," Space News, October 9-15, 1995.

### **Databases**

- NASAWatch: Space Tourism, http://www.nasawatch.com/tourism.html
- Space Future, <a href="http://www.spacefuture.com/">http://www.spacefuture.com/</a>
- Space Tourism information as part of Jim Kingdon's space markets page, http://www.panix.com/~kingdon/space/tourism.html
- Space Tourism Initiative with bibliography, http://www.hfni.gsehd.gwu.edu/~spctour/index.html
- Space Tourism links at About.com, http://themeparks.about.com/travel/themeparks/msub30.htm
- Space Travel and Tourism Division of the Space Transportation Association, http://www.spacetransportation.org/travelandtourism.htm

### **Government Incentives**

- Bartlett, D., and Steele, J., "States at War," Time Magazine, Vol. 152, No. 19, November, 1998.
- Florida's Future in Space: A Florida Space Today Online Special Report., http://www.flatoday.com/space/explore/special/floridasfuture/index.htm.

### **Legal Impacts**

- CSTS Alliance, Commercial Space Transportation Study Final Report, 1994.
- O'Neil, D. et al, "General Public Space Travel and Tourism Volume 1 Executive Summary," NASA and Space Transportation Association, Space Act Agreement study NP-1998-03-11-MSFC, available online at http://www.reston.com/nasa/03.25.98.sta.report.html
- Sachdeva, G. S., "Space Tourism: Some Legal Implications," Indina Journal of International Law, Vol. 39, No. 1, pp. 47-65, 1999.

### **Market Research**

- "Financial, Economic, Business Planning, and Market Requirements to Start a Viable Space Tourism Business," NASA CONFERENCE PUBLICATION 0191-7811, ISSUE 209146, 1999.
- Abitzsch, S. "German Space (Tourism) Market Survey," Technical University of Berlin Aerospace Institute, 1995.
- Collins, P. "Japanese Rocket Society's space tourism study program," Engineering Construction and Operations in Space 5, ASCE, pp. 399-405, 1996.
- Collins, P. and Isozaki, K., "JRS Research Activities for Space Tourism," Advances in the Astronautical Sciences, 0065-3438, Vol. 91, pp. 521-528, 1996.
- Collins, P., and Ashford, D., Your Spaceflight Manual How You Could Be a Tourist in Space Within Twenty Years, (London: Headline Book Publishing Plc., 1990).

- Collins, P., Isozaki, K., "Recent Progress in Japanese Space Tourism Research," Proceedings of the IAF Congress, Paper no. IAA-97-IAA.1.2.02., 1997
- Collins, P., Isozaki, K., "The Japanese Rocket Society's Space Tourism Research," International Symposium on Space Tourism, Bremen, 1997, available online at http://www.spacefuture.com
- Collins, P., Isozaki, K., "The JRS Space Tourism Study Program Phase 2," 7th ISCOPS, Nagasaki, 1997, available online at http://www.spacefuture.com, also in 0065-3438 7th Pacific Basin Societies International Space Conference, VOL 96, pp. 631-646, 1997.
- Collins, P., Iwasaki, Y., Kanayama, H. and Ohnuki, M, "Commercial Implications of Market Research on Space Tourism," Journal of Space Technology and Science, vol.10, No. 2, pp. 3-11, 1994, available online at http://www.spacefuture.com
- Collins, P., Iwasaki, Y., Kanayama, H., Okazaki, M., "Potential Demand for Passenger Travel to Orbit," Engineering Construction and Operations in Space, 1994, ASCE, pp. 578-586.
- Collins, P., Stockmans, R. and Maita, M., "Demand for Space Tourism in America and Japan, and its Implications for Future Space Activities," Advances in the Astronautical Sciences, Vol 91, pp 601-610, 1995, available online at http://www.spacefuture.com
- Crouch, G., "Demand Elasticities in International Marketing A Meta-Analytical Application to Tourism," Journal of Business Research, Vol. 36, No. 2, pp. 117-136, 1996.
- Crouch, G., "Effect of Income and Price on International Tourism," Annals of Tourism Research, Vol. 19, No. 4, pp. 643-664, 1992.
- CSTS Alliance, Commercial Space Transportation Study Final Report, 1994.
- Eilingsfeld, F., and Abitzsch, S., "Space Tourism for Europe -A Case Study," paper IAA.1.2-93-654, 44th Congress of the International Astronautical Federation, October 1993.
- Lathiras, P., Siriopoulos, C., "The Demand for Tourism to Greece: A Cointegration Approach," Tourism Economics, Vol. 4, June 1998, pp. 171-185.
- Law, R., Au, N., "A neural network model to forecast Japanese demand for travel to Hong Kong," Tourism Management, Vol. 20, No. 1, pp. 89-97, 1998.
- Olds, J., McCormick, D, Charania, A., and Marcus, L., "Space Tourism: Making It Work for Fun and Profit," IAF paper IAA-00-IAA.1.3.05, 51st Congress of the International Astronautical Federation, October 2000.

- Olly, B., "An evaluation of the potential demand for Space Tourism within the United Kingdom," Bournemouth University, Dorset, England, 1999, available online at http://www.spacefuture.com
- Penn, J. and Lindley, C., "Requirements and Design for Space Tourist Transportation," IEEE aerospace conference, Piscataway, NJ. Pp. 359-382, 1997
- Space Tourism Initiative with bibliography, http://www.hfni.gsehd.gwu.edu/~spctour/index.html
- Turner, L., Reisinger, Y. and Witt, S., "Tourism Demand Analysis Using Structural Equation Modelling," Tourism Economics, Vol. 4, December 1998, pp. 301-323.
- Witt, S., and Moutinho, L., Tourism Marketing and Management Handbook 2nd Ed., Prentice Hall, New York, 1994.
- Wolff, E., "How the Pie is Sliced," The American Prospect #22, Summer 1995, available online at http://epn.org/prospect/22/22wolf.html.

### **Organizations**

- Space Adventures: 1-888-85-SPACE, http://www.spaceadventures.com/
- Space Tourism Initiative with bibliography, http://www.hfni.gsehd.gwu.edu/~spctour/index.html
- Space Travel and Tourism Division of the Space Transportation Association, http://www.spacetransportation.org/travelandtourism.htm
- Xprize Foundation // New Race to Space, http://www.xprize.org/.

### **Similar Advertising**

 Agarwal, V., Yochum, G., "Tourism and Advertising: Evidence from Virginia Beach," International Advances in Economic Research, Vol. 4, November 1998, pp.384-397.

### **Similar Ventures**

Incredible Adventures - Adventure Travel Around the World, http://www.incredible-adventures.com/

- McLucas, J., "Space Commerce," Harvard University Press, Cambridge, London, 1991.
- O'Halloran, T., "Atlantis Adventures: Development of Undersea Tourism Attractions," Proceedings of the 1996 world congress on coastal and marine tourism: experiences in management and development, Honolulu, HI, p. 359, 1998.
- Space Adventures: 1-888-85-SPACE, http://www.spaceadventures.com/

### **Space Architecture Synergy**

- "Space Tourism: A Flight of Fantasy or the Next Major Space Product?, "Space exploration and utilization for the good of the world, 31st Space Congress, Proceedings of the Space Congress, Vol. 31, pp.8-35 8-42, 1994.
- Citron, B., "Space Tourism Could Drive Space Development," Proc. L5, NSI, AAS, SEDS Space Development Conference, 1985.
- Collins, P. "Japanese Rocket Society's space tourism study program," Engineering Construction and Operations in Space 5, ASCE, pp. 399-405, 1996.
- Collins, P., Isozaki, K., "Recent Progress in Japanese Space Tourism Research," Proceedings of the IAF Congress, Paper no. IAA-97-IAA.1.2.02., 1997
- Collins, P., Stockmans, R. and Maita, M., "Demand for Space Tourism in America and Japan, and its Implications for Future Space Activities," Advances in the Astronautical Sciences, Vol. 91, pp 601-610, 1995, available online at http://www.spacefuture.com
- CSTS Alliance, Commercial Space Transportation Study Final Report, 1994.
- David, L., Walker, C., Citron, R., and Rogers, T., "The Space Tourist," Proceedings of Fourth Annual L5 Space Development Conference, AAS Science and Technology Series, vol 68, pp.179-209, 1985.
- Ehricke, K., "Space Tourism," Advances in the Astronautical Sciences, 23, 1968.
- Graham, D., "Space Policy 2000 Prime," The Journal of Practical Applications in Space, Vol. 3, Issue No. 4, Summer 1992.
- Hazelrigg, G., and Hymowitz, M., "Space Commercialization Lessons from History," Space Policy, May 1985.
- Institute of Electrical and Electronics Engineers, "What the United States Must Do To Realize the Economic Promise of Space," The Aerospace Research and Development

- Policy committee of the Institute of Electrical and Electronics Engineers, Inc. (IEEE), -- United States Activities, December 17, 1993.
- Nagatomo, M., Collins, P., "A Common Cost Target of Space Transportation for Space Tourism and Space Energy Development," Advances in the Astronautical Sciences, Vol. 96, pp. 617-630, 1997.
- Office of Technology Assessment, "Civilian Space Stations and the U.S. Future in Space," Washington, DC: U.S. Congress, Office of Technology Assessment, OTA-STI-241, November 1984.
- O'Neil, D. et al, "General Public Space Travel and Tourism Volume 1 Executive Summary," NASA and Space Transportation Association, Space Act Agreement study NP-1998-03-11-MSFC, available online at http://www.reston.com/nasa/03.25.98.sta.report.html
- Pelton, J., "Organizing Large Space Activities: Why the Private Sector Model Usually Wins," Space Policy, August 1992.
- Penn, J., Lindley, C., "Space Tourism Optimized Reusable Spaceplane Design," AIP Conference Proceedings, 0094-243X, Next Generation Launch Systems Conference, Issue 38, Pt. 3, pp. 1073-1090, 1997.
- Rogers, T., "The NASA-STA Cooperative Space Tourism Study," Engineering, Construction and Operations in Space, ASCE 6th International Conference, Conf. 6, Vol. 1/2, pp. 688-692, 1998.
- Rogers, T.F., "'The Fullest Commercial Use of Space' How the United States Should Now Go About Achieving It," November 26, 1995.
- Rogers, T.F., "The U.S. Government Civil Space Programme It Must Be Changed, Fundamentally and Soon," Space Policy, May 1992.

### **Technology Research**

- "NASA's 2001: A Leaner Space Odyssey," The Associated Press, Kennedy Space Center, March 2, 2001, available online at http://www.cnn.com/2001/TECH/space/03/02/no.spaceodyssey.ap/index.html
- Collins, P., and Ashford, D., Your Spaceflight Manual How You Could Be a Tourist in Space Within Twenty Years, (London: Headline Book Publishing Plc., 1990).
- Collins, P., Isozaki, K., "Recent Progress in Japanese Space Tourism Research," Proceedings of the IAF Congress, Paper no. IAA-97-IAA.1.2.02., 1997

- David, L., Walker, C., Citron, R., and Rogers, T., "The Space Tourist," Proceedings of Fourth Annual L5 Space Development Conference, AAS Science and Technology Series, vol 68, pp.179-209, 1985.
- Institute of Electrical and Electronics Engineers, "What the United States Must Do To Realize the Economic Promise of Space," The Aerospace Research and Development Policy committee of the Institute of Electrical and Electronics Engineers, Inc. (IEEE), -- United States Activities, December 17, 1993.
- Isozaki, K., et al, "Considerations on vehicle design criteria for space tourism," Acta Astronautica, 0094-5765, Vol. 37, pp. 223-238, 1995.
- Nagatomo, M., Hanada, T., Naruo, Y., "Study on Airport Services for Space Tourism," Advances in Astronautical Sciences, 0065-3438, Vol. 91, pp. 563-582, 1996.
- Office of Technology Assessment, "Civilian Space Stations and the U.S. Future in Space," Washington, DC: U.S. Congress, Office of Technology Assessment, OTA-STI-241, November 1984.
- Penn, J. and Lindley, C., "Requirements and Design for Space Tourist Transportation," IEEE aerospace conference, Piscataway, NJ. Pp. 359-382, 1997
- Stenger, R., "Space Adventurers Keep Eyes on X-Prize," CNN, June 9, 2000, available online at http://www.cnn.com/2000/TECH/space/06/09/x.prize/index.html.

### **Tourism Modeling**

- Agarwal, V., Yochum, G., "Tourism and Advertising: Evidence from Virginia Beach," International Advances in Economic Research, Vol. 4, November 1998, pp.384-397.
- Crouch, G., "Demand Elasticities in International Marketing A Meta-Analytical Application to Tourism," Journal of Business Research, Vol. 36, No. 2, pp. 117-136, 1996.
- Crouch, G., "Effect of Income and Price on International Tourism," Annals of Tourism Research, Vol. 19, No. 4, pp. 643-664, 1992.
- Lathiras, P., Siriopoulos, C., "The Demand for Tourism to Greece: A Cointegration Approach," Tourism Economics, Vol. 4, June 1998, pp. 171-185.
- Niininen, O., Riley, M., "Repetitive buying behaviour in tourism," Proceedings of the Annual Conference - Academy of Marketing, Sheffield Business School, pp. 412-415, 1998.

- Ong, C., "The Significance of Empirical Tourism Models,"International Congress on Modeling and Simulation, Vol. 4, pp. 271-278, 1995.
- Turner, L., Reisinger, Y. and Witt, S., "Tourism Demand Analysis Using Structural Equation Modeling," Tourism Economics, Vol. 4, December 1998, pp. 301-323.
- Witt, S., and Moutinho, L., Tourism Marketing and Management Handbook 2nd Ed., Prentice Hall, New York, 1994.
- Wolff, E., "How the Pie is Sliced," The American Prospect #22, Summer 1995, available online at http://epn.org/prospect/22/22wolf.html.

### **Travel Business Modeling**

- Law, R., Au, N., "A neural network model to forecast Japanese demand for travel to Hong Kong," Tourism Management, Vol. 20, No. 1, pp. 89-97, 1998.
- Pickrell, D., "Deregulation and the Future of Intercity Travel: Models of Intercity
  Travel Demand," Deregulation and the Future of Intercity Passenger Travel, MIT
  Press Series on the Regulation of Economic Activity, MIT Press, pp. 249-260, 1987.
- Wolff, E., "How the Pie is Sliced," The American Prospect #22, Summer 1995, available online at http://epn.org/prospect/22/22wolf.html.

### **Vehicle Designs**

- "Hilton Looks to Space," The Associated Press, Los Angeles, September 22, 1999, available online at http://abcnews.go.com/sections/travel/DailyNews/space\_hotel990922.html
- Collins, P. "Japanese Rocket Society's space tourism study program," Engineering Construction and Operations in Space 5, ASCE, pp. 399-405, 1996.
- Collins, P. and Isozaki, K., "JRS Research Activities for Space Tourism," Advances in the Astronautical Sciences, 0065-3438, Vol. 91, pp. 521-528, 1996.
- Collins, P., Isozaki, K., "The Japanese Rocket Society's Space Tourism Research," International Symposium on Space Tourism, Bremen, 1997, available online at http://www.spacefuture.com

- Collins, P., Isozaki, K., "The JRS Space Tourism Study Program Phase 2," 7th ISCOPS, Nagasaki, 1997, available online at http://www.spacefuture.com, also in 0065-3438 7th Pacific Basin Societies International Space Conference, VOL 96, pp. 631-646, 1997.
- CSTS Alliance, Commercial Space Transportation Study Final Report, 1994.
- Fowler, C., and Sherwood, B., "Feasibility of Commercial Resort Hotels in Low Earth Orbit," presented at the 1991 ISDC Conference, San Antonio, Texas.
- Isozaki, K., et al, "Considerations on vehicle design criteria for space tourism," Acta Astronautica, 0094-5765, Vol. 37, pp. 223-238, 1995.
- Isozaki, K., Taniuchi, A., and Yonemoto, K., "Vehicle Design for Space Tourism," ITS 94-g-22p.
- Koelle, D., "A Cost Engineered Launch Vehicle for Space Tourism,: 49th International Astronautical Congress, paper IAA-98-IAA.1.5.07, 1998.
- Olds, J., McCormick, D, Charania, A., and Marcus, L., "Space Tourism: Making It Work for Fun and Profit," IAF paper IAA-00-IAA.1.3.05, 51st Congress of the International Astronautical Federation, October 2000.
- Payton, G., and Sponable, J., "Single Stage to Orbit: Counting Down," Aerospace America, April 1991.
- Penn, J. and Lindley, C., "Requirements and Design for Space Tourist Transportation," IEEE aerospace conference, Piscataway, NJ. Pp. 359-382, 1997
- Penn, J., Lindley, C., "Space Tourism Optimized Reusable Spaceplane Design," AIP Conference Proceedings, 0094-243X, Next Generation Launch Systems Conference, Issue 38, Pt. 3, pp. 1073-1090, 1997.
- Tumilnson, R., "The First Human Town In Space," Space News, October 9-15, 1995.

•		

### Space Tourism: Making It Work for Fun and Profit

le filhari ha filha filhan ku dina mid tibli a babalha dha a sa a si sa si sa sa

http://www.ssdl.gatech.edu/~gt3562b/ST\_Update.html

Dr. John Olds David McCormick Ashraf Charania Leland Marcus





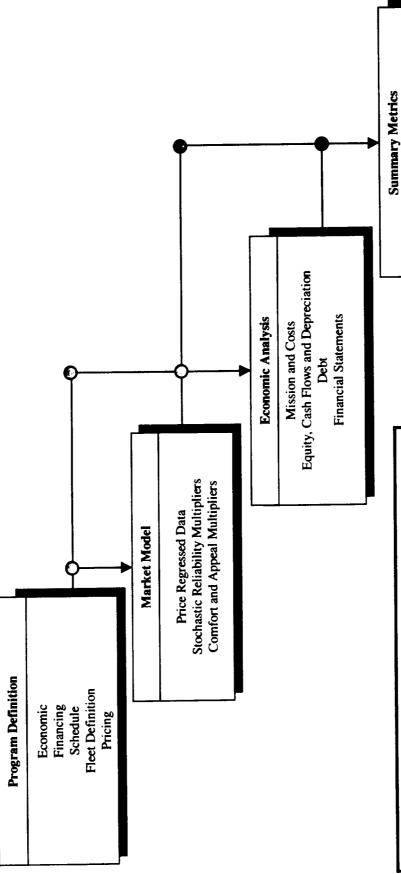
### Overview

- Motivation
- LMNoP Model Development
- Market Model
- Reliability
- Economics
- Evaluation of Four "Current"
   Candidate Concepts
- Ranked Identification of Economic Drivers
- "What If" Economic Scenarios
- Conclusions



### iro/12.00/3

# LMNoP Design Structure Matrix



Excel Workbook (1.2 Meg)

Multiple Sheets, Links, Equations

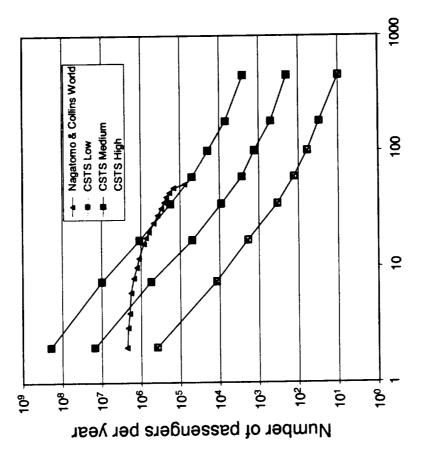
•Crystal Ball Probabilistic Simulation

ROI Revenue NPV Max. Exposure Total Number of Failures



### Base Market Curves

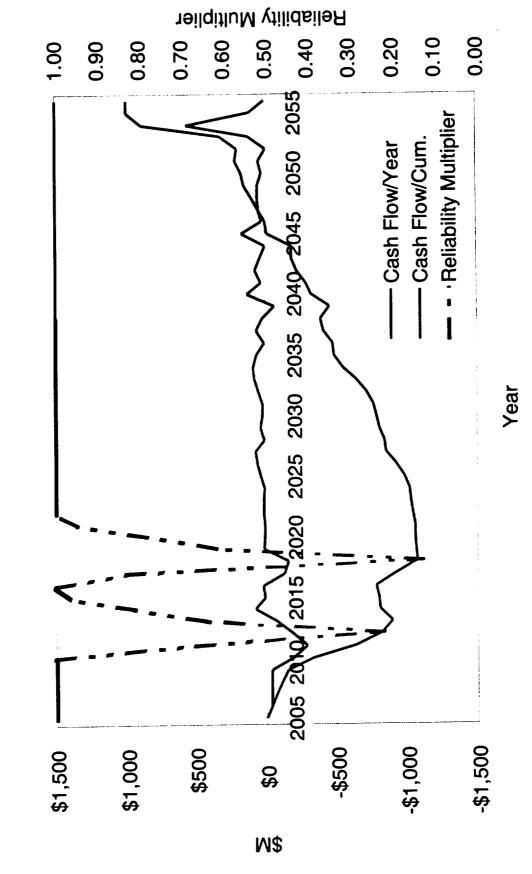
- Basic curves
- Cross section interpolation
- Normal distribution representation
- Mean and std. deviation interpolation



Ticket Price (\$K)



# Sample Cash Flow w/ Reliability



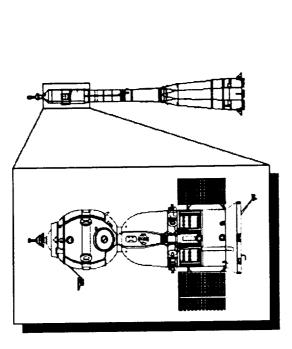


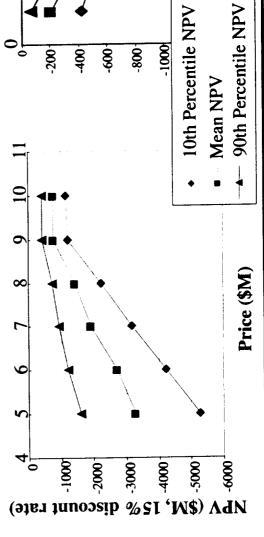
### Model Test: Example Vehicles

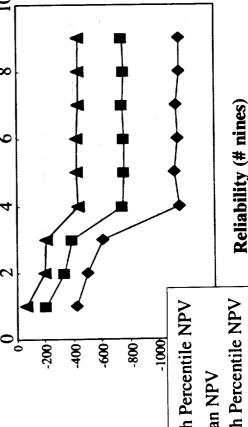
<u>Adriada appliation fürbindia ilia iliadilia</u> e. e. es exercio con en en en en en en

## Example: Soyuz Purchase

- Russian ELV/Capsule
- 3 passengers (<5 flights/year)
- \$0 DDT&E, \$0 TFU
- \$28M recurring (launch fee)
- Overall Market Multiplier of 0.2







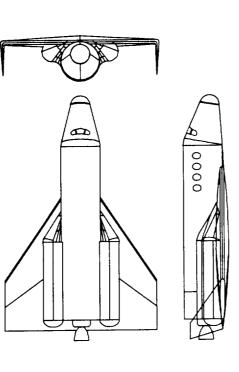
2000 Space Systems Design Lab Open House and Review Day

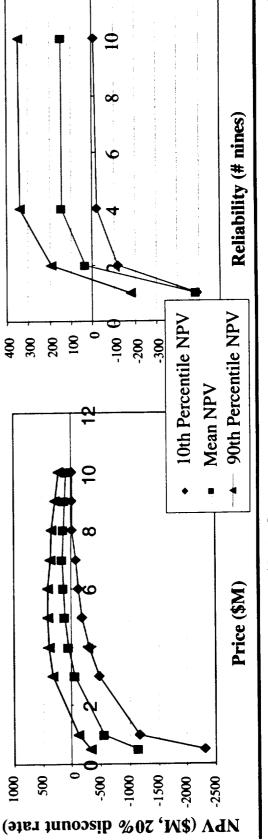


### po/12.00/8

## Example: Sub-Orbital RLV

- X-Prize Class Vehicle
- 10 passengers (<2 flights/year)
- Single LOX/Kerosene engine
- \$3B DDT&E, \$ 1B TFU
- Overall Market Multiplier of 0.5







## Example: SpaceCab for RLV

75 Passengers

i - es de rapidad de la company de la desta de la desta de la company de

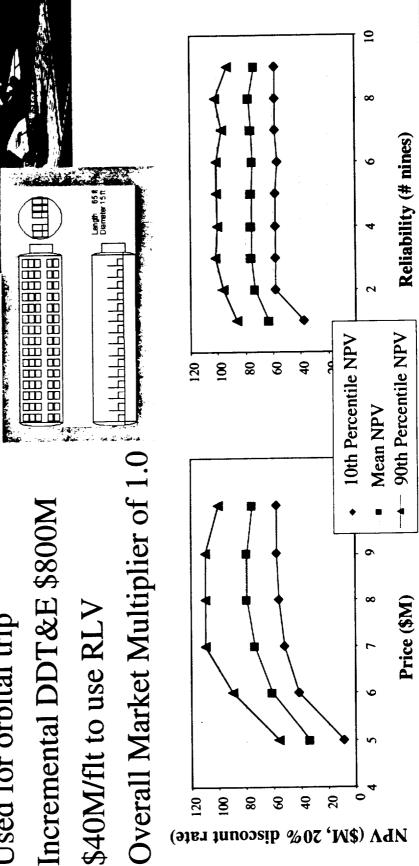
- Carried by 2<sup>nd</sup> generation RLV
- Used for orbital trip
- Incremental DDT&E \$800M
- \$40M/flt to use RLV

20

8

8

NPV (\$M, 20% discount rate)

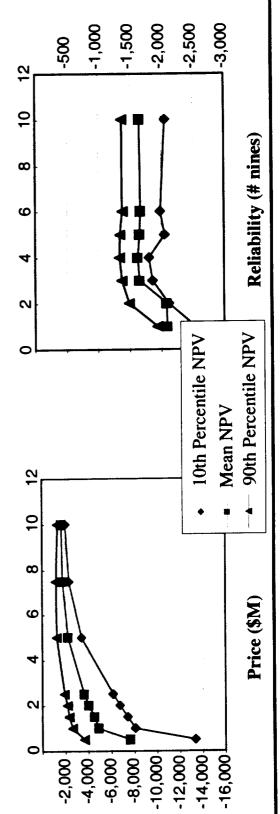




20

## Example: Advanced RLV

- 3rd generation RLV
- 27 passengers
- HTHL RBCC SSTO
- \$5B DDT&E, \$4B TFU
- Recurring Costs \$7M/flight
- Overall Market Multiplier of 6.0





hadadilladilada pakinistalise ilkulustalistandukutustustustaan ilususi oo oo oo oo



### Screening Method

- Two level Design of Experiments array
- Linear model
- Testing for effects
- 32 Run fractional factorial for 24 variables selected
- Provides all first order effects
- Provides some highly confounded second order effects
- Discriminate using 80% confidence level of NPV



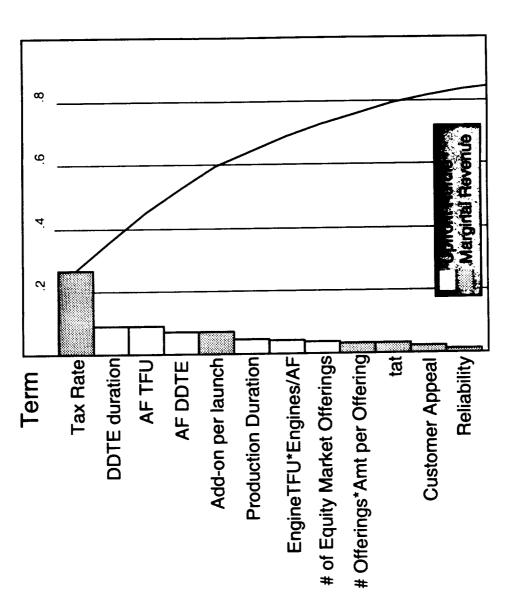
### jro/12.00/13

## Screening Variables

	Near Term	Term	Far Term	erm
Variable	Low (-1)	High (+1)	Low (-1)	High (+1)
Engine TFU	\$6M	\$10M	\$62M	\$104M
Engine Life	75 fits.	125 fits.	375 fits.	625 fits.
Engines per AF	-	2	4	9
Equity market offerings	2	4	2	4
Capital on hand	\$1.5B	\$2.5B	\$1.5B	\$2.5B
Tax rate	%0	37.5%	%0	37.5%
Interest rate	7.5%	12.5%	7.5%	12.5%
Equity financing offerings	2	4	2	4
Fixed SG&A expense	\$22.5M	\$37.5M	\$22.5M	\$37.5M
Variable SG&A expense	\$100K	\$1M	\$100K	\$1M
DDT&E duration	2 years	4 years	3 years	5 увагѕ
Time for production	1 year	2 years	1 year	2 years
Time to depreciate assets	3 years	7 years	3 years	7 years
Passenger Capacity	8	12	23	27
Vehicle Reliability	%66	86.66	%6.66	%6666.66
Airframe life	375 fits.	625 fits.	750 fits.	1250 fits.
Turnaround time	5 days	7 days	5 days	7 days
Time in flight	0.5 days	1 day	1 day	3 days
Airframe DDT&E	\$2.25B	\$3.75B	\$5.78B	\$9.63B
Airframe TFU	\$750M	\$1.25B	\$1.1B	\$1.8B
Amount at equity offering	\$375M	\$625M	\$375M	\$625M
Engine DDT&E	\$OM	\$0.1M	\$333M	\$368M
Advertising fee	\$0	\$0.5M	\$0	\$0.5M
Market Appeal Factor	0.25x	0.5x	2x	8x

## Near Term Results: 80% NPV

- Based on Suborbital RLV
- Pareto Analysis
- Interactions make sense
- Scheduling factors important



Percent Response

Percent Response

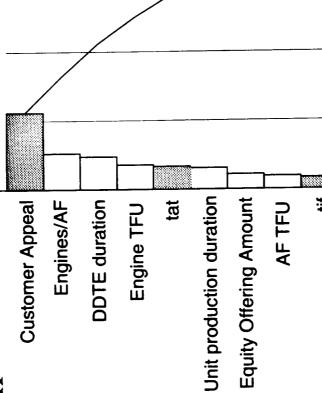
# Far Term Results: 80% NPV

Based on 3rd Gen RLV

Pareto Analysis

Much different result

Scheduling factors still important



EngineTFU\*Engines/AF

Wardings Revenue 9 ţţ Reliability Passengers/Launch Term

2000 Space Systems Design Lab Open House and Review Day



## Identify Economic Goals



# Near Term Results: Cost Goals

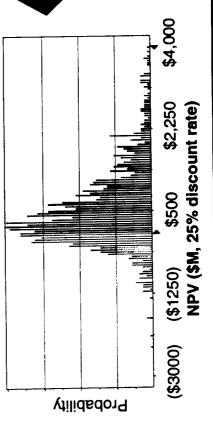
• \$8M Ticket Price

Change input variables to attain 80% confidence of positive NPV

• Error equation used

Error = 
$$\sum_{all \text{ variables}} \left( \frac{Variable\_setting-baseline}{Variable\_min-Variable\_max} \right)^{2}$$

Idealized	\$6M	**************************************	0%	7.5%	3 years	W.	99.9%	SiB	\$200M	STATATE	1st class
Baseline	\$8M	\$2B	30%	×01	3 years	.Tak.	%66	\$38	\$1B	307年	Coach
Variable	Engine TFU	Capital on hand	Tax Rate	Interest Rate	DDT&E duration	Production duration	Reliability	Airframe DDT&E	Airframe TFU	Add-on Contribution	Customer Appeal



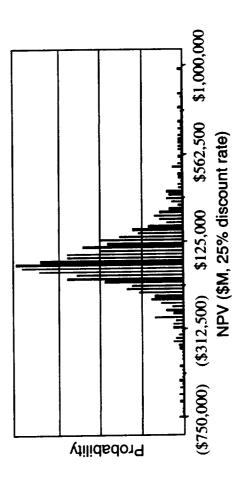


# Far Term Results: Optimistic Scenario

Variable Setting

\$20B \$100M	\$3B	S20M	\$10,000 per flight	1	%666666666	3,000 flights	\$15M per year	\$10,000 per flight	0.1 days	0.5 days	\$10,000 per flight	Hotel	\$10B	**************************************	27	med and oroc	3% per year	F SZOW
Airframe DDT&E	Engine DDT&E	Engine TPU	Recurring Cost	Engines per airframe	Reliability	Airframe & Engine Life	Fixed SG&A expenses	Variable SG&A expenses	Turn around time	Time in flight	Launch site fee	Customer Appeal	Capital on hand	Ticket Price	Passenger Capacity		Inflation Rate	Cost of failure


- \$15,000 Price
- ~600,000 Flights per Year
- Change input variables to a low-price, high volume scenario
- Results in large variance





## Unconsidered Benefits

- Local and Federal government incentives
- Training
- Tax Breaks
- Lottery marketing
- Theme park integration
- Space Sports / Reality Television
- CBS recently paid \$6.2B for NCAA Tournament rights
- \$40M for Destination Mir



### Conclusions

- Up-front cost critical for high ticket price, low flight rate ventures, even with \$3B on hand
- SpaceCab using separately developed RLV looks promising
- Best pricing scenario is platform dependent
- Optimization favors high price, low flight rate solution
- High Reliability (>.999999) required to benefit from low ticket price
- Marked uncertainty at low price (high flight rate) creates unacceptable spread (risk) in expected NPV



4			
			•

### Space Tourism: Making it Work for Fun and Profit

Dr. John R. Olds\*, David McCormick\*, Ashraf Charania\* and Leland Marcus\*
Space Systems Design Laboratory
School of Aerospace Engineering
Georgia Institute of Technology, Atlanta, GA 30332-0150

### **ABSTRACT**

This paper summarizes the findings of a recent study of space tourism markets and vehicles conducted by the Space Systems Design Laboratory at Georgia Tech under sponsorship of the NASA Langley Research Center. The purpose of the study was to investigate and quantitatively model the driving economic factors and launch vehicle characteristics that affect businesses entering the space tourism industry. If the growing public interest in space tourism can be combined with an economically sound business plan, the opportunity to create a new and profitable era for space flight is possible. This new era will be one in which human space flight is routine and affordable for many more people. The results of the current study will hopefully serve as a guide to commercial businesses wishing to enter this potentially profitable emerging market.

### **NOMENCLATURE**

AF	airframe
DDT&E	design, development, testing and
	evaluation
FY2000	fiscal year 2000
IOC	initial operating capability
IRR	internal rate of return
LMNoP	Launch Marketing for Normal People
NASA	National Aeronautics and Space
	Administration
NPV	net present value

Assistant Professor, School of Aerospace Engineering, Senior Member AIAA.

Copyright ©2000 by John R. Olds and David J. McCormick. Published by the American Institute of Aeronautics and Astronautics, Inc., with permission. Released to IAF/IAA/AIAA to publish in all forms.

RLV reusable launch vehicle
SG&A Selling, General and Administration
TAT turn around time
TFU theoretical first unit

TIF time in flight

### INTRODUCTION

### Study Overview

The present research was conducted in four distinct phases. Phase 1 consisted of the development of a new flexible modeling tool for simulating the future space tourism launch market. This new tool, LMNoP, predicts the number of passengers (space tourists) available to the market in any given year as a function of ticket price, expanding market size, perceived reliability, number of launch sites, orbital vs. passenger sub-orbital capabilities, accommodations, airframe lifetime, and other with launch vehicle Coupled variables. characteristics such as development cost, turnaround time, recurring cost, and number of passengers, the LMNoP model allows an analyst to model the economic attractiveness of any proposed space tourism scenario. LMNoP is a stochastic model and directly treats uncertainty in market size and growth using Monte Carlo simulation techniques. The economic results are therefore distributions of expected return on investment, net present value, etc. for an optimized ticket pricing strategy. Phase 2 has tested this new tool is tested on several proposed space tourism transportation options to determine if any makes a strong business case. Phase 3 of the project has identified and prioritized the major economic drivers for a profitable business case and has useful established goals/targets for the most important

<sup>-</sup> Graduate Research Assistant, School of Aerospace Engineering, Student Member AIAA.

vehicle characteristics (e.g. reliability > 0.9999, investment cost < \$1.5B). Phase 4 used the sensitivities generated by Phase 3 to find an economically viable space tourism transportation option.

### **Background**

As regular Space Shuttle and Soyuz flights make spaceflight seem routine to many people, the subject of private space tourism is making appearances in the popular press with increasing regularity.




Figure 1 - Space Tourism Theme Park.

The conclusions of many studies to date are that this business area will be lucrative. Penn and Lindley conclude that with near-term reusable technology, a viable space tourism business can be created using very high flight rates and inexpensive propellants.1 They also conclude that the market size is adequate to support the industry. The argument was a the extremely high flight rates, the cost of expensive cryogens actually became a driving factor in cost, contrary to current launch vehicles, where propellant costs are small enough compared to other costs that they can essentially be overlooked. To further bolster reusable launch vehicle flight rates, synergies between a high flight rate space tourism model and a high flight rate cargo market like space solar power were also identified.2 A similar conclusion is reached by Rogers who supports a shift in mindset for future launch vehicle projects to vehicles with high operability and low costs for launch.<sup>3</sup>

To assist the space tourism segment of the industry, there are many other synergies with ground-based industries such as theme parks and advertising.<sup>4</sup> These could help reduce some of the economic burden when compared to an exclusive passenger carrier activity. These ground-based industries could also be enablers for space tourism.

Factors such as this combined with the promises of certain new technologies intended to make human space flight both safer and more cost effective, make private space flight seem more likely than ever.

### **Motivation**

Point - Spaceflight has intrigued the popular consciousness since before mankind even knew of its possibility. The vastness of the cosmos combined with the feeling of discovery is an experience enjoyed by most only vicariously through astronauts. Just as atmospheric flight was first only experienced by few onlookers gawking at early barnstorming and select members of the military, then progressed to be experienced by only the very wealthy to the current day or routine air travel, space travel should eventually progress to the average person. It is the destiny of spaceflight to follow this same paradigm and open the heavens to the masses.

Counterpoint – That's all great, but I want to make money.

To date, it has been hard to get around Counterpoint. Certainly, as evidenced by government programs, it is technically feasible to send humans into space for extended periods of time and return them safely to earth. Thus, the economic challengeis the only thing standing in the way of the enjoyment of space for orders of magnitude more people than enjoy it today. What cost goals do the aerospace community

have to meet in order to bring this industry to fruition?

To answer those questions as well as aid future inquiries into the business of space tourism is essential to its emergence. At the center of this research is a stochastic cost analysis used to evaluate several concepts, identify driving factors in the economic viability in selected areas of the design space and then use this information in a cost-as-an-independent-variable analysis to determine the "break points" for the values of the input variables for the cost analysis. These "break points" should show how far this industry must go to be successful.

### LAUNCH MARKETING FOR NORMAL PEOPLE (LMNOP)

### **Overview**

LMNoP is a new stochastic Microsoft Excel<sup>®</sup> business simulation for space tourism created during the course of this research. It takes vehicle economic characteristics such as design, development, testing and evaluation (DDT&E.) theoretical first unit (TFU) cost, reliability, etc. and inserts these data into a random process simulation. This simulation then does a life cycle cost analysis on the vehicle based on input from a stochastic market demand model, a consequence-based vehicle failure simulation and a customer-appeal analysis module.

These then use pseudo-random number generation to create a different scenario for each recalculation of the model. The model is run on the order of one thousand trials and a distribution for economic evaluation parameters is generated. These distributions provide economic feasibility information in the form of probability distributions.

### Life Cycle Cost

LMNoP builds a vehicle development program around projected space tourism market demand. The financial qualities of that program are

determined from user defined programmatic and cost variables. The company that is building the vehicle is assumed to be the same as the provider of launch service for the space tourists.

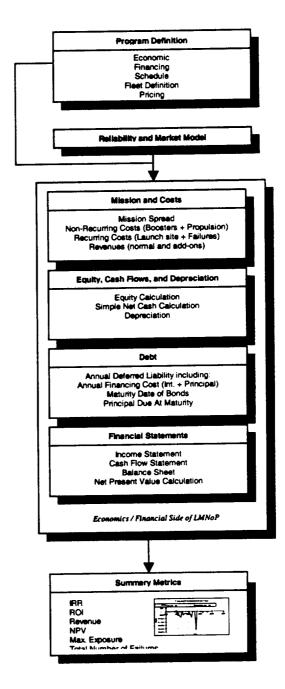


Figure 2 - LMNoP Economic Schematic

LMNoP does not have the capability to cost concepts given a particular vehicle definition. The costs in the model come from other sources (such as from literature reviews for existing concepts like the Soyuz or cost estimating relationships for Hyperion<sup>10</sup>). These costs are integrated into the LMNoP financial engine in order to determine the full financial scope of the project. LMNoP is robust enough to handle different vehicle concepts, development schemes, financing plans, and pricing structures. LMNoP is also well suited to handle new developments in operations through its use of a site fee. A built in assumption is that no vehicle will build its own indigenous launch facility (with associated capital expenditures) but rather pay user fees at some future spaceport or lease operations at existing facilities.

The economic and financial portions of the LMNoP model obtain inputs from the program definition, flight reliability, and multipliers section of the model. Financial metrics like internal rate of return (IRR) and net present value (NPV) are determined through calculation of specific program costs. These are then coupled with user-defined pricing with associated multipliers that originate in other parts of the model. Five sets of program definition inputs are needed. These are broken into economic, financing, schedule, fleet, and pricing.

### Program Definition

The economic variables that need to be defined for each analysis include the dollar year that all subsequent values are based upon, inflation rate, tax rate, discount rate, and average annual interest rate (used for calculation of the interest that needs to be paid on deferred liability or debt).

The financing variables include those that determine both the frequency and amount of equity (i.e. stock) offered as well as the per-year fixed and per-flight variable selling, general, and administrative (SG&A) expense.

The scheduling variables include user determination of initial operating capability

(IOC,) program termination, years for vehicle development, and years to ramp up to full operability. Before any flights can occur, LMNoP (based upon user input) segments airframe and engine development into appropriate years before IOC.

The model can handle up to three new, separate vehicle sub-developments in the program (with the capability of modeling up to two stages for each vehicle). This can account for the same company building a sub-orbital vehicle and then transitioning in a future year to an orbital vehicle. For each stage of the vehicle (as well as where appropriate its associated propulsion module) the following fleet definition variables are needed: passenger capacity per launch, overall reliability, flight lifetime, turn-around time, time in orbit, DDT&E cost, TFU cost, learning effects, and government contribution percentages.

The pricing variables include insurance definitions, charges for failures, and site fee costs per flight. Insurance in this case refers only to vehicle liability insurance per flight based upon the expected probability of failure (1- overall reliability) multiplied by the TFU cost of the vehicle's airframe and engine. If there is a failure in any particular year, two economic effects instantly result: namely the company is out of business for a specified number of years (accepting a user defined one-time charge to account for program recovery and victim redress) and all subsequent insurance changes per flight increase by a certain user defined percentage.

If the vehicle is modeled as an already existing development (i.e. like a Soyuz) a set recurring cost per flight can be set. Yearly pricing options include both static and varying (based upon either a linear or quadratic pricing). Up to five different revenue types can be used to account for additional revenues from non-direct sources (i.e. advertising on vehicle, television revenue, etc.).

### **Financials**

A separate mission and costs section determines the spread of flights dependent upon market captured for various prices. This translates into (booster/propulsion costs non-recurring development and government contribution), recurring costs (launch site fees and business failure charges), and revenues (from static/ variable pricing and revenue add-ons). Equity calculations are then determined along with associated deprecation schedules. Deprecation is defined using U.S. government standards based upon a 5-year depreciation of fixed assets. A separate debt calculation is made with the assumption that negative cash flows in any given year (after accounting for revenue and equity infusion) are paid off using either long or shortterm bonds (20, 15, 10, 5, or 1 year varieties). For this financial analysis, the free cash flow is defined in Eqn. 1.

Earnings before Interest and Taxes (EBIT)

- Taxes (tax shields from negative income years carried over until exhausted by tax liability)

(1)

- Capital Expenditures (airframe and engine acquisition)

+ Depreciation

= Free Cash Flow

All the above information is aggregated to obtain the discounted cash flows and associated summary metrics like NPV (for NPV, based upon user defined discount rates).

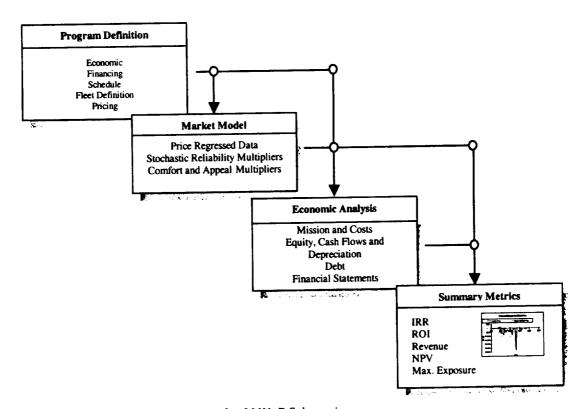


Figure 3 - LMNoP Schematic.

### Market Demand Model

The pre-adjusted market demand is based on a literature search. This search focused on survey results that specified launch market demand as a function of ticket price. It resulted in two market surveys that are used in LMNoP.

The primary source for market information is the Commercial Space Transportation Study conducted by a consortium of aerospace companies for the National Aeronautics and Space Administration (NASA.)<sup>5</sup> This provides information based on worldwide incomes and the likelihood of those with sufficient income interested in a space trip purchasing a ticket. This represents a more bottom-up approach. The second is a top-down approach by Nagatomo and Collins.<sup>6</sup> This provides market survey data to augment the CSTS information. All market information used is for worldwide demand.

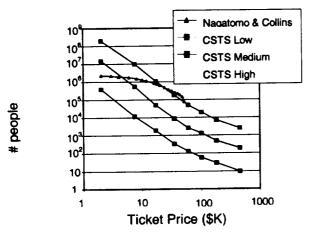


Figure 4 - Market Curves for LMNoP.

This results in a population of results for each of the price points of the investigation. To account for this population spread, a normal distribution is fitted to the data at selected price cross-sections. From this, the model interpolates the mean and variance of the normal distribution to obtain the probability distribution for the number of customers at a specified price. Then for each year of the simulation, a random member of that distribution is selected to be the number of

customers for that particular year. This results in a randomly fluctuating customer base for each simulation that tests the robustness of a project against changing market conditions.

This market information is then fed to the reliability and customer appeal modules for adjustment before it is sent to the life cycle cost model.

### Reliability Module

The reliability module contributes to LMNoP by placing a multiplier on the baseline customer demand information provided by the market module. When there are no failures, this multiplier is unity and there is no change to the remaining sections of LMNoP. Once a failure occurs, the module begins to modify the market demand as well as affect cash flow. Whether or not a failure occurs is modeled by a constant hazard rate for each year based on the number of flights in that year. There is no break-in period or age effects on reliability.

The most immediate impact of a failure in LMNoP is a fixed charge to the operating expenses of the company. This represents the liability associated with carrying members of the general public. This charge can be user-specified and should be in line with the expenses associated with an airline accident involving loss of life. The one time charge should be punitive enough so as to discourage reliability low enough to cause failure.

The second aspect of a launch failure is a complete shutdown of market demand and therefore flight operations while the cause of the failure is investigated and remedied. This period of time can be more than a year and significantly affects the profitability of a space tourism concept.

The third impact of a failure is a slow linear ramp-up in customer demand following a failure. This is designed to simulate the rebuilding of trust in the company over time after operating successfully.

The final impact of failure results from the possibility of a second failure during the rampup period. It is expected that this would completely obliterate public confidence in the project, driving market demand and therefore the flight rate of the project to zero. In LMNoP, this results complete business shutdown and halts life cycle cost analysis.

Fig. 3 shows an example of the market multiplier effect of a failure. There is a failure in year 25 and then another in year 30 during the recovery period. This is fatal to the business and the analysis of this case ends at that time.

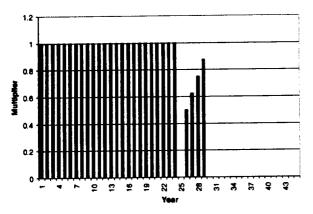


Figure 5 - Consequences of Failure.

### Customer Appeal Market Multipliers

It is obvious that certain entertainment value factors of a space tour will increase desirability. LMNoP divides these factors into comfort, visibility, duration and availability. Unfortunately, the literature search did not reveal the quantitative effects of these intangible items on customer demand, so engineering judgment determined the values for each of these factors.

### Comfort

Comfort is divided into four categories, all directly modeled after airline comfort levels. Comfort level for this model is primarily defines by the amount of volume afforded each passenger. LMNoP recognizes the following categories of passenger comfort:

- Sub-Coach This level of comfort is less than that of the average Coach-level airline flight. There is a minimal amount of room with no amenities. This has a market multiplication factor of 0.5.
- Coach This level is the same as that for airline coach class, with the exception of food and beverage service. It is doubtful this will be possible during an earth-to-orbit ascent. This has a market multiplication factor of 1.0
- Business Class This offers more room than coach, with the possibility of flight crew service during extended flights. This has a market multiplication factor of 1.5.
- First Class This is everything a first class passenger might expect on a major airline.
   This has a market multiplication factor of 2.0.

### Visibility

Visibility provides a better passenger experience and affects the market model as follows:

- Multiple people per window 0.5 times standard market.
- One window per person 1.0 times standard market.
- One large window per person 1.5 times standard market.
- "Glass ceiling" view 2.0 times standard market

### **Duration**

Duration of the flight also influences passenger experience and therefore affects the market as:

- Sub-Orbital 0.5 times standard market
- Single Earth Orbit 1.0 times standard market
- Multiple Earth Orbits 1.5 times standard market

### Space Hotel – 2 times standard market

### **Availability**

The number of global launch sites can affect the market size for a space entertainment venture. Here it is assumed that 3 launch sites enables global market capture. This is based on the assumptions of the market surveys that make up the base global market model that the three main markets for space tourism will be Europe, North America and the Pacific Rim. A curve fit to the market capture for 1, 2 and 3 sites was extracted and this is used as a multiplier for the base market model. This given in Eqn. 2:

$$0.57735\sqrt{Number\_sites}$$
 (2)

### **CONCEPT RESULTS AND DISCUSSION**

### Overview

To both test the LMNoP model and see where several concepts stand as far as their profitability in a space tourism environment, LMNoP was run on four concepts. They vary from currently flying (Soyuz) to many years into the future using a representative third generation launch vehicle concept. All analyze the business case for an owner/operator of some type of hardware component for carrying people into space.

### Soyuz Purchase

The Soyuz (Fig. 6) test is designed to test current space tourism opportunities using the LMNoP model. Because trips to Mir via Soyuz capsules are already being marketed to an elite clientele, this should give a relative idea of how our modeling technique would evaluate such a plan. The basic idea is to purchase a Soyuz flight for a fixed price for 3 passengers from the Russian government in exchange for an orbital flight for paying passengers. This is a low upfront investment space tourism strategy.

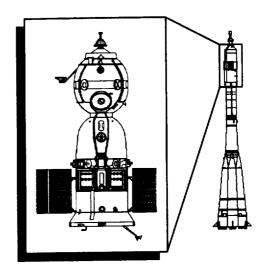


Figure 6- Soyuz Spacecraft and Launch Vehicle.8

### **Concept Assumptions**

Soyuz was selected to represent using a current expendable launch vehicle in the space tourism market. Because it used existing technology DDT&E and TFU were assumed to be zero. Also, because there was no risk associated with developing a new launch system, the discount rate for calculating NPV was chosen as 15%, the lowest of all the candidate designs. The fee paid to the Russian government is assumed to be \$28M.

### Price Sweep

As is evident from Fig. 7, the optimal pricing strategy is largely determined by the price paid to the Russian government for the Soyuz launch. This optimal price is very close to the maximum of \$10M per passenger for the LMNoP market model. It is to be expected as the cost to the space tour company is \$9M per person on the flight. This profit margin does not compare well to the 15% discount rate. The price also means this is not the gateway to space for the average person.

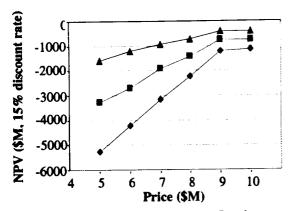


Figure 7 - Price Sweep for Soyuz Purchase.

### Reliability Sweep

Fig. 8 is a very interesting result. Here, the lower the reliability, the better the business case. This is because the project does better when it is driven out of business early by the failure model. Obviously, this should not be taken as encouraging low launch vehicle reliability, but it may indicate a proper time limit on this particular project. This trade was done for a constant \$10M ticket price.

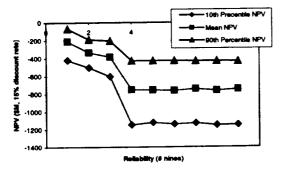


Figure 8 - Reliability Sweep.

### Sub-orbital Reusable Rocket

The inclusion of this vehicle is designed to test the feasibility of near-term sub-orbital Reusable Launch Vehicles (RLV's) at providing entertainment class space transportation. When compared to an orbital rocket of similar design, the sub-orbital rocket is much smaller, with lower up front and operating costs. It also performs a less stressful mission profile than a comparable orbital RLV.

### **Concept Assumptions**

This vehicle is an X-Prize-class 10 passenger sub-orbital reusable rocket. It has one rocket engine for power and a wing-body configuration using kerosene for fuel and liquid oxygen for oxidizer. As it requires cargo aircraft transportation to return to the launch site, this amount is included in the launch site fee. It is important to note that this is a zero-order estimate and not a complete concept, but it should be representative of this class of vehicle. The engineering vehicle characteristics are given in Table 1.

Table 1 - Sub-Orbital Vehicle Characteristics

Parameter	Value
Gross Weight	265 klb.
Dry Weight	35 klb.
Vacuum Thrust	370 klb.
Sea Level Thrust	330 klb.
Mass Ratio	6.80

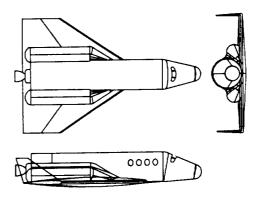


Figure 9 - Sub-Orbital Vehicle Three View.

### Price Sweep

It is evident from Fig. 10 that there is an optimum price at around \$8M. This is not surprising since there is a recurring cost associated with this vehicle on the same order of magnitude as this ticket price.

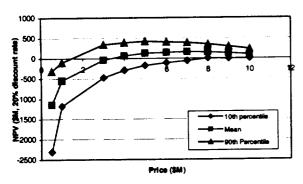


Figure 10 - Price Sweep for Sub-Orbital Rocket.

### Reliability Sweep

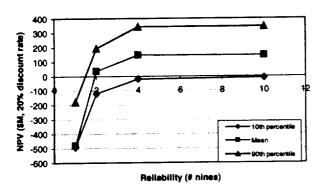


Figure 11 - Reliability Sweep for Sub-Orbital Rocket.

The reliability sweep at a constant ticket price of \$8M for this vehicle shows a more conventional set of curves than that of the Soyuz purchase plan. It appears that a vehicle of this type will need 99.99% (four nines) reliability in order to avoid economic penalties for failure. All three confidence levels seem to follow the same trend.

### Second Generation RLV Add-on Module

There is a chance that in the near future, there will be a commercial RLV with the capability to return payload from orbit. If the reliability of this RLV is high enough, a low cost option for space tourism might be to use this existing platform with the addition of a passenger pod, or SpaceCab. This concept represents minimal upfront cost with low recurring cost for an orbital vehicle.

### Concept Assumptions

SpaceCab uses a 2<sup>nd</sup> Generation (RLV) to carry a specially designed passenger cabin in its payload bay, similar to the way the Space Lab module rides in the payload bay of the Space Shuttle. The defining characteristics for this module are the number of passengers and total time on internal power. The number of passengers is determined by a gross mass constraint of 40 klb., the estimated payload capacity of a typical 2<sup>nd</sup> Generation RLV concept. Based on these weights, development costs are estimated at 912 M\$ DDT&E and 208 M\$ TFU. Because of this additional financial risk, the discount rate is 20%.

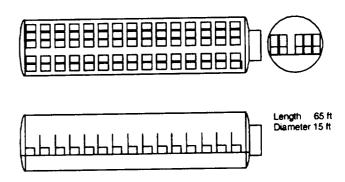


Figure 12 - Three View of Example Space Cab.

### Price Sweep

The pricing information for the SpaceCab in Fig. 13 concept seems to indicate the higher, the better. From this graph, an optimum ticket price of \$10M is selected. This is partly due to its positive NPV and partly due to it low NPV variance.

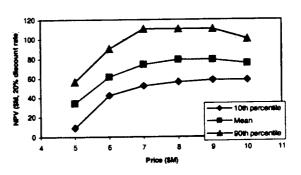


Figure 13 - Price Sweep of RLV Add-on Module.

### Reliability Sweep

The curves for reliability in Fig. 14 show that the concept is fairly insensitive to the possibility of failure. This is most likely due to its low flight rate and high ticket price. Only when the chance of failure is greater than one percent does the NPV begin to suffer.

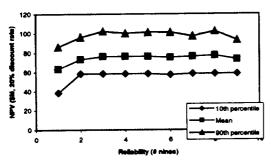


Figure 14 - Reliability Sweep of RLV Add-On Module

### Third Generation Dedicated RLV

An advanced third generation RLV was tested to determine how well a dedicated space tourism vehicle designed to ferry passengers to and from low earth orbit would fare economically. This vehicle has a considerable non-recurring cost with low recurring cost. It also has a high level of customer appeal, which helps the market demand.

### **Concept Assumptions**

Here a modified third generation launch vehicle (Fig. 15) is considered. It is an RBCC-engined SSTO vehicle with horizontal takeoff and landing capability. It is assumed to be the transportation segment of an orbiting space hotel project and therefore has more market appeal than a simple orbital vehicle.

For the business analysis in LMNoP, an owner/operator is assumed for the launch vehicle and the passengers pay the transportation segment of their journey independently from the hotel stay. This somewhat isolates the business plan for the shuttle from the business plan for the hotel.

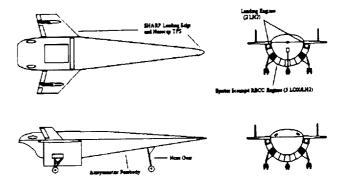


Figure 15 - Advanced RLV Three View

### Price Sweep

To get an idea of far future business opportunities, an advanced RLV concept was analyzed with LMNoP across a range of prices. Apparently, the low recurring cost estimate for this vehicle was not enough to overcome the high nonrecurring costs. This vehicle loses money for all price ranges relative to a 25% discount rate.

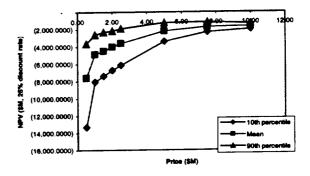


Figure 16- Price Sweep of Advanced RLV

### Reliability Sweep

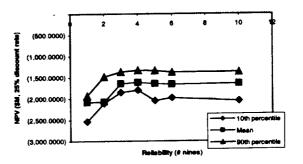


Figure 17 - Reliability Sweep of Advanced RLV

At the constant price of \$8M, it does not appear that the reliability required is any different from any other vehicle in this price range. Fig. 17 shows there is again a significant penalty for going below 99%, but reliability above that is more than able to support the flight rate.

### ECONOMIC PARAMETER SCREENING ARRAY

### **Purpose**

To determine the economic drivers for a successful space tourism business, a screening array was conducted on the inputs to LMNoP. These include the vehicle performance and cost characteristics as well as the business scheduling information, such as the amount of time for DDT&E and time to build the first vehicle. This test yields valuable information regarding where cost cutting efforts should be directed in commercial RLV technology for space tourism.

### Procedure

The screening array used for this test was a 32 run, 2 level fractional factorial design for 24 variables. This test yields unconfounded first order effect information with a small number of highly confounded second order effects. The final effect test was run both with and without the two level effects and showed little difference in the magnitude and ordering of the driving factors. This indicates that there is probably little interaction between the input variables.

The primary ranking criterion is the 80% confidence-level on NPV. This was chosen because it is a conservative measure of the profitability of the project being screened.

### **Variables**

The inputs variables for the screening arrays and a brief definition of each are described below:

- Engine TFU The theoretical first unit (TFU) cost of the first operational engine of the vehicle program. This value is irrespective of any learning curve effect.
- Engine Life The number of total flights before replacement of an engine on the vehicle is necessary.
- Engines/ airframe (AF) The number of engines per airframe for the vehicle.
- Equity market access count The number of rounds (years) during the life of the program when equity in the commercial entity is sold.
   Financing is accomplished by selling common stock or preferred stock to investors.
- Capital on hand The amount of capital possessed by the company at the beginning of the project. This value is irrespective of the project being evaluated for investment.
- Tax Rate The governmental tax rate on the commercial entity's net income.
- Interest Rate The basic value of the interest rate for long-term debt for the commercial entity (cost of debt capital).
- Equity financing frequency The number of years from one round of equity financing to the next (if multiple offerings are desired) starting from the second round of equity financing.
- Equity-offering amount The amount of equity in the commercial entity sold in each round (year) of financing.
- Fixed SG&A expense Balance sheet item, which combines base salaries, commissions, and travel expenses for executives and salespeople, advertising costs, and payroll expenses per year.

- Variable SG&A expense Balance sheet item, which combines incremental salaries, commissions, and travel expenses for executives and salespeople, advertising costs, and payroll expenses per launch.
- Time for DDT&E The number of years required for the vehicle airframe / engine design, development, testing, and evaluation (DDT&E).
- Time from Production to IOC The number of years from start of initial rate vehicle airframe and engine production to initial operating capability (IOC).
- Time to depreciate fixed assets The number of years used to depreciate all fixed assets in the program.
- Passengers per Launch The passenger capability of the vehicle.
- Reliability The overall system reliability of the vehicle (includes airframe and engine.)
- AF life The number of total flights before replacement of the airframe on the vehicle is necessary.
- Turn around time (TAT) The number of elapsed days it takes for a vehicle returning from a mission to be recycled in preparation for the next launch.
- Time in flight (TIF) The number of elapsed days for a typical vehicle mission.
- AF DDT&E The cost for design, development, testing, and evaluation (DDT&E) of the airframe of the vehicle.
- AF TFU The theoretical first unit (TFU) cost of the first operational airframe of the vehicle program.
- Engine DDT&E The cost for design, development, testing, and evaluation (DDT&E) of the engine of the vehicle.
- Add-on contribution per launch The additional revenue per launch obtained through non-primary sources.
- Customer Appeal Multiplier placed on haseline market demand to account for

factors such as comfort, flight duration and visibility

### Vehicle Test Variable Ranges

For the test on the near term sub-orbital and third generation orbital RLV's, the variables described in the variables section were used. All monetary values are for fiscal year 2000 (FY2000.) Their levels for these tests were as follows:

Table 2 - Settings for Sub\_Orbital RLV
Screening Array

Variable	Low	High
Engine TFU	\$6M	\$10M
Engine Life	75 flts.	125 filts.
Engines per AF	1	2
Equity market offerings	2	. 4
Capital on hand	\$1.5B	\$2.5B
Tax rate	0%	37.5%
Interest rate	7.5%	12.5%
Equity financing offerings	2	4
Fixed SG&A expense	\$22.5M	\$37.5M
Variable SG&A expense	\$100K	"\$1M
DDT&E duration	2 years	4 years
Time for production	1 year	2 years
Time to depreciate assets	3 years	7 years
Passenger Capacity	8	12
Vehicle Reliability	0.99	0.9999
Airframe life	375 flts.	625 flts.
Turnaround time	5 days	7 days
Time in flight	0.5 days	1 day
Airframe DDT&E	\$2.25B	\$3.75B
Airframe TFU	\$750M	\$1.25B
Amount at equity offering	\$375M	\$625M
Engine DDT&E	\$0M	\$0.1M
Advertising fee	\$0	\$0.5M
Market Appeal Factor	0.25x	0.5x

### Table 3 – Variable Settings for Advanced RLV Screening Array

Variable	Low	High
Engine TFU	\$62M	\$104M
Bagine Life	375 flts.	#625 flts.
Engines per AF	4	6
Equity market offerings	.2	4
Capital on hand	\$1.5B	\$2.5B
Ancrate	0%	. 37,5%
Interest rate	7.5%	12.5%
Equity financing offerings	2	-4
Fixed SG&A expense	\$22.5M	\$37.5M
Variable SG&A expense	\$100K	\$1M
DDT&E duration	3 years	5 years
Time for production	1 year	2 years
Time to depreciate assets	3 years	7 years
Passenger Capacity	23	27
Vehicle Reliability	99.9%	99.9999 %
Airframe life	750 flts.	1250 flts.
Turnaround time	5 days	7 days
Time in flight	i day	3 days
Airframe DDT&E	\$5.78B	\$9.63B
Airframe TFU	\$1.1B	\$1.8B
Amount at equity offering	\$375M	\$625M
Engine DDT&E	\$333M	\$368M
Advertising fee	\$0	\$0.5M
Market Appeal Factor	2x	8x

### Results.

### Sub-orbital Reusable Rocket Variable Effects

The results for the sub-orbital RLV effect screening are interesting. As expected, the cost and scheduling variables are quite important to the response. However, the major player is the government tax rate. This is likely due to the fact that the bottom value of the experiment design for this variable was zero percent. Zero tax rate would reflect a potential tax-free policy for space tourism enterprises to help the industry get started. It is important to note that these rankings depend a great deal on the area of the design space being explored.

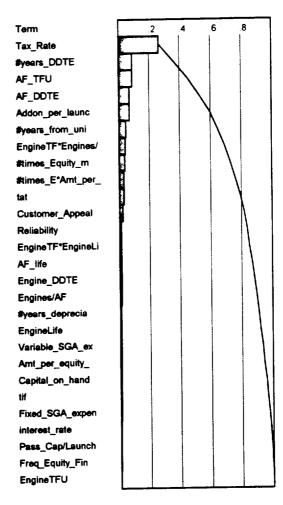


Figure 18- Pareto Plot for 80% Confidence NPV for Sub-Orbital RLV

Looking subjectively at this Pareto plot, the major variable players are:

- Tax rate
- Number of years for DDT&E
- Airframe TFU
- Airframe DDT&E
- Add-on revenue per launch
- Number of years from unit production to IOC
- Engine TFU

Engine TFU must be considered because of its interaction with engines per airframe. This information will serve as a guideline when conducting the space tourism economic goal search.

### Third Generation RLV Variable Effects

The advanced RLV has customer appeal as its major factor. This translates to increased importance of the market prediction model variance for this concept. It should be noted that the overall effect of Engines/AF is to change the cost values for the engines. Therefore, the importance of all these variables can be considered linked.

Again looking subjectively at the Pareto plot, the major drivers are:

- Customer appeal
- Engines per airframe
- Number of years for DDT&E
- Engine TFU
- Turn around time
- Number of years from unit production to

Most of the other effects are likely due to noise.




Figure 19 - Pareto Plot for 80% Confidence NPV for Advanced RLV

### PRIORITIZED GOALS FOR SELECTED CONCEPTS

### **Procedure**

For this part of the research, the variable inputs of LMNoP are changed until a viable space tourism project is attained (defined as 80% confidence of positive NPV.) This is done for the purpose of identifying an example of what cost goals will result in a viable project. Of course, it must be said the settings that result in a viable vehicle are not unique.

This is done for two vehicle projects. The first is the near term technology sub-orbital rocket from the screening array. This viability search is based on changing the variable values from their baseline values. This is possible because of the near feasibility of the screening array results.

The test for the far term vehicle is somewhat different. Using contemporary estimates, the economic parameters for this vehicle were insufficient to yield a workable concept. This means the results of the screening array are not valid for this low price, high flight rate scenario.

### Sub-Orbital Rocket

### Problem Statement

In order to ensure a reasonable final set of design variables, an error function (Eqn. 3) has been introduced. This function includes a reasonable range for each variable to make sure that each term is weighted properly.

Error =

$$\sum_{\text{all ver sables}} \left( \frac{Variable\_setting-baseline}{\text{Re as onable}\_\min-\text{Re as onable}\_\max} \right)^2$$
 (3)

Using this, the problem statement for this part of the research is to minimize the Error function while maintaining a viable design. To be viable, all of the input variable settings must be physically possible and the 80% confidence level of NPV must be positive.

The variable set for this problem can be inferred from the results in Table 4.

### Results

Several large changes from the initial baseline values were required to attain a positive NPV for 80% of the cases. The largest adjustment was the Capital on hand. Higher capital on hand tended to lower the spread on NPV by reducing the chances of having financing costs dominate the LCC.

Table 4 - Variable Setting Results of Goal Analysis for Sub-Orbital RLV.

Variable	Baseline	Final
Engine TFU	\$8M	\$6M
Capital on hand	\$2B	:43
Tax Rate	30%	0%
Interest Rate	10%	3.33
DDT&E duration	3 years	3 years
Production duration	l year	ek genr
Reliability	99%	99.9%
Airframe DDT&E	<b>≴</b> 3B	\$1B
Airframe TFU	\$1B	\$200M
Add-on Contribution	\$0 / flt.	\$1M/fil.
Customer Appeal	Sub-coach	1 <sup>st</sup> class

Fig. 20, the final distribution of NPV, shows a large spread, but 80% of the distribution is positive. This shows that if these cost goals can be met, there is a high probability of a project like this succeeding.

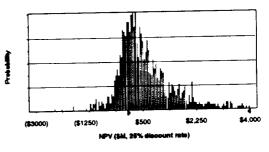


Figure 20 – Final Distribution of NPV for Sub-Orbital Rocket.

### Third Generation RLV

The baseline values for the third generation RLV did not provide any chance for this concept to become feasible. Therefore, an example using the assumption of low ticket price as well as airline-like operations and recurring cost was run as an example goal for this market segment.

### **Assumptions**

To attempt to simulate the performance of a farfuture space tour airline, some rather optimistic assumptions were made. These are documented below in Table 5. All dollar values are for FY2000.

Table 5 - Third Generation RLV Optimistic
Assumptions

Variable	Setting
Airframe DDT&E	\$20B
Airframe TFU	\$100M
Engine DDT&E	\$3B
Engine TFU	\$20M
Recurring Cost	\$10,000 per flight
Engines per airframe	4
Reliability	99.999999%
Airframe & Engine Life	3,000 flights
Fixed SG&A expenses	\$15M per year
Variable SG&A expenses	\$10,000 per flight
Turn around time	0.1 days
Time in flight	0.5 days
Launch site fee	\$10,000 per flight
Customer Appeal	1st class w/ Orbital Hotel
Capital on hand	\$10B
Ticket Price	\$15,000 per seat
Passenger Capacity	27
Tax Rate	30% per year
Inflation Rate	3% per year
Cost of failure	\$200M

### Results

Fig. 21 shows that the assumptions above do provide for the possibility of a viable vehicle according to the requirements of this test. However, the variance of the NPV is so large that it is still uncertain whether this business will be boom or bust.

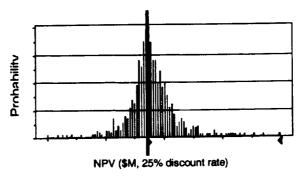


Figure 21 - NPV Results for Optimistic
Assumptions

The area to the left of the line in Fig. 19 has negative NPV while the area to the right has positive. The integrated probability of positive NPV is 60%. An advanced RLV just for space tourism appears to be quite a gamble.

### **CONCLUSIONS**

The conclusions of this research cover the areas of feasibility and technology areas for future concentration. These should be considered as recommendations.

- Space tourism as a concept could be feasible. With maturation of certain technologies, there might be a concept capable of supporting a feasible space tourism business.
- Large leaps in cost metrics will be required to make space tourism a reality for the average person. This type of operation requires truly airline-like operation, something out of reach for current launch vehicle approaches.
- Design and construction cycle times are important to the feasibility of the concepts observed here. This means that advanced design and construction planning techniques are just as important as other technologies to the success of space tourism.
- 4. Government policy is vital to the growth of this industry. Incubation policies are important to the near term industries, while

strict safety guidelines will be needed as flight rates rise.

### **FUTURE WORK**

Several items for potential future work have been identified during the course of this work.

- LMNoP Market Model The market model in LMNoP randomly selects a point from an uncertainty distribution every year. This point is unrelated to the point selected for the previous year. It would be more realistic to assume that there is a large uncertainty the first year, with small dispersions in subsequent years. This large randomness in demand causes problems with purchasing schedules, etc. that would likely not be as extreme in a real business.
- 2. Computational Speed The computational cost of the LMNoP spreadsheet is significant. It currently consumes about one hour on a 500 MhZ Pentium III to complete a full Monte Carlo simulation of one vehicle. This is a hindrance to trade studies or optimization. There is a possible future effort to translate CABAM<sup>11</sup> (Cost and Business Analysis Module, the Space System Design Lab cost model) into a compiled code. Since LMNoP and CABAM share a few components, it might be possible to also compile LMNoP with minimal effort.
- Vehicle Design A more in-depth vehicle design process may yield new insight into lucrative areas of the design space.

### **ACKNOWLEDGEMENTS**

The authors would like to acknowledge NASA Langley Research Center for their support of this project under grant number NAG-1-2280. They would also like to acknowledge the help of Matt Medlin and Brad St. Germain, graduate students in SSDL who have provided analysis support.

### **REFERENCES**

- Penn, J. P. and Lindley, C. A., "Requirements and Approach for a Space Tourism Launch System," IAF paper IAA-97-IAA.1.2.08, October 1997.
- Penn, J. P., "Synergy Between Space Power and Low-cost High Flight Rate Reusable Launch," IAF paper IAF-98-R.2.09, October 1998.
- 3. Rogers, T. F., "Space Tourism: The Perspective in Japan and Some Implications For the United States," The Space Transportation Association, August 1994.
- Smitherman D. and McClure, W., "Space Transportation and Destination Facilities Working Group Proceedings," STA/NASA, March 1997.
- Commercial Space Transportation Study Final Report, Boeing, General Dynamics, Lockheed, Martin Marietta, McDonnell Douglas and Rockwell, pp. 198-229, April 1994.
- Nagatomo, M. and Collins, P., "A Common Cost Target of Space Transportation for Space Tourism and Space Energy Development," AAS 97-460, pp. 617-630.
- Isakowitz, Steven J., "International Reference Guide to Space Launch Systems Second Edition," AIAA, pp. 160-171, 1991.
- 8. Wade, M., 'Encyclopedia Astronautica,' Web Site Address: <a href="http://www.friends-partners.org/~mwade/spaceflt.htm">http://www.friends-partners.org/~mwade/spaceflt.htm</a>, 2000.
- "X-Prize Foundation // New Race to Space,"
   Web Site Address: <a href="http://www.xprize.org">http://www.xprize.org</a>,
   2000.
- Olds, J., Bradford, J., Charania, A., Ledsinger, L., McCormick, D. and Sorensen, K., "Hyperion: An SSTO Vision Vehicle Concept Utilizing Rocket-Based Combined Cycle Engines," AIAA paper number 99-4944, November 1999.
- 11. Whitfield, J. and Olds, J., "Economic Uncertainty of Weight and Market Parameters for Advanced Space Launch Vehicles," AIAA 98-5179, October 1998.

•			

### 1/00:00/1

### Space Tourism: Making It Work for Fun and Profit

Dr. John Olds David McCormick Ashraf Charania Leland Marcus Georgia Institute of Technology Atlanta, GA, USA



### Overview


- Motivation
- LMNoP Model Development
- Market Model
- Reliability
- Economics
- Example Vehicles
- Screening Array
- Economic Goal Analysis
- Conclusions





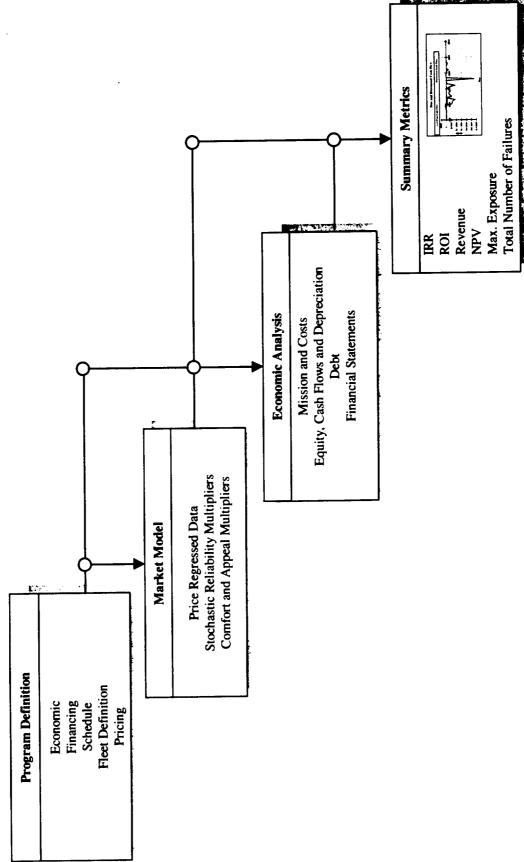
# Space Tourism Motivation

- Launch Marketing for Normal People (LMNoP)
- Tool for simulating space tourism business scenarios
- Find driving factors in space tourism vehicle design
- Use factors to find goals for a space tourism vehicle





# LMNoP Module Schematic





2000 IAA. I 29th Economics and Commercialization of Space Activities Symposium

## Model Development:

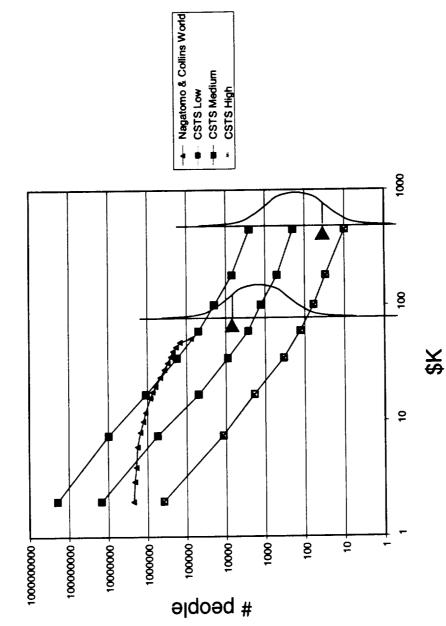
### Market Research

THE STATE OF THE PROPERTY OF THE PROPERTY OF THE STATE OF



## Base Market Curves

- Basic curves
- Interpolate mean and standard deviation
- Randomly select from normal distribution to get number of passengers in a year





## Number of Launch Sites

Multiplication

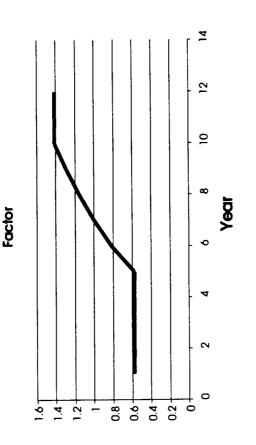
 Assumes three launch sites for a base multiplier of one

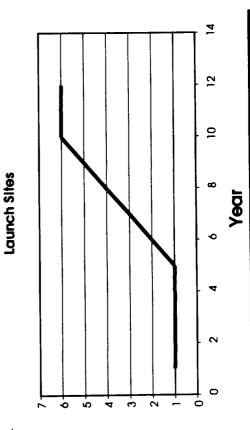


Number of

• Multiplier Expression:

 $0.57735\sqrt{Number\_sites}$ 

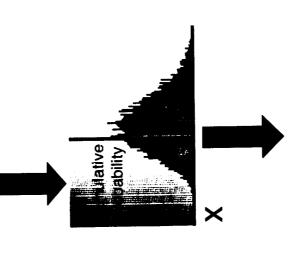




### Market Expansion

- Random process simulation
- Each year, market grows by a random percent
- Variable defined by a normal probability density function
- User inputs mean and standard deviation

### Random # generator



One year market growth



### jro/10.00/9

### Comfort Overlay

Simulates Effect of Volume per Passenger on the Market Model

Market Multiplier	0.5	1.0	1.5	2.0
Visibility	Sub-Orbital Multiple People per Window	Window per Person	Orbits Large Window per Person	Transparent Ceiling
Duration	Sub-Orbital	One Orbit	Multiple Orbits	Space Hotel
Volume	Sub-Coach	Coach	<b>Business Class</b>	First Class

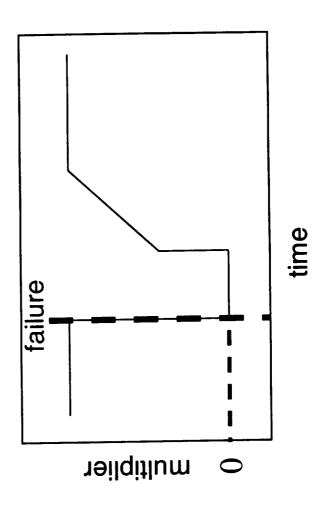


### Reliability Analysis

- Modeled as Exponential Distribution
- Business temporarily closes after failure
- Resumes at half market size
- Ramps up to full capacity over recovery period
- If a failure occurs in recovery period, out of business

### Constant Hazard Rate =

### (1-Flight Reliability) x (# flights in year)





### Economics

THE PROPERTY OF THE PROPERTY O



#### jro/10.00/12

# Economic Modeling Overview

#### LMNoP



Market Definition Module

Reliability Module

Economic Modeling Module

Programmatic Definition

Mission Production Plan and Costs

Equity, Cash Flow and Depreciation

Debt

Statements

Summary



#### jro/10.00/13

# Economic Modeling Detail

Programmatic Definition

and rate effects, government contribution, fleet lifetime, turn-around time, time-in-orbit, vehicle reliability, insurance premium, and revenue add-ons Economic, financing, start years, vehicle cost definition, vehicle learning

Mission Production Plan and Costs

Flights per year, failure years, price per passenger per year, DDT&E and fleet acquisition schedule, non-recurring cost, site fee, and additional cost per launch input

Equity, Cash Flow and Depreciation

Equity financing occurrence, revenue and cash flow, and depreciation schedule w/o salvage value

Debt

Debt scheduling options for 20, 15, 10, 5, and 1 year bonds

Statements

Income statement, cash flow, balance sheet, and NPV calculation

Summary

Financial metrics, LCC summary, cash flow diagram, price diagram



#### 41/00 00/14

# Economic Module Description

- 50 year maximum program life with user definable program schedule and up to three separate input vehicles
- DDT&E / TFU / learning effect / rate effect / govt. contribution level fleet lifetimes / reliabilities all adjustable (airframe and propulsion)
- Economic interface with multipliers
- Identify base year when tourism market demand begins
- Demand during vehicle DDT&E / TFU years is captured and distributed over first few years of flight (pre-ordering seats)
- Integer vehicle flights, excess passengers / year onto next year's manifest
- Insurance penalty for failures, for 1st failure and recurring
- Can have up to five revenue add-ons (advertising, etc.)
- Propulsion / airframe acquired one year before program need

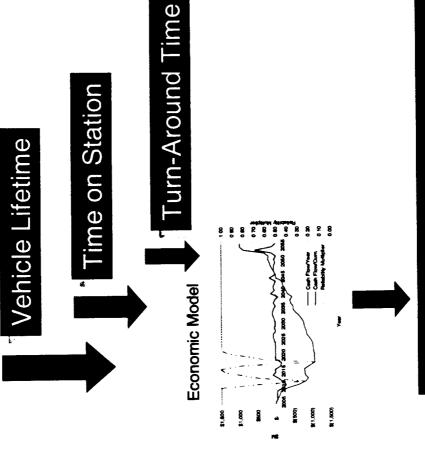


#### jro/10.00/15

# Vehicle Development Schedule

determines appropriate number of vehicles to build and exact years of acquisition

Determines acquisition schedule for both airframes and engines



Actual Number of Vehicles Needed per Each Program Year



#### o/10.00/16

# Financial Irregularity: Multiple IRRs

- IRR = the rate that causes project's Net Present Value (NPV) to be zero
- Program failures in out years result in zero revenue, but costs continue
- Program cash flow fluctuate, flipping from (+) to (-) and back many times
- Result is multiple, legitimate IRRs

$$NPV = C_o + C_I/(I + IRR) + ... + C_N/(I + IRR)^N = 0$$

$$where C_i is cash flow in year i$$

$$if x = I/(I + IRR)$$

$$NPV = C_o + C_I x + C_2 x^2 + ... + C_N x^N = 0$$

- Thus this nth order polynomial has n roots
- A stream of n cash flows can have up to M positive IRRs, where M is the number of changes of sign for the cash flows



# Use Alternative Financial Criteria

### Net Present Value (NPV)

- Cash flows discounted to present with a hurdle rate
- Assumed a 25% hurdle rate for this analysis

## Return on Investment (ROI)

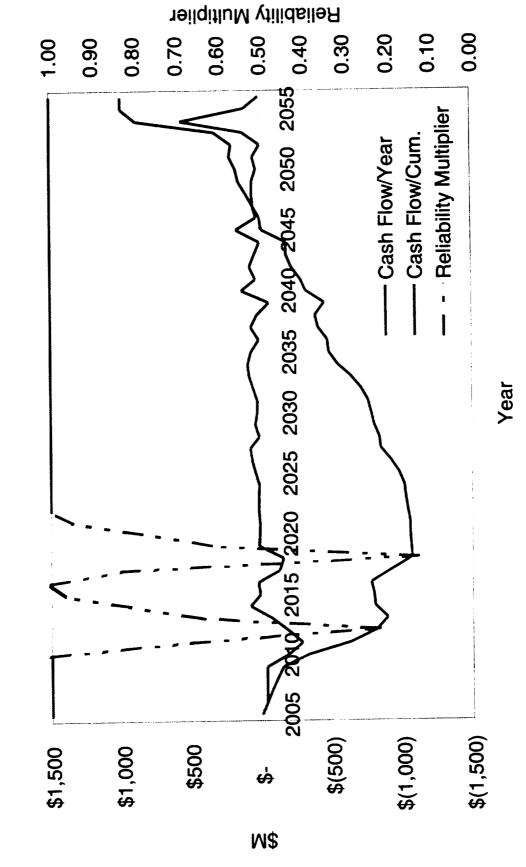
- [ net revenue operating cost ] / capital investment
- Total net cash after taxes / [ recurring + non-recurring cost ]

### Maximum Exposure

- Most negative year ending cash balance



# Sample Cash Flow / Reliability





のからから、 はらか、 からか、 はらなどのないがあることの おおおおおおおおおおおおおおおおおお なず 中華 ののもなるなどをあせる を集め

#### Model Test: Example Vehicles



### Identify Driving Factors: Screening Array



## Screening Method

- Two level Design of Experiments array
- Linear model
- Testing for effects
- 32 Run fractional factorial for 24 variables selected
- Provides all first order effects
- Provides some highly confounded second order effects
- Discriminate using 80% confidence level of NPV

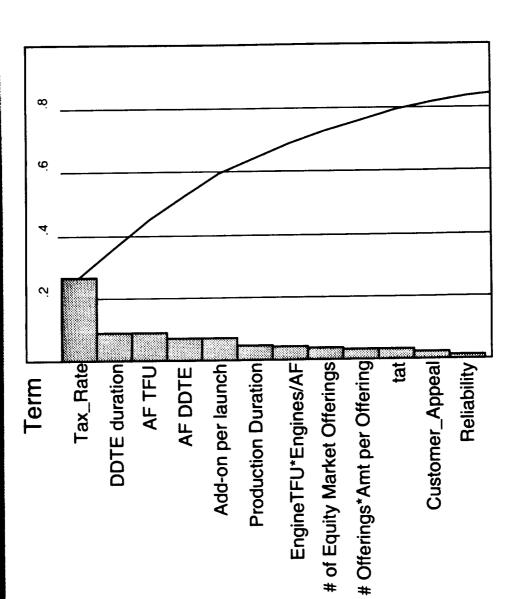


## Screening Variables

																									- 1	-
	erm	High (+1)	\$104M	625 fits.	9	4	\$2.5B	37.5%	12.5%	4	\$37.5M	\$1M	5 years	2 years	7 years	27	%6666.66	1250 fits.	7 days	3 days	\$9.63B	\$1.8B	\$625M	\$368M	\$0.5M	8x
	Far Term	Low (-1)	\$62M	375 fits.	4	2	\$1.5B	%0	7.5%	2	\$22.5M	\$100K	3 years	1 year	3 years	23	%6.66	750 fits.	5 days	1 day	\$5.78B	\$1.1B	\$375M	\$333M	0\$	2×
	<i>Term</i>	High (+1)	\$10M	125 fits.	2	4	\$2.5B	37.5%	12.5%	<b>†</b>	\$37.5M	\$1M	4 years	2 years	7 years	12	0.9999	625 fits.	7 days	1 day	\$3.75B	\$1.25B	\$625M	\$0.1M	\$0.5M	0.5x
)	Near Term	Low (-1)	\$6M	75 fits.	_	2	\$1.5B	%0	7.5%	2	\$22.5M	\$100K	2 years	1 year	3 years	8	0.99	375 fits.	5 days	0.5 days	\$2.25B	\$750M	\$375M	₩0\$	\$0	0.25x
		Variable	Engine TFU	Engine Life	Engines per AF	Equity market offerings	Capital on hand	Tax rate	Interest rate	Equity financing offerings	Fixed SG&A expense	Variable SG&A expense	DDT&E duration	Time for production	Time to depreciate assets	Passenger Capacity	Vehicle Reliability	Airframe life	Turnaround time	Time in flight	Airframe DDT&E	Airframe TFU	Amount at equity offering	Engine DDT&E	Advertising fee	Market Appeal Factor

# Near Term Results: 80% NPV

- ParetoAnalysis
- Interactions make sense
- Scheduling factors important



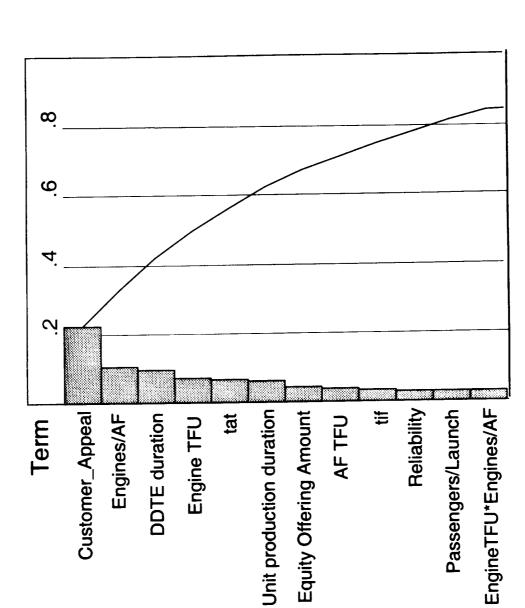


# Far Term Results: 80% NPV

ParetoAnalysis

Much different result

Scheduling factors still important





the tradition of the traditional designation of the second section of the second secon

- 1 - 1 Milyo (Mendeshine) edison (1970年間間報報の対象をおした) (日本) June 1 milyo (1870年)

## Identify Economic Goals



## Unconsidered Benefits

Local and Federal government incentives

- Training


- Tax Breaks

Lottery marketing

Theme park integration

Space Sports

- CBS recently paid \$6.2B for NCAA Tournament rights





### Conclusions

High Reliability (>0.999999) required to benefit from low ticket price

Up-front cost critical for low-capacity ventures, even with \$3B on hand

Best pricing scenario is platform dependent



### Future Work

- Continue economic model development
- Identify driving factors
- Produce a specially-tailored space tourism concept
- Future Updates can be found at:
- http://atlas.cad.gatech.edu/~gt3562b/ST\_Update.html



<del></del>		

### Investigation of Space Tourism Business Opportunities

Ashraf Charania David McCormick Leland Marcus Brad St. Germain Sponsored by: NASA-Langley Research Center Vehicle Analysis Branch

http://atlas.cad.gatech.edu/~gt3562b/ST\_Update.html



### Overview

- Motivation
- LMNoP Model Development
- Market Model
- Reliability
- Economics
- Example Vehicles
- Conclusions



# Space Tourism Motivation

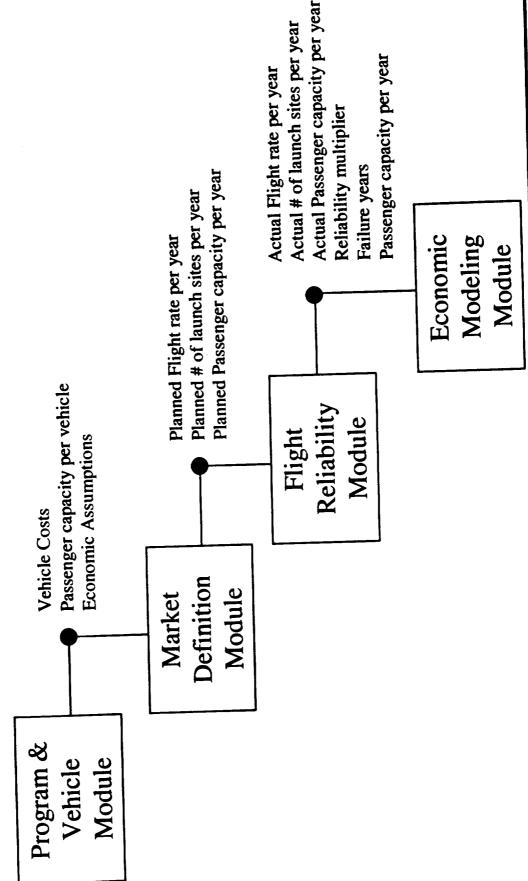
- Launch Marketing for Normal People (LMNoP)
- Tool for simulating space tourism business scenarios
- Find driving factors in space tourism vehicle design
- Use factors to design a space tourism specific vehicle





#### 200

# LMNoP Module Schematic





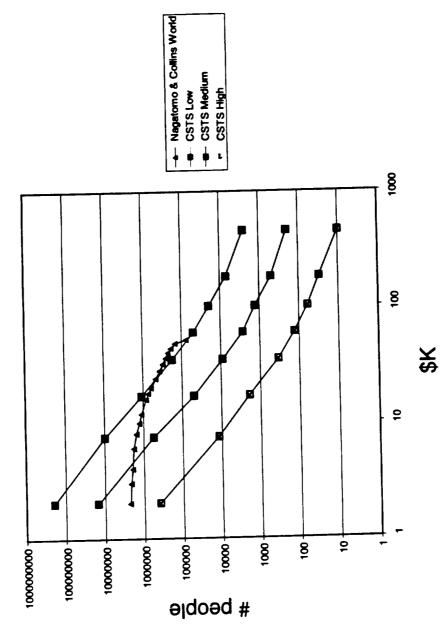
## Model Development:

## Market Research



## Base Market Curves

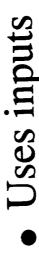
- Basic curves
- Cross section interpolation
- Normal distribution representation
- Mean and std. deviation interpolation





## Number of Launch Sites

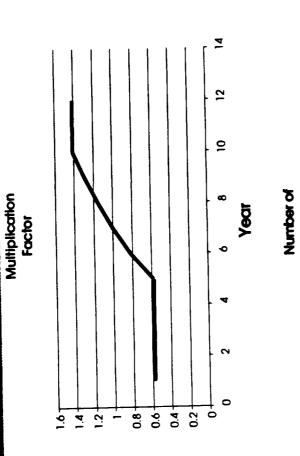
 Assumes three launch sites for a base multiplier of one

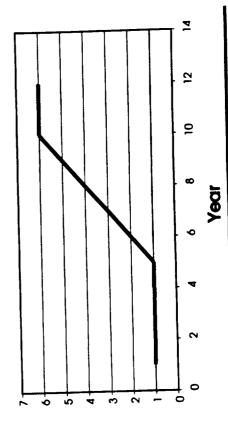


- Start date construction

Launch Sifes


- End date construction
- Total number of sites





## Market Expansion

- Random process simulation
- Each year, market grows by a random percent
- Variable defined by a normal probability density function
- User inputs mean and standard deviation



One year market growth



## Comfort Overlay

Simulates Effect of Volume per Passenger on the Market Model

Sub-Coach

Coach

### Market Multiplier

0.5

1.0

7.7

1.5

First Class

**Business Class** 

2.0

#### IN 12.99/10

## Visibility Overlay

Simulates Effect of Visibility During Flight on the Market Model

#### Visibility

### Market Multiplier

Window
per
eople per
Peo
iple
Aulti

Transparent Ceiling

#### jro/12.99/11

## Duration Overlay

Simulates Effect of Trip Duration on the Market Model

#### Duration

### Market Multiplier

Sub-Orbital

One Orbit

Multiple Orbits

Space Hotel

0.5 1.0

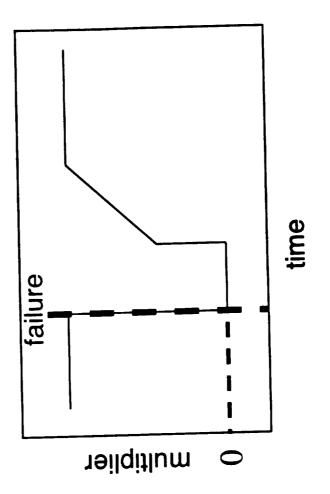
1.5

## Reliability Analysis

- Random process simulation
- Business temporarily closes after failure
- Resumes at half market size
- Ramps up to full capacity over recovery period
- If a failure occurs in recovery period, out of business

### **Monthly Reliability** =

### (Flight Reliability)Flights per Month



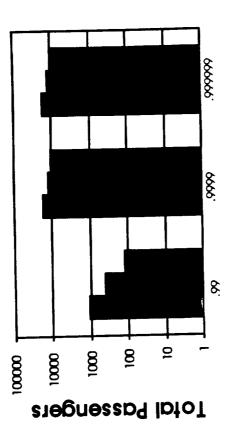


# Market Results: Reliability Sweep


- 5000 Runs
- All market multipliers set to one
- \$250,000 Ticket Price



- 50% Confidence
- 90% Confidence







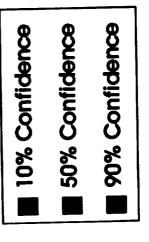
Reliability




#### Jeon 2.99/14

# Market Results: Price Sweep

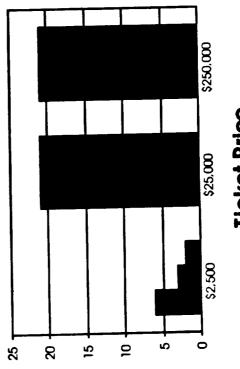
- **5000 Runs**
- multipliers set to All market one
- 0.999999 (6.9°s) Reliability





Total Passengers





Ticket Price

### Economics

#### July 12.99/10

# Economic Modeling Overview

LMNoP

Market Definition Module

Reliability Module

Economic Modeling Module

Programmatic Definition


Mission Production Plan and Costs

Equity, Cash Flow and Depreciation

Debt

Statements

Summary



#### Jec/12.99/17

# Economic Modeling Detail

Programmatic Definition

time-in-orbit, vehicle reliability, insurance premium, and revenue add-ons and rate effects, government contribution, fleet lifetime, turn-around time, Economic, financing, start years, vehicle cost definition, vehicle learning

Mission Production Plan and Costs

Flights per year, failure years, price per passenger per year, DDT&E and fleet acquisition schedule, non-recurring cost, site fee, and additional cost per launch input

Equity, Cash Flow and Depreciation

Equity financing occurrence, revenue and cash flow, and depreciation schedule w/o salvage value

Debt

Debt scheduling options for 20, 15, 10, 5, and 1 year bonds

Statements

Income statement, cash flow, balance sheet, and NPV calculation

Summary

Financial metrics, LCC summary, cash flow diagram, price diagram



#### Ho/12.99/18

## Economic Module Description

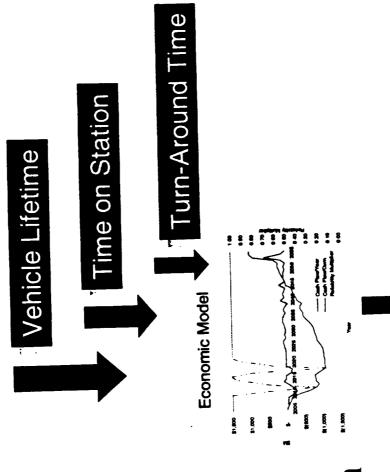
- 50 year maximum program life with user definable program schedule and up to three separate input vehicles
  - DDT&E / TFU / learning effect / rate effect / govt. contribution level / fleet lifetimes / reliabilities all adjustable (airframe and propulsion)
- Economic interface with multipliers
- Identify base year when tourism market demand begins
- Demand during vehicle DDT&E / TFU years is captured and distributed over first few years of flight (pre-ordering seats)
- Integer vehicle flights, excess passengers / year onto next year's manifest
- Insurance penalty for failures, for 1st failure and recurring
- Can have up to five revenue add-ons (advertising, etc.)
- Propulsion / airframe acquired one year before program need



# Vehicle Development Schedule

determines appropriate number of vehicles to build and exact years of acquisition

Determines acquisition schedule for both airframes and engines



Actual Number of Vehicles
Needed per Each Program Year



#### pro/12.99/20

# Financial Irregularity: Multiple IRRs

- IRR = the rate that causes project's Net Present Value (NPV) to be zero
  - Program failures in out years result in zero revenue, but costs continue
- Program cash flow fluctuate, flipping from (+) to (-) and back many times
- Result is multiple, legitimate IRRs

$$NPV = C_o + C_I/(I + IRR) + ... + C_N/(I + IRR)^N = 0$$

$$where C_i is cash flow in year i$$

$$if x = I/(I + IRR)$$

$$if x = I/(I + IRR)$$

$$NPV = C_o + C_I x + C_2 x^2 + ... + C_N x^N = 0$$

- Thus this nth order polynomial has n roots
- A stream of n cash flows can have up to M positive IRRs, where M is the number of changes of sign for the cash flows



# Use Alternative Financial Criteria

### Net Present Value (NPV)

- Cash flows discounted to present with a hurdle rate
- Assumed a 25% hurdle rate for this analysis

### Return on Investment (ROI)

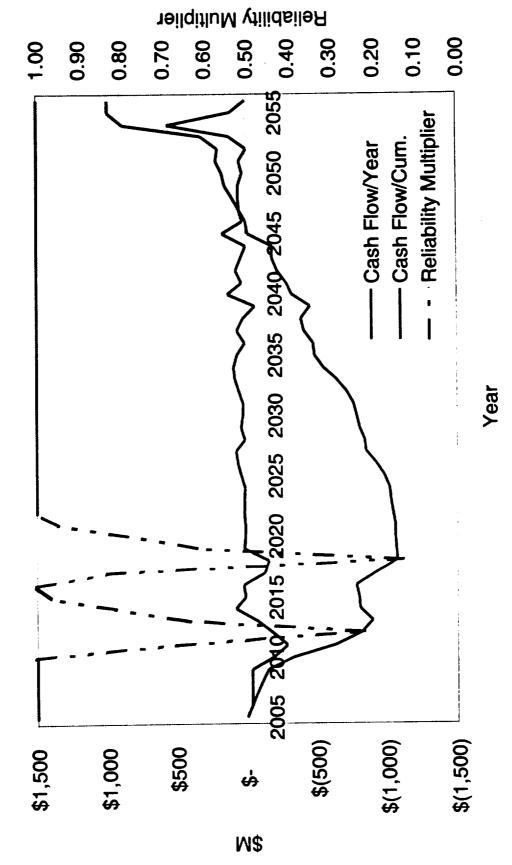
- [ net revenue operating cost ] / capital investment
- Total net cash after taxes / [ recurring + non-recurring cost ]

#### • Maximum Exposure

Most negative year ending cash balance



# Sample Cash Flow / Reliability





1999 Space Systems Design Lab Open House and Review Day

## Model Development:

#### Test Cases



## Test Case Assumptions


- \$10M per passenger price
- No government assistance
- \$1M in auxiliary income per flight (advertising, t-shirts, etc.)
- Single launch site
- 25% discount rate, 30% tax rate, 3% inflation, 10% interest rate
- \$3B on hand at program start, \$1.5B total equity financing
- NAFCOM DDT&E & TFU reduced by 50%
- 40% increase in base insurance rate after first failure
- \$200M financial penalty for each failure during downtime

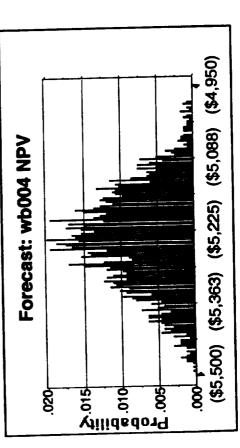


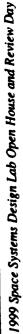
### Example: WB-004

- purpose-built SSTO
- 54 passengers
- \$3.7B DDT&E
- \$821M TFU
- \$7.25M recurring










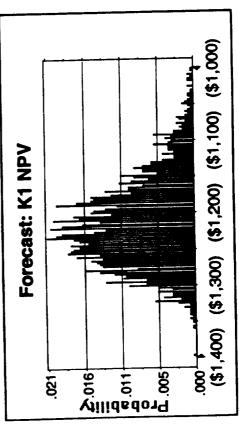


## Example: Kistler K-1

- Commercial TSTO RLV
- 4 passengers
- \$933M DDT&E (Cabin)
- \$273M TFU (Cabin)
- \$17M recurring (launch fee)











### Example: HL-20

- Commercial ELV/Spaceplane
- 10 passengers
- \$1.45B DDT&E (HL-20)
- \$269M TFU (HL-20)
- \$100M recurring (launch fee)









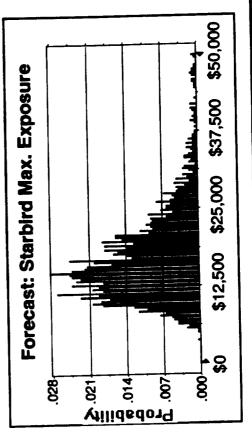


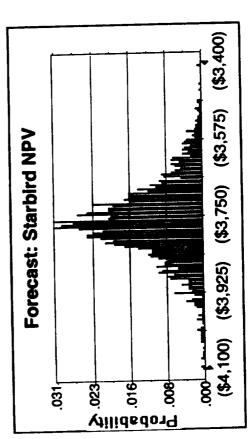
#### May 12 1997


## Example: Starbird/booster

- Commercial RLV
- 12 passengers
- \$2.4B DDT&E
- \$1.35B TFU
- \$205M recurring









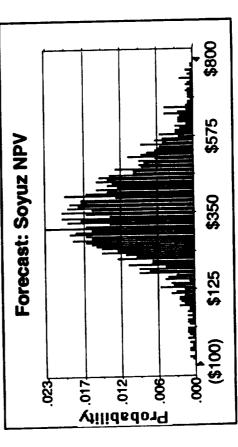
#### Jec/12.99/29


## Example: R-7/Soyuz TM

- Russian ELV/Capsule
- 3 passengers
- \$0 DDT&E
- \$0 TFU



• \$28M recurring (launch fee)

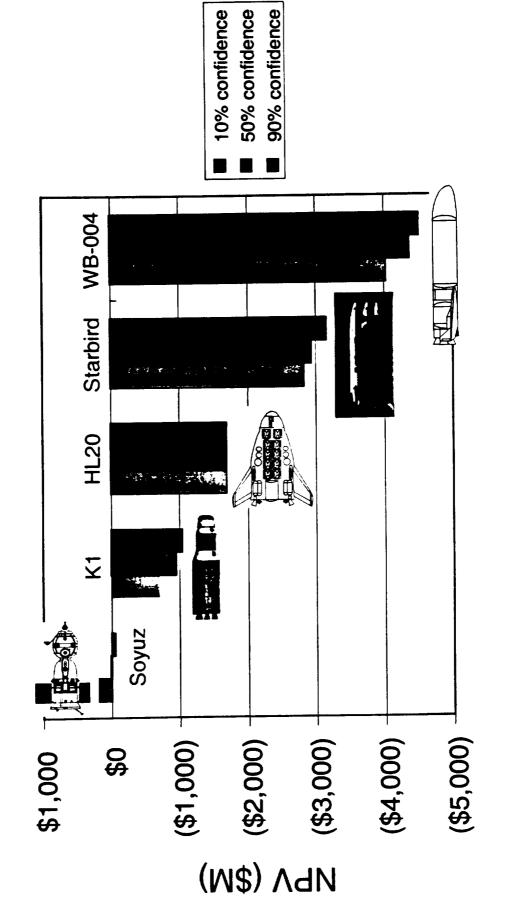








## Examples: NPV Comparison



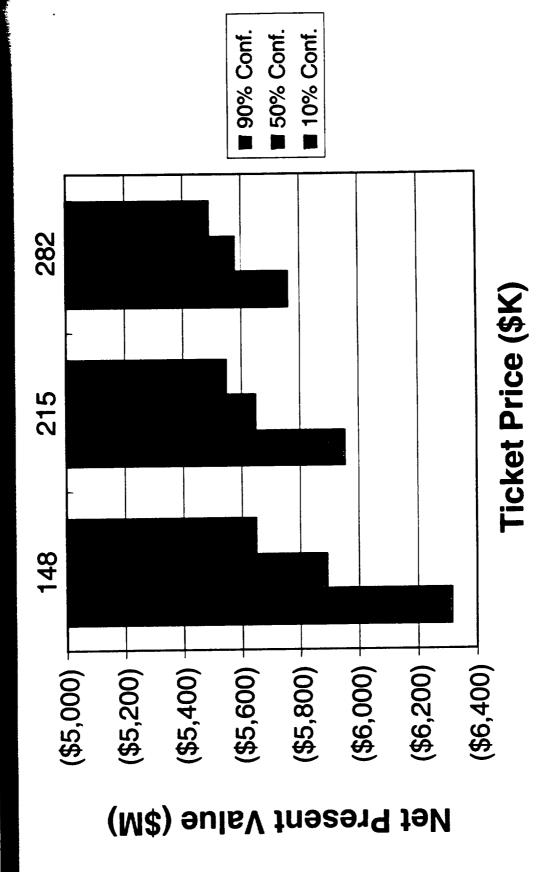


## Price Sweep Assumptions

- Same assumptions as example cases except for price
- Low Level = 1.1 \* Recurring cost per passenger
- Medium Level = 1.6 \* Recurring cost per passenger
- High Level = 2.1 \* Recurring cost per passenger
- Only three concepts had recurring cost so that High Level < \$10M
- WB-004 (54 pass., \$3.7B DDT&E, \$821M TFU, \$7.25M Recurring)
- Kistler K-1 (4 pass., \$933M DDT&E, \$273M TFU, \$17M Recurring)
- Polaris (suborbital, 3 pass., \$375M DDT&E, \$54M TFU, \$3.25M recurring)

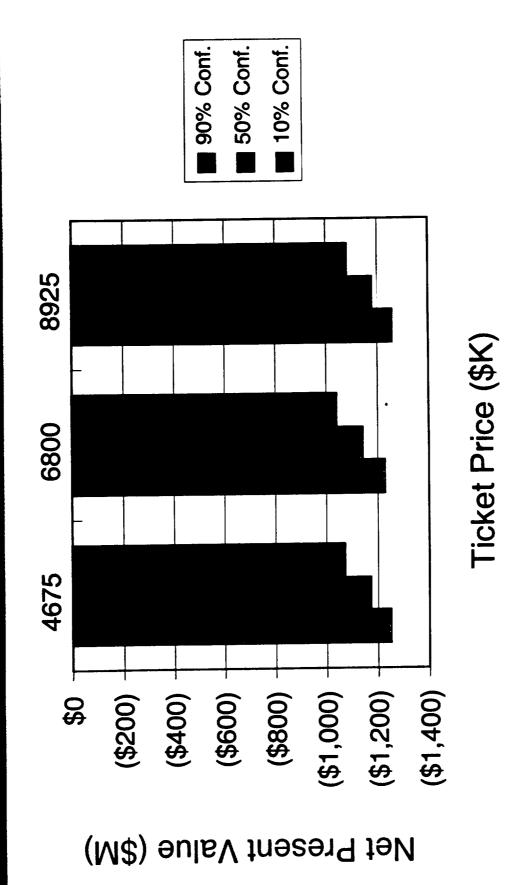


## WB-004 Price Sweep



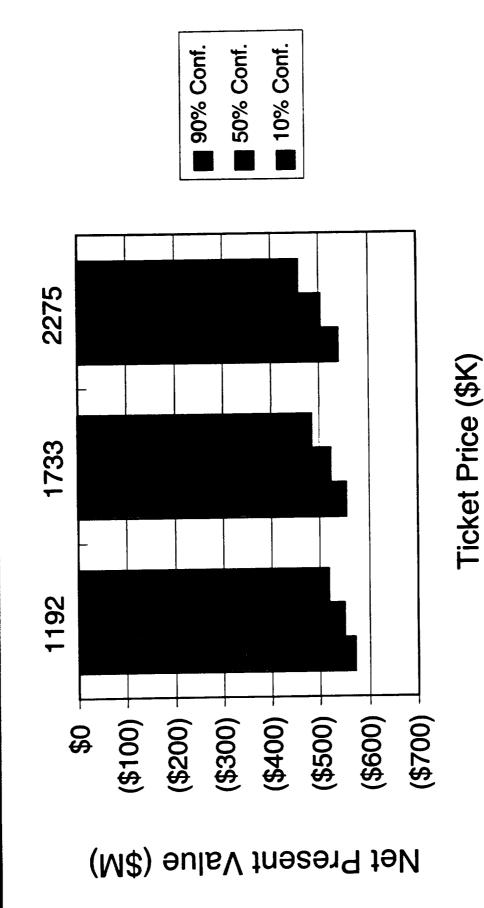


## Kistler K-1 Price Sweep





### Polaris Price Sweep








## Unconsidered Benefits

- Local and Federal government incentives
- Training
- Tax Breaks
- Lottery marketing
- Theme park integration
- Space Sports
- CBS recently paid \$6.2B for NCAA Tournament rights





#### Conclusions

High Reliability (>0.999999) required to benefit from low ticket price

Up-front cost critical for low-capacity ventures, even with \$3B on hand

Best pricing scenario is platform dependent



#### Future Work

Continue economic model development

Identify driving factors

Produce a specially-tailored space tourism concept

http://atlas.cad.gatech.edu/~gt3562b/ST\_Update.html Future Updates can be found at: