The Habitat Demonstration Unit Project Overview

K. J. Kennedy¹, T.R.Gill², T. O. Tri³, and A. S. Howe⁴

1 Architect, NASA Johnson Space Center. Mail Code EA3, 2101 NASA Parkway, Houston, TX 77058; PH (281) 483 6629; email: Kriss.J.Kennedy@nasa.gov

² Engineer, NASA Kennedy Space Center. Mail Code LX-M, Kennedy Space Center, FL 32899; PH (321) 867 5824; email: Tracy.R.Gill@nasa.gov

³ Engineer, NASA Johnson Space Center. Mail Code EA3, 2101 NASA Parkway, Houston, TX 77058; PH (281) 483 9234; email: Terry.O.Tri@nasa.gov

4 Architect, NASA Jet Propulsion Laboratory. Mail Code EA3, 4800 Oak Grove Drive, Pasadena, CA 91109; PH (818) 354 4492; email: Alan.S.Howe@nasa.gov

Abstract

This paper will describe an overview of the National Aeronautics and Space Administration (NASA) led multi-center Habitat Demonstration Unit (HDU) Project. The HDU project is a "technology-pull" project that integrates technologies and innovations from numerous NASA centers. This project will be used to investigate and validate surface architectures, operations concepts, and requirements definition of various habitation concepts. The first habitation configuration this project will build and test is the Pressurized Excursion Module (PEM). This habitat configuration—the PEM—is based on the Constellation Architecture Scenario 12.1 concept of a vertically oriented habitat module. The HDU project will be tested as part of the 2010 Desert Research and Technologies Simulations (D-RATS) test objectives. The purpose of this project is to develop, integrate, test, and evaluate a habitat configuration in the context of the mission architectures and surface operation concepts. A multi-center approach will be leveraged to build, integrate, and test the PEM through a shared collaborative effort of multiple NASA centers. The HDU project is part of the strategic plan from the Exploration Systems Mission Directorate (ESMD) Directorate Integration Office (DIO) and the Lunar Surface Systems Project Office (LSSPO) to test surface elements in a surface analog environment. The 2010 analog field test will include two Lunar Electric Rovers (LER) and the PEM among other surface demonstration elements. This paper will describe the overall objectives, its various habitat configurations, strategic plan, and technology integration as it pertains to the 2010 and 2011 field analog tests.

To accomplish the development of the PEM from conception in June 2009 to rollout for operations in July 2010, the HDU project team is using a set of design standards to define the interfaces between the various systems of PEM and to the payloads, such as the Geology Lab, that those systems will support. Scheduled activities such as early fit-checks and the utilization of a habitat avionics test bed prior to equipment installation into PEM are planned to facilitate the integration process.

Background

A technique being utilized in NASA's lunar architecture analysis is analog testing of the lunar environment in desert locales. Running through potential "day in the life" scenarios at a lunar outpost with prototype equipment allows designers insight into the utilization of the proposed systems and refines architecture and operations concepts. A series of Desert Research and Technology Studies (Desert-RaTS or DRaTS) have been held in locations such as Moses Lake, Washington and Black Point Lava Flow, Arizona, where the most recent test in September 2009 was performed with a Lunar Electric Rover, and a fourteen day excursion was practiced. The 2010 session of Desert-RaTS is planned for Black Point Lava Flow where two LERs will operate together and add a full scale lunar habitat prototype, the Habitat Demonstration Unit to the two LERs to allow for a 14-28 day mission. A graphic example of the proposed lunar architecture 12.1 under evaluation at the Desert-RaTS 2010 campaign is pictured below in Figure 1. The Pressurized Excursion Module (PEM) to be represented by the HDU in 2010 is depicted in the center. Figure 2 illustrates the PEM floor plan configuration that will be evaluated during DRaTS. One difference in the version of the PEM depicted in that figure from the HDU version of the PEM is that the HDU version will allow for a second story loft rather than accommodate commodity storage tanks on its roof.




Figure 1, Illustration of Lunar Scenario 12.1 Excursion Configuration.

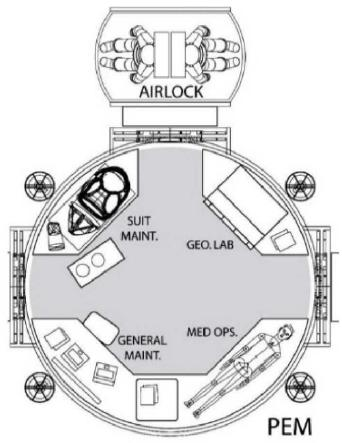


Figure 2, Lunar Scenario 12.1 Pressurized Excursion Module Configuration

The Constellation Architecture Team Lunar Scenario 12.0 surface habitation approach, concept, and assessments performed during the study definition focused on two primary habitation approaches: a horizontally-oriented habitation module (LS-12.0) and a vertically-oriented habitation module (LS-12.1). The LSS Habitation Team defined a 12.1 lunar surface campaign, the associated outpost architecture (fig 3), habitation functionality, concept description, system integration strategy, mass and power resource estimates. The Scenario 12 architecture resulted from combining three previous scenarios after the Lunar Surface Systems (LSS) Project Office meeting in April 28-30, 2009. The best attributes from Scenario 4 "Optimized Exploration", Scenario 5 "Fission Surface Power System" and Scenario 8 "Initial Extensive Mobility" were combined into Scenario 12 along with an added emphasis on defining the excursion ConOps while the crew is away from the outpost location. These habitat configurations are the basis of the demonstration units that the HDU Project will integrate, build, assemble and test.

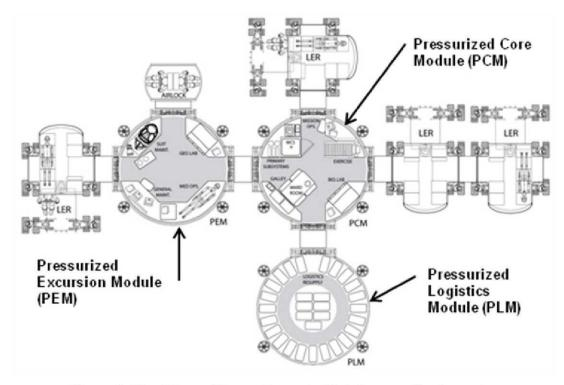


Figure 3, Plan View of Lunar Scenario 12.1 Outpost Configuration

Strategic Development

The HDU Project is a focused effort to build and test various technologies and Advanced Habitation Systems (AHS) early in the conceptual definition cycle exploiting low-cost rapid prototyping development techniques while drawing upon the agencies best and brightest engineers and architects. This early life-cycle tiger-team approach will help NASA to understand the various exploration architectures, define various concept-of-operations, derive habitation requirements, and refine technology needs while engaging our young engineers and academia. The HDU Project is a synthesis of configurational assessments and technology demonstrations (when and where applicable). It blends the Advanced Habitation Systems (AHS) strategic goals with the agency's rapid prototyping strategy of low-cost early mitigation of future habitation systems. The HDU Project enables early integration of exploration habitation developmental hardware and software systems independent of the exploration destination.

Advanced Habitation Systems Technology

The Advanced Habitation Systems (AHS) technology development project (in pre-formulation stage) strategic goals align with the agency's rapid prototyping strategy of low-cost, early mitigation of future habitation systems. The AHS project will develop habitation technologies that the HDU Project will corporate into various

testing configurations. These two projects are closely coupled in development, integration, and testing. The "Vision" for AHS is to provide a light-weight, safe and reliable "intelligent" habitation system that has the capability for fully-integrated intelligent systems for autonomous operation, failure detection, analysis, and self-repair facilities to support humans living and working in space and on other planetary bodies. This is analogous to a terrestrial home lasting 25 years with a low-carbon foot-print and Net-Zero resource consumption with no maintenance and operations required to live in it while seamlessly providing comfortable and safe living capabilities.

The AHS development strategy is to (1) make advanced habitation development affordable by coordinating NASA centers and enterprises to <u>synergize technology needs</u>; (2) develop advanced habitation through earth-based testing; (3) utilize flight demonstrations to increase confidence in Advanced Habitation Systems; and (4) incorporate a "sustainability" approach in the design, manufacturing, and testing. These strategic goals can further be decomposed into lower lever objectives.

- 1. Coordinate NASA Centers and Enterprises to Synergize Technology Needs
 - High leverage technologies applicable to other disciplines (i.e., life support, materials, structures, robotics, computer systems, etc.)
 - Technologies that reduce the risk or cost of other systems influenced by Advanced Habitat Systems, (i.e., space transportation, surface mobility, light weight structures)
 - Develop technologies which are applicable to Space, Lunar and Mars habitats.
 - Engage/Partner with industry and academia; Use University Grants, Small Business Innovative Research (SBIR's), Cooperative Agreements, and Internal Research & Development to the maximum extent possible
 - Develop technologies with viable Earth & space commercial applications
- 2. Develop Advanced Habitation Through Earth-Based Testing
 - Characterize and compare competing technologies for mission modeling and technology development planning
 - Demonstrate environmental and mission suitability of Advanced Habitation concepts and systems
 - Raise TRL and reduce risk/concerns of incorporation of advanced technologies into missions
 - Utilize existing test facilities.
- 3. Utilize Flight Demonstrations to increase confidence in Advanced Habitation Systems
 - Fly progressively more complex demonstration missions to minimize the risk and increase the confidence in use of Advanced Habitation Systems for Near-Earth 100 day class human missions and Solar System 300-1000 day class human missions.
 - Use ISS and Lunar opportunities for demonstrations and flight experience.

- 4. Incorporate a "Sustainability" Approach in the Design, Manufacturing, and Testing
 - Incorporate "Green Engineering" approaches, processes, and practices into Advanced Habitation Systems
 - Select materials that are "green" oriented. (e.g. they have been either recycled or repurposed as opposed to using virgin stock materials such as large wood timber or raw steel)
 - Select materials that will be recycled as part of the test article disposal process.
 - Select materials and testing processes that will not be harmful to the environment.

Habitat Demonstration Unit Project

A multi-pronged approach with be utilized to support the HDU project through a shared, collaborative effort of NASA centers. The HDU will be composed of contributions of multiple centers into a habitat analog unit to develop a research platform where the integration of the contributions provides a sum benefit that is greater than the parts. Effort will be made to leverage from the current efforts of multi-center technology investments by capitalizing on those research areas and integrating contributions from those participants to form the core of the HDU. This project is part of the strategic investment plan from the ESMD Directorate Integration Office (DIO) strategic vision as part of the surface analog testing which includes the Lunar Electric Rover testing (figure 4).

This HDU will leverage the Johnson Space Center (JSC) Surface Habitat Systems Focused Investment Group (Hab-FIG) work of the Habitat Bench-top Testbed, Hab Systems Management Software, and Hab Command, Communications, and Data Handling (CC&DH) hardware. The bench-top test-bed will be used as a stepping stone to mature the hardware and software interface prior to installation of updated HDU hardware, software, and technologies. The HDU is an evolutionary approach of build-a-little test-a-little to a higher-fidelity surface analog multi-element integration and testing capability.



Figure 4, Illustration of Analog Strategic Vision

The HDU Project "<u>Vision</u>" is to develop a fully autonomous habitation system that enables human exploration of space. This will be accomplished by development, integration, testing, and evaluation of habitation systems. The HDU will be utilized as technology pull, testbed, and as an integration capability to advance NASA's understanding of alternative mission architectures, requirements, and operations concepts definition and validation. The HDU Project "<u>Mission</u>" is to develop the Habitat Demonstration Unit – Pressurized Excursion Module (PEM) configuration that will "<u>roll-out</u>" operationally ready for remote testing on July 1st 2010. The HDU Project has numerous goals and objectives defined by the team. They are defined in the bulletized list below.

Goals:

The HDU will be utilized to accomplish the following goals:

- ♦ Be a Habitation Technology Pull and Testbed for the ETDP and HRP projects and research.
- ◆ Advance the NASA (Smart Buyer/Partner) understanding of surface architectures.
- ♦ Advance the NASA understanding of surface architecture requirements definition and validation.
- ♦ Advance the NASA understanding of surface architecture operations concepts definition and validation.
- Establish a focused multi-center effort on advanced habitation systems.
- ♦ Understand the key driving mission requirements and limitations that result from use of a lunar habitat
- ◆ Incorporate agency wide Habitat-related assets. ETDP, Mockups, Mid-X EDU, Micro-Hab, etc.
- Incorporate Sustainability and Green Engineering strategies and approaches into the project

Objectives:

The HDU will be utilized to accomplish the following objectives:

- 1. Serve as a platform for integration, tests, and evaluations of developmental hardware and software.
- 2. Serve as a platform for integration, tests, and evaluations of ETDP technologies.
- 3. Support 2 4 crew (TBR) for 14 28 days (TBR) in analog field tests.
- 4. Define/refine and evaluate "Minimal Habitable Volume" in conjunction with stakeholders.
- 5. Demonstrate the Logistics-to-living concept and focus on packaging efficiencies as part of an integrated solution set.
- 6. Demonstrate the 4-port vertical habitat concept.
- 7. Demonstrate "docking" with the active-active concept on the LER.
- 8. Support remote site operations for analog testing and evaluations.
- 9. Align with the LER demonstration unit analog test schedule.
- 10. Be transportable to remote sites for analog operational testing and evaluations.

The HDU Project top-level milestones are centered on developing two HDU units (HDU1 and HDU2). Each unit will develop various configurations each year based on the needs of the program and architecture being developed. For FY2010 the first generation unit (HDU1) will focus on the PEM configuration. Then in FY2011 the Pressurized Core Module (PCM) configuration will be developed and testing. After which a second generation HDU unit (HDU2) will be manufactured. The HDU2 could be the same shell orientation (vertical can) or a different shell shape. The systems development on the hardware and software integration will be the key to habitation early mitigation and will be applicable to most configurations. The second generation unit will be of higher fidelity with the ability to "seal" the module (To Be Reviewed). The HDU1 will be used in conjunction with the HDU2 in the DRaTS 20012 and 2013 field analogs. Below is a recap of the HDU Project milestones.

Top-Level Milestones

2010: HDU1 Excursion Module Demo

- 7/2010 HDU1 "Roll-Out", Rock-yard Dry Run
- 8/2010 9/2010 Desert RATS Field Analog Test

2011: HDU1 Core Module Demo

• 8/2011 – 9/2011 Desert RATS Field Analog Test

2012: HDU2 Module Demo w/ 1st Gen HDU

• 8/2012 – 9/2012 Desert RATS Field Analog Test

2013: HDU2 Module Demo w/ 1st Gen HDU

• 8/2013 – 9/2013 Desert RATS Field Analog Test

Technology Collaborations

The HDU Project is working to "pull" various ETDP project technologies into the HDU1-PEM and HDU1-PCM configurations testing. Technologies being developed from Exploration Life Support, Integrated Systems Health Management, Automation for Operations, Dust Mitigation, Intelligent Software Design, Advanced Environmental Monitoring & Control, Supportability Technologies, and Advanced Avionics and Computer Processing are being leveraged into the demonstrations. These technologies are also being integrated into the habitat test-be and into the software hab architecture. An interdependency assessment was performed to determine which ETDP projects would have potential collaborations and products to integrate into the HDU project (fig 5).

Exploration Technologies Development Program ETDP Project
Structures, Materials, & Mechanisms
Propulsion & Cryogenic Advanced Development
Cryogenic Fluid Management system
Energy Storage & Power Systems
Advanced Avionics and Computer Processing (High Performance & Radiation Hardened Electronics)
Fission Surface Power Systems
In-Situ Resource Utilization
Supportability
Human Robotics Systems
Thermal Protection systems
Advanced Composites Technologies
Dust Mitigation
Thermal Control for Surface Systems
Integrated Systems Health Management
Autonomy for Operations
Intelligent Software Design
Autonomous Landing & Hazard Avoidance Technolog
Automated Rendezvous & Docking Sensors
Exploration Life Support
Advanced Environmental Monitoring & Control
Fire Prevention, Detection, & Suppression
Extra Vehicular Activity (EVA) Technology
ISS Research
Radiation Protection Technologies
Surface Communications
Advanced Habitation Systems
Scavenging, Recycling & Manufacturing

Figure 5, ETDP Project Collaborations with HDU Project

Possible Collaboration HDU1-PEM

Risk Mitigation

The HDU Project implemented a risk-based approach to manage the project development. The team determined the areas of risks and developed strategies to mitigate their impact to the project's success. In concert with the establishment of the interface definitions, the HDU team will utilize scheduled pre-integration activities, integration tools, and the habitat test-bed to buy-down risk prior to integration of systems within the HDU shell.

As part of the HDU Project objective, the team reviewed the 2008 Surface Habitation Risk Workshop results. These risks will be used to guide prioritization of test objectives and assist the LSSPO Habitation Team in buying down some of these risks. The following table is an excerpt from the 2008 Surface Habitation Risk Workshop:

Table 1, Surface Habitation Risks (partial list)

Title	Risk Statement	LXC	Content
Technologies needed by Hab element are needed at TRL 6 by 2013		4x5	These technologies are not part of Hab, but are independent from Hab and are managed by various projects. Initiate a Hab ETDP project. Currently, ETDP Projects are organized around disciplines/focus elements, not specific systems and implementations. Need to define what system specific developments are needed and have those developed by the System-Level Project.
Autonomous Habitat Ops	Given the habitat cannot operate autonomously, there is a possibility that the Hab will not be able to go into quiescent mode, restart, or run without crew being there-crew would always be required. Predeployment, 6 month dormancy.	3X3 (perf, saf)	SPR access. Rqt for all four crew to go EVA
Insufficient design definition (parametric mass # for cabling & plumbing)			Could be underestimating mass.
Mating Mech	Given the multi-modules will need to be attached together on the surface and the mailing mechanism is not defined; there is a possibility that this may impact the size, mass, and power of the Habs.	3 X 4 (cost, sch, perf)	
Hatch Size	Given the hatch door (internal & external) size is not determined, there is a possibility that the size and mass of the hab ports may be inadequately sized	3 X 3 (safe, perf)	
SPR Mating	Given the docking mech between the Hab & SPR is not defined; there is a possibility that there is a risk that their size may be incompatible or not align properly.	2x3	
Insufficient technology development will result in increased power and mass above current projections			Avionics: Need hardware specifics before rating
Radiator advancement			ETDP mass savings w/ heat exchangers and cold plates
Microchannel/composite (coldplate,hx)			ETDP studies influence mass. Mass savings ops. Not in
Materials for low pressure, high partial oxygen environment	Given the Habitat has 8 psi (30+% O2) atmosphere; there is a possibility that new, low flammability materials need to be developed. Fire suppression systems and other O2- sensitive features may also require review and certification adding to cost and schedule.		From the launch pad to operations on the lunar surface
MMOD, dust, radiation, JUV, thermal			MMOD or ejecta can take out radiation protection and more
suit lock dust seal	Given the suit lock dust seal fails; there is a possibility that dust will enter Hab.		Suit lock has dust seal on inner hatch. Failure of dust seal allows dust to enter Hab. No R&D currently being done on dust seal.
Dust proof switches & connector	Given the dust can get into Hab; there is a possibility that all Hab switches & connectors could fail.		Some fine particle dust will enter Hab and could migrate to switches, connectors. Approach: Dust prooffdust guards for all fluid, gas, and electrical connectors and switches.
Extreme Temperatures within the Habitat	Given the internal temperature exceeds the design range; there is a possibility that water will freezerboil damaging heat exchangers, lines, and storage tanks. As well, other thermally sensitive items, i.e., food may also be affected by excessive temperatures.		
Inadequate dust mitigation	Given the limited volume in most architectures to date; there is a possibility that the available volume within the habitat may not be sufficient for facilities/approaches to remove dust from suits and other equipment brought into the habitat.		
Hatch Door Size	Given the hatch door size; there is a possibility that the Outpost may incorporate hatches that are too small for efficient crew and cargo transfer.		
Hatch Door Size	Given the halch door size; there is a possibility that the halch step over may interfere with the transfer of heavy cargo items across hatches.		

HDU Project Integration

Configuration Integration

The HDU team will utilize Computer-Aided Design (CAD) and Simulations early in the development flow across all efforts to test form, fit, integration, assembly, and basic functions as subsystem designs mature. It is expected that these simulation opportunities will be present throughout the lifecycle. Periodic synchronization events occur during development and extending through the testing. The events will include updates to models and simulations (from CAD End Item Developers and the Langley models) to reflect current operations concepts and current system and subsystem designs.

Systems Integration

The HDU team will utilize fit-check opportunities in the development flow at JSC to allow hardware to be temporarily installed for form and fit. These opportunities will occur from days to months prior to the hardware delivery date depending on complexity and availability. An integrated schematic has been developed that layers the subsystems and functional capabilities of the HDU1-PEM configuration. For a more detailed description please see reference #3, Habitat Demonstration Unit (HDU) Project Systems Integration.

Test Operations Integration

The HDU team will utilize the Habitat Test-Bed (HaT) in JSC Building 220 as a bench-top platform for early avionics, communications, and power systems hardware and software integration prior to final installation of components within the HDU1-PEM. These opportunities will occur from approximately two weeks to three months prior to the hardware delivery date depending on complexity and availability. For a more detailed description please see reference #4, Habitat Demonstration Unit (HDU) Project Testing Operations.

Technology Integration

The HDU Team will utilize and leverage the Exploration Technology and Development Program (ETDP) projects expertise, technologies, and products to focus integrated testing and demonstrations pertaining to surface habitation objectives. The HDU team mapped the ETDP technologies opportunities to the HDU1-PEM configuration. Figure 6 shows in RED the interdependency mapping of the ETDP and Human Research Program (HRP) products and research that can be leveraged into the HDU1-PRM test objectives.

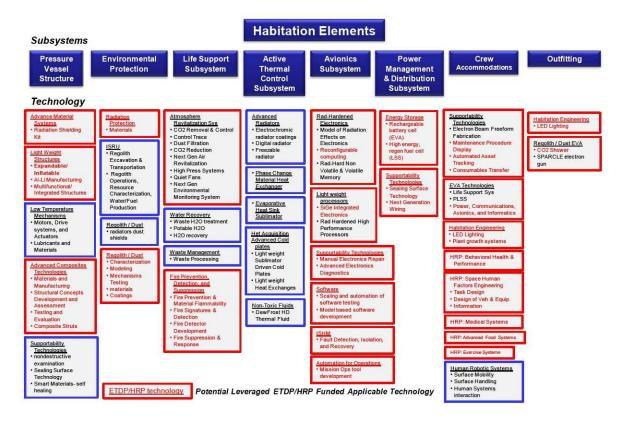


Figure 6, ETDP & HRP Mapping to the HDU Project

Below is a list of ETDP projects with the greatest opportunity for integration, collaborations, and leveraging of technologies for FY10 PEM configuration. Table 2 shows in GREEN the technology products being "pulled" and integrated into the HDU1-PEM FY10 test objectives.

- ◆ Exploration Life Support
- ♦ Integrated Systems Health Management
- ♦ Automation for Operations
- Advanced Avionics and Computer Processing
- ♦ Intelligent Software Design
- ♦ Dust Mitigation
- ♦ Advanced Environmental Monitoring & Control
- Supportability Technologies

Table 2, ETDP Technologies "Pull" into the HDU Project

ETDP Opportunities					
Advanced Material Systems	Automation for Operations				
Radiation Shielding Kit	Mission Ops tool development				
Light Weight Structures	Software				
Expandable/ Inflatable	Scaling and automation of software testing				
Al-Li Manufacturing	Model based software development				
Multifunctional/ Integrated Structures	SHM				
Advanced Composites Technologies	Fault Detection, Isolation, and Recovery				
Materials and Manufacturing	Light weight processors				
Structural Concepts	SiGe Integrated Electronics				
Development and Assessment	Rad-Hardened Electronics				
Testing and Evaluation	Model of Radiation Effects on Electronics				
Composite Struts	Reconfigurable computing				
Radiation Protection	Rad-Hard Non Volatile & Volatile Memory				
Materials	Supportability Technologies				
Regolith / Dust	Electron Beam Freeform Fabrication				
Characterization	Maintenance Procedure Display				
Modeling	Automated Asset Tracking				
Mechanisms Testing	Consumables Transfer				
materials	Advanced Electronics Diagnostics				
CO2 Shower	Manual Electronics Repair				
SPARCLE electron gun	nondestructive examination				
Lotus Coating	Sealing Surface Technology				
Coatings	Smart Materials- self healing				
Atmosphere Revitalization Sys	Sealing Surface Technology				
CO2 Removal & Control	Next Generation Wiring				
Control Trace	Fire Prevention, Detection, and Suppression				
Dust Filtration	Fire Prevention & Material Flammability				
CO2 Reduction	Fire Signatures & Detection				
Next Gen Air Revitalization	Fire Detector Development				
High Press Systems	Fire Suppression & Response				
Quiet Fans	Het Acquisition				
Next Gen Environmental Monitoring System	Advanced Cold plates				
Water Recovery	Light weight Sublimator Driven Cold Plates				
Waste H2O treatment	Light weight Heat Exchanges				
Potable H2O	EVA Technologies				
H2O recovery	Life Support Sys				
Waste Management	PLSS				
Waste Processing	Power, Communications, Avionics, and Informatics				
Trash Compaction	Energy Storage				
Advanced Environmental Monitoring & Control	Rechargeable battery cell (EVA)				
ENOSE	High energy, regen fuel cell (LSS)				
VCAM					
Habitation Engineering					
LED Lighting					
Plant growth systems					
Dust Vacuum					

Project Organization

The HDU team implements a distributed and matrixed team approach to manage the project's objectives, resources and execution. The HDU Management team organization is shown in figure 7. The second tier integration strategy in depicted in figure 8. The HDU management team is comprised of three main integration functions of Design Integration, Scott Howe/JPL; Systems Integration, Tracy Gill/KSC; and Test Operation Integration, Terry Tri/JSC. Each HDU1 subsystem functional area has an "Integration Lead" that coordinates between the ETDP Technology Lead and the LSS Architecture Lead to ensure both the latest

technologies and architecture definitions are being incorporated into the configurations and test objectives.

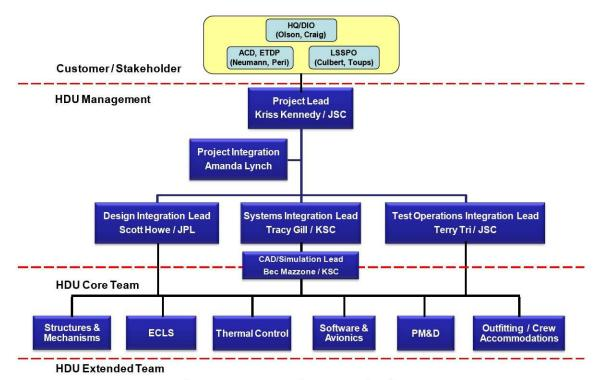


Figure 7, HDU Project Organization

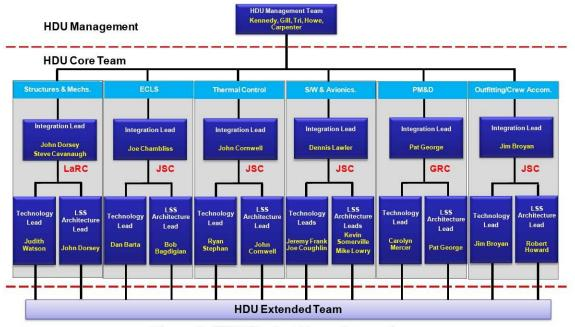


Figure 8, HDU Project Team Integration

Project Milestones

The HDU Project milestones are aligned with delivery of habitation configurations and prototypes for testing yearly in September. Accordingly the project manages its objectives, resources, assembly, and check-out prior to the August pre-test dry-runs. Figure 9 shows the multi-year HDU development and integration schedule. As previously described, there will be two (2) HDUs built (HDU1 and HDU2) over the next several years.

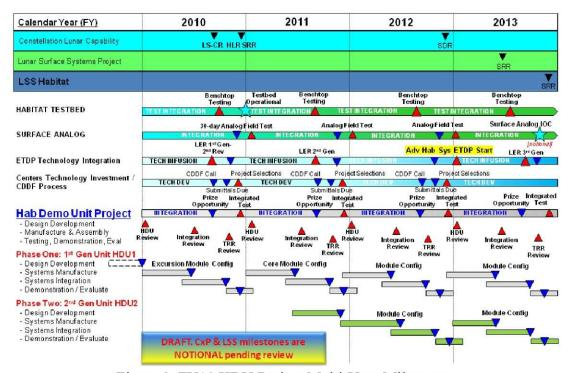


Figure 9, FY10 HDU Project Multi-Year Milestones

The FY10 HDU Project milestone reviews are aligned with delivery of the first generation HDU1-PEM configuration. The reviews are set up to provide a check-point on development progress while proceeding to the next phase of development. Below and figure 10 are the high level project milestones.

- ♦ 9/23/09 HDU1-PEM Configuration & System Implementation Review
- 10/7/09 Shell CDR
- ♦ 10/14/09 CAD Integration Review
- ♦ 11/18/09 Preliminary Integration Review (PIR)
- ♦ Jan 2010 Final Integration Review (FIR)
- ♦ February March 2010 Testbed Integration
- ♦ May/June 2010 HDU1-PEM Integrated Systems Checkout
- ♦ July 2010 HDU1-PEM Roll-Out B220
- ◆ July 2010 HDU1-PEM Rock-Yard Dry Run Testing
- ♦ Aug-Sept 2010 HDU1-PEM Field Analog Testing

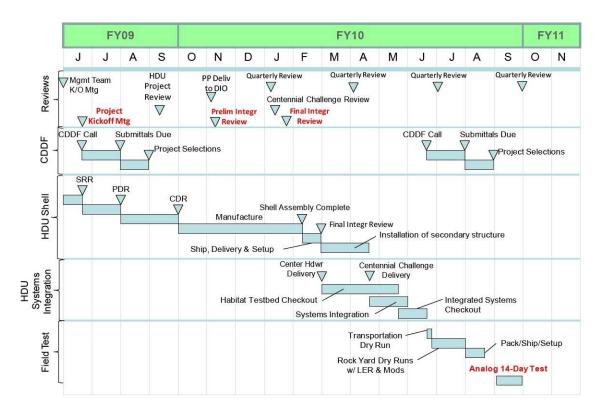


Figure 10, FY10 HDU Project Milestones

HDU1 Pressurized Excursion Module Configuration

The HDU1-PEM configuration is based on the lunar architecture scenario 12.1; reference #2, Constellation Architecture Team: Lunar Outpost Scenario 12.1 Habitation Concept. As previously described (figure 2), the PEM configuration is of the "excursion" module layout that functionally support crew IVA Geology science, medical operations, IVA suit maintenance and Airlock operations, general maintenance, and logistics stowage. Based on the PEM configuration the HDU team designated a pie-shaped approach of sectional integration and manufacturing, figure 11.

The HDU strategy is to designate the earliest sections as those in the vicinity of the General Maintenance workstation, Section F, and by the placement of the core systems of the HDU in that area. The General Maintenance workstation is one of four quadrants of the PEM layout with the other three being an Extravehicular Suit Maintenance area, a Medical Operations workstation, and a Geology Laboratory area. Core systems include the power input and distribution, the computer system, and the heat pump which will be used for environmental conditioning. A HDU1-PEM CAD representation from the systems modeling tool is illustrated in figures 12 and 13.

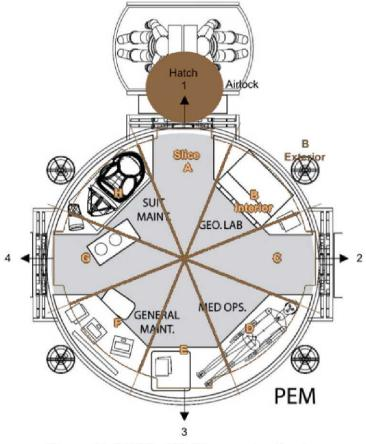


Figure 11, HDU1-PEM Integration Sections

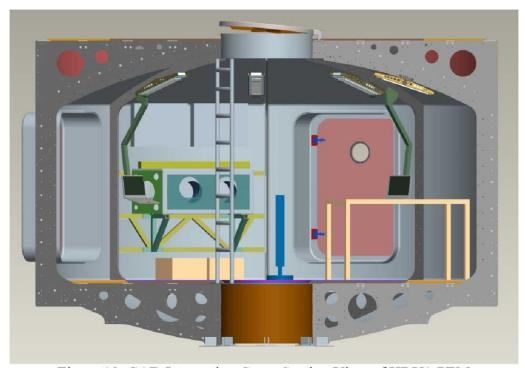


Figure 12, CAD Integration Cross-Section View of HDU1-PEM




Figure 13, Assembled HDU1-PEM Mounted on Cradle for Desert RaTS 2010

Centennial Challenge Incorporation

The HDU Project has proposed three Centennial Challenge opportunities and is awaiting the outcome of the NASA Headquarters selection process to see if they will go forward for competition. These challenges are to build and demonstrate innovations and technologies focused on lunar surface habitation. The three challenges are for an inflatable upper level "loft" for the habitat, an inflatable airlock for extravehicular activity, and logistics-to-living concept which takes elements of packaging and utilizes them for living accommodations such as curtains, dividers, work surfaces, insulation, etc. Notional concepts and proposals may be different innovative shapes or sizes. The HDU has been designed to accommodate these challenge opportunities and the winners will have their contribution integrated with the HDU during the Desert RaTS 2010 campaign.

Summary

The Habitat Demonstration Unit project is constructing a habitat shell that will be used to integrate and mitigate early development risks and technologies. The

HDU will assist the exploration architecture team in defining and validating various architectures, concepts of operations, and habitation requirements. For 2010, the configuration represented by the HDU1 will be the Pressurized Excursion Module of the lunar architecture. This configuration will be tested in the 2010 NASA Desert Research and Technology Studies campaign. There have been significant challenges to accelerate manufacturing and integration are being addressed within several aspects of the HDU project strategy. The HDU project is using computer aided design for the layout and integration of systems and the use of fit-check opportunities with the unit to catch integration challenges early. The utilization of a Habitat Testbed avionics platform will mitigate the risk of integrating the systems together for the first time within the HDU1-PEM. Finally, the entire concept of operations from the planning of the manufacturing, shipment, and integration to the field operations have all been factored into the design of the HDU1-PEM to streamline the integration activities that will enable the project to meet the ambitious timeline for deployment in July 2010.

References

- AS Howe; T Hong; B Hunkins; DS Hafermalz; K Kennedy; L Toups (2010). Mobile Field Analog for Lunar Habitat Integrated System Health Monitoring. Proceedings of the Twelfth Biennial ASCE Aerospace Division International Conference on Engineering, Science, Construction, and Operations in Challenging Environments (Earth & Space 2008); Honolulu, Hawaii, 14-17 March 2010. Reston, Virginia, USA: American Society of Civil Engineers.
- 2. AS Howe; G Spexarth; L Toups; R Howard; M Rudisill; J Dorsey; et al (2010). Constellation Architecture Team: Lunar Outpost Scenario 12.1 Habitation Concept. Proceedings of the Twelfth Biennial ASCE Aerospace Division International Conference on Engineering, Science, Construction, and Operations in Challenging Environments (Earth & Space 2008); Honolulu, Hawaii, 14-17 March 2010. Reston, Virginia, USA: American Society of Civil Engineers.
- 3. TR Gill; KJ Kennedy; TO Tri; AS Howe (2010). Habitat Demonstration Unit (HDU) Project Systems Integration. Proceedings of the Twelfth Biennial ASCE Aerospace Division International Conference on Engineering, Science, Construction, and Operations in Challenging Environments (Earth & Space 2008); Honolulu, Hawaii, 14-17 March 2010. Reston, Virginia, USA: American Society of Civil Engineers.
- 4. TO Tri; KJ Kennedy; TR Gill; AS Howe (2010). Habitat Demonstration Unit (HDU) Project Testing Operations. Proceedings of the Twelfth Biennial ASCE Aerospace Division International Conference on Engineering, Science, Construction, and Operations in Challenging Environments (Earth & Space 2008); Honolulu, Hawaii, 14-17 March 2010. Reston, Virginia, USA: American Society of Civil Engineers.