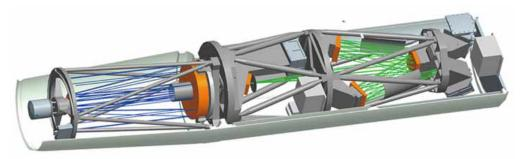
# The Chromospheric Lyman-Alpha Spectro-Polarimeter (CLASP)



#### Shin-nosuke Ishikawa (NAOJ)

R. Kano (NAOJ), K. Kobayashi (NASA/MSFC), T. Bando, N. Narukage, R. Ishikawa,
M. Kubo, Y. Katsukawa, Y. Suematsu, H. Hara (NAOJ), T. Shimizu, T. Sakao (ISAS/JAXA),
K. Ichimoto (Kyoto Univ.), G. Giono (GUAS), T. Holloway, A. Winebarger,
J. Cirtain (NASA/MSFC), B. De Pontieu (LMSAL), R. Casini (HAO), F. Auchere (IAS),
J. Trujillo Bueno (IAC), R. Manso Sainz, L. Belluzzi, A. Asensio Ramos (IAC),
J. Stepan (ASCR), M. Carlsson (Univ. Oslo)

and the CLASP team

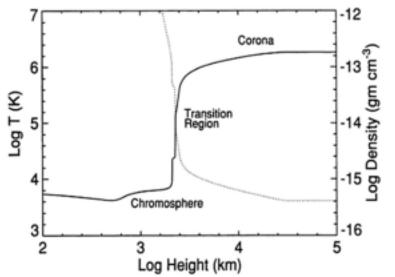


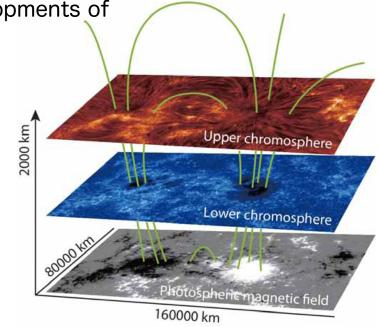
## Introduction

- To Understand energy release process in the Sun including solar flares, it is essentially important to measure the magnetic field of the atmosphere of the Sun
- Magnetic field measurement of the upper layers (upper chromosphere and above) was technically difficult and not well investigated yet
- -> Upper chromosphere and transition region magnetic field measurement by Chromospheric Lyman-Alpha SpectroPolarimeter (CLASP) sounding rocket to be launched in 2015

The proposal is already selected and developments of

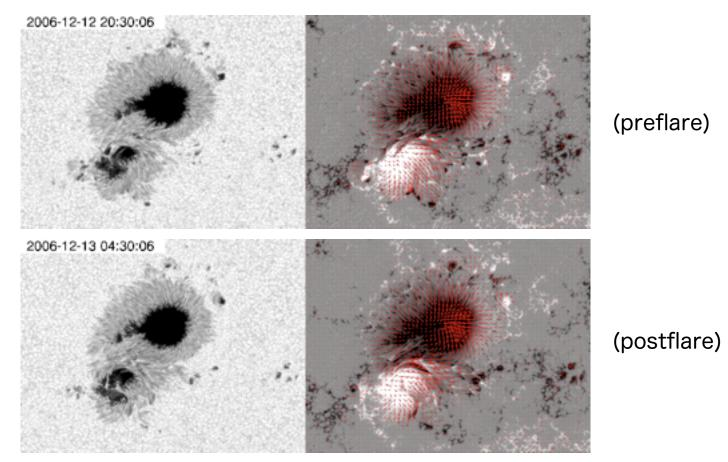
the flight components are going





## Hinode/SOT Photospheric magnetic field observation

Hinode/SOT performed spectro-polarimetric observation of the optical light and vector magnetic fields are derived using the Zeeman effect

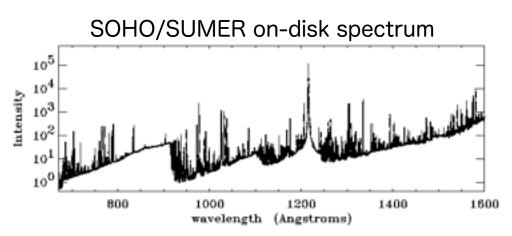


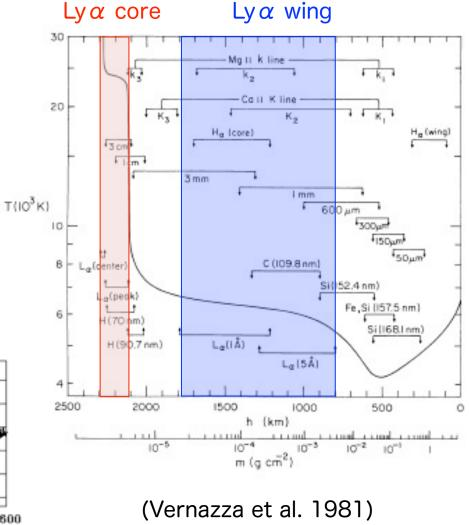
However, it is not possible to use the Zeeman effect for the magnetic field measurement of the upper layers because of weaker magnetic fields and shorter wavelengths

#### Magnetic field measurement of the upper layers: Hanle effect Isotropic Atom reradiation **Unpolarized light** Solar Surface Isotropic reradiation Atom Observer Magnetic field Linear polarization state changes by a magnetic field: Hanle effect **Unpolarized light** Solar Surface

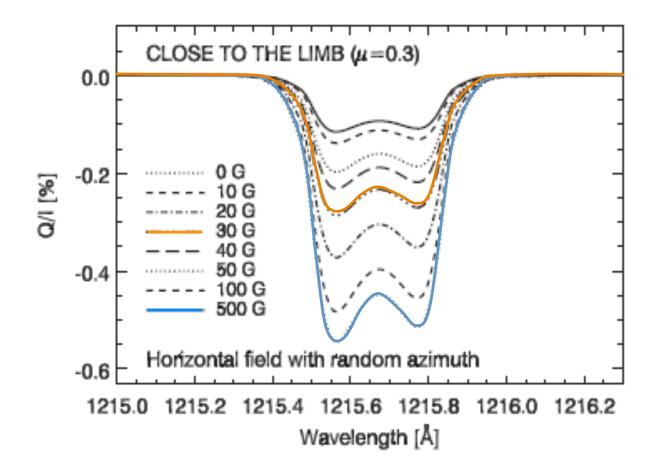
## Lyman-alpha line as the magnetic field probe

Lyman alpha line: Strongest upper chromosphere /transition region line -> high sensitivity for measuring vector magnetic fields of these layers using the Hanle effect





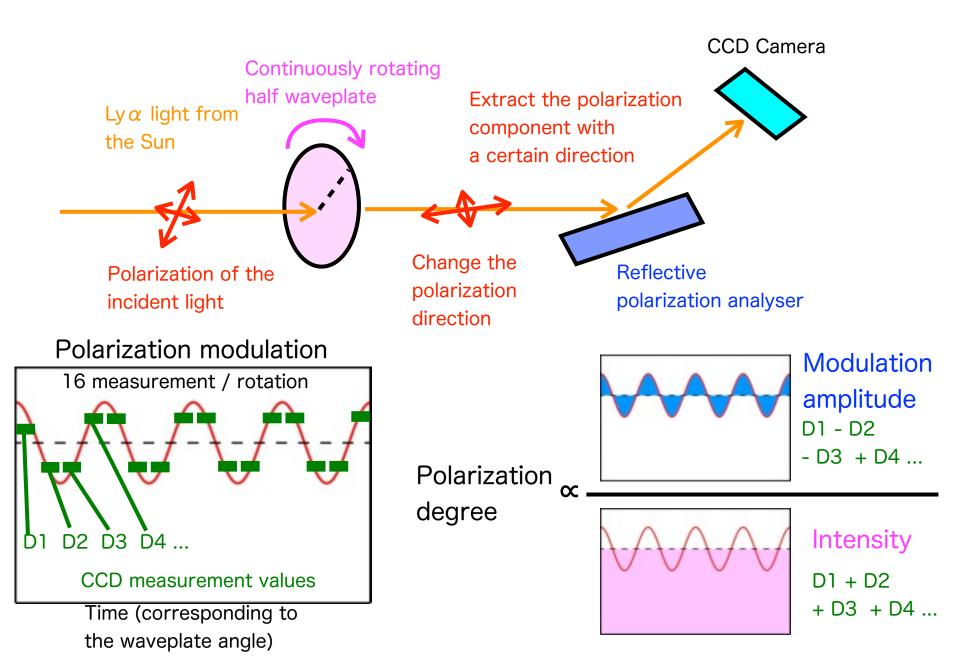
### Expected polarization observation



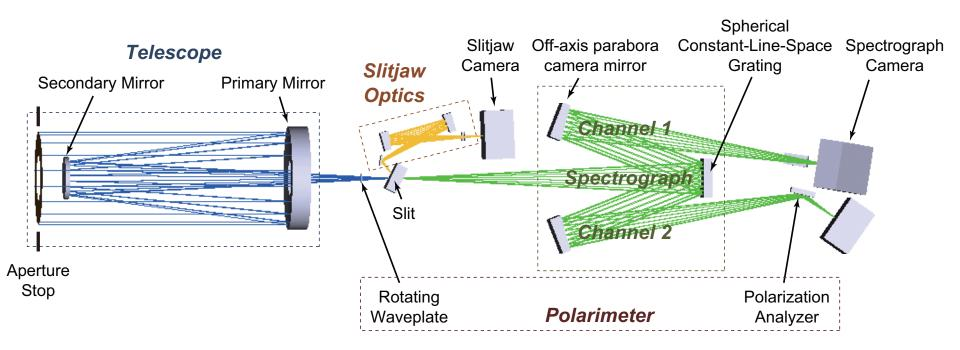
The expected deviation of the polarization degree caused by the magnetic field is only an order of 0.1% !

-> Spectropolarimetry with a precision of < 0.1% is required to measure the magnetic field

## Polarization measurement by CLASP



## CLASP instrumentation



CLASP consists of:

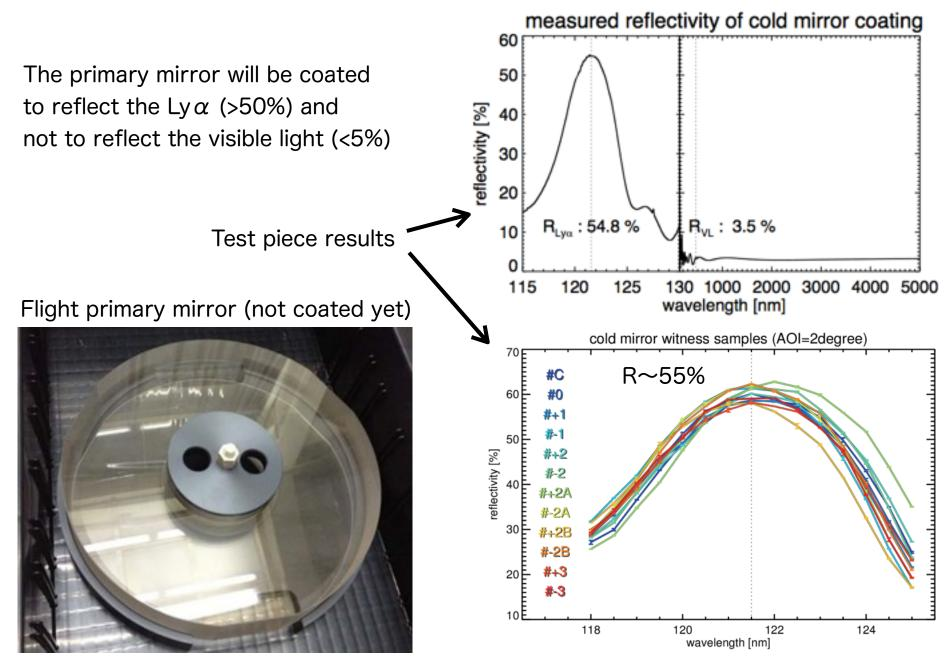
- Cassegrain telescope
- Spectropolarimeter with a rotating 1/2 waveplate, spherical grating, reflective polarization analyzers and CCD cameras (taking data along the slit)
- Slitjaw optics to take images of the surrounding part of the slit

## Error budget for spurious polarization

Cause of error	<b>error</b> (1σ)	
Photon noise at Ly-a center (10" along slit and 200s obs. period )	0.026%	ndom
Readout noise of CCD cameras	0.011%	Rand
Fluctuation of exposure durations	5x10 <sup>-5</sup> %	
Time variation of source intensity	<0.018%† (~0%)	ן ה
Intensity variation from pointing jitter	<0.018%† (~0%)	dl/d
Image shift from waveplate rotation	~0%	
Off-axis incidence with 200"	~10 <sup>-4</sup> %	uced by
Non-uniformity of coating on primary mirror	10 <sup>-3</sup> %	duce
Error in polarization calibration	0.017%	Ind
RSS	<0.042% (~0.033%)	

+: These values are the case for the single channel demodulation, and can be reduced by dual channel modulations.

### Telescope & cold mirror coating



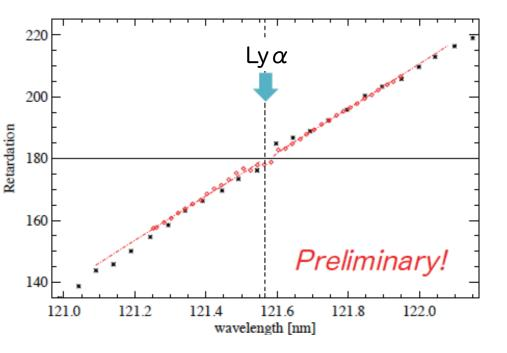
## Waveplate

Flight waveplate



Flight waveplate is made of two MgF2 plates

The difference between the extraordinary refractive index and ordinary refractive index (ne-no) of MgF2 is measured precisely by our group (R. Ishikawa et al. 2013) and the flight waveplate is fabricated for the retardation to be 180-degree at Ly  $\alpha$ 

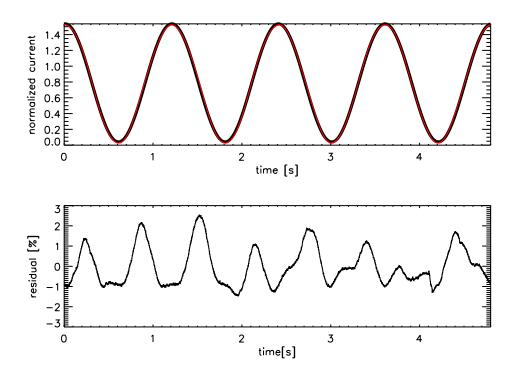


The retardation is measured to be very close to 180-degree at the Ly  $\alpha$  wavelength

### Waveplate motor

The continuously rotating motor with the high rotation uniformity to minimize the error of the polarization degree measurement (Rotation period: 4.8s)

Error of the polarization degree measurement is estimated to be <0.01%



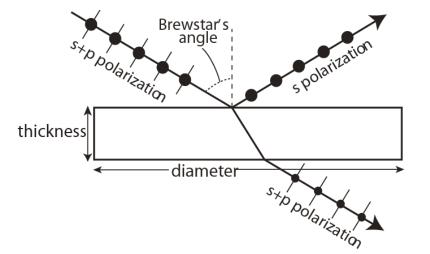
#### Flight motor & driver

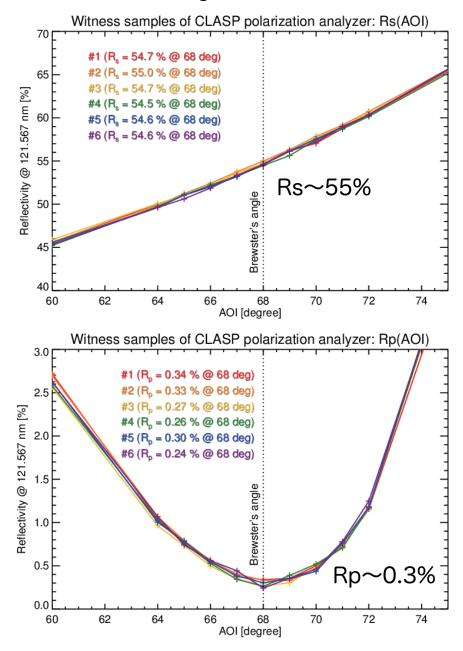




#### **Reflective Polarization Analyzer**

High polarization efficiency of  $\sim$ 99% and high uniformity are achieved by multi-layer coating proposed by Bridou et al. (2011)





## Operation

CLASP has an observation duration of only ~300s

Target 1: disk center (10s)


- The polarization degree is expected to be significantly smaller than at the limb:

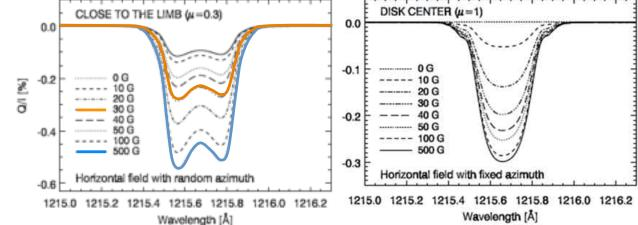
checking the instrument is working well

#### Target 2: including limb (>220s)

Scientific observation
 Data will be integrated for the whole duration (not considering a time variation during the pointing)

To be launched in summer 2015! (White Sands, New Mexico, USA)





## Summary

- CLASP is a sounding rocket experiment to observe the linear polarization profile of the Ly  $\alpha$  line from the Sun for the magnetic field measurement in the upper chromosphere and transition region
- CLASP estimates the magnetic field by the Hanle effect and it is necessary to measure the polarization with the precision of <0.1%
- The developments of the flight components are well going
- CLASP will be launched in summer 2015

