

Team Update on North American Proton Facilities for Radiation Testing

Kenneth A. LaBel - NASA/GSFC

Thomas Turflinger, Thurman Haas, Jeffrey George, Steven Moss, Scott Davis, Andrew Kostic - The Aerospace Corporation
Brian Wie, Integrity Applications Inc.
Robert Reed, Vanderbilt University
Steven Guertin, NASA/Jet Propulsion Laboratories
Jerry Wert, The Boeing Company
Charles Foster – Consultant to NASA

Acknowledgment:

This work was sponsored by: NASA Office of Safety & Mission Assurance



Acronyms

Acronym	Definition
CNL	Crocker Nuclear Lab
DD	Displacement Damage
DOE	Department of Energy
GSFC	Goddard Space Flight Center
HUPTI	Hampton University Proton Therapy Institute
IC	Integrated Circuit
ITAR	International Traffic in Arms Regulations
IUCF	Indiana University Cyclotron Facility
LANSCE	Los Alamos Neutron Science Center
LBNL	Lawrence Berkeley National Laboratories (LBNL)
LLUMC	Loma Linda University Medical Center (LLUMC)
MGH	Mass General Francis H. Burr Proton Therapy
NASA	National Aeronautics and Space Administration
NEPP	NASA Electronic Parts and Packaging
NSRL	NASA Space Radiation Laboratory
ОКС	Oklahoma City
ProNova	ProNova Solutions, Proton Therapy Treatment Facility
ROM	Rough Order of Magnitude
SCRIPPS	SCRIPPS Proton Therapy Center
SEE-MAPLD	Single Event Effects (SEE) Symposium and the Military and Aerospace Programmable Logic Devices (MAPLD)
SEEs	Single Event Effects
SPEs	Solar Particle Events
SRAM	Static Random Access Memory
TBD	To Be Determined
TID	Total Ionizing Dose
TRIUMF	Tri-University Meson Facility
UCD	University of California at Davis
UFHPTI	University of Florida Health Proton Therapy Institute

Background

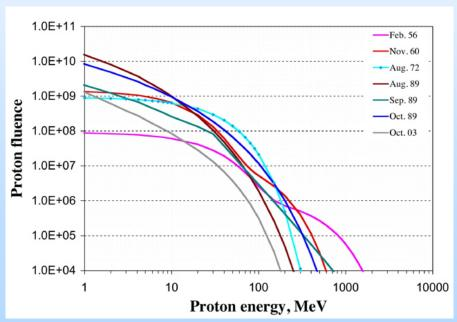


Sunset from SCRIPPS Proton Therapy Center 9730 Summers Ridge Rd, San Diego, CA 92121



Protons in Space

- Protons of various energies exist in space.
 - Primarily in trapped belts due to magnetic fields, and from,
 - Solar Particle Events (SPEs).
- The image below shows the proton energy spectra for representative large SPE.



http://journalofcosmology.com/images/StraumeFigure3a.jpg

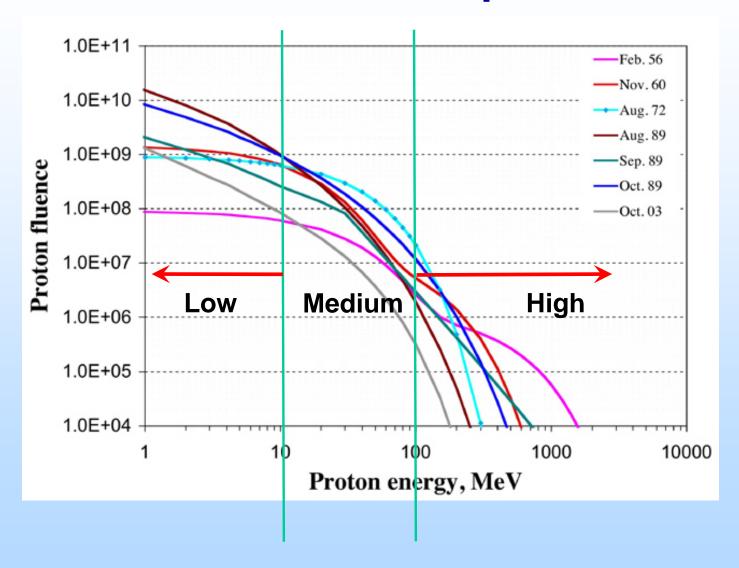


Protons – Impact on Electronics

- Single Event Effects (SEEs)
 - Two mechanisms for depositing energy that depend on the device sensitivity:
 - Indirect ionization: the energy deposited by nuclear recoils with device materials, and,
 - Direct ionization: the energy deposited by the proton as it passes through the device.
 - Two types of effects observed:
 - Soft errors: upsets, interrupts, etc...
 - Hard errors (possible destructive): latchup, rupture, etc...
- Total lonizing Dose (TID)
 - Cumulative long term ionizing damage due to protons.
 - May cause threshold shifts, increased device leakage (& power consumption), timing changes, decreased functionality, etc.
- Displacement Damage (DD)
 - Cumulative long term non-ionizing damage due to protons.
 - May have similar failure modes to TID.



Proton Energies for Test - nominal break points





Proton Energy Regimes

- For SEE testing (indirect ionization)
 - Most common rate prediction method utilizes the Bendel
 2-parameter fit to the test data.
 - This method uses data points usually in both the high and medium energy regimes (curve fitting).
 - High energy provides the "worst case" device sensitivity (go/no-go).
- For SEE testing (direct ionization)
 - Testing is performed in the low energy regime.
- TID or DD
 - May use both medium and high energy protons.
 - Medium energy is the "go-to" energy regime for testing optics/sensors/etc...
 - Low energy may not have sufficient penetration for a packaged device, but is used for DD such as with solar arrays.

The Study



Options for Proton Facilities in North America

- While the team has mostly been focused on high energy cyclotrons to replace the now-defunct Indiana University Cyclotron Facility (IUCF), both the low and medium regimes also need to be considered.
- The following charts present the status as we've explored with focus on the high energy proton regime.



Background: Proton Beam Delivery for Cancer Therapy

- There are two types of facilities being used for proton cancer therapy:
 - Cyclotrons, and,
 - Synchrotrons.
- In addition, three beam delivery methods are used.
 - Scatter,
 - Wobble/uniform scan, and,
 - Pencil beam scan.
- IUCF was a cyclotron and utilized a scatter beam delivery system.
 - Other options require thought and consideration for possible use.



Basic Study Requirements for High Energy Proton Facility

- Energy range:
 - 125 MeV to > 200 MeV
- Proton flux rates:
 - 1e7 p/cm²/sec to 1e9 p/cm²/sec
- Test fluences:
 - 1e9 p/cm² to 1e11 p/cm²
- Irradiation area:
 - Small (IC ~ 1cm) to Large > 15cm x 15cm
- Beam uniformity:
 - **>80%**
- Beam structure:
 - Cyclotron preferred (random particle delivery over time)
 - Fixed spot or scatter (random particle delivery over area)



Proton Therapy Site Access – Team Plan

- Contact facilities (focus on cyclotrons)
- Site visit to determine interest
 - Technical
 - Access
 - Business case
- Beta tests at interested sites to determine usability
 - ✓ Underway
- Work logistics of access
 - ✓ Underway
- Determine guidelines for usage of these sites
 - ✓ Underway
- Recommendations for modifications and longer term access.
 - ✓ Initial planning

Assumption: Therapy sites will have available 300-500 hours/year each (weekends). Multiple facilities required to replace IUCF in the near term.

Proton Facility Status (200 MeV – North America)

	Facility	Location	Hourly Rate	Туре	Access/ Annual Hours	Expected Avail.	Shakeout Test
	Northwestern Medicine Chicago Proton Center	Warrenville, IL	TBD	Cyclotron	2 hrs – weeknights 8-16 hrs Saturdays	On hold	Yes
	Scripps Proton Therapy Center	La Jolla, CA	<\$1000/hr	Cyclotron	Up to 500 hrs	No new customers	Yes
S	Seattle Proton Center	Seattle, WA	TBD	Cyclotron	TBD	On hold	Yes
Facilities	Hampton University Proton Therapy Institute (HUPTI)	Hampton, VA	TBD	Cyclotron	TBD weekends (up to 30 hrs?)	Available	Yes
Future Faci	OKC ProCure Proton Therapy Center	окс, ок	\$1000 + one-time \$3000 setup fee	Cyclotron	Weekdays 6 hrs + possible shared time Saturdays 5-8 hrs	On hold	Change of management – no current interest
	University of Florida Health Proton Therapy Institute (UFHPTI)	Jacksonville, FL	TBD	Cyclotron	Weekend days up to 300 hours/year	CY16	Summer CY16
	Provision Center for Proton Therapy	Knoxville, TN	TBD	Cyclotron	TBD	Unknown	Unknown
	Dallas Proton Treatment Center	Dallas, TX	TBD	Cyclotron	TBD	On "pause"	TBD
	University of Maryland Proton Treatment Center	Baltimore, MD	TBD	Cyclotron	TBD	CY16	Fall CY16
es	Tri-University Meson Facility (TRIUMF)	Vancouver, CAN	\$750	Cyclotron	4x/year	Yes	Yes
Existing Facilities	Slater Proton Treatment and Research Center at Loma Linda University Medical Center (LLUMC)	Loma Linda, CA	\$1,000	Synchrotron	~1000	Yes	N/A
	Mass General Francis H. Burr Proton Therapy (MGH)	Boston, MA	\$650	Cyclotron	~800 hours 12hr weekend days, 3 of 4 weekends – 6 month+ lead time	Yes	Yes
ш	NASA Space Radiation Lab (NSRL) Brookh		\$4,700	Synchrotron	~1000 hours	Yes	N/A
	Indiana University Cyclotron Facility	Bloomington, IN	\$820	Cyclotron	2000 hours	No	N/A



Proton Access - Status

- Team considers MGH and TRIUMF acceptable higher energy facilities (even before our visits).
 - Note that 200 MeV is not the norm at TRIUMF. Higher than 200 MeV is an acceptable alternative for most testing.
 - MGH booked solid through CY16 with waiting list >10 deep.
- Team has vetted SCRIPPS and Northwestern as viable for all test modes (scattered, continuous beam).
 - SCRIPPS no longer accepting new customers.
 - Northwestern is currently NOT accepting customers.
- HUPTI also vetted with a caveat: beam was pulsed so high speed dynamic tests were not validated.

In essence, they pulsed the beam so that it was always being modulated by the same thickness on the modulation wheel (1/16th duty cycle).

- HUPTI understands this is not ideal.
- HUPTI accepting new customers.

Sample 1 Mbit
SRAM data showing
good cross-correlation

Trip	Average CS/bit in cm ²	Percentage of MBU Events to All Events
Chicago #1	2.77 E-15	10.26%
Scripps	2.88 E-15	12.61%
Hampton	3.10 E-15	13.76%
Chicago #2	2.74 E-15	11.96%




General Things We've Discovered

- The medical physicists are REALLY bright, but
 - They speak a different language.
 - We talk flux, fluence, and dose in Silicon.
 - They talk beam current, monitor units/counts, and dose in water/tissue.
- Cable run length between the user area and beam line varies wildly.
 - 65-125' depending on the facilities.
 - Some may have limited cable runs already in place.
- The technical is the easy part.
 - Government contracting is a lot different than medical insurance for "paying the bill".
 - Things like "indemnification clauses" and federal procurement regulations are new to them and they're not really set up for this.
- The playing field is very fluid.
 - Which facilities are and how they're interested in working with our community changes nearly continuously.



Pretty Pictures from Testing (1)



Beta testing at Northwestern Medicine Chicago Proton Center.


Big blue block is the beam stop.

Not all facilities thought one was necessary.

Beta testing at SCRIPPS Proton Center.

Beam comes out here

Brass collimator - supplied by SCRIPPS




Clamp (NASA equipment)

Robotic patient sled supplied by SCRIPPS

Device Table jack (NASA equipment)
Under Test



Pretty Pictures from Testing (2)



Beta testing at HUPTI.

Gantry was rotated for vertical beam line.
The floor was the beam stop.

Typical cable run under chamber doors.





Non-Cyclotron Options

- Synchrotron (pulsed beam timing challenge)
 - Accepting new customers:
 - Loma Linda University Medical Center (LLUMC) in use by multiple organizations for testing.
 - NASA Space Radiation Laboratory (NSRL) >>200 MeV available, but at a cost.
 - There are numerous other cancer treatment synchrotrons in North America (St. Louis, Rutgers, Roberts Proton, etc...).
 - These are outside the scope of what we were looking for, but they ARE usable for many test types (see next chart).



Beam Delivery Recommendations for Proton Testing

Type of Test	Cyclotron	Synchroton	Fixed or Scatter	Wobble/Uniform Scan	Pencil Beam Scan
Static test (Biased, non- clocked)	X	x	X	X	X
Destructive event test	X	Х	X	X	X
Dynamic test (device with low proton sensitivity or slow operation) - example, commercial flash memory	х	X	X	X	X
Dynamic test (high proton sensitivity or fast operation) - example, Intel 14nm processor*2	X		X		
System test (board/box level) - example, commercial motherboard	Х		X		

- *1 Assuming energy, flux, fluence, uniformity, etc... are met.
- *2 Timing dependent tests (dynamic operations) especially on very proton sensitive devices require careful thought for using other than an IUCF-like beam (a cyclotron with a scatter mode). Further work is needed to evaluate useful nature of scan beam delivery for these kinds of tests.



Medium Energy Proton Cyclotrons

- Commonly used medium energy proton facilities:
 - University of California at Davis (UCD) Crocker Nuclear Laboratory (CNL) – (63 MeV)*,
 - Lawrence Berkeley National Laboratories (LBNL)* (50 MeV), and,
 - Texas A&M University (TAMU) 50 MeV.
- LBNL's future is uncertain for continued access.
 - Trade space between government sustaining funds and return on science and aerospace needs.
- CNL has been struggling with reduced user loads.
 - Facility has been a staple for testing of optics/sensors/etc...
 - They've raised their rates, but are struggling with obtaining sufficient customers.
 - Had some down time for repairs, but operating and taking customers as of late April.

* also in use for low energy proton testing

The Future



Plans for FY16

Shakeout Tests:

Summer: UFHPTI

- > Fall: Baltimore

Other?

Guidance

- Proton facility guideline in the "new era"
- Training for newbies as an adjunct to SEE-MAPLD

Technical

- Beam dosimetry
 - Determine if a common-core dosimetry system is required for electronics testing versus those used for medical purposes

Logistics

- Evaluate logistics challenges (business models)
- Evaluate assured access options

Protons – Future Considerations

- Scenario 1: Insurance and medical needs stays the same
 - Status quo: we should have enough proton beam time options via existing sites plus new ones being built (20+ total).
 - Mostly weekends
- Scenario 2: insurance and medical industry will not have the need for the number of facilities being built
 - We get more access
 - Some sites may close
 - Possibility of buying a site or turning it into a dedicated test facility
 - Notes
 - ProCure (parent of Seattle, OKC, New Jersey) currently in "financial challenge"
 - APT (SCRIPPS, Baltimore, and others) and ProNova looking to expand
- Scenario 3: insurance and medical industry have increased needs for cancer therapy sites
 - We get limited access
 - More sites may be built
 - We're hosed for using these sites
- Scenario 4: government determines that assured access to a proton site is needed
 - Upgrade existing facilities (DOE? Crocker? Other?) or build a new site using more modern cyclotron options.



Protons Assured Access – Possible Options

- Government lab LANSCE (DOE) upgrade
 - Pulsed beam with max energy of 800 MeV
 - Steve Wender has a white paper
 - White paper is on reducing flux to SEE test levels and obtaining 200 MeV regime
- Build a new (government/industry) facility up to \$100M
 ROM pending land/zoning/capability
 - May include some heavy ion capability
- Upgrade Crocker they have experience
 - ROM is anywhere from \$15-50M better estimate needed
- Private company builds research facility
 - Former founder of Mevion (cyclotron manufacturer) has expressed interest in a privately funded facility
- Side note: discussion held with Zevacor
 - 70 MeV cyclotron near Indianapolis possible access for both protons and neutrons



Summary

- An overview of North American Proton Facility status for electronics testing has been shared.
- We note that this is a fluid area where the facilities and players change on a regular basis.
 - The future may be bright or dark.



http://www.parabolicarc.com/wp-content/uploads/2013/07/Proton_failure_flames.jpg

Team Update on North American Proton Facilities for Radiation Testing

Kenneth A. LaBel¹, Thomas Turflinger², Thurman Haas², Jeffrey George², Steven Moss², Scott Davis², Andrew Kostic², Brian Wie³, Robert Reed⁴, Steven Guertin⁵, Jerry Wert⁶, Charles Foster⁷ 1. NASA GSFC; 2. The Aerospace Corporation; 3. Integrity Applications Inc.; 4. Vanderbilt University; 5. NASA Jet Propulsion Laboratories; 6. The Boeing Company; 7. Consultant to NASA

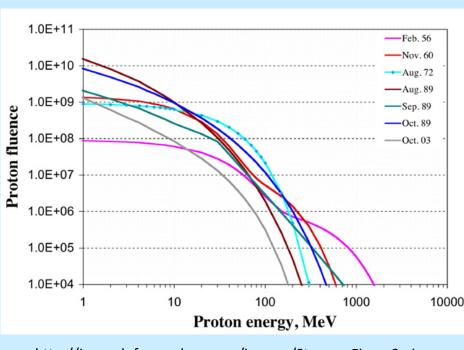
Abstract: In the wake of the closure of the Indiana University Cyclotron Facility (IUCF), this presentation provides an overview of the options for North American proton facilities. This includes those in use by the aerospace community as well as new additions from the cancer therapy regime. In addition, proton single event testing background is provided for understanding the criteria needed for these facilities for electronics testing.

Background

Protons of various energies

- Primarily in trapped belts due to magnetic fields, and from, Solar Particle Events (SPEs).
- The image below shows the proton energy spectra for representative large SPE.

exist in space.



http://journalofcosmology.com/images/StraumeFigure3a.jpg



9730 Summers Ridge Rd, San Diego, CA 92121

Protons in Space Protons – Impact on Electronics

- Single Event Effects (SEEs)
- Two mechanisms for depositing energy that depend on the device sensitivity:
- Indirect ionization: the energy deposited by nuclear recoils with device materials,
- Direct ionization: the energy deposited by the proton as it passes through the
- Two types of effects observed:
- Soft errors: upsets, interrupts, etc...
- Hard errors (possible destructive): latchup, rupture, etc..
- Total Ionizing Dose (TID)
- Cumulative long term ionizing damage due to protons.
- May cause threshold shifts, increased device leakage (and power consumption), timing changes, decreased functionality, etc.
- Displacement Damage (DD)
- Cumulative long term non-ionizing damage due to protons.
- May have similar failure modes to TID.

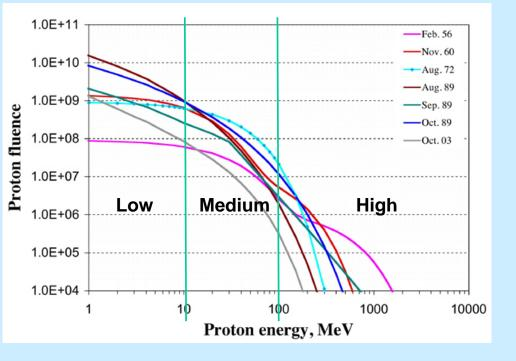
Proton Energy Regimes

- For SEE testing (indirect ionization)
- Most common rate prediction method utilizes the Bendel 2parameter fit to the test data.
- This method uses data points usually in both the high and medium energy regimes (curve fitting).
- High energy provides the "worst case" device sensitivity (go/no-go).
- For SEE testing (direct ionization) Testing is performed in the low
- TID or DD

energy regime.

- May use both medium and high energy protons.
- Medium energy is the "go-to" energy regime for testing optics/sensors/etc...
- Low energy may not have sufficient penetration for a packaged device, but is used for DD such as with solar

Proton Energies for Test Nominal Break Points



Acronyms

Acronym	Definition
CNL	Crocker Nuclear Lab
DD	Displacement Damage
OOE	Department of Energy
SSFC	Goddard Space Flight Center
HUPTI	Hampton University Proton Therapy Institute
С	Integrated Circuit
TAR	International Traffic in Arms Regulations
UCF	Indiana University Cyclotron Facility
ANSCE	Los Alamos Neutron Science Center
.BNL	Lawrence Berkeley National Laboratories (LBNL)
LUMC	Loma Linda University Medical Center (LLUMC)
ИGH	Mass General Francis H. Burr Proton Therapy
NASA	National Aeronautics and Space Administration
NEPP	NASA Electronic Parts and Packaging
ISRL	NASA Space Radiation Laboratory
OKC	Oklahoma City
roNova	ProNova Solutions, Proton Therapy Treatment Facility
ROM	Rough Order of Magnitude
CRIPPS	SCRIPPS Proton Therapy Center
EE-MAPLD	Single Event Effects (SEE) Symposium and the Military and Aerospace Programmable Logic Devices (MAPLD)
EEs	Single Event Effects
PEs	Solar Particle Events
RAM	Static Random Access Memory
BD	To Be Determined
TD .	Total Ionizing Dose
RIUMF	Tri-University Meson Facility
JCD	University of California at Davis

UFHPTI University of Florida Health Proton Therapy Institute

Energy range:

125 MeV to > 200 MeV

Background: Proton Beam Delivery

for Cancer Therapy

There are two types of facilities being

used for proton cancer therapy:

In addition, three beam delivery

Wobble/uniform scan, and,

IUCF was a cyclotron and utilized a

scatter beam delivery system.

Cyclotrons, and,

Synchrotrons.

methods are used

Pencil beam scan.

Scatter,

Proton flux rates:

1e7 p/cm²/sec to 1e9 p/cm²/sec

Other options require thought and

consideration for possible use.

Basic Study Requirements for

High Energy Proton Facility

Test fluences:

1e9 p/cm² to 1e11 p/cm²

Irradiation area:

Small (IC ~ 1cm) to Large > 15cm x 15cm

Beam uniformity: >80%

Beam structure:

- Cyclotron preferred (random particle delivery over time)
- Fixed spot or scatter (random particle delivery over area)

Acknowledgment

This work was sponsored by NASA Office of Safety & Mission Assurance

Proton Therapy Site Access – Team Plan

- ✓ Contact facilities (focus on cyclotrons)
- ✓ Site visit to determine interest
 - Technical

Cyclotron Facility (IUCF), both the low and medium regimes also need to be considered.

Business case

Access

The Study

Options for Proton Facilities in North America

While the team has mostly been focused on high energy cyclotrons to replace the now-defunct Indiana University

• The following charts present the status as we've explored with focus on the high energy proton regime.

- Beta tests at interested sites to determine usability ✓ Underway
- Work logistics of access ✓ Underway
- Determine guidelines for usage of these sites Underway
- Recommendations for modifications and longer term access.
- Initial planning Assumption: Therapy sites will have available 300-500 hours/year each (weekends).

Multiple facilities required to replace IUCF in the near term.

Proton Facility Status (200 MeV – North America)

		Location	Hourly Rate	Туре	Access/ Annual Hours	Expected Avail.	Shakeout Test
	Northwestern Medicine Chicago Proton Center	Warrenville, IL	TBD	Cyclotron	2 hrs – weeknights 8-16 hrs Saturdays	On hold	Yes
	Scripps Proton Therapy Center	La Jolla, CA	<\$1000/hr	Cyclotron	Up to 500 hrs	No new customers	Yes
(0	Seattle Proton Center	Seattle, WA	TBD Cyclotron		TBD	On hold	Yes
Facilities	Hampton University Proton Therapy Institute (HUPTI)	Hampton, VA	TBD	Cyclotron	TBD weekends (up to 30 hrs?)	Available	Yes
Future Faci	OKC ProCure Proton Therapy Center	окс, ок	\$1000 + one-time \$3000 setup fee	Cyclotron	Weekdays 6 hrs + possible shared time Saturdays 5-8 hrs	On hold	Change of management – no current interest
고	University of Florida Health Proton Therapy Institute (UFHPTI)	Jacksonville, FL	TBD	Cyclotron	Weekend days up to 300 hours/year	CY16	Summer CY16
	Provision Center for Proton Therapy	Knoxville, TN	TBD	Cyclotron	TBD	Unknown	Unknown
	Dallas Proton Treatment Center	Dallas, TX	TBD	Cyclotron	TBD	On "pause"	TBD
	University of Maryland Proton Treatment Center	Baltimore, MD	TBD	Cyclotron	TBD	CY16	Fall CY16
Se	Tri-University Meson Facility (TRIUMF)	Vancouver, CAN	\$750	Cyclotron	4x/year	Yes	Yes
Facilities	Slater Proton Treatment and Research Center at Loma Linda University Medical Center (LLUMC)	Loma Linda, CA	\$1,000	Synchrotron	~1000	Yes	N/A
Existing	Mass General Francis H. Burr Proton Therapy (MGH)	Boston, MA	\$650	Cyclotron	~800 hours 12hr weekend days, 3 of 4 weekends – 6 month+ lead time	Yes	Yes
Ш	NASA Space Radiation Lab (NSRL)	Brookhaven, NY	\$4,700	Synchrotron	~1000 hours	Yes	N/A
	Indiana University Cyclotron Facility	Bloomington, IN	\$820	Cyclotron	2000 hours	No	N/A

Proton Access - Status

- Team considers MGH and TRIUMF acceptable higher energy facilities (even before our visits).
 - Note that 200 MeV is not the norm at TRIUMF. Higher than 200 MeV is an acceptable alternative for most testing.
 - MGH booked solid through CY16 with waiting list >10 deep.
- Team has vetted SCRIPPS and Northwestern as viable for all test modes (scattered, continuous beam).
 - SCRIPPS no longer accepting new customers.
 - Northwestern is currently NOT accepting customers.
- HUPTI also vetted with a caveat: beam was pulsed so high speed dynamic tests were not validated.
- In essence, they pulsed the beam so that it was always being modulated by the same thickness on the modulation wheel (1/16th duty cycle).
- HUPTI understands this is not ideal. HUPTI accepting new customers.
- SRAM data showing good cross-correlation CS/bit in MBU Events t cm² All Events Chicago #1 2.77 E-15 10.26% Scripps 2.88 E-15 12.61%

Hampton 3.10 E-15 13.76%

Chicago #2 2.74 E-15 11.96%

General Things We've Discovered

- The medical physicists are REALLY bright, but
 - They speak a different language.
 - We talk flux, fluence, and dose in Silicon.
 - They talk beam current, monitor units/counts, and dose in water/tissue.
- Cable run length between the user area and beam line varies wildly.
 - 65-125' depending on the facilities. Some may have limited cable runs already in place.
- The technical is the easy part.
 - Government contracting is a lot different than medical insurance for "paying the bill".
 - Things like "indemnification clauses" and federal procurement regulations are new to them and they're not really set up for this.
- The playing field is very fluid.
 - Which facilities are and how they're interested in working with our community changes nearly continuously.

Non-Cyclotron Options

use by multiple organizations for testing.

Synchrotron (pulsed beam – timing challenge)

Accepting new customers:

Beam comes out here

Robotic patient sled supplied by SCRIPPS

Brass collimator

supplied by SCRIPPS

Discoveries

 NASA Space Radiation Laboratory (NSRL) - >>200 MeV available, but at a cost. There are numerous other cancer treatment synchrotrons in North America (St. Louis, Rutgers,

Loma Linda University Medical Center (LLUMC) – in

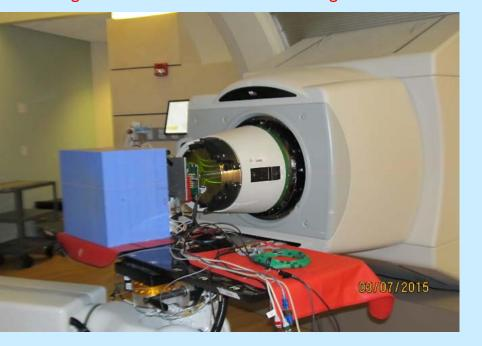
Roberts Proton, etc...). These are outside the scope of what we were looking for, but they ARE usable for many test types (see next chart).

Medium Energy Proton Cyclotrons

- Commonly used medium energy proton facilities: University of California at Davis (UCD) Crocker Nuclear Laboratory (CNL) – (63 MeV)*,
 - Lawrence Berkeley National Laboratories (LBNL)* (50 MeV), and,
- Texas A&M University (TAMU) 50 MeV. LBNL's future is uncertain for continued access.
 - Trade space between government sustaining funds and return on science and aerospace needs.
- CNL has been struggling with reduced user loads. Facility has been a staple for testing of optics/sensors/etc...
- They've raised their rates, but are struggling with obtaining sufficient customers.
- Had some down time for repairs, but operating and taking customers as of late April. * also in use for low energy proton testing

Pictures from Testing

Beta testing at Northwestern Medicine Chicago Proton Center



Not all facilities thought one was necessary.





Table jack (NASA equipment)

Typical cable run under chamber doors.

Fixed or Wobble/Uni Pencil Beam

Beta testing at HUPTI

Gantry was rotated for vertical beam line



*1 - Assuming energy, flux, fluence, uniformity, etc... are met.

Beam Delivery Recommendations for Proton Testing

Type of Test	Cyclotron	Synchroton	Scatter	form Scan	Scan
Static test (Biased, non-clocked)	Х	Х	Х	Х	Х
Destructive event test	X	X	X	X	X
Dynamic test (device with low proton sensitivity or slow operation) - example, commercial flash memory	x	х	x	x	x
Dynamic test (high proton sensitivity or fast operation) - example, Intel 14nm processor* ²	X		X		
System test (board/box level) - example, commercial motherboard	X		Х		

careful thought for using other than an IUCF-like beam (a cyclotron with a scatter mode). Further work is needed to evaluate useful nature of scan beam delivery for these kinds of tests.

Plans for FY16

The Future

- Shakeout Tests:
 - Spring: UFHPTI
 - Fall: Baltimore
 - Other?
- Guidance
 - Proton facility guideline in the "new era"
 - Training for newbies as an adjunct to SEE-MAPLD
- Technical
- Determine if a common-core dosimetry system is
- Logistics
 - Evaluate logistics challenges (business models)
 - Evaluate assured access options

Protons – Future Considerations

- Scenario 1: Insurance and medical needs stays the same Status quo: we should have enough proton beam time options via existing sites plus new ones being built (20+
- Scenario 2: insurance and medical industry will not
- have the need for the number of facilities being built
- Possibility of buying a site or turning it into a dedicated
- ProCure (parent of Seattle, OKC, New Jersey) currently in

APT (SCRIPPS, Baltimore, and others) and ProNova looking

- Scenario 3: insurance and medical industry have
- increased needs for cancer therapy sites
- We get limited access More sites may be built
- We're hosed for using these sites Scenario 4: government determines that assured access
- to a proton site is needed Upgrade existing facilities (DOE? Crocker? Other?) or

build a new site using more modern cyclotron options.

Protons Assured Access Possible Options

- Government lab LANSCE (DOE) upgrade Pulsed beam with max energy of 800 MeV

• Steve Wender has a white paper

• White paper is on reducing flux to SEE test levels and obtaining 200 MeV regime

Build a new (government/industry) facility – up to \$100M

ROM pending land/zoning/capability May include some heavy ion capability

Upgrade Crocker – they have experience

- ROM is anywhere from \$15-50M better estimate needed Private company builds research facility
- expressed interest in a privately funded facility
- Side note: discussion held with Zevacor 70 MeV cyclotron near Indianapolis - possible access for both protons and neutrons

Former founder of Mevion (cyclotron manufacturer) has

Summary

- An overview of North American Proton Facility status for electronics testing has been shared.
- area where the facilities and players change on a regular basis.

We note that this is a fluid

The future may be



To be presented by Kenneth A. LaBel at the 2016 Single Event Effects (SEE) Symposium and the Military and Aerospace Programmable Logic Devices (MAPLD) Workshop, La Jolla, CA, May 23-26, 2016.