

SOME CALCULATIONS PERTAINING TO THE FEASIBILITY OF

MEASURING LUNAR HEAT FLOW

by Sydney P. Clark, Jr.

Final Report

September 1965

GPO PRICE \$	
CFSTI PRICE(S) \$	
Hard copy (HC)	3,00
Microfiche (MF)	.50
ff 653 July 65	



Frepared under Contract No. NsG-400

Yale University

New Haven, Connecticut

FACILITY FORM 602

The information presented herein was developed from NASA-funded work. Since the report preparation was not under NASA control, all responsibility for the material in this document must necessarily reside in the author.

NATIONAL AERONAUTICS AND SPACE ADMINISTRATION

Contents

×,

¥

.

•

іч. Г

.

•

٠

•

t

	Page
Introduction	1
Steady periodic temperatures in a 3-layered medium	4
Steady periodic temperatures near a hole in the surface layer	16
Steady-state perturbations of flux due to irregularities in the thickness of the surface layer	18
The blanket method of measuring lunar heat flow	21
Conclusions	29
Acknowledgments	32
References cited	33

<u>Illustrations</u>

	Following page
la, b, c	14
2	14
3a, b	14
4a, b	14
5	14
6	14
· ·	17
8	19
9	23
10	26

ABSTRACT

A number of problems related to the feasibility of measuring lunar heat flow at the lunar surface or in a shallow hole have been investigated with the following results. Study of the steady periodic temperatures in the lunar material will give unambiguous information about its properties only if the surface material alone has an appreciable effect on the amplitude and phase of the thermal wave. Layering tends to reduce the amplitude of the fluctuation at a given depth. High-amplitude fluctuations near a place where the poorly conducting surface layer is missing do not penetrate far and pose no difficulty. Large perturbations of heat flow may be caused by irregularities in thickness of the surface layer, and a number of closely spaced measurements at a given landing site will be required to minimize this source of error. The "blanket" method of measuring lunar heat flow is not considered feasible because of the necessity of very closely matching the local albedo with the blanket, and because a blanket with properties such that an easily measured gradient free from periodic fluctuations can be set up by the lunar flux requires a prohibitively long time to come to thermal equilibrium. Conversely a blanket with a suitable time constant will yield only a small, seriously disturbed gradient that will be difficult Author to measure.

15 434

1. INTRODUCTION

A measurement of lunar heat flow will be interesting for a number of scientific reasons. Heat flow gives more direct evidence about the internal thermal regime of a planet than any other measurement that can be made at the surface. Limits to the total amount of radioactive elements in the planet's interior can be set, as well as limits to its initial temperature. In the case of the moon, a determination of heat flow will help to decide just how "dead" it is, since the source of volcanism and mountain building must ultimately be thermal energy, most of which is leaked to the surface to appear as heat flow. The small size of the moon makes it especially interesting from the thermal point of view. Cooling from the surface has affected some 70% of the volume of the moon compared with about 20% of the earth, assuming the two bodies are of the same age. As a consequence the relative importance of initial heat and radiogenic heat may be very different on the moon as compared with the earth, a possibility which makes a comparison of heat flow from the two bodies all the more interesting.

But granting the desirability of a measurement of lunar heat flow, a number of obstacles remain in the way. On the terrestrial land surface heat flow is measured in boreholes, mines or tunnels reaching depths up to several thousand feet. Considerable depths are necessary in order to avoid disturbances which occur near the surface. There is no prospect of drilling a deep hole in the moon in the foreseeable future, and any measurement of heat flow must be made at the surface or in a shallow hole. The temperatures near the lunar surface are in the first place affected by the large monthly variation in surface temperature, and secondly by

thermal refraction due to variability in the thickness of the lunar surface material, which is known to be of very low thermal conductivity compared to solid rock. The goal of the present study is to assess the seriousness of these difficulties.

In the calculations which follow, the assumption that the lunar situation can be adequately represented by a linear model, i.e. a model in which the thermal properties of the lunar material are treated as independent of temperature, is made. This assumption is probably very wrong for materials near the lunar surface under ambient lunar conditions. Temperatures are below the Debye temperatures of common rock-forming minerals, implying a temperature-dependent specific heat. Radiative transfer is presumably an important contributor to the thermal conductivity of the porous surface material, and it is strongly dependent on temperature. Both factors argue for treatment of nonlinear models, but the additional complication is hardly warranted in view of the remaining uncertainties in the details of the properties of the lunar surface material. Thus the present study represents a first approach to the problem, aimed more at recognizing difficulties than at removing them.

Four problems are considered in detail in the following sections. The first is the case of one-dimensional steady periodic heat flow in a stratified medium consisting of two layers of differing thermal properties, resting on a substratum of infinite thickness which has a third set of thermal constants. An exact solution is obtained for the case of semisoidally varying surface temperature.

A second problem again concerns steady periodic temperatures, this time in a two-layered medium with the upper layer absent within a circular

region. Numerical results are obtained for this model of a hole in the moon's poorly conducting surface layer. Perturbations of heat flow due to variable thickness of the surface layer are investigated under steadystate conditions, and finally results are extended to calculations of the disturbances associated with the emplacement of a blanket-type thermal fluxmeter on the lunar surface.

2. STEADY PERIODIC TEMPERATURES IN A 3-LAYERED MEDIUM

A. Theory

Mathematically the problem can be expressed in the following way. The region $0 \le \underline{x} \le \underline{X}_1$ contains material with properties \underline{K}_1 , \underline{C}_1 , \underline{C}_1 , etc. (see table 1 for notation), the region $\underline{X}_1 \le \underline{x} \le \underline{X}_3$ contains material with properties \underline{K}_2 , etc., and the region $\underline{x} \ge \underline{X}_3$ contains material with properties \underline{K}_3 , etc. At the boundaries \underline{X}_1 and \underline{X}_3 both temperature and thermal flux (= $K \frac{\ge T}{\partial \underline{x}}$) are continuous, $\underline{T} \to 0$ as $x \to \infty$, and $\underline{T} = \underline{A}_0$ sin wt when $\underline{x} = 0$, where \underline{A}_0 is the constant surface amplitude. Within each region T must satisfy the equation of heat conduction, $\frac{\cancel{2}^2 T}{\cancel{2}} = \frac{1}{\alpha} \frac{\partial T}{\partial \underline{x}}$

This problem is most conveniently solved by the Laplace transform method described by Carslaw and Jaeger (1959). Further details about this particular problem are given by Lachenbruch (1959), who obtained the solution for the special case $\underline{x} = \underline{X}_3$. If we write $\overline{\underline{T}}$ for the Laplace transform of \underline{T} , and use subscripts to identify the three regions, we have (Lachenbruch, 1959):

$$\overline{\Gamma}_1 = Fexp(q_1x) + Gexp(-q_1x), \qquad (1)$$

$$\overline{T}_{2} = \operatorname{Hexp}(q_{2}x) + \operatorname{Jexp}(-q_{2}x), \qquad (2)$$

$$\bar{\Gamma}_3 = \operatorname{Rexp}(-q_3 x), \qquad (3)$$

where F, G, H, J, and R are constants, independent of X. The two boundary conditions at each interface, $\underline{x} = \underline{X}_1$ and $\underline{x} = \underline{X}_3$, plus the condition at $\underline{x} = 0$, provide 5 equations which determine the 5 unknown quantities F, G, H, J, and R.

Table 1. Definitions of Symbols

- Т Temperature
- t Time
- Depth variable x
- X₁ Depth to base of upper layer
- X₂ Depth beneath base of upper layer
- Depth to top of substratum, $=X_1 + X_2$ X3
- Angular frequency, = $2.66 \times 10^{-6} \text{ sec}^{-1}$ for 1 lunar day W
- K, Thermal conductivity of the ith layer
- Density of the ith layer ρ_i
- Heat capacity of the ith layer °_i
- Thermal diffusivity of the ith layer, = $K_i / \rho_i c_i$ α_{i}
- Thermal inertia of the ith layer, = $(K_i \rho_i c_i)^{\frac{1}{2}}$ β_i
- Parameter of the Laplace Transform, $\overline{T} = \int_{0}^{\infty} \exp(-pt)T dt$ P $(p/\alpha_i)^{\frac{1}{2}}$
- q,
- Q neat flow
- Thickness of blanket L
- Subscript denoting properties of blanket Ъ

We find

$$F = \frac{A_{o}^{wexp}(-q_{3}X_{3}-q_{1}X_{1})}{(P^{2}+w^{2})\Delta} [(-\beta_{2}\beta_{3}-\beta_{1}\beta_{3}+\beta_{2}^{2}+\beta_{2}\beta_{1})exp(-q_{2}X_{2}) + (-\beta_{2}\beta_{3}+\beta_{1}\beta_{3}-\beta_{2}^{2}+\beta_{2}\beta_{1})exp(q_{2}X_{2})]$$
(4)

$$G = \frac{A_{0}^{\omega \exp (q_{1}X_{1} - q_{3}X_{3})}}{(p^{2} + \omega^{2})\Delta} [(-\beta_{2}\beta_{3} + \beta_{1}\beta_{3} + \beta_{2}^{2} - \beta_{1}\beta_{2})\exp(-q_{2}X_{2}) + (-\beta_{2}\beta_{3} - \beta_{1}\beta_{3} - \beta_{2}^{2} - \beta_{1}\beta_{2})\exp(-q_{2}X_{2})]$$
(5)

$$H = \frac{2\Lambda_{0} \exp(-q_{2}X_{3} - q_{3}X_{3})}{\binom{2}{(p^{2} + w^{2})\Delta}} (\beta_{1}\beta_{2} - \beta_{1}\beta_{3})$$
(6)

$$J = \frac{{}^{2A} {}_{o}^{\omega exp} (q_{2}X_{3} - q_{3}X_{3})}{({}_{L}^{2} + \omega^{2})\Delta} ({}^{\beta} {}_{1}^{\beta} {}_{2}^{+\beta} {}_{1}^{\beta} {}_{3})$$
(7)

$$R = \frac{A_{o}^{wexp}(-q_{1}X_{2}-q_{2}X_{2}+q_{3}X_{3})}{(p^{2}+w^{2})\Delta} (4\beta_{1}\beta_{2}), \qquad (8)$$

where

$$\Delta = (-\beta_{2}\beta_{3}-\beta_{1}\beta_{3}+\beta_{2}^{2}+\beta_{2}\beta_{1})\exp(-2q_{2}X_{2}-2q_{1}X_{1}) + +(-\beta_{2}\beta_{3}+\beta_{1}\beta_{3}-\beta_{2}^{2}+\beta_{2}\beta_{1})\exp(-2q_{1}X_{1}) + +(\beta_{2}\beta_{3}-\beta_{1}\beta_{3}-\beta_{2}^{2}+\beta_{2}\beta_{1})\exp(-2q_{2}X_{2}) + +(\beta_{2}\beta_{3}+\beta_{1}\beta_{3}+\beta_{2}^{2}+\beta_{2}\beta_{1}) \exp(-2q_{2}X_{2}) +$$

(9)

and $X_2 = X_3 - X_1$.

The transforms of equations (1)-(3) can be inverted by the contour integration method. Lachenbruch (1959) has already shown that the line integrals involved in the inversion contribute only to the initial transient state and have nothing to do with steady periodic temperatures. Hence for present purposes we need consider only the residues at the poles of the transforms. Poles are located at p = +iw; following Lachenbruch, we assume that the quantity Δ (equation 9) has no zeros in the complex plane. It can be shown that the solution given below does indeed satisfy all of the conditions of the problem, which constitutes proof that either Δ has no zeros or that the residues at the resulting poles contribute nothing to the steady periodic part of the solution.

The residues at $p = \frac{1}{2}$ is lead to the following expressions for the temperatures. $T_1 = \frac{A_0}{D} \{ \exp(-\sqrt{\omega/2\alpha_1}x) \sin(\omega t - \sqrt{\omega/2\alpha_1}x) + \frac{A_0}{D} \}$ + $P_2[ex_F(-2\sqrt{\omega/2\alpha_1}X_1 - 2\sqrt{\omega/2\alpha_2}X_2 + \sqrt{\omega/2\alpha_1}x)sin(\omega t - 2\sqrt{\omega/2\alpha_1}X_1 - 2\sqrt{\omega/2\alpha_2}X_2 + \sqrt{\omega/2\alpha_1}x) +$ $+ \exp\left(-2\sqrt{\omega/2\alpha_1} x_1 - 2\sqrt{\omega/2\alpha_2} x_2 - \sqrt{\omega/2\alpha_1} x\right) \sin\left(\omega t + 2\sqrt{\omega/2\alpha_1} x_1 + 2\sqrt{\omega/2\alpha_2} x_2 - \sqrt{\omega/2\alpha_1} x\right) + \frac{1}{2} \exp\left(-\frac{1}{2} x_1 + 2\sqrt{\omega/2\alpha_2} x_2 - \sqrt{\omega/2\alpha_1} x_1\right) + \frac{1}{2} \exp\left(-\frac{1}{2} x_1 + 2\sqrt{\omega/2\alpha_2} x_2 - \sqrt{\omega/2\alpha_2} x_2 + \sqrt{\omega$ + $P_3[ex_1(-2\sqrt{\omega/2\alpha_1}X_1+\sqrt{\omega/2\alpha_1}x)sin(\omega t-2\sqrt{\omega/2\alpha_1}X_1+\sqrt{\omega/2\alpha_1}x)+$ + $\exp\left(-2\sqrt{\omega/2\alpha_1}x_1 - \sqrt{\omega/2\alpha_1}x\right)\sin\left(\omega t + 2\sqrt{\omega/2\alpha_1}x_1 - \sqrt{\omega/2\alpha_1}x\right)$ + + $P_4[exp(-2\sqrt{\omega/2\alpha_2}X_2 - \sqrt{\omega/2\alpha_1}x)sin(\omega t - 2\sqrt{\omega/2\alpha_2}X_2 - \sqrt{\omega/2\alpha_1}x) +$ + exp $(-2\sqrt{\omega/2\alpha_2}X_2 - \sqrt{\omega/2\alpha_1}x)\sin(\omega t + 2\sqrt{\omega/2\alpha_2}X_2 - \sqrt{\omega/2\alpha_1}x)$]+ + $P_2 P_3 [exp(-4\sqrt{\omega/2\alpha_1}x_1 - 2\sqrt{\omega/2\alpha_2}x_2 + \sqrt{\omega/2\alpha_1}x)sin(\omega t + 2\sqrt{\omega/2\alpha_2}x_2 + \sqrt{\omega/2\alpha_1}x) + \frac{1}{\omega} e^{-\frac{1}{2}\omega_1^2} e^{-\frac{1}{2}$ + exp $(-4\sqrt{\omega/2\alpha_1}x_1 - 2\sqrt{\omega/2\alpha_2}x_2 + \sqrt{\omega/2\alpha_1}x)\sin(\omega t - 2\sqrt{\omega/2\alpha_2}x_2 + \sqrt{\omega/2\alpha_1}x)]$ + + $P_2 P_4 \left[\exp\left(-2\sqrt{\omega/2\alpha_1} X_1 - 4\sqrt{\omega/2\alpha_2} X_2 + \sqrt{\omega/2\alpha_1} x\right) \sin\left(\omega t - 2\sqrt{\omega/2\alpha_1} X_1 + \sqrt{\omega/2\alpha_1} x\right) + \frac{1}{\omega/2\alpha_1} x_1 + \sqrt{\omega/2\alpha_1} x_2 + \sqrt{\omega/2\alpha_1} x_1 + \sqrt{\omega/2\alpha_1} x_1 + \sqrt{\omega/2\alpha_1} x_2 + \sqrt{\omega/2\alpha_1} x_1 + \sqrt{\omega/2\alpha_1} x_1 + \sqrt{\omega/2\alpha_1} x_2 + \sqrt{\omega/2\alpha_1} x_1 + \sqrt{\omega/2\alpha_1} x_1 + \sqrt{\omega/2\alpha_1} x_2 + \sqrt{\omega/2\alpha_1} x_1 + \sqrt{\omega/2\alpha_1} x_1 + \sqrt{\omega/2\alpha_1} x_2 + \sqrt{\omega/2\alpha_1} x_1 + \sqrt{\omega/2\alpha_1} x_1 + \sqrt{\omega/2\alpha_1} x_2 + \sqrt{\omega/2\alpha_1} x_2 + \sqrt{\omega/2\alpha_1} x_1 + \sqrt{\omega/2\alpha_1} x_2 + \sqrt{\omega/2\alpha_1} x_2$ + exp $(-2\sqrt{\omega/2\alpha_1}X_1 - 4\sqrt{\omega/2\alpha_2}X_2 - \sqrt{\omega/2\alpha_1}x)\sin(\omega t + 2\sqrt{\omega/2\alpha_1}X_1 - \sqrt{\omega/2\alpha_1}x)]$ + + $P_3 P_4 \left[\exp\left(-2\sqrt{\omega/2\alpha_1 X_1} - 2\sqrt{\omega/2\alpha_2 X_2} + \sqrt{\omega/2\alpha_1 x}\right) \sin\left(\omega t - 2\sqrt{\omega/2\alpha_1 X_1} + 2\sqrt{\omega/2\alpha_2 X_2} + \sqrt{\omega/2\alpha_1 x}\right) + \frac{1}{2} \left(\frac{1}{2} + \frac{1}{2} +$ + $\exp\left(-2\sqrt{\omega/2\alpha_1}X_1 - 2\sqrt{\omega/2\alpha_2}X_2 - \sqrt{\omega/2\alpha_1}x\right)\sin\left(\omega t + 2\sqrt{\omega/2\alpha_1}X_1 - 2\sqrt{\omega/2\alpha_2}X_2 - \sqrt{\omega/2\alpha_1}x\right)$ +

$$+ P_{2}^{2} [ext (-4\sqrt{w/2\alpha_{1}}x_{1} - 4\sqrt{w/2\alpha_{2}}x_{2} + \sqrt{w/2\alpha_{1}}x) \sin(wt + \sqrt{w/2\alpha_{1}}x)] + P_{3}^{2} [ext (-4\sqrt{w/2\alpha_{1}}x_{1} + \sqrt{w/2\alpha_{1}}x) \sin(wt + \sqrt{w/2\alpha_{1}}x)] + P_{4}^{2} [ext (-4\sqrt{w/2\alpha_{1}}x_{1} + \sqrt{w/2\alpha_{1}}x) \sin(wt - \sqrt{w/2\alpha_{1}}x)]]$$
(10)

$$T_{2} = \frac{A_{0}}{D} (P_{2} + P_{4}) ext [-\sqrt{w/2\alpha_{1}}x_{1} - \sqrt{w/2\alpha_{2}}(x_{2} + x_{3} - x)] [sin[wt - \sqrt{w/2\alpha_{1}}x_{1} - \sqrt{w/2\alpha_{2}}(x_{2} + x_{3} - x)] + P_{2} ext [-2\sqrt{w/2\alpha_{1}}x_{1} - 2\sqrt{w/2\alpha_{2}}x_{2}] sin[wt + \sqrt{w/2\alpha_{1}}x_{1} - \sqrt{w/2\alpha_{2}}(x_{1} - x)] + P_{3} ext [-2\sqrt{w/2\alpha_{1}}x_{1}] sin[wt - \sqrt{w/2\alpha_{1}}x_{1} - \sqrt{w/2\alpha_{2}}(x_{2} + x_{3} - x)] + P_{4} ext [-2\sqrt{w/2\alpha_{1}}x_{1}] sin[wt - \sqrt{w/2\alpha_{1}}x_{1} - \sqrt{w/2\alpha_{2}}(x_{2} + x_{3} - x)] + P_{4} ext [-2\sqrt{w/2\alpha_{1}}x_{1}] sin[wt - \sqrt{w/2\alpha_{1}}x_{1} - \sqrt{w/2\alpha_{2}}(x_{1} - x)] + P_{4} ext [-2\sqrt{w/2\alpha_{1}}x_{1}] sin[wt - \sqrt{w/2\alpha_{1}}x_{1} - \sqrt{w/2\alpha_{2}}(x_{1} - x)] + P_{4} ext [-2\sqrt{w/2\alpha_{1}}x_{1} - \sqrt{w/2\alpha_{2}}x_{2}] sin[wt + \sqrt{w/2\alpha_{1}}x_{1} + \sqrt{w/2\alpha_{2}}(x_{1} - x)] + P_{4} ext [-2\sqrt{w/2\alpha_{1}}x_{1}] ext [-\sqrt{w/2\alpha_{1}}x_{1} + \sqrt{w/2\alpha_{2}}(x_{1} - x)] + P_{3} ext [-2\sqrt{w/2\alpha_{1}}x_{1}] sin[wt - \sqrt{w/2\alpha_{1}}x_{1} + \sqrt{w/2\alpha_{2}}(x_{1} - x)] + P_{3} ext [-2\sqrt{w/2\alpha_{1}}x_{1}] sin[wt - \sqrt{w/2\alpha_{1}}x_{1} + \sqrt{w/2\alpha_{2}}(x_{1} - x)]] (11) T_{3} = \frac{A_{0}^{3} P_{1}}{D} ext [-2\sqrt{w/2\alpha_{1}}x_{1} - \sqrt{w/2\alpha_{2}}x_{2} + \sqrt{w/2\alpha_{3}}(x_{3} - x)]] sin(wt - \sqrt{w/2\alpha_{1}}x_{1} - \sqrt{w/2\alpha_{2}}x_{2} + \sqrt{w/2\alpha_{3}}(x_{3} - x)]] + P_{2} ext [-2\sqrt{w/2\alpha_{1}}x_{1} - 2\sqrt{w/2\alpha_{2}}x_{2} + \sqrt{w/2\alpha_{3}}(x_{3} - x)]] sin(wt - \sqrt{w/2\alpha_{1}}x_{1} - \sqrt{w/2\alpha_{2}}x_{2} + \sqrt{w/2\alpha_{3}}(x_{3} - x)]]$$
(11) $T_{3} = \frac{A_{0}^{3} P_{1}}{D} ext [-2\sqrt{w/2\alpha_{1}}x_{1} - 2\sqrt{w/2\alpha_{2}}x_{2} + \sqrt{w/2\alpha_{3}}(x_{3} - x)]] sin(wt - \sqrt{w/2\alpha_{3}}(x_{3} - x)]] + P_{2} ext [-2\sqrt{w/2\alpha_{1}}x_{1} - 2\sqrt{w/2\alpha_{2}}x_{2} + \sqrt{w/2\alpha_{3}}}x_{1} - \sqrt{w/2\alpha_{3}}(x_{3} - x)]] + P_{4} ext [-2\sqrt{w/2\alpha_{1}}x_{1}] sin[wt + \sqrt{w/2\alpha_{1}}x_{1} + \sqrt{w/2\alpha_{2}}x_{2} + \sqrt{w/2\alpha_{3}}}(x_{3} - x)]] + P_{4} ext [-2\sqrt{w/2\alpha_{1}}x_{2}] sin[wt - \sqrt{w/2\alpha_{1}}x_{1} + \sqrt{w/2\alpha_{2}}x_{2} + \sqrt{w/2\alpha_{3}}}x_{3} + \infty]]]$ (12)

$$D = 1+2P_{2}ex_{F}(-2\sqrt{\omega/2\alpha_{1}}x_{1}-2\sqrt{\omega/2\alpha_{2}}x_{2})\cos(2\sqrt{\omega/2\alpha_{1}}x_{1}+2\sqrt{\omega/2\alpha_{2}}x_{2}) + + 2P_{3}ex_{F}(-2\sqrt{\omega/2\alpha_{1}}x_{1})\cos(2\sqrt{\omega/2\alpha_{1}}x_{1})+2P_{4}ex_{F}(-2\sqrt{\omega/2\alpha_{2}}x_{2})\cos(2\sqrt{\omega/2\alpha_{2}}x_{2}) + + 2P_{2}P_{3}ex_{F}(-4\sqrt{\omega/2\alpha_{1}}x_{1}-2\sqrt{\omega/2\alpha_{2}}x_{2})\cos(2\sqrt{\omega/2\alpha_{2}}x_{2}) + + 2P_{2}P_{4}ex_{F}(-2\sqrt{\omega/2\alpha_{1}}x_{1}-4\sqrt{\omega/2\alpha_{2}}x_{2})\cos(2\sqrt{\omega/2\alpha_{1}}x_{1}) + + 2P_{3}P_{4}ex_{F}(-2\sqrt{\omega/2\alpha_{1}}x_{1}-2\sqrt{\omega/2\alpha_{2}}x_{2})\cos(2\sqrt{\omega/2\alpha_{1}}x_{1}-2\sqrt{\omega/2\alpha_{2}}x_{2}) + + P_{2}^{2}ex_{F}(-4\sqrt{\omega/2\alpha_{1}}x_{1}-2\sqrt{\omega/2\alpha_{2}}x_{2})\cos(2\sqrt{\omega/2\alpha_{1}}x_{1}-2\sqrt{\omega/2\alpha_{2}}x_{2}) + + P_{2}^{2}ex_{F}(-4\sqrt{\omega/2\alpha_{1}}x_{1}-4\sqrt{\omega/2\alpha_{2}}x_{2}) + P_{3}^{2}ex_{F}(-4\sqrt{\omega/2\alpha_{1}}x_{1}) + P_{4}^{2}ex_{F}(-4\sqrt{\omega/2\alpha_{2}}x_{2})$$
(13)

8.

$$P_{1} = \frac{4\beta_{1}\beta_{2}}{\beta_{2}\beta_{3}^{+}\beta_{1}\beta_{2}^{+}\beta_{2}^{2}+\beta_{1}\beta_{3}}$$

$$P_{2} = \frac{-\beta_{2}\beta_{3}^{+}\beta_{1}\beta_{2}^{+}\beta_{2}^{2}-\beta_{1}\beta_{3}}{\beta_{2}\beta_{3}^{+}\beta_{1}\beta_{2}^{+}\beta_{2}^{2}+\beta_{1}\beta_{3}}$$

$$P_{3} = \frac{-\beta_{2}\beta_{3}^{+}\beta_{1}\beta_{2}-\beta_{2}^{2}+\beta_{1}\beta_{3}}{\beta_{2}\beta_{3}^{+}\beta_{1}\beta_{2}^{+}\beta_{2}^{2}+\beta_{1}\beta_{3}}$$

$$P_{4} = \frac{\beta_{2}\beta_{3}^{+}\beta_{1}\beta_{2}^{+}\beta_{2}^{2}-\beta_{1}\beta_{3}}{\beta_{2}\beta_{3}^{+}\beta_{1}\beta_{2}^{+}\beta_{2}^{2}+\beta_{1}\beta_{3}}$$
(14)

The temperature is a sinusoidal function of time at all depths. It is useful to have the solutions in the form T = A sin (ω t+), i.e. in terms of the amplitude and phase of the fluctuations. We write $A = \frac{A_O}{D} \sqrt{B_i^2 + C_i^2}$ and $= -\tan^{-1}(B_i/C_i)$, and find that the B_i and C_i are given by the following expressions.

$$B_{1} = \exp \left(-\sqrt{\omega/2\alpha_{1}}x\right) \sin \left(\sqrt{\omega/2\alpha_{1}}x\right) + P_{2}\left[\exp \left(-2\sqrt{\omega/2\alpha_{1}}x_{1}-2\sqrt{\omega/2\alpha_{2}}x_{2}+\sqrt{\omega/2\alpha_{1}}x\right) - \exp \left(-2\sqrt{\omega/2\alpha_{1}}x_{1}-2\sqrt{\omega/2\alpha_{1}}x_{1}\right) + P_{3}\left[\exp \left(-2\sqrt{\omega/2\alpha_{1}}x_{1}+\sqrt{\omega/2\alpha_{1}}x\right) - \exp \left(-2\sqrt{\omega/2\alpha_{1}}x_{1}-\sqrt{\omega/2\alpha_{1}}x_{1}\right)\right] \sin \left(2\sqrt{\omega/2\alpha_{1}}x_{1}-\sqrt{\omega/2\alpha_{1}}x_{1}\right) + 2P_{4}\exp \left(-2\sqrt{\omega/2\alpha_{1}}x_{1}+\sqrt{\omega/2\alpha_{1}}x\right) - \exp \left(-2\sqrt{\omega/2\alpha_{1}}x_{1}-\sqrt{\omega/2\alpha_{1}}x_{1}\right) + 2P_{4}\exp \left(-2\sqrt{\omega/2\alpha_{1}}x_{1}-2\sqrt{\omega/2\alpha_{1}}x_{1}\right) + \cos \left(2\sqrt{\omega/2\alpha_{1}}x_{2}\right) \sin \sqrt{\omega/2\alpha_{1}}x + 2P_{2}P_{3}\exp \left(-4\sqrt{\omega/2\alpha_{1}}x_{1}-2\sqrt{\omega/2\alpha_{2}}x_{2}+\sqrt{\omega/2\alpha_{1}}x\right) - \exp \left(-2\sqrt{\omega/2\alpha_{1}}x_{1}-4\sqrt{\omega/2\alpha_{2}}x_{2}+\sqrt{\omega/2\alpha_{1}}x\right) - \exp \left(-2\sqrt{\omega/2\alpha_{1}}x_{1}-4\sqrt{\omega/2\alpha_{2}}x_{2}+\sqrt{\omega/2\alpha_{1}}x\right) - \exp \left(-2\sqrt{\omega/2\alpha_{1}}x_{1}-2\sqrt{\omega/2\alpha_{1}}x_{1}-2\sqrt{\omega/2\alpha_{1}}x_{1}\right) - \exp \left(-2\sqrt{\omega/2\alpha_{1}}x_{1}-4\sqrt{\omega/2\alpha_{1}}x_{1}+\sqrt{\omega/2\alpha_{1}}x_{1}\right) - \exp \left(-2\sqrt{\omega/2\alpha_{1}}x_{1}-2\sqrt{\omega/2\alpha_{1}}x_{1}-2\sqrt{\omega/2\alpha_{1}}x_{1}\right) - \exp \left(-2\sqrt{\omega/2\alpha_{1}}x_{1}-4\sqrt{\omega/2\alpha_{1}}x_{1}+\sqrt{\omega/2\alpha_{1}}x_{1}\right) - \exp \left(-2\sqrt{\omega/2\alpha_{1}}x_{1}-2\sqrt{\omega/2\alpha_{1}}x_{1}+\sqrt{\omega/2\alpha_{1}}x_{1}\right) - \exp \left(-2\sqrt{\omega/2\alpha_{1}}x_{1}-2\sqrt{\omega/2\alpha_{1}}x_{1}+2\sqrt{\omega/2\alpha_{1}}x_{1}\right) - \exp \left(-2\sqrt{\omega/2\alpha_{1}}x_{1}-2\sqrt{\omega/2\alpha_{1}}x_{1}+2\sqrt{\omega/2\alpha_{1}}x_{1}\right) - \exp \left(-2\sqrt{\omega/2\alpha_{1}}x_{1}+2\sqrt{\omega/2\alpha_{1}}x_{1}\right) - \exp \left(-2\sqrt{\omega/2\alpha_{1}}x_{1}+2\sqrt{\omega/2\alpha_{1}}x_{1}\right) - \exp \left(-2\sqrt{\omega/2\alpha_{1}}x_{1}+2\sqrt{\omega/2\alpha_{1}}x_{1}\right) - \exp \left(-2\sqrt{\omega/2\alpha_{1}}x_{1}+2\sqrt{\omega/2\alpha_{1}}x_{1}\right) - \exp \left(-2\sqrt{\omega/$$

and

$$\dot{c}_{1} = \exp(-\sqrt{w/2\alpha_{1}x})\cos(\sqrt{w/2\alpha_{1}x+P_{2}}[\exp(-2\sqrt{w/2\alpha_{1}x_{1}}-2\sqrt{w/2\alpha_{2}x_{2}}+\sqrt{w/2\alpha_{1}x})+ \\ +\exp(-2\sqrt{w/2\alpha_{1}x_{1}}-2\sqrt{w/2\alpha_{2}x_{2}}-\sqrt{w/2\alpha_{1}x})]\cos(2\sqrt{w/2\alpha_{1}x_{1}}+2\sqrt{w/2\alpha_{2}x_{2}}-\sqrt{w/2\alpha_{1}x})+ \\ +P_{3}[\exp(-2\sqrt{w/2\alpha_{1}x_{1}}+\sqrt{w/2\alpha_{1}x})+\exp(-2\sqrt{w/2\alpha_{1}x_{1}}-\sqrt{w/2\alpha_{1}x})]\cos(2\sqrt{w/2\alpha_{1}x_{1}}-\sqrt{w/2\alpha_{1}x})+ \\ +2P_{4}\exp(-2\sqrt{w/2\alpha_{2}x_{2}}-\sqrt{w/2\alpha_{1}x})\cos(2\sqrt{w/2\alpha_{2}x_{2}})\cos(\sqrt{w/2\alpha_{1}x} + \\ +2P_{2}P_{3}\exp(-4\sqrt{w/2\alpha_{1}x_{1}}-2\sqrt{w/2\alpha_{2}x_{2}}+\sqrt{w/2\alpha_{1}x})\cos(2\sqrt{w/2\alpha_{2}x_{2}})\cos(\sqrt{w/2\alpha_{1}x} + \\ +P_{2}P_{4}[\exp(-2\sqrt{w/2\alpha_{1}x_{1}}-4\sqrt{w/2\alpha_{2}x_{2}}+\sqrt{w/2\alpha_{1}x})+\exp(-2\sqrt{w/2\alpha_{1}x_{1}}-4\sqrt{w/2\alpha_{2}x_{2}}-\sqrt{w/2\alpha_{1}x})]x \\ x\cos(2\sqrt{w/2\alpha_{1}x_{1}}-\sqrt{w/2\alpha_{1}x_{1}})+P_{3}P_{4}[\exp(-2\sqrt{w/2\alpha_{1}x_{1}}-2\sqrt{w/2\alpha_{2}x_{2}}-\sqrt{w/2\alpha_{1}x})]x \\ +\exp(-2\sqrt{w/2\alpha_{1}x_{1}}-2\sqrt{w/2\alpha_{2}x_{2}}-\sqrt{w/2\alpha_{1}x})]\cos(2\sqrt{w/2\alpha_{1}x_{1}}-2\sqrt{w/2\alpha_{2}x_{2}}-\sqrt{w/2\alpha_{1}x})]x \\ +P_{2}^{2}\exp(-4\sqrt{w/2\alpha_{1}x_{1}}-4\sqrt{w/2\alpha_{2}x_{2}}+\sqrt{w/2\alpha_{1}x})]\cos(2\sqrt{w/2\alpha_{1}x_{1}}-2\sqrt{w/2\alpha_{2}x_{2}}-\sqrt{w/2\alpha_{1}x})]x \\ +P_{3}^{2}\exp(-4\sqrt{w/2\alpha_{1}x_{1}}-4\sqrt{w/2\alpha_{2}x_{2}}+\sqrt{w/2\alpha_{1}x})]\cos(2\sqrt{w/2\alpha_{1}x_{1}}-2\sqrt{w/2\alpha_{2}x_{2}}-\sqrt{w/2\alpha_{1}x})]x \\ +P_{3}^{2}\exp(-4\sqrt{w/2\alpha_{1}x_{1}}+\sqrt{w/2\alpha_{1}x_{1}})\cos(\sqrt{w/2\alpha_{1}x})+P_{4}^{2}\exp(-4\sqrt{w/2\alpha_{2}x_{2}}-\sqrt{w/2\alpha_{1}x})\cos(\sqrt{w/2\alpha_{1}x})]x \\ +P_{3}^{2}\exp(-4\sqrt{w/2\alpha_{1}x_{1}}+\sqrt{w/2\alpha_{1}x_{1}})\cos(\sqrt{w/2\alpha_{1}x})+P_{4}^{2}\exp(-4\sqrt{w/2\alpha_{2}x_{2}}-\sqrt{w/2\alpha_{1}x})\cos(\sqrt{w/2\alpha_{1}x})]x \\ (16)$$

$$B_{2} = (P_{2}+P_{4})ex_{1}[-\sqrt{w/2\alpha_{1}}x_{1}-\sqrt{w/2\alpha_{2}}(x_{2}+x_{3}-x)]\{sin[\sqrt{w/2\alpha_{1}}x_{1}+\sqrt{w/2\alpha_{2}}(x_{2}+x_{3}-x)] \\ -P_{2}exp(-2\sqrt{w/2\alpha_{1}}x_{1}-2\sqrt{w/2\alpha_{2}}x_{2})sin[\sqrt{w/2\alpha_{1}}x_{1}-\sqrt{w/2\alpha_{2}}(x_{1}-x)] \\ -P_{3}exp(-2\sqrt{w/2\alpha_{1}}x_{1})sin[\sqrt{w/2\alpha_{1}}x_{1}-\sqrt{w/2\alpha_{2}}(x_{2}+x_{3}-x)] \\ +P_{4}ex_{1}(-2\sqrt{w/2\alpha_{2}}x_{2})sin[\sqrt{w/2\alpha_{1}}x_{1}+\sqrt{w/2\alpha_{2}}(x_{1}-x)]\} \\ +(1+P_{3})ex_{1}[-\sqrt{w/2\alpha_{1}}x_{1}+\sqrt{w/2\alpha_{2}}(x_{1}-x)]\{sin[\sqrt{w/2\alpha_{1}}x_{1}-\sqrt{w/2\alpha_{2}}(x_{1}-x)]\} \\ -P_{2}ex_{1}(-2\sqrt{w/2\alpha_{1}}x_{1}-2\sqrt{w_{2}}\alpha_{2}x_{2})sin[\sqrt{w/2\alpha_{1}}x_{1}+\sqrt{w/2\alpha_{2}}(x_{2}+x_{3}-x)] \\ -P_{3}ex_{1}(-2\sqrt{w/2\alpha_{1}}x_{1})sin[\sqrt{w/2\alpha_{1}}x_{1}+\sqrt{w/2\alpha_{2}}(x_{1}-x)] \\ +P_{4}exp(-2\sqrt{w/2\alpha_{2}}x_{2})sin[\sqrt{w/2\alpha_{1}}x_{1}-\sqrt{w/2\alpha_{2}}(x_{2}+x_{3}-x)]\}$$
(17)

$$C_{2} = (P_{2}+P_{4})ex_{F}[-\sqrt{w/2\alpha_{1}}x_{1}-\sqrt{w/2\alpha_{2}}(x_{2}+x_{3}-x)]\{cos[\sqrt{w/2\alpha_{1}}x_{1}+\sqrt{w/2\alpha_{2}}(x_{2}+x_{3}-x)] + P_{2}ex_{F}(-2\sqrt{w/2\alpha_{1}}x_{1}-2\sqrt{w/2\alpha_{2}}x_{2})cos[\sqrt{w/2\alpha_{1}}x_{1}-\sqrt{w/2\alpha_{2}}(x_{1}-x)] + P_{3}ex_{F}(-2\sqrt{w/2\alpha_{1}}x_{1})cos[\sqrt{w/2\alpha_{1}}x_{1}-\sqrt{w/2\alpha_{2}}(x_{2}+x_{3}-x)] + P_{4}ex_{F}(-2\sqrt{w/2\alpha_{2}}x_{2})cos[\sqrt{w/2\alpha_{1}}x_{1}+\sqrt{w/2\alpha_{2}}(x_{1}-x)] + (1+P_{3})ex_{F}[-\sqrt{w/2\alpha_{1}}x_{1}+\sqrt{w/2\alpha_{2}}(x_{1}-x)]\{cos[\sqrt{w/2\alpha_{1}}x_{1}-\sqrt{w/2\alpha_{2}}(x_{1}-x)] + P_{2}ex_{F}(-2\sqrt{w/2\alpha_{1}}x_{1}-2\sqrt{w/2\alpha_{2}}x_{2})cos[\sqrt{w/2\alpha_{1}}x_{1}+\sqrt{w/2\alpha_{2}}(x_{2}+x_{3}-x)] + P_{3}ex_{F}(-2\sqrt{w/2\alpha_{1}}x_{1}-2\sqrt{w/2\alpha_{2}}x_{2})cos[\sqrt{w/2\alpha_{1}}x_{1}+\sqrt{w/2\alpha_{2}}(x_{2}+x_{3}-x)] + P_{3}ex_{F}(-2\sqrt{w/2\alpha_{1}}x_{1})cos[\sqrt{w/2\alpha_{1}}x_{1}+\sqrt{w/2\alpha_{2}}(x_{1}-x)] + P_{4}ex_{F}(-2\sqrt{w/2\alpha_{1}}x_{1})cos[\sqrt{w/2\alpha_{1}}x_{1}+\sqrt{w/2\alpha_{2}}(x_{2}-x_{3})] + P_{4}ex_{F}(-2\sqrt{w/2\alpha_{2}}x_{2})cos[\sqrt{w/2\alpha_{1}}x_{1}+\sqrt{w/2\alpha_{2}}(x_{2}-x_{3})] + P_{4}ex_{F}(-2\sqrt{w/2\alpha_{2}}x_{2})cos[\sqrt{w/2\alpha_{1}}x_{1}+\sqrt{w/2\alpha_{2}}(x_{2}-x_{3})] + P_{4}ex_{F}(-2\sqrt{w/2\alpha_{2}}x_{2})cos[\sqrt{w/2\alpha_{1}}x_{1}+\sqrt{w/2\alpha_{2}}(x_{2}-x_{3})] + (18)$$

(18)

$$B_{3} = P_{1} \exp[-\sqrt{\omega/2\alpha_{1}x_{1}} - \sqrt{\omega/2\alpha_{2}x_{2}} - \sqrt{\omega/2\alpha_{3}(x_{3}-x)}] \{ \sin[\sqrt{\omega/2\alpha_{1}x_{1}} + \sqrt{\omega/2\alpha_{2}x_{2}} - \sqrt{\omega/2\alpha_{3}(x_{3}-x)}] \\ -P_{2} \exp(-2\sqrt{\omega/2\alpha_{1}x_{1}} - 2\sqrt{\omega/2\alpha_{2}x_{2}}) \sin[\sqrt{\omega/2\alpha_{1}x_{1}} + \sqrt{\omega/2\alpha_{2}x_{2}} + \sqrt{\omega/2\alpha_{3}(x_{3}-x)}] \\ -P_{3} \exp(-2\sqrt{\omega/2\alpha_{1}x_{1}}) \sin[\sqrt{\omega/2\alpha_{1}x_{1}} - \sqrt{\omega/2\alpha_{2}x_{2}} + \sqrt{\omega/2\alpha_{3}(x_{3}-x)}] \\ +P_{4} \exp(-2\sqrt{\omega/2\alpha_{2}x_{2}}) \sin[\sqrt{\omega/2\alpha_{1}x_{1}} - \sqrt{\omega/2\alpha_{2}x_{2}} - \sqrt{\omega/2\alpha_{3}(x_{3}-x)}] \}$$
(19)

$$C_{3} = P_{1} \exp[-\sqrt{\omega/2\alpha_{1}} x_{1} - \sqrt{\omega/2\alpha_{2}} x_{2} - \sqrt{\omega/2\alpha_{3}} (x_{3} - x)] \{\cos[\sqrt{\omega/2\alpha_{1}} x_{1} + \sqrt{\omega/2\alpha_{2}} x_{2} - \sqrt{\omega/2\alpha_{3}} (x_{3} - x)] + P_{2} \exp(-2\sqrt{\omega/2\alpha_{1}} x_{1} - 2\sqrt{\omega/2\alpha_{2}} x_{2}) \cos[\sqrt{\omega/2\alpha_{1}} x_{1} + \sqrt{\omega/2\alpha_{2}} x_{2} + \sqrt{\omega/2\alpha_{3}} (x_{3} - x)] + P_{3} \exp(-2\sqrt{\omega/2\alpha_{1}} x_{1}) \cos[\sqrt{\omega/2\alpha_{1}} x_{1} - \sqrt{\omega/2\alpha_{2}} x_{2} + \sqrt{\omega/2\alpha_{3}} (x_{3} - x)] + P_{4} \exp(-2\sqrt{\omega/2\alpha_{2}} x_{2}) \cos[\sqrt{\omega/2\alpha_{1}} x_{1} - \sqrt{\omega/2\alpha_{2}} x_{2} - \sqrt{\omega/2\alpha_{3}} (x_{3} - x)] \}$$
(20)

An alternative way of expressing the solutions in the middle layer and in the substratum leads to results which are simpler in appearance. In the first case, one may use Lachenbruch's (1959) solution for the two-layer problem, with amplitude and phase at the surface calculated from equations (17) and (18) at $x = X_1$. In the substratum one may use the simple solution for a uniform half space (Carslaw and Jaeger, 1959, p. 65), with surface amplitude and phase calculated from (19) and (20) at $x = X_3$. The apparent simplification achieved in this way proves to be of little value for practical calculation, however. A number of terms which are independent of \underline{x} , such as those on the right side of (13), must be evaluated in order to obtain numerical results in the upper layer and at the interfaces. Once this is done it seems simpler to continue to use the three-layer theory rather than evaluating new extressions which appear in the two-layer theory, and which differ from those already evaluated. The extreme simplicity of the expression for temperature in a homogeneous medium, however, makes the alternative procedure more attractive than the use of equation (12) in the substratum.

The three-layer theory leads to expressions which are far too cumbersome for hand calculation. Numerical results are easily and rapidly obtained by a digital computer, however. Use of the exact theory insures that no unwanted

initial transients affect the results. If finite difference methods are used, assurance of freedom from transients is secured only by repeatedly cycling the calculation, a procedure which is far more costly in machine time than is evaluating the exact theory.

B. Applications

In order to apply the theory developed above to the lunar surface, the parameters of the problem must either be fixed, or their ranges must be restricted by estimate or by lunar observations. There are eight independent parameters (two thermal constants for each layer plus the thickness of the upper two layers), since density and heat capacity always occur in the equations as the product ρc and can be considered a single parameter. Nevertheless a very large number of permutations of values remains, and it is important to fix as many parameters as possible.

We shall take <u>c</u> equal to 0.2 cal/gm °C in all models; this value is appropriate to all common silicate materials under lunar surface conditions. Fixing <u>c</u> does not of course reduce the number of parameters unless <u>p</u> is also fixed. Perhaps the best-known lunar parameter is the thermal inertia, β , of the surface layer, which is known from infrared temperature measurements during a lunation to be about 0.0023 cal/cm² °C sec^{1/2} (see for example, Sinton, 1961, p. 411). From this result we take the product <u>K p c</u> for the lunar surface to be, nearly enough, 5 x 10⁻⁶ cal²/cm⁴ °C²sec. The very low value of the thermal inertia is the principal evidence that the lunar surface is composed of granular material.

Analysis of radar echoes from the moon leads eventually to a determination of the product of density and dielectic constant. Since the latter quantity varies little among common silicates, the density may be inferred from these results. According to Evans' (1961) summary, material with the properties of loose sand would fit the radar data, i.e. a density between 1 and 2 gm/cm³ would be expected. On the other hand, the radar reflections may originate from a level beneath the optically defined surface. Lower

surface densities would then be possible and would be the automatic consequences of several postulated models of lunar surface structure (Hibbs, 1963; Warren, 1963; Hapke, 1964). We shall consider models with ρ ranging from 0.1 to 2.0 gm/cm³. Since <u>c</u> and β are regarded as fixed by other considerations, a choice of ρ also fixes <u>K</u> for the particular model of the surface layer.

We have no direct information about the properties of the subsurface layers. We shall assume that the substratum consists of unfractured basic rock; appropriate properties are shown in table 2. The intermediate layer is presumably made up of rubble, with properties between those of the surface layer and the substratum. Three possibilities have been considered in order to indicate the effects to be expected from such a layer. They do not exhaust the possible range of properties; models with the surface layer resting directly on a solid substratum or with an infinite thickness of surface material may be considered limiting cases. The thermal properties that have been considered in the following numerical calculations are collected in table 2.

It is useful at the outset to recognize two limiting types of amplitude - depth relations. In a homogeneous medium the amplitude of the temperature oscillation decreases with depth according to the relation $A = Ao \exp(-\sqrt{w/2\alpha} x)$. The exponential damping law is obeyed far from the lower contact of a thick surface layer of low thermal diffusivity. A different extreme is encountered if the density of the material becomes very small. The term in the equation of heat conduction containing the time derivative then becomes negligible, and the amplitude is found to decrease linearly with depth. The numerical results which follow contain examples of both types of behavior.

Table 2. Properties of layers.

K cal/cm sec°C	ρ gm∕cm ³	c cal/gm°C	α cm ² /sec	$cal/cm^{2} csc^{\frac{1}{2}}$
		, 0		
I. Surface layer.				
1. 2.5×10^{-4}	0.1	0.2	1.25×10^{-2}	2.24×10^{-3}
2. 5×10^{-5}	0.5	0.2	5.0×10^{-4}	2.24×10^{-3}
3. 2.5×10^{-5}	1.0	0.2	1.25×10^{-4}	2.24×10^{-3}
4. 1.25×10^{-5}	2.0	0.2	3.12×10^{-5}	2.24×10^{-3}
II. Intermediate la	iyer.			
A 1x10 ⁻³	1.0	0.2	5.0×10^{-3}	1.41×10^{-2}
B 1x10 ⁻³	2.0	0.2	2.5×10^{-3}	2.00×10^{-2}
$C 2 \times 10^{-3}$	2.5	0.2	4.0×10^{-3}	3.16×10^{-2}
III. Substratum.				
5x10 ⁻³	3.0	0.2	8.33x10 ⁻³	5.48x10 ⁻²
IV. Blanket materia	als.			
SI-10 2.69x10 ⁻⁷	0.032	0,2	4.20×10^{-5}	4.15x10 ⁻⁵
s1-91 4.14x10 ⁻⁸	0.120	0.2	1.72×10^{-6}	3.15x10 ⁻⁵
Plastic 1.0x10 ⁻⁴	1.3	0.2	3.85x10 ⁻⁴	5.10×10^{-3}

In the calculations Ao was given the value 314°C. This is not the amplitude of the temperature fluctuation at the lunar surface, but rather is twice the amplitude of the fundamental mode in the Fourier analysis of lunar surface temperature given by Sinton (1961). This term is more interesting than the higher harmonics because it is about 5 times as large and because it penetrates the most deeply. Doubling the amplitude gives the total range of temperature directly.

Some typical results are shown in figs. 1 through 6. The curves of amplitude and phase vs. depth have characteristic shapes; the sharp drops in the curves as interfaces are approached are particularly noteworthy. Study of both amplitude and phase seems to give little more information than study of amplitude alone, although any program of temperature measurement would automatically yield both quantities.

The amplitudes decrease exponentially near the tops of layers about a meter or more in thickness. The law of decrease is the same as in a semi-infinite region, and the thermal diffusivity of the layer can be obtained from the damping observed. Where the exponential law is not obeyed, the properties of more than one layer are involved and it is doubtful whether they can ever be uniquely untangled. In the situations where a linear law applies (cf. figs. 1 and 2), the properties of the lower layers assume special importance relative to the upper layer in which the linear damping occurs.

In a case in which measurements of temperature cannot be made throughout the thickness of a layer, the proximity of an interface could be detected, if indeed one were near. No more than this qualitative result can be obtained unless the depth of the interface is also known (c.f. figs. 4, 5,

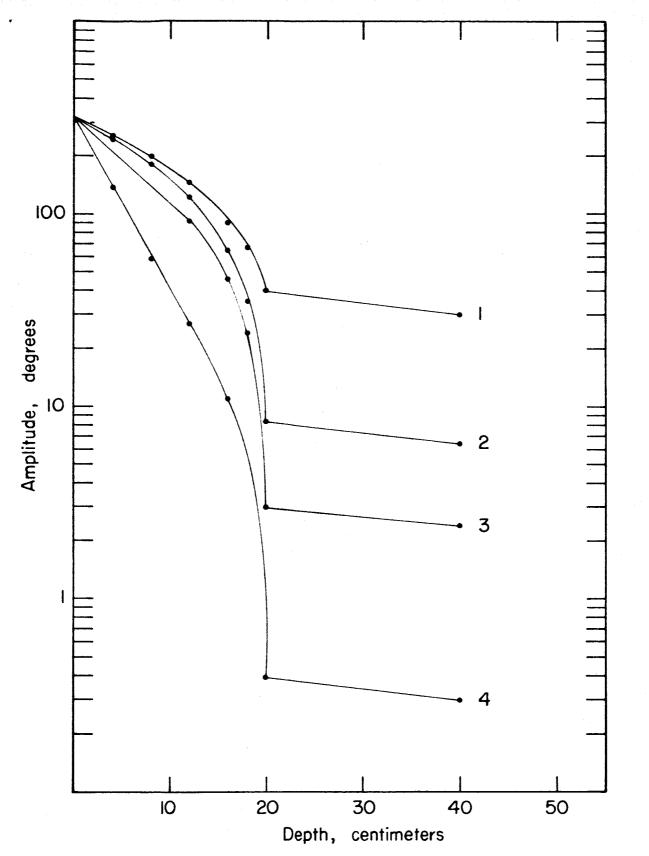


Figure 1a. Effect of properties of the surface material on amplitudes in a layer 20 cm. thick. Numbers beside the curves identify the rows in table 2 (I). Lower layer is substratum of table 2 (III).

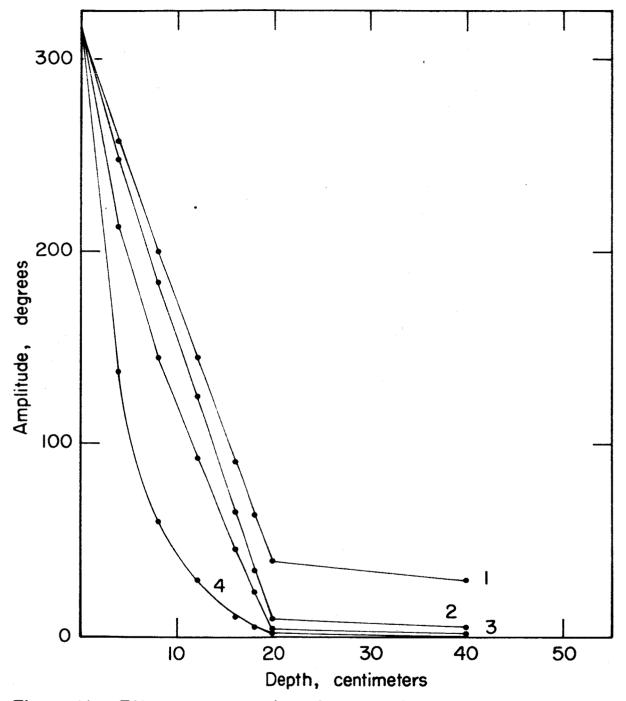


Figure 1b. Effect of properties of the surface material on amplitudes. Same as figure la except amplitude scale is linear.

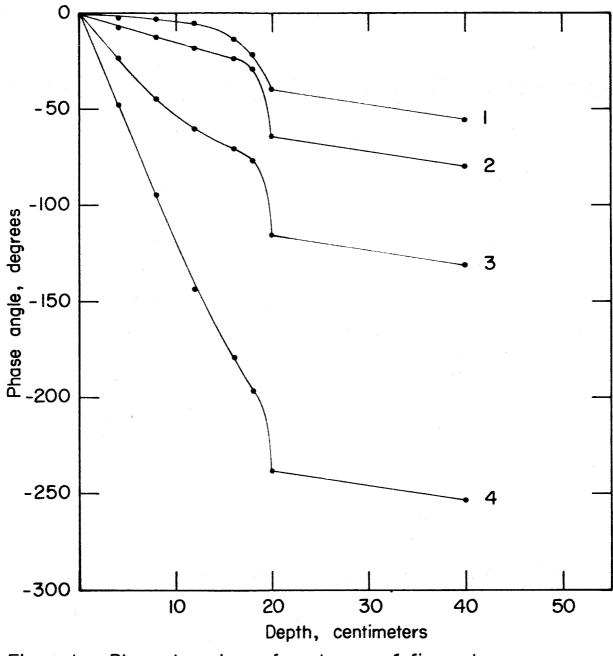


Figure Ic. Phase lags in surface layers of figure Ia.

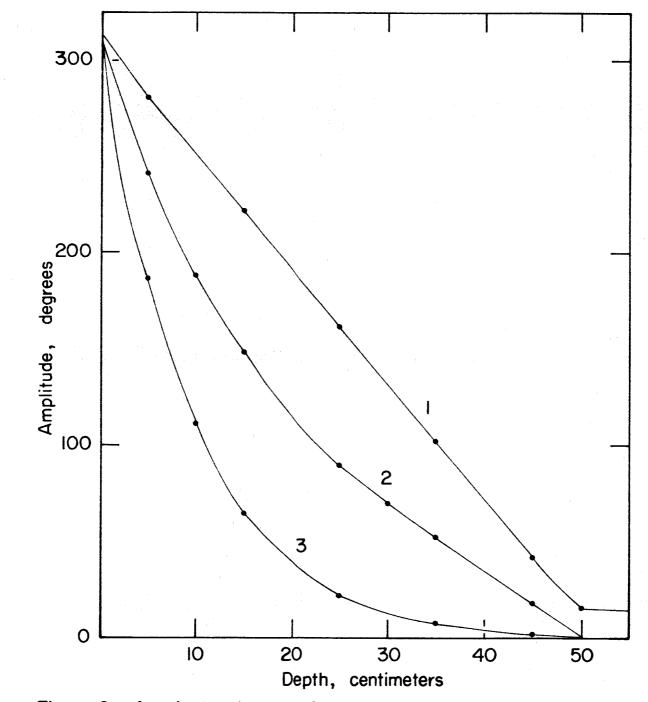


Figure 2. Amplitudes in a surface layer 50 cm. thick. Numbers beside the curves identify the rows in table 2 (1).

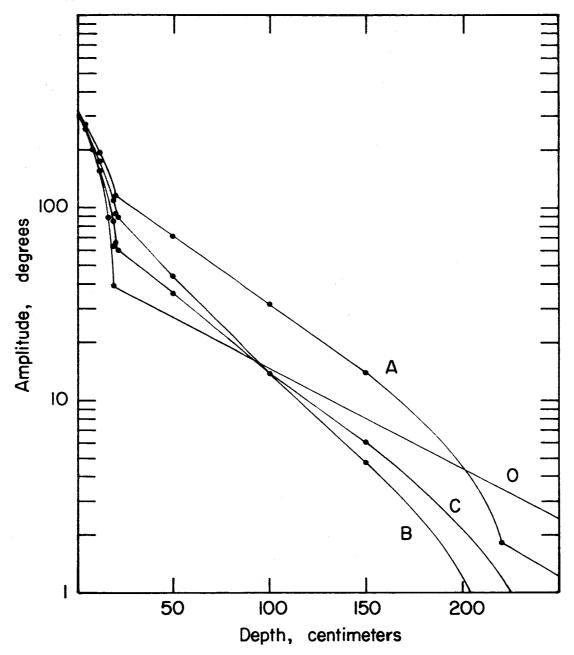
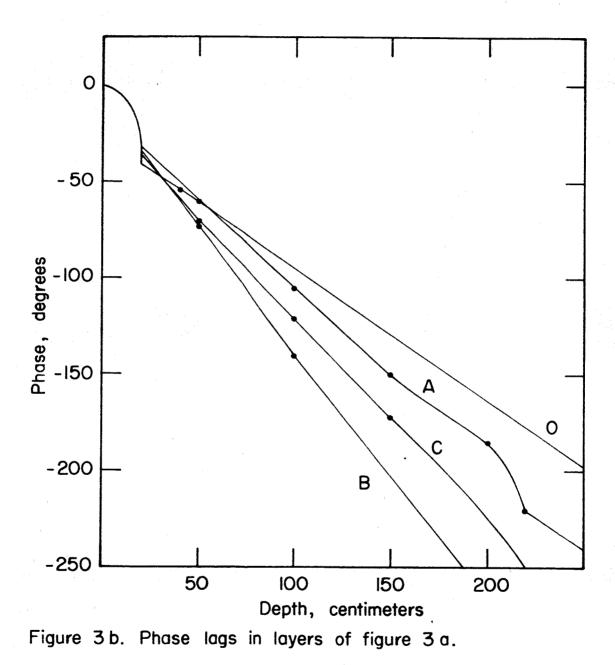


Figure 3 a. Effect of properties of the intermediate layer on amplitudes. Upper layer 20 cm. thick of material 1 of table 2 (I). Curves A, B, C for 200 cm. thickness of materials A, B, C of table 2 (II). Curve O, no intermediate layer, surface material rests directly on substratum.



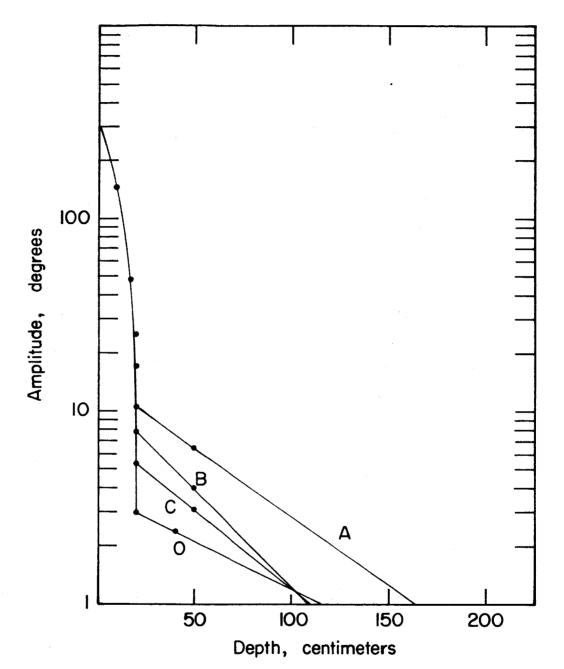
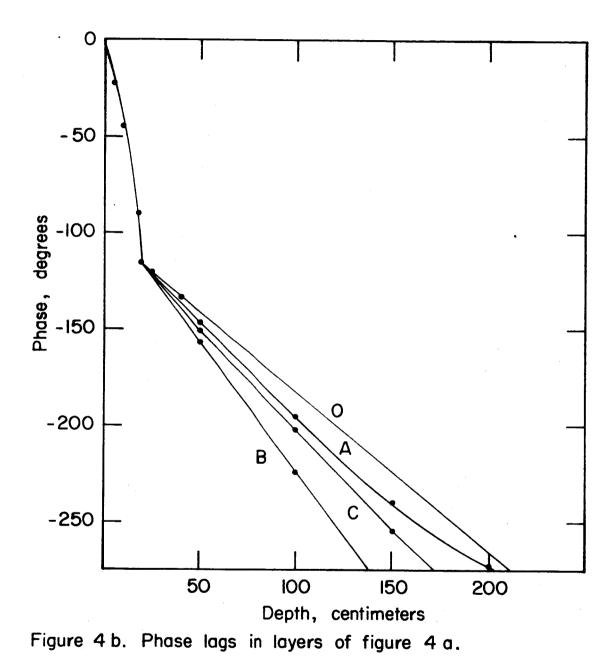
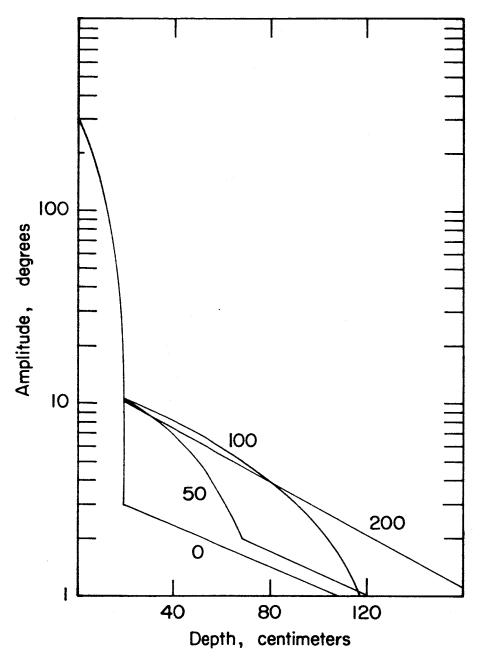
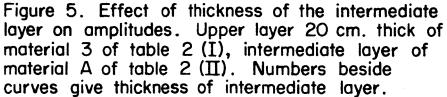
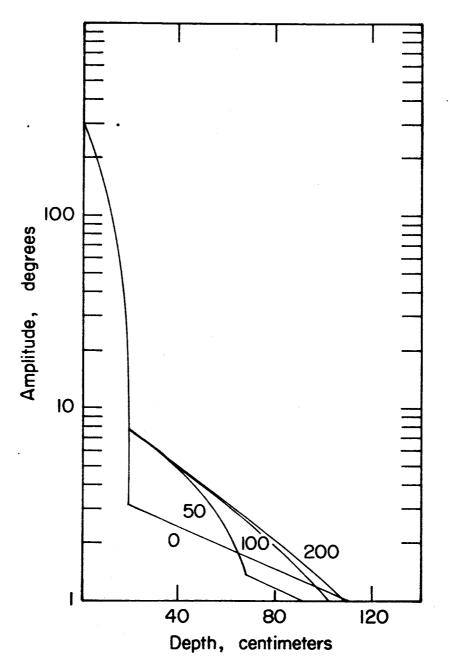


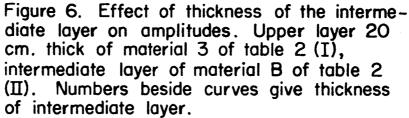
Figure 4 a. Effect of properties of the intermediate layer on amplitudes. Upper layer 20 cm. thick of material 3 of table 2 (I). Curves A, B, C for 200 cm of materials A, B, C of table 2 (II). Curve O, no intermediate layer, surface material rests directly on substratum.











and 6). Temperatures must be measured at the interface in order to determine the properties of the underlying layer reliably, and little more than its thermal inertia can be deduced unless some penetration of the underlying layer is possible.

It is worthwhile remarking again that the above conclusions are correct only if **limes**rization of the conduction equation is valid. This will certainly not be true close to the surface, and will only become valid at depths where the oscillations in temperature are severely damped. This depth is critically dependent on the surface material. In a homogeneous region of material 4 of table 2(I), the amplitude reaches 1 degree at a depth of 30 cm. In a homogeneous region of solid rock (substratum of Table 2) an amplitude of 1 degree occurs at a depth of 450 cm. In both cases the surface amplitude was taken to be 314 degrees, as before. The presence of layering would reduce those depths. In practice, the linear theory will probably be valid if the amplitudes are less than 10 degrees, but should be regarded with suspicion in cases of higher amplitudes.

3. STEADY PERIODIC TEMPERATURES NEAR A HOLE IN THE SURFACE LAYER

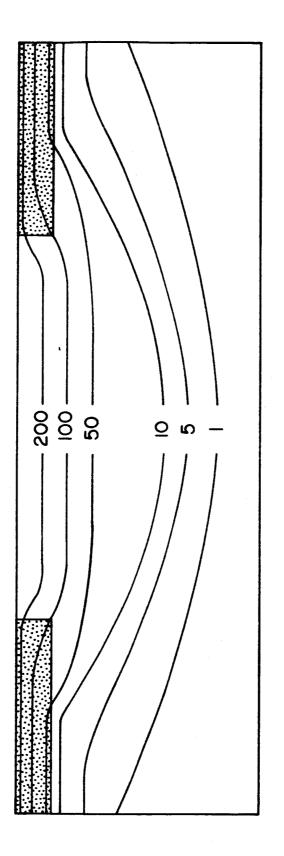
The poorly conducting lunar surface layer may locally be absent, and the substratum of higher conductivity may be exposed to highamplitude fluctuations in temperature at the surface. Damping near such outcrops will be comparatively inefficient, and large amplitudes of the thermal wave many penetrate the substratum both laterally and vertically. We require an estimate of the extent of serious disturbance.

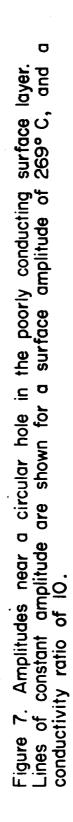
A simple geometrical model of an outcrop is obtained as follows. Imagine first a two-layer structure of the sort described in the last section, i.e. a uniform layer with one set of properties separated by a plane boundary from a substratum of different properties. We then remove a piece of the upper layer having the shape of a right circular cylinder, and fill the resulting hole with material of the substratum. The result is a cylindrical protuberance on the substratum extending to the original plane surface.

Analytical solutions to heat flow problems in heterogeneous regions of this degree of complexity are unknown, and recourse to numerical methods must be had. The following calculations were made from the simplest form of finite-difference approximation to the equation of heat conduction in cylindrical coordinates (see for example Carslaw and Jaeger, 1957, p. 468,470). The program written for the computer took account of different conductivities in the two layers, but did not allow for different densities and heat capacities. This simplification does not affect the qualitative conclusions drawn from the calculations. A second simplification was to assume that the surface temperature was

independent of position and varied with time in the manner shown by Sinton (1961, fig. 3). Actually the amplitude of the variation would be smaller in the hole, because of the better connection between the surface and the lunar interior there, and the extent of the perturbation of amplitudes is therefore slightly overestimated because of neglect of this effect.

Results of the calculations are shown in fig. 7 as contours of equal amplitudes. The conductivity of the surface layer is taken to be 1/10th that of the substratum. It is evident from the figure that the effect of the hole is negligible at a distance from the edge equal to its diameter, and that serious perturbations do not extend further than about half this distance. The amplitudes decrease monotonically with depth everywhere, as is shown by the fact that no contour can be intersected more than once by any vertical line. Thus there is no tendency for high-amplitude fluctuations originating in the hole to "run under" the surface layer. It may be concluded from these results that the influence of an outcrop on amplitudes does not persist for a distance greater than its diameter.





4. STEADY-STATE PERTURBATIONS OF FLUX DUE TO IRREGULARITIES IN THE THICKNESS OF THE SURFACE LAYER

If the thickness of the poorly conducting surface layer is variable, heat tends to be funneled towards thin spots in the layer and away from thick spots, a phenomenon sometimes termed thermal refraction. Refraction causes the flux observed at the surface to be high where the insulating layer is thin and low where it is thick. Some studies of terrestrial heat flow have revealed irregularities which may be attributable to thermal refraction. Errors arising from this effect may be large in cases where the conductivity contrasts are large; a good terrestrial example would be near a salt dome in poorly consolidated, fine-grained sediments.

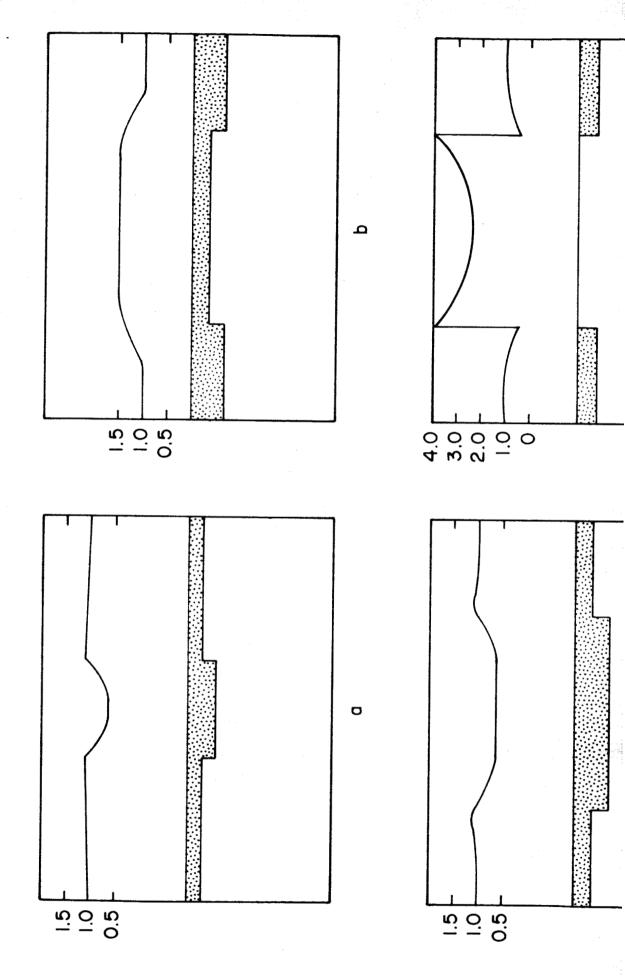
The contrast in conductivity near the lunar surface may exceed a factor of 10 (table 2), a contrast that is considerably larger than one would expect to encounter on earth. The proportional change in flux scales according to the ratio of the conductivity of the substratum to the conductivity of the surface layer, and hence large perturbations may be expected near the lunar surface. The question was investigated quantitatively by studying the steady-state temperature distribution around cylindrical protuberances on the interface between an upper poorly conducting layer and a better conducting substratum. The problem is analogous to the investigation of amplitudes near an outcrop discussed in the last section, but with constant surface temperature. The same machine program was used, steady-state conditions being achieved by allowing the calculation to iterate until the temperatures stopped changing.

In the application of a steady-state theory to the lunar surface, it must be assumed that the periodic transients either have been avoided

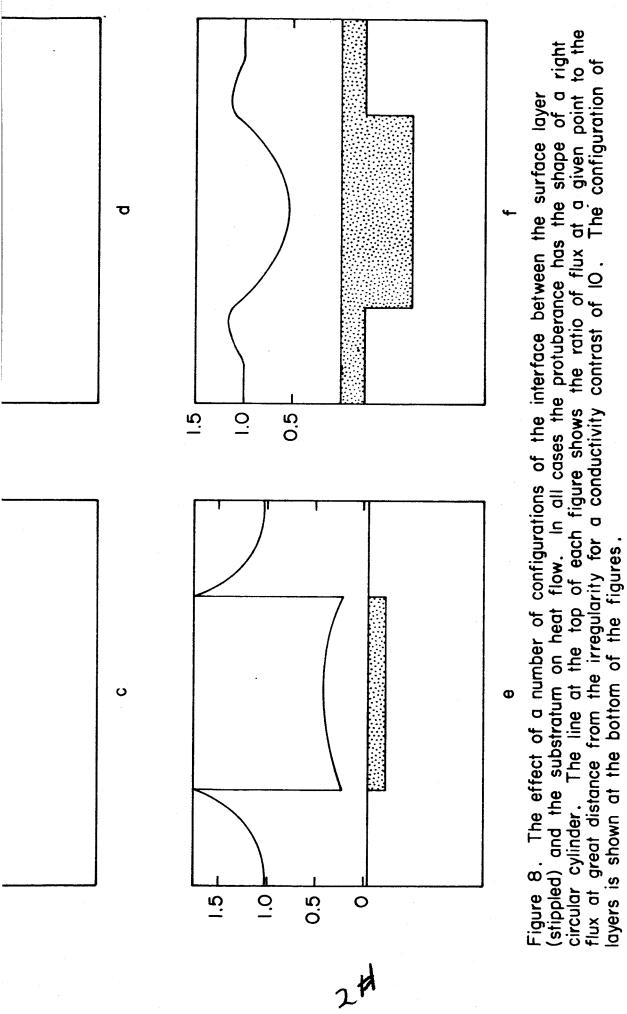
by measuring heat flow in a sufficiently deep hole or have been removed by observing temperatures over at least one cycle and calculating undisturbed steady-state means. The results of this section show that even if one of these ways of removing transient effects can be followed (neither will necessarily be easy to carry out), perturbations leading to erroneous measurements of lunar heat flow may still remain.

A number of typical results are shown in fig. 8. Cases (d) and (e), in which the substratum crops out at the surface, lead to the largest perturbations, but such localities are obviously atypical and could easily be avoided. The perturbations are greatly reduced if the irregularities in the interface are completely buried as in the other cases shown, but nevertheless they are appreciable. Local variations up to about 50% may be found in all of the cases examined. The results shown in fig. 8 were calculated for a ratio of conductivities of 10; reference to table 2 shows that this value is, if anything, too low. A conductivity ratio of 20 would lead to perturbations of a factor of 2 or more, depending on whather one considers enhancement or reduction of the undisturbed flux.

In order to be useful, a measurement of lunar heat flow must lead to an estimate of mean flux in a region with dimensions measured in kilometers which is accurate to better than 20%. If the error is much greater than this the numbers will have little significance for geophysical or cosmological theory. The mean value of 10 fairly closely spaced measurements would have the required accuracy, assuming that the individual values are disturbed by no more than 50% and that the disturbances are normally distributed with zero mean value. This latter requirement implies that the probability of finding a given positive disturbance must be the same as finding a



,H



negative disturbance of the same amount. It is not at all clear that a system of randomly distributed, small, buried craters would have this property. Furthermore systematic error would invalidate this statistical method of achieving accuracy if, for example, all of the measurements were made within a large buried crater so that all were affected by a negative disturbance.

An alternative approach is to escape the near-surface perturbations by drilling deeply enough to make the measurement beneath them. It should be possible to do this, because porosity will be eliminated or greatly reduced by the weight of overburden, and very large contrasts in conductivity will no longer be possible. Considerable depths of penetration may be required, however, since disturbed temperatures extend to a distance beneath the bottom of the anomalous region roughly equal to its diameter.

5. THE BLANKET METHOD OF MEASURING LUNAR HEAT FLOW

A. Introduction.

If a sheet of material of known thermal conductivity is placed on the lunar surface and allowed to come into thermal equilibrium, the heat flow through the surface can be determined from measurements of the thermal gradient in the sheet. A device consisting of a suitable insulating material and temperature sensors for the determination of the gradient is known as a fluxmeter, or blanket. Such devices have found meteorological application in the study of heat exchange between the ground and the atmosphere, but they have never been successfully used in the measurement of terrestrial heat flow except in thermal regions where the heat flow is orders of magnitude higher than normal.

The extreme simplicity of the blanket method makes it appear attractive as a tool for determination of lunar heat flow. Associated difficulties seem to outweigh this advantage, however, as is discussed below.

B. Simple steady-state blanket theory.

Since one has complete control over the geometry of the blanket, it is possible to select a shape that is amenable to simple theoretical treatment. A circular disc with diameter greatly exceeding thickness proves to be a convenient choice. An approximate method of treating this problem has been suggested privately by A. H. Lachenbruch, and much of the following discussion is due to him.

Consider a half space with zero initial temperature. If, starting at <u>t</u>=0, the temperature of the surface is maintained at a constant value \triangle T within a circle of radius R and zero outside the circle, then beneath

$$T = \Delta T \left[\operatorname{erfc} x/\sqrt{4\alpha t} - \left\{ x/\sqrt{x^2 + R^2} \right\} \operatorname{erfc} \sqrt{x^2 + R^2} / \sqrt{4\alpha t} \right]$$
(21)
where x is depth. Beneath the center, as the depth approaches zero, the
vertical gradient approaches

$$\nabla T = -\Delta T \left[\frac{1}{R} \operatorname{erfc} \frac{R}{\sqrt{4\alpha t}} + \frac{1}{\sqrt{\pi\alpha t}} \right]$$
(22)

and the heat flow approaches

$$\Delta Q = \Delta T [K/R \ erfc \ R/\sqrt{4\alpha t} + \rho/\sqrt{\pi t}]$$
(23)

(See table 1 for definitions of symbols.) In the steady state (23) reduces to

$$\Delta Q = K \Delta T/R \tag{24}$$

As an illustration of the application of these results, consider the case of a blanket placed on the plane lunar surface. The upper surface of the blanket is surposed to be at zero, as is the lunar surface outside the blanketed area. The assumption that the steady periodic transient has somehow been removed is implicit. If the lunar flux is everywhere Q, then ΔT in (24) becomes equal to $\underline{OX}_{b}/\underline{Kb}$, where \underline{X}_{b} is the thickness of the blanket and the subscript <u>b</u> denotes blanket properties. From (24) we find a perturbation of flux

$$\Delta Q/Q = 1 - Q_{b}/Q = \frac{\overline{X}_{b}K}{R K_{b}}$$
(25)

due to the blanket. This result is a_{FF} roximate first because the undisturbed flux Q was used to calculate $\Delta \underline{T}$, and secondly because $\Delta \underline{T}$ is assumed constant when in fact it varies with radius in an unknown way. The first objection can be overcome by substituting $\underline{\gamma}_{\underline{b}}$ for \underline{Q} in the expression for $\Delta \underline{T}$, calculating the new disturbance, and iterating the process until it converges. For example, if $\underline{K}/\underline{K}_{\underline{b}} = 10$ and $\underline{R}/\underline{X}_{\underline{b}} = 50$, we find $\underline{\Delta Q}/\underline{Q} = 0.2$ and $\underline{Ob}/\underline{Q} = 0.8$. Substituting $\underline{\Delta \underline{T}}_{\underline{b}} = 0.8$ $\underline{\Delta \underline{T}}$ for $\underline{\Delta \underline{T}}$ leads to $\underline{\gamma}_{\underline{b}}/\underline{Q} = 0.84$, and a second iteration gives $\underline{Q}_{\underline{b}}/\underline{Q} = 0.842$. The process evidently converges rapidly. The second objection mentioned above is inherent in the method, since edge effects are neglected. The error is small if

$\underline{R}/\underline{X}_{b}$ is large enough.

In order to get a quantitative idea of the meaning of "large enough" consider a second illustration of the method. A blanket is now supposed to be buried so that its upper surface coincides with the initial plane surface. The geometry is identical to that shown in figure 8(e). Again we assume uniform flux as a first approximation. The thermal gradient in the blanket is thin Q/K_{b} , and elsewhere it is Q/K; the corresponding temperatures at the level of the base of the blanket are QX_{b}/K_{b} and QX_{b}/K respectively. Equation (24) then gives

$$\Delta c/c = 1 - c_{b}/c = \frac{\bar{x}_{b}}{R} [K/K_{b} - 1]$$
(26)

in this case. Iteration again may be used to improve the result. This problem can also be solved by the finite-difference method used above in section 3, and a comparison of the results gives some idea of the range of applicability of the approximate method (figure 9). The finite-difference calculations agree well with equation (26) for $\underline{R}/\underline{X}_{\underline{b}}$ greater than about 20, but iteration does not improve the agreement. The iteration process becomes unstable for $\underline{R}/\underline{X}_{\underline{b}}$ equal to 10 or less. It appears that some compensation between the errors arising from neglected edge effects and those due to other approximations in the derivation of (26) takes place, and the use of (26) without iteration appears to give the more reliable results. Since the finite-difference calculations are probably not accurate to better than 5 per cent, the results given by the simple approach outlined here are satisfactory.

There is a second type of disturbance arising from the presence of a blanket on the lunar surface which may be treated exactly by the present method. If the albedo of the blanket does not match that of the lunar surface, the mean temperature of the top of the blanket will differ from the mean surface temperature. The disturbance of flux can be estimated directly from (23) and (24). For example, if a blanket 100 cm in radius

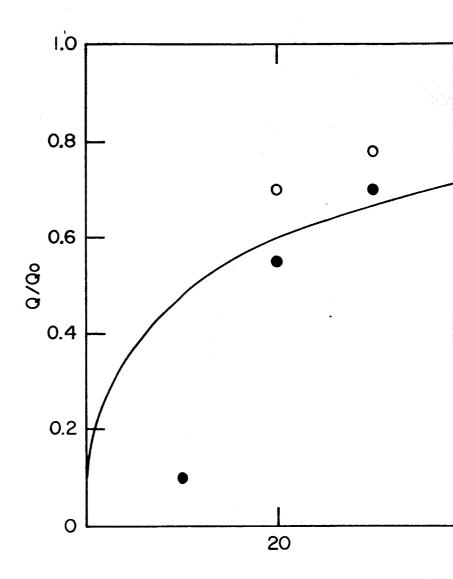
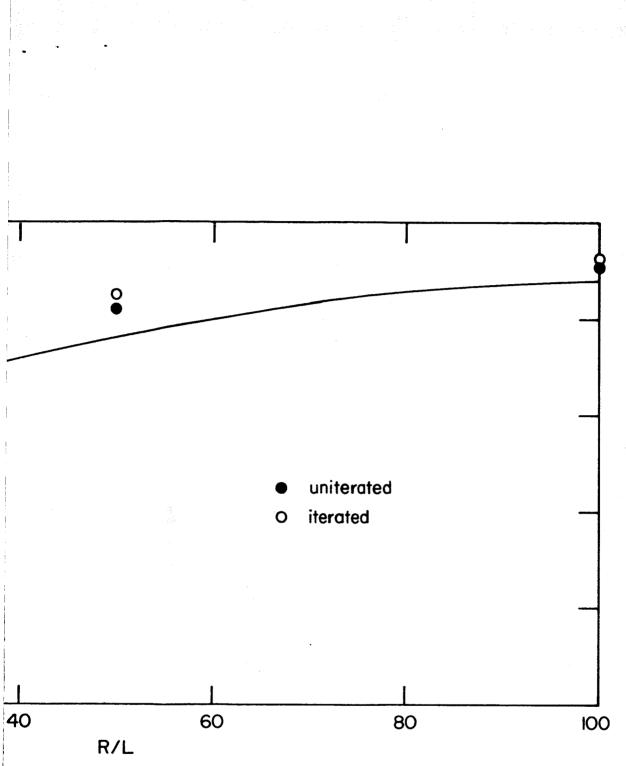


Figure 9. Comparison between the simple meth and the finite-difference calculation. The points calculation and the line shows the finite-differen

Ħ



d of calculating the disturbance due to the blanket (equation 26) were obtained from the equation with and without iterating the ice results.

rests on material of conductivity 5×10^{-5} (material I(2) of table 2), then a difference in temperature of only 0.2° C produces a steady-state disturbance in flux of 0.1×10^{-6} cal/cm² sec. Such a disturbance may already be intolerably large; it becomes worse if the surface material is a better conductor or if the radius of the blanket is reduced to a more manageable figure. It will be difficult to measure the mean temperature of the lunar surface to better than 1° C, so that a serious disturbance due to mismatching albedo may go completely undetected.

C. Time-dependent problems associated with the blanket method.

It is convenient to consider separately two causes of time-dependent temperatures. One is the steady periodic regime prevailing near the lunar surface, and the other is the transient disturbance arising from the emplacement of the blanket. The latter has two sources. The blanket may not be at the same initial temperature as the lunar surface, and after emplacement the establishment of the lunar thermal gradient within the blanket changes both its temperature and that of the lunar material. The first source of disturbance can be avoided by careful planning, but the second cannot.

Steady periodic temperatures in the blanket were investigated by the methods of section 2. The blanket, taken to be 5 cm thick, was assumed to rest on a thick layer having the properties of layer 2 of table 2(I), on 50 cm of such material which rested in turn on the substratum of table 2(III), or directly on the substratum. Three kinds of blanket materials were considered (table 2(IV). Two of them, SI-10 and SI-91, are "superinsulators" developed by Linde for the storage of cryogenic fluids. The thermal conductivity of these materials is extraordinarily low, as is shown in the table. A third blanket material was assumed to have properties corresponding roughly to those of ordinary plastics (e.g. bakelite or plexiglass).

Amplitudes and phases of the temperature variations at the bottom of the blanket are shown in table 3 for the various combinations of blanket materials and assumed lunar configurations. The amplitudedepth curve in the blanket has the same shape as the curves for the upper layer shown in figure 1a; that is, the amplitude at the center of the blanket exceeds the geometric mean of the surface amplitude (314°C) and the amplitude shown in the table. Clearly only the superinsulators are capable of reducing the fluctuation to manageable proportions (order of tens of degrees or less) in the lower half of the blanket. It is doubtful whether the mean temperature can be determined in the "plastic" blanket to sufficient accuracy. The situation is made worse by the fact that the expected gradient is inversely proportional to the conductivity of the blanket. In the superinsulators the expected gradient is on the order of 1-10°C/cm, whereas in the "plastic" a gradient of 10^{-2} - 10^{-3} °C/cm seems likely.

Hence we find that the use of superinsulators is indicated in order to eliminate the steady periodic fluctuations most effectively and to raise the mean thermal gradient to an easily measured value. But now we must consider the transient associated with blanket emplacement. We assume that the lateral dimensions of the blanket are great compared with its thickness, so that the problem can be treated as one of 1-dimensional heat flow. The blanket, occupying the region $-\underline{L} \leq \underline{x} \leq o$, is assumed to have initial temperature To, and thermal properties indicated by the subscript <u>b</u>. The lunar material (assumed uniform) has initial temperature <u>mx</u>, where $\underline{x} \geq o$ equals depth, and unsubscripted properties.

Writing \overline{T} for the La_F lace transform of T, as before, we find $\overline{T}_{b} = To/F + A \sinh q_{b}x + B \cosh q_{b}x$ (27)

and

 $\overline{T} = mx/p + C \exp(-qx)$ (28)

Table 3. Amplitude and phases at base of blanket 5 cm thick.

Blanket material	Substratum (table 2)	Amplitude °C	Phase
SI-10	I-2, III	4.5	- 60
SI-10	I-2	4.5	-60
SI-10	III	0.2	-60
SI-91	I-2, III	0.1	-253
SI-91	I * 2	0.1	-252
SI-91	III	0.004	-252
Plastic	I-2, III	274	-11
Plastic	I-2	274	-11
Plastic	III	60	-39

26.

where A, B, C are constants independent of \underline{x} . Application of initial conditions $\underline{T}_{\underline{b}} = \underline{T}_{\underline{o}}$ and $\overline{T} = mx$, and the conditions of continuity of temperature and flux at $\underline{x} = o$ lead to

$$A = [KqT_{o}(\cosh q_{b}L-1) - Km \cosh q_{b}L]/pD$$
(29)

$$B = [KqT_{o} \sinh q_{b}L + K_{b}q_{b}T_{o} - Km \sinh q_{b}L]/pD$$
(30)

$$C = [-K_{b}q_{b}T_{o}(\cosh q_{b}L-1) - Km \sinh q_{b}L]/pD$$
(31)

where

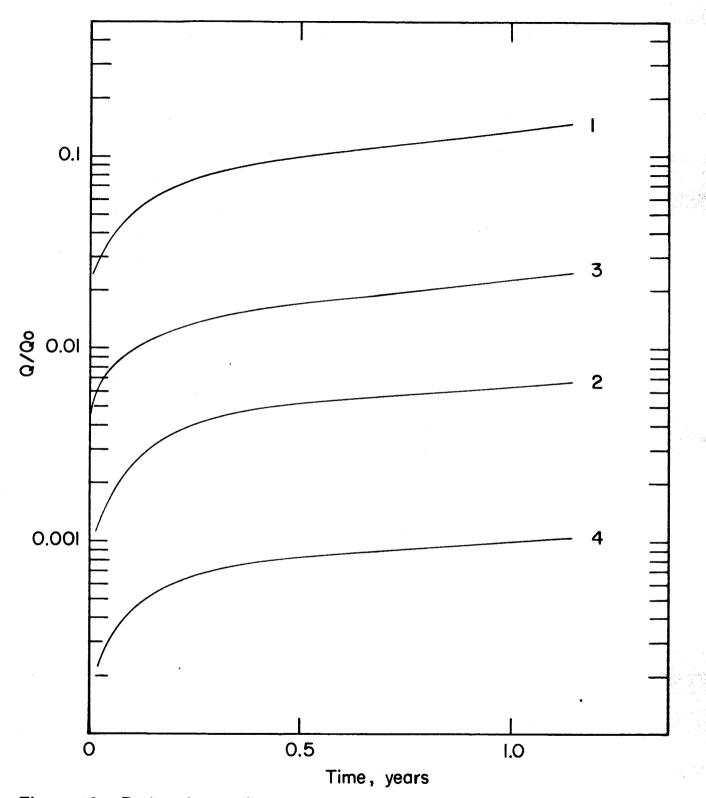
$$D = -Kq \sinh q_b L - K_b q_b \cosh q_b L$$
(32)

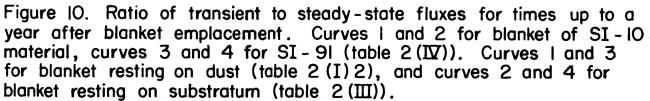
Conversion of the hyperbolic functions in (29) through (32) to exponentials, and expansion of \underline{D} by the binomial theorem then leads to the following expressions for the temperatures

$$T_{b} = To\left\{1\frac{\beta}{\beta+\beta_{b}}\int_{0}^{\infty} \left(M\right)^{n}\left(\operatorname{erfc}\frac{2nL-x}{\sqrt{4\alpha_{b}t}t} - \operatorname{erfc}\frac{(2n+2)L+x}{\sqrt{4\alpha_{b}t}t}\right] + M\sum_{0}^{\infty} \left(M\right)^{n}\operatorname{erfc}\frac{(2n+1)L-x}{\sqrt{4\alpha_{b}t}t} - \sum_{0}^{\infty} \left(M\right)^{n}\operatorname{erfc}\frac{(2n+1)L+x}{\sqrt{4\alpha_{b}t}t}\right] + \frac{2Km\sqrt{t}}{\beta+\beta_{b}}\sum_{0}^{\infty} \left(M\right)^{n}\left(\operatorname{ierfc}\frac{2nL-x}{\sqrt{4\alpha_{b}t}t} - \operatorname{ierfc}\frac{2n+2)L+x}{\sqrt{4\alpha_{b}t}t}\right]$$
(33)
$$T = To\frac{\beta_{b}}{\beta+\beta_{b}}\sum_{0}^{\infty} \left(M\right)^{n}\left[2 \operatorname{erfc}\left(\frac{(2n+1)L}{\sqrt{4\alpha_{b}t}t} + \frac{x}{\sqrt{4\alpha_{b}t}}\right) - \operatorname{erfc}\left(\frac{(2n+2)L}{\sqrt{4\alpha_{b}t}t} + \frac{x}{\sqrt{4\alpha_{t}t}}\right)\right] + \frac{2Km\sqrt{t}}{\beta+\beta_{b}}\sum_{0}^{\infty} \left(M\right)^{n}\left[\operatorname{ierfc}\left(\frac{2nL}{\sqrt{4\alpha_{b}t}t} + \frac{x}{\sqrt{4\alpha_{t}t}}\right) - \operatorname{erfc}\left(\frac{(2n+2)L}{\sqrt{4\alpha_{b}t}t} + \frac{x}{\sqrt{4\alpha_{t}t}}\right) - \operatorname{ierfc}\left(\frac{(2n+2)L}{\sqrt{4\alpha_{b}t}t} + \frac{x}{\sqrt{4\alpha_{t}t}}\right) \right]$$
(34)

Here $\underline{M} = (\beta - \beta_b) / (\beta + \beta_b)$ and the other symbols are defined in table 1.

Equations (33) and (34) are most convenient to use for small values of time, but they converge for all times. Numerical values of the flux in the blanket divided by the undisturbed lunar flux are shown in figure 10 for





blankets of material SI-10 and SI-91 on dust (table 2(I)2) and substratum (table 2 (III)). In the most favorable case the flux in the blanket is less than 15% of the equilibrium flux after 1 year. This result is virtually independent of the To term; it arises mainly from the <u>m</u> term. Hence no matter how carefully the initial temperature of the blanket is matched to the mean temperature of the lunar surface, a major disturbance is caused by emplacement of the blanket, and it persists for years if the blanket is made of superinsulating material. The higher the conductivity of the substratum, the longer is the time required to reach equilibrium. The "plastic" blanket, on the other hand, achieves equilibrium within a year.

Thus we see that the two classes of time-dependent temperatures pose difficulties that appear to require mutually incompatible sets of blanket properties for their solution. In the examples given one must face either a large periodic fluctuation throughout the blanket, or a prohibitively long time for equilibrium to be established. It does not appear that the use of a blanket material with intermediate properties would solve the problem. One would then be confronted with <u>both</u> a large periodic fluctuation and a long time constant. The thickness of the blanket affects its thermal behavior in much the same way as its thermal diffusivity, so that no escape can be found by changing this parameter.

A final consideration about the blanket type of flux meter concerns its contact with the lunar surface. In all of the foregoing calculations it has been assumed that there is no contact resistance between the blanket and the lunar surface, a situation that is difficult to achieve in practice. The effect of uniform contact resistance is to reduce the effectiveness with which the periodic fluctuation is damped out in the blanket and to increase the time required to equilibrate with the lunar surface. Nonuniform contact resistance, which is likely to be encountered due to irregularities on the lunar surface, will in addition

cause thermal refraction within the dimensions of the blanket. This will cause the flux in the blanket to differ from point to point, necessitating a large number of temperature sensors to give a proper mean gradient. Readout is not necessarily complicated by such a requirement, since a single readout of many resistance elements in series and/or parallel to give an appropriate mean value would in all probability be feasible.

5. CONCLUSIONS

A. One-dimensional steady periodic temperatures.

A limited amount of information about the thermal properties of a layer can be obtained from a study of amplitude or phase of the thermal wave as a function of depth, if the effect of other layers is small. The latter condition can be recognized by the exponential decrease in amplitude with depth. Study of both amplitude and phase gives little or no information in addition to that provided by study of amplitude alone. When the properties of more than one layer influence the temperatures to an important degree, it may be possible to determine the properties of those layers penetrated completely by a hole. Extrapolation beyond the deepest observation of temperature is not reliable unless the depth to the next interface is accurately known independently.

B. Propagation of the thermal wave near a hole in the surface layer.

A hole or thin spot in the surface layer will let high-amplitude fluctuations leak into the substratum, where they may propagate laterally to some distance. This effect does not appear to be serious, however. The amplitudes are essentially unaffected by the presence of the hole a few meters away.

C. Thermal refraction due to irregular thickness of the surface layer.

This steady-state phenomenon is far more serious than the periodic disturbance discussed under B. Conditions very probably exist near the lunar surface which cause differences in flux of 50% or more because of thermal refraction. Such anomalies can be avoided by measuring heat flow at depths below regions causing refraction. Errors due to this effect can

largely be removed by taking the means of several closely spaced observations. It seems best to try to take advantage of both techniques, and to measure temperatures in the deepest holes practicable at several points at a given lunar site.

D. The blanket method of measuring lunar heat flow.

The following difficulties are recognized as standing in the way of a measurement of lunar heat flow by a blanket-type fluxmeter.

- The flux is disturbed by thermal refraction due to the presence of the blanket. This effect can be kept small by choice of proper geometry for the blanket, and the correction is calculable.
- 2. The flux is disturbed if the albedr of the blanket does not match that of the lunar surface and a difference in mean temperature between the blanket and the surface is thereby created. This disturbance is serious if the mismatch in temperature exceeds a few tenths of degrees.
- 3. The blanket must be made of poorly conducting material in order to damp out the steady periodic temperature fluctuation in a reasonable thickness, and also to have a readily measurable thermal gradient set up by the lunar flux. But a blanket satisfying these requirements takes years to come into equilibrium with the lunar flux. A blanket having a manageable time constant associated with its emplacement does not satisfy the requirements imposed by the steady periodic fluctuations and the small value of flux to be measured.
- 4. The flux through the blanket may vary from point to point because of variable contact resistance with the lunar surface. A large number of temperature sensors would be necessary to measure a meaningful average flux.

Difficulties (2) and (3) in particular seem insuperable and make the blanket method unattractive for the measurement of lunar heat flow.

7. ACKNOWLEDGMENTS

The simplified treatment of the blanket was suggested by Dr. A. H. Lachenbruch of the U. S. Geological Survey. Many of the results in section 5 are due to him. I have benefitted from discussions with him and with Dr. Marcus G. Langseth of the Lamont Geological Observatory.

8. REFERENCES CITED

- Carslaw, E. S. and J. C. Jaeger, 1959, Conduction of heat in solids, London, Oxford Univ. Press, 510 pp.
- Hapke, B., 1964, Photometric and other laboratory studies relating to the lunar surface, in The lunar surface layer, J. W. Salisbury and P. E. Glaser eds., New York Academic Press, 532 pp.
- Hibbs, A. R., 1963, A hypothesis that the surface of the moon is covered with needle crystals, Icarus, 2, 181-186.
- Lachenbruch, A. H., 1957, Three-dimensional heat conduction in permafrost beneath heated buildings, U. S. Geol. Survey Bull. 1052-B, p. 51-69.

______, 1959, Periodic heat flow in a stratified medium with application to permafrost problems, U. S. Geol. Survey Bull. 1083-A, p. 1-36.

Sinton, W. M., 1961, Temperatures on the lunar surface, in Physics and astronomy of the moon, Z. Kopal ed., New York, Academic Press, 538 pp.

Warren, C. R., 1963, Surface material of the moon, Science, 140, 188-190.