

Space Sciences Laboratory
University of California
Berkeley, California 94720

Distribution of this document is unlimited.

Solar and Interplanetary
Magnetic Fields and Plasmas*

John M. Wilcox

Technical Report on
ONR Contract Nonr 3656(26)
Project No. NR 021 101

Partial support from NASA Grant NsG 243

Series No. 8, Issue No. 70

Reproduction in whole or in part is permitted for
any purpose of the United States Government.

*Invited paper delivered at XIII General Assembly,
International Astronomical Union, Prague, August, 1967.

September 20, 1967

SOLAR AND INTERPLANETARY MAGNETIC FIELDS AND PLASMAS

John M. Wilcox^{*}
Space Sciences Laboratory
University of California
Berkeley, California

Abstract

A few recent observations of interplanetary fields and plasmas are discussed, including the evolution over several years of the longitudinal sector pattern, the corotating filamentary structure that exists within the sectors, guiding of solar cosmic rays along such magnetic filaments, a field-aligned thermal anisotropy of the plasma, and a small component of corotating plasma velocity observed at 1 A.U. The solar wind plasma streaming past spacecraft near 1 A.U. contains a large amount of information about the detailed structure of the sun.

Introduction

The use of satellites and space probes in the last few years to make in situ observations of interplanetary magnetic fields and plasmas has produced significant new information about the extended solar corona. Hydrodynamic expansion of the corona with a concomitant extension of the solar magnetic field was discussed theoretically by E.N. Parker (1963), and verified in 1962 by the Mariner 2 spacecraft on its flight to Venus. The velocity of the expanding solar plasma (solar wind) is approximately radial with a magnitude near 1 A.U. of 350-400 km/sec in quiet times, increasing to 600-700 km/sec in disturbed intervals. The flux is about 10^9 ions/cm²/sec with the principal positive ionic component being protons with an energy of

^{*}This paper was prepared while the author was a guest at the Division of Plasma Physics, The Royal Institute of Technology, Stockholm, Sweden.

about 1 kev. A varying admixture of alpha particles is present with the average concentration about 5%.

The combination of radial plasma velocity and solar rotation stretches the interplanetary magnetic field into an Archimedes spiral making an angle near the earth of about 45° with the earth-sun direction. The field near the earth is approximately parallel to the ecliptic, and its average magnitude is about 6γ (6×10^{-5} gauss), with a range from 2γ to about 40γ , the larger values usually occurring during flare-associated disturbances.

Evolution of Sector Structure

This review of new observations will begin with a large-scale property of the interplanetary medium, and then proceed to smaller-scale structures. In accord with the purpose of this symposium only a few recent observations are discussed; a complete survey is not attempted (for a recent review see Ness, 1967). An unexpected property of the interplanetary magnetic field is shown in Figure 1, which gives the predominant polarity (toward or away from the sun) of the field observed by IMP-1 during the winter of 1963-4. For several consecutive days the field polarity remains unidirectional. The sector pattern thus defined corotates with the sun, i.e. the pattern tends to repeat itself every 27 days. Considerable evidence (Wilcox and Ness, 1965) suggests that each sector so defined was a coherent entity, with plasma velocity and field magnitude reaching maxima in the preceding portion and declining in the following portion. Observations from Mariner 2 had previously shown a pattern of recurring maxima in the solar wind velocity (see Figure 2); the field at that time was divided into two sectors per solar rotation. It should be emphasized that it is the pattern of field and plasma structures that tends to corotate with the sun; the actual motion of the plasma is approximately in the radial direction.

The evolution of the interplanetary sector pattern during several years is shown in Figure 3. The Mariner 2 and IMP-1 patterns previously mentioned can be seen, as well as observations by several later spacecraft. Near the end of 1964 IMP-2 observed almost the same pattern as that of IMP-1, and the

interpolation indicated in Figure 3 is based on this fact, plus the observed sequences of recurring geomagnetic activity. It is interesting that independent cosmic ray observations by the Vela satellites (Asbridge et al., 1967) in the middle of 1964 also led to the conclusion that the IMP-1 sector pattern was essentially unchanged at that time.

The sector pattern shown in Figure 3 appears to be dominated by the old sunspot cycle up to the end of 1964 and the beginning of 1965, and by the new cycle thereafter. Characteristics of the old cycle pattern include a quasi-stationary structure for at least one year, and a recurrence interval of 27 days. Comparison of this pattern with the direction of photospheric magnetic fields has suggested that the average heliographic latitude of the interplanetary field observed near the earth was about 15° N (Wilcox and Ness, 1967). This is presumably related to the overall predominance of northern hemispheric solar activity at this time. Characteristics of the new cycle sector pattern include a more rapid evolution with time, and a recurrence interval of about 28 days. This probably indicates a source at a heliographic latitude even higher than discussed above, which might be related to the appearance of new cycle activity at higher heliographic latitudes. Although the evolution with time is more rapid it is interesting that so far at least during the increase of solar activity the sector property has persisted, i.e. for several consecutive days the field polarity is unidirectional.

The significance of the observed interplanetary sector structure as a possible indicator of a fundamental large scale solar organization cannot yet be evaluated. It seems possible that although individual photospheric field elements at various latitudes respond to the differential rotation as would be expected (and as they have been observed to do by Wilcox and Ness, 1966) an underlying pattern of the appearance of photospheric magnetic regions exists for at least several years and is related to the interplanetary pattern shown in Figure 3. A related possibility has been suggested by Dodson-Prince and Hedeman (1967) from a study of centers of activity; they also

suggest that the tendency for active regions to develop on opposite sides of the sun approximately 180° away may be significant.

Solar Cosmic Rays

Several spacecraft observations of energetic particles have been interpreted in relation to the interplanetary magnetic fields. Observations shown in Figure 4 by J.A.Simpson and colleagues on IMP-1 showed that a recurring stream of protons of about 1 Mev energy were contained within one of the sectors shown in Figure 1. The proton intensity followed the usual sector structure of a maximum in the preceding portion of the sector and a decline in the following portion. Understanding the physical processes which have populated this one sector with an appreciable intensity of recurring energetic protons is surely one of the most challenging problems for solar physics.

Our knowledge of the so-called solar cosmic rays has been considerably increased by the elegant experiments of McCracken and colleagues on Pioneers 6 and 7 in 1966. Directional properties of the cosmic radiation have been investigated utilizing a detector that rotates with the spinning spacecraft, whose axis is perpendicular to the ecliptic. The detector responds primarily to particles whose motion is approximately parallel to the ecliptic. The first particles to reach the spacecraft from a solar flare are often very much guided along the interplanetary field lines, so that the observed distribution is quite anisotropic, as shown in Figure 5, which shows the intensity of cosmic rays in the energy interval 7.5-45 Mev observed after three flares. If the flare position is near the middle of the western hemisphere of the visible disk the particles tend to have a rapid sun-earth transit. If the flare is in the eastern hemisphere the particles tend to arrive after a considerably longer delay. McCracken et al. (1967) interpret this as being caused by longitudinal diffusion of the flare particles close to the sun, until they reach the magnetic lines that connect to the spacecraft and propagate rapidly along them. The

mean free path for scattering in the extended interplanetary medium is estimated at 1 A.U. by McCracken et al. (1967), and they suggest that earlier discussions of diffusion in this medium may need to be reexamined.

The guiding of solar cosmic rays by the interplanetary magnetic field has been demonstrated by McCracken and Ness (1966), as shown in Figure 6, which compares Pioneer 6 observations of the field direction with the direction of cosmic ray anisotropy. The field direction observed during four hours is shown as the continuous line, while the superposed arrows indicate the direction of cosmic ray anisotropy (the direction from which the maximum flux is incident on the detector). The guiding of the cosmic rays around several sharp bends in the field is obvious. It is often observed that when the field direction has an abrupt change, the cosmic ray flux may abruptly increase or decrease. This leads to the concept of discrete filaments of magnetic flux that extend from regions very close to the sun out to 1 A.U. (and beyond). Simultaneous observations from two spacecraft at different longitudes by Ness (1966) have shown that these filaments corotate with the sun in the same way as do the sectors previously discussed. The cross section of these filaments is typically in the range of $0.6-5 \times 10^6$ km. Thus at least at times there may be a detailed mapping of small-scale features close to the sun onto a sphere of radius 1 A.U. The study of the sun through observations of interplanetary fields and plasmas by spacecraft at 1 A.U. can perhaps be compared with a field-emission microscope, in which the structure of field-induced emission from a microscopic point is magnified onto a large concentric observing sphere.

Solar Wind Plasma

Recent observations in the Vela satellite program by the Los Alamos group have yielded important new information about the solar wind plasma. These satellites are in circular orbits about the earth at a distance of 18 earth radii, and spend about

one third of each orbit outside the magnetosphere and magnetosheath. A hemispherical plate electrostatic analyser makes detailed measurements of the incident charged particle flux. Figure 7 shows a typical spectrum and angular distribution. The large peak in the spectrum is the almost monoenergetic stream of protons with energy of slightly less than 1 kev. The small peak at the right is attributed to alpha particles having the same streaming velocity as the protons and therefore twice the energy per unit charge. The angular distribution shows that the particles are coming not quite from the sun but rather from a few degrees east of it. Since the peaks in Figure 7 have a finite width it is clear that in addition to the streaming energy of the plasma there exists a random energy, which is often described in terms of a "temperature", whose value has ranged from about 5×10^3 °K to a few times 10^5 °K, with a normal proton temperature of a few times 10^4 °K (Strong *et al.*, 1966). A complete measurement of flux as a function of energy and angle is performed in about four minutes, and a typical result is presented in Figure 8. Contours of observed particle flux are shown as a function of two velocities; the abscissa is the radial velocity V_{\parallel} from the sun and the ordinate is a velocity perpendicular to both V_{\parallel} and to the spacecraft spin axis, which is tipped by 55° to the ecliptic. The arrow shows the direction of the interplanetary magnetic field simultaneously measured on the near-by IMP-3 satellite.

The contours in Figure 8 depart from isotropy in two ways. First, the temperature parallel to the field is considerably larger than the transverse temperature, the ratio being about 3 in Figure 8, which is a typical value. Second, the temperature (9.2×10^4 °K) along the field in the direction away from the sun is larger than in the field direction toward the sun (this is observed to be true independent of whether the polarity of the field lines is toward or away from the sun). Thus the solar wind protons are transporting heat away from the sun at a rate which is estimated at about 10^{-5} ergs/cm²/sec. A similar heat transport by electrons would be expected to be several orders of magnitude larger.

The persistence of the alignment between the plasma anisotropy direction and the field direction during a period of six hours is shown in Figure 9. The abrupt change in direction at 1600 UT probably represents the appearance of an interplanetary filament of the sort discussed previously in connection with the cosmic ray observations of McCracken and Ness (1966). It is worth noting that during the passage of this filament past the satellite there was no significant change in any of the usual plasma parameters (mean velocity, density, temperature and alpha/proton density ratio). Only the orientation of the anisotropic temperature distribution and the field direction changed during the passage of this filament (Hundhausen et al., 1967b).

Solar Wind Azimuthal Velocity

The solar wind angular distribution in Figure 7 shows that the solar wind was coming from a direction a few degrees east of the sun. Individual observations show longitudinal deviations from radial plasma flow over a range of about $\pm 10^\circ$, but the average longitudinal plasma velocity (in the direction of corotation with the sun) is observed to be about 10 km/sec (Strong et al., 1967). This is consistent with the analysis by Brandt (1967a) of the orientation of ionized cometary tails. Such values for the solar wind longitudinal plasma velocity at 1 A.U. suggest that corotation of the extended coronal plasma (this must be clearly distinguished from the corotation of magnetic patterns previously discussed in this paper) extends to greater distances than had previously been considered. Dicke (1964) has shown that the loss of angular momentum by the sun to the solar wind can be computed on the basis of rigid corotation out to a radius at which the Alfvén velocity based on the radial component of the field is equal to the streaming velocity. This is a formal statement; it does not mean that rigid corotation actually exists to this distance. Dicke obtained a typical value of 35 solar radii for this distance, which is consistent with estimates by other authors (Pneuman, 1966; Weber and Davis, 1967; Modisette, 1967; Brandt, 1967b). Brandt (1966) has shown

that the angular momentum loss in the solar wind could be important in the structure and evolution of the sun.

Summary

In summary, we now have a picture of the streaming solar wind at 1 A.U. carrying with it much detailed information about the solar structure. The interplanetary magnetic field is of crucial importance even though its energy density is about two orders of magnitude less than the streaming energy density of the plasma. The interplanetary sector structure is evident in the polarity patterns of the field. Thermal anisotropies in the plasma are field aligned. Cosmic rays from localized regions of the solar atmosphere are guided to 1 A.U. (and beyond) by magnetic filaments, whose pattern corotates with the sun. The plasma velocity at 1 A.U. has a small component in the direction of corotation, leading to important consequences for the extent of corotation near the sun, the loss of angular momentum, and the structure and evolution of the sun.

Acknowledgement

This research was supported in part by the Office of Naval Research under contract Nonr-3656(26), and by the National Aeronautics and Space Administration under grant NsG 243-62.

Figure Captions

- Figure 1 Longitudinal sector structure in the interplanetary medium observed by IMP-1 in 1963-4 (Wilcox and Ness, 1965).
- Figure 2 Solar wind plasma velocity and proton number density observed by Mariner 2 in 1962; plotted on a calendar of Bartels 27-day solar rotations to show recurrence properties (Neugebauer and Snyder, 1966).
- Figure 3 Evolution of the interplanetary sector structure from 1962 to 1966, overlayed on a 27-day calendar of geomagnetic activity figure C9. Light shading is field away from sun, dark shading is toward, and cross-hatching is occasional periods of mixed polarity (Ness and Wilcox, 1967).
- Figure 4 Recurrent streams of 1 Mev protons observed by J.A. Simpson on IMP-1 tend to be contained within a single sector of the structure shown in Figure 1. Three 27-day solar rotations are shown (Wilcox and Ness, 1965).
- Figure 5 Onset characteristics of three flare effects in quadrants looking toward the sun and away for energy range 7.5-45 Mev, observed on Pioneers 6 and 7 (McCracken, et al., 1967).
- Figure 6 Comparison of direction of interplanetary magnetic field and direction of arrival of maximum cosmic ray flux (McCracken and Ness, 1966).
- Figure 7 Typical Vela 3 spectrum (counts versus energy per unit charge in a fixed direction) and the associated angular distribution (counts versus direction at a fixed energy per unit charge). The direction away from the sun is labeled 180° , and the peak is a few degrees east of this (Hundhausen, et al., 1967a).

Figure 8 Typical Vela 3 contour map of proton velocity distribution in the radial direction from the sun (abscissa) and in a normal direction (ordinate). The arrow is the field direction simultaneously measured on the nearby IMP-3 satellite (Hundhausen et al., 1967b).

Figure 9 The magnetic field direction measured on IMP-3 and the direction of maximum plasma thermal anisotropy measured on Vela 3 (Hundhausen et al., 1967b).

References

- Asbridge, J.R., S.J.Bame, H.E.Felthausen and J.T.Gosling, Cosmic ray modulations at 18 earth radii, Trans.Amer.Geophys.Union 48, 172 (1967).
- Brandt, J.C., Consequences of the torque exerted on the sun by the solar wind, Ap.J., 144, 1221 (1966).
- Brandt, J.C., Interplanetary gas.XIII. Gross plasma velocities from the orientation of ionic comet tails, Ap.J., 147,201 (1967a).
- Brandt, J.C., Interplanetary gas. XIV. On the extent of effective corotation, Ap.J., 148, 905 (1967b).
- McCracken, K.G. and N.F.Ness, Collimation of cosmic rays by the interplanetary magnetic field, J.Geophys.Res., 71, 3315 (1966).
- McCracken, K.G., U.R.Rao and R.P.Bukata, Cosmic ray propagation processes, 1: A study of the cosmic ray flare effect, Rept. DASS-67-1, Southwest Center for Advanced Studies, (1967).
- Dicke, R.H., The sun's rotation and relativity, Nature, 202, 432, (1964).
- Dodson-Prince, H. and E.R.Hedeman, History and morphology of solar activity - 1964-1965, IQSY/COSPAR Symposium, London, July (1967).
- Hundhausen, A.J., J.R.Asbridge, S.J.Bame, H.E.Gilbert and I.B. Strong, Vela 3 satellite observations of solar wind ions: a preliminary report, J.Geophys.Res.72, 81 (1967a).
- Hundhausen, A.J., S.J.Bame and N.F.Ness, Solar wind thermal anisotropies: Vela 3 and IMP 3, J.Geophys.Res.,72, to appear (1967b).

- Modisette, J.L., Solar wind induced torque on the sun, J.Geophys. Res., 72, 1521 (1967).
- Ness, N.F., Simultaneous measurements of the interplanetary magnetic field, J.Geophys.Res., 71, 3319 (1966).
- Ness, N.F., Direct measurements of interplanetary magnetic field and plasma, IQSY/COSPAR Symposium, London, July (1967).
- Ness, N.F., and J.M.Wilcox, Interplanetary sector structure, 1962-1966, Solar Physics, to appear (1967).
- Neugebauer, M. and C.W.Snyder, Mariner 2 observations of the solar wind, 1, Average properties, J.Geophys.Res., 71, 4469 (1966).
- Parker, E.N., Interplanetary Dynamical Processes, Interscience Publishers, New York, 1963.
- Pneuman, G.W., Rotation of the solar corona, Ap.J., 145, 800 (1966).
- Strong, I.B., J.R.Asbridge, S.J.Bame, H.H.Heckman, and A.J.Hundhausen, Measurements of proton temperatures in the solar wind, Phys.Rev.Letters, 16, 631 (1966).
- Strong, I.B., J.R.Asbridge, S.J.Bame and A.J.Hundhausen, Long term average nonradial flow of the solar wind, Trans.Amer. Geophys.Union, 48, 182 (1967).
- Weber, E.J. and L.Davis, Jr., Angular momentum of the solar wind, Ap.J., 148, 217 (1967).
- Wilcox, J.M. and N.F.Ness, Quasi-stationary corotating structure in the interplanetary medium, J.Geophys.Res., 70, 5793 (1965).
- Wilcox, J.M. and N.F.Ness, Extension of the photospheric magnetic field into interplanetary space, Ap.J., 143, 23 (1966).
- Wilcox, J.M. and N.F.Ness, Solar source of the interplanetary sector structure, Solar Physics, 1, 437 (1967).

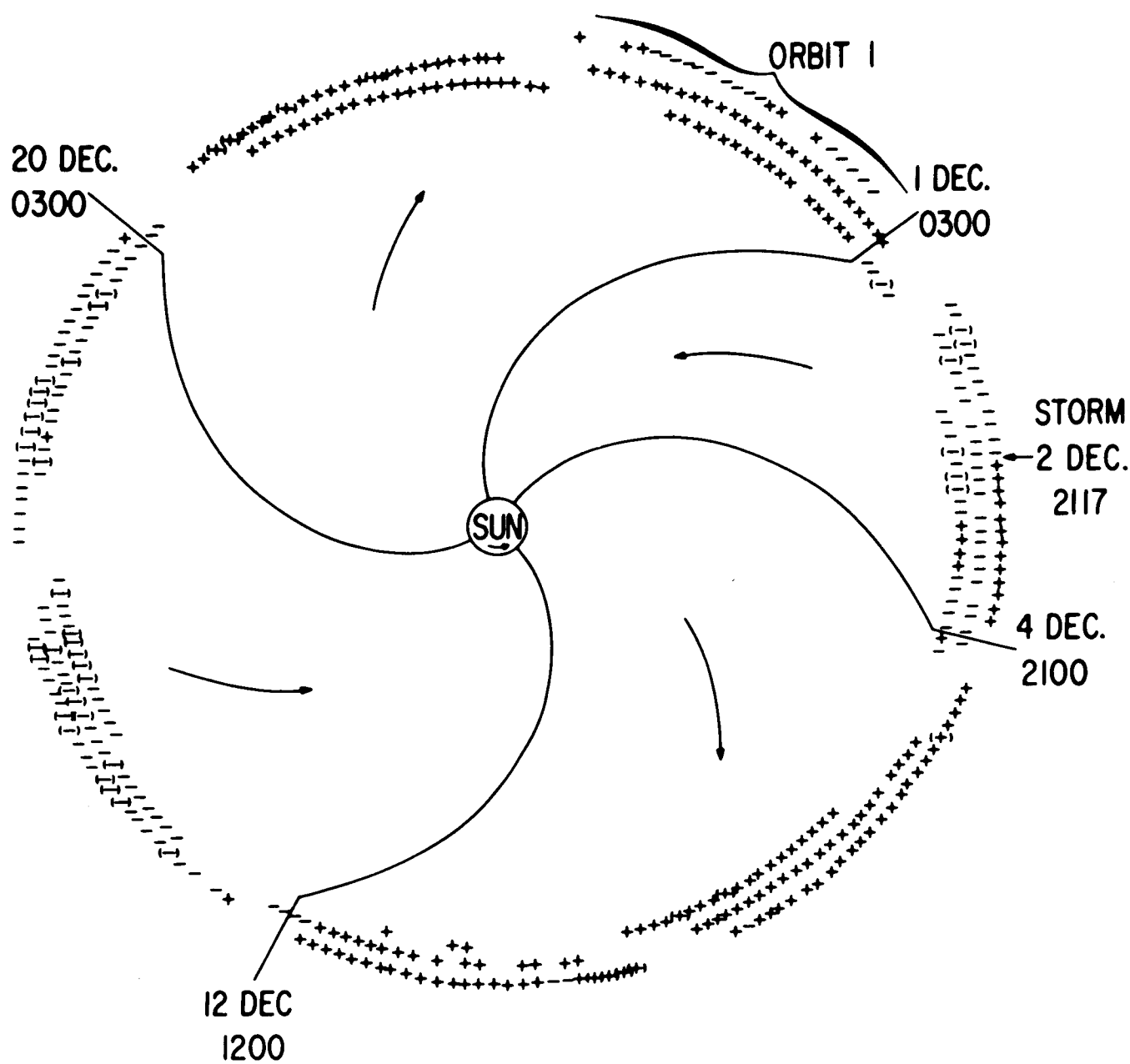


Figure 1

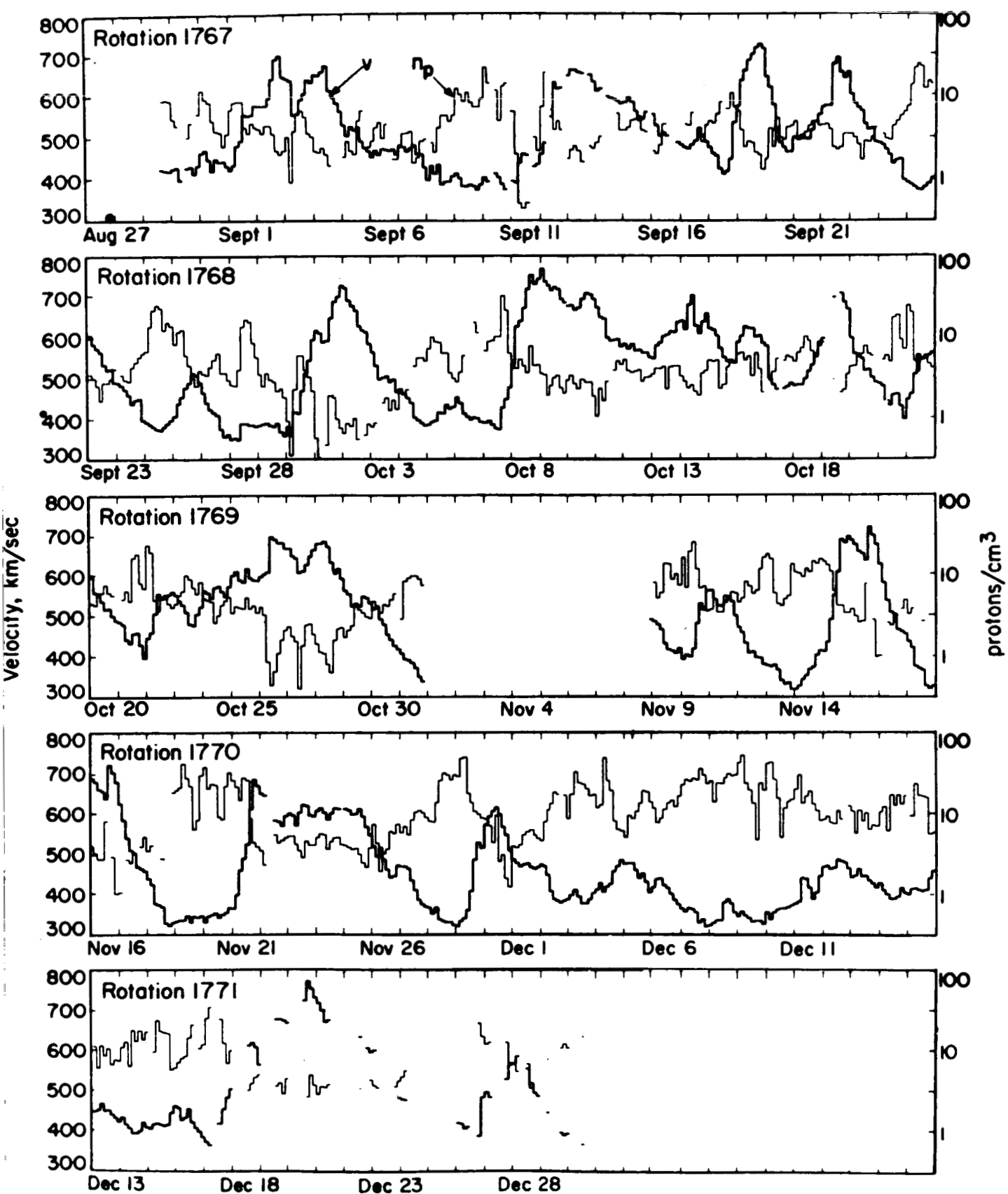


Figure 2

R	Rot-Nr.	1st day	C9
665	532	19	J23
677	643	62	F19
665	332	62	M18
655	433	1762	A14
322	454	63	M11
333	543	64	J7
222	222	65	J4
111	124	66	J31
135	544	67	A27
444	223	68	S23
333	221	69	O20
531	213	1770	N16
213	211	71	O13
123	211	19	J9
431	222	63	F5
232	211	63	M4
224	444	1775	M31
122	444	76	A27
223	225	77	M24
122	221	78	J20
122	244	79	J17
123	422	1780	A13
236	552	81	S9
233	433	82	O6
321	112	83	N2
222	221	84	N29
111	122	1785	O26
112	111	19	J22
133	321	64	F18
212	211	64	M16
111	211	1789	A12
112	221	1790	M9
112	221	91	J5
111	111	92	J2
111	112	93	J29
111	111	94	A25
111	111	95	S21
111	111	96	O18
112	111	97	N14
112	222	1798	O17
211	122	19	J7
122	211	65	F3
121	112	65	M2
111	112	1802	M29
111	111	03	A25
421	132	04	M22
211	221	05	J18
111	111	06	J15
111	111	07	A11
221	111	08	S7
411	111	09	O4
213	311	1810	O31
111	111	11	N27
143	211	12	D24
432	212	19	J20
234	321	66	F16
244	224	66	M15
223	353	1816	A17
124	355	17	M8
433	222	18	J4
445	434	19	J1
554	213	1820	J28
665	333	21	A24
653	343	22	S20
564	323	23	O17
545	553	24	N13
776	335	25	D10

} MARINER 2

} IMP 1

} IMP 2

} MARINER 4

} IMP 3

Figure 3

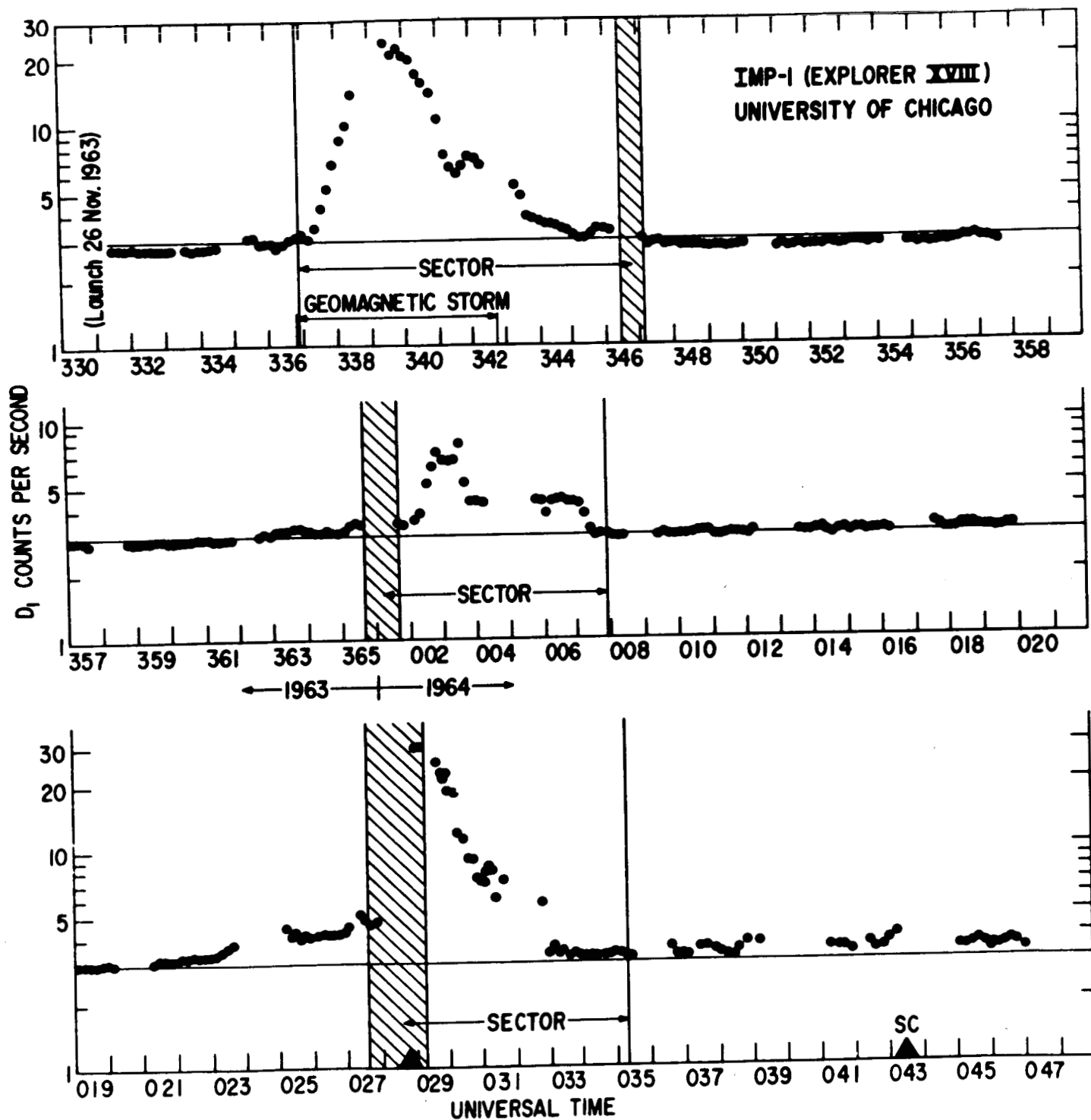


Figure 4

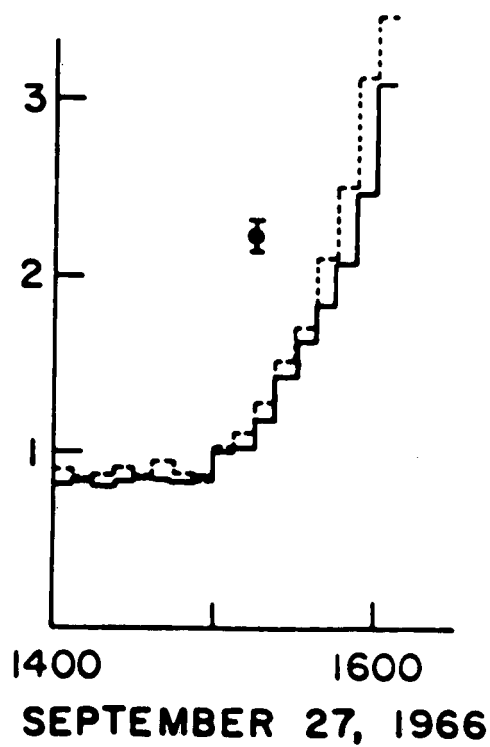
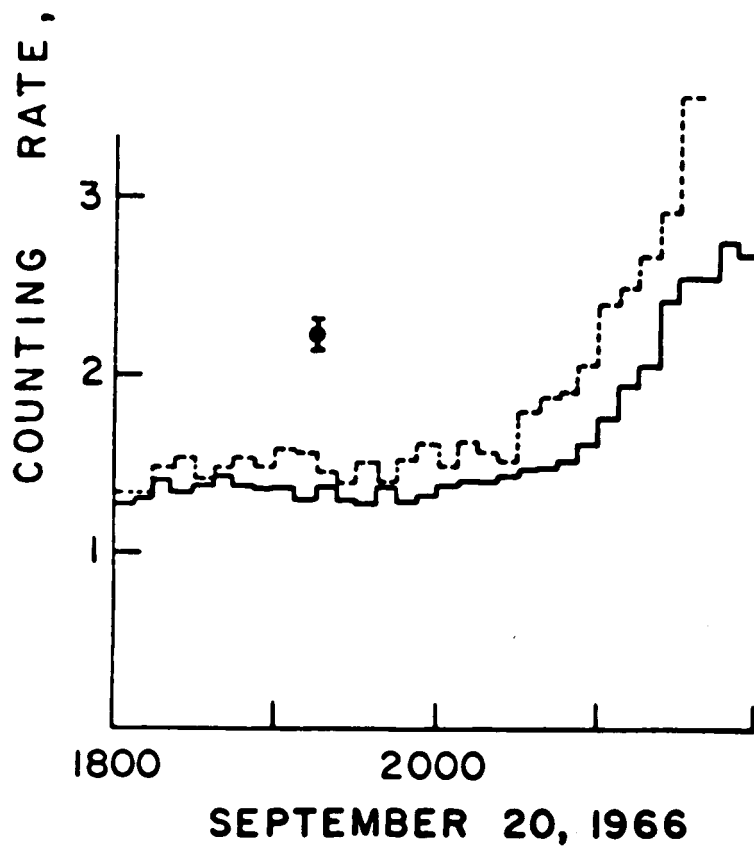
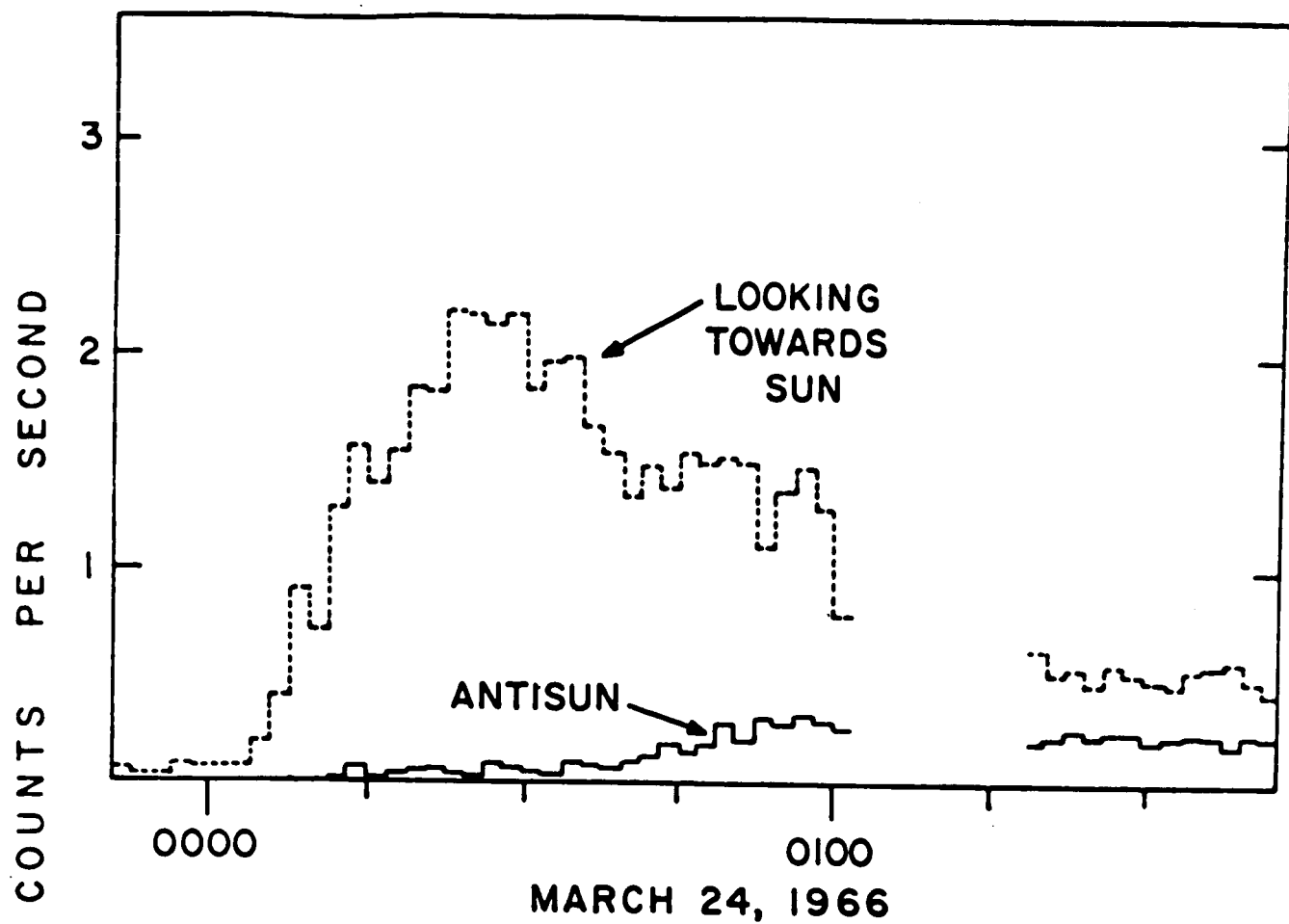


Figure 5

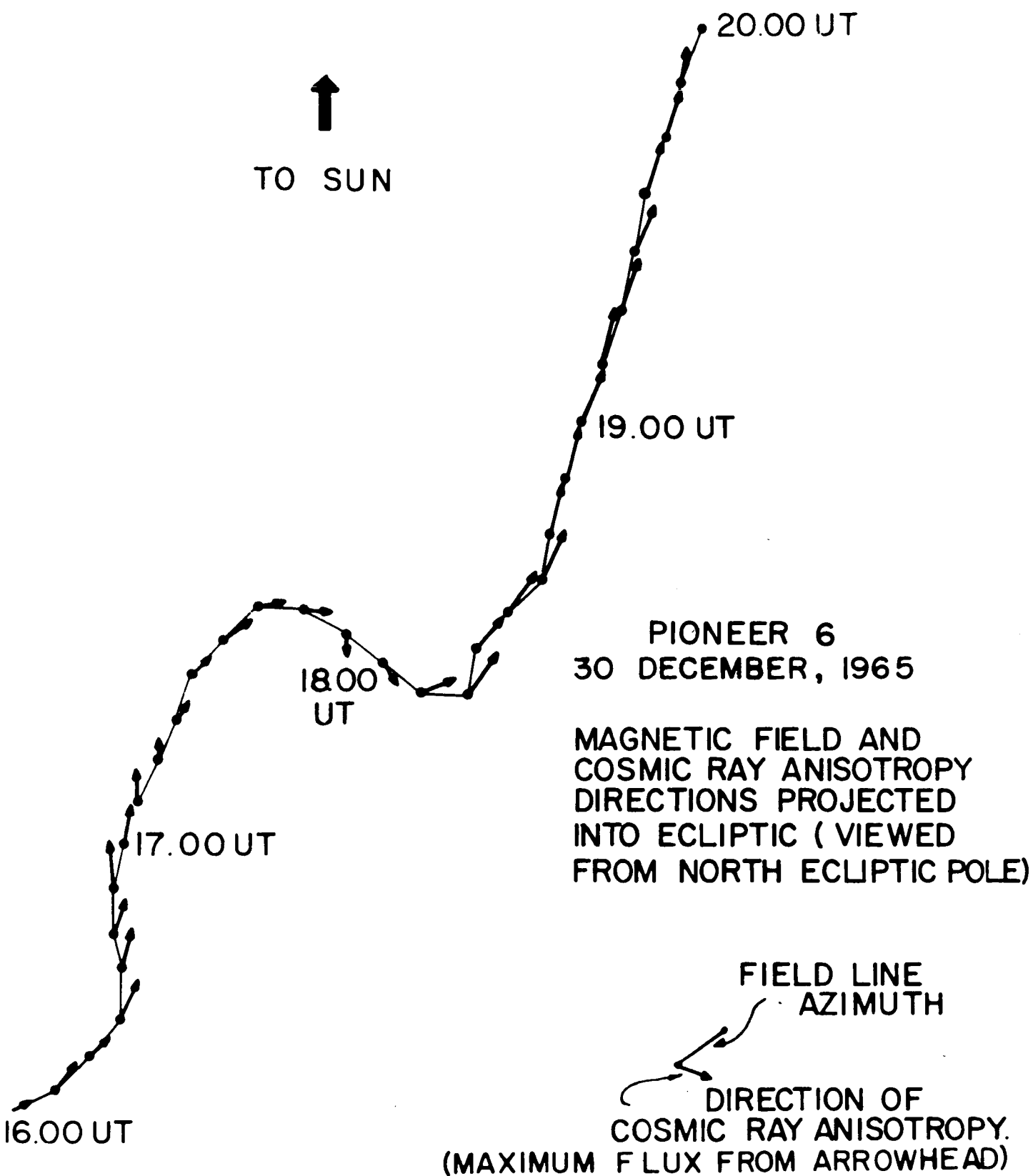


Figure 6

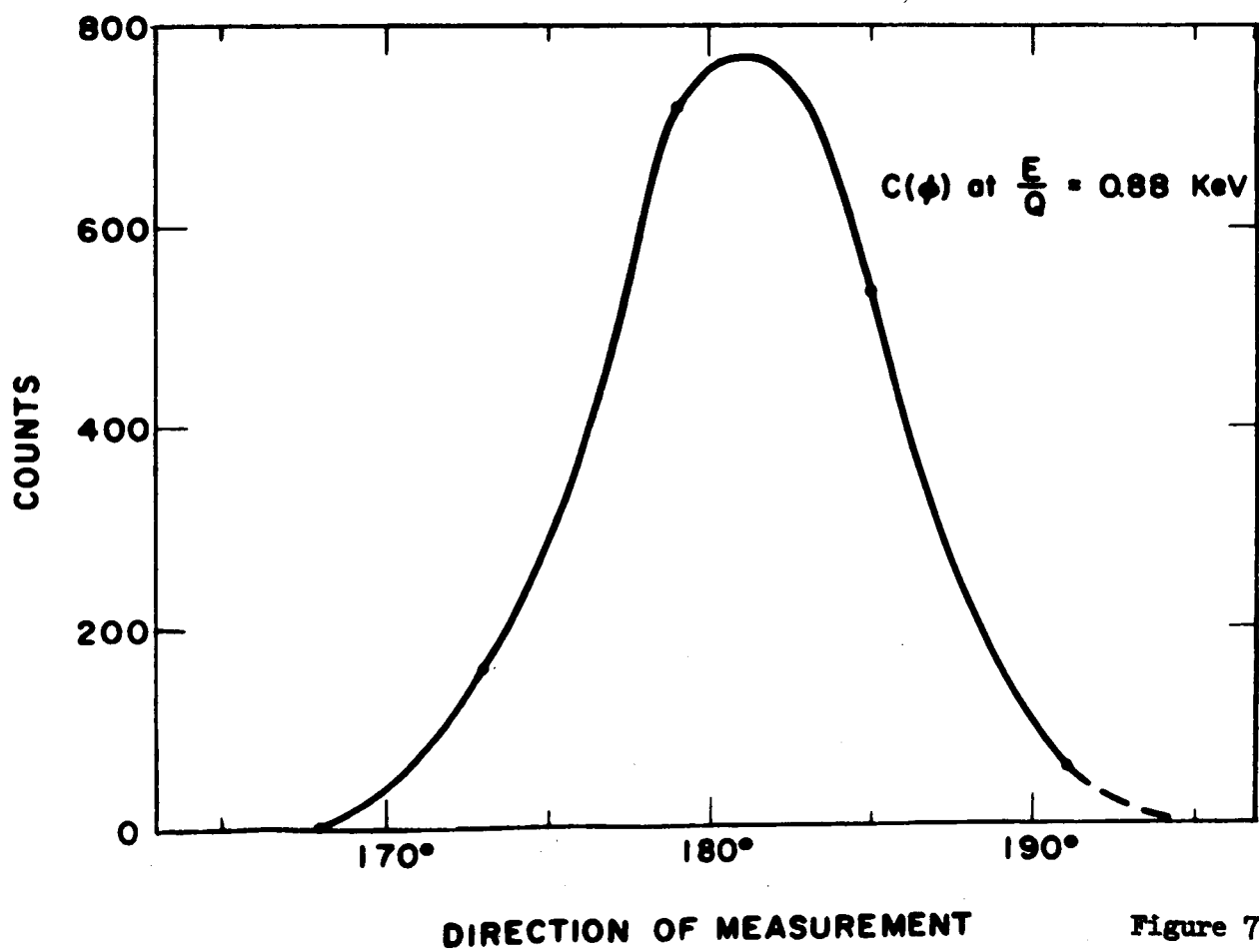
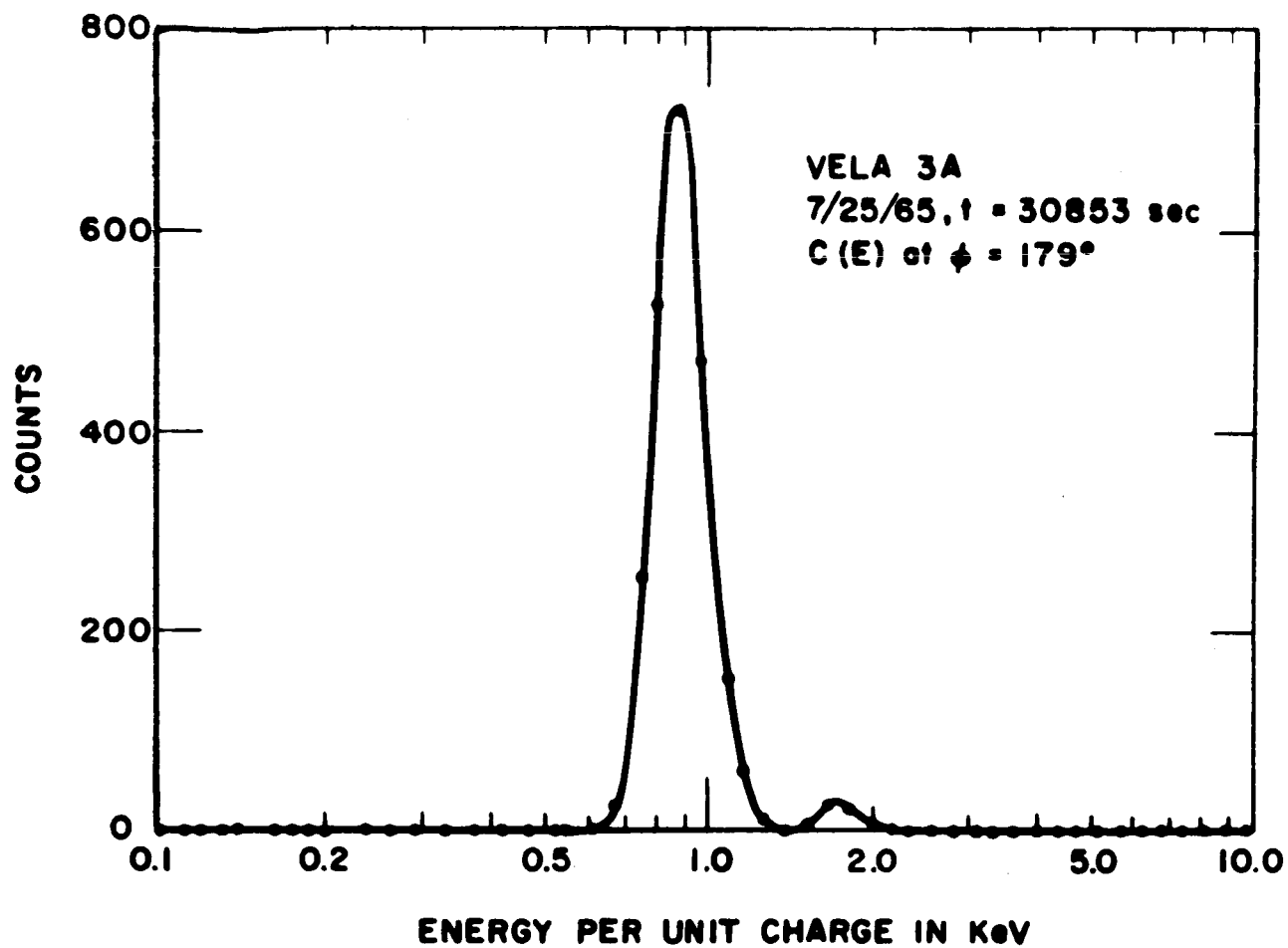
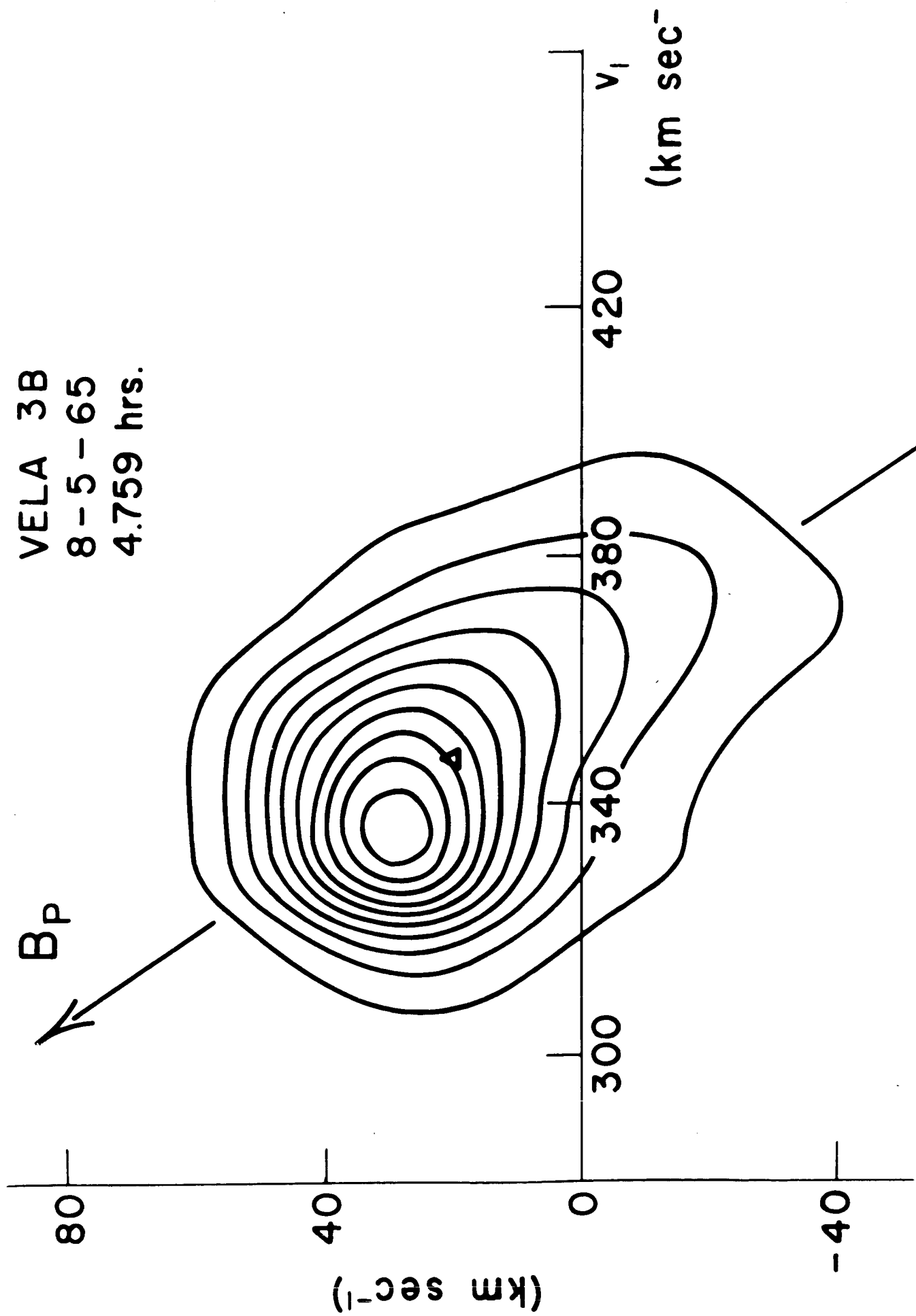
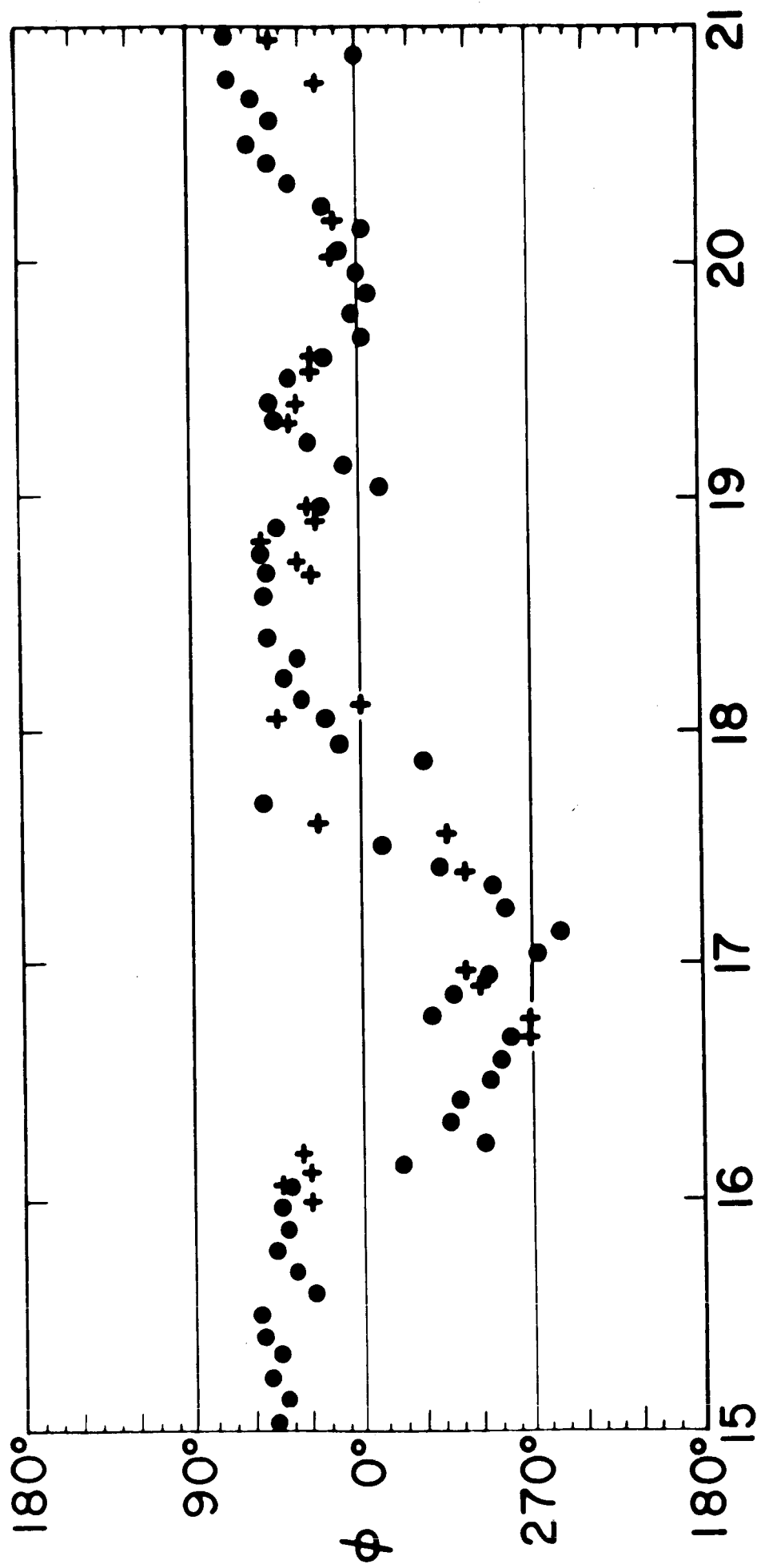


Figure 7

VELA 3B
8-5-65
4.759 hrs.



• IMP-3 MAGNETIC FIELD DIRECTION
+ VELA 3 ANISOTROPY DIRECTION



UNIVERSAL TIME IN HOURS

UNCLASSIFIED

Security Classification

DOCUMENT CONTROL DATA - R&D

(Security classification of title, body of abstract, and indexing annotation must be entered when the overall report is classified)

1. ORIGINATING ACTIVITY (Corporate author)

Space Sciences Laboratory
University of California
Berkeley, California 94720

2a. REPORT SECURITY CLASSIFICATION
UNCLASSIFIED

2b. GROUP

3. REPORT TITLE

SOLAR AND INTERPLANETARY MAGNETIC FIELDS AND PLASMAS

4. DESCRIPTIVE NOTES (Type of report and inclusive dates)

Technical Report

5. AUTHOR(S) (Last name, first name, initial)

Wilcox, John M.

6. REPORT DATE

September 20, 1967

7a. TOTAL NO. OF PAGES

22

7b. NO. OF REFS

23

8a. CONTRACT OR GRANT NO.

Nonr-3656(26)

b. PROJECT NO.

NR 021 101

c.

d.

9a. ORIGINATOR'S REPORT NUMBER(S)

Series No. 8, Issue No. 70

9b. OTHER REPORT NO(S) (Any other numbers that may be assigned this report)

10. AVAILABILITY/LIMITATION NOTICES

Qualified requesters may obtain copies of this report from DDC.

11. SUPPLEMENTARY NOTES

12. SPONSORING MILITARY ACTIVITY

Nuclear Physics Branch
Office of Naval Research
Washington, D. C. 20360

13. ABSTRACT

A few recent observations of interplanetary fields and plasmas are discussed, including the evolution over several years of the longitudinal sector pattern, the corotating filamentary structure that exists within the sectors, guiding of solar cosmic rays along such magnetic filaments, a field-aligned thermal anisotropy of the plasma, and a small component of corotating plasma velocity observed at 1 A.U. The solar wind plasma streaming past spacecraft near 1 A.U. contains a large amount of information about the detailed structure of the sun. (U)

14. KEY WORDS	LINK A		LINK B		LINK C	
	ROLE	WT	ROLE	WT	ROLE	WT
Solar wind						
Interplanetary magnetic field						
Solar cosmic rays						

INSTRUCTIONS

1. **ORIGINATING ACTIVITY:** Enter the name and address of the contractor, subcontractor, grantee, Department of Defense activity or other organization (*corporate author*) issuing the report.

2a. **REPORT SECURITY CLASSIFICATION:** Enter the overall security classification of the report. Indicate whether "Restricted Data" is included. Marking is to be in accordance with appropriate security regulations.

2b. **GROUP:** Automatic downgrading is specified in DoD Directive 5200.10 and Armed Forces Industrial Manual. Enter the group number. Also, when applicable, show that optional markings have been used for Group 3 and Group 4 as authorized.

3. **REPORT TITLE:** Enter the complete report title in all capital letters. Titles in all cases should be unclassified. If a meaningful title cannot be selected without classification, show title classification in all capitals in parenthesis immediately following the title.

4. **DESCRIPTIVE NOTES:** If appropriate, enter the type of report, e.g., interim, progress, summary, annual, or final. Give the inclusive dates when a specific reporting period is covered.

5. **AUTHOR(S):** Enter the name(s) of author(s) as shown on or in the report. Enter last name, first name, middle initial. If military, show rank and branch of service. The name of the principal author is an absolute minimum requirement.

6. **REPORT DATE:** Enter the date of the report as day, month, year, or month, year. If more than one date appears on the report, use date of publication.

7a. **TOTAL NUMBER OF PAGES:** The total page count should follow normal pagination procedures, i.e., enter the number of pages containing information.

7b. **NUMBER OF REFERENCES:** Enter the total number of references cited in the report.

8a. **CONTRACT OR GRANT NUMBER:** If appropriate, enter the applicable number of the contract or grant under which the report was written.

8b, 8c, & 8d. **PROJECT NUMBER:** Enter the appropriate military department identification, such as project number, subproject number, system numbers, task number, etc.

9a. **ORIGINATOR'S REPORT NUMBER(S):** Enter the official report number by which the document will be identified and controlled by the originating activity. This number must be unique to this report.

9b. **OTHER REPORT NUMBER(S):** If the report has been assigned any other report numbers (*either by the originator or by the sponsor*), also enter this number(s).

10. **AVAILABILITY/LIMITATION NOTICES:** Enter any limitations on further dissemination of the report, other than those

imposed by security classification, using standard statements such as:

- (1) "Qualified requesters may obtain copies of this report from DDC."
- (2) "Foreign announcement and dissemination of this report by DDC is not authorized."
- (3) "U. S. Government agencies may obtain copies of this report directly from DDC. Other qualified DDC users shall request through _____."
- (4) "U. S. military agencies may obtain copies of this report directly from DDC. Other qualified users shall request through _____."
- (5) "All distribution of this report is controlled. Qualified DDC users shall request through _____."

If the report has been furnished to the Office of Technical Services, Department of Commerce, for sale to the public, indicate this fact and enter the price, if known.

11. **SUPPLEMENTARY NOTES:** Use for additional explanatory notes.

12. **SPONSORING MILITARY ACTIVITY:** Enter the name of the departmental project office or laboratory sponsoring (*paying for*) the research and development. Include address.

13. **ABSTRACT:** Enter an abstract giving a brief and factual summary of the document indicative of the report, even though it may also appear elsewhere in the body of the technical report. If additional space is required, a continuation sheet shall be attached.

It is highly desirable that the abstract of classified report be unclassified. Each paragraph of the abstract shall end with an indication of the military security classification of the information in the paragraph, represented as (TS), (S), (C), or (U).

There is no limitation on the length of the abstract. However, the suggested length is from 150 to 225 words.

14. **KEY WORDS:** Key words are technically meaningful terms or short phrases that characterize a report and may be used as index entries for cataloging the report. Key words must be selected so that no security classification is required. Identifiers, such as equipment model designation, trade name, militia project code name, geographic location, may be used as key words but will be followed by an indication of technical context. The assignment of links, roles, and weights is optional.