

1up

**NASA TECHNICAL  
MEMORANDUM**

NASA TM X-71534

NASA TM X-71534

(NASA-TM-X-71534) SHOCK TUBE MEASUREMENTS  
OF SPECIFIC REACTION RATES IN BRANCHED  
CHAIN CH<sub>4</sub>-CO-O<sub>2</sub> SYSTEM (NASA) 21 p HC  
\$4.25

CSSL 07D

N74-19774

G3/06

Unclas  
34369

**SHOCK TUBE MEASUREMENTS OF SPECIFIC REACTION  
RATES IN THE BRANCHED CHAIN CH<sub>4</sub>-CO-O<sub>2</sub> SYSTEM**

by T. A. Brabbs and R. S. Brokaw  
Lewis Research Center  
Cleveland, Ohio

TECHNICAL PAPER proposed for presentation at  
Fifteenth International Symposium on Combustion  
Tokyo, Japan, August 25-31, 1974



1

## SHOCK TUBE MEASUREMENTS OF SPECIFIC REACTION RATES IN THE BRANCHED CHAIN $\text{CH}_4\text{-CO-O}_2$ SYSTEM

T. A. Brabbs and R. S. Brokaw

Lewis Research Center  
National Aeronautics and Space Administration  
Cleveland, Ohio

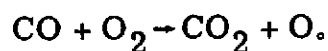
### ABSTRACT

Rate constants of two elementary bimolecular reactions involved in the oxidation of methane have been determined by monitoring the exponential growth of CO flame band emission behind incident shocks in three suitably chosen gas mixtures. Results are as follows:  
 $\text{O} + \text{CH}_4 \rightarrow \text{CH}_3 + \text{OH}$ ,  $k_7 = 1.9 \times 10^{14} \exp(-5900/T) \text{ cm}^3 \text{ mole}^{-1} \text{ sec}^{-1}$   
(1300 - 2000K) and  $\text{CH}_3 + \text{O}_2 \rightarrow \text{CH}_3\text{O} + \text{O}$ ,  $k_{10} = 2.4 \times 10^{13} \exp(-14500/T)$   
(1200 - 1800K) assuming  $\text{CH}_3\text{O} + \text{M} \rightarrow \text{CH}_2\text{O} + \text{H} + \text{M}$ . (If it is assumed that  $\text{CH}_3\text{O} + \text{CO} \rightarrow \text{CO}_2 + \text{CH}_3$ , then  $k_{10} = 5.9 \times 10^{13} \exp(-14500/T)$ .)  
The data do not support a mechanism which invokes the four center process  $\text{CH}_3 + \text{O}_2 \rightarrow \text{CH}_2\text{O} + \text{OH}$  for the reaction of methyl with oxygen.

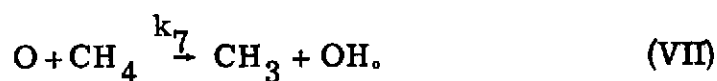
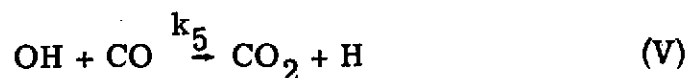
### INTRODUCTION

When a mixture containing carbon monoxide, oxygen, and a small

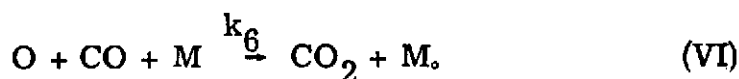
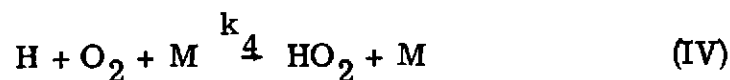
amount of methane is subject to a temperature and pressure pulse in a shock tube, small concentrations of atoms and free radicals are first formed by processes such as



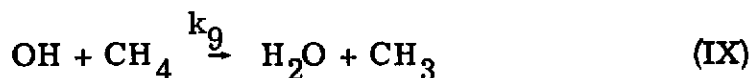
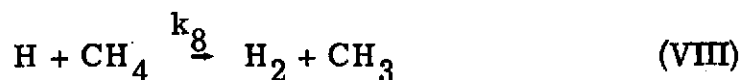
These atom and radical concentrations may then grow exponentially via the branched chain scheme



Chains may be terminated by the reactions



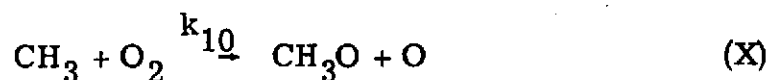
The reactions



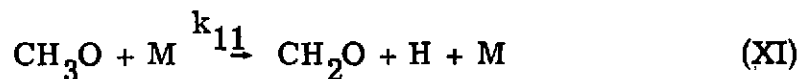
may also serve as chain terminations under circumstances where methyl radicals are unreactive. (These reactions have been numbered to be compatible with notation used in a previous study of the  $\text{H}_2 - \text{CO} - \text{O}_2$  system.<sup>1)</sup>

Theory shows<sup>2, 3</sup> that in such chain-branched systems the atom and radical concentrations increase as  $\exp \lambda t$  (except very early in the reaction). The growth constant  $\lambda$  depends on the rate constants of the elementary chemical reactions and the concentrations of stable reactants--in this case  $\text{CO}$ ,  $\text{O}_2$ , and  $\text{CH}_4$ .

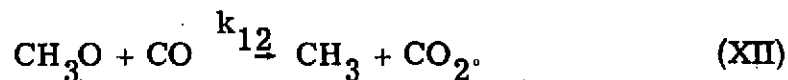
This paper reports experimental growth constants measured behind incident shocks for a range of pressures, temperatures and gas compositions. It is found that reactions (II) - (IX) do not suffice to explain the experimental results; rather, it is necessary to consider reaction of the methyl radical with oxygen. The data are consistent with reactions (II) - (IX) and with methyl reacting according to



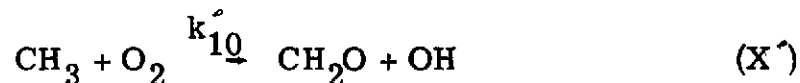
followed by either



or



The data are not consistent with the four center reaction



which has often been proposed<sup>4</sup> for the reaction of methyl radicals in combustion processes.

### EXPERIMENTAL ASPECTS

Growth constants were obtained by measuring the blue CO flame band emission behind incident shocks. The intensity of this radiation is proportional to the product of carbon monoxide and oxygen atom concentrations,<sup>5</sup> and since very little CO is consumed, the light measures the increase of oxygen atom concentration with time. Details of the shock tube and associated optical and electronic equipment have been described elsewhere.<sup>6</sup>

Gas mixtures contained small amounts of CH<sub>4</sub> with varying amounts of CO, O<sub>2</sub>, and in one mixture CO<sub>2</sub>, diluted with argon. (Carbon dioxide was added to ensure vibrational relaxation of carbon monoxide in the mixture with a large CO concentration.) Methane, oxygen, and argon were high-purity tank gases and were used without further purification. Carbon monoxide and carbon dioxide were purified as previously described.<sup>1</sup>

It has been shown<sup>6,7</sup> that boundary layer effects must be considered in analyzing data obtained behind incident shocks. Conditions behind the shocks, in the region of the experimental measurements, were obtained from a computer program<sup>8</sup> which integrates the equations of chemical change for a shocked gas accounting for the effects of boundary layer buildup; the procedure has been described in reference 7 for laminar boundary layers. In this work the boundary layer was turbulent; the maximum separation distance between shock and contact surface

was calculated according to reference 9.

Exponential growth constants were obtained from plots of the logarithm of observed light intensity versus gas time.<sup>10</sup> The relation between gas and laboratory times was obtained from the computer calculations.

### THEORETICAL CONSIDERATIONS

The analytic solution of the differential equations describing the ignition kinetics in chain-branched systems involving hydrogen, oxygen and carbon monoxide has been discussed in detail in previous publications.<sup>2, 3, 11</sup> The solution for the system of equations discussed in the introduction is quite analogous and will merely be outlined here.

To obtain the analytic solution the atom and radical concentrations are assured to be small in comparison to the concentrations of reactants so that the reactant concentrations may be considered constant and reactions between chain carriers are unimportant. In addition the temperature and pressure must be nearly constant over the time range of the experimental observations. That these assumptions were in fact satisfied was confirmed by numerical computations.<sup>8</sup>

Subject to these assumptions the chemical kinetics are described by a system of simultaneous first order linear differential equations, one for each chain carrier. The solution of these equations shows that the chain carrier concentrations grow as  $\exp \lambda t$  (except very early in the reaction). The growth constant  $\lambda$  is the positive root of a polynomial of a degree dependent on the number of chain carriers. Thus with

H, OH, O, CH<sub>3</sub>, and CH<sub>3</sub>O as chain carriers a quintic equation is obtained. Actually there is little information in the literature as to rates of reaction of the methoxy radical. We carried out numerical calculations assuming reasonable but rapid rates for reactions (XI) and (XII). (The rate constant for reaction (XI) was assumed to be  $k_{11} = 5 \times 10^{13} \exp(-10,500/T)$ , based on a reasonable preexponential factor with an activation energy set equal to the endothermicity of the reaction. The rate constant for reaction (XII) was assumed equal to the known rate for the analogous reaction (V).) The numerical calculations showed that the relation between CH<sub>3</sub>O and CH<sub>3</sub> concentrations is in reasonable agreement with the steady state approximation,

$$k_{10}[O_2][CH_3] = (k_{11}[M] + k_{12}[CO])[CH_3O]. \quad (1)$$

Equation (1) was substituted into the differential equations describing the chemical kinetic to eliminate the methoxy radical concentration. This reduced the polynomial in  $\lambda$  to the quartic equation

$$\begin{vmatrix} -(\nu_2 + \nu_4 + \nu_8 + \lambda) & \nu_5 & 0 & \alpha\nu_{10} \\ \nu_2 & -(\nu_5 + \nu_9 + \lambda) & \nu_7 & \nu_{10} \\ \nu_2 & 0 & -(\nu_6 + \nu_7 + \lambda) & \nu_{10} \\ \nu_8 & \nu_9 & \nu_7 & -(\alpha\nu_{10} + \nu_{10}' + \lambda) \end{vmatrix} = 0 \quad (2)$$

Where  $\nu_2 \equiv k_2[O_2]$ ,  $\nu_4 \equiv k_4[O_2][M]$ ,  $\nu_5 \equiv k_5[CO]$ ,

$\nu_6 \equiv k_6 [\text{CO}] [\text{M}]$ ,  $\nu_7 \equiv k_7 [\text{CH}_4]$ ,  $\nu_8 \equiv k_8 [\text{CH}_4]$ ,  
 $\nu_9 \equiv k_9 [\text{CH}_4]$ ,  $\nu_{10} \equiv k_{10} [\text{O}_2]$ ,  $\nu'_{10} \equiv k'_{10} [\text{O}_2]$ , and  
 $\alpha \equiv k_{11} [\text{M}] / (k_{11} [\text{M}] + k_{12} [\text{CO}])$ . If the methoxy radical reacts  
 only via reaction (XI)  $\alpha = 1$ ; if it reacts only via reaction (XII),  
 $\alpha = 0$ .

Equation (2) was used in the data analysis to obtain rate constants for the individual reactions  $k_7$ ,  $k'_{10}$ , and  $k_{10}$ . For example, it can be solved for  $\nu_7$  and hence  $k_7$  to obtain an expression involving the rates of the other reactions in the scheme and the experimental growth constant.

## RESULTS AND DISCUSSION

The compositions of the three gas mixtures which were investigated are given in Table I. (Table I also has calculated sensitivities which show the importance of each reaction in determining the growth constant.) Initially two mixtures, A and B, were studied. In mixture A the concentrations of methane and oxygen are small, so that the growth constant should depend principally on the rates of reactions (II) and (VII). On the other hand in mixture B the methane and carbon monoxide concentrations are small so that the growth constant should depend principally on the rates of reactions (V) and (VII). This is confirmed by the growth constant sensitivities shown in Table I.

Initially it was assumed that the methyl radical did not react with either carbon monoxide or oxygen. In this event the expression for the growth constant reduces to a cubic, the determinant of the first three rows and columns of equation (2) equated to zero. The cubic was



solved for  $k_7$  and values of  $k_7$  were calculated from experimental growth constants for mixtures A and B, with rate constants for the other reactions shown in Table II. The rate constants for reactions (II) and (V), which are important, were determined in our apparatus. Rate constants for reactions (IV), (VI), (VIII) and (IX) have less effect on growth constants; they are in the nature of corrections. Reactions (IV) and (VI) are completely negligible except at the lower temperatures. The rate for reaction (IV) was deduced from unpublished shock tube experiments at Lewis Research Center by M. R. Lauver. This value, obtained near 1100K, is consistent with the data obtained in this paper inasmuch as the rate constants of reference 1 were used in obtaining  $k_4$ . (Third body efficiencies were taken from reference 14.)

Rate constants computed for reaction (VII) are shown in figure 1. Values computed from mixture A are in rough agreement with an extrapolation of the low temperature data of Wong and Potter.<sup>15</sup> However, rate constants derived from mixture B are substantially larger, particularly at the higher temperatures. Mixture B contained a large amount of oxygen; thus it appears that the methyl radical is in fact reacting with oxygen and continuing the chain. Consequently we expanded our analysis to account for reaction of the methyl radical according to reactions (X') and (X); the methoxy radical produced in reaction (X) may either be decomposed in reaction (XI) ( $\alpha = 1$ ) or or react with carbon monoxide in reaction (XII) ( $\alpha = 0$ ).

In order to investigate these possible reaction paths mixture C was prepared, similar to mixture B except for a tenfold increase in

methane concentration. Equation (2) was solved for  $k_{10}'$  and  $k_{10}$  and the resulting expressions were used to compute these rate constants from the experimental growth constants using other rate constants cited in table II along with a rate for reaction (VII) from reference 15.

Rate constants derived from mixture B and C assuming methyl and oxygen react via the four center reaction ( $X^{\wedge}$ ) are shown in figure 2(a). Rate constants from the two mixtures differ by almost an order of magnitude. Further if the Arrhenius equation is applied to the less scattered data from mixture C, the preexponential factor is about  $2 \times 10^{17}$  --about three orders of magnitude in excess of collision frequency! Thus we conclude the reaction of methyl with oxygen via reaction ( $X^{\wedge}$ ) cannot describe our results.

Rate constants derived assuming methyl and oxygen react via reaction (X) to form methoxy and atomic oxygen are shown in figure 2(b) and (c). The data scatter much less than in figure 2(a). Furthermore the preexponential Arrhenius factor is reasonable;  $2.4 \times 10^{13}$  if  $CH_3O$  decomposes via reaction (XI) ( $\alpha = 1$ ), or  $5.9 \times 10^{13}$  if it reacts with carbon monoxide via reaction (XII) ( $\alpha = 0$ ). Finally, the activation temperature  $E/R$ , about 14500K, is very close to a minimum value of 14600K based on the endothermicity of reaction (X)<sup>16</sup>. Thus it seems probable that methyl and oxygen react via the simple abstraction process (X), although it is not possible to reach a conclusion from figure 2(b) and (c) as to the fate of methoxy.

In an attempt to resolve this point, rate constants for reaction (X) (the lines of figure 2(b) and (c)) derived from mixture C were used to calculate rates for reaction (V) from mixture B which were then compared with values previously obtained from a study of the  $\text{H}_2\text{-CO-O}_2$  system.<sup>1</sup> Agreement was slightly better for values calculated assuming decomposition of methoxy, reaction (XI), especially as to the trend with temperature. Furthermore, there is evidence that at room temperature the reaction between carbon monoxide and methoxy is slow,<sup>17</sup> with a rate  $10^{-3}$  to  $10^{-4}$  of reaction (V) between carbon monoxide and hydroxyl.<sup>18</sup> Thus we favor reaction (XI) over reaction (XII) and have assumed this path in our final data analysis, although reaction (XII) can also adequately account for our data.

Table III presents experimental temperatures and pressures (corrected for boundary layer effects) with growth constants for mixtures A, B, and C. Also shown are rate constants for reactions (VII) and (X) based on the final data analysis. These values were obtained as follows: Equation (2) was solved to obtain expressions for  $k_7$  and  $k_{10}$ , with  $k'_{10} = 0$  and  $\alpha = 1$ . A trial value of  $k_{10}$  from figure 2(b) was used with other rate constants from Table II to compute values of  $k_7$  from growth constants from mixtures A and B. The resulting rate constants were fitted to an Arrhenius equation and used with growth constants from mixture C to compute values of  $k_{10}$ . These values of  $k_{10}$  were in turn fitted to an Arrhenius equation and used to recompute values of  $k_7$ . The process was repeated until

values of  $k_7$  and  $k_{10}$  no longer changed. (One recomputation of  $k_7$  and  $k_{10}$  sufficed.)

In contrast to the results shown in figure 1, values of  $k_7$  from mixtures A and B were similar, and are shown in figure 3. A least squares fit to the data for both mixtures gives

$$k_7 = 1.9 \times 10^{14} \exp(-5900/T) \text{ cm}^3 \text{ mole}^{-1} \text{ sec}^{-1} \quad (3)$$

in the temperature range 1300 - 2000K, in reasonable agreement with the low temperature data of reference 15. The standard deviation in the activation temperature is 570K and the standard deviation in  $\ln k_7$  is 0.24, or about 28%.

A least squares fit to the rate constants for reaction (X) from mixture C is also shown in figure 3. The rate constant is

$$k_{10} = 2.4 \times 10^{13} \exp(-14500/T) \text{ cm}^3 \text{ mole}^{-1} \text{ sec}^{-1} \quad (4)$$

in the temperature range 1200 - 1800K. The standard deviation in the activation temperature is 870K and the standard deviation in  $\ln k_{10}$  is 0.15, or about 16%. Equation (4) was derived assuming destruction of methoxy via reaction (XI); if methoxy is consumed by reaction (XII) the preexponential factor in equation (4) should be increased to  $5.9 \times 10^{13}$ .

Finally the sensitivities of the growth constants to the various rate constants were computed numerically from equation (2) and tabulated

in Table I. In general, growth constants depend most strongly on the rates of reactions (II), (V), (VII) and (X) which have been determined in the shock tube used here. However, there is appreciable sensitivity to the rates of reactions (VIII) and (IX), taken from reference 13. If in the future high temperature studies indicate appreciably different rates for reactions (VIII) and (IX) a reanalysis of the data obtained in this paper would be in order to obtain improved values of  $k_7$  and  $k_{10}$ . We very much doubt that any changes in  $k_8$  and  $k_9$  could alter our conclusion as to the course of the reaction between the methyl radical and oxygen.

### CONCLUDING REMARKS

An important result of this paper is the conclusion that in the high temperature oxidation of methane the methyl radical reacts with oxygen to form methoxy and atomic oxygen, rather than formaldehyde and hydroxyl as has frequently been assumed heretofore.

In addition, high temperature reaction rates have been obtained for the reactions  $O + CH_4 \rightarrow CH_3 + OH$  and  $CH_3 + O_2 \rightarrow CH_3O + O$ , in the range 1200 - 2000K.

### Acknowledgement

We are indebted to Dr. Sidney W. Benson for pointing out that reaction (X) is an energetically permissible path for the reaction of methyl with oxygen.

## REFERENCES

1. Brabbs, T. A.; Belles, F. E.; and Brokaw, R. S.: Thirteenth Symposium (International) on Combustion. The Combustion Institute, 1971, p. 129.
2. Brokaw, R. S.: Tenth Symposium (International) on Combustion. The Combustion Institute, 1965, p. 269.
3. Brokaw, R. S.: Eleventh Symposium (International) on Combustion. The Combustion Institute, 1967, p. 1063.
4. Higgin, R. M. R.; and Williams, A.: Twelfth Symposium (International) on Combustion. The Combustion Institute, 1969, p. 579.
5. Clyne, M.A.A.; and Thrush, B.A.: Proc. Roy. Soc. (London) A269, 404 (1962).
6. Brabbs, T. A.; and Belles, F. E.: Thirteenth Symposium (International) on Combustion. The Combustion Institute, 1971, p. 165.
7. Brabbs, T. A.; and Belles, F. E.: Shock Tube Research. Proceedings of the Eighth International Shock Tube Symposium, J. L. Stollery, A. G. Gaydon, and P. R. Owen, Eds., Paper No. 24, Chapman and Hall, London, 1971.
8. Bittker, D. A.; and Scullin, V. J.: General Chemical Kinetics Computer Program for Static and Flow Reactions, with Application to Combustion and Shock-Tube Kinetics. NASA TN D-6586, 1972.
9. Brabbs, T. A.; Braun, W. H.; and Lauver, M. R.: Proposed NASA Technical Note.
10. Gaydon, A. G.; and Hurle, I. R.: The Shock Tube in High-Temperature Chemical Physics. Reinhold Publishing Corporation, 1963, p. 69.
11. Brokaw, R. S.: Rate of Reaction Between Molecular Hydrogen and Molecular Oxygen. NASA TM X-2707, 1973.
12. Baldwin, R. R.; Jackson, D.; Melvin, A.; and Rossiter, B. N.: Int. J. Chem. Kinet., 4, 277 (1972).

13. Baker, R. R.; Baldwin, R. R.; and Walker, R. W.: Thirteenth Symposium (International) on Combustion. The Combustion Institute, 1971, p. 291.
14. Baulch, D. L.; Drysdale, D. D.; Horne, D. G.; and Lloyd, A. C.: Evaluated Kinetic Data for High Temperature Reactions. Vol. 1. Homogeneous Gas Phase Reactions of the  $H_2-O_2$  System, p. 399, CRC Press, 1972.
15. Wong, E. L.; and Potter Jr., A.E.: Can. J. Chem. 45, 367 (1967).
16. Benson, S. W.: Thermochemical Kinetics, p. 204, John Wiley & Sons, Inc., 1968.
17. Wiebe, H. A.; and Heicklen, J.: J. Am. Chem. Soc., 95, 1 (1973).
18. Greiner, N. R.: J. Chem. Phys., 51, 5049 (1969).

TABLE I.

## MIXTURE COMPOSITIONS AND GROWTH CONSTANT SENSITIVITIES

	Mixture		
	A	B	C
<hr/>			
Composition, %			
CH <sub>4</sub>	0.0194	0.0193	0.205
CO	18.72	1.032	1.056
O <sub>2</sub>	1.033	19.41	19.54
CO <sub>2</sub>	5.68	-	-
Ar	74.5	79.5	79.2
Sensitivities (1500K)			
$\partial \ln \lambda / \partial \ln \nu_2$	0.74	0.06	0.07
$\partial \ln \lambda / \partial \ln \nu_4$	-.07	-.03	-.02
$\partial \ln \lambda / \partial \ln \nu_5$	.12	.47	.30
$\partial \ln \lambda / \partial \ln \nu_6$	-.12	.00	.00
$\partial \ln \lambda / \partial \ln \nu_7$	.56	.41	.15
$\partial \ln \lambda / \partial \ln \nu_8$	-.19	.00	-.03
$\partial \ln \lambda / \partial \ln \nu_9$	-.05	-.15	-.20
$\partial \ln \lambda / \partial \ln \nu_{10}$	.02	.24	.74



TABLE II.

## RATE CONSTANTS USED IN DATA ANALYSIS

Reaction	Rate Constant (mole, cm, sec, Kunits)	Reference
(II) $\text{H} + \text{O}_2 \rightarrow \text{OH} + \text{O}$	$1.38 \times 10^{14} \exp(-8250/T)$	7
(IV) $\text{H} + \text{O}_2 + \text{M} \rightarrow \text{HO}_2 + \text{M}$	$10^{15} \text{ (M=Ar)}$	See Text
(V) $\text{OH} + \text{CO} \rightarrow \text{CO}_2 + \text{H}$	$4.2 \times 10^{11} \exp(-500/T)$	1
(VI) $\text{O} + \text{CO} + \text{M} \rightarrow \text{CO}_2 + \text{M}$	$3 \times 10^{14} \exp(-1510/T)$	12
(VII) $\text{H} + \text{CH}_4 \rightarrow \text{H}_2 + \text{CH}_3$	$1.24 \times 10^{14} \exp(-6000/T)$	13
(IX) $\text{OH} + \text{CH}_4 \rightarrow \text{H}_2\text{O} + \text{CH}_3$	$2.5 \times 10^{13} \exp(-2520/T)$	13

TABLE III. - EXPERIMENTAL RESULTS

T(K)	P(atm)	$\lambda$ (sec <sup>-1</sup> )	k (cm <sup>3</sup> mole <sup>-1</sup> sec <sup>-1</sup> )
Mixture A			$k_7$
1200	1.26	$3.01 \times 10^3$	$2.14 \times 10^{12}$
1302	1.39	4.92	2.08
1372	.99	6.89	3.41
1498	1.11	9.84	3.54
1519	1.12	10.56	3.69
1546	1.15	11.46	3.84
1672	.94	14.08	5.93
1719	.97	15.45	6.17
1817	.87	17.99	8.91
1990	.78	23.03	15.63
Mixture B			$k_7$
1221	1.84	$5.71 \times 10^3$	$1.15 \times 10^{12}$
1255	1.69	7.09	1.63
1281	1.62	8.25	2.13
1347	1.49	8.93	2.36
1353	1.62	8.59	1.85
1404	1.45	9.80	2.60
1434	1.37	9.29	2.41
1444	1.00	7.57	2.91
1460	1.26	12.51	5.49
1515	1.06	10.42	4.57
1515	1.06	9.97	4.09
1536	1.21	11.02	3.59
1578	1.11	10.01	3.14
1624	1.15	11.40	3.53
1670	1.04	12.18	4.76
1762	.95	12.51	5.19
Mixture C			$k_{10}$
1278	2.00	$8.11 \times 10^3$	$.37 \times 10^9$
1407	1.48	9.80	.68
1431	1.75	12.58	.77
1464	1.42	12.31	.99
1499	1.32	15.25	1.46
1499	1.59	17.92	1.43
1546	1.41	24.24	2.11
1587	1.50	22.36	2.61
1601	1.14	20.20	2.73
1654	1.33	31.12	4.16
1677	1.20	29.90	4.58

E-7439

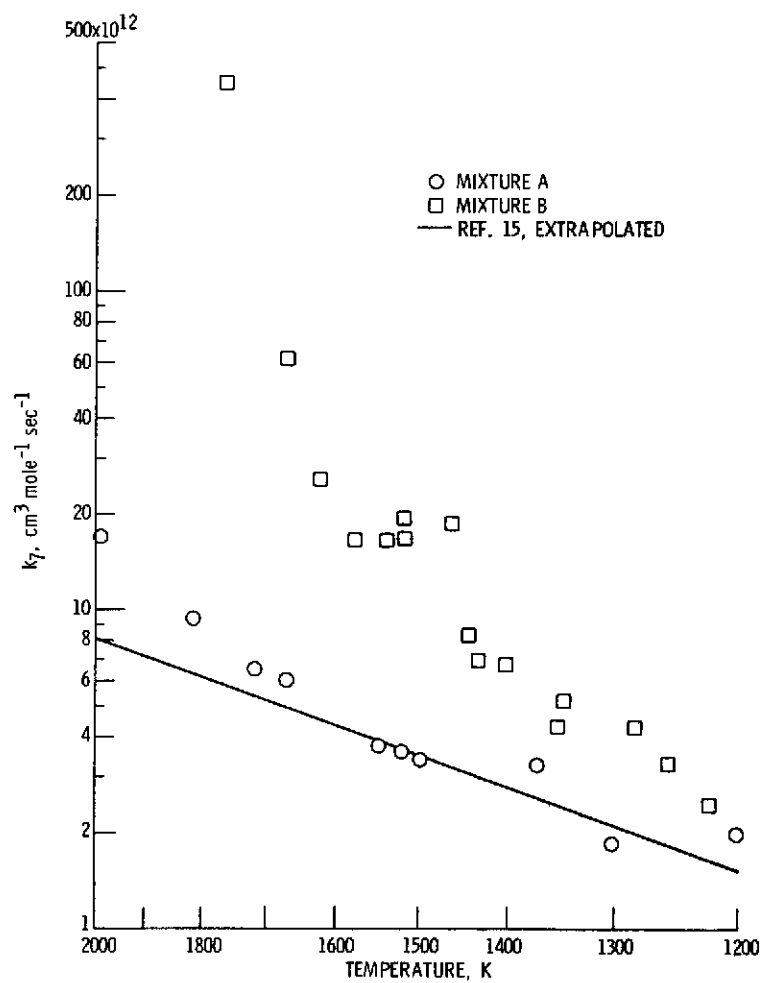
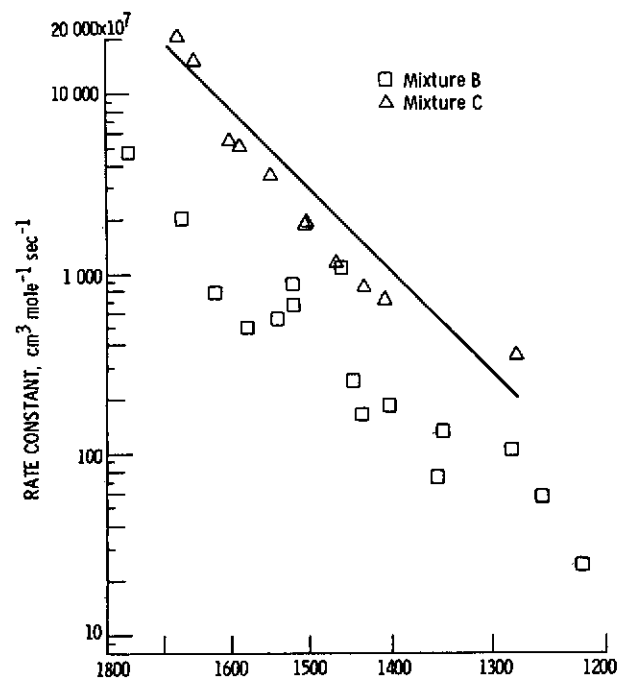
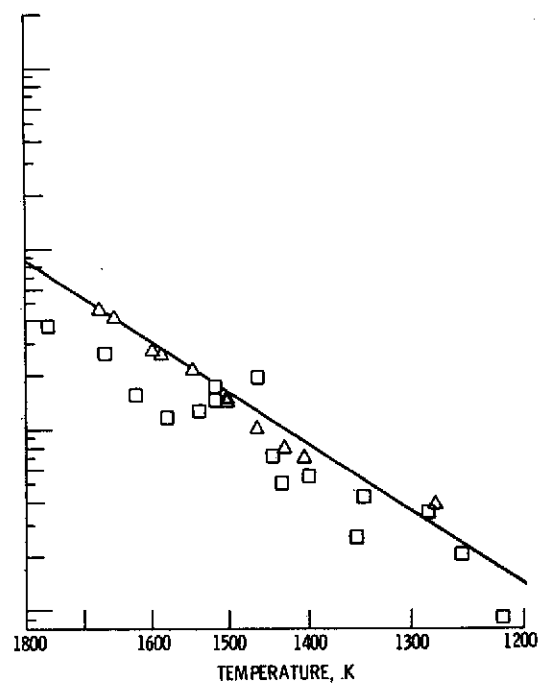
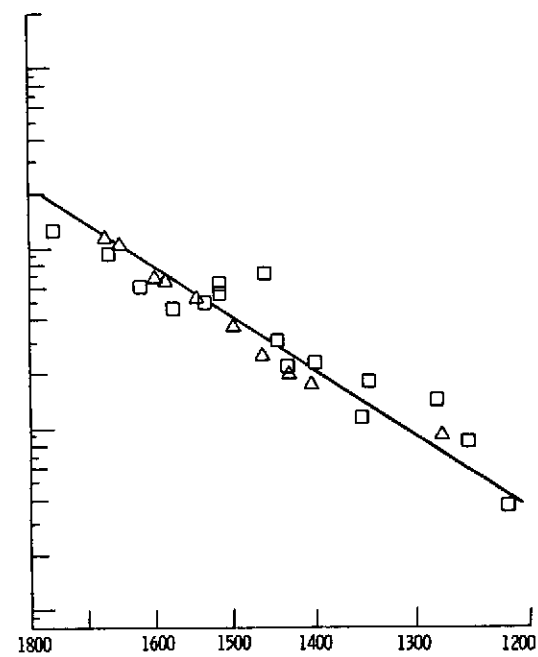


Figure 1. - Rate constants for reaction (VII) assuming methyl unreactive with CO and O<sub>2</sub>.

(a)  $\text{CH}_3 + \text{O}_2 \rightarrow \text{CH}_2\text{O} + \text{OH}$ .(b)  $\text{CH}_3 + \text{O}_2 \rightarrow \text{CH}_3\text{O} + \text{O}$ ;  $\text{CH}_3\text{O} + \text{M} \rightarrow \text{CH}_2\text{O} + \text{H} + \text{M}$ .(c)  $\text{CH}_3 + \text{O}_2 \rightarrow \text{CH}_3\text{O} + \text{O}$ ;  $\text{CH}_3\text{O} + \text{CO} \rightarrow \text{CO}_2 + \text{CH}_3$ .Figure 2. - Rate constants for reaction of  $\text{CH}_3$  with  $\text{O}_2$ .

E-7939

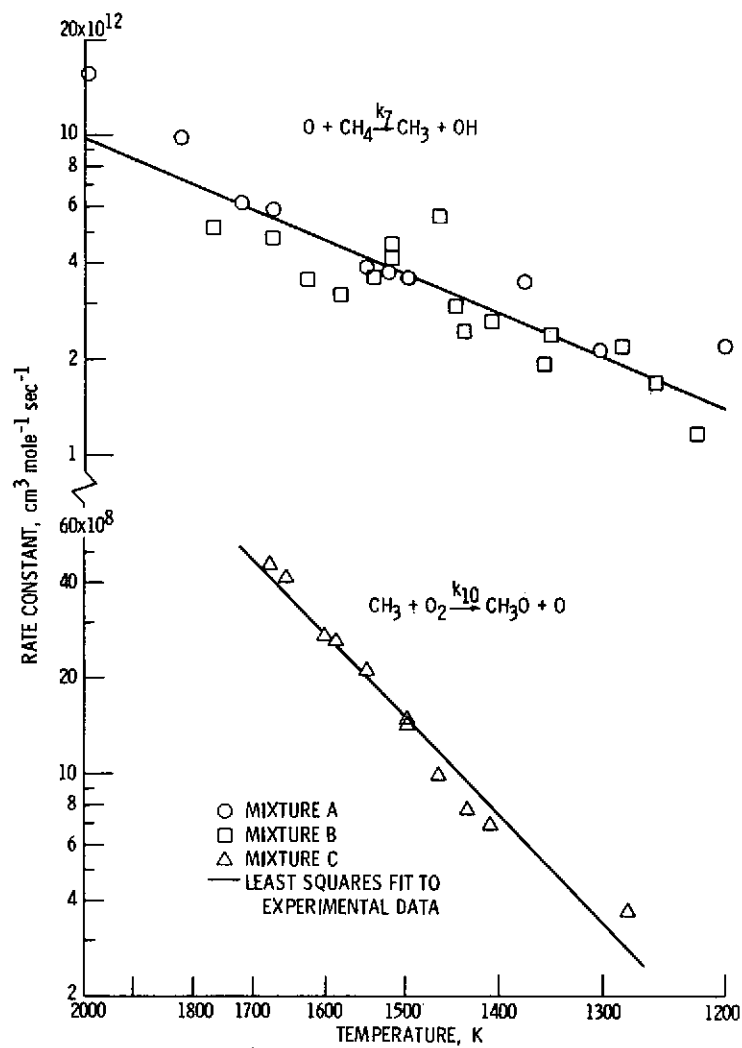


Figure 3. - Final rate constants for reactions (VII) and (X).