NOTICE

THIS DOCUMENT HAS BEEN REPRODUCED FROM MICROFICHE. ALTHOUGH IT IS RECOGNIZED THAT CERTAIN PORTIONS ARE ILLEGIBLE, IT IS BEING RELEASED IN THE INTEREST OF MAKING AVAILABLE AS MUCH INFORMATION AS POSSIBLE

NASA TM-76614

NASA TECHNICAL MEMORANDUM

MERIDIONAL HEAT TRANSPORT AT THE ONSET OF WINTER STRATOSPHERIC WARMING

Michele Conte

(NASA-TM-76614) MERIDIONAL HEAT TRANSPORT N82-11697 AT THE ONSET OF WINTER STRATOSPHERIC WARMING (National Aeronautics and Space Administration) 10 p HC A02/MF A01 CSCL 04A Unclas G3/46 27775

Translation of "Il trasporto meridiano di calore nella genesi di un riscaldamento stratosferico invernale," Rivista di Meteorologia Aeronautica, Vol. 40, Oct.-Dec. 1980, pp. 303-307



NATIONAL AERONAUTICS AND SPACE ADMINISTRATION WASHINGTON, D.C. 20546 SEPTEMBER 1981

STANDARD TITLE PAGE

1. Report No. NASA_TM-76614	2. Government Ac	cossion No.	3: Recipient's Catalog No.
4. Title and Sublitle MERIDIONAL HEAT TRANSPORT AT THE ONSET OF WINTER STRATOSPHERIC WARMING		ANSPORT PHERIC	5. Report Date September 1981 6. Performing Organization Code
7. Author(s) Michele Conte			8, Performing Organization Report No. 10, Work Unit No.
Leo Kanner Associates Redwood City, California 94063		11. Contract or Grant No. NASW-3541 13. Type of Report and Pariod Covered Translation	
12. Spontaring Agency Name and Address' National Aeronautics and Space Adminis- tration, Washington, D.C. 20546.			14. Spensoring Agency Code
15 Sunnlamentary Natas			
Translation of "Il trasporto meridiano di calore nella genesi di un riscaldamento stratosferico invernale," Rivista di Meteorologia Aeronautica, Vol. 40, OctDec. 1980, pp. 303-307 (ASI-27550)			
16. Abstract There exists a series of synoptic indices which appear to validate the following hypothesis. In the second half of January 1978 a continuous vertical flow of energy toward high altitude was verified. This process produced a dynamic instability of the stratospheric polor vortex. During this phase a meridional heat transport was primed toward the north, which generated the warming trend in question.			
17. Key Words (Selected by Author(s)) 18. Distribution Statement			
		Unclassi	fied - Unlimited
19. Security Clessif. (of this report) Unclassified	20. Security Clean Unclass:		21. No. of Pages 22. 8

MERIDIONAL HEAT TRANSPORT AT THE ONSET OF WINTER STRATOSPHERIC WARMING

Michele Conte

National Aeronautical Meteorology and Climatology Center, Rome

1. Introduction

Previous works [2, 3, 4] examined, above all from a synoptic <u>/303</u>* point of view, many general and unique characteristics of the winter stratospheric warming phenomenon which appears, sometimes spectacularly, especially at high latitudes with a dynamic instability of the stratospheric polar vortex, accompanied by disturbances in circulation and intense and rapid rises in temperature. In these circumstances we paused also to analyze what could be the causes of this event, causes which have not yet been understood or explained clearly by any author but which can be summarized in three hypotheses:

a) the origin of winter stratospheric warming is to be found in the upper atmosphere or directly in solar activity;

b) a turbulent vertical transport of energy from the troposphere to the stratosphere simultaneously generates dynamic instability in the stratospheric polar vortex and the warming itself;

c) the vertical transport of the preceding point generates only dynamic instability of the stratospheric polar vortex, while the concomitant warming of the high latitudes of the winter stratosphere is carried out by a meridional heat transport which occurs in the stratosphere itself from low latitudes toward polar ones.

While the first hypothesis has been almost completely discarded, there is general agreement on the second.

However, the analysis (usually synoptic) of particular cases

Numbers in the margin indicate pagination in the foreign text.

..

[3, 4, 5, 6], the most general examination of many situations [1], not to mention the results of Nimbus series satellite observations made available by several foreign studies (for example [7]) have pointed the way for this writer toward the third hypothesis. The stratospheric warming of January-February 1978 appears to supply optimum support in this matter.

2. Some Characteristics of Stratospheric Warming in January-February 1978

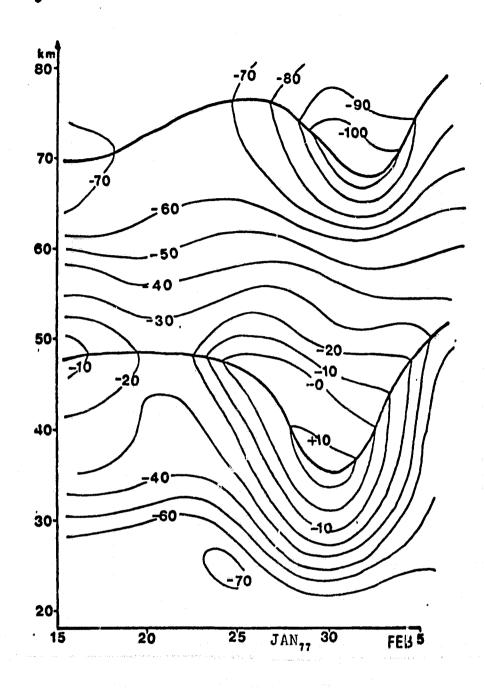
During the winter of 1977-1978 there was seen no stratospheric warming with characteristics that would define it as "major";¹ instead, an event occurred which must be defined as "minor" but which intensely <u>/304</u> involved the Euro-asiatic part of our hemisphere.

It is synthetically represented in Fig. 1, where an appreciable rise in stratospheric temperature at the end of January/beginning of February is noted, accompanied by two events typical of the phenomenon: lowering of the stratopause and simultaneous strong cooling of the mesopause [4, 5]. The split was obtained with data from the Soviet rocket probe station on Heiss Island in the subpolar archipelago /305 of Franz Josef Land.

To illustrate the subject of interest we examined the sequence of the three 10-mbar maps recorded in Figs. 2, 3, and 4 prepared with radiosonde data.

In the first, on 24 January, the warm nucleus is found over northern Africa and the Mediterranean (in truth, the idea for writing this brief report was born because of the unusually high stratospheric

¹Note that, according to the WMO definition, stratospheric warming can be considered "major" if the following two events are produced in the stratosphere simultaneously: a) inversion of heat gradient between the polar latitudes and the median latitudes (in practice temperature of the polar latitudes higher than that of the median latitudes); b) inversion of circulation at 60°N (in practice passage from western to eastern circulation).



.

Figure 1. Vertical section of temperature at Heiss Island (80 37° N-58 03° E). Thick line, lower: stratopause; upper: mesopause.

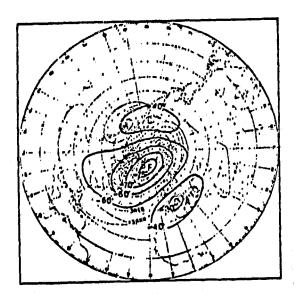


Figure 2. 10 mbar, situation on 24 January 1978; altitude in dam (thin line), temperatures in °C (thick line).

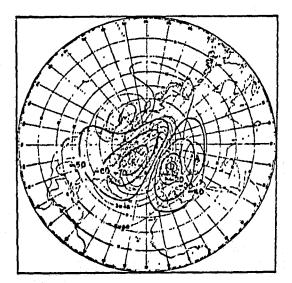


Figure 3. 10 mbar, situation on 28 January 1978; altitude in dam (thin line), temperatures in °C (thick line). temperatures found on that date by the Italian radiosonde stations). Four days later, the warm nucleus moved and intensified over the zone Poland-Russia (Fig. 3), and, finally, on January 30, the final date of warming, it appears centered over the Barents sea with maxima of <u>/306</u> -5°C, an exceptionally high temperature at that baric level (Fig. 4). Figure 5 shows the course followed by the heat center at 10 mbar from January 24 to 30, 1978.

At the meridional edge of the heat nucleus an anticyclone formation is noted, as usual, which also moved toward the northeast.

The comparison between the situation at 10 mbar (Figs. 2, 3 and 4) and the simultaneous situations at 1 mbar (Figs. 6, 7 and 8) is interesting. The latter were prepared with rocket probe data from Northern hemisphere stations [3, 4].

/307

Note that on 24 January (Fig. 5) the circulation in the high stratosphere is already slightly disturbed, but later an anticyclone rapidly formed which is always found situated

to the west of the homologous configuration at 10 mbar. This fact is very important, because such a situation, i.e. inclination to

> ORIGINAL PAGE IS OF POOR QUALITY

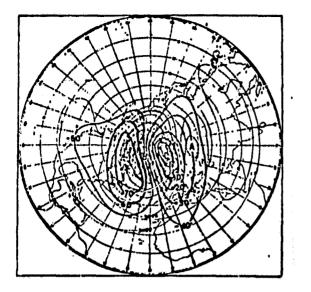


Figure 4. 10-mbar, situation on 30 January 1978; altitude in dam (thin line), temperatures in °C (thick line).

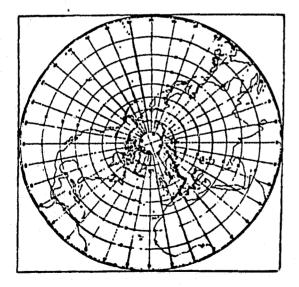


Figure 5. Course of heat nucleus at 10 mbar from January 24 to 30, 1978.

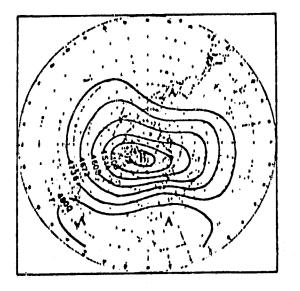
increase altitude toward the west, is one of the most important conditions which indicates a vertical energy propagation toward high altitude [2].

That this propagation occurs also at lower levels has been demonstrated by Figure 9, which reports the geopotential flow (in mW/m²s) through the surfaces of 50 mbar at 60° N, as was deduced from STRATALERT messages [3, 4]. Note that when this flow operates from vertical baric velocities ω it should be considered toward high altitude when negative; note also that this parameter is an index of turbulent vertical propagation of energy [3, 4].

Figure 9 illustrates that in the second half of January there was a continuous transport from the troposphere toward the stratosphere with the maxima of the entire winter period which were verified on the 18th and 22nd of that month.

In conclusion, there exists a series of synoptic indices which appear to validate the following hypothesis. In the second half of January 1978 a continuous vertical

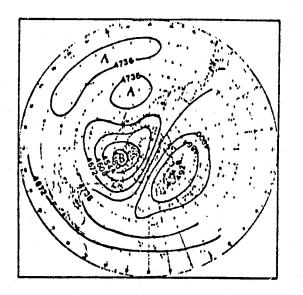
ORIGINAL PAGE IS

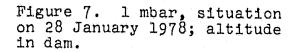


flow of energy toward high altitude was verified. This process produced a dynamic instability of the stratospheric polar vortex. During this phase a meridional heat transport was primed toward the north, which generated the warming trend in question.

(Work presented on 10 October 1978)

Figure 6. 1 mbar, situation on 24 January 1978; altitude in dam.





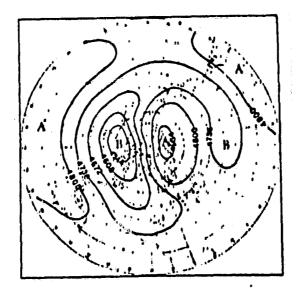


Figure 8. 1 mbar, situation on 30 January 1978; altitude in dam.

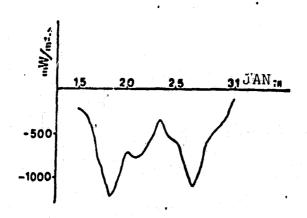


Figure 9. Geopotential flow through surfaces of 50 mbar at 60°N; the negative values indicate flow toward high altitude.

REFERENCES

- 1. Capelli, M., M. Conte and P. Ernani, "Winter stratospheric warming trends and their effects on the European stratosphere," <u>Riv. Met. Aer</u>. v. XXXVI, 3, Rome (1976).
- Charney, J.G. and P. G. Drazin, "Propagation of planetary-scale disturbances from the lower to the upper atmosphere," <u>J. Atm.</u> <u>Res. 66</u>, 3, Boston (1961).
- 3. Conte, M. and P. Ernani, "Some introductory considerations on the stratospheric and mesospheric circulation in view of analysis of stratospheric warming of December 1976-January 1977," <u>Riv. Met. Aer</u>. v. XXXVIII, 2, Rome (1978).
- 4. Conte, M. and P. Ernani, "A synoptic analysis of the large stratospheric warming trend of December 1976-January 1977," <u>Riv. Met. Aer.</u> v. XXXVIII, 3, Rome (1978).
- 5. Conte, M. and P. Ernani, "Temperature changes in the stratosphere and mesosphere of the northern hemisphere during the winter 1976-1977," <u>Riv. Met. Aer.</u> v. XI, 1, Rome (1980).
- 6. Mahlman, J.D., "Heat balance and mean meridional circulation in the polar stratosphere during the sudden warming of January 1958," <u>Mon. Weath. Rev. 97</u> 8, Washington D.C. (1969).
- Quiroz, R., "The stratospheric evolution of sudden warmings in 1969-74 determined from measured infrared radiation fields," J. Atm. Sci. 32 1, Boston (1975).