National Aeronautics and Space Administration

Aeronautical Engineering าลน Aeronauticai **L**

AERONAUTICAL ENGINEERING

A CONTINUING BIBLIOGRAPHY WITH INDEXES

(Supplement 191)

A selection of annotated references to unclassified reports and journal articles that were introduced into the NASA scientific and technical information system and announced in August 1985 in

- Scientific and Technical Aerospace Reports (STAR)
- International Aerospace Abstracts (IAA).



INTRODUCTION

Under the terms of an interagency agreement with the Federal Aviation Administration this publication has been prepared by the National Aeronautics and Space Administration for the joint use of both agencies and the scientific and technical community concerned with the field of aeronautical engineering. The first issue of this bibliography was published in September 1970 and the first supplement in January 1971.

This supplement to Aeronautical Engineering -- A Continuing Bibliography (NASA SP-7037) lists 499 reports, journal articles, and other documents originally announced in August 1985 in Scientific and Technical Aerospace Reports (STAR) or in International Aerospace Abstracts (IAA).

The coverage includes documents on the engineering and theoretical aspects of design, construction, evaluation, testing, operation, and performance of aircraft (including aircraft engines) and associated components, equipment, and systems. It also includes research and development in aerodynamics, aeronautics, and ground support equipment for aeronautical vehicles.

Each entry in the bibliography consists of a standard bibliographic citation accompanied in most cases by an abstract. The listing of the entries is arranged by the first nine *STAR* specific categories and the remaining *STAR* major categories. This arrangement offers the user the most advantageous breakdown for individual objectives. The citations include the original accession numbers from the respective announcement journals. The *IAA* items will precede the *STAR* items within each category.

Seven indexes -- subject, personal author, corporate source, foreign technology, contract number, report number, and accession number -- are included.

An annual cumulative index will be published.

AVAILABILITY OF CITED PUBLICATIONS

IAA ENTRIES (A85-10000 Series)

All publications abstracted in this Section are available from the Technical Information Service, American Institute of Aeronautics and Astronautics, Inc. (AIAA), as follows: Paper copies of accessions are available at \$8.50 per document. Microfiche⁽¹⁾ of documents announced in *IAA* are available at the rate of \$4.00 per microfiche on demand. Standing order microfiche are available at the rate of \$1.45 per microfiche for *IAA* source documents.

Minimum air-mail postage to foreign countries is \$2.50 and all foreign orders are shipped on payment of pro-forma invoices.

All inquiries and requests should be addressed to AIAA Technical Information Service. Please refer to the accession number when requesting publications.

STAR ENTRIES (N85-10000 Series)

One or more sources from which a document announced in *STAR* is available to the public is ordinarily given on the last line of the citation. The most commonly indicated sources and their acronyms or abbreviations are listed below. If the publication is available from a source other than those listed, the publisher and his address will be displayed on the availability line or in combination with the corporate source line.

Avail: NTIS. Sold by the National Technical Information Service. Prices for hard copy (HC) and microfiche (MF) are indicated by a price code preceded by the letters HC or MF in the *STAR* citation. Current values for the price codes are given in the tables on page viii.

Documents on microfiche are designated by a pound sign (#) following the accession number. The pound sign is used without regard to the source or quality of the microfiche.

Initially distributed microfiche under the NTIS SRIM (Selected Research in Microfiche) is available at greatly reduced unit prices. For this service and for information concerning subscription to NASA printed reports, consult the NTIS Subscription Section, Springfield, Va. 22161.

NOTE ON ORDERING DOCUMENTS: When ordering NASA publications (those followed by the * symbol), use the N accession number. NASA patent applications (only the specifications are offered) should be ordered by the US-Patent-Appl-SN number. Non-NASA publications (no asterisk) should be ordered by the AD, PB, or other *report* number shown on the last line of the citation, not by the N accession number. It is also advisable to cite the title and other bibliographic identification.

Avail: SOD (or GPO). Sold by the Superintendent of Documents, U.S. Government Printing Office, in hard copy. The current price and order number are given following the availability line. (NTIS will fill microfiche requests, as indicated above, for those documents identified by a # symbol.)

Avail: NASA Public Document Rooms. Documents so indicated may be examined at or purchased from the National Aeronautics and Space Administration, Public Document Room (Room 126), 600 Independence Ave., S.W., Washington, D.C. 20546, or public document rooms located at each of the NASA research centers, the NASA Space Technology Laboratories, and the NASA Pasadena Office at the Jet Propulsion Laboratory.

įν

⁽¹⁾ A microfiche is a transparent sheet of film, 105 by 148 mm in size containing as many as 60 to 98 pages of information reduced to micro images (not to exceed 26.1 reduction).

- Avail: DOE Depository Libraries. Organizations in U.S. cities and abroad that maintain collections of Department of Energy reports, usually in microfiche form, are listed in *Energy Research Abstracts*. Services available from the DOE and its depositories are described in a booklet, *DOE Technical Information Center Its Functions and Services* (TID-4660), which may be obtained without charge from the DOE Technical Information Center.
- Avail: Univ. Microfilms. Documents so indicated are dissertations selected from *Dissertation Abstracts* and are sold by University Microfilms as xerographic copy (HC) and microfilm. All requests should cite the author and the Order Number as they appear in the citation.
- Avail: USGS. Originals of many reports from the U.S. Geological Survey, which may contain color illustrations, or otherwise may not have the quality of illustrations preserved in the microfiche or facsimile reproduction, may be examined by the public at the libraries of the USGS field offices whose addresses are listed in this introduction. The libraries may be queried concerning the availability of specific documents and the possible utilization of local copying services, such as color reproduction.
- Avail: HMSO. Publications of Her Majesty's Stationery Office are sold in the U.S. by Pendragon House, Inc. (PHI), Redwood City, California. The U.S. price (including a service and mailing charge) is given, or a conversion table may be obtained from PHI.
- Avail: BLL (formerly NLL): British Library Lending Division, Boston Spa, Wetherby, Yorkshire, England. Photocopies available from this organization at the price shown. (If none is given, inquiry should be addressed to the BLL.)
- Avail: Fachinformationszentrum, Karlsruhe. Sold by the Fachinformationszentrum Energie, Physik, Mathematik GMBH, Eggenstein Leopoldshafen, Federal Republic of Germany, at the price shown in deutschmarks (DM).
- Avail: Issuing Activity, or Corporate Author, or no indication of availability. Inquiries as to the availability of these documents should be addressed to the organization shown in the citation as the corporate author of the document.
- Avail: U.S. Patent and Trademark Office. Sold by Commissioner of Patents and Trademarks, U.S. Patent and Trademark Office, at the standard price of 50 cents each, postage free.
- Avail: ESDU. Pricing information on specific data, computer programs, and details on ESDU topic categories can be obtained from ESDU International Ltd. Requesters in North America should use the Virginia address while all other requesters should use the London address, both of which are on page vii.
- Other availabilities: If the publication is available from a source other than the above, the publisher and his address will be displayed entirely on the availability line or in combination with the corporate author line.

GENERAL AVAILABILITY

All publications abstracted in this bibliography are available to the public through the sources as indicated in the *STAR Entries* and *IAA Entries* sections. It is suggested that the bibliography user contact his own library or other local libraries prior to ordering any publication inasmuch as many of the documents have been widely distributed by the issuing agencies, especially NASA.

PUBLIC COLLECTIONS OF NASA DOCUMENTS

DOMESTIC: NASA and NASA-sponsored documents and a large number of aerospace publications are available to the public for reference purposes at the library maintained by the American Institute of Aeronautics and Astronautics, Technical Information Service, 555 West 57th Street, 12th Floor, New York, New York 10019.

EUROPEAN: An extensive collection of NASA and NASA-sponsored publications is maintained by the British Library Lending Division, Boston Spa, Wetherby, Yorkshire, England for public access. The British Library Lending Division also has available many of the non-NASA publications cited in *STAR*. European requesters may purchase facsimile copy or microfiche of NASA and NASA-sponsored documents, those identified by both the symbols # and * from ESA — Information Retrieval Service European Space Agency, 8-10 rue Mario-Nikis, 75738 CEDEX 15, France.

FEDERAL DEPOSITORY LIBRARY PROGRAM

In order to provide the general public with greater access to U.S. Government publications, Congress established the Federal Depository Library Program under the Government Printing Office (GPO), with 50 regional depositories responsible for permanent retention of material, inter-library loan, and reference services. Over 1,300 other depositories also exists. A list of the regional GPO libraries appears on the inside back cover.

ADDRESSES OF ORGANIZATIONS

American Institute of Aeronautics and Astronautics Technical Information Service 555 West 57th Street, 12th Floor New York, New York 10019

British Library Lending Division, Boston Spa, Wetherby, Yorkshire, England

Commissioner of Patents and Trademarks U.S. Patent and Trademark Office Washington, D.C. 20231

Department of Energy Technical Information Center P.O. Box 62 Oak Ridge, Tennessee 37830

ESA-Information Retrieval Service ESRIN Via Galileo Galilei 00044 Frascati (Rome) Italy

ESDU International, Ltd. 1495 Chain Bridge Road McLean, Virginia 22101

ESDU International, Ltd. 251-259 Regent Street London, W1R 7AD, England

Fachinformationszentrum Energie, Physik, Mathematik GMBH 7514 Eggenstein Leopoldshafen Federal Republic of Germany

Her Majesty's Stationery Office P.O. Box 569, S.E. 1 London, England

NASA Scientific and Technical Information Facility P.O. Box 8757 B.W.I. Airport, Maryland 21240 National Aeronautics and Space Administration Scientific and Technical Information Branch (NIT-1) Washington, D.C. 20546

National Technical Information Service 5285 Port Royal Road Springfield, Virginia 22161

Pendragon House, Inc. 899 Broadway Avenue Redwood City, California 94063

Superintendent of Documents U.S. Government Printing Office Washington, D.C. 20402

University Microfilms A Xerox Company 300 North Zeeb Road Ann Arbor, Michigan 48106

University Microfilms, Ltd. Tylers Green London, England

U.S. Geological Survey Library National Center – MS 950 12201 Sunrise Valley Drive Reston, Virginia 22092

U.S. Geological Survey Library 2255 North Gemini Drive Flagstaff, Arizona 86001

U.S. Geological Survey 345 Middlefield Road Menlo Park, California 94025

U.S. Geological Survey Library Box 25046 Denver Federal Center, MS 914 Denver, Colorado 80225

NTIS PRICE SCHEDULES

Schedule A STANDARD PAPER COPY PRICE SCHEDULE

(Effective January 1, 1983)

Price Code	Page Range	North American Price	Foreign Price
A01	Microfiche	\$ 450	
A02	001-025	7 00	\$ 9.00
A03	026-050	8 50	14.00
A04	051-075	10 00	17.00
A05	076-100	11 50	20.00
A06	101-125	13 00	23.00 26.00
			20.00
A 07	126-150	14.50	29.00
A08	151-175	16.00	32.00
A09	176-200	17 50	
A10	201-225	19.00	35.00
A11	226-250	20.50	38 00 41 00
A12	251-275	22.00	44.00
A13	276-300	23.50	47.00
A14	301-325	25.00	50.00
A15	326-350	26.50	53.00
A16	351-375	28.00	56.00
A17			
A18	376-400	29.50	59.00
A19	401-425	31.00	62.00
A20	426-450	32.50	65.00
	451-475	34.00	68.00
A21	476-500	35.50	71.00
A22	501-525	07.00	
A23	526-550	37.00	74.00
A24	551-575	38.50	77.00
A25	576-600	40 00	80.00
A99		41 50	83:00
. 100	601-up	1	2

- Add \$1.50 for each additional 25 page increment or portion thereof for 601 pages up
- 2 Add \$3.00 for each additional 25 page increment or portion thereof for 601 pages and more.

Schedule E EXCEPTION PRICE SCHEDULE

Paper Copy & Microfiche

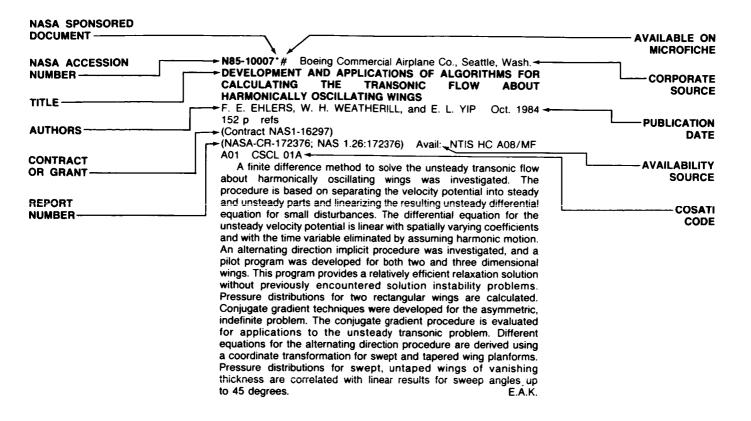
Price Code	North American Price	Foreign
E01	\$ 650	Price
E02	7 50	\$ 13.50
E03	9 50	15.50
E04	11 50	19.50
E05	13 50	23 50
	13 30	27.50
E06	15.50	
E07	17.50	31.50
E08		35.50
E09	19.50	39.50
E10	21.50	43.50
	23.50	47.50
E11	25.50	
E12	25.50	51.50
E13	28.50	57.50
E14	31.50	63.50
E15	34 50	69.50
213	37.50	75.50
E16		
E17	40.50	81.50
E18	43.50	88.50
E19	46.50	93.50
E20	51 50	102 50
220	61 50	123.50
E-99 - Write for quote		
NO1	35 00	45.00
	Viii	

TABLE OF CONTENTS

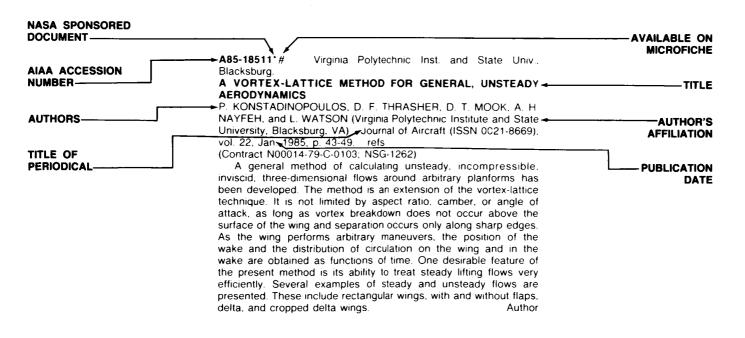
	Page
Category 01 Aeronautics (General)	541
Category 02 Aerodynamics Includes aerodynamics of bodies, combinations, wings, rotors, and control surfaces; and internal flow in ducts and turbomachinery.	544
Category 03 Air Transportation and Safety Includes passenger and cargo air transport operations; and aircraft accidents.	562
Category 04 Aircraft Communications and Navigation Includes digital and voice communication with aircraft; air navigation systems (satellite and ground based); and air traffic control.	566
Category 05 Aircraft Design, Testing and Performance Includes aircraft simulation technology.	570
Category 06 Aircraft Instrumentation Includes cockpit and cabin display devices; and flight instruments.	578
Category 07 Aircraft Propulsion and Power Includes prime propulsion systems and systems components, e.g., gas turbine engines and compressors; and on-board auxiliary power plants for aircraft.	580
Category 08 Aircraft Stability and Control Includes aircraft handling qualities; piloting; flight controls; and autopilots.	583
Category 09 Research and Support Facilities (Air) Includes airports, hangars and runways; aircraft repair and overhaul facilities; wind tunnels; shock tube facilities; and engine test blocks.	591
Category 10 Astronautics Includes astronautics (general); astrodynamics; ground support systems and facilities (space); launch vehicles and space vehicles; space transportation; spacecraft communications, command and tracking; spacecraft design, testing and performance; spacecraft instrumentation; and spacecraft propulsion and power.	595
Category 11 Chemistry and Materials Includes chemistry and materials (general); composite materials; inorganic and physical chemistry; metallic materials; nonmetallic materials; and propellants and fuels.	596

Category 12 Engineering Includes engineering (general); communications; electronics and electrical engineering; fluid mechanics and heat transfer; instrumentation and photography; lasers and masers; mechanical engineering; quality assurance and reliability; and structural mechanics.	598
Category 13 Geosciences Includes geosciences (general); earth resources; energy production and conversion; environment pollution; geophysics; meteorology and climatology; and oceanography.	608
Category 14 Life Sciences Includes sciences (general); aerospace medicine; behavioral sciences; man/ system technology and life support; and planetary biology.	N.A.
Category 15 Mathematics and Computer Sciences Includes mathematical and computer sciences (general); computer operations and hardware; computer programming and software; computer systems; cybernetics; numerical analysis; statistics and probability; systems analysis; and theoretical mathematics.	609
Category 16 Physics Includes physics (general); acoustics; atomic and molecular physics; nuclear and high-energy physics; optics; plasma physics; solid-state physics; and thermodynamics and statistical physics.	611
Category 17 Social Sciences Includes social sciences (general); administration and management; documentation and information science; economics and cost analysis; law and political science; and urban technology and transportation.	612
Category 18 Space Sciences Includes space sciences (general); astronomy; astrophysics; lunar and planetary exploration; solar physics; and space radiation.	N.A.
Category 19 General	613
Subject Index Personal Author Index	
Corporate Source Index	
Foreign Technology Index	
Contract Number Index	
Report Number Index	
Accession Number Index	

TYPICAL CITATION AND ABSTRACT FROM STAR



TYPICAL CITATION AND ABSTRACT FROM IAA



AERONAUTICAL ENGINEERING

A Continuing Bibliography (Suppl. 191)

SEPTEMBER 1985

01

AERONAUTICS (GENERAL)

A85-33396

AVIATION OF THE PRESENT AND FUTURE [AVIATSIIA NASTOIASHCHEGO I BUDUSHCHEGO]

A. N. PONOMAREV Moscow, Voenizdat, 1984, 256 p. In Russian. refs

The current status and future prospects of the design and development of military aircraft by the United States and Western Europe are examined. Consideration is given to the aerodynamic characteristics, powerplants, and navigation systems of tactical, strategic, and transport aircraft.

A85-35073

COMMISSION STACKER - INCORPORATION IN A TOTAL LOGISTIC CONCEPT [KOMMISSIONIERSTAPLER - EINBINDUNG IN EIN LOGISTISCHES GESAMTKONZEPT]

P. ORLOWSKI (Messerschmitt-Boelkow-Blohm GmbH, Bremen, West Germany) Dortmunder Gespraeche '84 - Flexible Automatisierung von Flurfoerderzeugsystemen, Dortmund, West Germany, Mar. 28, 29, 1984, Paper. 5 p. In German. (MBB-UT-36-84-OE)

The increase in Airbus production rates and the necessity to improve the cost efficiency of production has led to changes in the structure of the manufacturing plants of a West German aerospace company. An important factor, in addition to the employment of new technologies and installations, was the economic solution of problems of integration. Concepts of logistics for use throughout the plant organization were developed, and, in part, already implemented. The storage of parts and devices needed in subsequent manufacturing and assembly operations is considered, taking into account the 'commissioning' or assignment of items required for a specific operation. The commissioning or assignment of items required for a specific operation. The commissioning was considered as a problem for which an optimal solution had to be obtained. It was found that the utilization of a 'commission stacker' was an important factor in a procedure providing such an optimal solution. Another important element in the envisaged procedure involves the employment of data processing techniques and a closed informational chain of logistics.

A85-35254

PROPERTIES OF GLASS AND CARBON FIBER FABRICS USED IN HELICOPTER ROTORS

W. WEISS and P. AUER (Messerschmitt-Boelkow-Blohm GmbH, Munich, West Germany) European Rotorcraft Forum, 10th, The Hague, Netherlands, Aug. 28-31, 1984, Paper. 21 p. (MBB-UD-424-84-OE)

A method to produce thick laminates out of fiber reinforced composites is described. Physical, mechanical and fatigue properties of quasi-isotropic glass and carbon fiber reinforced composites (GFC and CFC) are given. The mechanical properties of CFC are better than the properties of GFC. The optimal curing

cycle shows the best values regarding the ease of fabrication. Samples manufactured with an optimized curing cycle have a higher fatigue strength than samples cut out of a rotor plate. Author

A85-36143

AIRCRAFT CORROSION AND DETECTION METHODS

D. J. HAGEMAIER, A. H. WENDELBO, JR., and Y. BAR-COHEN (Douglas Aircraft Co., Long Beach, CA) Materials Evaluation (ISSN 0025-5327), vol. 43, March 1985, p. 426-437.

Nondestructive inspection (NDI) techniques for the detection of corrosion damage in AI and steel aircraft structures are surveyed and illustrated with diagrams, graphs, drawings, and photographs. The effects of material selection, heat treatment, geographical location, and contamination on corrosion control are reviewed; surface, pitting, intergranular, exfoliation, galvanic, stress, microbial, filliform, and thermogalvanic types of corrosion are characterized; conventional NDT methods (X-rays, thermal-neutron radiography, ultrasonic testing, eddy-current testing, and acoustic-emission testing) and their limitations are discussed; and a number of specific examples of NDI corrosion detection are provided. It is pointed out that systematic NDI is initiated in the vast majority of cases only after corrosion has been detected by visual inspection or component failure.

A85-36421

V-22 OSPREY DEVELOPMENT CONTRACT TESTS NEW PROCUREMENT POLICY

D. E. FINK Aviation Week and Space Technology (ISSN 0005-2175), vol. 122, June 3, 1985, p. 220, 223-225, 227.

Details of the contractual commitments being entered into by Bell Helicopters and Boeing Vertol to deliver 913 V-22 aircraft to the defense program are outlined. The contract was won as a result of competitive bidding and is now in final approval review. The V-22 is to ascend like a helicopter, transition to turbo-prop horizontal flight, then land like a helicopter. The companies won the contract largely on the basis of their experience with the XV-15 aircraft. The two companies have established a joint design team and separated tasks such as the designs of he engine and tilt packages and the fuselage. The engines have not yet been chosen. A pilot run of 18 aircraft due by 1989 is expected to be built by identical production facilities one owned by each contractor. The full production order will be manufactured in 10 lots. The engineering and design processes are automated and fuly accessed by personnel of both companies. M.S.K.

N85-25168# Army Aviation Engineering Flight Activity, Edwards AFB, Calif.

US ARMY AVIATION ENGINEERING FLIGHT ACTIVITY (USAAEFA) REPORT BIBLIOGRAPHY UPDATE 1983 - 1984 K. R. FERRELL Jan. 1985 10 p

(AD-A151381; USAAEFA-84-90) Avail: NTIS HC A02/MF A01

This mission of the US Army Aviation Engineering Flight activity (USAAEFA) is to conduct airworthiness qualification flight tests of air vehicles developed and/or procured as integrated systems and airworthiness evaluations of those vehicles proposed or considered for Army application or which incorporate advanced concepts having potential military application; produce test data on basic air vehicle performance, handling qualities, system/subsystem interface, and integrated system performance; and conduct a test

pilot orientation course to prepare Army aviators for attendance at US Naval Test Pilot School. The bibliography is listed by both project number and aircraft type tested or involved in the test of the equipment or procedures. The project listing is in chronological order from 1983 through 1984. Missing numbers in the sequential project listing occur because of cancellations or restructuring of programs. The aircraft listing contains project numbers as well as all other information and allows the user an alternate method for obtaining necessary project information. Appendix A provides a quick reference list of the aircraft by contractor. Bibliography holders of record will automatically receive yearly supplemental listings.

N85-25169# RAND Corp., Santa Monica, Calif.

MANAGING RECOVERABLE AIRCRAFT COMPONENTS IN THE PPB (PLANNING, PROGRAMMING AND BUDGETING) AND RELATED PROCESSES. TECHNICAL VOLUME Interim Report J. BIGELOW Jun. 1984 390 p

(Contract MDA903-81-C-0381)

(AD-A152014; RAND/R-3094-MIL) Avail: NTIS HC A17/MF A01 CSCL 05A

This report describes a methodology called ORACLE--Oversight of Resources and Capability for Logistics Effectiveness. ORACLE's purpose is to assess the effects of varying certain resource levels on the peacetime materiel readiness and wartime sustainability of U.S. Air Forces, so that resource requirements can be better estimated and justified. It is intended primarily for use in the Planning, Programming, and Budgeting (PPB) process, but it can also be useful during execution. The author concludes that by itself, ORACLE should have significant value for resource planning. In conjunction with an improved forecasting capability and an execution tracking and control system, ORACLE's value will only be enhanced.

N85-25170*# National Aeronautics and Space Administration. Ames Research Center, Moffett Field, Calif.

MISSIONS AND VEHICLE CONCEPTS FOR MODERN, PROPELLED, LIGHTER-THAN-AIR VEHICLES

M. D. ARDEMA and A. D. YOUNG, ed. (Queen Mary Coll., London) Feb. 1985 52 p refs

(NASA-TM-87461; NAS 1.15:87461; AGARD-R-724;

ISBN-92-835-1492-0; AD-A153278) Avail: NTIS HC A04/MF A01 CSCL 01B

Missions and vehicle concepts for modern propelled lighter-than-air vehicles were assessed. Utilization of these vehicles for patrol and surveillance, vertical heavy-lift, high altitude platforms and transportation missions are reported.

E.A.K.

N85-25171# Advisory Group for Aerospace Research and Development, Neuilly-Sur-Seine (France).

TRANSONIC UNSTEADY AERODYNAMICS AND ITS AEROELASTIC APPLICATIONS

Loughton, England Jan. 1985 318 p refs In ENGLISH and FRENCH Conf. held in Toulouse, 2-7 Sep. 1984

(AGARD-CP-374; ISBN-92-835-0371-6) Avail: NTIS HC A14/MF A01

Theoretical, numerical, and experimental techniques in transonic unsteady aerodynamics and their application to aeroelastic problems of aircraft loads, stability, and flutter are discussed. Supercritical, rectangular, and swept wing configurations are considered.

N85-25188# Advisory Group for Aerospace, Research and Development, Paris (France).

SPECIAL COURSE ON V/STOL AERODYNAMICS: AN ASSESSMENT OF EUROPEAN JET LIFT AIRCRAFT

R. S. WILLIAMS (British Aerospace PLC, Surrey) Feb. 1985 25 p refs

(AGARD-R-710-ADDENDUM) Avail: NTIS HC A02/MF A01

The European jet lift V/STOL was examined in order to illustrate the extent to which the power plant has affected aircraft layout and consequently the aerodynamic design. Direct comparisons of V/STOL with contemporary conventional layouts are made. The

successful Harrier's aerodynamic progress is highlighted. Promised engine performance advances are shown to offer more aerodynamic freedoms to V/STOL design.

N85-25189# Joint Publications Research Service, Arlington, Va. USSR REPORT: TRANSPORTATION

3 May 1985 89 p Transl. into ENGLISH from various Russian articles

(JPRS-UTR-85-008) Avail: NTIS HC A05

Activities in civil aviation are reported as well as advances in transportation by motor vehicles and rail systems, and on waterways. Port and transshipment centers are also covered.

N85-25192# Joint Publications Research Service, Arlington, Va. USSR REPORT: TRANSPORTATION

31 May 1984 49 p Transl. into ENGLISH from various Russian

(JPRS-UTR-84-015) Avail: NTIS HC A03

Improvements in air traffic control, international flights under the Civil Air Code, the need for the better storage batteries, and a numerical coding system for freight cars are discussed. Port operations and management are also considered.

N85-25196# Joint Publications Research Service, Arlington, Va. USSR REPORT: TRANSPORTATION

13 Jun. 1984 65 p Transl. into ENGLISH from various Russian articles

(JPRS-UTR-84-017) Avail: NTIS HC A04/MF A01

Various topics on transportation with U.S.S.R. are discussed. Civil aviation, fuel shortages, rail transportation, aircraft lightning hazards, ship maintenance, and energy conservation are among the topics covered.

R.J.F.

N85-25197# Joint Publications Research Service, Arlington, Va.

AVIATION WORKERS PLENUM REVIEWS FUEL

CONSERVATION PROGRESS

A. ZUYEV In its USSR Rept.: Transportation (JPRS-UTR-84-017) p 1-11 13 Jun. 1984 Transl. into ENGLISH of Vozdushnyy Transport (Moscow), 7 Apr. 1984 p 1-2 Avail: NTIS HC A04/MF A01

The Sixth Plenum of the Aviation Workers Trade Union Central Committee was held in Moscow on 4 April. The plenum examined the tasks of aviation workers trade union organizations to intensify economicy of fuel and power and other material resources in light of the decisions of the February (1984) plenum of the CPSU Central Committee. Productivity, incentives, and management techniques are discussed.

N85-25616# Joint Publications Research Service, Arlington, Va. MBB COST-REDUCTION PLAN FOR AIRBUS CONSTRUCTION DESCRIBED

K. WIBORG *In its* West Europe Rept.: Sci. and Technol. (JPRS-WST-84-027) p 18-20 17 Aug. 1984 Transl. into ENGLISH from Franfurter Allgem. Zeitung (Frankfurt am Main), 8 Jun. 1984 p 18

Avail: NTIS HC A04/MF A01

The economics of designing and producing a competitive major passenger aircraft is explored. Factors involved are producing an aircraft at economically acceptable cost and keeping pace with competition in terms of quality as well as manufacturing hours and manufacturing cost. The economics of manufacturing a plane in one or two plant site as opposed to several plant sites is examined.

N85-25638# Joint Publications Research Service, Arlington, Va. FRG JOURNAL ANALYZES STATE, PROSPECTS OF AIRBUS PROGRAMS: GENERAL ANALYSIS

In its West Europe Rept.: Sci. and Technol. (JPRS-WST-84-003) p 10-16
16 Jan. 1984
Transl. into ENGLISH from Handelsblatt (Dusseldorf), 25/26 Nov. 1983 p 25

Avail: NTIS HC A04/MF A01

Despite lagging sales and increased production cost of the the A300 and A310, airbus partners are urging the governments

in Bonn, Paris, and London to subsidize a smaller model, the A320 with about 150 passenger seats. Management and organizational deficiencies in Airbus Industrie are becoming apparent in the current critical phase by a lack of timely adaptation to changing market conditions. Federal loans approved by the Bonn government, the British controversy over lending 500 million pounds, and the market potential for the A320 following McDonnell Douglas' decision to terminate development of two civil aircraft types are discussed.

N85-26610*# National Academy of Sciences - National Research Council, Washington, D. C. Commission on Engineering and Technical Systems.

ACTIVITIES OF THE AERONAUTICS AND SPACE ENGINEERING BOARD Summary Report, 1 Jan. - 31 Mar. 1985

Apr. 1985 13 p

(Contract NASW-4003; NASW-3455)

(NASA-CR-175825; NAS 1.26:175825) Avail: NTIS HC A02/MF A01 CSCL 01B

A summary of activities of the Aeronautics and Space Engineering Board for the period January 1, 1985 to March 31, 1985 is given. Information is given on Space Technology Research activities.

R.J.F.

N85-26611# National Aerospace Lab., Tokyo (Japan).
PROCEEDINGS OF THE NAL SYMPOSIUM ON AIRCRAFT
COMPUTATIONAL AERODYNAMICS

1983 216 p refs In JAPANESE and ENGLISH Symp. held in Tokyo, 30 Jun. - 1 Jul. 1983

(NAL-SP-1; ISSN-0289-260X) Avail: NTIS HC A10/MF A01 Papers from the National Aerospace Laboratory Symposium

Papers from the National Aerospace Laboratory Symposium proceedings on Aircraft computational aerodynamics are presented. New advances in computer techniques in this area are highlighted. Numerical methods best suited for solving aircraft computational problems involving potential flow, cascade flow, separated flow and inviscid flow are discussed, in detail.

N85-26633# Naval Postgraduate School, Monterey, Calif. GRAPHIC SIMULATION OF A MACHINE-REPAIRMAN MODEL M.S. Thesis

R. E. NELSEN Sep. 1984 88 p

(AD-A151761) Avail: NTIS HC A05/MF A01 CSCL 09B

A discrete-event simulation of a stochastic process, a machine-repairman model, has been programmed on the IBM Personal Computer. The model consists of three helicopters, of which two are in service and one is in cold standby, with an option of one or two repairmen. The program output is a graphics display containing a system state-versus-time graph, a table of statistics, and animated figures that illustrate the current state of the system. The program user can directly observe the dynamics of the model as the fixed-increment, simulation clock advances. The user has the option of changing the following model parameters: helicopter failure rate, repairman service rate, and the number of repairmen to employ.

N85-26634# Naval Postgraduate School, Monterey, Calif. A PRELIMINARY ANALYSIS OF C-12 AIRCRAFT USAGE BY THE NAVY AIR LOGISTICS SYSTEM M.S. Thesis

R. L. GILSON Sep. 1984 100 p (AD-A151921) Avail: NTIS HC A05/MF A01 CSCL 01C

Exploratory data analysis techniques are utilized in this thesis in an attempt to understand the operation of the Navy Air Logistics System as a prerequisite to determining potential locations for additional C-12 aircraft already in the pipeline. Graphical analyses of flight data from Fiscal Year 1983 are combined with interviews of commands responsible for scheduling the aircraft to determine a measure of relative efficiency between the 23 bases currently supporting the aircraft. Glenview and Jacksonville are the recommended sites for the first two new C-12's. Several opportunities for further study and analysis are suggested. GRA

N85-26636# Office National d'Etudes et de Recherches Aerospatiales, Paris (France).

LA RECHERCHE AEROSPATIALE BIMONTHLY BULLETIN NUMBER 1984-3, 220/MAY-JUNE

C. SEVESTRE, ed. Paris ESA Dec. 1984 83 p refs Transl. into ENGLISH of La Rech. Aerospatiale Bull. Bimensuel (Paris), No. 1984-3, 220/May-Jun. 1984

(ESA-TT-882) Avail: NTIS HC A05/MF A01; print copy in ENGLISH available at ONERA, Paris FF 60; original report in FRENCH available at ONERA FR 60

A method for calculating turbulent three dimensional flows in diffusers; a model for quantitative X-ray microanalysis; a method for computing infrared transmission through the atmosphere; transient compressible fluid structure interaction; computation of unsteady aerodynamic pressure coefficients in a transonic straight cascade; calculation of streamlines from wall pressures on a fusiform body; and noise generated by a subsonic jet are discussed.

N85-26637# Office National d'Etudes et de Recherches Aerospatiales, Paris (France).

LA RECHERCHE AEROSPATIALE BIMONTHLY BULLETIN, NUMBER 1984-4, 221/JULY-AUGUST

C. SEVESTRE, ed. Paris ESA Dec. 1984 67 p refs Transl. into ENGLISH of La Rech. Aerospatiale, Bull. Bimensuel (Paris), No. 1984-4, 221/Jul.-Aug. 1984

(ESA-TT-884) Avail: NTIS HC A04/MF A01; print copy in ENGLISH available at ONERA, Paris FF 60; original report in FRENCH at ONERA, Paris FF 60

Optical signal processing; numerical modeling of a vortex breakdown in a laminar flow of revolution; hydrodynamic visualization of the flow around a streamlined cylinder with suction (Cousteau-Malavard turbine sail model); transition phenomena on an infinite swept wing; unsteady flow around a buffeting wing; and application of laser velocimetry to electrostatic precipitators are discussed.

Author (ESA)

N85-26638# Advisory Group for Aerospace Research and Development, Neuilly-Sur-Seine (France).

COST EFFECTIVE AND AFFORDABLE GUIDANCE AND CONTROL SYSTEMS

Loughton, England Feb. 1985 290 p refs In ENGLISH and FRENCH Proc. of the 39th symp., Izmir, Turkey, 16-19 Oct. 1984

(AGARD-CP-360; ISBN-92-835-0373-2) Avail: NTIS HC A13/MFA01

This volume contains the Technical Evaluation Report, the Keynote address and 24 out of the 26 papers presented at the Guidance and Control Panel 39th Symposium. The papers covered the following topics: (1) cost effectiveness models/systems configuration and design tools; (2) low cost, high reliability guidance and control sensors; (3) computational techniques and data processing; (4) reduction of development and support costs; and (5) examples of cost-effective accomplishments and approaches.

02

AERODYNAMICS

Includes aerodynamics of bodies, combinations, wings, rotors, and control surfaces; and internal flow in ducts and turbomachinery.

A85-33469* National Aeronautics and Space Administration. Ames Research Center, Moffett Field, Calif.

AIRLOADS ON BLUFF BODIES, WITH APPLICATION TO THE ROTOR-INDUCED DOWNLOADS ON TILT-ROTOR AIRCRAFT W. J. MCCROSKEY, PH. SPALART, G. H. LAUB, M. D. MAISEL (NASA, Ames Research Center; U.S. Army, Aeromechanics Laboratory, Moffett Field, CA), and B. MASKEW (Analytical Methods, Inc., Bellevue, WA) (European Rotorcraft Forum, 9th, Stresa, Italy, Sept. 13-15, 1983) Vertica (ISSN 0360-5450), vol. 9, no. 1, 1985, p. 1-11. Previously announced in STAR as N84-11142. refs

The aerodynamic characteristics of airfoils with several flap configurations were studied theoretically and experimentally in environments that simulate a wing immersed in the downwash of a hovering rotor. Special techniques were developed for correcting and validating the wind tunnel data for large blockage effects, and the test results were used to evaluate two modern blockage effects, and the test results were used to evaluate two modern computational aerodynamics codes. The combined computed and measured results show that improved flap and leading-edge configurations can be designed which will achieve large reductions in the downloads of tilt-rotor aircraft, and thereby improve their hover efficiency.

A85-33473* National Aeronautics and Space Administration. Ames Research Center, Moffett Field, Calif.

ROTOR/BODY AERODYNAMIC INTERACTIONS

M. D. BETZINA, C. A. SMITH (NASA, Ames Research Center, Moffett Field, CA), and P. SHINODA (U.S. Army, Aeromechanics Laboratory, Moffett Field, CA) (European Rotorcraft Forum, 9th, Stresa, Italy, Sept. 13-15, 1983) Vertica (ISSN 0360-5450), vol. 9, no. 1, 1985, p. 65-81. Previously announced in STAR as N84-11143. refs

A wind tunnel investigation was conducted in which independent, steady state aerodynamic forces and moments were measured on a 2.24 m diam. two bladed helicopter rotor and on several different bodies. The mutual interaction effects for variations in velocity, thrust, tip-path-plane angle of attack, body angle of attack, rotor/body position, and body geometry were determined. The results show that the body longitudinal aerodynamic characteristics are significantly affected by the presence of a rotor and hub, and that the hub interference may be a major part of such interaction. The effects of the body on the rotor performance are presented.

A85-33593

A NUMERICAL CALCULATION OF NONEQUILIBRIUM FLOW PAST A WING IN THE APPROXIMATION OF A THIN SHOCK LAYER [CHISLENNYI RASCHET NERAVNOVESNOGO OBTEKANIIA KRYLA V PRIBLIZHENII TONKOGO UDARNOGO SLOIA]

V. N. GOLUBKIN and V. V. NEGODA Zhurnal Vychislitel'noi Matematiki i Matematicheskoi Fiziki (ISSN 0044-4669), vol. 25, April 1985, p. 599-608. In Russian. refs

An efficient method is presented for solving nonlinear equations for a thin nonequilibrium shock layer on a low-aspect-ratio wing in hypersonic gas flow. The effect of the nonequilibrium of three-dimensional flow on the shape of the shock wave attached to the leading edge, pressure distribution, and the force and moment characteristics of the wing is discussed. Results of numerical calculations are presented.

A85-34011#

REYNOLDS NUMBER AND FAN/INLET COUPLING EFFECTS ON SUBSONIC TRANSPORT INLET DISTORTION

D. L. MOTYCKA (United Technologies Corp., Pratt and Whitney Aircraft Group, East Hartford, CT) Journal of Propulsion and Power (ISSN 0748-4658), vol. 1, May-June 1985, p. 229-234. Previously cited in issue, 03, p. 3, Accession no. A85-13562.

A85-34012*# National Aeronautics and Space Administration. Ames Research Center, Moffett Field, Calif.

SIMULATION OF ROTATING STALL BY THE VORTEX METHOD

P. R. SPALART (NASA, Ames Research Center, Computational Fluid Dynamics Branch, Moffett Field, CA) Journal of Propulsion and Power (ISSN 0748-4658), vol. 1, May-June 1985, p. 235-241. refs

The vortex method, coupled to a boundary-layer solver, is applied to the numerical simulation of high Reynolds number incompressible flow in two-dimensional cascades. Periodic conditions are imposed along the plane of the cascade, with several blades per period. Good agreement is found with two finite-difference methods for a single-blade case. When a staggered cascade is treated with five independent blades, the simulation predicts rotating stall, for a range of angles of attack and stagger, and the essential features of the flow are correct. The stall cell steadily propagates along the cascade. The sensitivity of this phenomenon to two parameters is studied, and the stall boundary is found. Quantitative results and visualizations are presented.

Author

A85-34273 NONLINEAR CONICAL FLOW

B. M. BULAKH (Leningradskii Gosudarstvennyi Universitet, Leningrad, USSR) Delft, Netherlands, Delft University Press, 1985, 337 p. Translation. refs

The present book provides an impressively complete description of the analytical techniques which could be used to understand and to study nonlinear flows of compressible fluids past conical bodies. General properties and some particular types of conical flow are discussed, taking into account spherical coordinates, coordinates, generalized spherical coordinates, Cartesian irrotational flows, hodograph transformation, the characteristic equations for conical flows, shock waves, the axially symmetric flow around a circular cone, transonic flow around cones, axisymmetric conical flows, flow around pyramidal bodies, conical simple waves, and singular points in solutions of the equations for conical flow. Subjects related to supersonic conical gas flows are explored, giving attention to flow around conical bodies, lying completely inside the Mach cone of the undisturbed flow, and to flows around conical bodies, lying outside the Mach cone of the undisturbed flow. Hypersonic conical flows of a gas are also considered.

A85-34379 CONFIGURATION OF A SHOCK WAVE INTERACTING WITH A CENTERED COMPRESSION FAN

A. S. VOINOVSKII and V. I. KIREEV (Moskovskii Aviatsionnyi Institut, Moscow, USSR) (Pis'ma v Zhurnal Tekhnicheskoi Fiziki, vol. 10, July 12, 1984, p. 796-799) Soviet Technical Physics Letters (ISSN 0360-120X), vol. 10, July 1984, p. 334, 335. Translation. refs

A classical mathematical model of a steady-state flow is used to examine the interaction of a shock wave (alpha) with a compression fan (beta) in the field of a planar supersonic flow of an ideal gas. The intensity of the resultant wave as a function of the intensities of alpha and beta appears to be a power law at a fixed intensity of alpha. With increasing Mach number of the incoming unperturbed flow the exponent of the dependence approaches one.

A85-34707

A METHOD FOR PREDICTING UNSTEADY POTENTIAL FLOW ABOUT AN AEROFOIL

M. VEZZA and R. A. MCD. GALBRAITH (Glasgow University, Glasgow, Scotland) International Journal for Numerical Methods in Fluids (ISSN 0271-2091), vol. 5, April 1985, p. 347-356. Sponsorship: Science and Engineering Research Council. refs (Contract SERC-82801965)

It has been recognized that unsteady flow over lifting bodies can produce beneficial effects, such as stall delay. Theoretical and experimental studies have, therefore, been conducted with the objective of improving the performance of turbomachinery, helicopter rotors, and wind turbines. In the present investigation, a method is developed for calcualting the unsteady, incompressible potential flow around an arbitrary airfoil. The method employs a linear distribution of panel vorticity on the airfoil surface and a new procedure of shedding the necessary vorticity into the free stream in the form of discrete vortices. The considered model is based on the steady flow algorithm reported by Leishman and Galbraith (1981). The method predicts fully attached potential flow about an airfoil, but it is inappropriate in cases in which significant viscous effects, e.g., marked Reynolds number dependence and separation, are present.

A85-34735

COMPUTATION OF STEADY SUPERSONIC FLOWS BY A FLUX-DIFFERENCE/SPLITTING METHOD

M. PANDOLFI (Torino, Politecnico, Turin, Italy) Computers and Fluids (ISSN 0045-7930), vol. 13, no. 1, 1985, p. 37-46. Research supported by the Ministero della Pubblica Istruzione of Italy. refs

A 'flux-difference splitting' method has been conceived for the numerical solution of hyperbolic problems and successfully implemented for unsteady flows. It aims to describe the propagation of waves and to respect the domains of dependence. Shock waves are captured numerically very neatly. Here an extension is proposed for the prediction of two-dimensional or axisymmetric steady supersonic flows. Numerical examples are shown to validate the capabilities of the method.

A85-34998

THE EFFECT OF FREESTREAM TURBULENCE ON PRESSURE FLUCTUATIONS IN TRANSONIC FLOW

S. RAGHUNATHAN (Belfast, Queens University, Belfast, Northern Ireland) and R. J. W. MCADAM (Short Brothers, Ltd., Belfast, Northern Ireland) Aeronautical Journal (ISSN 0001-9240), vol. 89, March 1985, p. 87-92. refs

Pressure fluctuation measurements were made on an 18-percent thick biconvex aerofoil in the region of shock boundary layer interaction at various levels of free stream flow unsteadiness. Experiments were performed with free transition and transition-fixed models at a shock Mach number of 1.44 and blade chord Reynolds number of 160,000. The transition-free model with a laminar boundary layer showed the presence of periodic flows at low turbulence levels, which disappeared with the increase in turbulence levels. The general effect of free stream turbulence on the transition-fixed model is one of broad band amplification of pressure fluctuation levels in the region of shock interactions.

A85-35000

ON THE EFFECT OF WING TAPER AND SWEEP DIRECTION ON LEADING EDGE TRANSITION

D. I. A. POLL (Cranfield Institute of Technology, Cranfield, Beds., England) and D. J. PAISLEY (Canadair, Ltd., St. Laurent, Montreal, Canada; Cranfield Institute of Technology, Cranfield, Beds., England) Aeronautical Journal (ISSN 0001-9240), vol. 89, March 1985, p. 109-117. Research supported by the Ministry of Defence of England. refs

An experimental study has been made of the conditions necessary to produce transition in a swept attachment-line boundary layer which is subjected to disturbances from trip wires of various sizes. The boundary layer considered is that formed on a long, untwisted, tapered wing which has been tested in both the backward swept and forward swept configurations. Results

from these tests are compared with previous work on an untapered model. Some important similarities and some puzzling differences have been found. Finally consideration is given to the practical implications of this work. It is suggested that a forward swept wing may be capable of supporting a laminar attachment-line flow at a much higher free-stream Reynolds number than a corresponding swept-back wing.

A85-35126#

CALCULATION OF NONLINEAR SUBSONIC CHARACTERISTICS OF WINGS WITH THICKNESS AND CAMBER AT HIGH INCIDENCE

R. GORDON and J. ROM (Technion - Israel Institute of Technology, Haifa, Israel) AIAA Journal (ISSN 0001-1452), vol. 23, June 1985, p. 817-825. refs

(Contract DA-ERO-78-G-119; AF-AFOSR-80-0064)

A new vortex lattice model for the calculation of the flow over delta-shaped wing planforms at high angles of attack in subsonic flow is presented. This model enables the prediction of the aerodynamic coefficients and the pressure distributions for a wide range of wing planforms, in particular for delta-shaped wings with and without camber. The new vortex lattice model is combined with the panel source singularity for the calculation of the aerodynamic characteristics of thick wings having sharp leading edges. The calculated aerodynamic characteristics are in very good agreement with experimental data, while reasonable agreement is obtained in the evaluation of the pressure distributions. A parametric study of the numerical model and some numerical considerations which enable considerable reduction in computer time are also discussed.

A85-35127#

KNUDSEN LAYER CHARACTERISTICS FOR A HIGHLY COOLED BLUNT BODY IN HYPERSONIC RAREFIED FLOW

G. T. CHRUSCIEL and L. A. POOL (Lockheed Missiles and Space Co., Inc., Aerothermodynamics Dept., Sunnyvale, CA) AIAA Journal (ISSN 0001-1452), vol. 23, June 1985, p. 826, 827. Abridged. Previously cited in issue 14, p. 1970, Accession no. A83-32703. refs

A85-35129#

COMPARISON OF INVISCID AND VISCOUS COMPUTATIONS WITH AN INTERFEROMETRICALLY MEASURED TRANSONIC FLOW

P. J. BRYANSTON-CROSS and W. N. DAWES (Cambridge University, Central Electricity Generating Board, Whittle Laboratory, Cambridge, England) AIAA Journal (ISSN 0001-1452), vol. 23, June 1985, p. 834-839. Research supported by the Ministry of Defence (Procurement Executive). refs

In order to provide an experimental test case for use with the computer simulation of transonic flowfields, the transonic flow around a wedge profile in a wind tunnel has been measured using holographic interferometry. The quantitative detail provided by the interferogram is compared with the numerical predictions of a two dimensional inviscid time-marching method and a two dimensional Navier-Stokes solver. The a priori Navier-Stokes solution is in agreement with the experimental data. The predictions of the inviscid method can be made to agree with the measurements if the geometrical data used for the computations are modified to represent the presence of the large separated region observed experimentally.

A85-35130*# National Aeronautics and Space Administration. Ames Research Center, Moffett Field, Calif.

EXPERIMENTAL AND NUMERICAL INVESTIGATION OF A SHOCK WAVE IMPINGEMENT ON A CYLINDER

A. BROSH, M. I. KUSSOY, and C. M. HUNG (NASA, Ames Research Center, Moffett Field, CA) AIAA Journal (ISSN 0001-1452), vol. 23, June 1985, p. 840-846. Previously cited in issue 17, p. 2446, Accession no. A83-37230. refs

A85-35132#

A GENERALIZED DISCRETE-VORTEX METHOD FOR SHARP-EDGED CYLINDERS

P. K. STANSBY (Manchester, Victoria University, Manchester, England) AIAA Journal (ISSN 0001-1452), vol. 23, June 1985, p. 856-861. refs

An improved scheme for introducing vortex sheets from the sharp edges of a cylinder represented in an inviscid calculation by the panel method is described. Three edge conditions are satisfied directly through an efficient iterative formulation, while a fourth is satisfied approximately. The cylinder surface is represented only by a vortex sheet and nascent vorticity is also treated as elements of vortex sheet. Vorticity in the wake is handled by the vortex-in-cell method with overlapping meshes for good definition. The method is tested with various shapes which incorporate two shedding edges (an equilateral triangle and a range of rectangles).

A85-35135*# Lockheed-California Co., Burbank.

AN AERODYNAMIC THEORY BASED ON TIME-DOMAIN AEROACOUSTICS

L. N. LONG (Lockheed-California Co., Burbank, CA) AIAA Journal (ISSN 0001-1452), vol. 23, June 1985, p. 875-882. Previously cited in issue 17, p. 2455, Accession no. A83-38653. refs (Contract NCC1-14)

A85-35146#

EFFECT OF AMBIENT PRESSURE ON NOZZLE CENTERLINE FLOW PROPERTIES

A. B. BAILEY, L. L. PRICE, and J. G. PIPES (Calspan Field Services, Inc., Space Projects Branch, Arnold Air Force Station, TN) AIAA Journal (ISSN 0001-1452), vol. 23, June 1985, p. 953, 954.

It is sometimes assumed, in connection with the expansion of a nozzle flow into a vacuum, that the static pressure across the exit plane is constant at the centerline value. It is presently noted that, for significant reductions in background pressure below the exit plane centerline value, nozzle centerline flow properties are affected. Codes for predicting the expansion characteristics of the nozzle boundary layer into the backflow region of the nozzle should be able to account for ambient pressure nozzle boundary layer interaction effects.

A85-35148#

THE POSITION OF LAMINAR SEPARATION LINES ON SMOOTH INCLINED BODIES

H. PORTNOY (Rafael Armament Development Authority, Haifa, Israel; Maryland, University, College Park, MD) AIAA Journal (ISSN 0001-1452), vol. 23, June 1985, p. 956-958. refs (Contract N60921-80-C-0154)

The present method for the calculation of laminar separation lines on general, smooth aerodynamic bodies is based on an adaptation of an existing slender body method. Attention is given to the hypothesis that, if a vortex-filament iterative technique is used with the correct separation conditions, and sufficient filaments and segments in each filament are used, the final, iterated filament shapes will lie close to vortex lines of the sheet that the filaments are replacing.

O.C.

A85-35149#

TRANSONIC SMALL-DISTURBANCE THEORY FOR DUSTY GASES

F. J. ZEIGLER (Sandia National Laboratory, Albuquerque, NM) and D. A. DREW (Rensselaer Polytechnic Institute, Troy, NY) AIAA Journal (ISSN 0001-1452), vol. 23, June 1985, p. 958-960. (Contract DAAG29-80-C-0041)

Marble (1970) derived a model for the flow of gases containing small dust particles in which the gas and dust exchange heat and momentum. This model is presently applied to transonic small disturbance theory. It is shown that the effect of the dust is to modify the flow in such a way that it is equivalent to the flow of a clear gas at different freestream speed around an airfoil of a different thickness.

A85-35150#

THE DISCRETE VORTICES FROM A DELTA WING

M. GAD-EL-HAK (Flow Research Co., Kent, WA) and R. F. BLACKWELDER (Southern California, University, Los Angeles, CA; Flow Research Co., Kent, WA) AIAA Journal (ISSN 0001-1452), vol. 23, June 1985, p. 961, 962. (Contract F49620-82-C-0020)

Two large bound vortices generated by leading edge flow separation dominate the flow over delta wings at an angle of attack. The present experimental investigation gives attention to two delta wings with 45- and 60-deg leading edge sweeps that were towed through a deep water channel for flow visualization tests. Attention is given to the leading edge shear layer structure. It is found that the classical large vortices on delta wings originate as a series of smaller vortices shed from the leading edges; these rotate round each other and form larger vortices while moving downstream.

A85-35152#

PERTURBATIONS OF A TRANSONIC FLOW WITH VANISHING SHOCK WAVES

D. NIXON and G. D. KERLICK (Nielsen Engineering and Research, Inc., Mountain View, CA) AIAA Journal (ISSN 0001-1452), vol. 23, June 1985, p. 965-967. refs (Contract F49620-79-C-0054)

An investigation is conducted into the behavior of transonic perturbation theory for the case where shock waves vanish, so that a 'piece-wise' application of the perturbation theory is made necessary by the discontinuity of the equation set. It is noted that, if the incompressible solutions and one transonic solution are known, the range of transonic solutions can be constructed.

O.C.

A85-35153#

UPSTREAM INFLUENCE IN CONICALLY SYMMETRIC FLOW

D. S. DOLLING (Texas, University, Austin, TX) AIAA Journal (ISSN 0001-1452), vol. 23, June 1985, p. 967-969. refs (Contract F49620-81-K-0018)

Experimental upstream influence data in the conically symmetric regime of sharp fin-induced shock wave/turbulent boundary layer interaction are examined, for the cases of adiabatic wall supersonic flows and cold wall, moderately hypersonic flows. The results obtained show that the growth of upstream influence with distance along the shock wave can be expressed as a linear function of the shock wave angle, supporting the idea that such interactions are primarily governed by inviscid mechanisms.

O.C.

A85-35155#

MEAN VELOCITY AND STATIC PRESSURE DISTRIBUTIONS IN A THREE-DIMENSIONAL TURBULENT FREE JET

W. R. QUINN (Saint Francis Xavier University, Antigonish Nova Scotia, Canada), A. POLLARD (Queen's University, Kingston, Ontario, Canada), and G. F. MARSTERS (Transport Canada, Ottawa, Canada) AIAA Journal (ISSN 0001-1452), vol. 23, June 1985, p. 971-973. Sponsorship: Natural Sciences and Engineering Research Council of Canada. Previously cited in issue 17, p. 2444, Accession no. A83-37185. refs (Contract NSERC-A-4310)

A85-35202

AERO-OPTICAL TURBULENT BOUNDARY LAYER/SHEAR LAYER EXPERIMENT ON THE KC-135 AIRCRAFT REVISITED

J. E. CRAIG (Spectron Development Laboratories, Inc., Costa Mesa, CA) and C. ALLEN (USAF, Weapons Laboratory, Kirtland AFB, NM) Optical Engineering (ISSN 0091-3286), vol. 24, May-June 1985, p. 446-454. USAF-supported research. refs

Aberrations occurring as a result of the distortion of optical wavefronts are causing severe degradation to airborne astronomical observations, radiation sensing images, and laser beam propagation from aircraft. Studies have been conducted to explore the feasibility of eliminating or alleviating degradation by means of appropriate approaches. Thus, Gilbert (1980) has conducted KC-135 aero-optical turbulent boundary layer/shear layer experiments,

while Craig et al. (1984) have examined propagation diagnostic techniques for turbulent transonic flow. The present investigation is concerned with a full-scale experiment which expands on previous wind tunnel and airborne experiments. One of the objectives of the experiment is related to a more accurate quantification of the boundary layer and artificial shear layer effects on optical propagation. Another objective is the comparison and correlation of aerodynamic measurement techniques with an optical diagnostic measurement technique. Experimental data are compared with theoretical relations for varying optical apertures.

A85-35260

DETERMINATION OF FORWARD EDGE EDDIES IN DELTA WINGS [BERECHNUNG VON VORDERKANTENWIRBELN AN DELTAFLUEGELN]

P.-M. HARTWICH Aachen, Rheinisch-Westfaelische Technische Hochschule, Fakultaet fuer Maschinenwesen, Dr.-Ing. Dissertation, 1983, 76 p. In German. Sponsorship: Deutsche Forschungsgemeinschaft. refs (Contract DFG-SFB-25)

The incompressible flow around delta wings is studied by numerical integration of the full Navier-Stokes and Euler equations using finite volume technique. A square domain of integration surrounding the flat, infinitesimally thin wings is used for the flow field and is described by Cartesian coordinates attached to the wings. The equations of conservation are given in nonconservative form for primitive variables, and the equation of continuity is formulated as a compatibility condition. With increasing Reynolds number, numerical instabilities occur which can be eliminated by the inclusion of damping factors. The effect of such artificial damping on the differential solution is extensively discussed using the Burger equation as an example. The behavior of the differential solution of the Euler equations in the region of singularity is examined. The results show that the eddy formation at a sharp forward edge in laminar flow can be numerically simulated. C.D.

A85-35500

AN EXPERIMENTAL INVESTIGATION OF THE AERODYNAMICS OF NOZZLE FLOW IN A RECTANGULAR PASSAGE [EKSPERIMENTAL'NOE ISSLEDOVANIE AERODINAMIKI POTOKA V SOPLAKH, RASPOLOZHENNYKH V PRIAMOUGOL'NOM KANALE]

A. A. KHALATOV, V. N. VELICHKO, and V. S. TSVIKLIS (Akademiia Nauk Ukrainskoi SSR, Institut Tekhnicheskoi Teplofiziki, Kiev, Ukrainian, SSR) Promyshlennaia Teplotekhnika (ISSN 0204-3602), vol. 7, no. 2, 1985, p. 13-15. In Russian.

The rates of airflow inside two two-dimensional converging nozzles in the rectangular passage of an aerodynamic tube have been determined experimentally. A complete list of the flow rates is given. It is shown that flow characteristics inside the nozzles (maximum flow cross section, flow density) were related to concurrent flow characteristics.

A85-35577#

THRUST REVERSER EFFECTS ON FIGHTER AIRCRAFT AERODYNAMICS

A. GLEZER, R. V. HUGHES, and B. L. HUNT (Northrop Corp., Aircraft Div., Hawthorne, CA) Journal of Aircraft (ISSN 0021-8669), vol. 22, June 1985, p. 455-461. Research supported by the Northrop Independent Research and Development Program. Previously cited in issue 17, p. 2457, Accession no. A84-38687. refs

A85-35579#

GRID GENERATION FOR WING-TAIL-FUSELAGE CONFIGURATIONS

A. SHMILOVICH (Douglas Aircraft Co., Long Beach, CA; Cornell University, Ithaca, NY) and D. A. CAUGHEY (Cornell University, Ithaca, NY) Journal of Aircraft (ISSN 0021-8669), vol. 22, June 1985, p. 467-472. refs

(Contract N00014-77-C-0033)

An efficient procedure for generating boundary-conforming coordinate systems for three-dimensional wing-tail-body

combinations is presented. A sequence of conformal and shearing transformations is employed to yield a slotted and nearly orthogonal computational domain and the resultant grid is nearly orthogonal almost everywhere. Computational grids for several realistic configurations are shown to illustrate the capability of the mesh generation procedure. The method is computationally more efficient than a number of other grid generation techniques, i.e., numerical methods or algebraic procedures; it allows for the control of orthogonality and requires less computational effort than one sweep of a transonic potential flow solver.

A85-35580*# National Aeronautics and Space Administration. Langley Research Center, Hampton, Va.

ASSESSMENT OF PRELIMINARY PREDICTION TECHNIQUES FOR WING LEADING-EDGE VORTEX FLOWS AT SUPERSONIC SPEEDS

R. M. WOOD and D. S. MILLER (NASA, Langley Research Center, High-Speed Aerodynamics Div., Hampton, VA) Journal of Aircraft (ISSN 0021-8669), vol. 22, June 1985, p. 473-478. refs

A theoretical investigation of the aerodynamics of sharp leading-edge delta wings at supersonic speeds has been conducted. The primary objective of this was to determine the applicability of existing theoretical methods to predict wing separated-flow leading-edge characteristics at conductive to high-lift supersonic flight. Predicted results from two modified linear-theory methods (LTSTAR and VORCAM) are compared with experimental data. Comparison of the two methods for uncambered wings revealed that the LTSTAR code is in much better agreement with experimentally measured vortex strength, vortex position, and total lifting characteristics than the VORCAM code. Selected analysis was also performed with an Euler code, SWINT. The results of this study indicated that the SWINT code was not well suited to the analysis of wings with separated flow at high lift and low supersonic speeds.

A85-35581*# National Aeronautics and Space Administration. Langley Research Center, Hampton, Va.

FUNDAMENTAL AERODYNAMIC CHARACTERISTICS OF DELTA WINGS WITH LEADING-EDGE VORTEX FLOWS

R. M. WOOD and D. S. MILLER (NASA, Langley Research Center, High-Speed Aerodynamics Div., Hampton, VA) Journal of Aircraft (ISSN 0021-8669), vol. 22, June 1985, p. 479-485. refs

An investigation of the aerodynamics of sharp leading-edge delta wings at supersonic speeds has been conducted. The supporting experimental data for this investigation were taken from published force, pressure, and flow-visualization data in which the Mach number normal to the wing leading edge is always less than 1.0. The individual upper- and lower-surface nonlinear characteristics for uncambered delta wings are determined and presented in three charts. The upper-surface data show that both the normal-force coefficient and minimum pressure coefficient increase nonlinearly with a decreasing slope with increasing angle of attack. The lower-surface normal-force coefficient was shown to be independent of Mach number and to increase nonlinearly, with an increasing slope, with increasing angle of attack. These charts are then used to define a wing-design space for sharp leading-edge delta wings. Author

A85-35582*# Texas A&M Univ., College Station. DESIGN PARAMETERS FOR FLOW ENERGIZERS

D. T. WARD and R. S. BINFORD (Texas A & M University, College Station, TX) Journal of Aircraft (ISSN 0021-8669), vol. 22, June 1985, p. 486-489. Research supported by Texas A & M University. Previously cited in issue 03, p. 3, Accession no. A85-13570. refs

(Contract NAG1-344)

A85-35583*# Vigyan Research Associates, Inc., Hampton, Va. AN INVESTIGATION OF THE TABBED VORTEX FLAP

K. D. HOFFLER and D. M. RAO (Vigyan Research Associates, Inc., Hampton, VA) Journal of Aircraft (ISSN 0021-8669), vol. 22, June 1985, p. 490-497. NASA-supported research. Previously cited in issue 21, p. 2988, Accession no. A84-44197. refs

A85-35584#

TRANSONIC SHOCK INTERACTION WITH A TANGENTIALLY INJECTED TURBULENT BOUNDARY LAYER

G. R. INGER (Iowa State University of Science and Technology, Ames, IA) Journal of Aircraft (ISSN 0021-8669), vol. 22, June 1985, p. 498-502. Previously cited in issue 06, p. 704, Accession no. A84-17877. refs (Contract NR PROJECT 061-274)

A85-35586#

APPLICATION OF THE SINGLE-CYCLE OPTIMIZATION APPROACH TO AERODYNAMIC DESIGN

M. H. RIZK (Flow Industries, Inc., Research and Technology Div., Journal of Aircraft (ISSN 0021-8669), vol. 22, June 1985, p. 509-515. Research supported by Flow Industries, Inc. Previously cited in issue 21, p. 2988, Accession no. A84-44193.

National Aeronautics and Space Administration. A85-35587*# Langley Research Center, Hampton, Va.

AXISYMMETRIC BLUFF-BODY DRAG REDUCTION THROUGH **GEOMETRICAL MODIFICATION**

F. G. HOWARD and W. L. GOODMAN (NASA, Langley Research Center, High-Speed Aerospace Div., Hampton, VA) Journal of Aircraft (ISSN 0021-8669), vol. 22, June 1985, p. 516-522. refs

The effect of shoulder radiusing and grooving (longitudinally and circumferentially) the afterbodies of bluff bodies to reduce the base drag at low speeds is investigated experimentally. Shoulder radii as large as 2.75 body diameters are examined. Reynolds number (ReD) based on body diameter varied from 20,000 to 200,000. Results indicate that increasing the shoulder radius to 2.00 body diameters can reduce the drag levels to those of a streamline body having 67 percent greater fineness ratio. For the relatively sharp shoulder case, body drag reductions as large as 50 and 33 percent are obtained using circumferential or Author longitudinal grooves, respectively.

A85-35590*# National Aeronautics and Space Administration. Langley Research Center, Hampton, Va.

SCALE-MODEL TESTS OF AIRFOILS IN SIMULATED HEAVY RAIN

E. C. HASTINGS, JR. and G. S. MANUEL (NASA, Langley Research Center, Low-Speed Aerodynamics Div., Hampton, VA) of Aircraft (ISSN 0021-8669), vol. 22, June 1985, p. 536-540. Previously cited in issue 07, p. 1859, Accession no. A85-19618.

A85-35591#

AN INVERSE BOUNDARY ELEMENT METHOD FOR SINGLE COMPONENT AIRFOIL DESIGN

E. SAINNE (Saab-Scania Aerospace Co., Linkoping, Sweden; Helsinki University of Technology, Espoo, Finland) and S. LAINE (Helsinki University of Technology, Espoo, Finland) Journal of Aircraft (ISSN 0021-8669), vol. 22, June 1985, p. 541-543. Research supported by the Academy of Finland. refs

The design problem posed by the determination of an airfoil contour that corresponds to a prescribed velocity distribution is presently considered for the case of single component airfoils in inviscid incompressible flow. In the stream function method employed, an integral equation is formed for the stream function describing the flow. A straight line element with linearly varying vortex density is used, with control points being placed exactly on the airfoil contour.

A85-35742#

A FAST ALGORITHM OF THE FINITE DIFFERENCE METHOD FOR COMPUTATION OF THE TRANSONIC FLOW PAST AN ARBITRARY **AIRFOIL** WITH CONSERVATIVE THE **FULL-POTENTIAL EQUATION**

H. MINGKE (Nanjing Aeronautical Institute, Nanjing, People's Republic of China) Acta Aerodynamica Sinica, no. 2, 1984, p. 19-24. In Chinese, with abstract in English. refs

Based on the methods developed by Jameson and Holst, a computer program has been developed for computation of the transonic flow past an arbitrary airfoil by the finite difference method. A conformal mapping is applied to map the exterior of the airfoil onto the interior of a circle. By a radial transformation reducing the effects of the singularity at the center of the circle, the use of the perturbation velocity potential is avoided. The governing equation simpler than those used by Jameson and Holst is approximated by a finite difference equation, which is then solved by AF2 iteration scheme in computing plane. The computations of the pressure distribution over the airfoil of NACA 0012 for subcritical and supercritical cases show the results in excellent agreement with those by Holst's method.

A85-35743#

A MIXED FINITE DIFFERENCE ANALYSIS OF THE INTERNAL AND EXTERNAL TRANSONIC FLOW FIELDS OF INLETS WITH

S. LUO, H. SHEN, M. JI, Z. XING (Northwestern Polytechnical University, Xian, Shaanxi, People's Republic of China), S. DONG, and A. HAN (Ministry of Astronautics Industry, 31st Institute, People's Republic of China) Acta Aerodynamica Sinica, no. 2, 1984, p. 25-34. In Chinese, with abstract in English. refs

A mixed finite difference method for calculating the external and internal flow fields around an inlet with a centerbody is presented. The velocity potential equation with a small disturbance in the transverse direction is solved using Cartesian mesh, and irrotational schemes and exact body surface boundary conditions are treated in order to obtain a basic field solution including the shape and location of the shock and the sonic line. Then, the full potential equation is used to improve the accuracy of the computed value of the field variables. The use of multilayer line relaxations along radial lines is effective for an inlet with centerbody, more relaxation sweeps being carried out inside the inlet than outside. Computations have been performed for axisymmetric inlets with different freestream Mach numbers. The results show that the method is promising. C.D.

A85-35747#

EXPERIMENTAL INVESTIGATION OF HEAT TRANSFER TO BLUFF CYLINDERS AND CONES IN HYPERSONIC RAREFIED **GAS FLOW**

Acta Aerodynamica Sinica, no. 2, 1984, p. 61-65. In Chinese, with abstract in English. refs

The report presents an experimental investigation of heat transfer to bluff cylinders and a sharp 10-deg half-angle cone at an angle of attack of 0 deg. The study was conducted in a low-density, hypersonic wind tunnel. Stagnation point and surface heat transfer data are obtained over a range of test conditions: Mach numbers at 12 and 24, unit Reynolds numbers from 1000 to 7000 per centimeter. The approximation formulas of the heat transfer are set up in rarefied transitional regimes. Comparisons are made to previously published experimental results and calculations from these approximation formulas. Author

A85-35749#

AN ITERATION PANEL METHOD FOR PREDICTING THREE DIMENSIONAL SURFACE PRESSURE DISTRIBUTION OF A WING WITH THICKNESS IN THE SUBCRITICAL STEADY TRANSONIC FLOW

B. TONG, L. ZHUANG (University of Science and Technology of China, Hefei, People's Republic of China), and X. LI (Institute of Space Technology of China, People's Republic of China) Acta Aerodynamica Sinica, no. 2, 1984, p. 73-77. In Chinese, with abstract in English. refs

An Iteration Panel Method for solving the nonlinear small-disturbance potential equation in subcritical near-sonic flow past any 3-D symmetrical wing with thickness is presented. Here the local linearization assumption reduces the nonlinear problem to a local linear one, and then the iteration procedure based on the panel method gives approaching values of surface local Mach number and pressure distributions with good accuracy. A pressure modification factor based on the ratio of Karman-Tsien formulae and Prandtl-Glauert formulae has been introduced to accelerate the iteration process.

A85-35751#

A METHOD FOR THE ESTIMATION OF JET INTERFERENCES

G. HUANG (China Aerodynamics Research and Development Centre, People's Republic of China) Acta Aerodynamica Sinica, no. 2, 1984, p. 83-86. In Chinese, with abstract in English. refs

An engineering estimation method is presented and used to calculate jet effects on subsonic afterbody drag. In the method, a line distribution of sinks is used to represent jet entrainments, and a line distribution of sources is used to represent plume effects. Overestimations of plume effects may have to be corrected for in a semiempirical way. This is done by first deducing the correlation between jet solidity and jet-to-free stream velocity ratio using image theory in an incompressible flow. The correlation is then used to correct the plume effects.

A85-35755#

A LOCALLY LINEARIZED PANEL METHOD FOF TRANSUBSONIC FLOW PAST AN OSCILLATING WING

B. TONG, L. ZHUANG (University of Science and Technology of China, Hefei, People's Republic of China), and X. L! (Ministry of Aerospace Industry, Computation Centre, People's Republic of China) Acta Aerodynamica Sinica, no. 3, 1984, p. 20-27. In Chinese, with abstract in English. refs

The local linearization concept is employed to formulate the downwash integral equation for a small-perturbation transonic potential flow past an oscillating wing. A method is described for calculating the transonic and subsonic kernel functions; a generalized doublet-lattice method is then used to determine the unsteady pressure on an oscillating rectangular wing for both the transonic and subsonic flows. Graphs are included for M=0.7 and 0.8. The analysis demonstrates the accuracy of the locally linearized panel method to be superior to that of the conventional linearized methods.

A85-35756#

TRANSONIC PRESSURE DISTRIBUTION COMPUTATIONS OF A FLEXIBLE WING

K. SHEN and X. ZHANG (Shanghai Aviation Industry Corp., Shanghai, People's Republic of China) Acta Aerodynamica Sinica, no. 3, 1984, p. 28-33. In Chinese, with abstract in English. refs

An iteration method is used for computing the transonic pressure distribution on a flexible wing. The aerodynamic force is solved with the second order approximation method for transonic small disturbance potential flow. The structural deflection is computed using the one-dimensional simple beam theory or a two-dimensional flexibility matrix method. The typical computations for M6 flexible wing indicate that the iteration number for flexible wing computation is only slightly more than that for rigid one, and that the influences of the structural deflection on the airload and shock strength are important.

A85-35757#

ON RELAXATION OF TRANSONIC FLOWS AROUND ZERO-LIFT AIRFOIL AND CONVERGENCE OF SELF-CORRECTING WIND TUNNELS

X. LIU and S. LUO (Northwestern Polytechnical University, Xian, Shaanxi, People's Republic of China) Acta Aerodynamica Sinica, no. 3, 1984, p. 34-41. In Chinese, with abstract in English.

With the assumption of small transverse velocity components, the steady transonic potential flow around a symmetric airfoil at a zero angle of attack is computed by the mixed difference method. After some numerical experiments on the stability of various possible schemes of iteration in the relaxation, a stable scheme is found and is used to verify the convergence of two kinds of transonic self-correcting wind tunnels which are based on the pressure distributions along two control surfaces, and one control surface and the airfoil.

A85-35762#

A CALCULATION METHOD OF GROUND EFFECTS FOR THE AIRCRAFT

Z. CHEN (China Aerodynamics Research and Development Centre, People's Republic of China) Acta Aerodynamica Sinica, no. 3, 1984, p. 92-97. In Chinese, with abstract in English.

The influence of ground proximity on the aerodynamic characteristics of a low-flying aircraft are investigated using the finite element analysis for linear and nonlinear boundary conditions. The analysis covers the cases of two-dimensional and three-dimensional wing and the wing-body-tail combinations and takes into consideration flap and elevator deflections. The results agree well with experimental data and previous theoretical results. It is concluded that errors, introduced if linear boundary conditions are used in the lifting line theory, can be eliminated by using nonlinear boundary conditions and the lifting surface theory. L.T.

A85-35763#

ON DETACHED SHOCK WAVE OF SPHERE MOVING WITH TRANSONIC VELOCITIES

Z. ZHENG (Chinese Academy of Sciences, Institute of Mechanics, Beijing, People's Republic of China) Acta Aerodynamica Sinica, no. 3, 1984, p. 98-103. In Chinese, with abstract in English. refs

Based on experimental data an expression for the shock wave profiles of a sphere moving at transonic velocities is presented; the polar form of the equation describes the dimensionless value of shock detachment distance in terms of the freestream Mach number. It is also noted that the equation can be extended to calculate profiles of of shock wave for the case of a hemisphere-cylinder and cones blunted spherically at a half-angle of less than 8 deg. In addition, the results can be applied to studies of wall disturbances and of the flow field in the test section of a transonic wind tunnel.

A85-35764#

FINITE DIFFERENCE COMPUTATION OF THE FLOW AROUND AIRFOILS IN TWO-DIMENSIONAL TRANSONIC SLOTTED WALL WIND TUNNEL

N. ZHANG (Northwestern Polytechnical University, Xian, Shaanxi, People's Republic of China) Acta Aerodynamica Sinica, no. 3, 1984, p. 104-109. In Chinese, with abstract in English. refs

On the basis of a two-dimensional small-disturbance velocity potential equation, the transonic flow around NACA 0012 and RAE 104 airfoils in a slotted wall transonic wind tunnel is computed using the finite difference method. The parameters determined include the solid blockage interference at a zero angle of attack, pressure distributions on the airfoil surface and on the wall slotted in the streamwise direction, and the additional lift coefficient due to an asymmetrical setup of the model in the tunnel test section. Good agreement with available experimental results is noted to exist.

A85-35765#

ADVANCES IN THE STUDY OF SEPARATED FLOWS

F. ZHUANG (Beijing Institute of Aerodynamics, Beijing, People's Republic of China) and H. ZHANG (China Aerodynamics Research and Development Centre, People's Republic of China) Acta Aerodynamica Sinica, no. 4, 1984, p. 1-9. In Chinese, with abstract in English. refs

The numerical simulation of separated flows is reviewed and problems needing further study are indicated on the basis of a Navier-Stokes model. An application of differential topology to qualitative analysis of flow fields is described. The connection between three-dimensional separation and vortex production is discussed.

Author

A85-35766#

SOME PROBLEMS IN DISCRETE VORTEX NUMERICAL MODELLING ON VORTEX MOTION BEHIND A CIRCULAR CYLINDER

G. LING (Chinese Academy of Sciences, Institute of Mechanics, Beijing, People's Republic of China) Acta Aerodynamica Sinica, no. 4, 1984, p. 10-14. In Chinese, with abstract in English. refs

A review of some aspects in discrete vortex numerical modelling on unsteady flow and vortex motion behind a circular cylinder is presented. Consideration is given to (1) the discrete method and the stability of the motion of the vortex sheet, (2) boundary layer separation and the nascent discrete vortices' positions, (3) the secondary vortices problem, and (4) the reduction of circulation of vortices in the wake. Some further works are also indicated.

Author

A85-35767#

NONLINEAR WAVES THEORIES IN VORTEX FLOW

H. MA (University of Science and Technology of China, Hefei, People's Republic of China) Acta Aerodynamica Sinica, no. 4, 1984, p. 15-20. In Chinese, with abstract in English. refs

The current development of nonlinear waves theories in vortex flow is briefly reviewed. The self-induced motion of a single vortex line, the axisymmetric long-wave model of vortex breakdown and the propagation of a non-axisymmetric disturbance along the vortex core are discussed.

Author

A85-35768#

A CALCULATION OF SLENDER DELTA WING WITH LEADING-EDGE SEPARATION BY QUASI-VORTEX-LATTICE METHOD

S. XIONG (Beijing Institute of Aeronautics and Astronautics, Beijing, People's Republic of China) Acta Aerodynamica Sinica, no. 4, 1984, p. 21-26. In Chinese, with abstract in English. refs

The Quasi-Vortex-Lattice method (QVLM) which was used calculating the thin wing without separation has been exended to calculate the slender delta wing with leading-edge separation. The advantage of this method is that the leading-edge boundary condition can be exactly satisfied. It can be used to predict aerodynamic characteristics of wings having partial leading-edge separation. A calculation has been made here for a slender delta wing with complete leading-edge separation and the results are compared with the experimental data. The comparison shows that QVLM can give satisfactory or reasonable results.

A85-35769#

CALCULATION OF THE FLOW AROUND THICK WINGS WITH SEPARATION VORTICES

P. ZHU (Chinese Academy of Sciences, Institute of Computer Technology, Beijing, People's Republic of China) Acta Aerodynamica Sinica, no. 4, 1984, p. 27-33. In Chinese, with abstract in English. refs

A panel method predicting the nonlinear aerodynamic loads

A panel method predicting the nonlinear aerodynamic loads on thick wings with separation vortices is developed. The model employed is simple and visual. The method can be used for arbitrary planform wings with different profiles. A planar quadrilateral panel and a panel that consists of a parallelogram and four triangles are used. In order to obtain a high accuracy, the wing is represented by piecewise continuous quadratic doublet sheet distributions. The

aerodynamic loads on a rectangular wing and on a sweepback wing are computed, and are found to agree well with experimental tests and other theories.

Author

A85-35771#

THE SPLIT-COEFFICIENT MATRIX METHOD FOR SUPERSONIC THREE DIMENSIONAL FLOW

L. ZHANG and X. SHAN (China Aerodynamics Research and Development Centre, People's Republic of China) Acta Aerodynamica Sinica, no. 4, 1984, p. 41-47. In Chinese, with abstract in English.

The split coefficient matrix (SCM) finite-difference method for solving an inviscid steady supersonic flow over a nonsymmetrical body is presented. This method is based on the mathematical theory of characteristics. In the SCM approach, the coefficients are split according to the sign of the characteristic slopes. Forward differences are associated with negative characteristic slopes, while backward differences are associated with positive slope values. A numerical example of the blunt sphere-cones has been worked out to demonstrate good accuracy of SCM in rare mesh. Author

A85-35773#

AN EXPERIMENTAL INVESTIGATION OF FLAP TURBULENT HEAT TRANSFER AND PRESSURE CHARACTERISTICS IN HYPERSONIC FLOW

R. GAO (China Aerodynamics Research and Development Centre, People's Republic of China) Acta Aerodynamica Sinica, no. 4, 1984, p. 56-60. In Chinese, with abstract in English.

Experimental results of flap heat transfer and pressure characteristics on a blunt cone in a shock tunnel are presented. Effects of flap deflection angle, angle of attack, Mach number, and unit Reynolds number are discussed. Results have shown that the flap deflection angle and Mach number are decisive factors, which considerably affect the flap heating, pressure characteristics, and control effectiveness. A correlation between peak heating and peak pressure, and an empirical formula for estimating peak heating are given.

A85-35774#

LDA MEASUREMENTS FOR LEADING EDGE VORTEX CORE OF A STRAKE-WING

Z. LU (Beijing Institute of Aeronautics and Astronautics, Beijing, People's Republic of China) and Y. CHENG (Aviation Ministry, Institute No. 304, People's Republic of China) Acta Aerodynamica Sinica, no. 4, 1984, p. 61-65. In Chinese, with abstract in English.

The axial velocity distribution along the leading edge vortex core of a strake-wing were measured by means of two-dimensional LDA and a hydrogen bubble technique in a water tunnel. The trajectories of the vortex core and the vortex breakdown point which vary with angles of attack are presented. It is shown that axial velocity distribution at different angles of attack can be fitted with a nondimensional curve, but this is not true downstream of the vortex breakdown point because of a dramatic change of the velocity.

A85-35775#

AN EXPERIMENT RESEARCH OF BOUNDARY LAYER CONTROL TECHNIQUE FOR MULTI-COMPONENT AIRFOILS

J. WANG (Northwestern Polytechnical University, Xian, Shaanxi, People's Republic of China) Acta Aerodynamica Sinica, no. 4, 1984, p. 66-69. In Chinese, with abstract in English.

Some research results of boundary-layer control on the wall of a two-dimensional low-speed wind tunnel with a blowing system are described. In the experimental research the airfoil models with single and double slotted trailing edge flaps were adopted. The boundary-layer control is a very effective method to prevent the premature flow separation in the junction corner between the tunnel wall and the airfoil model, and to get rid of the three-dimensional effect for single or multi-component airfoil research. Some of the contrast research results are given by figures, and the selection of the blowing quantity and the disposition of the blowing slots are described.

A85-35777#

NUMERICAL CALCULATION OF SEPARATION FLOW OVER SEVERELY INDENTED BLUNT BODY

S. GAO and G. GU (China Aerodynamics Research and Development Centre, People's Republic of China) Acta Aerodynamica Sinica, no. 4, 1984, p. 75-78. In Chinese, with abstract in English. refs

A time-dependent space-factored implicit numerical procedure solving simplified Navier-Stokes equations is used to calculate an axisymmetric hypersonic viscous flow over a severely indented blunt body. A simple algebraic turbulent model is adopted. The results are compared with another numerical solution by Kutler et al. (1978). A good agreement is found for the wall pressure and heating distribution, although there is some discrepancy for the flow structure. A secondary separation bubble is seen clearly in laminar numerical results, and high-frequency oscillation phenomena are found to be the same as that in the turbulent calculation by Rakich et al. (1978).

A85-35778#

AN IMPLICIT TECHNIQUE FOR COMPUTATION OF BASE FLOWFIELD

C. DONG (Beijing Institute of Information and Control, Beijing, People's Republic of China) Acta Aerodynamica Sinica, no. 4, 1984, p. 79-83. In Chinese, with abstract in English. refs

A new noniterative implicit scheme for computation of the base flowfields are presented. The new implicit scheme for solution of Navier-Stokes equations, based on the SCM technique, is developed by Steger and Warming (1980), for the solution of Euler equations and some properties of the algorithm analogous to the MacCormack algorithm (1981). Unlike usual implicit schemes, the present algorithm does not require the solution of a block tridiagonal system, because it leads to block bidiagonal systems. Numerical results indicate improvement in accuracy for the circulation-region. Furthermore, the computer time required to obtain a converged solution is reduced.

A85-35782#

A NUMERICAL STUDY OF THE SEPARATION FLOW BY NAVIER-STOKES EQUATION PAST A CIRCULAR CYLINDER AND SPHERE

D. DU and J. LI (Northwestern Polytechnical University, Xian, Shaanxi, People's Republic of China) Acta Aerodynamica Sinica, no. 4, 1984, p. 98-101. In Chinese, with abstract in English.

The numerical solution of the steady incompressible viscous flow by a Navier-Stokes equation is discussed. In the case of a circular cylinder, the finite-difference method and the over-relaxation technique are used to solve the problem by iteration. As for a sphere, the Galerkin method is used. Quantities of interest, such as the separation angle and the wake length, are computed.

A85-35783#

THE SEPARATION CRITERIA AND FLOW BEHAVIOR FOR THREE-DIMENSIONAL STEADY SEPARATED FLOW

H. ZHANG (China Aerodynamic Research and Development Centre, People's Republic of China) Acta Aerodynamica Sinica, no. 1, 1985, p. 1-12. In Chinese, with abstract in English. refs

In this paper, the separation criterion and the flow behavior near the separation line are explored for steady three-dimensional viscous flows. The separation (or attachment) criterion is presented. It is proved that the separation line (or attachment line) is a limiting streamline on the wall, the neighboring limiting streamlines are convergent to separation line (or are divergent to attachment line), and that the separation line is not the envelope of limiting streamlines for the flows described by NS equations. In addition, the forms for flow separation, the behavior of the singularity points on the separation line, and problems of deciding separation line are discussed.

A85-35784#

THE AERODYNAMICAL CALCULATION OF THE WING SECTION WITH SEPARATION

Z. ZHU, B. CHEN, and B. ZHANG (Beijing Institute of Aeronautics and Astronautics, Beijing, People's Republic of China) Acta Aerodynamica Sinica, no. 1, 1985, p. 13-21. In Chinese, with abstract in English. refs

A computational method of the flow around the wing section with separation is presented in this paper. The vortex sheet is used to simulate the separation wake. The strength of the vortex sheet is rationally selected. A 'equivalent body' is formed by this vortex sheet with the attached flow region of the wing section. An iterative solution of the viscous/inviscid interaction is used for this 'equivalent body'. The position of the separation point and the shape of the separation wake are simultaneously determined in the iterative procedure. Two typical wing sections have been calculated. The agreement of the computational results with the experimental data is fairly good.

A85-35787#

AN EXPERIMENTAL STUDY OF THE BEHAVIOR OF 3D-TURBULENT BOUNDARY LAYER IN AND OUT OF THE SEPARATION REGION AT WING-PLATE JUNCTION

D. XIN and X. DENG (Beijing Institute of Aeronautics and Astronautics, Beijing, People's Republic of China) Acta Aerodynamica Sinica, no. 1, 1985, p. 39-48. In Chinese, with abstract in English. refs

An experimental study of the behavior of 3D-turbulent boundary layer in and out of the separation region at wing-plate junction has been carried out at low and subsonic speeds. The measurements at ten stations located on two lines for the low speed tests and at two stations with one in and the other outside the separation region for the subsonic speed tests were arranged in order to get some fuller information about the distributions of three mean velocities and six turbulent stresses normal to the flat plate. The results show that the skew-induced 'horse-shoe' vortex formed in the separation region plays an important role in influencing the turbulent behavior there. The method for processing data and the analysis of the experimental results including the effects of pressure gradient and curvature of streamline are also discussed.

A85-35788#

THE EFFECT OF WINGLET ON THE SPATIAL VORTEX OF SLENDER BODY AT HIGH ANGLE OF ATTACK

Z. WANG and G. WU (Nanjing Aeronautical Institute, Nanjing, Jiangsu, People's Republic of China) Acta Aerodynamica Sinica, no. 1, 1985, p. 49-53. In Chinese, with abstract in English. refs

An experimental investigation of the effect of winglet on the spatial vortex of a slender body at high angle of attack is presented. This investigation clearly shows the circulation of the body vortex is minimized by the winglet and the vortex position is lower than that without winglet, so that the asymmetric problem can be solved. The method of fluorescent minituft has been used.

Author

A85-35791#

THE STUDY ON THE WING LEADING EDGE VORTEX BREAKDOWN

B. LIN (Beijing Institute of Aerodynamics, Beijing, People's Republic of China) Acta Aerodynamica Sinica, no. 1, 1985, p. 68-74. In Chinese, with abstract in English. refs

Experimental results on vortex breakdown types, the construction of the breakdown region, and vortex breakdown over wings are discussed. Vortex breakdown phenomena since 1957 visualized in a tube and over wings are summarized. The difference in breakdown construction between tube vortex and the separated vortex of wings is examined, and complex factors affecting the wing leading edge vortex breakdown are pointed out. Current breakdown theory is studied in terms of its three branches: finite transition theory, hydrodynamic instability theory, and vortex core mode. Some interesting problems are posed, and a calculative result for slender delta-wing breakdown is presented. C.D.

A85-35792#

NUMERICAL ANALYSIS OF A 3-D SEPARATED FLOW

Y. MA (Beijing Institute of Aerodynamics, Beijing, People's Republic of China) Acta Aerodynamica Sinica, no. 1, 1985, p. 75-79. In Chinese, with abstract in English.

A one-step difference scheme approximating Navier-Stokes equations was previously used to solve three dimensional shock wave and boundary layer interaction problem. In this paper the computed results are analyzed. Details of the results are depicted. The flow is separated with M=2.94 over flat plate with 10 deg half-angle wedge standing vertically on the plate. The computed results show that the profile, the projection of the velocity vector in the shock plane in the direction parallel to the bottom wall, as a function of y possesses break or departure form. This is because of spiral motion in the interaction region and progressively thinner boundary layer thickness in the higher pressure region behind the shock.

A85-35795#

A METHOD COMPUTING VISCOUS/INVISCID INTERACTION WITH LAMINAR SEPARATION

J. M. WU (Tennessee, University, Knoxville, TN) and Z. CHEN (Beijing Institute of Aerodynamics, Beijing, People's Republic of China) Acta Aerodynamica Sinica, no. 1, 1985, p. 89-95. In Chinese, with abstract in English. refs

Based on the viscous/inviscid interacting model and the integral boundary layer equations, equations for two and three dimensional incompressible laminar viscous/inviscid interaction are formulated which can be used for mild separation and reattachment cases. The computation method and examples are given. The two dimensional solutions agree with available computational and experimental results. The simplicity in formulation and rapidity of calculation make the present method very attractive in dealing with practical problems.

A85-35810

FUNDAMENTALS OF TRANSONIC FLOW

T. H. MOULDEN (Tennessee, University, Tullahoma, TN) New York, Wiley-Interscience, 1984, 346 p. refs

Flow phenomena in transonic aerodynamics are largely dominated by viscous forces, are time-dependent to various degrees, and in virtue of admitting shock waves must be described by nonlinear equations even under the small disturbance assumption. After an overview of gas dynamics, attention is given to small disturbance theory in recognition of the fundamental insights afforded into the transonic regime by it; the influence of viscous forces is then considered, together with the stochastic processes relating to turbulence and shock wave-turbulence interactions.

O.C.

A85-35881

AERODYNAMIC HYSTERESIS IN STATIONARY SEPARATED FLOW PAST ELONGATED BODIES [AERODINAMICHESKII GISTEREZIS PRI STATSIONARNOM OTRYVNOM OBTEKANII UDLINENNYKH TEL]

M. G. GOMAN, S. B. ZAKHAROV, and A. N. KHRABROV (Tsentral'nyi Aerogidrodinamicheskii Institut, Zhukovski, USSR) Akademiia Nauk SSSR, Doklady (ISSN 0002-3264), vol. 282, no. 1, 1985, p. 28-31. In Russian. refs

Separated flow past a conical combination of a delta wing and a fuselage is investigated theoretically assuming the fixed nature of separation lines at the sharp edges of the wing, the absence of separations at the fuselage, the stationary character and the conicity of the separated flow, and the nonviscous global nature of the flow. By using this formulation, symmetrical and nonsymmetrical solutions are obtained for the separated flow problem, and the stability of the solutions is analyzed. Based on the solutions obtained, an explanation is proposed for the effect of aerodynamic hysteresis.

A85-36335

FINITE ELEMENT SOLUTION OF NON-VISCOUS FLOWS IN CASCADES OF BLADES

M. FEISTAUER (Karlova Universita, Prague, Czechoslovakia) (Gesellschaft fuer angewandte Mathematik und Mechanik, Wissenschaftliche Jahrestagung, Regensburg, West Germany, Apr. 16-19, 1984) Zeitschrift fuer angewandte Mathematik und Mechanik (ISSN 0044-2267), vol. 65, no. 4, 1985, p. T 191-T 194.

Irrotational incompressible and subsonic compressible flows through cascades of profiles in a layer of variable thickness are studied numerically on the basis of a stream function formulation under trailing conditions, more suitable for practical applications than the previously considered circulation of velocity. The approach is applied to a cascade of ellipses, with the inlet angle of 45 deg and triangulation formed by 690 vertices and 1232 triangles.

1 T

A85-36339

VISCOUS INFLUENCE IN AXISYMMETRIC LAMINAR SUPERSONIC FLOW OVER BLUNT BODIES

B. MUELLER (Deutsche Forschungs- und Versuchsanstalt fuer Luftund Raumfahrt, Institut fuer Theoretische Stroemungsmechanik, Goettingen, West Germany) (Gesellschaft fuer angewandte Mathematik und Mechanik, Wissenschaftliche Jahrestagung, Regensburg, West Germany, Apr. 16-19, 1984) Zeitschfift fuer angewandte Mathematik und Mechanik (ISSN 0044-2267), vol. 65, no. 4, 1985, p. T 216-T 218. Research supported by the Deutsche Forschungsgeminschaft. refs

A comparison is made between numerical steady-state solutions of Euler and Navier-Stokes equations in the thin-layer approximation of sphere-cone and hemisphere-cylinder shape in order to study viscous effects in an axisymmetric laminar supersonic flow over blunt bodies. The analysis covers freestream Mach numbers between 1.2 and 20.3 and freestream Reynolds numbers of O(100,000). It is found that at supersonic Mach numbers and high Reynolds numbers, the viscous effects on the shape of the shock, on the sonic line location, and on the surface pressure are small, increasing with the viscous interaction parameter for hypersonic flows. The influence of the separation bubble behind the transition from the hemisphere to the cylinder is also investigated.

A85-36340

THEORETICAL DETERMINATION OF PRESSURE COEFFICIENT CP ON DOUBLE WEDGED DELTA WING AND ITS AGREEMENT WITH EXPERIMENTAL RESULTS

A. NASTASE, A. BOZINIS, and R. BERTING (Aachen, Rheinisch-Westfaelische Technische Hochschule, Aachen, West Germany) (Gesellschaft fuer angewandte Mathematik und Mechanik, Wissenschaftliche Jahrestagung, Regensburg, West Germany, Apr. 16-19, 1984) Zeitschrift fuer angewandte Mathematik und Mechanik (ISSN 0044-2267), vol. 65, no. 4, 1985, p. T 220-T 222 refs

The pressure, lift, and pitching moment coefficients of a double-wedged delta wing are determined using the solution of a three-dimensional linearized boundary problem for the dimensionless axial disturbance velocity. The solution satisfies boundary conditions on the wing, at the infinity (forward), and on the characteristic Mach cone of the apex of the wing. To find the presure coefficients on the rear region of the wing, a smoothed approximation of the wing surface was introduced. The theoretical predictions are compared with experimentally obtained data and are noted to show good agreement.

A85-36341

VALIDITY OF SOLUTION OF THREE-DIMENSIONAL LINEARISED BOUNDARY VALUE PROBLEM FOR AXIAL DISTURBANCE VELOCITY U, IN TRANSONIC-SUPERSONIC FLOW

A. NASTASE (Aachen, Rheinisch-Westfaelische Technische Hochschule, Aachen, West Germany) (Gesellschaft fuer angewandte Mathematik und Mechanik, Wissenschaftliche Jahrestagung, Regensburg, West Germany, Apr. 16-19, 1984) Zeitschrift fuer angewandte Mathematik und Mechanik (ISSN 0044-2267), vol. 65, no. 4, 1985, p. T 222-T 225. refs

The validity of the solution of three-dimensional linearized boundary value problem for the dimensionless axial disturbance velocity is verified. The solution satisfies boundary conditions on the wing, at the infinity (forward), and at the characteristic Mach cone at the apex of the wing. The analysis is applied to a delta wing fitted to a central fuselage; dimensionless downwashes of thin and thick symmetrical wing components are given consideration. Experimental data were obtained to verify theoretical results for a wedged delta wing, double-wedged delta wing, fully optimized delta wing, and wedged and cambered rectangular wings for angles of attack ranging from -7 to 7 deg and Mach numbers from 1.25 to 2.2.

A85-36342

NEAR-SONIC SUBSONIC FLOW AROUND A PROFILE - IN PARTICULAR: THE FOOT-POINT STRUCTURE OF A SHOCK AND THE FLOW-REVERSE THEOREM [SCHALLNAHE UNTERSCHALLSTROEMUNG UM PROFILE OHNE ANSTELLUNG INSBESONDERE: FUSSPUNKTLAGE DES STOSSES UND FLOW-REVERSE-THEOREM]

G. SCHNERR and J. ZIEREP (Karlsruhe, Universitaet, Karlsurhe, West Germany) (Gesellschaft fuer angewandte Mathematik und Mechanik, Wissenschaftliche Jahrestagung, Regensburg, West Germany, Apr. 16-19, 1984) Zeitschrift fuer angewandte Mathematik und Mechanik (ISSN 0044-2267), vol. 65, no. 4, 1985, p. T 240-T 243. In German. refs

In a blocked transonic wind tunnel, the maximum value of the Mach number of the oncoming flow attains its maximum value for one-dimensional flow. Experiments on two-dimensional flows have produced blocking Mach numbers surpassing this value. This is due to strong accelerations in transonic profiles reducing the boundary layer thickness and increasing the effective cross-section, which reduces the wall interference. In this paper, experimental studies on the reduction of wall interference conducted on five circular arc lune test sections with thickness parameters between 0.06 and 0.14 are reported. The results are compared with theoretical solutions and the near-sonic similarity solution. C.D.

A85-36344

DESIGN OF A TRANSONIC FLOW WITH COMPRESSION SHOCK [ENTWURF EINER TRANSSONISCHEN STROEMUNG MIT VERDICHTUNGSSTOSS]

H. SOBIECZKY and P. NIEDERDRENK (Deutsche Forschungsund Versuchsanstalt fuer Luft- und Raumfahrt, Goetlingen, West Germany) (Gesellschaft fuer angewandte Mathematik und Mechanik, Wissenschaftliche Jahrestagung, Regensburg, West Germany, Apr. 16-19, 1984) Zeitschrift fuer angewandte Mathematik und Mechanik (ISSN 0044-2267), vol. 65, no. 4, 1985, p. T 248, T 249. In German.

The 'fictive gas' method of Sobieczky, Yu, Fung, and Seebass (1979) for designing shock-free transonic configurations has been used to design shocked flows. The expansion of the shock is demonstrated using a simple example. The flow and shock fields resulting from the calculations are graphically shown.

C.D.

A85-36404

MULTIGRID ACCELERATION OF AN ITERATIVE METHOD WITH APPLICATION TO TRANSONIC POTENTIAL FLOW

Z. NOWAK (Warszawa, Politechnika, Warsaw, Poland) and P. WESSELING (Delft, Technicshe Hogeschool, Delft, Netherlands) IN: Computing methods in applied sciences and engineering, VI; Proceedings of the Sixth International Symposium, Versailles, France, December 12-16, 1983. Amsterdam and New York, North-Holland, 1984, p. 199-217. Research sponsored by the Nederlandse Organisatie voor Zuiver-Wetenschappelijk Onderzoek. refs

The full transonic potential equation is solved numerically with the aid of a multigrid method. The multigrid part of the method is completely divorced from the handling of the nonlinearity, which makes the method relatively simple. A brief outline is given of algebraic aspects of multigrid acceleration of iterative methods for linear problems. The potential equation is discretized with the finite volume technique, using the retarded density concept. The physical domain is mapped numerically onto a rectangle. Results are presented for flows around the NACA 0012 airfoil.

A85-36415

NUMERICAL METHODS FOR THE TIME DEPENDENT COMPRESSIBLE NAVIER-STOKES EQUATIONS

M. O. BRISTEAU (Institut National de Recherche en Informatique et en Automatique, Rocquencourt, Yvelines, France), R. GLOWINSKI (Paris VI, Universite, Paris, France), B. MANTEL, J. PERIAUX, and P. PERRIER (Avions Marcel Dassault-Breguet Aviation, Saint-Cloud, Hauts-de-Seine, France) IN: Computing methods in applied sciences and engineering, VI; Proceedings of the Sixth International Symposium, Versailles, France, December 12-16, 1983. Amsterdam and New York, North-Holland, 1984, p. 565-583. Sponsorship: Direction des Recherches, Etudes et Techniques. refs (Contract DRET-80-321)

In this paper the numerical solution of the time dependent Navier-Stokes equations for compressible viscous fluids is discussed. Using a finite difference method for the time discretization the solution of the original problem is reduced to that of a sequence of nonlinear steady problems. These problems can be solved by least squares and conjugate gradient methods, once an appropriate space discretization by finite element has been defined. Numerical results which concern flows past airfoils are presented.

A85-36675

LARGE CYBER 205 MODEL OF THE EULER EQUATIONS FOR VORTEX-STRETCHED TURBULENT FLOW AROUND DELTA WINGS

A. RIZZI (Flygtekniska Forsoksanstalten, Bromma, Sweden) and C. J. PURCELL (ETA Systems, Inc., St. Paul, MN) Engineering Computations (ISSN 0264-4401), vol. 2, March 1985, p. 63-70. refs

The large-scale numerical simulation of fluid flow is described as a discipline within the field of software engineering. As an example of such work, a vortex flowfield is analyzed for its essential physical flow features, an appropriate mathematical description is presented (the Euler equations with an artificial viscosity model), a numerical algorithm to solve the mathematical equations is described, and the programming methodology which allows us to attain a very high degree of vectorization on the CYBER 205 is discussed. Four simulated flowfields with vorticity shed from wing edges are computed with up to as many as one million grid points and verify the realism of the simulation model. The computed solutions show all the qualitative features that are expected in these flows. The twisted cranked- and-cropped delta case is one where the leading-edge vortex is highly stretched and unstable, displaying ultimately inviscid large-scale turbulent-like phenomena.

Author

N85-25173# Deutsche Forschungs- und Versuchsanstalt fuer Luft- und Raumfahrt, Goettingen (West Germany). Inst. fuer Aeroelastik.

TRANSONIC PRESSURE DISTRIBUTIONS ON A TWO-DIMENSIONAL 0012 AND SUPERCRITICAL MBB-A3 PROFILE OSCILLATING IN HEAVE AND PITCH

H. TIEBSTEIN and R. VOSS In AGARD Transonic Unsteady Aerodyn, and its Aeroelastic Appl. 24 p Jan. 1985 refs Avail: NTIS HC A14/MF A01

Steady and unsteady aerodynamic data were measured on 2-d rectangular wings with a NACA 0012 and a supercritical MBB-A3 profile. The tests were performed in the DFVLR Transonic Wind Tunnel in Gottingen. Both wings were oscillated in pitch about the c/4 axis, the wing with the MBB-A3 profile was also oscillated in heave to generate the unsteady aerodynamic pressure data. The purpose of the wind tunnel tests was primarily to measure data for use in the development and assessment of transonic analytical codes. Systematic measurements were performed with respect to Mach number, reduced frequency, incidence and amplitude of oscillation. The test results show clearly the peculiar unsteady behavior of transonic flow, particularly the strong nonlinearities associated with shock and higher incidences. Emphasis is also placed on the higher harmonic parts of unsteady pressure induced by the occurrence of shock. The measured data serve well as a basis for comparison with corresponding theoretical results. Comparisons between measurements and numerical results from the finite difference code LTRAN2 and the field panel code PTRAN2 show fairly good agreement. Most of the results in this presentation were obtained from MBB-A3 profile.

N85-25174# National Aeronautics and Space Administration. Ames Research Center, Moffett Field, Calif.

NUMERICAL STUDIES OF UNSTEADY TRANSONIC FLOW OVER OSCILLATING AIRFOIL

W. J. CHYU and S. S. DAVIS *In* AGARD Transonic Unsteady Aerodyn, and its Aeroelastic Appl. 22 p Jan. 1985 refs Document previously announced as N83-12316 Avail: NTIS HC A14/MF A01 CSCL 01A

A finite difference solution to the Navier-Stokes equations combined with a time varying grid generation technique was used to compute unsteady transonic flow over an oscillating airfoil. These computations were compared with experimental data (obtained at Ames Research Center) which form part of the AGARD standard configuration for aeroelastic analysis. A variety of approximations to the full Navier-Stokes equations was used to determine the effect of frequency, shock wave motion, flow separation, and airfoil geometry on unsteady pressures and overall air loads. Good agreement is shown between experiment and theory with the limiting factor being the lack of a reliable turbulence model for high Reynolds number, unsteady transonic flows.

N85-25175# National Aerospace Lab., Amsterdam (Netherlands).

ANALYSIS OF TRANSONIC AERODYNAMIC CHARACTERISTICS FOR A SUPERCRITICAL AIRFOIL OSCILLATING IN HEAVE, PITCH AND WITH OSCILLATING FLAP

R. C. DENBOER and R. HOUWINK In AGARD Transonic Unsteady Aerodyn, and its Aeroelastic Appl. 15 p Jan. 1985 refs Sponsored in part by Netherlands Agency for Aerospace Programs

Avail: NTIS HC A14/MF A01

An analysis is given of the unsteady aerodynamic characteristics of an oscillating supercritical airfoil with a thickness of 12% chord. Experimental data were obtained in the National Aerospace Laboratory (NLR) pilot tunnel for pitching, heaving and flap rotation, with Mach number, mean incidence, frequency and amplitude as parameters. The influence of these parameters is discussed in physical terms, with special emphasis on flow conditions with shock induced separation and aerodynamic resonance. Both for attached and separated flow, examples are presented of the use of experimental unsteady airloads in flutter computations for a wind

tunnel model of a supercritical wing, and in correlation with results of viscous transonic flow computations.

M.G.

N85-25176*# National Aeronautics and Space Administration. Langley Research Center, Hampton, Va. Unsteady Aerodynamics Branch.

EXPERIENCE WITH TRANSONIC UNSTEADY AERODYNAMIC CALCULATIONS

J. W. EDWARDS, S. R. BLAND, and D. A. SEIDEL *In* AGARD Transonic Unsteady Aerodyn. and its Aeroelastic Appl. 21 p Jan. 1985 refs Document previously announced as N84-32353 Avail: NTIS HC A14/MF A01 CSCL 01A

Comparisons of calculated and experimental transonic unsteady pressures and airloads for four of the AGARD Two Dimensional Aeroelastic Configurations and for a rectangular supercritical wing are presented. The two dimensional computer code, XTRAN2L, implementing the transonic small perturbation equation was used to obtain results for: (1) pitching oscillations of the NACA 64A010A; NLR 7301 and NACA 0012 airfoils; (2) flap oscillations for the NACA 64A006 and NRL 7301 airfoils; and (3) transient ramping motions for the NACA 0012 airfoils. Results from the three dimensional code XTRAN3S are compared with data from a rectangular supercritical wing oscillating in pitch. These cases illustrate the conditions under which the transonic inviscid small perturbation equation provides reasonable predictions.

N85-25177# Royal Aircraft Establishment, Farnborough (England).

CALCULATION OF HARMONIC AERODYNAMIC FORCES OF AEROFOILS AND WINGS FROM THE EULER EQUATIONS

D. J. SALMOND *In* AGARD Transonic Unsteady Aerodyn. and its Aeroelastic Appl. 17 p Jan. 1985 refs Avail: NTIS HC A14/MF A01

A method developed to solve the Euler equations to obtain transonic aerodynamic forces on oscillating and wings is described. It is an extension of the implicit, finite difference method used by Pulliam and Steger to solve the Euler equations for the steady, transonic flow past an airfoil. Results in the form of steady pressure distributions and unsteady first harmonic, unsteady pressure coefficients are presented. Comparisons with the experimental results of Davis and Malcolm for the NACA 64A010 (Ames model) airfoil and those of Mabey for the AGARD tailplane are included.

M.G.

N85-25178# Office National d'Etudes et de Recherches Aerospatiales, Leclerc (France).

CALCULATION OF UNSTEADY TRANSONIC SEPARATED FLOWS BY VISCOUS-INVISCID INTERACTION

P. GIRODROUX-LAVIGNE and J. C. LEBALLEUR In AGARD Transonic Unsteady Aerodyn. and its Aeroelastic Appl. 18 p Jan. 1985 refs In FRENCH; ENGLISH summary Original document previously announced as A85-12621

Avail: NTIS HC A14/MF A01

A technique based on viscid-inviscid flow interaction is used to describe separated and unseparated unsteady transonic flows over airfoils. A semi-implicit and time-consistent numerical formulation with semi-implicit relaxation provides strong coupling, and a local mesh clustering expresses the shock wave-boundary layer interaction. Direct and inverse mode solutions are defined for the boundary layer and wake defect integrals. The integral equations are closed by using instantaneous boundary layer profiles and defining a set of transport equations for turbulence. A small perturbation equation accounts for the inviscid flow. Sample results are calculated for flows over a NLG 7301 airfoil, a NACA 64 A 010 airfoil with shock-induced separation, and an oscillating RA 16 SC1 airfoil with a spoiler.

N85-25179# British Aerospace Aircraft Group, Woodford (England).

À SEMI-EMPIRICAL UNSTEADY TRANSONIC METHOD WITH SUPERSONIC FREE STREAM

M. J. GREEN and D. LAMBERT In AGARD Transonic Unsteady Aerodyn, and its Aeroelastic Appl. 16 p Jan. 1985 refs Avail: NTIS HC A14/MF A01

Garner's semi-empirical method for predicting oscillatory transonic aerodynamic characteristics on wings was extended to Mach numbers greater than unity. The object is to provide an economical means of carrying out transonic flutter calculations at a time when more sophisticated and costly methods are not available for routine use. To predict the unsteady transonic behavior, the method combines steady transonic pressures, obtainable from theory or experiment, with unsteady velocity potentials provided by linearized supersonic theory. Experimental quasisteady data obtained from a series of wind tunnel tests carried out at RAE Bedford on a low aspect ratio wing were used to predict the unsteady pressures at non-zero frequencies. These results were compared with the corresponding unsteady measurements. The method was found to be inadequate near the wing tip and an alternative approach is proposed. Preliminary results show a marked improvement in this region.

N85-25180# National Aeronautics and Space Administration. Ames Research Center, Moffett Field, Calif.

STATUS AND PROSPECTS OF COMPUTATIONAL FLUID DYNAMICS FOR UNSTEADY TRANSONIC FLOW

W. J. MCCROSKEY (Army Aeromechanics Lab.), P. KUTLER, and J. C. BRIDGMAN *In* AGARD Transonic Unsteady Aerodyn. and its Aeroelastic Appl. 24 p Jan. 1985 refs Document previously announced as N85-12037

Avail: NTIS HC A14/MF A01 CSCL 20D

Applications of computational aerodynamics to aeronautical research, design, and analysis have increased rapidly over the past decade, and these applications offer significant benefits to aeroelasticians. The past developments are traced by means of a number of specific examples, and the trends are projected over the next several years. The crucial factors that limit the present capabilities for unsteady analyses are identified; they include computer speed and memory, algorithm and solution methods, grid generation, turbulence modeling, vortex modeling, data processing, and coupling of the aerodynamic and structural dynamic analyses. The prospects for overcoming these limitations are presented, and many improvements appear to be readily attainable. If so, a complete and reliable numerical simulation of the unsteady, transonic viscous flow around a realistic fighter aircraft configuration could become possible within the next decade. The possibilities of using artificial intelligence concepts to hasten the achievement of this goal are also discussed.

N85-25181# Office National d'Etudes et de Recherches Aerospatiales. Paris (France).

IMPROVEMENT AND EXTENSION OF A NUMERICAL PROCEDURE FOR THE THREE DIMENSIONAL UNSTEADY TRANSONIC FLOWS

P. MULAK and J. J. ANGELINI *In* AGARD Transonic Unsteady Aerodyn. and its Aeroelastic Appl. 12 p Jan. 1985 refs In FRENCH; ENGLISH summary

Avail: NTIS HC A14/MF A01

A numerical procedure was developed at ONERA to solve the unsteady transonic flow problems under potential flow and small disturbance approximations, in the case of rectangular or simple swept wings. The use of an alternating direction implicid procedure (ADI) and a functional approach for potential flow allowed a very little computer time consummation and a correct approximation for the small disturbance equation with consistent boundary conditions. The purpose is to extend the method to most general planform wings, including highly swept wings, and to insure correct swept shock jump conditions in any case. Calculations will be compared with experiments made on supercritical wings.

N85-25183# Lockheed-Georgia Co., Marietta.

COMPUTATION OF UNSTEADY TRANSONIC FLOWS ABOUT TWO-DIMENSIONAL AND THREE-DIMENSIONAL AGARD STANDARD CONFIGURATIONS

J. B. MALONE, S. Y. RUO, and N. L. SANKAR (Georgia Inst. of Tech.) In AGARD Transonic Unsteady Aerodyn. and its Aeroelastic Appl. 14 p Jan. 1985 refs

Avail: NTIS HC A14/MF A01

Three state-of-the-art, finite-difference computer programs which were developed for the prediction of unsteady transonic flows about airfoil and wing configurations are examined. Descriptions of each computational procedure are given. Numerical results are compared to experimental data for several 2D and 3D AGARD standard configurations. In addition, computational results are presented for a low aspect-ratio wing planform for which a large, experimental data-base is available.

N85-25184# Dassault-Breguet Aviation, St. Cloud (France).
CALCULATION OF UNSTEADY TRANSONIC FLOW AROUND
A HIGH SWEPT WING

A. LAURENT *In* AGARD Transonic Unsteady Aerodyn. and its Aeroelastic Appl. 24 p Jan. 1985 refs in FRENCH; ENGLISH summary

Avail: NTIS HC A14/MF A01

The calculation of the unsteady transonic flow around a highly swept wing has led to development of a three-dimensional fully conservative code from the two-dimensional ideas of Murman and Cole using a finite difference scheme and an alternating direction implicit method. Extension to the three dimensional-problem of the transonic small disturbance method (the NLR equation) requires the investigation of the direction and type of flow locally. This approach allows the calculation in the physical plan (i.e., without any space transformation). Results on a NACA0012 thirty degrees swept wing, at a flying point, show the co-existence, along the span, of the three kinds of shock motion, as TIDJEMAN found in two-dimensional flows. Some calculations correlated with the experiment on the clean MIRAGE F1 wing tested by ONERA in 1982 will be shown as well as a few test cases of the NORA wing. In view of the aeroelastic implications, attention will be paid to the non-linearities of the phenomena encountered.

N85-25185*# National Aeronautics and Space Administration. Ames Research Center, Moffett Field, Calif.

UNSTEADY TRANSONIC AERODYNAMIC AND AEROELASTIC CALCULATIONS ABOUT AIRFOILS AND WINGS

P. M. GOORJIAN and G. P. GURUSWAMY (Informatics General Corp., Palo Alto, Calif.) *In* AGARD Transonic Unsteady Aerodyn. and its Aeroelastic Appl. 31 p Jan. 1985 refs Document previously announced as N84-31092

Avail: NTIS HC A14/MF A01 CSCL 20D

The development and application of transonic small disturbance codes for computing two dimensional flows, using the code ATRAN2, and for computing three dimensional flows, using the code ATRAN3S, are described. Calculated and experimental results are compared for unsteady flows about airfoils and wings, including several of the cases from the AGARD Standard Aeroelastic Configurations. In two dimensions, the results include AGARD priority cases for the NACA 54A006, NACA 64A010, NACA 0012, and MBB-A3 airfoils. In three dimensions, the results include flow about the F-5 wing, a typical wing, and the AGARD rectangular wings. Viscous corrections are included in some calculations, including those for the AGARD rectangular wing. For several cases, the aerodynamic and aeroelastic calculations are compared with experimental results.

N85-25187# National Aerospace Lab., Tokyo (Japan).
THE DEVELOPMENT OF UNSTEADY TRANSONIC 3-D FULL
POTENTIAL CODE AND ITS AEROELASTIC APPLICATIONS
K. ISOGAI In AGARD Transonic Unsteady Aerodyn. and its
Aeroelastic Appl. 25 p Jan. 1985 refs

Avail: NTIS HC A14/MF A01

The unsteady transonic 3-D full potential code (USTF3), which is based on a two-step semi-implicit time-marching finite difference

technique, is outlined. To validate the code the unsteady pressure distributions on the oscillating horizontal tail model (NORA WING) and on the RAE swept tapered wing with oscillating part-span control surface are calculated and compared with the experimental results. The results of the aeroelastic applications of the code. including the static and dynamic aeroelastic response calculations of a high-aspect-ratio transport wing and the time domain numerical simulation of an active control system for a supercritical wing, are

N85-25200 North Carolina State Univ., Raleigh. A NEW IMPLICIT PLUS MINUS SPLITTING METHOD FOR THE SOLUTION OF THE EULER EQUATIONS IN THE TRANSONIC FLOW REGIME Ph.D. Thesis

C. M. SEAFORD 1984 100 p

Avail: Univ. Microfilms Order No. DA8429010

A plus minus flux vector splitting formulation of the two-dimensional time dependent Euler equations in strong conservation law form for a system of generalized body conforming curvilinear coordinates was developed and is based on the mathematical property of hyperbolic equations and the well-established theory of characteristics. The spatial flux vectors of the conservation law equations are split in terms of the sign of the characteristic speeds of the coefficient matrices. One-sided difference operators are then applied to each split flux vector. The conservation of energy equation is satisfied by the statement that the flow is adiabatic. Hence, the number of governing equations is reduced from 4 to 3. The finite difference equations are solved by means of a relaxation method based on the Peaceman-Rachford scheme. Such a procedure, conjunction with the implementation of implicit boundary conditions, yields a robust code and improved convergence history. Results obtained for flows over various airfoils and a full circular cylinder with similar results obtained from existing Euler codes are compared. Several solutions of a symmetrical NACA 0012 at various Mach numbers and angles of attack are compared and the solution of the flow field of a cambered NACA 64A410 is presented. Dissert. Abstr.

Virginia Polytechnic Inst. and State Univ., N85-25201*# Blacksburg. Mechanical Engineering.

EXPERIMENTAL AND ANALYTICAL INVESTIGATION OF FAN FLOW INTERACTION WITH DOWNSTREAM STRUTS Interim Report, 16 Jun. 1984 - 15 Mar. 1985

T. L. OLSEN, W. F. NG, and W. F. OBRIEN, JR. Apr. 1985 42

(Contract NAG1-486)

(NASA-CR-175756; NAS 1.26:175756; IR-1) Avail: NTIS HC A03/MF A01 CSCL 01A

An investigation which was designed to provide insight into the fundamental aspects of fan rotor-downstream strut interaction was undertaken. High response, miniature pressure transducers were embedded in the rotor blades of an experimental fan rig. Five downstream struts were placed at several downstream locations in the discharge flow annulus of the single-stage machine. Significant interaction of the rotor blade surface pressures with the flow disturbance produced by the downstream struts was measured. Several numerical procedures for calculating the quasi-steady rotor response due to downstream flow obstructions were developed. A preliminary comparison of experimental and calculated fluctuating blade pressures on the rotor blades shows general agreement between the experimental and calculated values. G.L.C.

N85-25202*# Analytical Methods, Inc., Redmond, Wash. UNSTEADY ANALYSIS OF ROTOR BLADE TIP FLOW Final Report

B. MASKEY and B. M. RAO Washington NASA May 1985

(Contract NAS1-15472)

(NASA-CR-3868; NAS 1.26:3868; AMI-8412) Avail: NTIS HC A04/MF A01 CSCL 01A

The development of the VSAERO-TS and VSAERO-H computer programs for calculating the unsteady aerodynamic characteristics

of arbitrarily shaped wings oscillating in pitch is presented. The effect of several wake parameters on chordwise pressure distribution in VSAERO-TS is given and the convergence characteristics of both programs are discussed. In the program, the influence coefficient for each panel is formulated for a planar surface and so a skewed panel is represented by a projected flat quadrilateral lying in the mean plane. Since panels in the extreme roll-up region of the tip vortex are highly skewed the program was modified to treat each highly skewed panel as a pair of triangles. The programs are validated by comparing the chordwise pressure distribution of several blade tip planforms with experimental data. The comparison, for the most part, is good. The triangular panel representation improved the chordwise pressure distribution near the tip region for higher mean angle of

N85-25203*# National Aeronautics and Space Administration. Ames Research Center, Moffett Field, Calif.

AERODYNAMIC TRANSONIC AND **AEROELASTIC** CHARACTERISTICS OF A VARIABLE SWEEP WING

P. M. GOORJIAN, G. P. GURUSWAMY (Informatics General Corp., Palo Alto, Calif.), H. IDE, and G. MILLER (Rockwell International, Los Angeles, Calif.) Feb. 1985 18 p refs (NASA-TM-86677; A-85119; NAS 1.15:86677) Avail: NTIS HC

A02/MF A01 CSCL 01A

The flow over the B-1 wing is studied computationally, including the aeroelastic response of the wing. Computed results are compared with results from wind tunnel and flight tests for both low-sweep and high-sweep cases, at 25.0 deg. and 67.5 deg., respectively, for selected transonic Mach numbers. The aerodynamic and aeroelastic computations are made by using the transonic unsteady code ATRAN3S. Steady aerodynamic computations compare well with wind tunnel results for the 25.0 deg. sweep case and also for small angles of attack at the 67.5 deg, sweep case. The aeroelastic response results show that the wing is stable at the low sweep angle for the calculation at the Mach number at which there is a shock wave. In the higher sweep case, for the higher angle of attack at which oscillations were observed in the flight and wind tunnel tests, the calculations do not show any shock waves. Their absence lends support to the hypothesis that the observed oscillations are due to the presence of leading edge separation vortices and are not due to shock wave motion as was previously proposed. Author

N85-25204*# National Aeronautics and Space Administration. Ames Research Center, Moffett Field, Calif.

PREDICTION OF VORTEX-INDUCED LOADS ON WIND-TUNNEL **TURNING VANES**

J. C. ROSS Mar. 1985 28 p refs

(NASA-TM-86678; A-85123; NAS 1.15:86678) Avail: NTIS HC A03/MF A01 CSCL 01A

Models tested in the National Full-Scale Aerodynamic Complex at NASA Ames Research Center can generate strong wake vortices which in turn can induce large increases in the local loads on the turning vanes located downstream from the two test sections. A 3-D panel method which models wake roll up (VSAERO) was used to estimate the magnitude of these loads. In the simulation a rectangular wing at angle of attack sheds a wake which is allowed to roll up and interact with a smaller chord, high-aspect ratio wing which represents a single vane. Results agree well with experimental data and are consistent with previously reported results. A method is given for correcting the panel code results for the effects of vane set solidity and of the vortex passage through a diffuser before it interacts with the vane set. Estimates of the induced vortex loads on the vane sets downstream from the 40- by 80- and 80- by 120-foot test sections indicate that the induced local loads on a van can, in some cases, be more than 50% of the steady-state turning loads of an individual vane.

Author

N85-25205*# National Aeronautics and Space Administration. Ames Research Center, Moffett Field, Calif.

APPROXIMATE NEUTRAL POINT OF A SUBSONIC CANARD AIRCRAFT

J. D. PHILLIPS Apr. 1985 12 p refs

(NASA-TM-86694; A-85151; NAS 1.15:86694) Avail: NTIS HC A02/MF A01 CSCL 01A

An approximate formula is derived for the position of the neutral point in canard aircraft. This formula accounts for the aerodynamic interference between the wing (rear wing) and the canard (forward wing). Topics covered include determination of the canard downwash derivative, determination of the canard and wing liftslopes including the aerodynamic interference, and calculation of the neutral point position.

A.R.H.

N85-25206*# National Aeronautics and Space Administration. Ames Research Center, Moffett Field, Calif.

NONLINEAR PROBLEMS IN FLIGHT DYNAMICS INVOLVING AERODYNAMIC BIFURCATIONS

M. TOBAK and G. T. CHΛPMΛN Mar. 1985 18 p refs Presented at the AGARD Symp. on Unsteady Aerodyn. Fundamentals and Appl. to Aircraft Dyn., Goettingen, West Germany, 6-9 May 1985

(NASA-TM-86706; A-85179; NAS 1.15:86706) Avail: NTIS HC A02/MF A01 CSCL 01A

Aerodynamic bifurcation is defined as the replacement of an unstable equilibrium flow by a new stable equilibrium flow at a critical value of a parameter. A mathematical model of the aerodynamic contribution to the aircraft's equations of motion is amended to accommodate aerodynamic bifurcations. Important bifurcations such as, the onset of large-scale vortex-shedding are defined. The amended mathematical model is capable of incorporating various forms of aerodynamic responses, including those associated with dynamic stall of airfoils.

N85-25208*# North Carolina State Univ., Raleigh. Mechanical and Aerospace Engineering Dept.

AN EXPLORATORY STUDY OF APEX FENCE FLAPS ON A 74 DEG DELTA WING

R. A. WAHLS and R. J. VESS May 1985 30 p refs (Contract NCC1-46)

(NASA-CR-172463; NAS 1.26:172463) Avail: NTIS HC A03/MF A01 CSCL 01A

An exploratory wind tunnel investigation was performed to observe the flow field effects produced by vertically deployed apex fences on a planar 74 degree delta wing. The delta shaped fences, each comprising approximately 3.375 percent of the wing area, were affixed along the first 25 percent of the wing leading edge in symmetric as well as asymmetric (i.e., fence on one side only) arrangements. The vortex flow field was visualized at angles of attack from 0 to 20 degrees using helium bubble and oil flow techniques; upper surface pressures were also measured along spanwise rows. The results were used to construct a preliminary description of the vortex patterns and induced pressures associated with vertical apex fence deployment. The objective was to obtain an initial evaluation of the potential of apex fences as vortex devices for subsonic lift modulation as well as lateral directional control of delta wing aircraft.

N85-25209*# North Carolina State Univ., Raleigh. Dept. of Mechanical and Aerospace Engineering.

INVESTIGATION OF THE VORTEX TAB M.S. Thesis

K. D. HOFFLER May 1985 79 p refs

(Contract NCC1-46)

(NASA-CR-172586; NAS 1.26:172586) Avail: NTIS HC A05/MF A01 CSCL 01A

An investigation was made into the drag reduction capability of vortex tabs on delta wing vortex flaps. The vortex tab is an up-deflected leading edge portion of the vortex flap. Tab deflection augments vortex suction on the flap, thus improving its thrust, but the tab itself is drag producing. Whether a net improvement in the drag reduction can be obtained with vortex tabs, in comparison with plane vortex flaps of the same total area, was the objective

of this investigation. Wind tunnel tests were conducted on two models, and analytical studies were performed on one of them using a free vortex sheet theory.

Author

N85-25210*# Old Dominion Univ., Norfolk, Va. Dept. of Mechanical Engineering and Mechanics.

STUDIES ON THE INTERFERENCE OF WINGS AND PROPELLER SLIPSTREAMS Final Report

R. K. PRABHU and S. N. TIWARI May 1985 113 p refs (Contract NCC1-65)

(NASA-CR-175753; NAS 1.26:175753) Avail: NTIS HC A06/MF A01 CSCL 01A

The small disturbance potential flow theory is applied to determine the lift of an airfoil in a nonuniform parallel stream. The given stream is replaced by an equivalent stream with a certain number of velocity discontinuities, and the influence of these discontinuities is obtained by the method of images. Next, this method is extended to the problem of an airfoil in a nonuniform stream of smooth velocity profile. This model allows perturbation velocity potential in a rotational undisturbed stream. A comparison of these results with numerical solutions of Euler equations indicates that, although approximate, the present method provides useful information about the interaction problem while avoiding the need to solve the Euler equations.

N85-25212*# Stanford Univ., Calif. Dept. of Aeronautics and Astronautics.

ANALYSIS OF SELECTED PROBLEMS INVOLVING VORTICAL FLOWS

L. ROBERTS, D. J. LEE, and N. J. MOURTOS Apr. 1985 80 p refs

(Contract NCC2-149)

(NASA-CR-177347; NAS 1.26:177347) Avail: NTIS HC A05/MF A01 CSCL 01A

Three selected problems involving vortical flows are analyzed and discussed including: the trailing vortex behind a wing; rotor blade-vortex interaction; and the leading edge vortex on a flat plate.

N85-25213*# Stanford Univ., Calif. Dept. of Aeronautics and Astronautics.

ON THE STRUCTURE OF THE TURBULENT VORTEX

L. ROBERTS *In its* Anal. of Selected Probl. Involving Vortical Flows p 6-17 Apr. 1985 refs Previously announced as N84-12102

Avail: NTIS HC A05/MF A01 CSCL 01A

The trailing vortex generated by a lifting surface, the structure of its turbulent core and the influence of axial flow within the vortex on its initial persistence and on its subsequent decay are described. Similarity solutions of the turbulent diffusion equation are given in closed form and results are expressed in sufficiently simple terms that the influence of the lifting surface parameters on the length of persistence and the rate of decay of the vortex can be evaluated.

N85-25214*# Stanford Univ., Calif. Dept. of Aeronautics and Astronautics.

INTERACTION OF A TURBULENT VORTEX WITH A LIFTING SURFACE

D. J. LEE and L. ROBERTS In its Anal. of Selected Probl. Involving Vortical Flows p 18-28 Apr. 1985 refs Previously announced in IAA as A84-19452

Avail: NTIS HC A05/MF A01 CSCL 01A

The impulsive noise due to blade-vortex-interaction is analyzing in the time domain for the extreme case when the blade cuts through the center of the vortex core with the assumptions of no distortion of the vortex path or of the vortex core. An analytical turbulent vortex core model, described in terms of the tipulative parameters, is used and its effects on the unsteady loading and maximum acoustic pressure during the interaction are determined.

N85-25215*# Stanford Univ., Calif. Dept. of Aeronautics and Astronautics.

FLOW PAST A FLAT PLAT WITH A VORTEX/SINK COMBINATION

N. J. MOURTOS In its Anal. of Selected Probl. Involving Vortical Flows p 29-77 Apr. 1985 refs (JIAA-TR-58) Avail: NTIS HC A05/MF A01 CSCL 01A

An attempt was made to model the so called leading edge vortex which forms over the leading edge of delta wings at high angles of attack. A simplified model was considered, namely that of a two-dimensional, inviscid, incompressible steady flow around a flat plate at an angle of attack with a stationary vortex detached on top, as well as a sink to simulate the strong spanwise flow. The results appear to agree qualitatively with experiments. A comparison was also made between the lift and the drag of this model and the corresponding results for two classical solutions: (1) that of totally attached flow over the plate with the Kutta condition satisfied at the trailing edge only; and (2) the Helmholtz solution of totally separated flow over the plate.

N85-25218# Stanford Univ., Calif. Dept. of Aeronautics and Astronautics.

UNSTEADY GAS DYNAMICS PROBLEMS RELATED TO FLIGHT VEHICLES Final Report, 1 Apr. 1979 - 31 Mar. 1984

H. ASHLEY May 1984 10 p (Contract AF-AFOSR-0061-79)

(AD-A151187; AFOSR-85-0166TR) Avail: NTIS HC A02/MF A01 CSCL 20D

This report summarizes research efforts in unsteady aerodynamics and aeroelasticity.

N85-25219# Naval Postgraduate School, Monterey, Calif. DESIGN OF APPARATUS FOR THE DETERMINATION OF AERODYNAMIC DRAG COEFFICIENTS OF AUTOMOBILES M.S.

B. R. GRITTE Jun. 1984 80 p (AD-A151842) Avail: NTIS HC A05/MF A01 CSCL 20D

There are three major components of the total resistance to motion of road vehicles: aerodynamic drag, rolling resistance in the form of tire friction on road surfaces and mechanical resistance in the form of bearing friction. Apparatus constructed at the naval Postgraduate School, Monterey, CA, employs the measurement of total drag (aerodynamic drag + rolling resistance drag + mechanical drag) by means of coastdown testing and the measurement of rolling resistance and mechanical drag in an aerodynamic shielding trailer to determine the aerodynamic drag. Data acquisition and reduction is carried out with a portable dedicated minicomputer system. The apparatus is designed to yield drag coefficients with an estimated uncertainty of about one percent.

N85-26613# National Aerospace Lab., Tokyo (Japan). COMPUTER SOFTWARE FOR AERODYNAMIC DESIGN OF AIRCRAFT DEVELOPED WITHIN THE NATIONAL AEROSPACE LABORATORY

H. ENDO In its Proc. of the NAL Symp. on Aircraft Computational Aerodyn. p 7-16 1983 refs In JAPANESE Avail: NTIS HC A10/MF A01

A computer was first introduced to the National Aerospace Laboratory in 1960. Subsequent introduction of increasingly more sophisticated models played important roles in the active research conducted by the laboratory. Acquisition of FACOM 230-75AP, the first vector computer in Japan, resulted in the start of software designing for full utilization of a large, ultra-high speed computer. The analytical programs developed by the laboratory include FLOW, PNCCP, TSFOIL, AFMESH, NSFOIL, SPWING, and AFPWING, while notable design programs are TSFD, INVERSE, SPWD, and BLAY. In designing these softwares, the laboratory is aware of importance of organizing joint projects to avoid unnecessary expenditures and waste of manpower, confirmation of reliability of each program, systematization of data bases, and publication of these programs for the general interest. A computer specially designed for statistical simulation of a wind tunnel is described. With the completion of the next generation numerical simulator, such a computer wind tunnel system is expected to play an important role in aircraft technology in Japan. Transl. by B.G.

N85-26623# National Aerospace Lab., Tokyo (Japan). NUMERICAL EXAMPLE OF THREE-DIMENSIONAL FLYING **OBJECT IN SHOCKLESS TRANSONIC FLOW**

M. NAKAMURA In its Proc. of the NAL Symp. on Aircraft Computational Aerodyn. p 101-107 1983 refs In JAPANESE; **ENGLISH summary**

Avail: NTIS HC A10/MF A01

A quasi-aircraft was numerically simulated in a physical space to design a shockless aircraft in a transonic flow. A three-dimensional artificial flow method was used for obtaining aircraft configurations in shockless transonic flows. This method is an extension of the artificial flow method used with two-dimensional flows. An original quasiaircraft is composed of a body, a sweptback wing and a tail unit, and it has no lift. Under the design conditions of a free stream Mach number of 0.87, and an angle of attack of 0 deg, the original quasiaircraft is partially modified and a shockless transonic quasiaircraft is obtained numerically. The potential flow is applied and the flow model has the effects of walls of a wind tunnel.

N85-26624# National Aerospace Lab., Tokyo (Japan). NAVIER-STOKES SOLUTION OF HYPERSONIC BLUNT-NOSED **BODY FLOWFIELDS**

Y. YAMAMOTO In its Proc. of the NAL Symp. on Aircraft Computational Aerodyn. p 109-122 1983 refs In JAPANESE; **ENGLISH** summary

Avail: NTIS HC A10/MF A01

Numerical algorithm to solve the unsteady thin-layer Navier-Stokes equations in a strong conservative form was used to compute the flow around capsule-type bodies in a hypersonic free stream. When these vehicles enter the atmosphere. aerodynamic heating becomes so severe that exact numerical viscous flow predictions are needed for the design of thermal protection systems. Body configurations consist of two segments: the nose and shoulder radii R(1), R(2), respectively. Shoulder radius R(2) is varied from 1.0 to 0.05, nondimensionalized by the nose radius r(2). Free stream conditions are set at the same conditions as in the hypersonic wind tunnel to compare numerical results with experimental data: a free stream Mach number of 7.0 with a Reynolds number of 4.5 x 100,000 based on the nose radius R(1). The capability of the present numerical procedure for computing such three-dimensional viscous flowfields is demonstrated. E.A.K.

N85-26626# Kyoto Technical Univ. (Japan). RECENT PROGRESS IN COMPUTATIONAL AERODYNAMICS N. SATOFUKA In National Aerospace Lab. Proc. of the NAL Symp. on Aircraft Computational Aerodyn. p 130-139 refs In JAPANESE; ENGLISH summary Avail: NTIS HC A10/MF A01

Recent developments in computational aerodynamics are surveyed. Methods for numerical grid generation techniques are reported. Techniques which have already been used successfully on practical problems or appear to have such potential are emphasized. Approaches for acceleration of convergence, i.e., the pseudounsteady methods and the multigrid methods are reviewed. A new explicit method is devised for solving the Navier-Stokes equations for unsteady compressible viscous flow. The method is shown to be very accurate and efficient when compared with the implicit methods. E.A.K.

N85-26628# Fuji Heavy Industries Ltd., Utsunomiya (Japan).
COMPARISON OF COMPUTATIONAL RESULTS OF A FEW
REPRESENTATIVE THREE-DIMENSIONAL TRANSONIC
POTENTIAL FLOW ANALYSIS PROGRAMS

K. TANAKA and H. HIROSE In National Aerospace Lab. Proc. of the NAL Symp. on Aircraft Computational Aerodyn. p 157-167 1983 refs in JAPANESE

Avail: NTIS HC A10/MF A01

Three-dimensional transonic potential flow analysis programs were applied to the designs of: (1) transonic transport; (2) small transonic aircraft; (3) the evaluation of area rule on the fuselage of a transport-type aircraft; and (4) in the use in the boundary layer computation. In (1), computation of the small disturbance potentials at the wing and fuselage sections are satisfactory. However, the interference by the fuselage and wing is minimum in a transport aircraft. In (2), the interference from the wing and the fuselage is much larger than that of the transport and the computation of the wing alone results in a large discrepancy from the actual figure. The computation of the wing and fuselage is accurate. In the evaluation of the effect of the area rule (3), the results of the computation correspond well with the data obtained from the wind tunnel test. The boundary layer computation (4) is included to add viscosity effect to most of the transonic potential air flow programs. This addition improves the accuracy of the localization and strength of the shock wave and recovery of the pressure following the shock. It is concluded that the following items are required in the future programs: analysis of the entire aircraft including interferences from each section, inclusion of viscosity and nonstationary flow in the program, generation of reliable data in a relatively short time period, and domestic origin Transl. by B.G. of such programs.

N85-26632# National Aerospace Lab., Tokyo (Japan).
THREE-DIMENSINAL WING BOUNDARY LAYER ANALYSIS
PROGRAM BLAY AND ITS APPLICATION

K. MATSUNO and T. ISHIGURO In its Proc. of the NAL Symp. on Aircraft Computational Aerodyn. p 207-218 1983 refs In JAPANESE

Avail: NTIS HC A10/MF A01

The boundary layer calculation program (BLAY) is a program code which accurately analyzes the three-dimensional boundary layer of a wing with an undefined plane. In comparison with other preexisting programs, the BLAY is characterized by the following: (1) the time required for computation is shorter than any other; (2) the program is adaptable to a parallel processing computer; and (3) the program is associated with a secondary accuracy in the z-direction. As a boundary layer modification to transonic nonviscous flow analysis programs, it is used to adjust viscous and nonviscous interference problems repeatedly. Its efficiency is an important factor in cost reduction in aircraft designing.

Transl. by B.G.

N85-26652# Deutsche Forschungs- und Versuchsanstalt fuer Luft- und Raumfahrt, Brunswick (West Germany).

WIND MODELLING FOR INCREASED AIRCRAFT OPERATIONAL EFFICIENCY

W. LECHNER and R. ONKEN In AGARD Cost Effective and Affordable Guidance and Control Systems 12 p Feb. 1985 refs

Avail: NTIS HC A13/MF A01

Accurate knowledge of the wind in magnitude and direction as a function of airspace position and time is an essential part for navigation and for fuel efficiency and efficient planning and control of air traffic. The demand for wind data in four dimensional guidance was examined. The calculation of the three dimensional flight path command subject to time-of-arrival constraints (fourth dimension) requires wind prediction along the complete flight path the aircraft is going to track. Since the flight path is calculated and updated on line wind information has to be available at any time for the respective three dimensional airspace. The wind data, currently available are not sufficient when used as single source. An actual wind situation can extremely deviate from what the MET service announces. Complementary or even quite different techniques

emrge for wind estimation, in particular using modern aircraft sensor and computer equipment. Airborne wind estimation techniques were developed and implemented in the automatic digital flight control system of the DFVLR's test aircraft HFB 320. The efficiency of these techniques, is demonstrated.

N85-26663 Aerazur C.A., Issy-les-Molineaux (France).
PARACHUTE EXTRACTION DEVICE FOR ULTRALIGHT
GLIDERS Patent [DISPOSITIF D'EXTRACTION D'UN
PARACHUTE POUR PLANEURS ULTRA-LEGERS ET
PLANNEUR ULTRA-LEGER EQUIPE DU DISPOSITIF]

J. ROUSSEAU Bern Swiss Patent Office 15 Jun. 1984 5 p In FRENCH Filed 11 May 1981, Priority date 23 May 1980 FR 80 11565

(CH-643499-A5; REPT-3017/81; INTL-CL-B64D-17/64) Avail: Swiss Patent Office

The device includes a projectile propelled by elastic energy and attached to the parachute itself by elastic strings. The system is proposed as an auxiliary safety and aerodynamic braking means. The projectile ejected at up to 180 km/hr deploys the auxiliary parachute in 0.2 sec and the main parachute is then extracted by the force applied by the auxiliary parachute, which is of the order of hundreds of Newtons.

Author (ESA)

N85-26664*# Amtec Engineering, Inc., Bellevue, Wash.

A METHOD FOR SIMULATING 3-D AIRCRAFT FLOW FIELDS
WITH JET PLUME EFFECTS Monthly Technical Progress Reort,
1-31 Dec. 1984

1984 3 p refs (Contract NAS2-11711)

(NASA-CR-175802; NAS 1.26:175802; MTPR-15) Avail: NTIS

HC A02/MF A01 CSCL 01A

The objective is to develop, demonstrate, and document a coupled flow analysis procedure for computing 3D aircraft flow fields with deflected subsonic and supersonic jet exhaust plumes. The PNS plume code was transferred to the Ames computer facility for execution on the Cray computer. No problems were encountered when installing this code. The Bower's test case is currently being run. This case is being used to fine tune the procedure for coupling the plume code to PANAIR.

B.G.

N85-26665*# Rensselaer Polytechnic Inst., Troy, N. Y. Dept. of Mechanical Engineering, Aeronautical Engineering and Mechanics.

INVESTIGATION TO OPTIMIZE THE PASSIVE SHOCK WAVE/BOUNDARY LAYER CONTROL FOR SUPERCRITICAL AIRFOIL DRAG REDUCTION Final Report

H. T. NAGAMATSU and R. DYER Dec. 1984 33 p refs (Contract NAG1-330)

(NASA-CR-175788; NAS 1.26:175788) Avail: NTIS HC A03/MF A01 CSCL 01A

The passive shock wave/boundary layer control for reducing the drag of 14%-thick supercritical airfoil was investigated in the 3 in. x 15.4 in. RPI Transonic Wind Tunnel with and without the top wall insert at transonic Mach numbers. Top wall insert was installed to increase the flow Mach number to 0.90 with the model mounted on the test section bottom wall. Various porous surfaces with a cavity underneath were positioned on the area of the airfoil where the shock wave occurs. The higher pressure behind the shock wave circulates flow through the cavity to the lower pressure ahead of the shock wave. The effects from this circulation prevent boundary layer separation and enthropy increase hrough the shock wave. The static pressure distributions over the airfoil, the wake impact pressure survey for determining the profile drag and the Schlieren photographs for porous surfaces are presented and compared with the results for solid surface airfoil. With a 2.8% uniform porosity the normal shock wave for the solid surface was changed to a lambda shock wave, and the wake impact pressure data indicate a drag coefficient reduction as much as 45% lower than for the solid surface airfoil at high transonic Mach numbers.

E.A.K.

N85-26666# Advisory Group for Aerospace Research and Development, Neuilly-Sur-Seine (France).

LOW REYNOLDS NUMBER VEHICLES

T. J. MUELLER (Notre Dame Univ.) and E. RESHOTKO, ed. (Case Western Reserve Univ.) Feb. 1985 77 p refs (AGARD-AG-288; ISBN-92-835-1486-6) Avail: NTIS HC A05/MF A01

Recent interest in the subject of low Reynolds number configuration has entered on the design and evaluation of efficient airfoil sections at chord Reynolds numbers from about 100,000 to 1m. These configurations include remotely-piloted vehicles operating at high altitudes. sailplanes. man-carrying/man-powered aircraft, wind turbines and propellers. Serious problems still exist with respect to boundary layer separations and transition below R(c) = 500,000. Current design and analysis methods need improved criteria for laminar separation. Improved mathematical models for these complex phenomena require more experimental studies. For various reasons definitive experiments are difficult. The results of many experimental studies are presented to illustrate the type of difficulties encountered. Recommendations for future research are given.

N85-26667*# National Aeronautics and Space Administration.

Langley Research Center, Hampton, Va.

EXPLORATORY WIND-TUNNEL INVESTIGATION OF A

EXPLORATORY WIND-TUNNEL INVESTIGATION OF A WINGTIP-MOUNTED VORTEX TURBINE FOR VORTEX ENERGY RECOVERY

J. C. PATTERSON, JR. and S. G. FLECHNER Jun. 1985 24 p (NASA-TP-2468; L-15795; NAS 1.60:2468) Avail: NTIS HC A02/MF A01 CSCL 01A

The Langley 8-foot transonic pressure tunnel was used for tests to determine the possibility of recovering, with a turbine-type device, part of the energy loss associated with the lift-induced vortex system. Tests were conducted on a semispan model with an unswept, untapered wing, with and without a wingtip-mounted vortex turbine. Three sets of turbine blades were tested to determine the effect of airfoil section shape and planform. The tests were conducted at a Mach number of 0.70 over an angle-of-attack range from 0 deg. to 4 deg. at a Reynolds number of 3.82 x 10 to the 6th power based on the wing reference chord of 13 in.

N85-26668*# General Electric Co., Cincinnati, Ohio. Aircraft Engine Business Group.

DEVELOPMENT OF A ROTOR WAKE-VORTEX MODEL, VOLUME 1 Final Technical Report

R. K. MAJJIGI and P. R. GLIEBE Jun. 1984 171 p refs (Contract NAS3-23681)

(NASA-CR-174849; NAS 1.26:174849) Avail: NTIS HC A08/MF A01 CSCL 01A

Certain empirical rotor wake and turbulence relationships were developed using existing low speed rotor wave data. A tip vortex model was developed by replacing the annulus wall with a row of image vortices. An axisymmetric turbulence spectrum model, developed in the context of rotor inflow turbulence, was adapted to predicting the turbulence spectrum of the stator gust upwash.

G.L.C

N85-26669*# National Aeronautics and Space Administration. Ames Research Center, Moffett Field, Calif.

FINITE-DIFFERENCE COMPUTATIONS OF ROTOR LOADS

F. X. CARADONNA and C. TUNG Apr. 1985 19 p refs Prepared in cooperation with Army Research and Technology Labs.

(NASA-TM-86682; REPT-85132; NAS 1.15:86682;

USAAVSCOM-TR-85-A-3) Avail: NTIS HC A02/MF A01 CSCL 01A

The current and future potential of finite difference methods for solving real rotor problems which now rely largely on empiricism are demonstrated. The demonstration consists of a simple means of combining existing finite-difference, integral, and comprehensive loads codes to predict real transonic rotor flows. These computations are performed for hover and high-advanced-ratio

flight. Comparisons are made with experimental pressure data.

Author

N85-26670*# National Aeronautics and Space Administration. Lewis Research Center, Cleveland, Ohio.

AERODYNAMIC DETUNING ANALYSIS OF AN UNSTALLED SUPERSONIC TURBOFAN CASCADE

D. HOYNIAK and S. FLEETER 21 Mar. 1985 25 p refs Presented at the 30th Intern. Gas Turbine Conf. and Exhibit, Houston, Tex., 17-21 Mar. 1985; sponsored by ASME (NASA-TM-87001; E-2546; NAS 1.15:87001) Avail: NTIS HC A02/MF A01 CSCL 01A

An approach to passive flutter control is aerodynamic detuning. defined as designed passage-to-passage differences in the unsteady aerodynamic flow field of a rotor blade row. Thus, aerodynamic detuning directly affects the fundamental driving mechanism for flutter. A model to demonstrate the enhanced supersonic aeroelastic stability associated with aerodynamic detuning is developed. The stability of an aerodynamically detuned cascade operating in a supersonic inlet flow field with a subsonic leading edge locus is analyzed, with the aerodynamic detuning accomplished by means of nonuniform circumferential spacing of adjacent rotor blades. The unsteady aerodynamic forces and moments on the blading are defined in terms of influence coefficients in a manner that permits the stability of both a conventional uniformally spaced rotor configuration as well as the detuned nonuniform circumferentially spaced rotor to be determined. With Verdon's uniformly spaced Cascade B as a baseline, this analysis is then utilized to demonstrate the potential enhanced aeroelastic stability associated with this particular type of aerodynamic detuning.

N85-26671*# National Aeronautics and Space Administration. Ames Research Center, Moffett Field, Calif.

APPLICATION OF CFD TECHNIQUES TOWARD THE VALIDATION OF NONLINEAR AERODYNAMIC MODELS

L. B. SCHIFF and J. KATZ May 1985 18 p refs Presented at AGARD Fluid Dyn. Panel and Flight Mech. Panel Symp. on Unsteady Aerodyn.: Fundamentals and Appl. to Aircraft Dyn., Gottingen, West Germany, 6-9 May 1985 (Contract NAGW-218)

(NASA-TM-86715; REPT-85212; NAS 1.15:86715) Avail: NTIS HC A02/MF A01 CSCL 01A

Applications of Computational fluid dynamics (CFD) methods to determine the regimes of applicability of nonlinear models describing the unsteady aerodynamic responses to aircraft flight motions are described. The potential advantages of computational methods over experimental methods are discussed and the concepts underlying mathematical modeling are reviewed. The economic and conceptual advantages of the modeling procedure over coupled, simultaneous solutions of the gasdynamic equations and the vehicle's kinematic equations of motion are discussed. The modeling approach, when valid, eliminates the need for costly repetitive computation of flow field solutions. For the test cases considered, the aerodynamic modeling approach is shown to be valid.

N85-26673*# National Aeronautics and Space Administration. Langley Research Center, Hampton, Va.

AN EXPERIMENTAL AND ANALYTICAL STUDY OF THE AERODYNAMIC INTERFERENCE EFFECTS BETWEEN TWO SEARS-HAACK BODIES AT MACH 2.7 M.S. Thesis - George Washington Univ.

J. W. BANTLE Apr. 1985 186 p refs

(NASA-TM-85729; NAS 1.15:85729) Avail: NTIS HC A09/MF A01 CSCL 01A

Aerodynamic interference effects were studied for two slender, streamlined bodies of revolution at Mach 2.7. A wind tunnel investigation produced force and moment data and measurements of pressure distributions on the bodies. As these bodies remained parallel with each other and with the freestream flow, their relative lateral and longitudinal spacing were varied. Results of theoretical methods were used in the analysis of results. The interference

effects between the two bodies yielded less total drag than a single body of equal total volume and the same length. M.G.

N85-26674# Aeronautical Research Inst. of Sweden, Stockholm. Aerodynamics Dept.

DESCRIPTION OF A COMPUTER PROGRAM TREATING TRANSONIC STEADY STATE AEROELASTIC EFFECTS FOR A CANARD OR TAIL AIRPLANE

N. AGRELL Oct. 1983 28 p refs (Contract FMV-F:INK-82223-80-001-21-001) (FFA-TN-1983-23) Avail: NTIS HC A03/MF A01

A program to calculate the aerodynamic loading of supersonic airplanes, using the transonic small perturbation potential method is described. A version to allow for two wing surfaces with wakes was developed. The wing deformations are assumed to be linear functions of the load distributions. The iterative procedure used to solve the transonic small perturbation potential equation in finite difference form can treat the flow field around given wing shapes. As the shape of elastic wings is, a priori, not known temporary wing shapes must be determined. These depend on temporary load distributions and are quantified through the deformation matrix of the wing. When external aerodynamic loads are in equilibrium with internal elastic forces the final shape of the wing is obtained.

Author (ESA)

N85-26675# Aeronautical Research Inst. of Sweden, Stockholm.

MEASUREMENTS OF THE SYMMETRIC AERODYNAMIC COEFFICIENTS FOR FLAT FACED CYLINDERS IN THE ANGLE OF ATTACK REGIME 0 TO 90 DEG FOR TRANSONIC AND SUPERSONIC SPEEDS Final Report; M.S. Thesis

H. BERGLUND Jan. 1984 224 p refs (Contract FMV-FLYGFL-82223-80-001-21-001) (FFA-TN-1984-04) Avail: NTIS HC A10/MF A01

Flat faced right circular cylinders with a length to diameter ratio of 1.5, 2, 4 and 6 were investigated in wind tunnels for 8 Mach numbers in the range 0.5 to 3.0. The cylinders were equipped with sharp edges. To investigate the influence of corner radius, test runs ($M=0.5,\,0.7$) with slightly rounded edges were performed. Angle of attack range was 0 to 90 deg. The cylinders with rounded edges behave more like streamlined bodies than the sharp edged cylinders. Normal force and pitching moment coefficients increase as fineness ratio increases, while the tangential force coefficient vanishes, slightly affected by fineness ratio. A maximum for all coefficients occurs at Mach 1.42.

Author (ESA)

N85-26678# Office National d'Etudes et de Recherches Aerospatiales, Paris (France). Direction Scientifique de la Resistance des Structures.

SYNTHESIS STUDY: VALIDATION OF A GUST GENERATOR IN THE PRESENCE OF A MODEL IN A WIND TUNNEL Final Report [ETUDE DE SYNTHESE. VALIDATION D'UN GENERATEUR DE RAFALE EN PRESENCE D'UNE MAQUETTE EN SOUFFLERIE]

C. BROTTE Jul. 1984 38 p refs In FRENCH (Contract STPA-83/95013)

(ONERA-RT-16/5108-RY-051; ONERA-RT-16/5108-RY-053)

Avail: NTIS HC A03/MF A01

The comparison of local measurements of the fluctuations of wind incidence with and without model in wind tunnel tests, resulted in the conclusion that the gust characteristics are not affected by the presence of the model. The amplitude of the gust is half degree at Mach 0.5 up to 110 Hz.

Author (ESA)

N85-26679# Office National d'Etudes et de Recherches Aerospatiales, Paris (France). Direction Scientifique de la Resistance des Structures.

PRELIMINARY WIND TUNNEL STUDY OF THE INFLUENCE OF A JET ON THE UNSTEADY AERODYNAMICS OF A TURBOJET ENGINE Final Report [ETUDE PRELIMINAIRE EN SOUFFLERIE DE L'INFLUENCE D'UN JET SUR L'AERODYNAMIQUE INSTATIONNAIRE D'UN REACTEUR]

A. GRAVELLE May 1984 31 p refs In FRENCH (Contract STPA-83/95030)

(ONERA-RT-12/5115-RY-230-R-231G) Avail: NTIS HC A03/MF A01

The unsteady forces produced by engine displacements were evaluated including the jet effect. A jet nacelle model, 1/20 scale, was tested in a wind tunnel. The nacelle was subjected to 10 and 20 Hz oscillations of 1 deg amplitude. The jet flow was variable. Another model with a double flow permeable wall was also tested. An important nonlinear effect related to the incidence angle of the nacelle is detected, showing the importance of the presence of the jet.

Author (ESA)

N85-26680# Technische Hogeschool, Delft (Netherlands). Dept. of Aerospace Engineering.

CONICAL STAGNATION POINTS IN THE FLOW AROUND AN EXTERNAL CORNER

P. G. BAKKER and J. W. REYN Oct. 1983 34 p refs (VTH-LR-396) Avail: NTIS HC A03/MF A01

The supersonic flow around configurations consisting of two plane delta wings, attached to each other along a common edge, forming an external corner is discussed on the basis of potential conical flow theory. The occurrence and character of conical stagnation points is studied as a bifurcation from the starlike node in the conical streamline pattern, which occurs at the corner point in a uniform flow. Various bifurcation modes are possible, including those where nodal points move away from the corner on which a saddle point is formed. Flow around a symmetrical external corner illustrates the use of the first bifurcation mode to obtain a better understanding of the flow field. The flow pattern with a saddle point at the corner flanked by two nodal points on the body surface is confirmed.

N85-26681# Technische Hogeschool, Delft (Netherlands). Dept. of Aerospace Engineering.

A COMPUTER PROGRAM FOR THE DRAG PREDICTION OF SUBSONIC, TURBINE POWERED AIRCRAFT IN THE EN-ROUTE CONFIGURATION

E. TORENBEEK, C. VERMEULEN, and G. H. BERENSCHOT Dec. 1983 46 p refs

(VTH-LR-412) Avail: NTIS HC A03/MF A01

A computer program written in FORTRAN 77, for calculating drag polars of gas turbine powered aircraft in the en-route configuration is presented. The method includes a correction for compressibility effects. Applications to several civil aircraft (business and transport aircraft, turboprop and turbofan powered) are presented. They suggest that the low-speed polar is accurate within 10 to 15 counts, for normally used CL values. The drag polars with compressibility effects appear realistic for small angles of attack only.

N85-26682# Technische Hogeschool, Delft (Netherlands). Dept. of Aerospace Engineering.

A CURVED TEST SECTION FOR RESEARCH ON TRANSONIC SHOCK WAVE-BOUNDARY LAYER INTERACTION

C. NEBBELING and W. J. BANNINK Jan. 1984 30 p refs (VTH-LR-414) Avail: NTIS HC A03/MF A01

A nozzle with a curved test section for a blowdown wind tunnel was designed to generate a transonic flow to investigate shock wave-boundary layer interaction on a convex curved wall at the lower side of the test section. The Mach number at the lower wall just in front of the shock wave may be varied between 1.2 and 1.45. The Mach number at the concave upper wall is or = 0.85. Measurements show the usefulness of the application of a simple one-dimensional analysis to determine the cross-sectional

area distribution of the nozzle, the Mach number, and pressure distribution in front of the shock wave, and the dimensions of the downstream choke area.

Author (ESA)

N85-26683# Technische Hogeschool, Delft (Netherlands). Dept. of Aerospace Engineering.

NUMERICAL SOLUTION OF TRANSONIC NORMAL SHOCK WAVE-BOUNDARY LAYER INTERACTION USING THE BOHNING-ZIEROP MODEL

B. KOREN and W. J. BANNINK Jan. 1984 35 p refs (VTH-LR-416) Avail: NTIS HC A03/MF A01

A numerical method for transonic shock wave-boundary layer interaction on a plane wall or on a convex wall, based on the Bohning-Zierep (BZ) model where a turbulent boundary layer is perturbed by a weak normal shock wave that exists in the external flow is described. The flow region along the wall is divided into a relatively thick upper layer, where the flow is considered to be inviscid and rotational, and a thin sublayer where the flow is viscous. The problem of the diffusion inside these layers of the jumps in flow quantities across the shock wave is solved without the practical disadvantages of the BZ method. Compared to experiments, good agreement is obtained if the Mach number in front of the shock wave does not exceed unity too much.

Author (ESA)

N85-27059# Joint Publications Research Service, Arlington, Va. FLOW AROUND ROTATING AND NONMOVING CIRCULAR CYLINDER NEAR FLAT SCREEN. REPORT 1: AERODYNAMIC FORCES IN CYLINDER Abstract Only

V. M. KOVALENKO, N. M. BYCHKOV, G. A. KISEL, and N. D. DIKOVSKAYA *In its* USSR Rept.: Eng. and Equipment (JPRS-UEQ-84-006) p 52-53 6 Aug. 1984 Transl. into ENGLISH from Izv. Sib. Otd. Akad. Nauk SSSR, Ser. Tekhn. Nauk (Novosibirsk, USSR), ser. 3, no. 13, Oct. 1983 p 50-59 Avail: NTIS HC A05/MF A01

The major aerodynamic characteristics of a rotating and nonmoving circular cylinder near a flat screen, primarily in the area of critical Reynolds numbers were investigated. Tests were performed in a subsonic wind tunnel, the ITPM T-324 with a 1 x 1 m cross section and a length of 4 m. The lift and drag of rotating and nonrotating cylinders are computed. It is shown that the aerodynamic characteristics depend in a complex manner on the Reynolds number of the incident streams, relative speed of rotation of the cylinder and distance between cylinder and screen. The presence of this screen resulted in the appearance of a repulsive force between cylinder and screen in addition to the unsteady forces acting on the cylinder at greater distances from the screen. The influence of this screen is most notable at distances of about 0.1 d or less. Rotation of the cylinder changes not only the value and nature of the forces but in some cases even their sign, particularly at critical rotational speeds.

N85-27061# Joint Publications Research Service, Arlington, Va. STUDY OF STRESSES ON SURFACE OF FLAT BARRIER IMMERSED IN UNDER EXPANDED JET OF RAREFIED GAS Abstract Only

B. F. PANOV *In its* USSR Rept.: Eng. and Equipment (JPRS-UEQ-84-006) p 54 6 Aug. 1984 Transl. into ENGLISH from Vest. Leningradskogo Univ. (Leningrad), ser. 19, no. 4, Oct. 1983 p 78-83 Original document previously announced as A84-15763

Avail: NTIS HC A05/MF A01

An experimental study has been made of the pressure and tangential stresses on the surface of a plane obstacle in the path of a strongly underexpanded air jet issuing from a sonic nozzle. It is shown that the relationship between the maximum value in stress distribution and the degree of rarefaction, which varies both with the gas pressure in the precombustion chamber and with the distance between the nozzle and the obstacle, is determined by the Knudsen number. The latter is derived from the gas parameters behind the shock wave and its departure from the obstacle. Empirical formulas for calculating tangential and normal stress distributions at the obstacle surface are presented.

V.L. (IAA)

N85-27063# Joint Publications Research Service, Arlington, Va. HYPERSONIC NONEQUILIBRIUM GAS FLOW PAST ZERO-ASPECT WING Abstract Only

A. I. GOLUBINSKIY and V. N. GOLUBKIN In its USSR Rept.: Eng. and Equipment (JPRS-UEQ-84-006) p 56 6 Aug. 1984 Transl. into ENGLISH from Izv. Akad. Nauk SSSR, Mekh. Zhidkosti i Gaza (Moscow), no. 6, Jun. 1983 p 125-128 Avail: NTIS HC A05/MF A01

The hypersonic flow of a gas stream past a zero-aspect wing is analyzed, taking into acount the occurrence of physical and chemical nonequilibrium processes in the gas. The corresponding equations are formulated in the system of coordinates fixed to the wing. These equations are solved analytically for velocity, pressure and the density jump function by the approximate method of a thin shock layer, considering the conservation of longitudinal vorticity along a streamline characteristic of every nonequilibrium flow. A class of particular solutions is obtained, after transformation to the system of independent coordinates x,y,z and translation of the latter along the y-axis, with curvature of the wing cross section as parameter. The effect of nonequilibrium on the thickness of the shock layer is found to weaken as this curvature parameter increases.

N85-27725 Messerschmitt-Boelkow-Blohm G.m.b.H., Munich (West Germany).

NEW FLOW PHYSICAL ASPECTS IN AERODYNAMICS [NEUE STROEMUNGSPHYSIKALISCHE ASPEKTE IN DER AERODYNAMIK]

E. H. HIRSCHEL In its Res. and Develop. Tech. and Sci. Repts. 1984 p 11-21 1984 In GERMAN (MBB-FE-122/S/PUB/133) Avail: Issuing Activity

Developments in flow physics are discussed. Separated flows, passive and active laminar control of boundary layers, and turbulence management are treated.

Author (ESA)

03

AIR TRANSPORTATION AND SAFETY

Includes passenger and cargo air transport operations; and aircraft accidents.

A85-34259# MOORING AIRSHIPS

I. REID (Airship Industries, Ltd., London, England) (Royal Aeronautical Society and Airship Association, Annual Symposium, 10th, London, England, Nov. 8, 1984) Airship (ISSN 0002-2853), no. 66, Dec. 1984, p. 12-16.

The basic method for airship mooring involves a low mast and a castering wheel undercarriage, in contact with the ground, that supports the bulk of the airship's weight. A number of different masts have been developed in the past, including those fixed at a given location, road-mobile ones, and transportable fixed ones. When an airship encounters a gust, the ship lifts off its undercarriage, weathervanes into the new direction, and sinks back to the ground. Attention is given to airship ground-handling procedures.

O.C.

A85-34261#

THE ACQUISITION AND OPERATING COST OF AN ADVERTISING AIRSHIP

N. GREENWOOD (Airship Industries, Ltd., London, England) (Royal Aeronautical Society and Airship Association, Annual Symposium, 10th, London, England, Nov. 8, 1984) Airship (ISSN 0002-2853), no. 66, Dec. 1984, p. 19-27.

A85-35585*# Massachusetts Inst. of Tech., Cambridge. DROPLET SIZE DISTRIBUTION EFFECTS ON AIRCRAFT ICE ACCRETION

R. J. HANSMAN, JR. (MIT, Cambridge, MA) Journal of Aircraft (ISSN 0021-8669), vol. 22, June 1985, p. 503-508. FAA-supported research. Previously cited in issue 06, p. 716, Accession no. A84-17886. refs

(Contract NAG1-100; NGL-22-009-640)

N85-25191# Joint Publications Research Service, Arlington, Va. OFFICIAL ON SOVIET RESEARCH IN DEICING TECHNIQUES In its USSR Rept.: Transportation (JPRS-UTR-85-008) p 22-24 3 May 1985 Transl. into ENGLISH from Vozdushnyy Transport (Moscow), 19 Feb. 1985 p 3 Avail: NTIS HC A05

Technical solutions to the problem of deicing protection for aircraft are examined. Further study is needed of the forms, amounts, and conditions of icing on modern and prospective airplanes and helicopters. The parameters being standardized require more exact definition. In-flight experimentation under natural icing conditions is the most effective method of data acquisition. The deicing fluid Arktica must be improved with consideration to environment protection and toxicity. Coordination of efforts and a unified scientific approach to the problem is needed.

A.R.H.

N85-25194# Joint Publications Research Service, Arlington, Va. CIVIL AIR CODE INTERNATIONAL FLIGHTS SECTION EXPLAINED

A. ZINEVICH *In its* USSR Rept.: Transportation (JPRS-UTR-84-015) p 5-9 31 May 1984 Transl. into ENGLISH from Grazhdanskaya Aviats. (Moscow), no. 3, Mar. 1984 p 32-33 Avail: NTIS HC A03

International flights are intimately connected with both the political and economic interests of the USSR. The growing volume of flights into and out of the country influenced the content and development of the eight articles of the civil air code recently promulgated. Apparent contradictions in provisions of the various articles of the code are resolved. The functions of the Ministry of Aviation, and regulations covering one-time special flights of foreign aircraft over Soviet territory, are examined as well as authorization for the use of other than established routes and takeoff and landing sites. Certification of airworthiness and measures to prevent air piracy are also covered.

N85-25199# Joint Publications Research Service, Arlington, Va. EFFECTS OF LIGHTNING ON AIRCRAFT STUDIED AT SHEREMETYEVO

L. TSESARKIN and O. K. TRUNOV In its USSR Rept.: Transportation (JPRS-UTR-84-017) p 16-18 13 Jun. 1984 Transl. into ENGLISH from Vozdushnyy Transport (Moscow), 31 Mar. 1984 p 4

Avail: NTIS HC A04/MF A01

The effects of lightning on aircraft are discussed. The by-passing of danger zones, lightning resistance, atmospheric electricity, and anti-lightning systems are covered.

R.J.F.

N85-25220*# Operations Research, Inc., Rockville, Md. INVESTIGATION OF TECHNOLOGY NEEDS FOR AVOIDING HELICOPTER PILOT ERROR RELATED ACCIDENTS Final Report

R. I. CHAIS and W. E. SIMPSON Washington NASA Jun. 1985 54 p

(Contract NASW-3554)

Pilot error which is cited as a cause or related factor in most rotorcraft accidents was examined. Pilot error related accidents in helicopters to identify areas in which new technology could reduce or eliminate the underlying causes of these human errors were investigated. The aircraft accident data base at the U.S. Army Safety Center was studied as the source of data on helicopter accidents. A randomly selected sample of 110 aircraft records were analyzed on a case-by-case basis to assess the nature of

problems which need to be resolved and applicable technology implications. Six technology areas in which there appears to be a need for new or increased emphasis are identified.

E.A.K.

N85-25221# National Transportation Safety Board, Washington, D. C.

SAFETY RECOMMENDATION(S), A-84-128 THROUGH -133 29 Nov. 1984 5 p

(REPT-3996C/41) Avail: NTIS HC A02/MF A01

On January 13, 1984, Pilgrim Airlines Flight 35, a Fokker F-27-100 (N148PM), crashed on runway 4-L at John F. Kennedy International Airport, Jamaica, New York, shortly after takeoff. Following takeoff, at about 100 feet above the ground, the No. 1 engine autofeathered followed within seconds by a loss of power in the No. 2 engine. The airplane rapidly lost altitude and crashed on the runway and slid about 1,200 feet before coming to rest. There was no fire. The flight attendant sustained a spinal fracture. and the captain and 13 passengers sustained minor injuries. The first officer and 8 passengers, including a 3-month-old infant and a 2 1/2-year-old-child were not injured. The National Transportation Safety Board's investigation of the accident identified several conditions which adversely affected the postcrash evacuation of the crew and passengers. It also found that information contained in the flight attendant's manual was imprecise, incomplete, or inappropriate. These safety hazards were not uncovered during the FAA airworthiness and operating certification inspections of this airplane in connection with the airplane being brought into U.S. registry. The Board believes that FAA operations and maintenance inspectors should increase their surveillance and review their procedures. A.R.H.

N85-25222# National Transportation Safety Board, Washington, D. C.

SAFETY RECOMMENDATION(S), A-84-123 AND -124

16 Nov. 1984 7 p refs

(REPT-3894B/93) Avail: NTIS HC A02/MF A01

On February 28, 1984, Scandinavian Airlines System (SAS) Flight 901, a McDonnell Douglas DC-10-30 of Norwegian Registry, was a regularly scheduled international passenger flight from Stockholm, Sweden, to John F. Kennedy International Airport (JFK), New York. Following a category 2 instrument landing system approach to runway 4 right at JFK, the airplane touched down long and fast after which it rolled off the end of the runway and came to rest with its nose partially submerged in a tidal waterway about 600 feet beyond the departure end of the runway. The 163 passengers and 14 crewmembers evacuated the airplane safely. but with some injuries. The Safety Board determined that the probable cause of this accident was the flightcrew's: (1) disregard for prescribed procedures for monitoring and controlling of airspeed during the final stages of the approach; (2) decision to continue the landing rather than to execute a missed approach; and (3) overreliance on the autothrottle speed control system which had a history of recent malfunctions.

N85-25223# National Transportation Safety Board, Washington, D. C.

SAFETY RECOMMENDATION(S), A-84-96

15 Aug. 1984 4 p refs

(REPT-3983A/217) Avail: NTIS HC A02/MF A01

About 0514 eastern standard time, on March 30, 1983, Central Airlines Flight 27, a Gates Learjet model 25, crashed during a landing attempt on runway 4 right at Newark International Airport, Newark, New Jersey. Flight 27 was operating as a nonscheduled cancelled bank check courier under 14 CFR Part 135. The airplane was destroyed on impact and the two pilots died as a result of the accident. Toxicological testing done on mucous membrane specimens of both pilots indicated that they had used or been exposed to marijuana within the past 24 hours. In addition, gas chromatography/mass spectrometry testing on the urine of the pilot in command revealed a delta-9-THC level comparable to marijuana use within the previous 24 to 48 hours. The National Transportation Safety Board determined that the probable cause of this accident was: (1) the loss of control following ground contact;

(2) an unstabilized approach; and (3) likely impairment of the flightcrew's judgment, decisionmaking, and flying abilities by a combination of physiological and psychological factors. G.L.C.

N85-25224# National Transportation Safety Board, Washington, D. C.

SAFETY RECOMMENDATION(S), A-84-76 THROUGH -78 12 Jul. 1984 4 p

(REPT-3751E) Avail: NTIS HC A02/MF A01

The National Transportation Safety Board has completed its investigation of the accident involving Air Canada Flight 797, which occurred on June 2, 1983, when an in-flight fire forced the flightcrew of the McDonnell Douglas DC-9 airplane to make an emergency landing at the Greater Cincinnati Airport. Upon landing, a flash fire occurred in the cabin. The five crewmembers and 18 passengers were able to evacuate the burning cabin; the remaining 23 passengers died in the fire. The Safety Board's investigation has determined that the fire propagated through the airplane's left rear lavatory, but was unable to identify positively the source of ignition.

N85-25225# Ametek, Santa Barbara, Calif. Offshore Research and Engineering Div.

AIRCRAFT SKIN PENETRATOR AND AGENT APPLICATOR. VOLUME 2: TEST AND EVALUATION Final Report, 17 Sep. 1982 - 15 Mar. 1983

R. H. CUTHBERTSON Tyndall AFB, Fla. Air Force Engineering and Services Center Nov. 1984 33 p (Contract F08635-82-C-0472)

(AD-A151609; AFESC/ESL-TR-84-12-VOL-2) Avail: NTIS HC A03/MF A01 CSCL 13L

The need for development of the tool evolved from the fact that current USAF firefighting equipment does not provide rapid access to aircraft fires occurring in airframe voids where access ports are either limited or not provided. This report covers development and construction of an aircraft skin penetrator device to provide rapid penetration and allow placement of a suitable fire suppressing agent onto the base of an aircraft fire. Volume 1 discusses in detail the research conducted on the development of the proposed working model of the Aircraft Skin Penetrator/Agent Applicator. The report contains photographs of the different concepts considered. Volume 2 has detailed drawings showing the construction of the working model Penetrator and sketches which show how the Penetrator may be used to fight aircraft fires.

N85-25226# Systems Research Labs., Inc., Dayton, Ohio. PRELIMINARY DESIGN OF A LIMB RESTRAINT EVALUATOR Final Report

R. P. WHITE, JR., T. W. GUSTIN, and M. C. TYLER Dec. 1984 132 p

(Contract F33615-81-C-0500)

(AD-A151749; AFAMRL-TR-84-042) Avail: NTIS HC A07/MF A01 CSCL 06G

This report summarizes the results of mechanical and instrumentation design studies conducted to formulate the preliminary design of a system to measure the effectiveness of various limb restraint systems during wind tunnel, rocket sled, or laboratory tests. The system is to be integrated into an anthropometric test dummy designated the Limb Restraint Evaluator (LRE). Mechanical design considerations include anthropometry, joint articulation, structural strength, the usability of available commercial components, and sensor selection and placement. The instrumentation will have a total capability of 96 channels of data, including 52 LRE parameters involving limb joint rotation, knee joint loads, forces and moments developed at the neck and forearm, and torso accelerations. The system will also be capable of recording data from up to 26 transducers mounted on the ejection seat. The major conclusion is that a successful limb restraint evaluator can be designed and constructed, using current state-of-the-art techniques and many existing components from anthropomorphic dummies, to survive the environmental conditions to which it will be exposed, and to accurately evaluate the effectiveness of various limb restraint devices in preventing limb flailing during aircraft ejections. GRA

N85-25229# Joint Publications Research Service, Arlington, Va. USSR REPORT: TRANSPORTATION

25 May 1985 56 p Transl. into ENGLISH from various Russian articles

(JPRS-UTR-84-014) Avail: NTIS HC A04/MF A01

An overview of various aspects of the Soviet transportation industry are presented. Topics discussed include: (1) civil aviation; (2) motor vehicles and highways; (3) rail systems; (4) maritime and river fleets; and (5) intersector network development.

N85-25230# Joint Publications Research Service, Arlington, Va. DESIGNER O. K. ANTONOV ON NEW AN-74 ARCTIC TRANSPORT

O. K. ANTONOV and T. KUZNETSOVA In its USSR Rept.: Transportation (JPRS-UTR-84-014) p 1-3 25 May 1985 Transl. into ENGLISH from Pravda Ukr. (Kiev), 22 Mar. 1984 p 4 Avail: NTIS HC A04/MF A01

A brief non-technical overview of the Antonov AN-74 aircraft is presented. The AN-74 is designed for operation in the Arctic and Antactic regions.

N85-25231# Joint Publications Research Service, Arlington, Va. ILYUSHIN BUREAU DESIGNER ON FUEL CONSERVATION RESEARCH

G. NOVOZHILOV In its USSR Rept.: Transportation (JPRS-UTR-84-014) p 4-5 25 May 1985 Transl. into ENGLISH from Vozdushnyy Transp. (Moscow), 5 Apr. 1984 p 2 Avail: NTIS HC A04/MF A01

Measures aimed at reducing the overall expenditure of aviation fuel by aeroflot were examined. Topics mentioned included: (1) economical flight profiles; (2) selection of rational take-off and landing course; (3) optimal plans for plane steering at airports; (4) utilization of straight plane routes; and (5) decreasing engine idle time while planes are on the ground. Part of the task was solved by a mathematical-economic model employing the use of a computer.

G.L.C.

N85-26602*# National Aeronautics and Space Administration. Ames Research Center, Moffett Field, Calif.

AIRCRAFT SAFETY IMPROVEMENT

G. KAO *In its* NASA Ames Summer High School Apprenticeship Res. Program p 69-74 Apr. 1985

Avail: NTIS HC A06/MF A01 CSCL 01C

Fabrication and testing of honeycomb sandwich aircraft panels are discussed. Also described is the use of the following instruments: thermogravimetric analyzer, differential scanning calorimeter, limiting oxygen index, and infrared spectrometer.

B.G.

N85-26684 Department of the Navy, Washington, D. C. TORSO RESTRAINT SYSTEM Patent

D. L. LORCH, inventor (to Navy) 18 Dec. 1984 7 p Supersedes AD-D010207

(AD-D011609; US-PATENT-4,488,691;

US-PATENT-APPL-SN-453444; US-PATENT-CLASS-244-151)

Avail: US Patent and Trademark Office CSCL 01C

This patent discloses a harness system for releasably restraining the torso of a crewman in a set aboard an aircraft. The harness system includes an upper torso restraint adapted to engage the seat at points on either side thereof and wherein a pair of chest straps connected to either side of a backpad are slidingly routed through respective roller fittings in a criss-cross fashion across the crewman to permit upper torso rotation. A separate lower torso restraint is coupled to the upper torso restraint and adapted to engage the seat at the same points of engagement as the upper torso restraint. A single-action release mechanism, actuated manually or automatically by water immersion, disengages both the upper and lower restraints from the seat thereby divesting the crewman of the harness system.

03 AIR TRANSPORTATION AND SAFETY

N85-26685# Committee on Public Works and Transportation (U. S. House).

THE IMPACT OF WEATHER ON AVIATION SAFETY

Washington GPO 1984 722 p Hearings before the Subcomm. on Invest. and Oversight of the Comm. on Public Works and Transportation, 98th Congr., 1st Sess., 24, 26 Mar., 19-20 May 1981 and 18 Aug., 6-7 Dec. 1983

(GPO-35-520) Ävail: Subcommittee on Investigations and Oversight

Hearings were conducted and testimony heard on the role of weather as a casual or serious factor in air carrier accidents. Federal Aviation Administration and National Weather Service weather detection and reporting capabilities were examined.

G.L.C.

N85-26686# National Transportation Safety Board, Washington, D. C.

AIRCRAFT ACCIDENT REPORT: UNITED AIRLINES FLIGHT 663, BOEING 727-222, N7647U, DENVER, COLORADO, MAY 31, 1984

21 Mar. 1985 78 p

(PB85-910405; NTSB/AAR-85/05) Avail: NTIS HC A05/MF

On May 31, 1984, at 1334 m.d.t., United Airlines Flight 663, a Boeing 727, struck the localizer antenna 1,074 feet beyond the departure end of runway 35L during takeoff at Stapleton International Airport, Denver, Colorado. There were no injuries, but the airplane sustained substantial airframe damage when it struck the antenna. The National Transportation Safety Board determines that the probable cause of the accident was an encounter with severe wind shear from microburst activity following the captain's decision to take off under meteorological conditions conducive to severe wind shear. Factors which influenced his decisionmaking include: (1) the limitations of the low level wind shear alert system to provide readily usable shear information, and the incorrect terminology used by the controller in reporting this information; (2) the captain's erroneous assessment of a wind shear report from a turboprop airplane and the fact that he did not receive a wind shear report from a departing airplane similar to his airplane because of congestion on the air traffic control radio frequency; (3) successful takeoffs made by several other air carrier airplanes in sequence; and (4) the captain's previous experience operating successfully at Denver under wind shear conditions. Author

N85-26688# Naval Air Development Center, Warminster, Pa. Aircraft and Crew Systems Technology Directorate.

IMPROVING INFLÍGHT NEGATIVÉ GZ RESTRAINT FOR AIRCREWMEN Final Report

D. LORCH Aug. 1984 43 p

(AD-A151909; NADC-84114-60) Avail: NTIS HC A03/MF A01 CSCL 01C

Inadequate negative Gz restraint has been cited as a factor preventing pilots from recovering control of their aircraft after a departure from positive G maneuvers. Several prototype XV seat-mounted harnesses were designed and tested to determine if they might provide improved inflight restraint. Although they were able to improve restraint, none of them could meet the rigid and conflicting demands which were imposed. The restraint which met most of the requirements was the MA-2 Torso Harness with the addition of a seat-mounted Y shoulder strap. The Y strap reduced average head displacement to about one-third of its former value (from 6cm to 2cm for a 50% subject at -1Gz). No problems were uncovered during seat/man separation tests, and the Y strap did not restrict upper torso rotation.

N85-26689# Oak Ridge National Lab., Tenn.
GENERALIZED ESCAPE SYSTEM SIMULATION: ITS PURPOSE,
RECENT MODIFICATIONS AND POTENTIAL

G. E. LIEPINS and S. Y. OHR 1984 5 p Presented at the SAFE Association meeting, Las Vegas, Nev., 9 Dec. 1984 (Contract DE-AC05-84CR-21400)

(DE85-005571; CONF-841257-1) Avail: NTIS HC A02/MF A01

The Generalized Escape System Simulation (GESS) model and recent modifications expected to contribute to a more useful AAES/AISS in-service usage data analysis system are discussed. the GESS code was developed for CDC hardware from various precursor codes by the Naval Air Development Center (NADC), and was recently transcribed to IBM compatibility by Oak Ridge National Laboratory. The capabilities of the GESS code, the needs that are expected to be met by the transcribed IBM version, longer-range modifications, and the expected benefits resulting from the transcribed IBM version both to the Crew Systems Division, Naval Air Systems Command, and the AAES community in general are discussed.

N85-26687*# National Aeronautics and Space Administration. Langley Research Center, Hampton, Va.

COMPARISON OF WIND VELOCITY IN THUNDERSTORMS
DETERMINED FROM MEASUREMENTS BY A GROUND-BASED
DOPPLER RADAR AND AN F-106B AIRPLANE

J. W. USRY, R. E. DUNHAM, JR., and J. T. LEE (NOAA, Norman, Okla.) Apr. 1985 $\,$ 39 p $\,$ refs

(NASA-TM-86348; L-15875; NAS 1.15:86348) Avail: NTIS HC A03/MF A01 CSCL 01C

As a part of the NASA Storm Hazards Program, the wind velocity in several thunderstorms was measured by an F-106B instrumented airplane and a ground-based Doppler radar. The results of five airplane penetrations of two storms in 1980 and six penetrations of one storm in 1981 are given. Comparisons were made between the radial wind velocity components measured by the radar and the airplane. The correlation coefficients for the 1980 data and part of the 1981 data were 0.88 and 0.78, respectively. It is suggested that larger values for these coefficients may be obtained by improving the experimental technique and in particular by slaving the radar to track the airplane during such tests.

N85-26690# Office National d'Etudes et de Recherches Aerospatiales, Paris (France). Direction de la Physique Generale. LIGHTNING STRIKES ON AIRCRAFT. THE TRIP 82 EXPERIMENT AND 3-DIMENSIONAL ELECTROMAGNETIC INTERFEROMETRY Final Report [FOUDROIEMENT DES AERONEFS. EXPLOITATION TRIP 82. INTERFEROMETRIE ELECTROMAGNETIQUE A 3 DIMENSIONS]

P. LAROCHE, P. RICHARD, G. LABAUNE, S. LARIGALDIE, J. APPEL, F. DUNAND, J. MARCAULT, F. BROUTET, and J. L. BOULAY Sep. 1984 238 p refs in FRENCH (Contract DRET-83/34.123)

(ONERA-RF-88/7154-PY) Avail: NTIS HC A11/MF A01

The electrical properties of triggered lightning and its effects on aircraft were studied using a hemispherical ended cylinder that simulated an aircraft fuselage when struck by lightning. The triggering system used the wire and rocket technique. Current, light emitted, magnetic fields and distant VHF radiation were measured. Triggered flashes, in particular flashes that deviate from the evaporated wire, exhibit a behavior close to that of naturally occuring upward initiated discharges. This makes triggering a powerful tool for all lightning studies.

Author (ESA)

AIRCRAFT COMMUNICATIONS AND NAVIGATION

Includes digital and voice communication with aircraft: air navigation systems (satellite and ground based); and air traffic control.

THERMAL TEST AND ANALYSIS OF SEM FORMAT B INTEGRATED RACK AND APPLICATION TO SEM FORMAT C

V. CIRRITO and H. SCHNEIDER (Grumman Aerospace Corp., Bethpage, NY) AIAA, SAE, ASME, AIChE, and ASMA, Intersociety Conference on Environmental Systems, 14th, San Diego, CA, July 16-19, 1984, 12 p.

(SAE PAPER 840944)

The results of thermal modeling and analysis for a three-tier integrated rack, utilizing SEM Format B modules, are compared to thermal test data. Direct application of the analysis and test results to system design restraints such as maximum power per module, component junction temperature, environmental control system airflow, heat exchanger design parameters, pressure drop and module retainer requirements are presented for SEM Format B modules. Extrapolation of these results to various SEM Format C module configurations is presented defining changes in thermal design restraints. Author

A85-33763

DEVELOPMENT AND TESTING OF FORCED-AIR COOLED **ENCLOSURES FOR HIGH DENSITY ELECTRONIC EQUIPMENT**

R. C. ZENTNER and T. J. KRAMER (Boeing Aerospace Co., Seattle, WA) AIAA, SAE, ASME, AIChE, and ASMA, Intersociety Conference on Environmental Systems, 14th, San Diego, CA, July 16-19, 1984. 7 p. (SAE PAPER 840952)

A family of standardized avionics enclosures has been designed. fabricated and tested. These enclosures accommodate Standard Avionics Module circuit cards which utilize aluminum base plates and are cooled by conduction to their mounting guiderails in the enclosure. The guiderails incorporate high performance module clamps and state-of-the-art brazed-fin heat exchange for air cooling. The enclosures are designed to be cooled by air delivered from an aircraft environmental control system. Cooling effectiveness and enclosure thermal performance have been determined by laboratory tests. Typically, the enclosures provide 85 C (185 F) module edge temperatures while operating with 27 C (80 F) cooling air in a 71 C (160 F) ambient environment. With an operating pressure loss of 374 Pa (1.5 inches of water), their outlet cooling air temperature approaches 71 C (160 F). This results in cooling effectiveness of about 22.7 g/s (3 lb/min) of cooling air per kW. This paper describes engineering analysis, enclosure thermal and airflow design features, and performance testing results. Author

A85-33774#

DESIGN OF A RADAR GUIDANCE MECHANISM USING MECSYN

A. MYKLEBUST, C. F. REINHOLTZ (Virginia Polytechnic Institute and State University, Blacksburg, VA), W. H. FRANCIS (Bendix Avionics Service Center, Ft. Lauderdale, FL), and M. J. KEIL (Motorola, Inc., Ft. Lauderdale, FL) American Society of Mechanical Engineers, Design Engineering Technical Conference, Cambridge, MA, Oct. 7-10, 1984. 6 p. refs (ASME PAPER 84-DET-139)

To improve the scan angle for in-wing radar on small single engine aircraft, an RPRP mechanism was designed and patented. A revolute jointed linkage was subsequently designed using mechanism synthesis software. The resulting design did not strictly meet all design criteria. An extended design effort produced many similar solutions and one good but rare solution. Ease of use and rapid display of solutions by the design software contributed significantly to the satisfactory solution of the problem.

A85-33999#

EFFECT OF COUNTERPOISE ON VOR ANTENNA RADIATION **PATTERNS**

C. C. MOUBY, S. SURENDER, C. D. RAO, and S. S. KUMAR (V R Siddhartha Engineering College, Vijayawada, India) Institution of Engineers (India), Journal, Electronics and Telecommunication Engineering Division (ISSN 0020-3378), vol. 65, Aug. 1984, p. 11-13.

Quanatification of the effect of ground on the radiation pattern of the VOR antenna arrangement is discussed. Although the resulting minima may be probleematic in certain cases, it can be reduced by putting up a counterpoise between the VOR and the ground. The geometry is analyzed by using the method of images. The design considerations for the counterpoise are clarified. Comparison of the radiation pattern, with a counterpoise, with the case where no counterpoise is used reveals the efficacy of the counterpoise.

A85-34217

WIDESPREAD CIVIL USES ENVISIONED FOR SATELLITE **NAVIGATION SYSTEM**

B. A. SMITH Commercial Space (ISSN 8756-4831), vol. 1, Spring 1985, p. 27-29.

It is expected that the Defense Department's Navstar global positioning system (GPS) will be utilized by many civil users, taking into account trucks, emergency vehicles, pleasure boats, and commercial aircraft. An important factor regarding the realization of the expectations is the production of reliable and relatively low-cost receiver sets for the GPS signals. Some industry officials believe that the use of receivers will expand gradually during the next two to three years, and then accelerate rapidly once the satellite system has become operational. The largest civilian market for receivers is expected to be land-based users, while the second largest segment of the civilian market involves marine applications. Attention is given to a number of applications of the GPS signals and the devices which have been or are being developed for these applications.

A85-34490

SATELLITE COMMUNICATION PERFORMANCE EVALUATION **MODEL FOR AIRCRAFT SYSTEMS**

K. A. SADLER (Lockheed-California Co., Burbank, CA) IN: Milcom '83; Proceedings of the Military Communications Conference, Washington, DC, October 31-November 2, 1983. Volume 2 . New York, Institute of Electrical and Electronics Engineers, Inc., 1983, p. 428-432. refs

The model was developed to cost-effectively evaluate candidate antenna systems for Satellite Communications between the P-3C Orion Anti-Submarine aircraft and the Navy Anti-Submarine Warfare Operational Centers (ASWOC). Constituent elements of the model are discussed, data used by the model are described and a comparison to actual flight test results is made. Limitations in the model are indicated with possible improvements noted. The model was tailored to determine performance during P-3C ASW operations; however, it can be easily altered for other aircraft and tactical scenarios. Author

A85-36284

NAVIGATION AND SENSOR ORIENTATION SYSTEMS IN **AERIAL PHOTOGRAPHY**

F. L. J. H. CORTEN ITC Journal (ISSN 0303-2434), no. 4, 1984,

The principles of such navigation approaches as deduced reckoning, position fixing, and inertial navigation are reviewed. centering on the potential improvements to their accuracy in aerial photography. The in-flight performance of several systems is discussed, including distance measuring equipment and VOR stations, airborne tellurometer or aerodist, microwave beacon systems, computer controlled photo navigation system, and Doppler radar for planimetric position determination; and laser altimeter, statoscope, hypsometer, and airborne profile recorders for altitude determination. Consideration is also given to the Global Positioning System Navstar, which consists of 18 orbiters (three satellites in

04 AIRCRAFT COMMUNICATIONS AND NAVIGATION

each orbital plane) and is expected to provide an accuracy of \pm or - 3.5 m horizontally, 4.5 m vertically, and 0.05 m/s in speed. Finally, the applications of the systems and the economic aspects of their operation are detailed.

A85-36426

FLIGHT SYSTEMS OF FUTURE COMMERCIAL AIRCRAFT [LES SYSTEMES DE CONDUITE DU VOL DES FUTURS AVIONS COMMERCIAUX]

F. MUSZYNSKI (Compagnie Nationale Air France, Service du Developpement Technique, Paris, France) Navigation (Paris) (ISSN 0028-1530), vol. 33, April 1985, p. 155-164. In French.

The extension of digital techniques to the electronics of commercial aircraft, resulting in significant improvements in human engineering, flight management, and the effectiveness of on-board systems, is discussed. It is shown that most equipment that assures flight control is regrouped or integrated in organized systems around one or more central computers, thus reducing the risk of total breakdown. The principal systems of future aircraft such as flight control systems, flight management systems, pilot instrument systems (global positioning system and NAVSAT) and communication systems are described.

M.D.

A85-36429

ERRARE HUMANUM EST

J.-C. BUCK Navigation (Paris) (ISSN 0028-1530), vol. 33, April 1985, p. 194-199. In French.

The errors related to airborne navigation systems, which occur because the actual needs of the aircrews and the peculiarities of human behavior are not sufficiently accounted for, are discussed. Consideration is given to INS and Omega, and to the errors that occur with regard to initialization, programming, the use of electronic computers, and coupling to an automatic pilot. It is shown that the errors can be avoided or detected in time by a crew that is well-trained and very alert. Navigation errors can be due to the incorrect execution of commands by an overexhausted crew, to a poorly qualified crew, to falsely transmitted information received by the crew, and to visual illusions. It is found that the human factors of the flight are as important as the technical aspects and that better communication and cooperation is needed between the aircraft designers and pilots in order to avoid future errors.

M.D.

A85-36430

MLS EXISTS - WE HAVE TESTED IT [LE MLS EXISTE - NOUS L'AVONS ESSAYE]

B. FRANCK Navigation (Paris) (ISSN 0028-1530), vol. 33, April 1985, p. 221-229. In French.

Flarescan, a hybrid system which combines two technologies, metric-wave ILS and MLS, is described. This system permits the exploration of the guidance possibilities offered by centimetric waves in the flare phase preceding landing. An outline of the tests performed on Flarescan in 1965-1966 and arranged by the Centre d'Exploitation Postal Metropolitain, is presented, the equipment involved is examined, and the results are summarized. DC-4s equiped with Flarescan participated in the flight tests. The aircraft which were manned and staffed by Air France flying and ground personnel, airlift domestic mail for the French postal service.

A85-36509

RANDOM AIR TRAFFIC GENERATION FOR COMPUTER

J. L. GOODWIN (International Computers, Ltd., London, England) and R. L. FORD (Royal Signals and Radar Establishment, Malvern, Worcs., England) Journal of Navigation (ISSN 0020-3009), vol. 38, May 1985, p. 218-233. Research supported by the Civil Aviation Authority.

Some of the problems of random air traffic generation for a computer model are discussed and two approaches are described. The first approach to the problem involves a two-dimensional model for a circular playing area and other convex shapes. The second approach which is based on a traffic flux concept is applied to

two-dimensional and three-dimensional models, and allows the use of any convex volume of airspace made up of plane surfaces. An explanation of the effects on conflicts of the discontinuities at the boundaries of such models is given.

M.D.

A85-36510

EFFECTS OF MEASUREMENT ERRORS IN ESTIMATING THE PROBABILITY OF VERTICAL OVERLAP

S. NAGAOKA (Electronic Navigation Research Institute, Mitaka, Tokyo, Japan) Journal of Navigation (ISSN 0020-3009), vol. 38, May 1985, p. 234-243. refs

Mathematical equations for the probability density function (PDF) of observed relative vertical distance are derived, under the assumption that the PDF of heightkeeping errors is either double-exponentially or double-double-exponentially distributed. Attention is given to numerical examples of the PDF of relative vertical distance, together with the overlap density function, in order to examine the effects of height measurement errors in estimating the probability of the vertical overlap from the distribution of relative vertical distance data.

N85-25193# Joint Publications Research Service, Arlington, Va. ADMINISTRATION CHIEF ON AIR TRAFFIC CONTROL IMPROVEMENTS

A. KOLESNIKOV *In its* USSR Rept.: Transportation (JPRS-UTR-84-015) p 1-4 31 May 1984 Transl. into ENGLISH from Grazhdanskaya Aviats. (Moscow), no. 3, Mar. 1984 p 30-31 Avail: NTIS HC A03

The implementation of a unified system of air traffic control in the Soviet Union, the introduction of automated air terminal and air routing systems, and the installation of unified air traffic controllers' consoles with modern radio and secondary radar equipment are discussed. The main link in the operation of the air traffic control system is the controller. Intense attention is being paid to raising the professional, ethical, and political level of these personnel through training at educational establishments, the use of special training equipment, and in-service training at aviation enterprises. More attention should be given to technical training and system work in the traffic control services themselves. The role of flight supervisors as the primary teachers for each shift is examined.

N85-25236# Systems Control Technology, Inc., West Palm Beach,

HELICOPTER USER SURVEY: TRAFFIC ALERT AND COLLISION AVOIDANCE SYSTEM (TCAS) Final Report, Oct. 1983 - Feb. 1985

F. R. TAYLOR and R. J. ADAMS Apr. 1985 97 p refs (Contract DTFA-80-C-10080)

(FAA-PM-85-6) Avail: NTIS HC A05/MF A01

The data collection methodology, and the results obtained from the Traffic Alert and Collision Avoidance System (TCAS) User Survey are described. Helicopter operator and pilot responses were examined in three particular areas of interest: (1) the nature of helicopter near mid-air collision encounters; (2) pilot display preferences; and (3) user price thresholds for a helicopter TCAS. The survey reveals that only a small percentage of near mid-air collisions involving helicopters are reported, although pilots assert tht mid-air collisions pose a significant hazard to flight safety. Significant characteristics of helicopter operations and their associated NMAC hazards which should be addressed in the design of a helicopter specific TCAS are broken down, according to operator group.

N85-25237*# Honeywell, Inc., St. Louis Park, Minn. Military Avionics Div.

ROTORCRAFT DIGITAL ADVANCED AVIONICS SYSTEM (RODAAS) FUNCTIONAL DESCRIPTION

E. M. PETERSON, J. BAILEY, and T. J. MCMANUS Jan. 1985

(Contract NAS2-11695)

(NASA-CR-166611; NAS 1.26:166611) Avail: NTIS HC A09/MF A01 CSCI 01D

A functional design of a rotorcraft digital advanced avionics system (RODAAS) to transfer the technology developed for general aviation in the Demonstration Advanced Avionics System (DAAS) program to rotorcraft operation was undertaken. The objective was to develop an integrated avionics system design that enhances rotorcraft single pilot IFR operations without increasing the required pilot training/experience by exploiting advanced technology in computers, busing, displays and integrated systems design. A key element of the avionics system is the functionally distributed architecture that has the potential for high reliability with low weight, power and cost. A functional description of the RODAAS hardware and software functions is presented.

N85-25238# Federal Aviation Administration, Washington, D.C. NATIONAL AIRSPACE REVIEW. IMPLEMENTATION PLAN. REVISED

Jan. 1985 51 p

(AD-A151412) Avail: NTIS HC A04/MF A01 CSCL 17G

Since the summer of 1982, the Federal Aviation Administration (FAA) has been hosting task group working sessions of the National Airspace Review (NAR). The NAR is a cooperative venture by the aviation industry and government. The NAR is comprehensively reviewing current air traffic control procedures, flight regulations, and airspace for the purpose of validating the current system or identifying near-term changes which will promote greater efficiency. As a component of the National Airspace System Plan, the NAR will provide the operational framework for moving into the next generation National Airspace System. In the area of procedures, task groups have covered: terminal services, weather programs, traffic flow management, helicopter operations, separation standards and the national Flight Data System. In the regulations area, task groups have covered: regulated terminal airspace areas, and some aspects of airways and routes establishment and revocation. In the area of airspace task groups have covered: terminal and en route airspace configuration, routes, United States/Canada/Mexico interface, charts, Air Route Traffic Control Center infrastructure, and airspace reclassification. Study areas remaining to be reviewed are FAA Handbooks, several regulatory areas, and international airspace. Working sessions covering these areas will extend to the fall of 1984. GRA

N85-25241# Royal Signals and Radar Establishment, Malvern (England).

CALCULATION AND DISPLAY OF STACK DEPARTURE TIMES FOR AIRCRAFT INBOUND TO HEATHROW AIRPORT

J. O. COOK 31 Aug. 1984 17 p

(AD-A151991; RSRE-MEMO-3750; BR94334) Avail: NTIS HC A02/MF A01 CSCL 01E

The accurate calculation of delays to be absorbed by inbound aircraft is difficult in a manual Air Traffic Control environment. However, when flight plan information is computerized with adequate on-line data - transfer facilities, the problem may be solved. This memorandum suggests a way of automating and displaying to Air Traffic Controllers information about strategies for absorbing aircraft delays. Adoption of the proposed methods would have advantages for pilots, airline operators and Air Traffic Controllers.

N85-26640# Societe d'Applications Generales d'Electricite et de Mecanique, Paris (France).

COMBINATORIAL PERFORMANCE/COST ANALYSIS OF AN AUTONOMOUS NAVIGATION SYSTEM FOR AIRCRAFT [ANALYSE COMBINATOIRE PERFORMANCES/COUTS DUN SYSTEME AUTONOME DE NAVIGATION POUR AERONEFS]

P. LLORET and G. LAVOIPIERRE In AGARD Cost Effective and Affordable Guidance and Control Systems 12 p Feb. 1985 refs In FRENCH

Avail: NTIS HC A13/MF A01

A simple method is proposed for assisting the designer of autonomous navigation systems for aircraft in the choice of an optimal solution from the point of view of performance and cost. The proposed method is applied to a list of navigation system inertial navigation systems and on original rules uniting the price and the performance or the volume of the system considered. The combinatorial analysis proposed utilizes performance and cost data by comparing the cost of an inertial navigation system considered as a reference to the costs of solutions regarding a less effectively performing alternative inertial and one or more added sensors. The navigation of a combat helicopter is used to illustrate the method.

N85-26641# Marconi Avionics Ltd., Rochester (England). NAVIGATION: ACCOUNTING FOR COPY

D. J. HAMLIN *In* AGARD Cost Effective and Affordable Guidance and Control Systems 11 p Feb. 1985 refs Avail: NTIS HC A13/MF A01

The ideal navigation system, from the point of view of the supplier, is a saleable system. From the user's point of view, the ideal navigation system would support the operational functions of his vehicle with perfect precision at all times. That the matching of these aims has been challenging is evidenced by the staggering array of systems which have been marketed for the purpose since the 1940's, the range of principles employed, their characteristics and their costs. The contending technologies for the navigation element of various types of guidance and control applications are surveyed. The practical constraints on both supplier and user in attaining the ideals are illustrated. Examples are presented from both civil and military fields which are relevant to guidance and control, where improvements in cost effectiveness are being achieved.

N85-26650# Societe Crouzet, Valence (France).

THE USE OF A SELF-COMPENSATED MAGNETOMETER IN AN ECONOMICAL NAVIGATION SYSTEM FOR THE HELICOPTER [UTILISATION DUN MAGNETOMETRE AUTOCOMPENSE DANS UN SYSTEME DE NAVIGATION ECONOMIQUE POUR HELICOPTERE]

J. L. ROCH, J. C. GOUDON, and P. CHAIX In AGARD Cost Effective and Affordable Guidance and Control Systems 10 p Feb. 1985 refs In FRENCH Avail: NTIS HC A13/MF A01

Analysis of a mission of a military helicopter show the need for installing a navigation system, since to assure its safety and avoid detection by enemy systems, the helicopter must follow the terrain at a height less than or equal to 50m, and at a varying speed. It is difficult to take bearings during the so-called tactical phases of flight. Various autonomous navigation systems are examined. The advantages of using a magnetometer, the choice of magnetic sensor, and the principles of compensation are discussed. Results obtained using a system with a three-axis static magnetometer on the PUMA SA 330 and the GAZELLE SA 342 helicopter aare summarized and conform to operational requirements of the French army for the GV76 and RDN 80 B.

Transl. by A.R.H.

N85-26659# Messerschmitt-Boelkow-Blohm G.m.b.H., Munich (West Germany).

TERRAIN FOLLOWING WITHOUT USE OF FORWARD LOOKING SENSORS

H. F. SCHWEGLER and B. SCHREINER In AGARD Cost Effective and Affordable Guidance and Control Systems 3 p Feb. 1985 refs

Avail: NTIS HC A13/MF A01

A system is presented which allows an aircraft to follow a preplanned vertical profile along a planned route. Using a simple representation of the planned vertical profile instead of terrain data the computational tasks to be performed in the aircraft in real time are minimized. This system may ease some operational problems of todays military aircraft when flying in hostile environment until the advent of more sophisticated systems likely to be based on the intelligent combination of forward looking sensor data and stored map derived information G.L.C.

N85-26661# Ferranti Defence Systems Ltd., Edinburgh (Scotland).

LOW COST TWO GIMBAL INERTIAL PLATFORM AND ITS SYSTEM INTEGRATION

R. N. PRIESTLEY and J. B. TOWLER In AGARD Cost Effective and Affordable Guidance and Control Systems 14 p Feb. 1985 refs

Avail: NTIS HC A13/MF A01

The development of more accurate inertial systems has led to more expensive inertial instruments and complex electronics. Future navigation systems will require further improvements in accelerometer and gyro design in order to achieve the required performance. There are however doubts as to whether autonomous inertial systems will be sufficiently accurate. An alternative approach is to combine a second sensor with the inertial system to improve performance, for example doppler velocities or NAVSTAR/GPS positions and velocities. The inertial platform may then be simplified, retaining high accuracy only in the platform parameters having an impact on the integrated system performance. This simplification allows lower cost of ownership with an increase in reliability and a medium accuracy reversion capability. The inertial system computer may be programmed with the integration software so avoiding a separate dedicated integration computer with the consequent decrease in reliability.

N85-26691*# Analytical Mechanics Associates, Inc., Mountain View, Calif.

NAVIGATION AND FLIGHT DIRECTOR GUIDANCE FOR THE NASA/FAA HELICOPTER MLS CURVED APPROACH FLIGHT TEST PROGRAM

A. V. PHATAK and M. G. LEE May 1985 133 p refs (Contract NAS2-10850)

(NASA-CR-177350; NÁS 1.26:177350) Avail: NTIS HC A07/MF A01 CSCL 17G

The navigation and flight director guidance systems implemented in the NASA/FAA helicopter microwave landing system (MLS) curved approach flight test program is described. Flight test were conducted at the U.S. Navy's Crows Landing facility, using the NASA Ames UH-IH helicopter equipped with the V/STOLAND avionics system. The purpose of these tests was to investigate the feasibility of flying complex, curved and descending approaches to a landing using MLS flight director guidance. A description of the navigation aids used, the avionics system, cockpit instrumentation and on-board navigation equipment used for the flight test is provided. Three generic reference flight paths were developed and flown during the test. They were as follows: U-Turn, S-turn and Straight-In flight profiles. These profiles and their geometries are described in detail. A 3-cue flight director was implemented on the helicopter. A description of the formulation and implementation of the flight director laws is also presented. Performance data and analysis is presented for one pilot conducting the flight director approaches.

N85-26692# Federal Aviation Administration, Washington, D.C.
NATIONAL AIRSPACE SYSTEM PLAN: FACILITIES,
EQUIPMENT AND ASSOCIATED DEVELOPMENT

Apr. 1985 358 p

Avail: NTIS HC A16/MF A01

The National Airspace System (NAS), a mixture of equipment, techniques, and skills that evolved over 40 years is discussed. Improvements in the systems are outlined. The need to accommodate safely the increasing demand for aviation services, constrain costs, and solve the problems of aging facilities is emphasized. The specific improvements required long-term capabilities, and the planned system evolution remains essentially unchanged from previous editions. However, four new projects were added. The FAA has put in place a formal and disciplined management process to monitor and control schedules and costs of the NAS Plan. The NAS system requirements specification for the NAS and the system-level design are documented, baselined, and placed under configuration control. Risk areas in the program are identified, and SEI technical resources are applied to assist NAS projects in achieving milestone schedules. The new program management controls, SEI resources in place, and most of the major contracts awarded, the outlook is very favorable for the successful execution of the NAS Program Plan.

N85-26693# Air Force Inst. of Tech., Wright-Patterson AFB, Ohio. School of Engineering.

AUTOFOCUS MOTION COMPENSATION FOR SYNTHETIC APERTURE RADAR AND ITS COMPATIBILITY WITH STRAPDOWN INERTIAL NAVIGATION SENSORS ON HIGHLY MANEUVERABLE AIRCRAFT M.S. Thesis

H. D. BAIRD, JR. Dec. 1984 56 p

(AD-A151940; AD-E751114; AFIT/GA/ENG/84D-1) Avail: NTIS HC A04/MF A01 CSCL 17I

This thesis investigated the feasibility of using state-of-the-art strapdown inertial navigation systems to motion compensate synthetic aperture radar aboard highly maneuverable aircraft. The applicable equations were first derived to obtain a comparison between inertial navigation system capabilities and synthetic aperture radar motion compensation requirements. Both turned gyro and laser gyro systems were investigated to determine the applicability for the task. The autofocus motion compensation technique was studied to determine if its range and squint angle boundaries could be improved by the use of highly accurate strap-down inertial navigation system measurements. It was determined that state-of-the-art strapdown inertial systems have the capability to motion compensate synthetic aperture radars in maneuvering aircraft and can improve the range and squint angle boundaries using the autofocus motion compensation technique. The results illustrate the ability of tactical aircraft to obtain high resolution imagery, as well as navigation and target information, while maintaining the low life-cycle cost of strapdown technology.

N85-26694# Air Force Inst. of Tech., Wright-Patterson AFB, Ohio.

GENERATION OF FLIGHT PATHS USING HEURISTIC SEARCH M.S. Thesis

C. S. LIZZA 1984 112 p

(AD-A151949; AFIT/CI/NR-85-17T) Avail: NTIS HC A06/MF A01 CSCL 12A

This thesis examines a solution to the problem of developing an effective, computer algorithm to route aircraft through hostile enemy defenses. The problem was proposed to assist in studies of the impact of varied, on-board countermeasures upon pre-planned aircraft routes. The quality of a route can be defined in terms of the cost of interaction between the aircraft and threats encountered along the path, and the length of the path. Current methods of automated routing are either inefficient or produce unsatisfactory results. Given a more general description of the problem, this thesis details a solution for developing routes by using the artificial intelligence technique of heuristic search in an A* algorithm. The algorithm uses heuristics based upon estimates of the degree of threat interactivity and distance from a point to

the goal. Due to the nature of the heuristic, the A* algorithm cannot guarantee development of a least-cost path. However, the heuristic may be adjusted to insure reasonably good results in most cases. Test cases confirm improvements in efficiency while maintaining solution quality comparable to previous methods. The flexibility of the algorithm allows applicability to the specific aircraft routing problem and to other route planning applications.

Author (GRA)

05

AIRCRAFT DESIGN, TESTING AND PERFORMANCE

Includes aircraft simulation technology.

A85-33437# DESIGNING A V/STOL FIGHTER - MCDONNELL'S AV-8B HARRIER II

R. DEMEIS Aerospace America (ISSN 0740-722X), vol. 23, May 1985, p. 88-91.

The design innovations and performance gains obtained for the AV-8B 'Harrier II' V/STOL attack aircraft are discussed. In order to lower aircraft weight while increasing the strength required for enhanced payload carriage, an all-carbon fiber-reinforced composite wing primary structure was produced, together with a composite forward fuselage section and control surfaces. The greater thickness and planform area of this wing yield a 50 percent larger internal fuel volume, commensurately increasing range. Strakes have been appended beneath the fuselage to capture the down-vectored nozzles' flow during vertical operations. Attention is given to advanced design features that may be developed for a next-generation V/STOL fighter.

A85-33470

A DESCRIPTION OF HELIX AND FELIX, STANDARD FATIGUE LOADING SEQUENCES FOR HELICOPTERS, AND OF RELATED FATIGUE TESTS USED TO ASSESS THEM

P. R. EDWARDS (Royal Aircraft Establishment, Materials and Structures Dept., Farnborough, Hants., England) (European Rotorcraft Forum, 9th, Stresa, Italy, Sept. 13-15, 1983) Vertica (ISSN 0360-5450), vol. 9, no. 1, 1985, p. 13-33. refs

Helix and Felix are standard loading sequences which relate to the main rotors of helicopters with articulated and semi-rigid rotors respectively. The purpose of the loading standards is, first, to provide a convenient tool for providing fatigue data under realistic loading, which can immediately be compared with data obtained by other organizations. Second, loading standards can be used to provide design data. This paper outlines the form of Helix and Felix, summarizes their statistical content according to different counting methods and gives results of fatigue tests used to assess their usefulness.

A85-33471

A GENERAL MODEL OF HELICOPTER BLADE DYNAMICS

A. ROSEN and O. RAND (Technion - Israel Institute of Technology, Haifa, Israel) (European Rotorcraft Forum, 9th, Stresa, Italy, Sept. 13-15, 1983) Vertica (ISSN 0360-5450), vol. 9, no. 1, 1985, p. 35-50. refs

A general model describing the helicopter blade dynamics is presented. The model takes into consideration the case of planar curved blades, as well as straight blades, and accounts for structural nonlinearities for small strains and moderate elastic rotation; it is noted to be easily extendable to cases of higher nonlinearity. Furthermore, a model of the root dynamics is included which is capable of modeling a wide variety of the types of hubs and attachments of the blade to the hub, including elastomeric bearings and other flexible attachments. Calculations for the resultant moment and shear forces along the blade are performed through integration and include all nonlinear effects. Finally, several

numerical examples are presented which demonstrate the model's flexibility.

A85-33752

THE CLOSED-LOOP AIR-CYCLE OPTION FOR EQUIPMENT COOLING ON AIRCRAFT

H. C. HOLLY (United Technologies Corp., Hamilton Standard Div., Windsor Locks, CT) AIAA, SAE, ASME, AICHE, and ASMA, Intersociety Conference on Environmental Systems, 14th, San Diego, CA, July 16-19, 1984. 10 p. (SAE PAPER 840940)

Cooling of electrical equipment often represents the largest cooling load on military aircraft environmental control systems. When this load is not accompanied by a similarly large fresh air ventilation demand, it is appropriate to consider closed-loop cooling systems so as to minimize power consumption. Vapor-cycle refrigeration generally is considered the most efficient. However, there are limitations on sink temperature which can make vapor-cycle refrigeration unusable in specific instances. Further, there are other applications where the available sink is marginal for known phase-change refrigerants. In such circumstances the efficiency or coefficient-of-performance of a closed-loop air-cycle refrigeration system can approach that of the vapor cycle. As the power advantage becomes smaller, the inherent maintenance or operational disadvantage of the vapor cycle tends to become an overriding consideration. Author

A85-33753

HELICOPTER COOLING, AIR CYCLE/VAPOR CYCLE TRADE-OFFS

R. D. BUCKINGHAM (Fairchild Control Systems Co., Manhattan Beach, CA) AIAA, SAE, ASME, AICHE, and ASMA, Intersociety Conference on Environmental Systems, 14th, San Diego, CA, July 16-19, 1984. 13 p.

(SAE PAPER A840942)

Lift and flight capabilities of high performance helicopters are severely impaired when engine bleed air is extracted for the environmental cooling system. Current high fuel costs have necessitated fuel consumption efficiency improvement. Passenger helicopter owners have expressed need of improved ground cooling and pulldown performance. State-of-the-art cooling systems (air cycle machines and vapor cycle systems) are compared as to: (1) cooling performance, (2) installed shift horsepower, (3) specific fuel consumption, (4) thermal diagrams, (5) psychometrics, and (6) coefficient of performance. These types are described by schematics, thermal diagrams and psychrometric plots. Since vapor cycle systems do not use engine bleed air, all helicopter performance is improved; flexibility of power source is also an advantage.

A85-33848

BOEING'S GROWN-UP BABY

Air International (ISSN 0306-5634), vol. 28, May 1985, p. 226-232, 248, 249

After a brief development history of the 737 family of twin-engine airliners, attention is given to the design features and performance capabilities of the latest, 737-300 variant. The most prominent of the new features incorporated, and the most consequential in achieving the greater fuel economy sought in this design, is its reengining with the CFM 56-3B1 high bypass ratio turbofan of 20,000 lb thrust. The flight deck of the 737-300 has been remodeled in the wake of design experience gained with the 757/767 airliners. An assessment is made of orders received to date by the manufacturer, as well as general commercial prospects.

A85-33850

C-17 WILL FILL LONG-HAUL AIRLIFT GAP

Flight International (ISSN 0015-3710), vol. 127, April 27, 1985, p. 9-11.

An evaluation is made of the design features, performance capabilities, operational modes, and comparative economic and tactical advantages, of the projected C-17 long-haul military airlift aircraft, which has just begun engineering development, and will

05 AIRCRAFT DESIGN, TESTING AND PERFORMANCE

make its maiden flight in 1989. Full deployment of a fleet of 210 C-17s is expected to be completed by 1998. In 1984 dollars, the \$85 million unit cost of the C-17 compares with \$141 million for the C-5B. Attention is given to cargo compartment accommodation schemes for trucks, tanks, armored personnel carriers, and helicopters. The C-17 is designed to serve in both airlift and paratroop drop operations. Design emphasis has been given to takeoff and landing in short/rough and foul weather airstrip conditions.

A85-33869

SYSTEMS FOR THE AIRBUS A320 - INNOVATION IN ALL DIRECTIONS

P. CONDOM Interavia (ISSN 0020-5168), vol. 40, April 1985, p. 353-355.

The Airbus A320 will be the first airliner to be equipped with digital flight controls, in association with side stick controllers, that are directly integrated with the aircraft flight management system. A built-in centralized test system for maintenance purposes and a tull authority digital engine control system are also incorporated. The A320 flight deck will be almost entirely constituted of electronic visual displays. The degree of integration thus achieved among the various systems will yield a weight saving of up to several hundred kg. Flight time reductions obtainable through the digital engine controls and flight management system will also yield significant fuel savings. Attention is given to the electrical generation systems that will supply this all-electronic flight control system with the requisite degree of reliability.

O.C.

A85-33870

HARRIER GR5, SECOND-GENERATION JUMP JET - EASIER RIDE, GREATER PUNCH

B. WANSTALL Interavia (ISSN 0020-5168), vol. 40, April 1985, p. 363-366.

An evaluation is made of the design features, performance capabilities, and fabrication method and weapons suite refinements, of the GR5/AV-8B second generation development of the Harrier VTOL fighter/attack aircraft. Among the prominent new features are a bubble canopy for improved visibility, a larger, supercritical airfoil section all-composite structure wing with high lift control surfaces, and redesigned cockpit display systems. The GR5 weapons complement is predicated on the primary use of this aircraft by the RAF in the Central European region; the AV-8B, by contrast, is intended for carrier operations in support of Marine Corps ground units. The GR5 incorporates the 'Zeus' integrated electronic countermeasures system.

A85-33871

JAPANESE AEROSPACE ADVANCES WITH XT-4 MILITARY TRAINER

P. J. RUBIN Interavia (ISSN 0020-5168), vol. 40, April 1985, p. 369-371.

A development history and current technological and economic status assessment are presented for the Japanese aerospace industry, with attention to the significance of its recent completion of design and construction for the XT-4 intermediate military trainer. The XT-4 is a tandem-seat, twin turbofan-engined subsonic aircraft employing fly-by-wire flight control and an onboard oxygen-generation system. It has been speculated that the XT-4 may be employed as a close-support fighter, but an entirely new design is anticipated as replacement for the Japanese Self Defense Air Force's current aircraft for this role, the FS-1. The XT-4 is noted to incorporate composite materials to the extent of 4.5 percent of total structural weight.

A85-34199

VERSATILE F/A-18 HORNET PERFORMS FIGHTER AND ATTACK MISSIONS

J. F. JUDGE Defense Electronics (ISSN 0278-3479), vol. 16, Dec. 1984, p. 71, 72, 74.

At the squadron level, an F-18 (fighter variant) can be converted to an A-18 (attack aircraft variant) in less than one hour, and vice versa. This offers a carrier group commander unprecedented air wing flexibility. Advanced digital technology furnished many added modes to the Hughes APG-65 radar that are not available in any current fighter, and is programmed to automatically counter most ECM threats. An HUD is the primary flight instrument, covering such data as airspeed, vertical speed, attitude, altitude, heading, Mach number, g-force, and delivery information for air-to-air and air-to-ground weapons.

O.C.

A85-34260#

MANUFACTURE AND OPERATING COST APPRAISALS FOR MODERN AIRSHIPS

J. A. DEAN (Wren Skyships, Ltd., England) (Royal Aeronautical Society and Airship Association, Annual Symposium, 10th, London, England, Nov. 8, 1984) Airship (ISSN 0002-2853), no. 66, Dec. 1984, p. 16-19.

An evaluation is made of the economic viability of the manufacture and operation of a 1,600,000 cu ft metalclad airship using helium as its lifting gas. This project's basic philosophy is the restriction of research and development to the minimum; many of the airship's components will accordingly be directly comparable with those of established aircraft manufacturing practice, resulting in a construction cost estimate of 5.3 man-hours/lb of empty weight. Estimates are also undertaken for overhaul reserve, scheduled and line maintenance, crew costs, and fuel costs. O.C.

A85-34262

FLIGHT TEST PLANNING FROM THE BOTTOM UP - AN ALTERNATE APPROACH TO FLIGHT TESTING

W. G. SCHWEIKHARD (Kohlman Aviation Corp., Systems Research Div., Lawrence, KS) Cockpit (ISSN 0742-1508), Jan.-Mar. 1985, p. 5-14.

It is pointed out that flight testing has become so complex and so manpower intensive that it is almost impossible to do a simple program without massive amounts of support to install and maintain the data acquisition system and to analyze the data. The present investigation is concerned with the procedures used to gather, analyze, and report flight test results, taking into account possibilities for an employment of more efficient approaches. Attention is mainly given to small to moderate programs which can become unnecessarily large, and small, low priority projects which never get done because of the huge organizational structure that must be mobilized to get them under way. The conduction of the flight test in the past is considered along with the flight test today, aspects of top-down flight test planning, and bottom-up flight test planning. The advantages of a use of simpler data acquisition and analysis systems for many flight test investigations are pointed out. It is recommended to put the data system back in the hands of the investigator.

A85-34263

THE ROLE OF TESTING IN QUALIFICATION AND CERTIFICATION OF AIRCRAFT

C. C. CRAWFORD, JR. (USAF, Aviation and Surface Material Command, St. Louis, MO) Vertiflite (ISSN 0042-4455), vol. 31, May-June 1985, p. 64-68.

An assessment is made of helicopter manufacturers' experience with U.S. government agencies' involvement in flight tests, the detailed qualification requirements upon the awarding of a contract, the program management effects of design changes prompted by the discovery of flaws during flight testing, and the relative efficiencies of government and contractor-run test facilities. It is recommended that performance testing be conducted by government personnel exclusively, at a government rather than contractor facility.

A85-34581

TEST FLYING THE 146

M. GOODFELLOW (British Aerospace PLC, Hatfield, Herts., England) Aerospace (UK) (ISSN 0305-0831), vol. 12, May 1985, p. 5-24.

The configuration, characteristics, and results of flight tests of the BAe 146 jet-airliner are discussed, with detailed comparisons to the existing turboprops and turbojets of comparable size. Among the areas of comparison are the field performance, public, passenger, and pilot appeal, airworthiness, and design features. The aircraft is shown to have notably good stability, high lift-to-drag ratios in all configurations, lateral and directional control, and low noise. Due to its high lift/drag and thrust/weight ratios and simplicity the aircraft is noted to achieve a profitable blend of climb/cruise performance and low operating costs.

A85-34699

THE X-29 - IS IT COMING OR GOING?

G. KAPLAN IEEE Spectrum (ISSN 0018-9235), vol. 22, June 1985, p. 54-60.

An assessment is made of the development status, design features and performance capabilities of the X-29 forward swept-wing experimental aircraft, with emphasis on the dependency of its unstable flight control characteristics on a sophisticated system encompassing fly-by-wire actuator inputs and triply redundant digital and analog computers. Also noted are the advanced, aeroelastically tailored laminate composite wing structure design and manufacture techniques employed. The X-29 will reap maneuverability improvements from its relaxed static stability control dynamics, as well as aerodynamic efficiency (and mission range) improvements in virtue of its forward swept wing planform.

A85-35251

ASPECTS OF A SEE-SAW TAIL ROTOR BALANCING

V. KLOEPPEL and G. MARSCH (Messerschmitt-Boelkow-Blohm GmbH, Ottobrunn, West Germany) European Rotorcraft Forum, 10th, The Hague, Netherlands, Aug. 28-31, 1984, Papér. 27 p. refs.

(MBB-UD-423-84-OE)

A theoretical analysis of the impact of profile contour deviations on the aerodynamic properties of the helicopter tail rotor blades is performed. The unbalance factors under consideration include incorrect rotor hub mounting, pitch, track, and unsymmetric blade feathering moments. It is demonstrated that the main source of unbalance is the eccentric assembling of the tail rotor hub; such factors as manufacturing tolerances and the resulting aerodynamic unbalance and nonsymmetric blade feathering moment must also be taken into account. In the case of MBB tail rotors the anisotropy of the rotating components is determined to be low or nonexistent. Finally, it is noted that good balancing results can be obtained with the aid of linear theory.

A85-35253

BK 117 FOR DUAL PILOT IFR OPERATION

A. FAULKNER and H. KOENIG (Messerschmitt-Boelkow-Blohm GmbH, Munich, West Germany) European Rotorcraft Forum, 10th, The Hague, Netherlands, Aug. 28-31, 1984, Paper. 18 p. (MBB-UD-422-84-OE)

The instrumentation of the BK 117 rotorcraft, certified for dual-pilot IFR, is described. Cockpit instrumentation, and navigation and communication instruments are detailed, with consideration of both basic and alternative systems and displays. Particular attention is paid to the pitch, roll, and yaw control and stability augmentation system (CSAS); all three axes operate independently of each other, and may be operated on the single-axis basis under VFR. In addition, the trim and force feel system is described. Finally, flight test evaluation and its results are included, with consideration of the flight testing concept, the design optimization and stabilization parameters, and dynamic and static stability; testing has demonstrated a flexible flight envelope with a 45 KIAS V(min), a 1500-ft/min climb and descent, and a 9-deg steep approach.

A85-35350* Virginia Polytechnic Inst. and State Univ., Blacksburg.

ENERGY-MODELLED CLIMB AND CLIMB-DASH - THE KAISER TECHNIQUE

S. R. MERRITT, E. M. CLIFF, and H. J. KELLEY (Virginia Polytechnic Institute and State University, Blacksburg, VA) Automatica (ISSN 0005-1098), vol. 21, May 1985, p. 319-321. refs

(Contract NAG1-203)

F. Kaiser's germinal 1944 report on his 'resultant-height' concept, now known as energy modelling, is reviewed. The data base for the Me. 262 jet fighter is recreated via spline-lattice representation of specific excess power. Minimum-time and 'distance'-climb trajectories are generated in an attempt to check Kaiser's results. Agreement is good for the minimum-time calculations but only qualitative agreement is obtained for the mysterious 'distance climbs' whose documentation is fragmentary. The character of optimal climb-dash trajectories in energy approximation is examined and illustrated.

A85-35351

LHX - NOT JUST ANOTHER HELICOPTER

M. LAMBERT Interavia (ISSN 0020-5168), vol. 40, May 1985, p. 448-450

An evaluation is made of the likely design features and capabilities of the U.S. Army's next-generation combat/utility helicopter system, the 'LHX', in view of the development status of the various technologies that will be integrated in its design. The decisive Army decision with respect to LHX configuration and level of technological innovation was the final stipulation of a 170-knot speed capability; this is well within the performance envelope intrinsic to conventional helicopter design practices. The single-pilot requirement, however, can be satisfied in a nap-of-the-earth mission aircraft like the LHX only through the incorporation of advanced pilot/control system integration methods, with cockpit avionics that may exceed the sophistication of those of the recent F-18 and F-20 single-seat fighter aircraft. Powerplant requirements have also been clarified.

O.C.

A85-35352

X-WING HARRIER SPEED AND HELICOPTER HOVERING

M. LAMBERT Interavia (ISSN 0020-5168), vol. 40, May 1985, p. 501-504

Attention is given to the projected design features and performance capabilities of an 'X-Wing' aircraft, whose operations would encompass efficient high subsonic forward flight and equally efficient hover and VTOL. Carbon fiber-reinforced composites and digital avionics are identified as essential technologies for X-Wing aircraft, in virtue of the severe and complex aerodynamic and structural loading experienced by the blades in both helicopter-like (rotating) and forward (fixed wing) flight regimes. A key element of the wing/rotor system is the use of Coanda-effect lift-generating slots in the leading and trailing edges of the airfoils, which are symmetrical about their central spar. Internally mounted compound engines turn compressors that will alternately drive rotor slot flow-generating of propulsion jets. An X-Wing system will be flight tested by the Rotor Systems Research Aircraft.

A85-35353

C-17 CLEARED FOR TAKE-OFF

P. TURK Interavia (ISSN 0020-5168), vol. 40, May 1985, p. 511, 512.

After noting the design features and development and production time tables envisaged for the U.S. Air Force's C-17 cargo airlift aircraft, attention is given to the comparative performance advantages expected over C-130, C-141 and C-5A/B capabilities in both intertheater and tactical operations. The C-17, despite extensive use of proven technology, will incorporate winglets and advanced flight control and cockpit display technologies. The C-17 structure will make comparatively little use of advanced composite materials. The four 37,000 lb-thrust turbofans are equipped with thrust reversers for short airfield

05 AIRCRAFT DESIGN, TESTING AND PERFORMANCE

operations, and the wings feature externally blown, double-slotted flaps for steep landing approaches and short field landings. O.C.

A85-35588#

EVALUATION OF INTERIOR NOISE CONTROL TREATMENTS FOR ADVANCED TURBOPROP AIRCRAFT

R. A. PRYDZ, J. D. REVELL, F. J. BALENA, and J. L. HAYWARD (Lockheed-California Co., Burbank, CA) Journal of Aircraft (ISSN 0021-8669), vol. 22, June 1985, p. 523-529. Previously cited in issue 10, p. 1375, Accession no. A83-25914. refs

A85-35748#

THE PERFECTION AND APPLICATION OF THE FLUTTER SUBCRITICAL RESPONSE ANALYTICAL METHOD

Q. LU, G. LU, and W. ZENG (China Aerodynamics Research and Development Centre, People's Republic of China) Acta Aerodynamica Sinica, no. 2, 1984, p. 66-72. In Chinese, with abstract in English.

The perfection and application of the random decrement/power spectrum subcritical response analytical method for use in wind tunnel model flutter tests are described. The establishment of the on-line analytical system and of the curve fitting method with exponential functions is shown, and the accuracy and application results of the method are discussed. Using the method, the effect of wind tunnel flow noise can be effectively eliminated, the running time is shorter, and the modes of closely spaced frequencies can be identified. The method's feasibility is good, and its practical application in tests of models A, B, C and of a 60 deg delta flat wind model shows that it can be applied to transonic, supersonic, and low-speed wind tunnel flutter tests.

A85-35818

AIRCRAFT FLIGHT STABILITY TESTING: DYNAMIC LOADING [LETNYE PROCHNOSTNYE ISPYTANIIA SAMOLETOV: DINAMICHESKIE NAGRUZKI]

M. D. KLIACHKO and E. V. ARNAUTOV Moscow, Izdatel'stvo Mashinostroenie, 1984, 120 p. In Russian.

Techniques used to evaluate the effects of vibrational and acoustic stresses on aircraft during flight are discussed. Consideration is given to both experimental and analytical methods. Practical applications of analytical methods of aircraft stability testing include: the selection of optimal performance criteria; identification of materials for aircraft structures; and the prediction of aircraft performance in flight tests. Consideration is also given to the major experimental techniques, including strain-gauge analysis, wind tunnel tests, and on board vibration measurements for in flight. The operating principles used in the design of instruments for flight stability testing are described.

A85-36147#

DESIGNING AIRCRAFT ON SMALL COMPUTERS

E. J. LERNER Aerospace America (ISSN 0740-722X), vol. 23, June 1985, p. 70-73.

Several companies manufacturing small aircraft ranging from ultralights to business aircraft have developed aircraft design programs suitable for microcomputers. The programs each cover a specific design problem, e.g., aerodynamics, structural analysis, conversion of wind tunnel data to performance predictions, etc. The separate programs are claimed to offer greater ease of use than comprehensive packages on mainframes while being small enough to keep the designers in touch with the computations being performed. Turnaround time may actually be lower on microcomputers because a mainframe has hundreds of users, so feedback is slowed. The lack of iterative, fine-tuned accuracy in microcomputer designs leads to a reliance on flight testing, which then replaces numerous simulations. The standardization and book publication of many of the programs is regarded as a spur to a whole new generation of aircraft designers with no formal training - and no need for it - in aerodynamics.

A85-36149*# National Aeronautics and Space Administration. Ames Research Center, Moffett Field, Calif.

OBLIQUE WING READY FOR RESEARCH AIRCRAFT

T. GREGORY (NASA, Ames Research Center, Moffett Field, CA) Aerospace America (ISSN 0740-722X), vol. 23, June 1985, p. 78-81.

Performance features and possible design configurations for oblique wings which would lower the supersonic drag characteristics of fighter aircraft are described. The oblique shape reduces wave drag in proportion to the wing length, and can achieve reductions by factors of 4-16. Variable sweep would be accompanied by fuel pumping to maintain an acceptable center of gravity and tail loading. The lift forces remain balanced and thus remove fuselage loads considerations. Extra tail loading to handle longitudinal moments of center-of-lift shifts with variable sweep aircraft are also eliminated. However, oblique wings couple the roll, pitch and yaw axes and require digital controls to provide balancing forces. NASA has initiated a four phase design, construction and flight test program to examine the flight envelope of oblique wings on the F-8 aircraft.

A85-36150#

MILITARY MISSIONS CALL FOR OBLIQUE WING

Aerospace America (ISSN 0740-722X), vol. 23, June 1985, p. 82-84.

NASA is exporing designs leading to construction and flight tests of an oblique wing, variable sweep supersonic aircraft. The wing would be in normal position for cruise and loiter and be rotated to an oblique configuration for dashes and low level attack maneuvers. The obliqueness would lower drag 11-21 percent, compared to swept wings, and reduce supersonic wave drag by 26 percent. A 16 percent increase in payload is projected, implying a 20 percent larger mission radius for combat aircraft. Flight instabilities will be controlled digitally during test flights with an oblique wing on the NASA F-8 aircraft. The wing will have a GRE skin and Al frame. The flight tests will also examine the effects of wet wings, 90 deg pivoting of the wings for storage, and stores carriage, as well as innovative control circuitry such as fiber optics.

A85-36725

AEROSPACE TECHNOLOGY - PROJECTIONS TO THE YEAR

J. H. BRAHNEY Aerospace Engineering (ISSN 0002-1458), vol. 5, Jan. 1985, p. 28-34.

A speculative assessment is made of the state-of-the-art of aeronautical technologies in the year 2000, in the wake of a study which encompassed contributions from industry, government, and academe. Attention is given to configurational possibilities which emerge from the integration of advancements in materials, aerodynamics, propulsion systems, control systems, and manufacturing processes. Also noted are the advantages of flight operations at supersonic, hypersonic, and near-orbital regimes.

D.C.

N85-25242 Technische Geraete und Entwicklungsgesellschaft m.b.H., Klagenfurt (Austria).

FLYING OBJECTS Patent [FLUGKOERPER]

H. JORDAN Bern Swiss Patent Office 15 Feb. 1983 9 p In GERMAN Filed 23 Oct. 1978, Priority Dates 31 Oct. 1977 at AT 7749/77, 13 Jun. 1978 at AT 4309/78, 13 Jun. 1978 at AT 4310/78

(CH-634516-A5; INTL-CL.B64C-39/06; INTL-CL-A63H-27/02) Avail: Swiss Patent Office

A flying object with especially good stability and economic properties and with the highest possible safety was developed. It is an axially symmetrical airship with, inside, a coaxial rotatable propulsion system supported on bearings. There is a control part and/or a cockpit to take a load. The airship is driven by the restoring torque produced by the propulsion system, in a direction opposite to that of the propulsion system. The control part and/or the cockpit are rotatably supported on bearings with respect to

the airship and the propulsion system, and is stationary during the flight.

Author (ESA)

N85-25243 Eidgenoessische Technische Hochschule, Grosshesselohe (West Germany).

AIRFOIL WING WITH FLAP Patent [TRAGFLUEGEL MIT KLAPPE]

B. GROB, E. GEGENHUBER, and E. BRETTING Bern Swiss Patent Office 28 Feb. 1983 7 p In GERMAN Filed 29 Jan. 1979, Priority Date 1 Feb. 1978 at DE 2804254

(CH-634787-A5; INTL-CL.B64C-3/50) Avail: Swiss Patent Office An airfoil wing with a mobile flap on bearings was developed. On the upper side of the wing the outer cover of the plane reference area is connected to the outer cover of the flap via a thin flexible direct diaphragm. Cam slideways serve as bearings for the flap; they guide the point of support of the diaphragm at the flap approximately along a spiral trajectory around the point of support of the diaphragm at the plane reference area. By this measure stray flows unfavorably affecting the wing forces are avoided.

Author (ESA)

N85-25244 Groupement d'Etudes et de Promotion pour Avions Legers, Paris (France).

AIRCRAFT STRUCTURE FOR APPLICATION TO TRAINING AIRCRAFT Patent [CELLULE D'AVION NOTAMMENT D'UN AVION D'ENTRAINEMENT]

R. RICHOUX, J. LEMACON, and J. R. PARMENTIER Bern Swiss Patent Office 31 Mar. 1983 15 p In FRENCH Filed 31 Mar. 1980, Priority Date 27 Mar. 1979 at FR 79 07587 (CH-635286-A5; REPT-2514/80; INTL-CL.B64C-1/00; INTL-CL.B64C-3/14) Avail: Swiss Patent Office

An aircraft structure designed using symmetrical elements, such that most of the left and right half wings are interchangeable is described. The design shows a cost advantage since the number of different elements required is about half. The design requires the utilization of symmetrical wing profiles such as NACA00 or a slight variation, the NACA23000 which can be obtained from the NACA00 by changing the leading edge.

Author (ESA)

N85-25245 United Technologies Corp., East Hartford, Conn. HELICOPTER ROTOR Patent [HUBSCHRAUBERROTOR]
D. L. FERRIS, W. L. NOEHREN, and P. C. OGLE Bern Swiss Patent Office 31 Aug. 1983 6 p In GERMAN Filed 9 Jul. 1979, Priority Date 12 Jul. 1978 at US 924110 (CH-637890-A5; INTL-CL.B64C-27/35) Avail: Swiss Patent Office

A helicopter rotor was developed. It has a flexible beam fixed to the rotor hub and extending radially opposite the hub. The beam carries a rotor blade at each end. A torque tube enclosing the beam extends radially inside from each rotor blade. There is an elastomer damper between the radial inner end of the torque tube and the beam. An inner plate of the damper is placed in a fixation part which is glued to the beam via an elastomer layer, in order that this damper can be simply replaced and remain connected to the beam during all blade motions. The fixation avoids motion of the inner plate in the transversal direction and radially outwards with respect to the beam, but allows a radial inward motion. An outer plate of the damper is fixed to the torque tube by a fast releasable and rebuildable screw joint.

Author (ESA)

N85-25246 Kfoury (Elie Philippe), Cairo (Egypt). AIRCRAFT Patent [FLUGZEUG]

E. P. KFOURY Bern Swiss Patent Office 30 Apr. 1984 6 p. In GERMAN Filed 29 Feb. 1980 (CH-642598-A5; INTL-CL.B64C-29/00) Avail: Swiss Patent

A aircraft which is much easier to control than a helicopter was developed. The aircraft consists of parts arranged one after another and having about the same length and width. The front and back parts have the same average height; the middle part is higher and is designed as a cockpit with windows. The front and back parts are honeycombed from top to bottom by tubular channels in which driven lifting propellers are arranged which suck

air from the top and blow it away at the bottom, producing drive. A thrust propeller with variable blade pitch produces a forward and backward thrust.

Author (ESA)

N85-25247*# Sikorsky Aircraft, Stratford, Conn.

DESIGN, FABRICATION AND TEST OF COMPOSITE CURVED FRAMES FOR HELICOPTER FUSELAGE STRUCTURE

D. W. LOWRY, N. E. KREBS, and A. L. DOBYNS Oct. 1984

(Contract NAS1-16826)

Aspects of curved beam effects and their importance in designing composite frame structures are discussed. The curved beam effect induces radial flange loadings which in turn causes flange curling. This curling increases the axial flange stresses and induces transverse bending. These effects are more important in composite structures due to their general inability to redistribute stresses by general yielding, such as in metal structures. A detailed finite element analysis was conducted and used in the design of composite curved frame specimens. Five specimens were statically tested and compared with predicted and test strains. The curved frame effects must be accurately accounted for to avoid premature fracture; finite element methods can accurately predict most of the stresses and no elastic relief from curved beam effects occurred in the composite frames tested. Finite element studies are presented for comparative curved beam effects on composite and metal frames.

E.A.K.

N85-25248*# National Aeronautics and Space Administration. Langley Research Center, Hampton, Va.

FLIGHT INVESTIGATION OF STALL, SPIN AND RECOVERY CHARACTERISTICS OF A LOW-WING, SINGLE-ENGINE, T-TAIL LIGHT AIRPLANE

H. P. STOUGH, III, D. J. DICARLO, and J. M. PATTON, JR. May 1985 98 p refs

(NASA-TP-2427; L-15868; NAS 1.60:2427) Avail: NTIS HC A05/MF A01 CSCL 01C

Flight tests were performed to investigate the stall, spin, and recovery characteristics of a four-place, low-wing, single-engine, T-tail, general aviation research airplane at an aft center-of-gravity position. Most stalls resulted in roll-offs. Spins were oscillatory in roll and pitch at 43 deg angle of attack; the magnitude of the oscillations was determined by aileron position. Power, flap deflection, and landing gear position did not affect the angle of attack to the spin. Antispin rudder followed by forward wheel with ailerons neutral produced the fastest and most consistent recoveries but the initial application of recovery controls did not always stop a spin.

N85-25250*# National Aeronautics and Space Administration. Langley Research Center, Hampton, Va.

SIMULATOR STUDY OF THE STALL DEPARTURE CHARACTERISTICS OF A LIGHT GENERAL AVIATION AIRPLANE WITH AND WITHOUT A WING-LEADING-EDGE MODIFICATION

D. R. RILEY May 1985 86 p refs (NASA-TM-86309; L-15792; NAS 1.15:86309) Avail: NTIS HC A05/MF A01 CSCL 01C

A six-degree-of-freedom nonlinear simulation was developed for a two-place, single-engine, low-wing general aviation airplane for the stall and initial departure regions of flight. Two configurations, one with and one without an outboard wing-leading-edge modification, were modeled. The math models developed are presented simulation predictions and flight-test data for validation purposes and simulation results for the two configurations for various maneuvers and power settings are compared to show the beneficial influence of adding the wing-leading-edge modification.

Office

N85-25251# McDonnell Aircraft Co., St. Louis, Mo.
FIBER OPTICS APPLICATIONS FOR MIL-STD-1760 Final
Report, 15 May 1983 - 13 Aug. 1984
G. L. WEINSTOCK and R. POPPITZ Wright-Patterson AFB,
Ohio AFWAL Oct. 1984 180 p
(Contract F33615-83-C-1004)
(AD-A151113; AFWAL-TR-84-1162) Avail: NTIS HC A09/MF
A01 CSCL 01C

Fiber optics offers attractive design options for information transfer systems with its advances of wide bandwidth and electromagnetic noise immunity. The DOD has recognized these potential benefits by allocating positions in the MIL-STD-1760 Primary Interface Signal Set connector for two future fiber optic bus lines. For several years, users and several connector manufacturers have been interested in a set of fiber optics contacts interchangeable with size 16 electrical contacts for the MIL-C-38999 connector. Preliminary prototype testing had been sufficiently successful to define a program of full scale qualification for aircraft applications. The result was this contract sponsored by the U.S. Air Force ASD/ENASA with the objective to identify and qualify a set of fiber optics interconnect components which would meet MIL-STD-1760 performance and environmental tests requirements. The program has been successful. A MIL-STD-1760 fiber optics interconnect set has been identified and qualified. Specifications for the component parts and materials have been written. instállation, fabrication, hardware Procedures for maintenance/repair, and training have been developed. This fiber optics interconnect system is fully qualified and ready for aircraft GRA

N85-25252# Aeronautical Systems Div., Wright-Patterson AFB,

AUTOMATIC DYNAMIC AIRCRAFT MODELER (ADAM), VOLUME 1 Final Report, 1 Mar. - 30 Sep. 1984

H. GRIFFIS Jan. 1985 31 p (Contract AF PROJ. AFSD) (AD-A151410; ASD-TR-84-5032-

(AD-A151410; ASD-TR-84-5032-VOL-1) Avail: NTIS HC A03/MF A01 CSCL 01C

This user's manual is a description of the input required for Automatic Dynamic Aircraft Modeler (ADAM). ADAM is designed to generate NASTRAN structural models with minimal data or knowledge. The model generated by ADAM includes the executive, case control, and bulk data decks. The model is setup for eigenvalue analysis with the appropriate plotting commands. Volume 2 and 3 are, respectively, the Demonstrated Problems Manual and the Programmer's Manual. The User's Manual contains the input format and description of variables.

N85-25253# Aeronautical Research Labs., Melbourne (Australia).

CALIBRATION LOADING OF A STRAIN-GAUGED DIVERLESS HELICOPTER WEAPON RECOVERY SYSTEM

M. HELLER Jul. 1984 43 p

(AD-A151486; ARL-STRUC-TM-386) Avail: NTIS HC A03/MF A01 CSCL 15E

This memorandum from Australia presents the results of a ground calibration loading test carried out on the Diverless Helicopter Weapon Recovery System (DHWRS). The DHWRS is essentially an aluminum alloy (6061-T6) cage, suspended by a cable from a helicopter, that is used to recover Mk48 torpedoes from the sea. It had been found that some DHWRS used in service had developed cracks at the welds in the aft ring. It was decided that the structural integrity of the DHWRS should be verified. This was done by a calibration loading test to determine the strains for typical loading conditions, and for a load of 24050N, which corresponds to the US Navy static proof load for the acceptance of the DHWRS. A regression analysis was carried out on the load/strain data. Equations relating applied load to measured strain are presented for several locations, including the critical position on the aft ring. Stress levels for a load of 24050N were calculated from the load/strain data. GRA

N85-25254# Naval Postgraduate School, Monterey, Calif.
PRELIMINARY HELICOPTER DESIGN DECISION MAKING
BASED ON FLIGHT PERFORMANCE FACTORS M.S. Thesis
P. V. ADAMCIK Sep. 1984 98 p

(AD-A151488) Avail: NTIS HC A05/MF A01 CSCL 06C

This thesis assists those evaluating helicopter design to make preliminary judgements about the feasibility of new designs. By using the computer program developed in this thesis, a designer can produce estimates for power requirements, endurance velocity, rate of climb, range velocity, hover ceiling, and service ceiling versus main rotor radius. These estimates can also be examined for the effects of changes in main rotor radius, chord, and rotational velocity.

N85-25255# Institute for Defense Analyses, Alexandria, Va. COST-ESTIMATING RELATIONSHIPS FOR TACTICAL COMBAT AIRCRAFT Memorandum Report, Oct. 1983 - Sep. 1984

J. W. STAHL, J. A. ARENA, and M. I. KNAPP Nov. 1984 44 p
(Contract MDA903-84-C-0031)

This document presents four separate cost-estimating relationships (CERs): one each for RDT&E and procurement for helicopters and fixed-wing aircraft used in tactical air missions. The CERs are functions of such major characteristics as weight, thrust/weight ratio, speed and year of IOC.

N85-25256# Air Force Inst. of Tech., Wright-Patterson AFB, Ohio. School of Engineering.

MINIMUM TIME TURNS USING VECTORED THRUST M.S. Thesis

G. L. SCHNEIDER Dec. 1984 212 p (AD-A151693; AFIT/GAE/AA/84D-24) Avail: NTIS HC A10/MF A01 CSCL 01B

The objective of this thesis is to determine the optimal controls and trajectories which minimize the time to turn for a high performance aircraft with thrust vectoring capability. All determinations are subject to practical physical constraints. The determined controls and trajectories are then compared against other methods of turning in minimum time to conclude the effects and advantages of thrust vectoring. The results indicate that the use of vectored thrust can substantially reduce turning times and increase in-flight maneuverability. The greater the velocity at which the turn is initiated, the more the range of thrust vectoring capability is used and the greater the reduction in turning time.

N85-25257# Air Force Inst. of Tech., Wright-Patterson AFB, Ohio. School of Engineering.

HIGH SPECIFIC POWER AIRCRAFT TURN MANEUVERS: TRADEOFF OF TIME-TO-TURN VERSUS CHANGE IN SPECIFIC ENERGY M.S. Thesis

S. B. DRON Sep. 1984 94 p

(AD-A151701; AFIT/GAE/AA/78D-5) Avail: NTIS HC A05/MF A01 CSCL 01B

This thesis deals with the tradeoff between time-to-turn and the change in specific energy during a turn of 180 deg, for an aircraft of high specific power. This type of aircraft possesses the capability to sustain flight at the corner velocity where both maximum lift coefficient and maximum load factor occur simultaneously. However, the classical necessary conditions breakdown on this corner velocity arc and an additional constraint must be defined to determine the optimal control histories. The report first defines the necessary conditions for a generic optimal control formulation and then applies the formulation to this high specific power aircraft problem. The result is a three-point boundary value problem with a discontinuous interior corner condition at the beginning of the sustained corner velocity arc. All state and costate derivative and end conditions are presented with numerical methods for determining both minimum time and maximum energy gradient solutions. Anticipated results are provided for the formulations beginning at initial conditions both above and below the corner velocity. Results are presented for the minimum time

solution only. Recommendations for further work in this same area are also provided.

N85-25258# Naval Postgraduate School, Monterey, Calif. THE DEVELOPMENT OF A PERFORMANCE AND MISSION PLANNING PROGRAM FOR THE A-7E AIRCRAFT M.S. Thesis R. D. HILL Sep. 1984 54 p

(AD-A151717) Avail: NTIS HC A04/MF A01 CSCL 09B

In this thesis, drag and performance data from the A-7E Naval Air Training and Operating Procedures Standardization Manual (NATOPS) were reduced to a series of analytical expressions and implemented in a mission planning program. The program was designed to be compatible with desk-top calculators (64K memory) of the type used in aircraft carrier Strike Operations Centers and to be interactive, so that air wing and operations personnel may use it regularly for mission planning. All or part of 15 NATOPS performance charts were reduced using math modeling techniques which included curve-fitting and cross-plotting coefficients. Program implementation was demonstrated on an IBM 3033 using a Waterloo BASIC Compiler, and the program was checked for accuracy and operational suitability by a sample group of Navy attack pilots.

Air Force Inst. of Tech., Wright-Patterson AFB, N85-25259# Ohio. School of Engineering.

MULTIVARIABLE CONTROL LAW DESIGN FOR THE X-29 AIRCRAFT M.S. Thesis

T. L. COURTHEYN Dec. 1984 308 p (AD-A151828; AFIT/GE/ENG/84D-21) Avail: NTIS HC A14/MF

A01 CSCL 01D

Flight control laws are designed for the X-29 forward swept wing demonstrator aircraft using a design technique based on multivariable control law theory developed professor Brian Porter. The computer-aided design program called MULTI is used to develop and refine the control laws. MULTI also simulates the complete closed-loop control system and generated appropriate time response plots for analysis. Aircraft dynamics for several points in the flight envelope are represented by linearized state space equations obtained from NASA Dryden, and agency responsible for the development and testing of the X-29. Decoupled longitudinal and lateral equations are used to design separate longitudinal and lateral controllers. Control laws are developed to stabilize the aircraft and perform longitudinal maneuvers (direct climb, vertical translation, and beta pointing) at three different flight conditions, with and without first order-actuator dynamics and computational time delay added to the simulation. The responses are compared.

N85-25260# Sandia Labs., Albuquerque, N. Mex. Aerodynamics Simulation Div.

A USER'S MANUAL FOR AMEER FLIGHT PATH TRAJECTORY SIMULATION CODE

E. J. MEYER Dec. 1984 206 p refs Revised (Contract DE-AC04-76DP-00789) (DE85-006580; SAND-80-2056-REV) Avail: NTIS HC A10/MF A01

A guide to the use of the AMEER (Aero-Mechanical Equations Evaluation Routines) flight path-trajectory simulation code is presented. The input data requirements, computed output data available, code control features, and code flow logic are described for a rigid-body six-degree-of-freedom or point mass simulation.

National Aeronautics and Space Administration. N85-26595*# Ames Research Center, Moffett Field, Calif. **HARRIER**

DOE

S. CAFFEE In its NASA Ames Summer High School Apprenticeship Res. Program p 31-34 Apr. 1985 Avail: NTIS HC A06/MF A01 CSCL 01C

The Harrier Aircraft which has the ability to take off vertically and hover like a helicopter is discussed. This aircraft can also fly at high speeds like a conventional jet. It is this feature that separates the Harrier into a new class of airplanes. Two major characteristics of the Harrier aircraft are examined: (1) the hover ability; (2) the reaction control system which enables the Harrier to maneuver while in the hover mode.

N85-26605*# National Aeronautics and Space Administration. Ames Research Center, Moffett Field, Calif. YAV-8B HARRIER

D. ORNELAS In its NASA Ames Summer High School Apprenticeship Res. Program p 89-91 Apr. 1985 refs
Avail: NTIS HC A06/MF A01 CSCL 01C
The objective of the YAV-8B flight research program is to

develop and validate the technologies required for V/STOL aircraft to effectively operate in all mission phases. Specifically, inflight dynamics, controls and guidance, and propulsive lift technologies that will contribute to an improved adverse weather launch and recovery operation capability will be developed and evaluated. The cockpit panel is measured and reproduced for integration into a flight simulator.

N85-26608*# National Aeronautics and Space Administration. Ames Research Center, Moffett Field, Calif.

ROTORCRAFT DIGITAL ADVANCED AVIONICS SYSTEM (RODAAS)

B. TAIRA In its NASA Ames Summer High School Apprenticeship Res. Program p 105-108 Apr. 1985

Avail: NTIS HC A06/MF A01 CSCL 01C

A simulator is being built to determine the practicality of using an advanced avionics system in a helicopter. Features include an autopilot; a navigation and flight planning component; an advisory system built into the computer; conventional gages and displays; a clock function; a fuel totalizer; a weight and balance computator; a performance evaluator; and emergency and normal checklists. The translation of a computer program written in PASCAL into a form that can be read by the graphics package for the simulator and basic electronic work in simulator construction are discussed.

N85-26622# Mitsubishi Heavy-Industries Ltd., Tokyo (Japan). COMPUTATIONAL **AERODYNAMICS** IN DESIGNING **AIRCRAFT**

M. A. KONO In National Aerospace Lab. Proc. of the NAL Symp. on Aircraft Computational Aerodyn. p 91-100 refs In JAPANESE; ENGLISH summary Avail: NTIS HC A10/MF A01

The utilization of computational aerodynamics in the major aircraft developments is reviewed. Aerodynamic calculation technology used in each aircraft is outlined as follows: (1) MU-2 business turboprop airplane, sources are introduced to simulate the airflow past the spoiler which is the aircraft's aerodynamic feature; (2) XC-1, the potential flow thoery with boundary layer correction is used for wing design together with the panel method for air-intakes: (3) XT-2, the transonic and supersonic area-rule was a reliable guide in the design of the fuselage, and the lifting surface theory was effective in the design of a wing with a small aspect ratio. (4) MU-300 business jet airplane, transonic aerodynamic calculations are ready for use, such as the transonic full potential code for airfoils and the small disturbance code for wings. The evaluation of the various effects with reasonable accuracy and the use of computer techniques is emphasized.

E.A.K.

N85-26627# Mitsubishi Heavy-Industries Ltd., Nagoya (Japan). COMPUTATIONAL AERODYNAMICS FOR AIRCRAFT WING **DESIGN**

T. TANIOKA In National Aerospace Lab. Proc. of the NAL Symp. on Aircraft Computational Aerodyn. p 141-155 refs In JAPANESE; ENGLISH summary Avail: NTIS HC A10/MF A01

The progress in computer technology has made a variety of computational aerodynamics available for designing aircraft shapes, especially wings, for which wind tunnel test data were almost the only design tool for aerodynamic engineers. In order to more efficiently apply computational aerodynamics to the designing process, efforts were made, such as combining several computational codes, providing a common data base for input/output, and introducing interactive graphic displays for easy communication with the designer. Current computational technology and the overall aerodynamic design process of wings are discussed.

E.A.K.

N85-26631# National Aerospace Lab., Tokyo (Japan).

A NUMERICAL DESIGN METHOD FOR THREE-DIMENSIONAL TRANSONIC WINGS

S. TAKANASHI *In its* Proc. of the NAL Symp. on Aircraft Computational Aerodyn. p 199-205 1983 refs In JAPANESE; ENGLISH summary

Avail: NTIS HC A10/MF A01

A numerical design procedure for three-dimensional transonic wings is presented. The boundary value problem is solved for the wing geometry which induces a prescribed pressure distribution subject to additional requirements on trailing-edge closure. The method is based on the transonic small disturbance theory and utilizes a type-dependent relaxation technique. Design results for large aspect ratio supercritical swept wings are also presented.

F.A.K

N85-26698 Illinois Univ., Urbana-Champaign.

ROTOR BLADE FLAP-LAG STABILITY AND RESPONSE IN FORWARD FLIGHT IN TURBULENT FLOWS Ph.D. Thesis

T. N. B. SHIAU 1984 178 p

Avail: University Microfilms Order No. DA8502297

The effect of random air turbulence on the coupled flap-lag motion of a licopter rotor blade in forward flight was investigated. By assuming white noise turbulence and applying a special case of the stochastic averaging procedure, equations are developed which describe the stochastic first and second moments of the perturbations in flap and lead-lag angles due to turbulence. Numerical results for stability in forward flight illustrate that turbulence exhibits a stabilizing effect, compared to the deterministic (no turbulence) case. Results for the steady-state responses of the perturbations indicated that the average response of the blade is not significantly affected by turbulence. In contrast, the random fluctuations away from the average response exhibit significantly large values due to the effects of turbulence. The effects of various blade parameters on the steady-state response are also investigated. The stability of multibladed rotors in the presence of turbulence is investigated using the example of a three-bladed rotor. The constant coefficient approximation using multiblade coordinates is shown to be accurate for moderate advance ratio in the case of a trimmed rotor. For an untrimmed rotor the approximation is less accurate and provides very conservative stability boundaries. Dissert. Abstr.

N85-26699*# National Aeronautics and Space Administration. Ames Research Center, Moffett Field, Calif.

FORMULATION AND IMPLEMENTATION OF NONSTATIONARY ADAPTIVE ESTIMATION ALGORITHM WITH APPLICATIONS TO AIR-DATA RECONSTRUCTION

S. A. WHITMORE May 1985 11 p refs Presented at the IEEE Natl. Aerospace and Electron. Conf., Dayton, Ohio, 20-24 May 1985

(NASA-TM-86727; H-1285; NAS 1.15:86727) Avail: NTIS HC A02/MF A01 CSCL 01C

The dynamics model and data sources used to perform air-data reconstruction are discussed, as well as the Kalman filter. The need for adaptive determination of the noise statistics of the process is indicated. The filter innovations are presented as a means of developing the adaptive criterion, which is based on the true mean and covariance of the filter innovations. A method for the numerical approximation of the mean and covariance of the filter innovations is presented. The algorithm as developed is applied to air-data reconstruction for the space shuttle, and data obtained from the third landing are presented. To verify the performance of the adaptive algorithm, the reconstruction is also performed using a constant covariance Kalman filter. The results

of the reconstructions are compared, and the adaptive algorithm exhibits better performance.

A.R.H.

N85-26700# Naval Postgraduate School, Monterey, Calif.
DETERMINATION OF QUANTITATIVE RELATIONSHIPS
BETWEEN SELECTED CRITICAL HELICOPTER DESIGN
PARAMETERS M.S. Thesis

R. S. PETRICKA Sep. 1984 354 p

(AD-A152034) Avail: NTIS HC A16/MF A01 CSCL 01C

This thesis determines the relationships of helicopter design parameters by first depicting graphically all possible pairings of selected design parameter values and then, secondly, depicting graphically respective curve fits for the data point plots which meet an acceptance criteria. In generating the curve plots, the specific constants of each curve equation are determined, thus allowing the designer the ability to derive quantitatively the values of many of the design parameters heretofore selected by trial and error methods.

N85-26702# Air Force Inst. of Tech., Wright-Patterson AFB, Ohio. School of Engineering.

STUDY OF LONGITUDINAL LANDING FLYING QUALITIES EVALUATION USING PILOT MODEL THEORY M.S. Thesis

E. D. DIDOMENICO 1 Dec. 1984 219 p

(AD-A152194; AFIT/GE/ENG/84D-14) Ávail: NTIS HC A10/MF A01 CSCL 01B

Control Anticipation Parameter used as a longitudinal handling qualities criterion does not adequately distinguish between different flight phases. Recent flight test data from the Landing Approach Higher Order Systems (LAHOS) study further indicate the inadequacy of the second order approximation for higher order longitudinal landing flying qualities. Nine aircraft that fall within the Level 1 boundary reveal pilot ratings ranging from 1.5 to 10. These nine aircraft are studied be combining their longitudinal dynamics with pilot modelling to examine a better method of landing flying quality prediction and evaluation. Pilot model theory (cross-over pilot model) is successfully combined with classical root locus and frequency response techniques to establish a frequency separation criterion called Loop Separation Parameter (LSP). Landing longitudinal evaluation and pilot rating predictions are consistent using the LSP method. In this thesis LSP is defined as the difference in resonant frequencies in pitch attitude and flight path angle control loops (with a pilot in each loop). Very acceptable prediction of pilot ratings (Cooper/Harper scale) along with PIO frequencies are demonstrated using the LSP method. LSP can also be used as an measurement technique to estimate pilot lead (a linear pilot model parameter). The landing test data also indicates an apparent transition of pilot emphasis from pitch control to flight path angle control in the landing flare. Time series analysis were performed on two example aircraft to validate LSP theory independently. The theory developed is applied to estimate pilot ratings for the X-29A longitudinal mode flying qualities.

N85-26704# Technische Hogeschool, Delft (Netherlands). Dept. of Aerospace Engineering.

PROTECTIVE COATINGS FOR AIRCRAFT STRUCTURES: A REVIEW

W. A. J. MOONEN Dec. 1983 155 p refs (VTH-LR-413) Avail: NTIS HC A08/MF A01

The technology and properties of aircraft anticorrosion metal coatings, oxide films on aluminum, conversion coatings for aluminum, paint systems, water displacing corrosion inhibitors, and corrosion inhibitive sealants are summarized.

Author (ESA)

Messerschmitt-Boelkow-Blohm G.m.b.H., Bremen (West Germany).

THE APPLICATION OF COMPUTER AIDED STRUCTURAL OPTIMIZATION TO THE DESIGN OF AIRCRAFT COMPONENTS RECHNERGESTUETZTEN **ANWENDUNG** DER STRUKTUROPTIMIERUNG BEI DER AUSLEGUNG VON **FLUGZEUGBAUTEILEN**

In its Res. and Develop. Tech. and Sci. Repts. H. WELLEN 1984 p 61-68 1984 refs In GERMAN DGLR-Fachausschusssitzung Festigkeit u. Bauweisen, Neubiberg, West Germany, 5 Jul. 1984

(MBB-UT-21/84-O) Avail: Issuing Activity

The Structural Analysis and Redesign System (STARS) program system was used for computer aided structural optimization of aircraft components. Practical use and results, present status, and planned extension of STARS are described. The application of computer aided structural optimization is demonstrated using the inner Airbus A-310 trailing-edge flaps. Computer aided structural optimization offers the possibility of automatic weight-optimal dimensioning of carrying parts using programmed, mathematical methods. The weight optimum leads to time-and cost advantages. Author (ESA)

N85-27730 Messerschmitt-Boelkow-Blohm G.m.b.H., Munich (West Germany). Flight Test Dept.

TÉST SUPPORT AIRCRAFT FLIGHT ADVANCED TECHNOLOGIES TESTING AIRCRAFT SYSTEM (ATTAS) FOR

T. FLECK In its Res. and Develop. Tech. and Sci. Repts. 1984 p 85-93 1984 Presented at AIAA/AHS/IES/SETP/SFTE/DGLR 2nd Flight Testing Conf., Las Vegas, Nev., 16-18 Nov. 1983 (MBB-FE-732/S/PUB/154) Avail: Issuing Activity

The flight testing system ATTAS is presented. The regulating variables for in-flight simulation are given. The control system and security system (controlling force simulation, electrohydraulic actuators, digital control electronics for the electrohydraulic actuators, and systems to switch on and off the test control) are described. The data processing system, including terminal computer, fly-by-wire computer, experiment and control computer, and central communication computer are presented. The cockpit instrumentation and cabin equipment are described. The electric and hydraulic energy systems are explained. Author (ESA)

N85-27736 Messerschmitt-Boelkow-Blohm G.m.b.H., Hamburg (West Germany). Unternehmensbereich Transport-Verkehrsflugzeuge.

UTILIZATION OF AN AUTOMATED RIVETING SYSTEM IN CONSTRUCTION **[EINSATZ]** AUTOMATISIERTEN NIETANLAGEN IM FLUGZEUBAUT

J. MASKOW In its Res. and Develop. Tech. and Sci. Repts. 1984 p 301-307 1984 In GERMAN Presented at Jahrestagung der DGLR, Hamburg, 1-3 Oct. 1984 (MBB-UT-11/84-O; DGLR-84-087) Avail: Issuing Activity

Rationalization and human factors engineering of the production of riveted joints is described. Shell assembly, clip-frame assembly, and fuselage section assembly were investigated on alternative rationalized production techniques with reduced noise levels. The Automated Riveting Assembly System fulfills all the requirements concerning short time in process, high flexibility and operator comfort in civil aircraft construction. Author (ESA)

06

AIRCRAFT INSTRUMENTATION

Includes cockpit and cabin display devices; and flight instruments.

A85-34585

FLIGHT INSTRUMENTATION

T. FORD Aircraft Engineering (ISSN 0002-2667), vol. 57, April 1985, p. 2-4, 23.

Current trends in flight instrumentation technology are briefly reviewed. Consideration is given to: integrated primary flight and navigation displays; two color CRTs; shadow mask color tubes; and head-up display designs. The flight intrumentation displays of the British Hawk and Harrier combat aircraft are discussed as examples of the state-of-the-art of CRT display systems.

A85-35450

ENHANCED COLLISION AVOIDANCE SYSTEM **CUTS UNNEEDED ALERTS**

Aviation Week and Space Technology (ISSN P. J. KLASS 0005-2175), vol. 122, May 20, 1985, p. 120, 121, 125.

Test results of minimal and full traffic collision avoidance systems (T/CAS-2 and ET/CAS-2, respectively) have shown that the enhanced system reduces crew alerts by one-half and gives accurate vertical and horizontal avoidance advisories. An omnidirectional antenna is mounted on the top of the aircraft with T/CAS-2, and on the top and bottom of the fuselage with ET/CAS-2, the latter costing only 20 percent more. The circular antenna is only a 1 in. thick bulge in the fuselage. Monopulse emissions identify the bearing of other aircraft to 2 deg accuracy. Bearing rate of change is calculated to within 0.2 deg/sec. Appraisals are analyzed on the bases of vertical separation, vertical rate of change, slant range separation, and the rate of change of separation. The system also alerts the T/CAS on another aircraft if an avoidance maneuver is recommended. FAA flight tests with a Convair 580 and a 727 aircraft are planned. M.S.K.

A85-36144#

STALL WARNING - CATCHING IT EARLY

E. J. LERNER Aerospace America (ISSN 0740-722X), vol. 23, June 1985, p. 42, 43.

A new device which warns pilots of the approach of stall conditions is described. The stall warning device (SWAD) detects turbulence on the upper wing surface. The sensor is a hot-film anemometer mounted at mid-span forward of the apron. The output data is fed to a computer for analysis of voltage fluctuations in terms of rms amplitudes. A preset threshold turbulence value, once reached, triggers an ennunciator. Tests with a Tiger aircraft demonstrated the SWAD's ability to detect the approach of stall levels of turbulence in icing, high angle-of-attack and bank angle situations. It is expected that SWAD could provide accurate warnings even during take-off rollout. It is doubted that the hot film will be sturdy enough for regular use, so attention may be given to laser doppler anemometers and solid-state pressure sensors as alternatives. M.S.K.

N85-26645# Singer Co., Wayne, N. J. DESIGN-TO-COST (DTC) METHODOLOGY TO ACHIEVE AFFORDABLE AVIONICS

A. J. SHAPIRO In AGARD Cost Effective and Affordable Guidance and Control Systems 18 p Feb. 1985 refs Avail: NTIS HC A13/MF A01

In response to the continual exponential growth in the

complexity and cost of military weapon systems, especially the electronics portions, the United States Department of Defense has implemented a Design to Cost (DTC) procurement policy. The objective of this policy is to meet essential and desired operational requirements in the most cost effective manner by setting cost

targets at the start of the procurement process. A methodology is described for developing electronic equipment to meet DTC requirements. Specific management action is required in establishing an appropriate organization as well as procedures and guidelines for the engineering development process and subsequent production to achieve the cost targets. The critical role of computer aided design in optimizing the electronic system design is highlighted. An example of a DTC program successfully applied to the Lightweight Doppler Navigation System (LDNS) AN/APN-128 is reviewed.

N85-26705*# National Aeronautics and Space Administration. Langley Research Center, Hampton, Va.

PLANNING FUEL-CONSERVATIVE DESCENTS IN AN AIRLINE ENVIRONMENTAL USING A SMALL PROGRAMMABLE CALCULATOR: ALGORITHM DEVELOPMENT AND FLIGHT TEST RESULTS

C. E. KNOX, D. D. VICROY, and D. A. SIMMON (United Airlines, Inc., Chicago) May 1985 77 p refs (NASA-TP-2393; L-15844; NAS 1.60:2393) Avail: NTIS HC A05/MF A01 CSCL 01D

A simple, airborne, flight-management descent algorithm was developed and programmed into a small programmable calculator. The algorithm may be operated in either a time mode or speed mode. The time mode was designed to aid the pilot in planning and executing a fuel-conservative descent to arrive at a metering fix at a time designated by the air traffic control system. The speed model was designed for planning fuel-conservative descents when time is not a consideration. The descent path for both modes was calculated for a constant with considerations given for the descent Mach/airspeed schedule, gross weight, wind, wind gradient, and nonstandard temperature effects. Flight tests, using the algorithm on the programmable calculator, showed that the open-loop guidance could be useful to airline flight crews for planning and executing fuel-conservative descents.

N85-26707# Aeronautical Systems Div., Wright-Patterson AFB, Ohio

AVIONICS INTEGRITY ISSUES PRESENTED DURING NAECON (NATIONAL AEROSPACE AND ELECTRONICS CONVENTION) 1984 Final Report, 21 May - 25 May 1984

H. C. FORTNA, ed. Dec. 1984 172 p

(AD-A151923; ASD-TR-84-5030) Avail: NTIS HC A08/MF A01 CSCL 09E

This report summarizes the failure modes (chemical, mechanical, or thermal) which reduce the operational life of avionic and electronic equipment. Lt. Gen. Thomas H. McMullen's speech at Tuesday's luncheon summarized the history of avionics and presents the great importance of avionics to the future of Aircraft. The notes from the management session, ASD Integrity Thrusts, discuss the important aspects of avionics integrity in design, manufacturing, and use. The important role people play in the development and manufacturing of an electronic product is shown. Stress screening of electronic components is important to having quality equipment and is discussed from the government's perspectives of maintenance and supply as well as from the view of the Institute of Environmental Sciences (IES).

N85-26706# Air Force Inst. of Tech., Wright-Patterson AFB, Ohio.

A COMPARISON OF PICTORIAL AND SPEECH WARNING MESSAGES IN THE MODERN COCKPIT M.S. Thesis

C. P. ROBINSON Dec. 1984 156 p (AD-A151917; AFIT/CI/NR-85-23T) Avail: NTIS HC A08/MF A01 CSCL 09C

This thesis presents a current trend in cockpit design to incorporate synthesized speech to present secondary information to the pilot in an attempt to reduce mental workload, and to allow the pilot to keep his or her view out of the cockpit. Theories of multiple resource information processing support both of these reasons to use synthesized speech, but theories of stimulus-central processing-response (S-C-R) compatibility suggest the possibility that spatial information presented visually may have some distinct advantages over speech even though it uses the same input modality as the primary (flying) task. If the response is to be manual, then spatial information is more compatible. Twenty subjects participated in three dual-task experiments which compared tracking and emergency response performance when information was presented in the visual/spatial (pictorial) mode as opposed to the auditory/verbal (speech) mode. In all three experiments the pictorial mode elicited quicker response times, though in one experiment the pictorial mode also elicited more errors. Also, the pictorial subjects improved more with learning than did the speech subjects. While the subjects were not successful at protecting their primary task when they added the secondary task, there were no interactions between the task type and any other factor. These results indicate that more research concerning the spatial advantages of pictorial displays needs to be conducted before too many speech displays are incorporated into the cockpit. GRA

N85-26708# Army Aviation Engineering Flight Activity, Edwards AFB, Calif.

PRELIMINARY AIRWORTHINESS EVALUATION OF A NATIONAL AERONAUTICS AND SPACE ADMINISTRATION AUTOMATED STALL WARNING SYSTEM FOR AN OV-1 AIRCRAFT Final Report, 5 Dec. 1983 - 1 May 1984

D. L. UNDERWOOD and R. S. ADLER Jul. 1984 61 p (Contract DA PROJ. EN1-Y)

(AD-A152010; USAAEFA-81-06-1) Avail: NTIS HC A04/MF A01 CSCL 01D

The ASWS is an experimental system independent of conventional angle-of-attack sensors. It incorporates an onboard micro-computer which displays stall warning margin information as a function of computed calibrated airspeed and stall airspeed in real time. The test objective was to evaluate the feasibility of an ASWS an installed in the OV-1 and determine compliance of the system with the requirements of MIL-F-8785C. A limited evaluation of the ASWS was conducted at Edwards AFB, CA from 5 Dec 1983 to 1 May 1984. During the test program 33 flights were conducted. In all conditions and configurations tested. the system provided greatly improved stall warning margins when compared to the aerodynamic stall warnings of the OV-1 series aircraft. Adequate stall warnings were provided in most flight configurations tested and the requirements of MIL-F-8785C were met in 156 of the 164 stalls evaluated. System hysteresis and the effects of sideslip on the stall warning capability of the system were minimal and acceptable. Failure of the ASWS to accurately predict single engine stall airspeeds was identified as a deficiency. Additionally, attenuation of the aural warning cue during radio and interphone communications resulted in decreased crew awareness of impending stall and was a shortcoming. GRA

07

AIRCRAFT PROPULSION AND POWER

Includes prime propulsion systems and systems components, e.g., gas turbine engines and compressors; and on-board auxiliary power plants for aircraft.

A85-33404

SYSTEM-THEORETICAL SOLUTION OF THE FAILURE DIAGNOSIS PROBLEM USING THE EXAMPLE OF A FLIGHT ENGINE [EINE SYSTEMTHEORETISCHE LOESUNG DES FEHLERDIAGNOSEPROBLEMS AM BEISPIEL EINES FLUGTRIEBWERKES]

M. ROESNICK Hamburg, Hochschule der Bundeswehr, Fachbereich Maschinenbau, Dr.-Ing. Dissertation, 1984, 300 p. In German. refs

A failure diagnostic procedure for flight engines is developed which permits failure recognition and the determination of the location and magnitude of failure. A normalized, linearized thermodynamic model of a double-cell double-flow engine with high bypass ratio and variable geometry without mixing is developed. Component characteristics values are used to make engine module variations independent of engine equilibrium and thereby locate failure. The usefulness of the model is confirmed by sensitivity analysis. An observed analysis of the model is presented, and the model is used to calculate state variables from measured ones. Methods of evaluting state variables are discussed in the light of the model, and simulation results are presented. Sources of systematic failure in engines diagnosis are considered.

A85-33768#

LOAD SHARING IN A PLANETARY GEAR STAGE IN THE PRESENCE OF GEAR ERRORS AND MISALIGNMENT

P. MA and M. BOTMAN (Pratt and Whitney Canada, Longueuil, Quebec, Canada) American Society of Mechanical Engineers, Design Engineering Technical Conference, Cambridge, MA, Oct. 7-10, 1984. 7 p. refs

(ASME PAPER 84-DET-54)

A method of analysis is described of dynamic loads occurring in the planetary gear stages of the gearboxes of PT6 turboprop engines. The dynamic loads are important for the design of lightweight and durable components. A rigorous dynamic analysis, which includes the effects of nonlinear tooth stiffnesses, ring gear flexibility, gear errors and misalignments, is necessary to determine dynamic tooth loads and the load sharing among the planets. Results are presented of sample calculations for a typical gear stage.

A85-33773#

A 2400 KW LIGHTWEIGHT HELICOPTER TRANSMISSION WITH SPLIT-TORQUE GEAR TRAINS

G. WHITE (Transmission Research, Inc., Cleveland, OH) American Society of Mechanical Engineers, Design Engineering Technical Conference, Cambridge, MA, Oct. 7-10, 1984. 12 p. refs (ASME PAPER 84-DET-91)

A transmission for a twin engine helicopter is shown to offer 17 percent lower weight than comparable production designs; the high ratio of output torque to weight that results is attributed to the use of split-torque fixed-axis gears in the place of planetary gears. While in total the gear train arrangement is new in respect to helicopter transmissions, each reduction stage has its equivalent elsewhere. Other characteristics of the transmission such as totals of gears and bearings, drive train losses, redundancy, and number of noise-generating meshes either equal or surpass the best achieved in similar planetary transmissions. These advances result from the introduction of a high-ratio final reduction train formed from a simple spur-combining gear that is driven by four equally loaded pinions. A consequence is that the overall speed ratio of 81:1 is generated from only three stages of fixed-axis gear trains.

A modified arrangement of the transmission based on three engines and six final-drive pinions is also discussed. A general analysis of a multiple-mesh gear train provides a set of nondimensional relations which give the speed ratio appropriate to any gear proportions, torque transmitted and tooth contact stress. Author

A85-33849

SOVIET AERO ENGINES

M. HIRST Air International (ISSN 0306-5634), vol. 28, May 1985, p. 233-237.

A development history is presented for the Soviet gas turbine engine design and manufacturing establishment, whose efforts can be dated from the capture of German jet fighter engines and their development scientists in 1945, as well as the proffering of both jet engines and their production technology by the concilliatory Labor government of Britain in 1946. Attention is given to the design and performance trends exhibited by turboprop, turboshaft, and turbofan engines, with emphasis on the consequentiality of low and high pass turbofans of the most recent, Wester-inspired design generation for fighter aircraft and long distance transport aircraft, respectively.

A85-34005#

DESIGN AND PERFORMANCE EVALUATION OF A TWO-POSITION VARIABLE GEOMETRY TURBOFAN COMBUSTOR

J. W. SANBORN, P. E. SCHEIHING, E. B. COLEMAN, K. P. JOHNSON, and F. G. DAVIS (Garrett Turbine Engine Co., Phoenix, AZ) Journal of Propulsion of Power (ISSN 0748-4658), vol. 1, May-June 1985, p. 187-192. Previously cited in issue 17, p. 2432, Accession no. A84-36953.

A85-34010#

ANALYSIS OF UNSTEADY INVISCID DIFFUSER FLOW WITH A SHOCK WAVE

V. YANG and F. E. C. CULICK (California Institute of Technology, Pasadena, CA) Journal of Propulsion and Power (ISSN 0748-4658), vol. 1, May-June 1985, p. 222-228. Research supported by the California Institute of Technology. refs (Contract AF-AFOSR-80-0265)

A finite difference scheme with a shock-fitting algorithm has been used to investigate unsteady inviscide flow with a shock in an inlet diffuser. The flowfield consists of three different regions: the supersonic and the subsonic regions, and a region containing both air and liquid fuel droplets, separated by a normal shock wave and a fuel injection system. The analysis is based on a two-phase, quasi-one-dimensional model. The response of a shock wave to various disturbances has been studied, including large-amplitude periodic oscillations and pulse perturbations.

Author

A85-34013*# National Aeronautics and Space Administration. Lewis Research Center, Cleveland, Ohio.

PREDICTED TURBINE STAGE PERFORMANCE USING QUASI-THREE-DIMENSIONAL AND BOUNDARY-LAYER ANALYSES

R. J. BOYLE, J. E. HAAS (NASA, Lewis Research Center, Cleveland, OH), and T. KATSANIS (NASA, Lewis Research Center; U.S. Army, Research and Technology Laboratories, Cleveland, OH) Journal of Propulsion and Power (ISSN 0748-4658), vol. 1, May-June 1985, p. 242-251. Previously cited in issue 17, p. 2432, Accession no. A84-36972. refs

A85-34014#

PERFORMANCE ESTIMATION FOR TURBOFANS WITH AND WITHOUT MIXERS

G. C. OATES (Washington, University, Seattle, WA) Journal of Propulsion and Power (ISSN 0748-4658), vol. 1, May-June 1985, p. 252-256.

A relatively simple equation set is developed to estimate the optimal performance of mixed-stream turbofans with component losses included. The set provides the specific fuel consumption and required bypass flow and fan pressure ratios to give a

prescribed specific thrust for given flight conditions, component design limits, and engine core stream Mach number entering the mixer. Example results confirm the expectation (based on ideal cycle analysis) that the optimal specific fuel consumption and bypass ratio are nearly independent of the fan pressure ratio, provided that an optimal mixer is employed. Further, an engine designed for use in a mixed-stream configuration only would best use a lower fan pressure ratio than would an engine deliberately designed for an unmixed exhaust.

A85-35354

PORSCHE'S NEW LIGHT-AIRCRAFT ENGINE

P. PLETSCHACHER Interavia (ISSN 0020-5168), vol. 40, May 1985, p. 533, 534.

The Porche 911 automobile engine, which is of air-cooled, six-cylinder, horizontally opposed configuration, has been modified to serve as a powerplant for single engine private aircraft that furnishes simplicity of operaiation and installation, low noise and exhaust emissions, and modest fuel consumption. The 3.2-liter engine can operate on either super grade automobile fuel or 100LL aviation gasoline. The cockpit control for the engine takes the form of a single lever which controls both throttle and propeller pitch settings. A maximum production rate for the engine of 200 units/year is envisaged. Its operating costs are anticipated to be 15-20 percent lower than those of competing engines.

A85-35448

USAF NEGOTIATING CONTRACTS FOR F100, F110 IMPROVEMENTS

R. R. ROPELEWSKI Aviation Week and Space Technology (ISSN 0005-2175), vol. 122, May 20, 1985, p. 18, 19.

Competitive bidding is underway for fixed prices contracts to produce upgraded, more reliable, 29,000 lb and 29,500 lb thrust versions of the F100 and F110 engines for the F-15 and F-16 fighters. Initial test engines have demonstrated stall stagnation rates lower than specified, although still exceeding eventual goals. The contracts will specify the man-hours required for maintenance, reasonable life cycle costs, and warranty terms. The \$454 million program will include funding for the development of improved engine materials, increased engine cycle lifetimes, higher fan pressure ratios, airflow levels, and compressor efficiency and an advanced afterburner. Engine controls will be digitized. The first operational engine is scheduled for a 1989 delivery.

N85-25261*# National Aeronautics and Space Administration. Lewis Research Center, Cleveland, Ohio.

PERFORMANCE AND SURGE LIMITS OF A TF30-P-3 TURBOFAN ENGINE/AXISYMMETRIC MIXED-COMPRESSION INLET PROPULSION SYSTEM AT MACH 2.5

J. F. WASSERBAUER, H. E. NEUMANN, and R. J. SHAW May 1985 21 p refs

(NASA-TP-2461; E-2412; NAS 1.60:2461) Avail: NTIS HC A02/MF A01 CSCL 21E

Steady-state performance and inlet-engine compatibility were investigated with a low-bleed inlet. The inlet had minimum internal contraction, consistent with high total pressure recovery and low cowl drag. The inlet-engine combination displayed good performance with only about 2% of inlet performance bleed. The inlet-engine combination had 5.58 deg angle-of-attack capability with 6% bleed.

Author

N85-25262*# Michigan State Univ., East Lansing. Coll. of Engineering.

DEVELOPMENT OF A TEMPERATURE MEASUREMENT SYSTEM WITH APPLICATION TO A JET IN A CROSS FLOW EXPERIMENT Final Report

C. WARK and J. F. FOSS Apr. 1985 123 p refs (Contract NAG3-245)

(NASA-CR-174896; NAS 1.26:174896; FSFL-R-85-002) Avail: NTIS HC A06/MF A01 CSCL 21E

A temperature measurement system, which allows the simultaneous sampling of up to 80 separate thermocouples, was developed. The minimum resolution for the system corresponds

to + or - 0.16 C per least significant bit of the A/D converter. The time constant values lambda, for each of the 64 thermocouples, were determined experimentally at 7 mps. Software routines were used to correct the measured temperatures for the effect of lambda to the thermocouple. The temperature measurement system was utilized to study the thermal field of a heated jet discharging perpendicularly into a low and a high disturbance level cross stream for a given momentum flux ratio and for three overheated values. The peak instantaneous temperatures reveal that strong molecular diffusion was operative. Various measures of the thermal field, for the disturbed case, suggest that the jet column remains relatively compact while being buffeted by the ambient turbulence field and that its penetration, into the cross wind, is inhibited by the presence of the strong disturbance field.

N85-25263*# National Aeronautics and Space Administration. Lewis Research Center, Cleveland, Ohio.

NUMERICAL CALCULATION OF SUBSONIC JETS IN CROSSFLOW WITH REDUCED NUMERICAL DIFFUSION
R. W. CLAUS 1985 19 p refs Presented at the 21st Joint Propulsion Conf., Monterey, Calif., 8-10 Jul. 1985; sponsored by AIAA, SAE and ASME

(NASA-TM-87003; E-2548; NAS 1.15:87003) Avail: NTIS HC A02/MF A01 CSCL 21E

A series of calculations are reported for two, subsonic jet in crossflow geometries. The parametric variation examined are the lateral spacing of a row of jets. The first series of calculations corresponds to a widely space jet geometry, S/D=4, and the second series corresponds to closely spaced jets, S/D=2. The calculations are done with alternate differencing schemes to illustrate the impact of numerical diffusion. The calculated jet trajectories agreed well with experimental data in the widely spaced jet geometry, but not in the closely spaced geometry. E.A.K.

N85-25265*# Arizona State Univ., Tempe. Dept. of Mechanical and Aerospace Engineering.

BEHAVIOR OF TURBULENT GAS JETS IN AN AXISYMMETRIC CONFINEMENT Final Report

R. M. C. SO and S. A. AHMED Jan. 1985 95 p refs (Contract NAG3-260)

(NASA-CR-174829; NAS 1.26:174829; CR-R-84041) Avail: NTIS HC A05/MF A01 CSCL 20D

The understanding of the mixing of confined turbulent jets of different densities with air is of great importance to many industrial applications, such as gas turbine and Ramjet combustors. Although there have been numerous studies on the characteristics of free gas jets, little is known of the behavior of gas jets in a confinement. The jet, with a diameter of 8.73 mm, is aligned concentrically in a tube of 125 mm diameter, thus giving a confinement ratio of approximately 205. The arrangement forms part of the test section of an open-jet wind tunnel. Experiments are carried out with carbon dioxide, air and helium/air jets at different jet velocities. Mean velocity and turbulence measurements are made with a one-color, one-component laser Doppler velocimeter operating in the forward scatter mode. Measurements show that the jets are highly dissipative. Consequently, equilibrium jet characteristics similar to those found in free air jets are observed in the first two diameters downstream of the jet. These results are independent of the fluid densities and velocities. Decay of the jet, on the other hand, is a function of both the jet fluid density and momentum. In all the cases studied, the jet is found to be completely dissipated in approximately 30 jet diameters, thus giving rise to a uniform flow with a very high but constant turbulence field across the confinement.

N85-25266*# National Aeronautics and Space Administration. Lewis Research Center, Cleveland, Ohio.

EXPERIMENTS IN DILUTION JET MIXING EFFECTS OF MULTIPLE ROWS AND NON-CIRCULAR ORIFICES

J. D. HOLDEMAN, R. SRINIVASAN (Garrett Turbine Engine Co.), E. B. COLEMAN (Garrett Turbine Engine Co.), G. D. MEYERS (Garrett Turbine Engine Co.), and C. D. WHITE (Garrett Turbine Engine Co.) 1985 16 p refs Presented at the 21st Joint Propulsion Conf., Monterey, Calif., 8-10 Jul. 1985; sponsored by AIAA, SAE and ASME

(NASA-TM-86996; E-2542; NAS 1.15:86996) Avail: NTIS HC A02/MF A01 CSCL 21E

Experimental and empirical model results are presented that extend previous studies of the mixing of single-sided and opposed rows of jets in a confined duct flow to include effects of non-circular orifices and double rows of jets. Analysis of the mean temperature data obtained in this investigation showed that the effects of orifice shape and double rows are significant only in the region close to the injection plane, provided that the orifices are symmetric with respect to the main flow direction. The penetration and mixing of jets from 45-degree slanted slots is slightly less than that from equivalent-area symmetric orifices. The penetration from 2-dimensional slots is similar to that from equivalent-area closely-spaced rows of holes, but the mixing is slower for the 2-D slots. Calculated mean temperature profiles downstream of jets from non-circular and double rows of orifices, made using an extension developed for a previous empirical model, are shown to be in good agreement with the measured distributions.

N85-26618# Ishikawajima-Harima Heavy Industries Co. Ltd., Tokyo (Japan).

NUMERICAL ANALYSES IN AERODYNAMIC DESIGN OF AERO-ENGINE FAN

S. NAGANO *In* National Aerospace Lab. Proc. of the NAL Symp. on Aircraft Computational Aerodyn. p 55-62 1983 refs In JAPANESE; ENGLISH summary Avail: NTIS HC A10/MF A01

A brief review is presented of the current status of numerical methods for aero-engine fan internal flow analyses used in the design stage. The following four topics are discussed: (1) meridional flow analysis; (2) transonic cascade flow analysis; (3) supercritical cascade design analysis; (4) Three dimensional blade-to-blade analysis; and (5) circumferential pressure distribution analysis. The streamline curvature method has been most widely used in meridional flow analysis. For the fan rotor outer region where the total pressure losses associated with shock waves play an important role, 2-D shock-capturing Euler codes are relevant, and schemes such as MacCormack's or Denton's are commonly built into standard design procedures. Supercritical airfoil technology developed for aircraft wings finds application in the cascade design. Both inverse method, such as the Bauer-Garabedian-Korn method using complex potentials, and direct methods with transonic potential analysis are utilized in this application. Three dimensional Euler codes are used to check the 3-D effects within blade-to-blade passage. The singularity distribution method with compressibility correction has proved useful for assessing the circumferential pressure distribution induced by downstream obstacles. B.W.

N85-26709*# Detroit Diesel Allison, Indianapolis, Ind. Allison Gas Turbine Div.

ANALYTICAL FUEL PROPERTY EFFECTS--SMALL COMBUSTORS Final Report

R. D. SUTTON, D. L. TROTH, and G. A. MILES Oct. 1984 224 p refs

(Contract NAS3-23165)

(NASA-CR-174738; EDR-11683; NAS 1.26:174738;

AVSCOM-TR-84-C-14) Avail: NTIS HC A10/MF A01 CSCL 21E

The consequences of using broad-property fuels in both conventional and advanced state-of-the-art small gas turbine combustors are assessed. Eight combustor concepts were selected for initial screening, of these, four final combustor concepts were chosen for further detailed analysis. These included the dual orifice

injector baseline combustor (a current production 250-C30 engine combustor) two baseline airblast injected modifications, short and piloted prechamber combustors, and an advanced airblast injected. variable geometry air staged combustor. Final predictions employed the use of the STAC-I computer code. This quasi 2-D model includes real fuel properties, effects of injector type on atomization, detailed droplet dynamics, and multistep chemical kinetics. In general, fuel property effects on various combustor concepts can be classified as chemical or physical in nature. Predictions indicate that fuel chemistry has a significant effect on flame radiation. liner wall temperature, and smoke emission. Fuel physical properties that govern atomization quality and evaporation rates are predicted to affect ignition and lean-blowout limits, combustion unburned hydrocarbon, and carbon efficiency, emissions. Author

N85-26710*# National Aeronautics and Space Administration. Lewis Research Center, Cleveland, Ohio.

LOW-SPEED AERODYNAMIC TEST OF AN AXISYMMETRIC SUPERSONIC INLET WITH VARIABLE COWL SLOT

A. G. POWELL (Douglas Aircraft Co., Long Beach, Calif.), H. R. WELGE (Douglas Aircraft Co., Long Beach, Calif.), and C. J. TREFNY 1985 6 p refs Proposed for presentation at the 21st Joint Propulsion Conf., Monterey, Calif., 8-10 Jul. 1985; sponsored by AIAA, SAE and ASME (Contract NAS1-16147)

(NASA-TM-87039; E-2595; NAS 1.15:87039;

DOUGLAS-PAPER-7551) Avail: NTIS HC A02/MF A01 CSCL 21E

The experimental low-speed aerodynamic characteristics of an axisymmetric mixed-compression supersonic inlet with variable cowl slot are described. The model consisted of the NASA P-inlet centerbody and redesigned cowl with variable cowl slot powered by the JT8D single-stage fan simulator and driven by an air turbine. The model was tested in the NASA Lewis Research Center 9- by 15-foot low-speed tunnel at Mach numbers of 0, 0.1, and 0.2 over a range of flows, cowl slot openings, centerbody positions, and angles of attack. The variable cowl slot was effective in minimizing lip separation at high velocity ratios, showed good steady-state and dynamic distortion characteristics, and had good angle-of-attack tolerance.

N85-26711*# General Electric Co., Cincinnati, Ohio. Aircraft Engine Business Group.

EFFECTS OF SURFACE CHEMISTRY ON HOT CORROSION LIFE Annual Report, 2 May 1984 - 2 May 1985

R. E. FRYXELL Jun. 1985 47 p refs (Contract NAS3-23926)

(NASA-CR-174915; NAS 1.26:174915; R85AEB307; AR-2) Avail: NTIS HC A03/MF A01 CSCL 21E

Burner rig tests were conducted under the following conditions: 900 C, hourly thermal cycling, 0.5 ppm sodium as MaCl in the gas stream, velocity 0.3 Mach. The alloys are Udiment 700, Rene 80, uncoated and with RT21, Codep, or NiCoCrAlY coatings. These tests were completed for specimens in the as-processed condition and after aging at 1100 C in oxidizing or inert evnivronments for time up to 600 hours. Coil inductance changes used for periodic nondestructive inspection of specimens were useful in following the course of corrosion. Typical sulfidation was observed in all cases, structurally similar to that observed for service-run turbine components. Aging at cuased a severe decrease in hot corrosion life of RT21 and Codep coatings and a significant but less decrease in the life of the NiCoCrAlY coating. The extent of these decreases was much greater for all three coatings on U700 substrates than on Rene 80 substrates. Coating/substrate interdiffusion rather than by surface oxidation.

N85-26713*# Notre Dame Univ., Ind. Dept. of Electrical Engineering.

ALTERNATIVES FOR JET ENGINE CONTROL Technical Progress Report, 1 Nov. 1983 - 31 Oct. 1984

M. K. SAIN 31 Oct. 1984 266 p refs

(Contract NSG-3048)

(NASA-CR-175831; NAS 1.26:175831) Avail: NTIS HC A12/MF

A01 CSCL 21E

The technical progress of researches Alternatives for Jet Engine Control is reported. A numerical study employing feedback tensors for optimal control of nonlinear systems was completed. It is believed that these studies are the first of their kind. State regulation, with a decrease in control power is demonstrated. A detailed treatment follows.

N85-26714*# Notre Dame Univ., Ind. Dept. of Electrical Engineering.

ALTERNATIVES FOR JET ENGINE CONTROL Technical Progress Report, 1 Oct. 1982 - 31 Oct. 1983

M. K. SAIN 31 Oct. 1983 140 p refs

(Contract NSG-3048)

(NASA-CR-175832; NAS 1.26:175832) Avail: NTIS HC A07/MF

A01 CSCL 21E

The technical progress of researches on alternatives for jet engine control, is reported. The principal new activities involved the initial testing of an input design method for choosing the inputs to a non-linear system to aid the approximation of its tensor parameters, and the beginning of order reduction studies designed to remove unnecessary monomials from tensor models.

N85-26715*# Notre Dame Univ., Ind. Dept. of Electrical Engineering.

ALTERNATIVES FOR JET ENGINE CONTROL Semiannual Status Report, 1 Nov. 1983 - 30 Apr. 1984

M. K. SAIN 30 Apr. 1984 271 p refs

(Contract NSG-3048)

(NASA-CR-175833; NAS 1.26:175833) Avail: NTIS HC A12/MF A01 CSCL 21E

The technical progress of researches on alternatives for jet engine control is reported. Extensive numerical testing is included. It is indicated that optimal inputs contribute significantly to the process of calculating tensor approximations for nonlinear systems. and that the resulting approximations may be order-reduced in a systematic way. E.A.K.

Turbomeca S. A. - Brevets Szydlowski, Bordes (France). Dept. Materiaux et Techniques Associees.

NONDESTRUCTIVE TESTS OF CERAMIC COMPONENTS FOR AIRCRAFT TURBINES Final Report [CONTROLE NON DESTRUCTIF DE PIECES EN CERAMIQUE POUR TURBINES **AERONAUTIQUES**

A. DUSSOULIER Oct. 1984 96 p refs in FRENCH (Contract DRET-83-1080)

Avail: NTIS HC A05/MF A01

Quality control techniques of ceramic pieces used in aircraft turbines are compared and a correlation between manufacturing procedures and detected defects is discussed. Silicon carbide samples presenting typical defects were prepared. The inspection techniques studied included ultrasonics, X-rays, fluorescence, and acoustic scanning microscopy. It is shown that the most traditional methods such as ultrasonic inspection do not have enough resolution while the most advanced techniques are not yet sufficiently developed for use in routine control. Author (ESA) N85-26719# Office National d'Etudes et de Recherches Aerospatiales, Paris (France). Direction de l'Energetique.

STUDY OF THE PRIMARY ZONE OF GAS TURBINE HEARTHS Final Report [ETUDE DE LA ZONE PRIMAIRE DES FOYERS DE TURBOMACHINES]

H. TICHTINSKY 17 Jul. 1984 29 p refs in FRENCH (Contract DRET-83-34-134)

(ONERA-RTS-22/3256-EY) Avail: NTIS HC A03/MF A01

The numerical modeling of the primary zone of turbomachinery combustion chambers is studied. The geometrical configuration adopted is simpler than that of an industrial machine but includes three dimensional flow, jet effects, heat exchange, turbulence and combustion. Difficulties in simulating the flow with cold fluids, taking account of fuel injection are found. Nevertheless useful information on the behavior of the unsteady flow is obtained. Author (ESA)

08

AIRCRAFT STABILITY AND CONTROL

Includes aircraft handling qualities; piloting; flight controls; and autopilots.

A85-33426#

UNSTABLE JAGUAR PROVES ACTIVE CONTROLS FOR EFA

E. DALEY (British Aerospace, PLC, Preston, Lancs., England) Aerospace America (ISSN 0740-722X), vol. 23, May 1985, p. 34.

A modified Jaguar fighter has been used as a technology demonstration platform for the active control technologies encompassed by 'artificial stability' and 'fly-by-wire' concepts. The Jaguar's mechanical controls have been replaced by a multiplex-redundant electronic system that is controlled by four computers operating in parallei. This system has demonstrated a capacity for withstanding lightning strikes and artificial EM interference. No analog electrical or mechanical backup systems are incorporated for flight control.

A85-34096

AN ANALOG CMOS AUTOPILOT

L. E. LARSON (Hughes Research Laboratories, Malibu, CA), R. J. BURNS, M. E. LEVY (Hughes Aircraft Corp., Missile Systems Group, Canoga Park, CA), and W. W. CHENG (California, University, IEEE Journal of Solid-State Circuits (ISSN Berkeley, CA) 0018-9200), vol. SC-20, April 1985, p. 571-578. refs
The present two-chip analog LSI CMOS missile autopilot,

fabricated in a double poly p-well silicon-gate technology, performs precision filtering, full-wave demodulation, digital-to-analog conversion, pulse width modulation, and offset cancellation, together with a number of digital functions. The autopilot covers a total area of 210,000 sq miles, and consumes 700 mW of power. Output noise was 6.5 mV, integrated over a bandwidth of 5-500 Hz. The present results were obtained over the -55 to 125 C temperature range.

A85-35797#

THE ALLEVIATION AND CONTROL OF THE ASYMMETRY LOAD AT HIGH ANGLE-OF-ATTACK

Y. YANG (Northwestern Polytechnical University, Xian, Shaanxi, People's Republic of China) Acta Aerodynamica Sinica, no. 1, 1985, p. 112-116. In Chinese, with abstract in English, refs.

Research on aerodynamic characteristics at high angles of attack performed in recent years is reviewed. Some methods for alleviating and controlling the asymmetric forces at high angles of attack and their typical results are described. These methods include transition strips and/or rings collocated at the nose, fixed or controlled strakes, various nose shapes, rotating nose devices, active blowing devices, etc. Problems which should be taken into consideration in the design of wind tunnel experiments with such active control devices are discussed. These include the interrelation between the parameters of the devices and the asymmetric forces. the design and adjustment of the control system, the design of models with active control devices, and the dynamic response of such models.

A85-35979*# National Aeronautics and Space Administration. Langley Research Center, Hampton, Va.

ON THE IDENTIFICATION OF A HIGHLY AUGMENTED AIRPLANE

J. G. BATTERSON (NASA, Langley Research Center, Hampton, VA) and V. KLEIN (George Washington University, Hampton, VA) International Federation of Automatic Control, Symposium on Identification and System Parameter Estimation, 7th, York, England, July 2-8, 1985, Paper. 7 p. refs

The results of applying linear least squares and maximum likelihood estimation procedures to flight data from the AFTI/F-16 airplane are presented. Data from two flight control system modes are analyzed. It is shown that though a simple aerodynamic model structure is adequate for the simple mode, a more complicated model is necessary to adequately describe the highly augmented mode. The effect of augmentation of roll control is shown to be visible in the control parameters.

A85-35981*# National Aeronautics and Space Administration. Langley Research Center, Hampton, Va.

THE DESIGN, DEVELOPMENT, AND FLIGHT TESTING OF A MODERN-CONTROL-DESIGNED AUTOLAND SYSTEM

R. M. HUESCHEN (NASA, Langley Research Center, Hampton, VA) Institute of Electrical and Electronics Engineers and American Automatic Control Council, American Control Conference, Boston, MA, June 19-21, 1985, Paper. 9 p. refs

This paper discusses the design, development, and flight test results of a full-state feedback modern-controls-designed autoland system - the Digital Integrated Automatic Landing System (DIALS). The lateral and longitudinal control laws were designed by formulating a linear quadratic regulator with disturbances problem. Although the designs were independent of each other, in implementation cross-coupling of the lateral and longitudinal variables does occur. A brief discussion of the control modes localizer capture, localizer track, decrab, glideslope capture, glideslope track, and flare - and the modifications made to the basic design during the simulation phase to achieve desired performance is given. Some of the efforts required to implement the system in the flight computers and some problems encountered in the ground hardware simulation checkout are discussed. Finally, flight test data is presented for this system which performed 10 'hands off' automatic landings. The flight test data includes the performance of the aircraft in mild, gust, and wind shear conditions. Author

A85-35982*# National Aeronautics and Space Administration. Langley Research Center, Hampton, Va.

TECHNIQUES FOR ACCOMMODATING CONTROL EFFECTOR FAILURES ON A MILDLY STATICALLY UNSTABLE AIRPLANE A. J. OSTROFF (NASA, Langley Research Center, Hampton, VA) Institute of Electrical and Electronics Engineers and American Automatic Control Council, American Control Conference, Boston, MA. June 19-21, 1985, Paper, 9 p. refs

MA, June 19-21, 1985, Paper. 9 p. refs
Commercial airplanes are becoming increasingly more sophisticated, placing an increasing burden on pilots to detect and resolve the exhaustive set of possible control effector failures. Automatic techniques are needed to either reconfigure an existing control law or restructure a new control law after failure. A discrete control law has been designed for the longitudinal channel of a mildly statically unstable commercial airplane, to track the glideslope during the approach to landing phase of flight. Single effector failures with time delays for failure detection and identification are analyzed for both the reconfigured and restructured control laws, and results are compared with those from previous research using a statically stable airplane. Strategies considered include reconfiguration and restructuring with new flight conditions. Validation of all cases is made using a 6 DOF nonlinear airplane simulation.

A85-36148#

TAMING THE DEADLY SPIN

R. DEMEIS Aerospace America (ISSN 0740-722X), vol. 23, June 1985, p. 74-77.

Research into techniques and aircraft components which avoid stall and spin and/or enhance recovery began in the 1930s. Devices which delayed stall frequently accelerated the transition when it did occur. Military aircraft received the most spin wind tunnel research from the 1940s to the 1970s, when NASA began looking at light aircraft in spin. Spinning aircraft forces and moments have been measured on a rotary balance. Wind tunnel tests have examined the spin aerodynamics of fuselages, airfoils, tail surfaces, strakes and fines. Stops and warning devices have been devised to keep the nose down. Studies are now focusing on the wing leading edge because it is the initiator and center of the stall conditions. Outboard drooping wings inhibit the spread of the stall vortices across the wing. The method has been extended to a discontinuous outboard droop which is being incorporated into the British Firecracker trainer.

A85-36483#

A SIMPLIFIED ANALYSIS OF AIRCRAFT STEADY SPIN [UPROSZCZONA ANALIZA USTALONEGO KORKOCIAGU SAMOLOTU]

W. BLAJER and J. MARYNIAK (Warszawa, Politechnika, Warsaw, Poland) Mechanika Teoretyczna i Stosowana (ISSN 0079-3701), vol. 22, no. 1-2, 1984, p. 151-158. In Polish. refs

An approximate graphic method for predicting the steady spin modes of fixed wing aircraft is presented. In the graphic method the aircraft is assumed to be a rigid body rotating around a vertical axis, and the angle of attack and roll angle are assumed to be small. Numerical results are presented for the Polish 'Iskra' training aircraft.

A85-36484#

EQUILIBRIUM CONDITIONS FOR AIRCRAFT STEADY SPIN [USTALONY KORKOCIAG SAMOLOTU, WARUNKI ROWNOWAGI]

W. BLAJER and J. MARYNIAK (Warszawa, Politechnika, Warsaw, Poland) Mechanika Teoretyczna i Stosowana (ISSN 0079-3701), vol. 22, no. 1-2, 1984, p. 159-169. In Polish. refs

Equations are derived to predict equilibrium conditions for the steady spin of a fixed wing aircraft. The aircraft is treated as a rigid body whose center of gravity describes a helix as it spins toward the ground. The axis of the helix is considered to be vertical, and the radius corresponds to the spin radius of the aircraft. Test calculations are presented for a Polish 'Iskra' training aircraft.

A85-36573#

AN APPROACH TO ADAPTIVE AUTOPILOT SYNTHESIS, WITH STABILIZATION OF A SINGLE-ROTOR HELICOPTER USED AS AN EXAMPLE [PEWNE PODEJSCIE DO SYNTEZY AUTOPILOTA ADAPTACYJNEGO NA PRZYKLADZIE STABILIZACJI SMIGLOWCA JEDNOWIRNIKOWEGO]

J. GALAJ (Warszawa, Politechnika, Warsaw, Poland) Archiwum Automatyki i Telemechaniki (ISSN 0004-072X), vol. 29, no. 3, 1984, p. 311-321. In Polish.

In the paper, an adaptive autpilot system intended for stabilization of a single-rotor helicopter in longitudinal motion is proposed. It is based on results presented by Galaj (1979). The significant advantage of a proposed four-channel adaptive autopilot is the simplicity of adaptation algorithms. They are derived from the analysis of changes in optimal feedback matrix coefficients occuring during the helicopter longitudinal motion under different flight conditions. Results of digital simulation point out to the fact that the differences between optimal and calculated values of the feedback matrix coefficients are small enough. Small applications of the proposed idea to other flying objects are also suggested.

Author

A85-36581

A METHOD FOR CONTROLLING THE MOTION OF A FLIGHT VEHICLE RELATIVE TO ITS CENTER OF MASS [OB ODNOM SPOSOBE UPRAVLENIIA DVIZHENIEM LETATEL'NOGO APPARATA VOKRUG TSENTRA MASS]

V. I. BORZOV Akademiia Nauk SSŚR, Izvestiia, Mekhanika Tverdogo Tela (ISSN 0572-3299), Mar.-Apr. 1985, p. 49-53. In Russian.

An approach to the control of the motion of a flight vehicle relative to its center of mass is proposed whereby the problem of controlling the given attitude angles of the vehicles is reduced to that of stabilizing a given angular velocity determined in the space of control moments. The efficiency of the approach proposed here, which is applicable to a wide range of attitude control problems, has been demonstrated by results of computer-aided numerical experiments.

A85-36723

INVINCIBLE AIRCRAFT MAY BE A STEP CLOSER TO REALITY

D. J. HOLT Aerospace Engineering (ISSN 0002-1458), vol. 5, Jan. 1985, p. 8-11.

A discussion is presented concerning the development status and prospective performance enhancements available through 'self-repairing' electronic flight control systems for military aircraft. Such systems would be able to significantly reduce battlefield vulnerability by automatically compensating for damage incurred in one aircraft structure or component by altering the performance of others. Attention is given to the configurational, software logic, and technology validation requirements of such systems.

N85-25182# National Aerospace Lab., Amsterdam (Netherlands).
APPLICATION OF TIME-LINEARIZED METHODS TO OSCILLATING WINGS IN TRANSONIC FLOW AND FLUTTER H. H. L. HOUNJET and J. J. MEIJER In AGARD Transonic Unsteady Aerodyn. and its Aeroelastic Appl. 16 p Jan. 1985 refs

Avail: NTIS HC A14/MF A01

Unsteady aerodynamic loads in the transonic domain were obtained with time-linearized methods in which a so-called field panel method is embedded which accounts for a proper radiation of signals towards infinity. The methods are used to predict the unsteady loads and first harmonic pressure distributions on an airfoil and a transport type wing. Results obtained with these methods were correlated with data of unsteady experiments and also with results of other calculation methods. Transonic flutter applications were made to a fighter-type configuration.

N85-25186# Messerschmitt-Boelkow-Blohm G.m.b.H., Bremen (West Germany).

THE APPLICATION OF TRANSONIC UNSTEADY METHODS FOR CALCULATION OF FLUTTER AIRLOADS

H. ZIMMERMANN In AGARD Transonic Unsteady Aerodyn. and its Aeroelastic Appl. 21 p Jan. 1985 refs Avail: NTIS HC A14/MF A01

With the development of supercritical profiles for aircraft wings the nonlinear unsteady aerodynamic methods in the application for flutter calculation became important. These nonlinear methods demand numerical methods of high accuracy and the inclusion of more physical effects was necessary than for the linear aerodynamic theory. For a representative section with two degrees of freedom and with the aerodynamic shape of the MBB-3 profile unsteady aerodynamic pressure distributions and coefficients for pitch and heave motions were calculated according to different unsteady aerodynamic methods. The steady and unsteady pressure distributions and coefficients were calculated by the Euler, the TSP, the Lin, TSP-Equation and by the Doublet Lattice method, with and without steady corrections. For the Lin, TSP (Linearized Transonic Small-Perturbation) the steady results of TSP and the full Potential Equation were used as the steady velocity potential. With the unsteady aerodynamic coefficients obtained with the different methods flutter calculations were done for the two-degree of freedom system in different frequency ranges. The so-called transonic-dip was found to differ for the aerodynamic methods used. Additionally effects were found which could be explained as probable two-dimensional effects.

N85-25267*# National Aeronautics and Space Administration. Ames Research Center, Moffett Field, Calif.

EFFECTS OF SIDE-STICK CONTROLLERS ON ROTORCRAFT HANDLING QUALITIES FOR TERRAIN FLIGHT

E. W. AIKEN Apr. 1985 14 p refs Prepared in cooperation with Army Research and Technology Labs.

(NASA-TM-86688; A-85141; NAS 1.15:86688;

USAAVSCOMTM-85-A-1) Avail: NTIS HC A02/MF A01 CSCL

Pertinent fixed and rotary-wing feasibility studies and handling-qualities research programs are reviewed and the effects of certain controller characteristics on handling qualities for specific rotorcraft flight tasks are summarized. The effects of the controller force-deflection relationship and the number of controlled axes that are integrated in a single controller are examined. Simulation studies were conducted which provide a significant part of the available handling qualities data. The studies demonstrate the feasibility of using a single, properly designed, limited-displacement, multiaxis controller for certain relatively routine flight tasks in a two-crew rotorcraft with nominal levels of stability and control augmentation with a high degree of reliability are incorporated, separated three or two-axis controller configurations are required for acceptable handling qualities.

N85-25268# National Aeronautical Establishment, Ottawa (Ontario). High Speed Aerodynamics Lab.

A STUDY OF TRANSONIC FLUTTER OF A TWO-DIMENSIONAL AIRFOIL USING THE U-G AND P-K METHODS

B. H. K. LEE Nov. 1984 70 p

(AD-A151463; NAE-LR-615; NRC-23959) Avail: NTIS HC A04/MF A01 CSCL 20D

Transonic flutter of a NACA64A006 airfoil undergoing plunging and pitching oscillations is studied using the U-g and p-k methods. The aerodynamic coefficients are calculated using an improved version of an ONERA unsteady transonic aerodynamics code which include the second time derivative term of the velocity potential in the governing equation. Comparisons with LTRAN2-NLR show good agreement up to and in some cases exceeding kc = 0.4, except for the pitching moment curves at the transonic dip Mach number of 0.85. All flutter results are presented for M = 0.85. The p-k method gives flutter speeds identical to those from the U-g method. Subcritical damping ratios using the U-g method with Frueh's and Miller's damping formula are quite close to those obtained from the p-k method, especially for large values of the airfoil-air mass ratio. Response of the airfoil to externally applied forces and moments is studied using the p-k method and a viscous damping model for coupled motions.

N85-25270# Air Force Inst. of Tech., Wright-Patterson AFB, Ohio. School of Engineering.

ACTIVE CONTROL OF FORWARD SWEPT WINGS WITH DIVERGENCE AND FLUTTER AEROELASTIC INSTABILITIES Ph.D. Thesis

K. E. GRIFFIN 1 May 1984 164 p Document previously announced as N85-18063

(AD-A151837; AFIT/DS/AA-84-1) Avail: NTIS HC A08/MF A01 CSCL 01C

Active feedback control is applied to cantilever forward-swept wings (FSW) providing significant increases in the critical airspeeds of aeroelastic flutter and divergence. Feedback compensation improves the critical airspeed for a divergence critical FSW by 25% and improves the critical airspeed for a flutter critical FSW example by 30%. These improvements are limited by the emergence as most critical, instabilities that were only secondary without feedback. The method of analysis is linear control theory in the Laplace domain. A significant improvement is made in the Pade Approximant method for calculating damped unsteady aerodynamic forces in the Laplace domain.

Air Force Inst. of Tech., Wright-Patterson AFB, N85-25271# Ohio. School of Engineering.

MULTIVARIABLE CONTROL LAW DESIGN FOR THE AFTI/F-16 WITH A FAILED CONTROL SURFACE M.S. Thesis

R. A. ESLINGER Dec. 1984 350 p

(AD-A151908; AFIT/GE/ENG/84D-28) Avail: NTIS HC A15/MF A01 CSCL 01B

Two linearized models containing coupled aircraft equations are developed for the AFTI/F-16. The first is a model of the healthy aircraft with all control surface intact, and the second is a model of the aircraft with a free-floating right horizontal tail and all other surfaces operational. The multivariable design technique of Professor Brian Porter and the computer program MULTI are first used to design control laws for the healthy model. The control laws are tailored to perform seven maneuvers at four flight conditions. Maximum maneuvers are commanded to yield maximum control surface deflections. The same control law designs are then applied to the model with a failed right horizontal tail, and the performance is evaluated. Some maneuvers require modifications to the designs or lowered maximum maneuver requirements to avoid overshooting the deflection limits of the operational control surfaces. Simulation responses are presented for both the healthy and failure aircraft models. Generally, when the right horizontal tail fails, the left horizontal tail assumes primary pitch control and the flaperons take over complete roll control. The flaperons, rudder, and canards deflect to counter the rolling and yawing moments produced by the left horizontal tail deflection.

N85-26630# National Aerospace Lab., Tokyo (Japan). NUMERICAL SIMULATION OF TRANSONIC FLUTTER OF A HIGH-ASPECT RATIO TRANSPORT WING

K. ISOGAI In its Proc. of the NAL Symp. on Aircraft Computational Aerodyn. p 187-198 1983 refs In JAPANESE Avail: NTIS HC A10/MF A01

The transonic flutter of a high-aspect ratio transport wing was numerically simulated using a transonic three dimensional aerodynamic approach with a consideration given to the effect of shock waves. In the numerical simulation, the equation controlling the flow (complete potential equation) and that for the wing motion were simultaneously solved and the time-dependent response of the elastic deformation of the wing was obtained directly. The flutter threshold predicted by the numerical simulation corresponded well with the experimental results. Transl. by B.G.

N85-26639# Messerschmitt-Boelkow-Blohm G.m.b.H., Munich (West Germany). Aircraft Div.

SOME ASPECTS OF HOW TO DESIGN COST-EFFECTIVE **FLIGHT CONTROL SYSTEMS**

U. BUTTER and L. BOTZLER In AGARD Cost Effective and Affordable Guidance and Control Systems 14 p Feb. 1985

Avail: NTIS HC A13/MF A01

The design of flight control systems for fighter aircraft is discussed with respect to areas which contribute to minimizing life-cycle costs. As life-cycle costs include all costs accumulating during the whole life of the system, all phases from the design to in-service use are considered. Any structural and technological design features that are introduced to save costs during system operation and maintenance require additional development effort. Therefore, the expected cost benefit has to be balanced against the development effort invested into the system to achieve a cost-effective design.

British Aerospace Public Ltd. Co., Preston N85-26653#

A METHOD OF ESTIMATING AIRCRAFT ATTITUDE FROM FLY BY WIRE FLIGHT CONTROL SYSTEM DATA

R. J. V. SNELL In AGARD Cost Effective and Affordable Guidance and Control Systems 9 p Feb. 1985 refs Avail: NTIS HC A13/MF A01

The use of active control technology (ACT) to control the aircraft flight both led to flight path sensors and associated computing. The use of these data to extract aircraft attitude was studied. This would avoid the requirement for supplementary hardware in the form of an attitude references system and Artificial horizon and could endow the source of attitude with the high integrity annd availability associated with flight control systems. An experimental application was flown on the ACT Fly-by-Wire Jaquar Demonstration aircraft using digital data originating in the Flight Control System. The flight results demonstrated good accuracy and stability in the general course of flying. If attitude can be established with sufficient accuracy, it is feasible to extract magnetic heading from a three axis magnetometer. Heading, together with attitude and air data information provides the basis for a dead reckoning navigation system. Such a basic system could be aided by a continuous terrain profile matching system to provide high accuracy navigation. The method offers a source of high integrity attitude and could serve as the basis for a low cost, highly accurate navigation system suitable for operation over digitally mapped terrain, either as a stand alone system or a back up for cross monitoring an inertial navigation system.

N85-26720*# National Aeronautics and Space Administration. Ames Research Center, Moffett Field, Calif.

PILOTED SIMULATION OF ONE-ON-ONE HELICOPTER AIR **COMBAT AT NOE FLIGHT LEVELS**

M. S. LEWIS and E. W. AIKEN Apr. 1985 52 p refs Prepared in cooperation with Army Research and Technology Labs., Moffett Field, Calif.

(NASA-TM-86686; NAS 1.15:86686; USAAVSCOM-TR-85-A-2) Avail: NTIS HC A04/MF A01 CSCL 01C

A piloted simulation designed to examine the effects of terrain proximity and control system design on helicopter performance during one-on-one air combat maneuvering (ACM) is discussed. The NASA Ames vertical motion simulator (VMS) and the computer generated imagery (CGI) systems were modified to allow two aircraft to be independently piloted on a single CGI data base. Engagements were begun with the blue aircraft already in a tail-chase position behind the red, and also with the two aircraft originating from positions unknown to each other. Maneuvering was very aggressive and safety requirements for minimum altitude, separation, and maximum bank angles typical of flight test were not used. Results indicate that the presence of terrain features adds an order of complexiaty to the task performed over clear air ACM and that mix of attitude and rate command-type stability and control augmentation system (SCAS) design may be desirable. The simulation system design, the flight paths flown, and the tactics used were compared favorably by the evaluation pilots to actual flight test experiments.

N85-26721*# National Aeronautics and Space Administration. Ames Research Center, Moffett Field, Calif.

DEVELOPMENT AND FLIGHT TEST OF A HELICOPTER, PORTABLE PRECISION LANDING SYSTEM CONCEPT

T. J. DAVIS, G. R. CLARY, J. P. CHISHOLM (Sierra Nevada Corp., Reno), and S. L. MACDONALD (Sierra Nevada Corp., Reno) May 1985 13 p refs

(NASA-TM-86710; NAS 1.15:86710) Avail: NTIS HC A02/MF A01 CSCL 01C

A beacon landing system (BLS) is being developed and flight tested as a part of NASA's Rotorcraft All-Weather Operations Research Program. The system is based on state-of-of-the-art X-band radar technology and digital processing techniques. The bLS airborne hardware consists of an X-band receiver and a small micropreocessor, installed in conjunction wht the aircraft instrument landing system (ILS) receiver. The microprocessor analyzes the X-band, BLS pulses and outputs ILS-compatible localizer and glide slope signals. Range information is obtained using an on-board weather/mapping radar in conjunction with the BLS. The ground station is an inexpensive, portable unit; it weighs less than 70 lb and can be quickly deployed at a landing site. Results from the flight-test program show that the BLS has a significant potential for providing rotorcaraft with low-cost, precision instrument approach capability in remote areas.

N85-26722# Air Force Inst. of Tech., Wright-Patterson AFB. Ohio. School of Engineering.

FLIGHT CONTROL SYSTEM RECONFIGURATION DESIGN USING QUANTITATIVE FEEDBACK THEORY M.S. Thesis

P. B. ARNOLD Dec. 1984 253 p

(AD-A151771; AFIT/GE/ENG/84D-15) Avail: NTIS HC A12/MF A01 CSCL 01D

Quantitative theory is used to develop control laws for the with a reconfigurable flight control system. Compensators are synthesized to control pitch rate and roll rate through individually controlled elevators and flaperons. Robust control of these variables is required over a larger portion of the flight envelope despite flight control surface failures. Linearized aerodynamic data are used to develop the aircraft model in state-variable format. The longitudinal and lateral-directional equations are coupled in the control matrix. Individual control of the elevators and flaperons is obtained by dividing the dimensionalized control derivatives for a control surface pair in half and assigning each surface of the pair one-half of the total derivative value. The system with individually controlled surfaces represents a four input-two output system which is transformed into an equivalent two input-two output system for each control surface configuration and flight condition. Quantitative feedback theory is then applied to the equivalent systems.

N85-26723# Air Force Inst. of Tech., Wright-Patterson AFB, Ohio.

MODERN CONTROL DESIGN METHODOLOGY WITH APPLICATION TO THE CH-47 HELICOPTER M.S. Thesis R. D. HOLDRIDGE Jan. 1985 249 p

(AD-A151946; AFIT/CI/NR-85-33D) Avail: NTIS HC A11/MF A01 CSCL 01D

A control system design methodology is developed in this dissertation which produces robust, low-order optimal controllers for multiple-input multiple-output systems. The methodology attempts to focus the strengths of recent Modern Control design algorithms on the problems associated with real control system designs. The methodology is a set of procedures which aids the engineer in creating a realizable controller in either digital or analog form. To demonstrate the usefulness of the methodology, two control augmentation systems (CAS) were designed and flight tested on a CH-47 helicopter at NASA Ames Research Center. The first design was a longitudinal cruise CAS giving the pilot decoupled control of forward velocity and climb rate. This design task demonstrated the low-order controller and robustness features of the methodology. It also demonstrated the use of modern control techniques in designing integral-error controllers. Flight test results are presented. The second controller is a translational velocity command/precision hover hold system. This two mode controller demonstrates the methodology as applied to a more complicated design task which includes control law switching and inner loop/outer loop considerations. Flight test results are also presented.

Air Force Inst. of Tech., Wright-Patterson AFB, N85-26724# Ohio. School of Engineering.

THE EFFECT OF LOAD FACTOR ON AIRCRAFT HANDLING QUALITIES M.S. Thesis

J. R. RIEMER 10 Aug. 1984 374 p (AD-A152118; AD-E401303; AFIT/GAE/AA/84J-2) Avail: NTIS HC A16/MF A01 CSCL 20D

This thesis documents the results of a limited simulation and flight test of the A-7D to determine the effect of load factor on aircraft handling qualities. The test condition was 15,000 feet indicated pressure altitude, 0.6 indicated Mach number, at load factors ranging from 1 to 3G's for the mechanical and fully augmented flight control configurations. The equations of motion were developed to include turning flight. GRA

N85-26725# Grumman Aerospace Corp., Bethpage, N.Y. ESP (EXTERNAL-STORES PROGRAM): A PILOT COMPUTER PROGRAM FOR DETERMINING **FLUTTER-CRITICAL** EXTERNAL-STORE CONFIGURATIONS, VOLUME 1: USER'S MANUAL

J. B. SMEDFJELD Feb. 1985 104 p (Contract N00019-81-C-0395; N00019-84-C-0123) (AD-A152268; AD-E801100; ADCR-85-1-VOL-1) Avail: NTIS HC A06/MF A01 CSCL 09B

A pilot computer program for determining flutter-critical external-store configurations has been developed and made operational on the Naval Air Development Center Central Computer System. The new program, designated ESP (External-Stores Program), is a derivative of the previously developed Flutter and Strength Optimization Program (FASTOP). Three key ingredients in ESP are: A p-k flutter-solution algorithm that includes an automated procedure for defining the flutter speed. A calculation of the derivatives of the flutter speed with respect to the store parameters. A gradient-directed numerical-search algorithm to seek out progressively lower flutter speeds within a parameter space defined by the range of store parameters at each aircraft store station. The version of ESP that exists as of this writing was developed primarily with the objective of quickly evaluating the feasibility of the store-search concept. The program structure has not been optimized for minimum computing time, and not all options in the program have been checked. Thus, the current ESP version should be considered as a pilot code. Nevertheless, the unique capabilities of ESP have been shown to provide substantial advantages over previous approaches to the store-flutter problem. Therefore, this user's manual was prepared to permit early utilization of ESP on practical problems.

N85-26726# Grumman Aerospace Corp., Bethpage, N.Y. ESP (EXTERNAL-STORES PROGRAM): A PILOT COMPUTER PROGRAM **FOR** DETERMINING **FLUTTER-CRITICAL** EXTERNAL-STORE CONFIGURATIONS. **VOLUME 2: FINAL** REPORT ON PROGRAM ENHANCEMENT AND DELIVERY Final

J. B. SMEDFJELD Feb. 1985 36 p (Contract N00019-81-C-0395; N00019-84-C-0123) (AD-A152269; AD-E801100; ADCR-85-1-VOL-2) Avail: NTIS HC A03/MF A01 CSCL 09B

A pilot computer program for determining flutter-critical external-store configurations, which was partially developed under two previous Naval Air Systems Command contracts, has been further enhanced and made operational on the Central Computer System at the Naval Air Development Center. The enhancements were introduced to: (1) Increase the applicability of the program to modern attack aircraft with thinner, more flexible wings, and (2) Permit the utilization of aircraft dynamics-model data from both the COSMIC and the MacNeal-Schwendler Corporation versions NASTRAN, and also from card-image files. Additional modifications, including a substantial reduction in computer core requirements, were made to convert the original IBM code to a CDC version compatible with the computing facility at NADC. Also, logic was added to by-pass data required for store-search runs if only a conventional flutter analysis is desired. Finally, a user's manual was prepared (Volume I of this report), which, in conjunction with a FASTOP user's manual and previous theoretical documentation of the store-search procedure, should permit a practicing flutter analyst to use the new External-Stores Program (ESP) effectively. GRA

N85-26727# Grumman Aerospace Corp., Bethpage, N.Y. ESP (EXTERNAL-STORES PROGRAM): A PILOT COMPUTER **PROGRAM** FOR DETERMINING **FLUTTER-CRITICAL EXTERNAL-STORE CONFIGURATIONS. VOLUME 3, PART 1: PROGRAM COMPILATION**

J. B. SMEDFJELD Feb. 1985 693 p (Contract N00019-81-C-0395; N00019-84-C-0123) (AD-A152270; AD-E801100; ADCR-85-1-VOL-3-PT-1) Avail: NTIS HC A99/MF A02 CSCL 09B

A pilot computer program for determining flutter-critical external-store configurations has been developed and made operational on the Naval Air Development Center Central Computer System. The new program, designated ESP (External-Stores Program), is a derivative of the previously developed Flutter and Strength Optimization Program (FASTOP). A compilation of the 264 subroutines in ESP is contained herein. The program consists of three major modules: (1) a vibration-analysis module, which begins with subroutine AVAM; (2) a flutter-analysis module, which begins with subroutine AFAM; and (3) a search module (called the flutter-optimization module in FASTOP), which begins with subroutine AFOM. These modules are entered via subroutine FOP, which performs most of the functions of a main program in the FASTOP and ESP Flutter Optimization Package. The actual MAIN program, which calls the FOP subroutine, is designated FASTOP herein. To facilitate locating the compile for a particular routine, two numbered lists of all subroutine names have been provided. The first list, which is in order of appearance in the compile, determines the subroutine numbers. The second list is alphabetical. Part 1 of this volume contains the first 119 subroutines, and Part 2 contains the remainder.

N85-26728# Technische Hogeschool, Delft (Netherlands). Dept. of Aerospace Engineering.

LONGITUDINAL STABILITY AND CONTROL CHARACTERISTICS OF THE FOKKER F27 FRIENDSHIP CALCULATED BY SIMPLE HANDBOOK METHODS

J. C. VANDERVAART and H. MUHAMMAD Sep. 1983 118 p refs

(VTH-LR-394) Avail: NTIS HC A06/MF A01

The static stability and control characteristics of the F-27 aircraft were calculated using methods in DATCOM and older works of reference. The calculation of location of aerodynamic center, neutral and maneuver points (stick-fixed and stick-free), pitching moment, trim curves and control force curves are all based on the geometric data available in, for instance, the preliminary design stage. Comparison with measured data shows that a reasonable estimate of most of the static stability and control characteristics can be made for this class of aircraft. A more accurate estimate of wing-fuselage pitching moment can be obtained by using a slightly more refined method than the one in DATCOM. Horizontal tail lift due to angle of attack and elevator angle is estimated more accurately using older publications than DATCOM.

Author (ESA)

N85-26729# Technische Hogeschool, Delft (Netherlands). Dept. of Aerospace Engineering.

APPLICATION OF LINEAR OPTIMAL CONTROL THEORY TO THE DESIGN OF THE ELEVATOR CONTROL SYSTEM OF THE **DHC-2 BEAVER EXPERIMENTAL AIRCRAFT**

O. QIU Dec. 1983 104 p refs (VTH-LR-411) Avail: NTIS HC A06/MF A01

The design of elevator control laws for the electrohydraulic servo control valve of a DHC-2 aircraft based on measurements of actuator position and piston differential pressure such that the elevator follows as closely as possible the electrical command signals is described. State and output feedback optimal control are used. The elevator control system consists of an elevator coupled via two long, flexible cables to a system of bellcranks and rods. This latter system is connected directly to the pilot operated control column. An electrohydraulic servo actuator connected to one of the bellcranks prepares the aircraft for digital control. Author (ESA)

Advisory Group for Aerospace Research and N85-26730# Development, Neuilly-Sur-Seine (France).

TECHNICAL EVALUATION REPORT ON THE FLIGHT MECHANICS SYMPOSIUM ON ACTIVE CONTROL SYSTEMS: **REVIEW, EVALUATION AND PROJECTIONS Abstracts Only**

L. D. REID (Toronto Univ.) Loughton, England Mar. 1985 Symp. held in Toronto, 15-18 Oct. 1984 (AGARD-AR-220; ISBN-92-835-1493-9) Avail: NTIS HC

A02/MF A01

Research and development in active control systems (ACS) was evaluated. Areas discussed include; handling qualities specifications, use of flight control system backups, development of high integrity systems at reasonable cost, demonstration of system reliability, survivability, and certification.

N85-26732# General Electric Co., Binghamton, N.Y. THE STATE-OF-THE-ART AND FUTURE OF FLIGHT CONTROL **SYSTEMS Abstract Only**

R. QUINLIVAN In AGARD Tech Evaluation Rept. on the Flight Mech. Symp. on Active Control Systems p 2 Mar. 1985 Avail: NTIS HC A02/MF A01

The evolution of active control technology (ACT) from early stability augmentation systems to current full authority flight control systems was covered. The philosophy behind the design of current and future ACS is presented. Both the benefits and the problems involved are highlighted. The potential hazards inherent in reverting to a backup FCS following a total failure of the primary system are discussed.

N85-26733# Systems Technology, Inc., Hawthorne, Calif. A PERSPECTIVE ON SUPERAUGMENTED FLIGHT CONTROL **ADVANTAGES AND PROBLEMS Abstract Only**

D. MCRUER, D. E. JOHNSTON, and T. T. MYERS In AGARD Tech. Evaluation Rept. on the Flight Mech. Symp. on Active Control Systems p 2 Mar. 1985

Avail: NTIS HC A02/MF A01

A superaugmented FCS both stabilizes an unstble aircraft and provides novel effective vehicle dynamics. The longitudinal dynamics of such an aircraft and FCS are discussed. The total available gain range (TAGR) factor was presented as a basic measure that relates degree of instability, control system limitations. and key control system adjustments. The flying qualities of superaugmented aircraft are discussed and highlighted.

Deutsche Forschungs- und Versuchsanstalt fuer Luft- und Raumfahrt, Brunswick (West Germany).

ASPECTS OF APPLICATION OF ACT SYSTEMS FOR PILOT **WORKLOAD ALLEVIATION Abstract Only**

K. WILHELM and B. GMELIN In AGARD Tech. Evaluation Rept. on the Flight Mech. Symp. on Active Control Systems p 2 Mar. 1985

Avail: NTIS HC A02/MF A01

Aspects of the application of active control technology (ACT) systems for pilot workload alleviation were described for both fixed-wing aircraft and helicopters. The work involved wind tunnel tests of a rotor vibration control system and flight tests of a helicopter control decoupling system. Flight tests in the HFB 320 in-flight simulator were conducted on DLC incorporated within two flight path control techniques. It is found that DLC can only improve flight path control capability without HQ degradation if the pilot is supported by an inner loop augmentation system such as a Rate Command/Attitude Hold (RC/AH) system. Tests carried out in the same aircrft showed the influence of FCS time delays of up to 1.3s in degrading HQ ratings.

N85-26735# General Dynamics Corp., Fort Worth, Tex. APPLICATION OF AFTI/F-16 TASK-TAILORED CONTROL MODES IN ADVANCED MULTIROLE FIGHTERS Abstract Only R. D. TOLES, D. R. MCMONAGLE (Air Force Flight Test Center, Edwards AFB, Calif.), and D. C. ANDERSON In AGARD Tech. Evaluation Rept. on the Flight Mech. Symp. on Active Control Systems p 2-3 Mar. 1985 Avail: NTIS HC A02/MF A01

Flight tests carried out with a highly modified F-16 aircraft to demonsrate the effectiveness of a digital FCS and task-tailored modes are described. The tests specifically dealt with how task-tailoring the longitudinal control laws provide improved HQ for the air-to-air and bombing missions, how a flat turn mode gives the pilot an addedadvantages for the bombing and strafing tasks, and how Level 1 HQ for the landing system are obtained. The key to the flat turn mode is zero sideslip during the maneuver to reduce the aerodynamic load on the stores carried.

N85-26736# Grumman Aerospace Corp., Bethpage, N.Y. X-29A DIGITAL FLIGHT CONTROL SYSTEM DESIGN Abstract Only

A. B. WHITAKER and J. CHIN In AGARD Tech. Evaluation Rept. on the Flight Mech. Symp. on Active Control Systems p 3 Mar. 1985

Avail: NTIS HC A02/MF A01

The structural and control elements going into the design and construction of this unique test aircraft incorporating a forward swept wing are outlined. A number of active control technology (ACT) related concepts were included such as relaxed longitudinal stability, triplex digital FBW system and high gain FCS, a DLC type of response, task-tailoring, drag minimization and an analog backup FCS.

N85-26737# Royal Aircraft Establishment, Farnborough (England).

THE EVALUATION OF ACS FOR HELICOPTERS: CONCEPTUAL SIMULATION STUDIES TO PRELIMINARY DESIGN Abstract Only

J. S. WINTER, G. D. PADFIELD, and S. L. BUCKINGHAM AGARD Tech. Evaluation Rept. on the Flight Mech. Symp. on Active Control Systems p 3 Mar. 1985 Avail: NTIS HC A02/MF A01

The means by which design aims are defined and how they may be implemented through to the preliminary design stage were investigated. The use of a simplified helicopter model in a ground-based simulator was demonstrated to provide a quick means of studying control problems. A possible control law design for a helicopter is described. A technique for assessing the robustness of a control system design is outlined in the face of unknown or varying elements in the aircrft state matrix. This method, based on the use of maximum singular values, appears to be a useful design tool. E.A.K.

N85-26738# Smiths Industries Ltd., London (England). ACT APPLIED TO HELICOPTER FLIGHT CONTROL Abstract Only

W. R. RICHARDS In AGARD Tech. Evaluation Rept. on the Flight Mech. Symp. on Active Control Systems p 3 Mar. 1985 Avail: NTIS HC A02/MF A01

The ACS configurations suitable for installation in the 1988 and 1992 time scales were identified. Reliability aspects, control law philosophy and the impact of advanced technology are discussed. It appears that fibre optics and the replacement of electrical devices by optical ones where possible will be required to meet the challenge of EMP/EMC and lightning strikes. E.A.K. N85-26739# Messerschmitt-Boelkow-Blohm G.m.b.H., Ottobrunn (West Germany).

SOME FLIGHT TEST RESULTS WITH REDUNDANT DIGITAL FLIGHT CONTROL SYSTEMS Abstract Only

U. KORTE In AGARD Tech. Evaluation Rept. on the Flight Mech. Symp. on Active Control Systems p 3 Mar. 1985 Avail: NTIS HC A02/MF A01

The successful flight test program carried out in a modified F-104G was outlined. A digital quadruplex FBW and FCS was used to stabilize the airframe which was destabilized longitudinally by the addition of aft located ballast and a canard surface. Flights were completed in which the successful operation of the FCS was demonstrated along with reversion to a simplified digital backup system. It is indicated that FCS software verification is not as great a problem as many think and that reversion to a properly implemented backup FCS can be handled by pilots in an operational environment.

N85-26740# British Aerospace Aircraft Group, Preston (England).

AN UPDATE ON EXPERIENCE ON THE FLY BY WIRE JAGUAR EQUIPPED WITH A FULL-TIME DIGITAL FLIGHT CONTROL SYSTEM Abstract Only

In AGARD Tech. Evaluation Rept. on the Flight E. DALEY Mech. Symp. on Active Control Systems p 3 Mar. 1985 Avail: NTIS HC A02/MF A01

A technology demonstration program was presented which emphasized relaxed stability, carefree maneuvering and protection against EM interference in the form of lightning and high frequency radio signals. The quadruplex fly by wire (FBW) system had no mechanical backup. The FCS was demonstrated during close to 100 flights and the EM immunity of the complete system was proven during extensive ground tests. It is concluded that, both customer and aircraft manufacturer are confident that active control systems can be implemented safely and cheaply with similar integrity to present day mechanical systems, and that the aircrft can be acceptably hardened against natural and man-made EM interference'. E.A.K.

N85-26741# British Aerospace Public Ltd. Co., Brough

ACT FLIGHT RESEARCH EXPERIENCE Abstract Only

D. J. WALKER and R. M. HORNER (RAE) In AGARD Tech. Evaluation Rept. on the Flight Mech. Symp. on Active Control Systems p 3 Mar. 1985

Avail: NTIS HC A02/MF A01

The Hunter ACT aircraft development and flight test program was reviewed. A number of practical hardware aspects of the project were discussed. The FCS in-flight tests included a nonlinear pitch filter (with an effect much like the pitch axis task tailoring) and a depressed roll axis (about the sight axis). Mixed success in using ground based simulators during system development was reported.

N85-26742# McDonnell Aircraft Co., St. Louis, Mo. OPERATIONAL AND DEVELOPMENTAL EXPERIENCE WITH THE F/A-18A DIGITAL FLIGHT CONTROL SYSTEM Abstract Only

W. A. MORAN In AGARD Tech. Evaluation Rept. on the Flight Mech. Symp. on Active Control Systems p 3-4 Avail: NTIS HC A02/MF A01

An operational aircraft making full use of ACT is described. Of particular interest was the use of the digital FCS to help solve several developmental problems encountered during the flight testing of the F/A-18A. Four problems were highlighted: poor nosewheel liftoff characteristics; insufficient roll performance; excessive structural loads; unwanted roll coupling. All these difficulties were overcome in a unique and cost effective manner with the help of the digital FCS. The system designers managed to reduce an unacceptably large FCS time delay to a reasonable value of 70 ms. E.A.K.

N85-26743# Naval Air Test Center, Patuxent River, Md.
FLIGHT TESTING AND DEVELOPMENT OF THE F/A-18A
DIGITAL FLIGHT CONTROL SYSTEM Abstract Only

R. A. BURTON, B. T. KNEELAND, U. H. RABIN (Systems Control Technology, Inc.), and R. S. HANSEN (Systems Control Technology, Inc.) In AGARD Tech. Evaluation Rept. on the Flight Mech. Symp. on Active Control Systems p 4 Mar. 1985 Avail: NTIS HC A02/MF A01

A new technique was presented for extracting equivalent system models, which uses several algorithms including a maximum likelihood estimator method. This and the use of closed loop pilot mission related task testing was successfully employed to evaluate the FCS during its development. The use of the equivalent model is recommended for ground based simulation during the design phase.

E.A.K.

N85-26744# Dornier-Werke G.m.b.H., Munich (West Germany).
OLGA: AN OPEN LOOP GUST ALLEVIATION Abstract Only
H. BOHRET, B. KRAG (DFVLR, Brunswick, West Germany), and
J. SKUDRIDAKIS (DFVLR, Brunswick, West Germany) In AGARD
Tech. Evaluation Rept. on the Flight Mech. Symp. on Active Control
Systems p 4 Mar. 1985

Avail: NTIS HC A02/MF A01

Following sophisticated wind tunnel trials, a flight test program was carried out using a Do 28 TNT aircraft to evaluate the effectiveness of an open loop gust alleviation system. By using an open loop approach the basic airframe dynamics were left unaltered. Ecitation of the wing's first bending mode by the system was removed by employing a suitably tuned notch filter. It is found that the suppression of low frequency accelerations by the OLGA system made the passengers more conscious of other sources of discomfort.

N85-26745# Lockheed-California Co., Burbank.
DEMONSTRATION OF RELAXED STABILITY ON A
COMMERCIAL TRANSPORT Abstract Only

J. J. RISING, W. J. DAVIS, and C. S. WILLEY In AGARD Tech. Evaluation Rept. on the Flight Mech. Symp. on Active Control Systems p 4 Mar. 1985

Avail: NTIS HC A02/MF A01

The application of relaxed stability to current transport aircraft can lead to a 2% drag reduction. This can rise to 4% for next generation aircraft. A flight test program and a ground based flight simulator program employing an L-1011 aircraft have demonstrated the successful implementation of this concept. Stability augmentation was provided by a digital FCS and HQ ratings were obtained for a range of conditions. It was concluded that, careful tailoring of the augmentation system authority will result in acceptable failure characteristics, thereby eliminating the need for multisystem redundancy.

N85-26746# Messerschmitt-Boelkow-Blohm G.m.b.H., Hamburg (West Germany).

REALISATION OF RELAXED STATIC STABILITY ON A COMMERCIAL TRANSPORT Abstract Only

U. P. GRAEBER In AGARD Tech. Evaluation Rept. on the Flight Mech. Symp. on Active Control Systems p 4 Mar. 1985 Avail: NTIS HC A02/MF A01

This paper deals with the use of fuel transfer to an aft located tank in order to reduce the trim drag on a commercial transport. Both ground based simulator trials and flight tests in an Airbus A300 were employed to demonstrate the aircraft could be flown both manually and by the autopilot with significantly aft o.g. locations. it is suggested that the use of such fuel transfer techniques is the only practical way to achieve reduced stability in an operational commercial transport.

N85-26747*# National Aeronautics and Space Administration. Hugh L. Dryden Flight Research Center, Edwards, Calif.

ACTIVE CONTROL TECHNOLOGY EXPERIENCE WITH THE SPACE SHUTTLE IN THE LANDING REGIME Abstract Only
B. G. POWERS In AGARD Tech. Evaluation Rept. on the Flight Mech. Symp. on Active Control Systems p 4 Mar. 1985
Avail: NTIS HC A02/MF A01 CSCL 01C

An interesting description was provided of the development of the shuttle flight control systems. Of particular concern was a tendency to excite PIO during the landing phase. Both ground based and in-flight simulation were used to study the problem. It was found that in-flight simulation was the only reliable method to use in the study of PIO. Two of the major contributions to the PIO problem were found to be system time delay and the lack of a clear motion cue at the pilot's location following a pitch up command. The PIO problem was solved by reducing the demands of the piloting task and introducing an adaptive stick gain limiter.

Author

N85-26748# London Univ. (England).

THE AERODYNAMICS OF CONTROLS Abstract Only
A. D. YOUNG In AGARD Tech. Evaluation Rept. on the Flight
Mech. Symp. on Active Control Systems p 4 Mar. 1985
Avail: NTIS HC A02/MF A01

A comprehensive review is gien of the various conventional and unconventional control surfaces (or motivators) available for use as part of an active control system. A better understanding of the aerodynamics of such motivators is needed in order to make effective use of them. In particular, dynamic effects and the influence of flight at high angles of attack and at transonic speeds on these devices needs further study. A better data base must be generated to aid the designer.

N85-26749*# National Aeronautics and Space Administration. Langley Research Center, Hampton, Va.

ACTIVE CONTROL LANDING GEAR FOR GROUND LOADS ALLEVIATION Abstract Only

J. R. MCGEHEE In AGARD Tech. Evaluation Rept. on the Flight Mech. Symp. on Active Control Systems p 4-5 Mar. 1985

Avail: NTIS HC A02/MF A01 CSCL 01C

An active landing gear has been created by connecting the hydraulic piston in an oleo strut to a hydraulic supply. A controller modulates the pressure in the oleo to achieve the desired dynamic characteristics. Tests on ground rigs (documented by a film) have demonstrated the successful alleviation of induced structural ground loads and the next step will be a flight test using a fighter aircraft.

N85-26750# Office National d'Etudes et de Recherches Aerospatiales, Paris (France).

WING BUFFETING ACTIVE CONTROL TESTING ON A TRANSPORT AIRCRAFT CONFIGURATION IN A LARGE SONIC TUNNEL Abstract Only

R. DESTUYNDER In AGARD Tech. Evaluation Rept. on the Flight Mech. Symp. on Active Control Systems p 5 Mar. 1985 Avail: NTIS HC A02/MF A01

A sophisticated large aerelastic half model has been developed to duplicate the structural characteristics of a typical civil transport aircraft. An active flaperon system has been developed to dampen out structural response to buffeting experienced at high angles of attack and/or Mach numbers of the range 0.50-0.82. This was achieved without increasing the structural modal frequencies. The resulting reduced structural strain and airframe motion effectively increase the usable flight envelope.

N85-26752# National Aero- and Astronautical Research Inst., Amsterdam (Netherlands).

HOW TO HANDLE FAILURES IN ADVANCED FLIGHT CONTROL SYSTEMS OF FUTURE TRANSPORT AIRCRAFT Abstract Only M. P. C. VANGOOL In AGARD Tech. Evaluation Rept. on the Flight Mech. Symp. on Active Control Systems p 5 Mar. 1985 Avail: NTIS HC A02/MF A01

A ground-based simulator program in which reversion to an unstable flight control system backup occurred following the failure of the primary system. Of interest was the large scatter in the HQ ratings given to the backup system. It was found that existing longitudinal HQ criteria have difficulty in explaining the trend in pilot aircraft will be a very complicated task.

B.W.

N85-26755# Messerschmitt-Boelkow-Blohm G.m.b.H., Munich (West Germany).

THE FLIGHT CONTROL SYSTEM FOR THE EXPERIMENTAL AIRCRAFT PROGRAMME (EAP) DEMONSTRATOR AIRCRAFT Abstract Only

J. KAUL, F. SELLA (Aeritalia S.p.A), and M. J. WALKER (British Aerospace Aircraft Group) In AGARD Tech. Evaluation Rept. on the Flight Mech Symp. on Active Control Systems p 5 Mar. 1985

Avail: NTIS HC A02/MF A01

The historial background of the Experimental Aircraft Program is (EAP) presented. Because the first flight is planned for May 1986 the FCS design is based on previously proven technology. The aircraft is intended to demonstrate: (1) advanced structures and materials; (2) advanced aerodynamics; (3) active control; (4) digital data bus; (5) modern cockpit; (6) stealthiness; and (7) digital control of the engine.

N85-26756# Boeing Aerospace Co., Seattle, Wash.
AUTOMATIC FLIGHT CONTROL MODES FOR THE AFTI/F-111
MISSION ADAPTIVE WING AIRCRAFT Abstract Only

M. R. EVANS, R. J. HYNES, D. C. NORMAN, and R. E. THOMASSON In AGARD Tech. Evaluation Rept. on the Flight Mech. Symp. on Active Control Systems p 5 Mar. 1985

Avail: NTIS HC A02/MF A01

This program involves the fitting of an experimental F-111 with a variable-camber wing and a digital FCS that makes use of this feature. The following automatic modes have been implemented: (1) Maneuver camber control to maximize lift/drg; (2) Cruise camber control - to maximize horizontal velocity; (3) Maneuver load control - to reduce wing root bending; and (4) Maneuver enhancement and gust alleviation - uses variable camber and the horizontal tail to increase maneuver response and to reduce gust response.

B.W.

N85-26757# Air Force Wright Aeronautical Labs., Wright-Patterson AFB, Ohio.

THE STOL AND MANEUVER TECHNOLOGY PROGRAM INTEGRATED CONTROL SYSTEM Abstract Only

D. J. MOORHOUSE and D. R. SELEGAN In AGARD Tech. Evaluation Rept. on the Flight Mech. Symp. on Active Control Systems p 6 Mar. 1985

Avail: NTIS HC A02/MF A01

The application of STOL capability to a supersonic fighter is discussed. This will be accomplished by employing a level of control integration beyond any attempted so far. In particular to a highly modified propulsion system will be incorporated as a primary control element. The control system design will require an integrated team of aerodynamics, stability and control, flying qualities, guidance, display, propulsion and controls specialists. The test aircraft will be an F-15 and the project will extend over the next 4-5 years.

B.W

N85-26758# Westland Helicopters Ltd., Yeovil (England).
THE EVOLUTION OF ACTIVE CONTROL TECHNOLOGY
SYSTEMS FOR THE 1990'S HELICOPTER Abstract Only

G. C. F. WYATT /n AGARD Tech. Evaluation Rept. on the Flight Mech. Symp. on Active Control Systems p 6 Mar. 1985 Avail: NTIS HC A02/MF A01

A reviewed is presented of the application of active control systems in helicopters. System failures and how best to deal with them are discussed. The author emphasized the need for: (1) Considering civil active control technology applications when undertaking military R and D; (2) More study of the common mode failure problem; and (3) Increased flight testing of ACT aircraft.

B.W.

N85-27729 Messerschmitt-Boelkow-Blohm G.m.b.H., Munich (West Germany). Aircraft Div.

SOME ASPECTS OF HOW TO DESIGN COST-EFFECTIVE FLIGHT CONTROL SYSTEMS

U. BUTTER and L. BOTZLER *In its* Res. and Develop. Tech. and Sci. Repts. 1984 p 71-84 1984 Presented at 39th AGARD-GCP Panel Meeting/Symp. on Cost-Effective and Affordable Guidance and Control System, Cesme, Turkey, 15-19 Oct. 1984

(MBB-LKE-32/S/PUB/143) Avail: Issuing Activity

The minimization of life cycle costs in design of flight control systems for fighter aircraft is discussed. Sensor information processing and actuation systems are dealt with. Size, weight, and power consumption of a system can be reduced using advanced technology components. The obtained benefit has to be balanced against the higher price of these components. There is an interactive relationship between development and operational phases. Increased development effort to improve reliability, maintainability and testability of the system helps to save costs during the in-service phase. Experience shows that the costs invested in development, production, and maintenance of a system are related to each other as 1:3:10.

09

RESEARCH AND SUPPORT FACILITIES (AIR)

Includes airports, hangars and runways; aircraft repair and overhaul facilities; wind tunnels; shock tube facilities; and engine test blocks.

A85-33800

NAVAL CENTER SEEKS NEW USES FOR CENTRIFUGE-BASED SIMULATOR

B. M. GREELEY, JR. Aviation Week and Space Technology (ISSN 0005-2175), vol. 122, May 6, 1985, p. 81, 83, 87, 89, 90.

The U.S. Naval Air Development Center has undertaken a search for novel applications for its dynamic flight simulator (DFS) which would make good use of the high g forces and unusual attitudes that can be simulated by this facility. Attention is presently given to DFS operations in which the centrifuge cockpit was configured to simulate the F-14 fighter, for spin simulation studies. An important prospective application of the DFS is to evaluations of the high-g operation of helmet-mounted night vision systems. All DFS flight simulations are monitored by means of a TV camera that allows a flight surgeon to observe pilot behavior during maneuvers.

A85-34734

EXACT SOLUTION FOR WIND TUNNEL INTERFERENCE USING THE PANEL METHOD

S. K. OJHA and G. R. SHEVARE (Indian Institute of Technology, Bombay, India) Computers and Fluids (ISSN 0045-7930), vol. 13, no. 1, 1985, p. 1-14. refs

It is pointed out that the effect of wind tunnel wall constraints can be theoretically predicted only by solving the Navier-Stokes

equations with the wall constraints as boundary conditions and comparing the solution with that having no wall constraints. In the absence of any such solution, the problem is generally studied by making use of the potential flow theory. The basic equation involved is the Laplace equation which is now generally solved by the method of surface singularities, also commonly known as the panel method. The existing wind tunnel interference theories are based on highly simplified assumptions, and fail to provide accurate results for large blockage ratios and incidences. The present investigation is concerned with the employment of the panel method, taking into account an extension of the method to account for wall constraints. The considered method brings out the nonlinear effect of the wall interference.

A85-34999

INVESTIGATIONS INTO THE EFFECTS OF SCALE AND COMPRESSIBILITY ON LIFT AND DRAG IN THE RAE 5M PRESSURISED LOW-SPEED WIND TUNNEL

S. P. FIDDES, D. A. KIRBY, D. S. WOODWARD, and D. H. PECKHAM (Royal Aircraft Establishment, Farnborough, Hants., England) Aeronautical Journal (ISSN 0001-9240), vol. 89, March 1985, p. 93-108. refs

Attention is given to results obtained in a 5-m, low speed pressurized wind tunnel that is capable of operating over a range of pressures from one to three atmospheres, thereby distinguishing between the effects of Mach and Reynolds number. The decoupling of scale and compressibility effects has facilitated the extrapolation of test results to full scale conditions, as well as given greater insight into underlying flow mechanisms. Emphasis is given to the prediction of high lift performance, high lift device optimization, and the drag of stores carried externally by military aircraft. O.C.

A85-35750#

WALL-INTERFERENCE CALCULATION OF WIND TUNNEL WITH OCTAGONAL SECTIONS USING CONFORMAL MAPPING METHOD

Y. XIA and C. LIN (Northwestern Polytechnical University, Xian, Shaanxi, People's Republic of China) Acta Aerodynamica Sinica, no. 2, 1984, p. 78-82. In Chinese, with abstract in English. refs

The conformal mapping formula is used for the wall-interference calculation of wind tunnel with octagonal sections. The parameters in the mapping formula can be easily determined by computer. As particular examples, the results for rectangular, square, and regular octagon sections are also given in closed form. Some typical results are plotted and compared with other results.

A85-35752#

A CRYOGENIC HIGH-REYNOLDS NUMBER TRANSONIC WIND TUNNEL WITH PRE-COOLED AND RESTRICTED FLOW

R. PAN (China Aerodynamics Research and Development Centre, People's Republic of China) Acta Aerodynamica Sinica, no. 2, 1984, p. 87-92. In Chinese, with abstract in English. refs

A cryogenic high-Reynolds number transonic wind tunnel with precooled and restricted flows is presented. The principle that air temperature falls through a flow restrictor which is also a regulator is applied. Air from a compressor is first cooled to 215 K and then enters the pressure vessels. During the wind tunnel operation, the regulating valve must be controlled so that fluid pressure is 5 atm and the fluid temperature is 154 K. Different temperatures and pressures may be used to achieve Reynolds numbers as high as 16.7 x 10 to the 7th under different Mach number conditions. The cooling system of the wind tunnel, the tunnel operating principles, and the 2.4 m transonic wind tunnel scheme are described in detail.

A85-35761#

OBSERVATION OF WAVE DIAGRAMS FOR SHOCK TUBE WITH THE DIVERGENT NOZZLE AT DIAPHRAGM SECTION

H. YU, J. LIN, Z. LI, and J. GU (Chinese Academy of Sciences, Institute of Mechanics, Beijing, People's Republic of China) Acta Aerodynamica Sinica, no. 3, 1984, p. 88-91. In Chinese, with abstract in English. refs

Piezoelectric pressure data were obtained in 185-mm diameter shock tube with a divergent section at shock Mach numbers in the range 1.5-2.5. It is shown that in an underexpansion flow a rarefaction wave exists, as previously predicted, but in an overexpansion flow compressive waves are observed instead of secondary shock wave.

Author

A85-35781#

WALL LIFT INTERFERENCE CORRECTIONS IN GROUND EFFECT TESTING

J. LI and M. QI (Nanjing Aeronautical Institute, Nanjing, People's Republic of China) Acta Aerodynamica Sinica, no. 4, 1984, p. 93-97. In Chinese, with abstract in English. refs

The wall lift interference parameters on ground effects for octagonal closed wind tunnels has been derived using image vortex systems. The fillet vortex system can be added to rectangular tunnel vortex system. The vortex lattice method can be used to determine fillet vortex strength. It has been found that the wall lift interference corrections on ground effect have related to not only the wall upwash and streamline curvature effects, but also the normal gradient of the upwash velocity at the horizontal tail.

Author

A85-35804

LOW-SPEED WIND TUNNEL TESTING /2ND EDITION/

W. H. RAE, JR. (Washington, University, Seattle, WA) and A. POPE New York, Wiley-Interscience, 1984, 545 p. refs

The design, operation and applications of low-speed wind tunnels (WTs) are discussed and illustrated in an introductory and reference text for engineers and engineering students. Chapters are devoted to WT design; test-section calibration and instrumentation; measurements of model force, moment, and pressure; test procedures; WT boundary corrections; the use of WT data; small WTs; and nonaeronautical applications of WTs. Photographs, graphs, drawings, and tables of numerical data are provided.

A85-36419

WIND TUNNEL PROJECT DEMONSTRATES DIFFICULTIES OF EUROPEAN COOPERATION

M. FEAZEL Aviation Week and Space Technology (ISSN 0005-2175), vol. 122, June 3, 1985, p. 167, 169, 171, 173.

The processes, difficulties, and organizational structures developed over a 12 yr lag between the proposal and a signed agreement among four European nations to build a transonic cryogenic wind tunnel near Cologne, West Germany, are discussed. Originally to have had a 165.4 x 196.9 in. test section, the facility will instead have a 78.74 X 94.49 in. Section operating at cryogenic temperatures to obtain the Re range of transonic flight by transport aircraft. The site, selected from four candidates in West Germany, France, the Netherlands and the United Kingdom, was selected because of a higher contribution (38 percent) of the cost by West Germany. All design choices are accepted only when unanimously approved. A separate corporation is being established to ease the decision process and limit the liability of each nation. The staff positions will be apportioned in proportion to the levels of funding from the contributing nations. The tunnel is intended to keep the aerospace companies of the nations involved competitive during development of the next generation o transport aircraft.

M.S.K.

N85-25190# Joint Publications Research Service, Arlington, Va. ROUNDTABLE ON EFFECTIVE USE OF FLIGHT SIMULATORS
S. SOKOLOV, B. ORLOV, and I. KAZANSKIY *In its* USSR Rept.: Transportation (JPRS-UTR-85-008) p 12-19 3 May 1985
Transl. into ENGLISH from Grazhdanskaya Aviatsiya (Moscow), no. 1, Jan. 1985 p 12-15

Avail: NTIS HC A05

The problems and tasks of efficient utilization of simulators in civil aviation are explored. Expanded use of simulators in flight training, the reluctance of flight commanders to take simulator training, the quality of training of cockpit personnel, and the need for better housing for simulators are discussed. The extension of simulator capabilities is also considered.

A.R.H.

N85-25273# Princeton Univ., N. J. Dept. of Mechanical and Aerospace Engineering.

WIND TUNNEL WALL INTERFERENCE Final Report, 1 Apr. 1982 - 31 Mar. 1983

D. B. BLISS and P. J. LU Apr. 1984 95 p (Contract AF-AFOSR-0158-82)

(AD-A151212; AFOSR-85-0167TR) Avail: NTIS HC A05/MF

A01 CSCL 20D

Behavior of isolated holes and slots in wind tunnel walls was studied. The aerodynamic characteristics of these individual wall elements can be used to help understand the behavior of walls with multiple perforations. Potential flow analysis similar to that employed in the kernel function approach to lifting surface theory was used to determine the pressure differential versus flowrate relationship for various hole planforms in high speed subsonic flow. The effect of an imposed pressure gradient was also analyzed. Good agreement with slender-body theory results was obtained for low aspect ratio planforms. Although the finite hole problem resembles the lifting wing problem, there are significant differences: the pressure differential is known and the free surface shape is unknown; the Kutta condition is applied to the hole leading edge; and there are no wake effects in the hole out-flow problem. The analysis was extended to include the effect of an inviscid rotational power law boundary layer over the hole by using a shear flow aerodynamics kernel function. The effect of the boundary laver was determined for transverse slots and holes with various planform shapes. Presence of a wall boundary layer tends to reduce the flow resistance coefficient and, since the layer thickness may be comparable to the hole size, the effect is reasonably strong.

GRA

N85-25274# Naval Surface Weapons Center, White Oak, Md.
MACH-10 HIGH REYNOLDS NUMBER DEVELOPMENT IN THE
NSWC (NAVAL SURFACE WEAPONS CENTER)
HYPERVELOCITY FACILITY Final Report

R. A. KAVETSKY 13 Feb. 1984 327 p

(AD-A151241; NSWC/TR-83-526) Avail: NTIS HC A15/MF A01 CSCL 14B

The present NSWC hypervelocity facility has two Mach number capabilities (10 and 14) which operate over a range of Reynolds numbers. The Mach-10 leg had a maximum Reynolds number capability of 5.4 x 10 to the 6th power/ft. The Reynolds number region of interest for Mach-10, encompassing the reentry flight regime, has been established as 0 to 100 x 10 to the 6th power. Using oversized models in the present 5-foot diameter test cell, this Reynold's number regime scales down to a 0 to 20 x 10 to the 6th power/ft. The potential for a new, marketable testing capability, and the need to maintain a state-of-the-art facility, justified a major design effort to remove the constraints limiting the facility to the 5.4 x 10 to the 6th power/ft Reynolds number. This report documents this design effort, and subsequent performance of the new configuration.

N85-25275# Calspan Field Services, Inc., Arnold AFS, Tenn.
MATHEMATICAL MODELING OF THE AEDC (ARNOLD ENGINEERING DEVELOPMENT CENTER) PROPULSION WIND TUNNEL (16T) Final Report, 1 Oct. 1978 - 30 Sep. 1982

P. B. STICH Mar. 1985 109 p (Contract AF PROJ. D216)

(AD-A151293; AEDC-TR-84-32) Avail: NTIS HC A06/MF A01 CSCL 14B

An empirically based model of the 16-ft transonic Wind Tunnel (16T) in the Propulsion Wind Tunnel Facility at the Arnold Engineering Development Center, has been developed for calculating the distribution of tunnel component pressure losses and the effect of changes in these pressure losses on the tunnel total-power requirements. The model consists of two separate computer programs. The Historical Program assesses tunnel performance from a historical data base which was acquired during prior tunnel operation. The Analytical Model uses component pressure-loss information calculated by the Historical Program to evaluate potential changes in tunnel component pressure losses with respect to the tunnel power. The model was used to assess the potential power savings for a modification to the Tunnel 16T diffuser which involves the replacement of the compressor protective screen. Results indicate that for each 1-percent increase in diffuser recovery, a 4-percent decrease in main drive power will result. Less significant power savings were found for improvements to the other tunnel components. Author (GRA)

N85-25276# European Space Agency, Paris (France).
THE ONERA ESTABLISHMENT AT CANNES IN THE SERVICE
OF AERONAUTICAL RESEARCH

A. BEVERT Nov. 1984 204 p refs Transl. into ENGLISH of "I'Etablissement ONERA de Cannes au Service de la Recherche Aeronautique" ONERA-P-1983-2 ONERA, Paris, 1983 Original language document was announced as ESA-92613 (ESA-TT-875; ONERA-P-1983-2) Avail: NTIS HC A10/MF A01

Research programs and test facilities of the French National Aerospace Research Office (ONERA) at Cannes are described. Wind tunnel apparatus, including balances, was developed. Research includes wind tunnel tests on highly sweptback wings; high lift; ground effect; vertical takeoff and landing; supersonic transport aircraft; and aerodynamic study of active control.

Author (ESA)

N85-26759*# Sverdrup Technology, Inc., Arnold Air Force Station,

STUDY ON NEEDS FOR A MAGNETIC SUSPENSION SYSTEM OPERATING WITH A TRANSONIC WIND TUNNEL Final Report

W. R. MARTINDALE, R. W. BUTLER, and R. F. STARR Washington NASA May 1985 107 p refs (Contract NAS1-17423)

(NASA-CR-3900; NAS 1.26:3900) Avail: NTIS HC A06/MF A01 CSCL 14B

The U.S. aeronautical industry was surveyed to determine if current and future transonic testing requirements are sufficient to justify continued development work on magnetic suspension and balance systems (MSBS) by NASA. The effort involved preparation of a brief technical description of magnetic suspension and balance systems, design of a survey form asking specific questions about the role of the MSBS in satisfying future testing requirements, selecting nine major aeronautics companies to which the description and survey forms were sent, and visiting the companies and discussing the survey to obtain greater insight to their response to the survey. Evaluation and documentation of the survey responses and recommendations which evolved from the study are presented.

N85-26760*# Douglas Aircraft Co., Inc., Long Beach, Calif.
PROBABILISTIC COMPUTER MODEL OF OPTIMAL RUNWAY
TURNOFFS Final Report

M. L. SCHOEN, O. W. PRESTON, L. G. SUMMERS, B. A. NELSON, L. VANDERLINDEN, and M. C. MCREYNOLDS Apr. 1985 62 p refs

(Contract NAS1-16202)

(NASA-CR-172549; NAS 1.26:172549) Avail: NTIS HC A04/MF A01 CSCL 01E

Landing delays are currently a problem at major air carrier airports and many forecasters agree that airport congestion will get worse by the end of the century. It is anticipated that some types of delays can be reduced by an efficient optimal runway exist system allowing increased approach volumes necessary at congested airports. A computerized Probabilistic Runway Turnoff Model which locates exits and defines path geometry for a selected maximum occupancy time appropriate for each TERPS aircraft category is defined. The model includes an algorithm for lateral ride comfort limits.

N85-26761# Clemson Univ., S.C. Dept. of Civil Engineering. STUDY OF ACCEPTANCE CRITERIA FOR JOINT DENSITIES IN BITUMINOUS AIRPORT PAVEMENTS Final Report

J. L. BURATI and G. B. ELZOGHBI Feb. 1985 110 p refs (Contract DTFA-01-81-C-10057)

(FAA-PM-85-5) Avail: NTIS HC A06/MF A01

A research project to: (1) collect data on field projects to determine joint density values currently obtained in the field on bituminous runway paving projets, (2) determine whether correlation exists between mat density and joint density results, (3) determine whether correlation exists between the results for nuclear density gages and the core densities obtained in the field and (4) determine whether to use nuclear density gages in the acceptance plan for bituminous runway pavements is summarized. Data were collected on 2 runway paving projects selected by the FAA Eastern Region during the spring of 1984 using 3 nuclear density gages (CPN M-2, Seaman C-75BP and Troxler 3411-B). These data were analyzed statistically to identify current production capabilities and possible correlations between mat and joint density results and between nuclear gage readings and core results. The findings indicate that joint density values are statistically significantly lower and more variable than density values attained in the paving mat. Statistically significant differences were also found in the nuclear gage results. The nuclear gage results were also significantly lower than corresponding core densities. Regression analyses indicated that the level of correlation among the core and gage results varied from gage to gage and from project to project.

N85-26762# Air Force Inst. of Tech., Wright-Patterson AFB, Ohio. School of Engineering.

DESIGN AND SPECIFICATION OF A LOCAL AREA NETWORK ARCHITECTURE FOR USE IN REAL-TIME FLIGHT SIMULATION M.S. Thesis

L. R. MAKI Sep. 1984 209 p

(AD-A152242; AFIT/GCS/ENG/84S-3) Avail: NTIS HC A10/MF A01 CSCL 09E

This investigation examined the use of a Local Area Network (LAN) in the real-time environment of the Air Force Flight Dynamics Laboratory's Flight Control Development Laboratory (FCDL) flight simulation facility. Using the requirements of the FCDL's Manned Combat Station (MCS) project as a guideline, a LAN based on the Ethernet protocol specification was identified as suitable for use in the real-time flight simulation facility. Both the architecture and the performance of the Ethernet protocol were examined to make this conclusion. The selection of the Intel 82586 Local Communications Controller chip (which defaults to the Ethernet specification), the in-house design and manufacture of a Network Interface Board (NIB) using this chip, and the standard operating procedure for FCDL simulations allowed a software design to be completed for the control of the NIB. A recommended course of action for the FCDL is made for the eventual implementation of the proposed LAN and software design.

N85-26764# Pacific Northwest Lab., Richland, Wash.
RADIOLUMINESCENT LIGHTING FOR RURAL ALASKAN
RUNWAY LIGHTING AND MARKING

G. A. JENSEN and L. E. LEONARD (Dept. of Transportation and Public Facilities, Fairbanks, Alaska) Nov. 1984 31 p refs Presented at the Ann. Meeting of the Illum. Eng. Soc. of North Am., Charleston, S.C., 14 Nov. 1984

(Contract DE-AC06-76RL-01830)

(DE85-007022; PNL-SA-12723; CONF-8411127-2) Avail: NTIS HC A03/MF A01

Various applications of tritium radioluminescent (RL) lighting are discussed for use in the State of Alaska with emphasis on airport lighting and landing aids. Estimates are made that attempt to quantify potential use of RL systems by the State of Alaska and others. Critical factors that are expected to influence the implementation of RL lighting systems are identified: regulatory agencies approvals, cost of tritium and tritium products, and public and institutional acceptance of RL systems. A summary of results of demonstrations, tests, and evaluations related to Alaskan and Arctic use of the lights is also included.

N85-26765# Pacific Northwest Lab., Richland, Wash.
ACCEPTABILITY TESTING OF RADIOLUMINESCENT LIGHTS
FOR VFR-NIGHT AIR TAXI OPERATIONS

G. A. JENSEN Jan. 1985 34 p refs (Contract DE-AC06-76RL-01830)

(DE85-007303; PNL-5347) Avail: NTIS HC A03/MF A01

Tritium-powered radioluminescent (RL) lights under development for remote, austère, and tactical airfield lighting applications are discussed. The State of Alaska has requested FAA approval for use of the technology as a safe alternative lighting system to meet the airfield lighting needs of air taxi operations and general aviation in the state. The tests described in this report were performed for the DOE Defense Byproducts Production and Utilization Program. These tests are a step toward gaining the required approvals.

N85-27731 Messerschmitt-Boelkow-Blohm G.m.b.H., Munich (West Germany).

ADVANCED FLIGHT SIMULATION FOR HELICOPTER DEVELOPMENT

H. HUBER, H. J. DAHL, and A. INGLSPERGER *In its* Res. and Develop. Tech. and Sci. Repts. 1984 p 173-188 1984 refs Presented at AGARD/GCP 38th Panel Meeting Symp. on Helicopter Guidance and Control Systems for Battlefield Support, Monterey, Calif., 7-11 May 1984 Previously announced as N85-16815 Sponsored by West Germany Ministry of Defence (MBB-UD-416/84-O) Avail: Issuing Activity

A simulation capability for fixed wing and rotary wing aircraft developed. The fixed-based simulator consists of interchangeable cockpit stations, and a computer generated imagery (CGI) visual system, both coupled to the mathematical model simulation computer. Specific integration rigs for avionics, flight control and weapon systems can be operated with the simulator. The cockpit for helicopter applications consists of a BO 105 cockpit including flight control, trim system, and standard instruments. The visual scene is produced by a CGI-system consisting of the data base, image generator, and projection unit. The system allows different visibility conditions and simulation of fixed and moving objects. The projection system consists of a three-channel beam splitter. A comprehensive helicopter mathematical model representing the aerodynamic and dynamic complexities of rotary wing aircraft is applied. Author (ESA)

10

ASTRONAUTICS

Includes astronautics (general); astrodynamics; ground support systems and facilities (space); launch vehicles and space vehicles; space transportation; spacecraft communications, command and tracking; spacecraft design, testing and performance; spacecraft instrumentation; and spacecraft propulsion and power.

A85-34193 WAVERIDERS

D. LUNAN (Association in Scotland To Research Astronautics, Scotland) Space World (ISSN 0038-6332), vol. V-5-257, May 1985, p. 29, 30.

In the 1950's, Terence Nonweiler began to develop the concept of a 'waverider' reentry vehicle that functioned as a large wing area glider with very low wing loading. The curved shock waves generated by the leading edges of a vehicle with a concave belly would travel through the cavity immediately downstream in such a way that the craft could 'ride' on them. Since the vehicle would have a high angle of attack in hypersonic reentry flight, the upper slipstream would not touch the wing upper surface and would therefore obviate the otherwise required aerodynamic contours. The Association in Scotland To Research Astronautics (ASTRA) has formed the Waveriver Aerodynamic Study Project. A private developer has offered ASTRA a sounding rocket which will be ready to flight test the waverider concept in 1986.

N85-25368*# National Aeronautics and Space Administration. Langley Research Center, Hampton, Va.

NASA R AND T AEROSPACE PLANE VEHICLES: PROGRESS AND PLANS

S. C. DIXON May 1985 239 p refs Presented at the SAE Aerospace Vehicle Requirements Conf., Arlington, Va., 20-23 May 1985

(NASA-TM-86429; NAS 1.15:86429) Avail: NTIS HC A11/MF A01 CSCL 22B

Progress made in key technologies such as materials, structures, aerothermodynamics, hypersonic aerodynamics, and hypersonic airbreathing propulsion are reported. Advances were made in more generic, areas such as active controls, flight computer hardware and software, and interdisciplinary analytical design methodology. These technology advances coupled with the development of and experiences with the Space Shuttle make feasible aerospace plane-type vehicles that meet the more demanding requirements of various DOD missions and/or an all-weather Shuttle II with reduced launch costs. Technology needs and high payoff technologies, and the technology advancements aerodynamics, propulsion, control-configured-vehicles, aerothermodynamics, aerothermal loads, and materials and structures were studied. The highest payoff technologies of materials and structures including thermal-structural analysis and high temperature test techniques are emphasized. The high priority technology of propulsion, and plans, of what remains to be done rather than firm program commitments, are briefly discussed.

E.A.K.

A85-34426

IDENTIFICATION OF POWER ANALYSIS MODELS FOR ETS-III OPERATION

T. ITO (Toshiba Corp., Komukai Works, Kawasaki, Japan), F. IMAI, S. KUWAJIMA, and H. NAGANO (National Space Development Agency of Japan, Tokyo, Japan) Acta Astronautica (ISSN 0094-5765), vol. 12, Jan. 1985, p. 61-66.

The Engineering Test Satellite-III (ETS-III), which was launched in September of 1982, is presently considered in light of results from power analysis models of the Bus Equipment Operation Analysis Program, whose simulations furnish prior confirmation of safe operation in various electrical power and thermal control situations. The present model identification studies were conducted on the basis of flight data and simulation results. Good agreement is reported with actual ETS-III power situations.

N85-26654# Marconi Avionics Ltd., Rochester (England). Airport Works.

THE IMPACT OF VLSI ON GUIDANCE AND CONTROL SYSTEM DESIGN

D. PRICE In AGARD Cost Effective and Affordable Guidance and Control Systems 4 p Feb. 1985 refs
Avail: NTIS HC A13/MF A01

The potential of very large scale integrated circuit technology to reduce cost, including life cycle cost, of avionics systems was examined. Trends in methods of silicon realization and in system complexity are related to the necessary advances in methods of system design. A generic system design approach is outlined, which emphasis the discillines which are likely to enable cost-effective semicustom circuit design to become viable.

E.A.K.

A85-34859

THE EFFECT OF AERODYNAMIC LIFT ON NEAR CIRCULAR SATELLITE ORBITS

P. MOORE (Aston University, Birmingham, England) Planetary and Space Science (ISSN 0032-0633), vol. 33, May 1985, p. 479-491. Research sponsored by the Science and Engineering Research Council. refs

A theory is developed to evaluate the effect of aerodynamic lift on near circular satellite orbits. Consideration is given to a flat surface at constant altitude with respect to the velocity vector; and a sun oriented plate. In both cases the gas-surface interaction was restricted to diffuse or specular reflection. Numerical results are also presented for the nominal orbit of the ERS 1 satellite. It is shown that radial perturbations of the order of 1 cm every 5 days are likely during periods of moderate solar activity. During periods of high solar activity, however, a 10-fold increase in the severity of the effect is predicted. The effects of aerodynamic lift on stabilized satellites at altitudes of less than 800 km are illustrated in a hypothetical study of the orbital inclination of Skylab 1.

N85-26862*# National Aeronautics and Space Administration. Marshall Space Flight Center, Huntsville, Ala.

ADVANCED HIGH PRESSURE 02/H2 TECHNOLOGY

S. F. MOREA, ed. and S. T. WU, ed. (Alabama Univ., Huntsville) Washington Apr. 1985 753 p refs Conf. held in Huntsville, Ala., 27-29 Jun. 1984

(NASA-CP-2372; NAS 1.55:2372) Avail: NTIS HC A99/MF E03; SOD HC CSCL 21H

Activities in the development of advanced high pressure oxygen-hydrogen stage combustion rocket engines are reported. Particular emphasis is given to the Space Shuttle main engine. The areas of engine technology discussed include fracture and fatigue in engine components, manufacturing and producibility engineering, materials, bearing technology, structure dynamics, fluid dynamics, and instrumentation technology.

11

CHEMISTRY AND MATERIALS

Includes chemistry and materials (general); composite materials; inorganic and physical chemistry; metallic materials; nonmetallic materials; and propellants and fuels.

A85-33537

DESIGN AND TESTING OF AXISYMMETRIC NOZZLES FOR **ION-MOLECULE REACTION STUDIES BETWEEN 20 K AND 160**

G. DUPEYRAT, J. B. MARQUETTE, and B. R. ROWE (CNRS, Laboratorie d'Aerothermique, Meudon, Hauts-de-Seine, France) Physics of Fluids (ISSN 0031-9171), vol. 28, May 1985, p. 1273-1279. refs

Solutions for axisymmetric contoured Laval nozzles have been calculated in order to obtain uniform supersonic flow. For nitrogen and oxygen gases the calculation uses only similarity techniques, but for helium complete calculations of the isentropic core and the boundary layer were performed for two sets of boundary conditions. Experimental testing has shown that the nitrogen or oxygen flows exhibit a good uniformity, but that the helium flow was uniform only for one set of boundary conditions. The purpose of this work is to provide flow reactors for studies of ion-molecule reactions in the real temperature range of interstellar clouds (T less than 80 K).

A85-34201

PERFORMANCE ASSESSMENT OF EXOTHERMIC COMPOUNDS FOR DIRECTIONAL SOLIDIFICATION

D. C. PRADHAN, S. N. TEWARI, and M. L. BHATIA (Defence Metallurgical Research Laboratory, Hyderabad, India) Institute of Metals, Transactions (ISSN 0019-493X), vol. 37, June 1984, p. 206-213. Research supported by the Ministry of Defence of India. refs.

The performance of four commercially available exothermic mixtures for solidifying NIMOCAST-90 turbine blade alloy is evaluated. Measurements were carried out in order to find the time of ignition, ignition temperature, burning time, and maximum burning temperature for each exothermic mixture. Optimum proportions for filler sand additions were estimated for each mixture. The mechanical properties of directionally solidified bars and slabs of NIMOCAST-90 are predicted on the basis of the experimental results. The performance characteristics of the different mixtures are given in a table.

A85-35524

MODIFICATION OF TITANIUM POWDER METALLURGY ALLOY MICROSTRUCTURES BY STRAIN ENERGIZING AND RAPID **OMNI-DIRECTIONAL COMPACTION**

Y. R. MAHAJAN, D. EYLON, F. H. FROES (USAF, Materials Laboratory, Wright-Patterson AFB, OH), C. A. KELTO, and T. EGERER (Deutsche Gesellschaft fuer Metallkunde, International Conference on Titanium, 5th, Munich, West Germany, Sept. 10-14, 1984) Powder Metallurgy International (ISSN 0048-5012), vol. 17, April 1985, p. 75-78. refs

(Contract F33615-82-C-5078)

A combination of the Strain Energizing Process (SEP) and rapid omnidirectional compaction (ROC) is used to promote the alpha recrystallization in Plasma Rotating Electrode Process (PREP) prealloyed Ti alloy powder which, it is hoped, will yield the superior crack initiation resistance and tolerance to material defects of low aspect ratio alpha phase microstructures. Such a microstructure was presently obtained through ROC and ROC/recrystallization processing; the fatigue strength noncontamination-related failures was higher than that of clean, undeformed PREP powder compacts produced by HIPping. Since SEP powder is not entirely recrystallized, due to particle satelliting, a double pass rolling process was employed.

A85-36234

COMPOSITION AND THE FORMATION COATING PROTECTIVE OXIDE LAYERS AT HIGH TEMPERATURES

G. WAHL (Brown, Boveri et Cie. AG, Heidelberg, West Germany) IN: Metallurgical coatings 1983; Proceedings of the Tenth International Conference, San Diego, CA, April 18-22, 1983. Volume 1. Lausanne, Switzerland, Elsevier Sequoia, S.A., 1983, p. 417-426. Research supported by the Bundesministerium fuer Forschung und Technologie. refs

The selective oxide formation of coatings whose structure consists of precipitates rich in the selectively oxidizing element M, embedded in a matrix, is described. A semiquantitative model representing oxidation of homogeneous alloys is presented. The analysis indicates that the critical concentration of the matrix can reduced by introduction of precipitates; quantitative dependences are established. It is further inferred that to obtain a coating of good quality the critical concentrations must be low. and the mechanical properties of the oxide layer must be very good. This can be achieved through an increase in the amount of precipitates, a decrease in the parabolic constant, and an increase in the diffusion coefficient of M.

N85-25198# Joint Publications Research Service, Arlington, Va. CHRONIC FUEL SHORTAGES IN VOLGA CIVIL AVIATION **ADMINISTRATION**

In its USSR Rept.: SHERSTNEV Transportation (JPRS-UTR-84-017) p 12-15 13 Jun. 1984 Transl. into ENGLISH from Vozdushnyy Transport (Moscow), 31 Mar. 1984 p 2 Avail: NTIS HC A04/MF A01

The causes and consequences of chronic aviation fuel and lubrication shortages in the Volga region are discussed. The planning of aviation fuel deliveries is analyzed. R.J.F.

N85-25439# Naval Postgraduate School, Monterey, Calif. DEVELOPMENT OF A FIELD REPAIR TECHNIQUE MINI-SANDWICH KEVLAR/EPOXY AIRCRAFT SKIN FOR Thesis

D. B. CRIPPS Jun. 1984 126 p

(AD-A151369) Avail: NTIS HC A07/MF A01 CSCL 01C

An experimental analysis was performed on Kevlar/epoxy cloth mini-sandwich panels with cellular foam core. Three undamaged panels and twenty-three other panels with damage and repairs were subjected to static shear loading. Four parameters were varied in the types of repairs, hole size, hole plug filler material, patch material, and patch overlap distance. All twenty-six panels were tested to failure. A repair technique employing a cellular foam plug and fiber-glass patches overlapping the original hole by 0.50 inches, symmetrically applied with structural adhesive, was found to be suitable for repair of up to three inch diameter circular holes at field repair level. Additionally, postbuckling energy absorption was qualitatively examined for undamaged panels and for hole sizes ranging from 1 to 5 inches diameter.

N85-25448# Purdue Univ., Lafayette, Ind. Combustion Lab. INFLUENCE OF FUEL PROPERTIES ON GAS TURBINE COMBUSTION PERFORMANCE Final Report, 3 Jan. 1983 - 30 Sep. 1984

A. H. LEFEBVRE Jan. 1985 157 p

(Contract F33615-81-C-2067)

(AD-A151464; AFWAL-TR-84-2104) Avail: NTIS HC A08/MF CSCL 21D

Results of an analytical and experimental program to determine the effects of broad variations in fuel properties on the performance. emissions, and durability of several prominent turbojet engine combustion systems, including both turbo-annular and annular configurations, are presented. Measurements of mean drop size conducted at representative engine operating conditions are used to supplement the available experimental data on the effects of combustor design parameters, combustor operating conditions and fuel type, on combustion efficiency, lean blowout limits, lean lightoff limits, liner wall temperatures, pattern factor, and pollutant emissions. The results of the study indicate that the fuel's physical properties that govern atomization quality and evaporation rates strongly affect combustion efficiency, weak extinction limits, and lean lightoff limits. The influence of fuel chemistry on these performance parameters is quite small. Analysis of the experimental data shows that fuel chemistry has a significant effect on flame emissivity, flame radiation, and liner wall temperature, but its influence on the emissions of carbon monoxide, unburned hydrocarbons, and oxides of nitrogen, is small. Smoke emissions are found to be strongly dependent on combustion pressure, primary-zone fuel/air ratio, and the mode of fuel injection (pressure atomization or airblast). Fuel chemistry, as indicated by hydrogen content, is also important.

N85-25478# Lehigh Univ., Bethlehem, Pa.
MECHANISMS OF CORROSION FATIGUE IN HIGH STRENGTH
I/M (INGOT METALLURGY) AND P/M (POWDER METALLURGY)
ALUMINUM ALLOYS Final Technical Report, 1 Jan. 1981 - 30
Sep. 1984

R. P. WEI and P. S. PAO (McDonnell Douglas Research Lab., St. Louis) Nov. 1984 145 p

(Contract F49620-81-K-0004)

(AD-A151177; IFSM-85-133; AFOSR-85-0163TR) Avail: NTIS HC A07/MF A01 CSCL 11F

High strength aluminum alloys are employed extensively in the primary structure of current and projected Air Force and civilian aircraft. The service lives and reliability of these aircrafts depend to a great extent on the corrosion fatigue resistance of the structural allovs. Significant efforts are underway to develop powder metallurgy (P/M) alloys that would provide improved corrosion fatigue resistance along with improvements in other mechanical properties. The objective of this study was to understand the chemical and metallurgical aspects of environmentally assisted fatigue crack growth (or corrosion fatigue) that can serve: (1) as a basis for guiding the development of new and improved alloys, and (2) as a basis for developing rational design procedures for service life predictions. The kinetics of fatique crack growth, as a function of water vapor pressure and for water vapor-oxygen mixtures, and the accompanying fractographic observations on 7050-T7451, 7050-T651 and 7075-T651 (I/M) alloys and on 7091-T7E69 and 7091-T7E70 (P/M) alloys are described and discussed.

N85-25539# Ashland Petroleum Co., Ky.

AVIATION TURBINE FUELS FROM TAR SANDS BITUMEN AND HEAVY OILS. PART 1: PROCESS ANALYSIS Interim Technical Report, 1 Jul. 1983 - 31 Mar. 1984
H. F. MOORE, C. A. JOHNSON, W. A. SUTTON, L. M. HENTON,

H. F. MOORE, C. A. JOHNSON, W. A. SUTTON, L. M. HENTON and M. H. CHAFFIN Wright-Patterson AFB, Ohio AFWAL Sep. 1984 159 p

(Contract F33615-83-C-2301)

(AD-A151319; AFWAL-TR-84-2070-PT-1) Avail: NTIS HC A08/MF A01 CSCL 21D

Phase I work performed was directed toward defining the United States tar sands and heavy oil resources by a literature survey and the development of a preferred processing route that would produce quantities of JP4 and JP8 at optimum operating conditions attaining at least 70% energy efficiency and limiting coke and residual products to less than 10 percent. The overall objectives from this program are to provide cost, yield, chemical and physical properties of variable quality aviation turbine fuels produced from tar sands and heavy oils.

N85-25785# Centre d'Etudes et de Recherches, Toulouse (France). Dept. d'Aerothermodynamique.

THREE-DIMENSIONAL BOUNDARY LAYERS AND SHEAR FLOWS ACTIVITIES AT ONERA/CERT

R. MICHEL *In* AGARD Three-Dimensional Boundary Layers 15 p Feb. 1985 refs

Avail: NTIS HC A06/MF A01

Experimental and theoretical research activities devoted to three-dimensional boundary layers and turbulent shear flows are reviewed. Emphasis is on (1) development, application and control studies of calculation methods for turbulent boundary layers and wakes; (2) corner flows; and (3) stability and transition in three-dimensional flows. Typical results are presented. A.R.H.

N85-26923*# National Aeronautics and Space Administration. Langley Research Center, Hampton, Va.

NASA/AIRCRAFT INDUSTRY STANDARD SPECIFICATION FOR GRAPHITE FIBER TOUGHENED THERMOSET RESIN COMPOSITE MATERIAL

Washington Jun. 1985 58 p

(NASA-RP-1142; L-15946; NAS 1.61:1142) Avail: NTIS HC A04/MF A01 CSCL 11D

A standard specification for a selected class of graphite fiber/toughened thermoset resin matrix material was developed through joint NASA/Aircraft Industry effort. This specification was compiled to provide uniform requirements and tests for qualifying prepreg systems and for acceptance of prepreg batches. The specification applies specifically to a class of composite prepreg consisting of unidirectional graphite fibers impregnated with a toughened thermoset resin that produce laminates with service temperatures from -65 F to 200 F when cured at temperatures below or equal to 350 F. The specified prepreg has a fiber areal weight of 145 g sq m. The specified tests are limited to those required to set minimum standards for the uncured prepreg and cured laminates, and are not intended to provide design allowable properties.

N85-26964*# National Aeronautics and Space Administration. Lewis Research Center, Cleveland, Ohio.

MULTIAXIAL AND THERMOMECHANICAL FATIGUE CONSIDERATIONS IN DAMAGE TOLERANT DESIGN

G. E. LEESE (TRW, Inc., Cleveland) and R. C. BILL 1985 21 p refs Presented at the 60th Meeting of the Struct. and Mater. Panel, San Antonio, 21-26 Apr. 1985; sponsored by AGARD Prepared in cooperation with Army Research and Technology Labs., Cleveland

(NASA-TM-87022; E-2514; NAS 1.15:87022;

USAAVSCOM-TR-85-C-5) Avail: NTIS HC A02/MF A01 CSCL 11F

In considering damage tolerant design concepts for gas turbine hot section components, several challenging concerns arise: loading situations are encountered; Complex multiaxial Thermomechanical fatigue loading involving very wide temperature ranges is imposed on components; Some hot section materials are extremely anisotropic; and coatings and environmental interactions play an important role in crack propagation. The effects of multiaxiality and thermomechanical fatigue are considered from the standpoint of their impact on damage tolerant design concepts. Recently obtained research results as well as results from the open literature are examined and their implications for damage tolerant design are discussed. Three important needs required to advance analytical capabilities in support of damage tolerant design become readily apparent: (1) a theoretical basis to account for effect of nonproportional loading (mechanical and mechanical/thermal); (2) the development of practical crack growth parameters that are applicable to thermomechanical fatique situations; and (3) the development of crack growth models that address multiple crack failures.

N85-26996*# National Aeronautics and Space Administration. Langley Research Center, Hampton, Va.

EVALUATION OF EXPERIMENTAL EPOXY MONOMERS

W. T. HODGES (Army Research and Technology Lab., Hampton, Va.), T. L. ST.CLAIR, J. R. PRATT (Mississippi Univ. for Women), and R. FICKLIN (Mississippi Univ. for Women) 1985 16 p refs Submitted for publication

(NASA-TM-87476; NAS 1.15:87476) Avail: NTIS HC A02/MF A01 CSCL 11B

Future generation aircraft need higher performance polymer matrices to fully achieve the weight savings possible with composite materials. New resins are being formulated in an effort to understand basic polymer behavior and to develop improved resins. Some polymer/curing agent combinations that could be useful are difficult to process. In the area of epoxies, a major problem is

that some components have physical properties which make them difficult to utilize as matrix resins. A previous study showed that the use of ultrasonic energy can be advantageous in the mixing of curing agents into a standard epoxy resin, such as MY 720 (Ciba-Geigy designation). This work is expanded to include three novel epoxides.

N85-27009# Technische Hogeschool, Delft (Netherlands). Dept. of Aerospace Engineering.

INVESTIGATION OF THE INFLUENCE OF SOME PAINT SYSTEMS AND WATER DISPLACING CORROSION INHIBITORS ON ANODIC UNDERMINING CORROSION OF ALUMINUM 2024 CLAD ALLOY

H. F. DEJONG and W. A. J. MOONEN Oct. 1984 30 p refs (VTH-LR-443) Avail: NTIS HC A03/MF A01

The influence of 2 low-chromate paint systems and 2 water displacing corrosion inhibitors (WDCI) on the anodic undermining corrosion behavior of aluminum 2024-T3 clad alloy was investigated in salt spray and alternate immersion tests. Results indicate that the use of a top coat layer in a low-chromate paint system enhances the anodic undermining corrosion. This is attributed to a lower oxygen concentration in the blisters due to the reduced diffusion of oxygen through the thick paint layer. The oxygen concentration is too low to repassivate the anode. The application of a WDCI offers good protection only as long a good WDCI-layer is maintained. A partly washed off WDCI layer results in an increase in the number of blisters.

N85-27012*# Exxon Research and Engineering Co., Linden, N.J. Products Research Div.

JET FUEL PROPERTY CHANGES AND THEIR EFFECT ON PRODUCIBILITY AND COST IN THE U.S., CANADA, AND EUROPE Final Report

G. M. VARGA, JR., A. J. AVELLA, JR., A. R. CUNNINGHAM, C. D. FEATHERSTON, J. F. GORGOL, A. J. GRAF, M. LIEBERMAN, and G. A. OLIVER Feb. 1985 205 p refs (Contract NAS3-22769)

(NASA-CR-174840; NAS 1.26:174840; RL-1PD-85) Avail: NTIS HC A10/MF A01 CSCL 21D

The effects of changes in properties and blending stocks on the refinery output and cost of jet fuel in the U.S., Canada, and Europe were determined. Computerized refinery models that minimize production costs and incorporated a 1981 cost structure and supply/demand projections to the year 2010 were used. Except in the West U.S., no changes in jet fuel properties were required to meet all projected demands, even allowing for deteriorating crude qualities and changes in competing product demand. In the West U.S., property changes or the use of cracked blendstocks were projected to be required after 1990 to meet expected demand. Generally, relaxation of aromatics and freezing point, or the use of cracked stocks produced similar results, i.e., jet fuel output could be increased by up to a factor of three or its production cost lowered by up to \$10/cu m. High quality hydrocracked stocks are now used on a limited basis to produce jet fuel. The conversion of U.S. and NATO military forces from wide-cut to kerosene-based jet fuel is addressed. This conversion resulted in increased costs of several hundred million dollars annually. These costs can be reduced by relaxing kerosene jet fuel properties, using cracked stocks and/or considering the greater volumetric energy content of kerosene jet fuel. FAK

12

ENGINEERING

Includes engineering (general); communications; electronics and electrical engineering; fluid mechanics and heat transfer; instrumentation and photography; lasers and masers; mechanical engineering; quality assurance and reliability; and structural mechanics.

A85-33402#

PROCEDURE FOR THE CALCULATION OF THE CHARACTERISTICS OF AXIAL, RESPECTIVELY RADIAL, ONE OR MULTISTAGE THERMAL FLOW MACHINES, TAKING INTO CONSIDERATION ALSO THE EFFECT OF ADJUSTABLE GUIDE **DEVICES [VERFAHREN ZUR BERECHNUNG DER KENNFELDER** VON AXIALEN BZW. RADIALEN, EIN- ODER MEHRSTUFIGEN THERMISCHEN STROEMUNGSMASCHINEN, AUCH UNTER BERUECKSICHTIGUNG **EINFLUSSES** DES **VERSTELLBAREN LEITAPPARATEN**

H. GOETTLICH Berlin, Technische Universitaet, Fachbereich Verkehrswesen, Dr.-Ing. Dissertation, 1984, 108 p. In German. refs

The determination of the characteristics of thermal flow machines requires the conduction of costly experiments, or the implementation of a computational procedure involving a great mathematical effort. The basic concept regarding the present investigation is related to the development of a simple procedure which makes it possible to calculate, without any great mathematical effort, characteristics which are sufficiently accurate. The calculation of one-stage or multistage compressors and turbines is considered along with the possibility to affect the characteristics by means of guide device adjustments, and aspects of guide device adjustment for one or several stages. The theory of the individual stage provides the basis for the calculation of the characteristics. The characteristic of the individual stage is approximated with the aid of a linear function. The characteristics of a multistage turbomachine are obtained as the sum of the behavior of each individual stage.

A85-33474 EXPERIMENTS IN SUPERPLASTIC FORMING OF HELICOPTER COMPONENTS

F. PERSIANI (Bologna, Universita, Bologna, Italy) and R. TRIPPODO (Costruzioni Aeronautiche Giovanni Agusta S.p.A., Laboratorio Tecnologie Sperimentali, Gallarate, Italy) (European Rotorcraft Forum, 9th, Stresa, Italy, Sept. 13-15, 1983) Vertica (ISSN 0360-5450), vol. 9, no. 1, 1985, p. 83-92. refs

The impact of the superplastic forming technology on helicopter parts design is assessed, focusing on the development of an experimental device for superplastic forming and diffusion bonding for titanium and aluminum-based alloys and on the assessment of the design rules for optimization of helicopter components and the resulting weight and strength benefits. Two types of aluminum components were tested: double-bonded thin sheets with high stiffness features ensured by stiffening ribs and box-type assembly, and single relatively thick sheet. Weight savings of up to 50 percent were achieved, as compared to the presently used riveted component, with an increase in stiffness of 10 percent. For titanium components gains of 180 percent in the stiffness-to-weight ratio were attained.

A85-33630

APPLICATION OF LABORATORY TEST DATA TO ENGINEERING DESIGN

R. F. SIMENZ, J. J. PENGRA, and S. L. LANGENBECK (Lockheed-California Co., Burbank, CA) IN: Environment-sensitive fracture: Evaluation and comparison of test methods. Philadelphia, PA, American Society for Testing and Materials, 1984, p. 52-71. refs

The use of currently available stress corrosion threshold data in design is discussed. Examples of service failures are detailed for parts which laboratory data have assisted in determining the cause of failure and resolution of the problem. Stress corrosion test results of over 300 high-strength steel specimens are summarized. Specimens were tested by bend and axial tension loading and exposed to high humidity and alternate immersion in salt water. A comparison of 4340 and 300M alloys and the effect of product form, grain direction, part size, and stress concentration on the stress corrosion characteristics of these high-strength alloys are made. Methods for the use of these data and other published data are outlined. This use includes original design as well as analysis efforts to extend the service life of existing aircraft. Engineers' future needs for stress corrosion data point to the new-technology aluminum alloys and extended crack growth data under meaningful environments and loading conditions.

A85-34443

RADAR SIGNAL PROCESSING

S. HAYKIN (McMaster University, Hamilton, Ontario, Canada) IEEE ASSP Magazine (ISSN 0740-7467), vol. 2, April 1985, p. 2-18. Research supported by the Natural Sciences and Engineering Research Council of Canada. refs

The role of clutter in radar signal processing is considered with particular reference to an air-traffic environment. The characteristics of clutter are described, and the use of conventional moving-target indication filters to reduce the effects of clutter is considered. Adaptive clutter suppression schemes are addressed, and the adaptive detection of a moving target in the presence of clutter of unknown statistics is discussed. The use of a parametric spectrum estimation procedure as the basis of clutter classification is described.

C.D.

A85-34661

PROBLEMS OF RADOME DESIGN FOR MODERN AIRBORNE RADAR. II

B. RULF (Radant Systems, Inc., Stow; Tufts University, Medford, MA) Microwave Journal (ISSN 0026-2897), vol. 28, May 1985, p. 265, 266, 270, 271. refs

p. 265, 266, 270, 271. refs
Solution techniques devised for designing aircraft radomes, particularly AWACS and nose mounts, are presented. Consideration is given to the range of the angles of incidence and the ratio between polarization over the radome area. Methods are defined for selecting optimal ratios for the radome emitting/receiving segments, thus simultaneously controlling reflection and transmission effects. Nose radomes are primarily aerodynamic structures and thereby possess incidence angles of up to 80 deg. Reflected power is calculated with geometric optics. Both types of radome are constructed of carbon composite sandwich structures, which minimize reflection sufficiently to justify doubled costs.

M.S.K.

A85-34706

A COMPATIBLE MIXED DESIGN AND ANALYSIS FINITE ELEMENT METHOD FOR THE DESIGN OF TURBOMACHINERY RIADES

R. D. CEDAR and P. STOW (Rolls-Royce, Ltd., Derby, England) International Journal for Numerical Methods in Fluids (ISSN 0271-2091), vol. 5, April 1985, p. 331-345. refs

In this paper the development of a compatible mixed design and analysis method is presented for the quasi-three-dimensional finite element blade-to-blade program FINSUP. The method consists of two parts. The first is concerned with a method of modeling changes to a blade shape using a surface transpiration model. The second is concerned with determining the relationship

between the displaced blade surface and the surface velocity distribution. It is shown that with the Newton-Raphson procedure adopted in the method a very efficient manner of introducing the design option is possible. As a consequence the resulting program is fast and completely interactive. A number of examples are given to illustrate how the mixed design and analysis mode can be used in practical blade design.

Author

A85-34974

STRESS INTENSITY FACTORS FOR AN ARC CRACK IN A ROTATING DISC

R. N. L. SMITH (Royal Military College of Science, Shrivenham, Wilts., England) Engineering Fracture Mechanics (ISSN 0013-7944), vol. 21, no. 3, 1985, p. 579-587. refs

Numerical solutions are obtained to the problem of an arc crack in a rotating disc. Two boundary element methods are used, one dependent on the problem symmetry and the other capable of solving rotational problems with quite general boundaries. Good agreement is obtained between the two methods, and the results cast some doubt on the validity of published values.

A85-35203* Aerometrics, Inc., Mountain View, Calif. OPTICAL INTERFEROMETRY IN FLUID DYNAMICS RESEARCH

W. D. BACHALO and M. J. HOUSER (Aerometrics, Inc., Mountain View, CA) Optical Engineering (ISSN 0091-3286), vol. 24, May-June 1984, p. 455-461. Research supported by Douglas Aircraft Co. and NASA. refs

Optical interferometry techniques have been applied to the investigation of transonic airfoil flow fields in large-scale wind tunnels. Holographic interferometry techniques were used in the study of two-dimensional symmetric NACA 64A010 and Douglas Aircraft Company DSMA671 supercritical airfoil performance in the NASA Ames 2 ft x 2 ft transonic wind tunnel. Quantitative data obtained from the interferograms were compared to the surface pressure data. The excellent agreement obtained verified the accuracy of the flow visualization and demonstrated the potential for acquiring quantitative scalar results. Measurements of the inviscid flow speed and the boundary layer and wake velocity profiles were extracted from the interferograms and compared to laser Doppler velocimeter measurements. These results were also in good agreement. A method for acquiring real-time interferometric data in large-scale facilities was developed. This method, based on the point diffraction interferometer, was successfully tested in the Ames 2 ft x 2 ft transonic wind tunnel. The holographic and real-time interferometry methods were applied to the investigations of circulation control airfoils utilizing the Coanda effect. These results revealed the details of the jet interaction with the trailing edge boundary layer and the other parameters affecting the lift augmentation. **Author**

A85-35256

ELECTROFORMING OF COMPLEX PARTS AND HEAT EXCHANGER SYSTEMS

R. SUCHENTRUNK (Messerschmitt-Boelkow-Blohm GmbH, Ottobrunn, West Germany) Institute of Metal Finishing, Annual Meeting, Bournemouth, Hants., England, Apr. 1985, Paper. 22 p. refs

(MBB-Z-42-85-OE)

Various aspects of producing complex structures by electrodeposition of thick adherent metallic layers on a preshaped mandrel are detailed. The electroforming process has extremely high reproducibility (peak-to-valley heights of 0.00005 mm can be reproduced) and provides for high stiffness and practically no distortion due to internal stresses. It is noted that the strength of the metal-to-metal bond can be made at least as high as the tensile strength of the weaker metal. The materials and processes used in electroplating are also outlined. Furthermore, the applications of the technique are discussed in detail through the examples of electroformed combustion chambers, concentrators for solar energy plants, water-cooled screens, boxes, and targets for nuclear fusion experiments, compact wind tunnel models,

waveguides, and large-scale erosion protection shapes for aircraft.

A85-35296

FLUTTER ANALYSIS OF CANTILEVERED QUADRILATERAL PLATES

R. S. SRINIVASAN and B. J. C. BABU (Indian Institute of Technology, Madras, India) Journal of Sound and Vibration (ISSN 0022-460X), vol. 98, Jan. 8, 1985, p. 45-53. refs

In this paper, the title problem is solved by using a numerical method involving an integral equation technique and a normal mode method. Linear plate theory has been used for computing the strain energy and kinetic energy of the plate. Piston theory has been used to describe the aerodynamic pressure distribution. Numerical work has been done and convergence of the solution has been studied. Results have also been obtained for various cases and compared with those of other investigators. Author

A85-35589*# Massachusetts Inst. of Tech., Cambridge. MEASUREMENT OF ICE ACCRETION USING ULTRASONIC PULSE-ECHO TECHNIQUES

R. J. HANSMAN, JR. and M. S. KIRBY (MIT, Cambridge, MA) Journal of Aircraft (ISSN 0021-8669), vol. 22, June 1985, p. 530-535. Previously cited in issue 07, p. 907, Accession no. A85-19769. refs

(Contract NAG1-100; NGL-22-009-640)

A85-35592#

COMPUTATION OF FORCED LAMINAR CONVECTION IN ROTATING CAVITIES

J. W. CHEW (Rolls-Royce, Ltd., Derby, England) ASME, Transactions, Journal of Heat Transfer (ISSN 0022-1481), vol. 107, May 1985, p. 277-282. Research supported by Rolls-Royce, Ltd. refs

Finite difference solutions are presented for forced laminar convection in a rotating cylindrical cavity with radial outflow. This forms a simple model of the cooling flow between two compressor disks in a gas turbine engine. If the fluid enters the cavity from a uniform radial source, it is shown that the local Nusselt number changes from that of a 'free disk' near the center of the cavity to that for Ekman layer flow at larger radii. With an axial inlet, the flow, and consequently, the heat transfer, is more complex. If vortex breakdown occurs, then the results are very similar to those for the radial inlet case, but otherwise a wall jet forms on the downstream disk, and the heat transfer from this disk may be several times that for the upstream disk. Variation of mean Nusselt number with rotational speed is qualitatively similar to previously published experimental measurements in turbulent flow. The effect of Prandtl number on heat transfer has also been demonstrated.

Autho

A85-35593#

HEAT TRANSFER FROM RECTANGULAR PLATES INCLINED AT DIFFERENT ANGLES OF ATTACK AND YAW TO AN AIR STREAM

D. G. MOTWANI, U. N. GAITONDE, and S. P. SUKHATME (Indian Institute of Technology, Bombay, India) ASME, Transactions, Journal of Heat Transfer (ISSN 0022-1481), vol. 107, May 1985, p. 307-312. refs

Average heat transfer coefficients for forced air flow convection over inclined and yawed rectangular plates have been experimentally determined. Tripping wires at the edges ensured that a turbulent boundary layer prevailed over the plates. The experiments were carried out for a constant surface temperature and covered two plates of different aspect ratios, angles of attack from 0 to 45 deg, angles of yaw from 0 to 30 deg, and Reynolds numbers from 20,000 to 350,000. The results show that the average heat transfer coefficient is essentially insensitive to the aspect ratio and angle of yaw. However, it is a function of Reynolds number and angle of attack. Correlation equations for various angles of attack are suggested.

A85-35746#

A STUDY FOR CALCULATING ROTOR LOADS USING FREE VORTEX CONCEPT

T. RUAN, Q. HAN, R. LI, and X. SHEN (Jiangxi Aeronautical Society, People's Republic of China) Acta Aerodynamica Sinica, no. 2, 1984, p. 50-60. In Chinese, with abstract in English. refs

Rotor discrete free wake geometries and the blade airloads at each instant are presented. These are obtained by step-by-step iteration using the three-dimensional classical theory of incompressible fluid in a process similar to the start-up of a rotor in a free stream. The calculation stops only when the wake has steadied. After the steady vortex wake is obtained, the wake-induced downwash at each point of interest and on the rotor is computed. The theory of thin airfoils and an approximate experimental formula for lift and drag coefficients are used to determine the blade airloads and responses. Comparison of the first four harmonic airloads from the calculations with those obtained from flight tests shows good agreement.

A85-35900

DETERMINATION OF THE DISCREPANCY VECTOR COMPONENTS USING NONLINEAR FUNCTIONS IN SOLVING CERTAIN BOUNDARY VALUE ELASTICITY PROBLEMS [OPREDELENIE KOMPONENT VEKTORA NEVIAZKI CHEREZI NELINEINYE FUNKTSII PRI RESHENII NEKOTORYKH KRAEVYKH ZADACH TEORII UPRUGOSTI]

E. K. ZAITSEV (Kiiv'skii Institut Inzheneriv Tsivil'noi Aviatsii, Kiev, Ukrainian SSR) Vychislitel'naia i Prikladnaia Matematika (ISSN 0321-4117), no. 52, 1984, p. 100-105. In Russian.

A system of nonlinear finite-difference equations describing the operation of elastic structures (e.g., take-off and landing strips, sluice heads, dry docks, etc) is solved through discrepancy vector minimization using the relaxation method. Formulas for calculating the vector components are derived. As an example, calculations are carried out for a plate supported by a nonliner elastic foundation.

A85-36302

SEPARATED FLOWS [ABGELOESTE STROEMUNGEN]

H. HORNUNG (Deutsche Forschungs- und Versuchsanstalt fuer Luft- und Raumfahrt, Forschungsbereich Stroemungsmechanik, Goettingen, West Germany) (Gesellschaft fuer angewandte Mathematik und Mechanik, Wissenschaftliche Jahrestagung, Regensburg, West Germany, Apr. 16-19, 1984) Zeitschrift fuer angewandte Mathematik und Mechanik (ISSN 0044-2267), vol. 65, no. 4, 1985, p. T 3-T 14. In German. refs

The characteristics of two-dimensional and three-dimensional separated flows are discussed and illustrated with diagrams and photographs, and theoretical models are reviewed. Topics examined include transport and alteration of vortex strength, high-Reynolds-number separation in plane flows (the failure of classical boundary-layer theory, higher-order theories, and the effect of turbulence), and three-dimensional separation (flow-surface branching and vortex formation, local solutions of the Navier-Stokes equations, and the vortex-skeleton model).

T.K.

A85-36321

ADAPTIVE CONTROL OF AN ELASTIC ROTOR WITH A MAGNETIC BEARING [ADAPTIVE REGELUNG EINES MAGNETGELAGERTEN ELASTISCHEN ROTORS]

J. WINTER (Universitaet Duisburg-Gesamthochschule, Duisburg, West Germany) (Gesellschaft fuer angewandte Mathematik und Mechanik, Wissenschaftliche Jahrestagung, Regensburg, West Germany, Apr. 16-19, 1984) Zeitschrift fuer angewandte Mathematik und Mechanik (ISSN 0044-2267), vol. 65, no. 4, 1985, p. T 113-T 115. In German.

Blessing and Frik (1983) have considered the mathematical model of a rotor with a magnetic bearing as the adaption objective of a real adaptable system. The employed model makes use of a Riccati controller for stabilization. The requirements for a successful adaptation are examined. Difference matrices occur in cases in which these requirements are not satisfied. An adaption algorithm

which ensures the asymptotic stability of the nonlinear, adaptive control system can be derived with the aid of a Liapunov function and P as the solution matrix of the Liapunov matrix equation. Adaption laws are obtained, and the conditions for the adaptability of a mechanical system are discussed. A mathematical model is formulated for an isotropic, standing rotor with an elastic shaft. However, the rotor does not satisfy the conditions of adaptability. An additional adjustment possibility is, therefore, provided by introducing a second radial magnetic bearing. Details regarding the adaptation procedures are discussed, taking into account aspects of simulation and mathematical relations. G.R.

A85-36414

TRIANGULAR FINITE ELEMENT METHODS FOR THE EULER EQUATIONS

F. ANGRAND (Institut National de Recherche en Informatique et en Automatique, Rocquencourt, Yvelines, France), V. BOULARD, J. PERIAUX (Avions Marcel Dassault-Breguet Aviation, Saint-Cloud, Hauts-de-Seine, France), A. DERVIEUX (Institut National de Recherche en Informatique et en Automatique, Valbonne, Aipes-Maritimes, France), and G. VIJAYASUNDARAM (Tata Institute of Fundamental Research, Bangalore, India) IN: Computing methods in applied sciences and engineering, VI; Proceedings of the Sixth International Symposium, Versailles, France, December 12-16, 1983. Amsterdam and New York, North-Holland, 1984, p. 535-563. refs

Triangular finite element methods are developed for the unsteady Euler equations of compressible inviscid flows. A first-order Godunov-type scheme is presented and used for three-dimensional computations of internal flows. A second order Richtmyer-type implicit scheme is constructed; an efficiency comparison with an earlier explicit version is developed with transonic two-dimensional test cases.

A85-36672

A METHOD FOR THE PREDICTION OF CORIOLIS INDUCED SECONDARY FLOWS AND THEIR INFLUENCE ON HEAT TRANSFER IN ROTATING DUCTS

C. TAYLOR, J. RANCE, and J. O. MEDWELL (Swansea, University College, Swansea, Wales) Engineering Computations (ISSN 0264-4401), vol. 2, March 1985, p. 2-12. Research supported by the Science and Engineering Research Council. refs

During operation, the rotor blades of a gas turbine are exposed to high temperatures. By introducing cooling passages within the blade, it is possible to raise the gas temperature to which the blades can be subjected and to enhance, thereby, the overall thermal efficiency of the turbine. For the appropriate implementation of such an approach, an accurate prediction technique is required to evaluate the flow pattern and the heat transfer process. The present investigation is, therefore, concerned with the development of a model, based on finite element considerations, for the determination of the primary and secondary flow, and the associated heat transfer, in the cooling passages of rotating turbine blades. Attention is given to theoretical concepts, boundary conditions, the method of solution, and examples for illustrating the application of the discussed procedures.

G.R.

N85-25172*# National Aeronautics and Space Administration. Ames Research Center, Moffett Field, Calif.

TRENDS IN COMPUTATIONAL CAPABILITIES FOR FLUID DYNAMICS

V. L. PETERSON *In* AGARD Transonic Unsteady Aerodyn. and its Aeroelastic Appl. 9 p Jan. 1985 refs Document previously announced as N84-33383

Avail: NTIS HC A14/MF A01 CSCL 20D

Milestones in the development of computational aerodynamics are reviewed together with past, present, and future computer performance (speed and memory) trends. Factors influencing computer performance requirements for both steady and unsteady flow simulations are identified. Estimates of computer speed and memory that are required to calculate both inviscid and viscous, steady and unsteady flows about airfoils, wings, and simple wing body configurations are presented and compared to computer

performance which is either currently available, or is expected to be available before the end of this decade. Finally, estimates of the amounts of computer time that are required to determine flutter boundaries of airfoils and wings at transonic Mach numbers are presented and discussed.

Author

N85-25545# Textron Bell Aerospace Co., Buffalo, N. Y. FINGER MATERIALS FOR AIR CUSHION VEHICLES. VOLUME 1: FLEXIBLE COATINGS FOR FINGER MATERIALS Final Report, Jan. 1978 - Apr. 1981

P. K. CONN, I. C. SNELL, and W. KLEMENS Dec. 1984 131 p (Contract N00600-78-C-0250; F61-541)

(AD-A151438; REPT-7467-927048-VOL-1;

DTNSRDC-85/003-VOL-1) Avail: NTIS HC A07/MF A01 CSCL 11C

Twenty polymer formulations from ten selected gum rubber polymers or polymer blends and fourteen formulations of castable liquid polyurethane polymers were characterized as coatings for the coated fabric that is the type material used to make flexible fingers for air cushion vehicles. The formulations were screened for crack growth and flexural fatigue resistance; the results were compared to results from a natural rubber/cisabutadiene blend control coating. In addition, selected polymers were evaluated with primary and secondary characterization tests and the results compared to results from the control formulation. One polymer also was used to evaluate the use of a reticulated carbon black to improve thermal conductivity. Several polymers had better crack growth resistance and a number had better flexural fatique resistance than the control polymer. A clorinated polyethylene polymer coated on nylon fabric had properties equivalent to the control polymer coated on nylon fabric. Hysteresis tests at different rates of deformation yielded results which suggested that the standard tests may not identify polymers with improved performance on air cushion vehicles. Woven fabric, knit, and mat structures were evaluated as reinforcements for polymer coatings; the knit and mat structures were not as efficient on a strength-to-weight basis as woven fabrics.

N85-25552# Joint Publications Research Service, Arlington, Va.
WEST EUROPE REPORT: SCIENCE AND TECHNOLOGY

18 Apr. 1984 61 p Transl. into ENGLISH from various West

European articles

(JPRS-WST-84-012) Avail: NTIS HC A04/MF A01

This West Europe report presents news articles and reports on many areas of science and technology. Research topics covered include: (1) advanced materials; (2) aerospace, and (3) factory automation.

N85-25553# Joint Publications Research Service, Arlington, Va. MBB USES NEW CFC FORM TOOL FOR TITANIUM ALLOY AIR INTAKE

In its West Europe rept.: Sci. and Technol. (JPRS-WST-84-012) p 1-2 18 Apr. 1984 Transl. into ENGLISH from VDI Nachrichte (Dusseldorf), 2 Mar. 1984 p 20 Avail: NTIS HC A04/MF A01

A method of manufacturing large structural components which is both weight saving and economical in comparison with presently employed processes is described. By superplastic forming in a forming tool made of carbon fiber reinforced carbon (CFC) the development engineers have produced an air intake section out of titanium alloy. The outlet pipe constructed out of the TiAl6V4 alloy has a plasma welded longitudinal seam, has a diameter of 460 mm, a wall thickness of 3.5 mm and a length of 1,500 mm. It is closed at both ends and blown at a temperature of 925 C with argon in a forming tool made of CFC. At this temperature the titanium alloy enters the superplastic state and may be formed with a forming velocity of about 1 percent per minute, with elongations of several hundred percent being easily attained. After the superplastic forming the nominal length of the finished test component amounts to 1,000 mm and comes to over 1,400 mm. An entirely new feature of the immediately successful is the first time use of carbon fiber reinforced carbon (CFC) as a forming material B.W.

N85-25696# Air Force Inst. of Tech., Wright-Patterson AFB, Ohio. School of Engineering.

HIGH FREQUENCY ESTIMATION OF 2-DIMENSIONAL CAVITY SCATTERING M.S. Thesis

R. S. DERING Dec. 1984 50 p

(AD-A151697; AFIT/GE/ENG/84D-24) Avail: NTIS HC A03/MF A01 CSCL 17l

This thesis develops a simple ray tracing approximation for the high frequency scattering from a two-dimensional cavity. Whereas many other cavity scattering algorithms are very time consuming, this method is very swift. The analytical development of the ray tracing approach is performed in great detail, and it is shown how the radar cross section (RCS) depends on the cavity's length and width along with the radar wave's angle of incidence. This explains why the cavity's RCS oscillates as a function of incident angle. The RCS of a two dimensional cavity was measured experimentally, and these results were compared to computer calculations based on the high frequency ray tracing theory. The comparison was favorable in the sense that angular RCS minima and maxima were exactly predicted even though accuracy of the RCS magnitude decreased for incident angles far off-axis. Overall, once this method is extended to three dimensions, the technique shows promise as a fast first approximation of high frequency cavity scattering.

N85-25700# Air Force Inst. of Tech., Wright-Patterson AFB, Ohio. School of Engineering.

THE EFFECTS OF ATMOSPHERIC TURBULENCE ON AN AIR-TO-AIR OPTICAL COMMUNICATION LINK M.S. Thesis
J. N. KANAVOS Dec. 1984 109 p

(AD-A151840; AFIT/GE/ENG/84D-38) Avail: NTIS HC A06/MF A01 CSCL 17B

This thesis presents an analysis of the performance of an air-to-air optical communication link in the presence of atmospheric turbulence. As aircraft travel through the atmosphere, they encounter regions of atmospheric turbulence. While harmless to radio frequency communications, these regions of turbulence can cause both intensity and phase fluctuations within an optical beam, as a result, the communication link bit error rate rises. To evaluate the performance of such a link, a computer simulation was developed. By varying such parameters as the speed of the aircraft, its altitude, and propagation path length, a determination could be made about link performance. The results obtained from the simulation showed that atmospheric turbulence plays a significant role in determining link performance.

N85-25759# National Aerospace Lab., Tokyo (Japan).

AN EXPERIMENTAL STUDY OF AERODYNAMIC DAMPING CHARACTERISTICS OF A COMPRESSOR ANNULAR CASCADE IN HIGH SPEED FLOW AND THE VISUALIZATION OF ANNULAR CASCADE FLOW

H. KOBAYASHI 1984 21 p refs In JAPANESE; ENGLISH summary

(NAL-TR-838; ISSN-0389-4010) Avail: NTIS HC A02/MF A01
To clarify experimentally the characteristics of aerodynam

To clarify experimentally the characteristics of aerodynamic damping of a compressor cascade in high speed flow, which is an important factor of blade oscillatory fatigue, the time-variant aerodynamic pressure acting on the blade surface of harmonically oscillated annular cascade in torsional mode was measured with a Freon gas annular cascade test facility over a range from high subsonic to supersonic and over a wide range of reduced frequencies. Through these data, the variance of cascade aerodynamic stability of inlet flow Mach No. and reduced frequency, and the effects of shock wave movement due to blade oscillation on an unsteady aerodynamic force and on an aerodynamic stability of the cascade were made clear. The visualization of annular cascade flow by the new schlieren system is also described.

Author

N85-25772# Air Force Inst. of Tech., Wright-Patterson AFB, Ohio.

AN EXPLORATORY INVESTIGATION OF SHARP FIN-INDUCED SHOCK WAVE/TURBULENT BOUNDARY LAYER INTERACTIONS AT HIGH SHOCK STRENGTHS M.S. Thesis S. P. GOODWIN Nov. 1984 156 p

(AD-A151571; AD-E500700; AFIT/CI/NR-85-27T) Avail: NTIS HC A08/MF A01 CSCL 20D

For this thesis an experimental investigation of sharp fin-induced shock/boundary layer interactions was carried out at a Mach number of 2.95, unit Reynolds numbers ranging from 1 to 4 million per inch, boundary layer thicknesses of 0.14 and 0.50 inches. and fin angles of attack between 12 and 22 degrees. Surface pressure and surface flow visualization data were collected. Results showed that high shock strength interactions were qualitatively similar to those at low shock strengths. When compared to two-dimensional test results, the present three-dimensional data were seen to have a similar dependence on Reynolds number but a different sort of dependence on shock strength. The data were also seen to possess conical similarity. As was the case at lower shock strengths, the interactions could be scaled using unit Reynolds number, boundary layer thickness, and normal Mach number. The appearance of the feature termed secondary separation was noted to depend on boundary layer thickness. Competing feature and turbulence scales were hypothesized to produce this dependence.

N85-25773# Air Force Inst. of Tech., Wright-Patterson AFB, Ohio. School of Engineering.

INVESTIGATION OF POTENTIAL AND VISCOUS FLOW EFFECTS CONTRIBUTING TO DYNAMIC STALL M.S. Thesis A. J. S. ALLAIRE Sep. 1984 88 p

(AD-A151696; AFIT/GAE/AA/84S-1) Avail: NTIS HC A05/MF A01 CSCL 20D

This thesis explores the problem of dynamic stall, i.e., the stall of an airfoil undergoing pitching motion. General equations of continuity and momentum are developed for a non-inertial and unsteady control volume. They are written in momentum-integral form and the boundary layer on the pitching airfoil is computed using a modified von Karman-Pohlhausen method. The boundary layer edge velocity, velocity gradient and time rate of change of velocities required for the step by step integration of the von Karman-Pohlhausen working equations are obtained from the inviscid solution. The inviscid velocity profile along the surface of the airfoil is obtained by conformal mapping from the velocity profile around a rotating circular cylinder. Complex potential flow theory is used to obtain the velocity around the cylinder. The Kutta condition is continuously maintained at the point mapping to the trailing edge of the airfoil for each time step. This way, the flow is considered steady at each time step, but varies from one time step to the next when the angle of attack is increased.

GRA

N85-25774# Air Force Inst. of Tech., Wright-Patterson AFB, Ohio. School of Engineering.

UNSTEADY NAVIER-STOKES CALCULATIONS IN AN ACCELERATED REFERENCE FRAME M.S. Thesis

T. E. SPEER Dec. 1984 84 p

(AD-A151751; AFIT/GAE/ENY/84D-26) Avail: NTIS HC A05/MF A01 CSCL 20D

The purpose of this project was to develop a numerical method capable of calculating the laminar flow about a two dimensional accelerating body using the incompressible Navier-Stokes equations. This problem arises in the calculation of the dynamic stall of an airfoil and in the calculation of pitching and heaving stability derivatives for an isolated airfoil. It is also a first step toward solving the three dimensional flow about a complete wing undergoing arbitrary motion at high angles of attack, including departure, spin, and post-stall maneuvers. Numerical calculations to date have not been satisfactory. Test cases presented are Stoke's first problem, a circular cylinder translating at a Reynolds number of 20, and a rotating stationary circular cylinder.

N85-25776# Air Force Inst. of Tech., Wright-Patterson AFB, Ohio. School of Engineering.

GASDYNAMIC EVALUATION OF CHOKING CASCADE TURNS M.S. Thesis

D. R. PEREZ Dec. 1984 79 p

(AD-A151854; AFIT/GAE/AA/84D-21) Avail: NTIS HC A05/MF A01 CSCL 20D

Uses for ram air in airborne vehicles are increasing along with the need for sophisticated ducting of the compressed air. Inlets operating supercritically, a normal shock in the subsonic diffuser, and use an aerodynamic grid to control the normal shock position to a region of low total pressure losses are discussed. Turning of the flow requires long radius curves to maintain the total pressure. This study combines the internal shock positioning and flow turning into a flow choking cascade turn with a short radius. Several sets of 90 degree turning sections, for turning compressed air, were selected, designed, and tested gas dynamically. Two of the turn sections were totally subsonic and only turned the air flow. Two other sections turned and choked the flow during supercritical inlet operation. These flow controllers perform the same function as an aerodynamic grid and flow turning vanes used in current internal compressible airflow designs. These tests correlated the suitability of using a water table versus a gas dynamic apparatus for determining the flow control capabilities and pressure recovery of the cascades. The subsonic only turning section gave the best pressure recovery and total pressure distribution along the turning axis, but allowed the supercritical internal shock to move towards large shock/boundary layer interaction. The two shock positioning cascades provided good internal shock control with only slightly lower pressure recovery. Further investigation is needed for the effects of back pressure fluctuations on the flow dynamics. GRA

N85-25777# Air Force Inst. of Tech., Wright-Patterson AFB, Ohio. School of Engineering.

INFLUENCE OF SURFACE ROUGHNESS ON COMPRESSOR BLADES AT HIGH REYNOLDS NUMBER IN A TWO-DIMENSIONAL CASCADE M.S. Thesis

G. P. MOE Dec. 1984 113 p

(AD-A151855; AFIT/GAE/AA/84D-19) Avail: NTIS HC A06/MF A01 CSCL 20D

A cascade test facility has been established which incorporates sidewall boundary layer control, permitting two-dimensional flow investigation over the center span (about 2/3 the width of the blade) of an airfoil in cascade, and an investigation has been conducted to determine the influence of roughness on the airfoil. Two representative compressor profiles, the NACA 64-A905 and 65-A506, with two inch chords and aspect ratios of one were tested at airflow inlet velocities comparable to those axial flow compressors. An Axial Velocity Density Ratio of unity was the criterion used to determine when two-dimensional flow was achieved. Test results indicate that initial small increases of roughness have a much greater effect on blade total pressure loss than do subsequent larger roughness values. A small increase in roughness produces a substantial increase in free stream turbulence with practically no effect on the wake. Further increase in roughness produces a substantial effect on the wake but little effect on the free stream turbulence. Surface roughness is shown to have a much greater influence on blade wake turbulence intensity for the higher camber airfoils tested than for lower camber airfoils. **GRA**

N85-25778# Air Force Wright Aeronautical Labs., Wright-Patterson AFB, Ohio.

FLOW OVER A BICONIC CONFIGURATION WITH AN AFTERBODY COMPRESSION FLAP Final Report, Jan. - Apr. 1984

J. S. SHANG and R. W. MACCORMACK Apr. 1984 49 p (AD-A151882; AFWAL-TR-84-3059) Avail: NTIS HC A03/MF A01 CSCL 20D

Three-dimensional Navier-Stokes solutions were obtained for flow over a biconic configuration with an afterbody compression flap. The simulated flow was achieved for a Mach number of 7.97, a characteristics Reynolds number of 9.23 million and at a

zero degree angle of attack. A comparison study was conducted using the vectorized MacCormack's explicit and implicit numerical schemes. Results from both the explicit and the implicit algorithms correctly yielded the detailed flow field structure and the heat transfer information in comparison with experimental data. However, the implicit numerical procedure exhibited a significant improvement in numerical efficiency over the explicit method. For fine mesh clustering near the solid body surface, necessary to resolve surface shear stress and heat transfer rates, the implicit scheme achieved an order of magnitude reduction in computing time.

N85-25784# Advisory Group for Aerospace Research and Development, Neuilly-Sur-Seine (France).

THREE-DIMENSIONAL BOUNDARY LAYERS

Loughton, England Feb. 1985 118 p refs Proc. of the Round Table Discussion on 3D Boundary Layers, Brussels, 24 May 1984

(AĞARD-R-719; ISBN-92-835-1491-2; AD-A153279) Avail: NTIS HC A06/MFA01

Progress in understanding three dimensional boundary layers is reported and guidance for future work in this field is provided. Turbulence modelling, which is unsatisfactory in 2-D flows, is even less suitable for three-dimensional boundary layers. More sophisticated models do not appear to work better in many cases than simple ones. The situation is even less satisfactory for separated flows where the validity of certain computations is in question. Lack of accurate, extensive data hampers efforts to comprehend important flow mechanisms and validate computational results. The paucity of high-quality experimental data is remarkable.

N85-25787# National Aerospace Lab., Amsterdam (Netherlands).

THREE-DIMENSIONAL BOUNDARY LAYER RESEARCH AT

B. VANDENBERG In AGARD Three-Dimensional Boundary Layers 17 p Feb. 1985 refs Avail: NTIS HC A06/MF A01

The experimental and theoretical research work on three-dimensional boundary layers, carried out at NLR between 1970 and 1984, or presently under development is reviewed. The development of a practical calculation method and its extension to compressible laminar and turbulent boundary layers on developable as well as nondevelopable surfaces is discussed. The main features of the improved method are: (1) an arbitrary non-orthogonal curvi-linear surface coordinate system can be chosen by the user; (2) the organization of the calculation method was designed with the emphasis on the users-oriented properties; (3) an efficient finite-difference method is employed for the whole boundary layer, including the wall layer, and (4) an algebraic eddy viscosity turbulence model is used, because the model is simple, while for boundary layer flows, no other current turbulence models do a significantly better job.

N85-25788# London Univ. (England). Dept. of Aeronautical Engineering.

BRIEF REVIEW OF CURRENT WORK IN THE UK ON THREE DIMENSIONAL BOUNDARY LAYERS

A. D. YOUNG *In* AGARD Three-Dimensional Boundary Layers 17 p Feb. 1985 refs

Avail: NTIS HC A06/MF A01

Work in progress in industry, the universities and the R.A.E is summarized. Areas of study include theoretical work on laminar boundary layers (flow round obstacles, outside streamwise corners, internal flows in turbo-machinery), transition effects on bodies at large angles of incidence associated with cross flow and leading edge contamination, experimental and theoretical work on turbulent boundary layers (swept wings with and without separation, curvature and cross flow, blunt trailing edges, wakes with large cross flow, flow outside streamwise corners, integral and finite difference prediction methods both direct and inverse). It is increasingly appreciated that more work is needed on the fundamental effects of cross flow on the dynamics of turbulence.

N85-25792*# General Electric Co., Schenectady, N. Y. Corporate Research and Development.

ADVANCED SMOKE METER DEVELOPMENT SURVEY AND ANALYSIS Final Report

R. W. PITZ, C. M. PENNEY, C. M. STANFORTH, and W. M. SHAFFERNOCKER Nov. 1984 59 p refs (Contract NAS3-23532)

(NASA-CR-168287; NÁS 1.26:168287) Avail: NTIS HC A04/MF A01 CSCL 14B

Ideal smoke meter characteristics are determined to provide a basis for evaluation of candidate systems. Five promising techniques are analyzed in detail to evaluate compilance with the practical smoke meter requirements. Four of the smoke measurement concepts are optical methods: Modulated Transmission (MODTRAN), Cross Beam Absorption Counter (CBAC), Laser Induced Incandescence (LIN), and Photoacoustic Spectroscopy (PAS). A rapid response filter instrument called a Taper Element Oscillating Microbalance (TEOM) is also evaluated. For each technique, the theoretical principles are described, the expected performance is determined, and the advantages and disadvantages are discussed The expected performance is evaluated against each of the smoke meter specifications, and the key questions for further study are given. The most promising smoke meter technique analyzed was MODTRAN, which is a variation on a direct transmission measurement. The soot-laden gas is passed through a transmission cell, and the gas pressure is modulated by a speaker.

N85-25794*# National Aeronautics and Space Administration. Lewis Research Center, Cleveland, Ohio.

TRANSIENT TECHNIQUE FOR MEASURING HEAT TRANSFER COEFFICIENTS ON STATOR AIRFOILS IN A JET ENGINE ENVIRONMENT

H. J. GLADDEN and M. P. PROCTOR 1985 17 p refs Proposed for presentation at the 21st Joint Propulsion Conf., Monterey, Calif., 8-10 Jul. 1985; sponsored by AIAA, SAE and ASMF

(NASA-TM-87005; E-2501; NAS 1.15:87005) Avail: NTIS HC A02/MF A01 CSCL 14B

A transient technique was used to measure heat transfer coefficients on stator airfoils in a high-temperature annular cascade at real engine conditions. The transient response of thin film thermocouples on the airfoil surface to step changes in the gas stream temperature was used to determine these coefficients. In addition, gardon gages and paired thermocouples were also utilized to measure heat flux on the airfoil pressure surface at steady state conditions. The tests were conducted at exit gas stream Reynolds numbers of one-half to 1.9 million based on true chord. The results from the transient technique show good comparison with the steady-state results in both trend and magnitude. In addition, comparison is made with the STAN5 boundary layer code and shows good comparison with the trends. However, the magnitude of the experimental data is consistently higher than the analysis. Author

N85-25795*# Alabama Univ., Huntsville.
SUPERCONDUCTING GYROSCOPE RESEARCH Final Report
J. B. HENDRICKS and G. R. KARR Feb. 1985 203 p refs
(Contract NAS8-29316)

(NASA-CR-171406; NAS 1.26:171406) Avail: NTIS HC A10/MF A01 CSCL 14B

Four basic areas of research and development of superconducting gyroscopes are studied. Chapter 1 studies the analysis of a SQUID readout for a superconducting gyroscope. Chapter 2 studies the dependence of spin-up torque on channel and gas properties. Chapter 3 studies the theory of super fluid plug operation. And chapter 4 studies the gyro rotor and housing manufacture.

N85-25801# Advisory Group for Aerospace Research and Development, Neuilly-Sur-Seine (France).

TRAJECTORY MEASUREMENTS FOR TAKE-OFF AND LANDING TESTS AND OTHER SHORT-RANGE APPLICATIONS, VOLUME 16

P. DAGUT (Centre d'Essais en Vol, Bretigny-sur-Orge, France), H. RIEBEEK (Fokker B.V., Amsterdam), and A. POOL, ed. (National Aerospace Lab., Amsterdam) Jan. 1985 86 p refs 16 Vol. (AGARD-AG-160-VOL-16; AGARDOGRAPH-160; ISBN-92-835-1487-4) Avail: NTIS HC A05/MF A01

A review of the methods that are used for short-range trajectory measurements is presented. This report also reviews the instrumentation requirements of the applications: take-off and landing performance measurement, autoland performance measurement, noise measurement and flight inspection of radio beacons. Optical methods (including lasers), methods using radio or radar and methods using inertial sensing are discussed. B.W.

N85-25875*# Aeronautical Systems Div., Wright-Patterson AFB, Ohio. Nuclear Survivability Group.

AUTOMATIC DYNAMIC AIRCRAFT MODELER (ADAM) FOR THE COMPUTER PROGRAM NASTRAN

H. GRIFFIS In NASA, Washington 13th NASTRAN Users Colloq. p 188-198 May 1985 refs

Avail: NTIS HC A20/MF A01; also available from COSMIC, Athens, Ga. CSCL 20K

Large general purpose finite element programs require users to develop large quantities of input data. General purpose pre-processors are used to decrease the effort required to develop structural models. Further reduction of effort can be achieved by specific application pre-processors. Automatic Dynamic Aircraft Modeler (ADAM) is one such application specific pre-processor. General purpose pre-processors use points, lines and surfaces to describe geometric shapes. Specifying that ADAM is used only for aircraft structures allows generic structural sections, wing boxes and bodies, to be pre-defined. Hence with only gross dimensions, thicknesses, material properties and pre-defined boundary conditions a complete model of an aircraft can be created.

Author

N85-25883*# Gates Learjet Corp., Wichita, Kans.
LEARJET MODEL 55 WING ANALYSIS WITH LANDING
LOADS

R. R. BOROUGHS In NASA, Washington 13th NASTRAN Users Colloq. p 320-346 May 1985 refs

Avail: NTIS HC A20/MF A01; also available from COSMIC, Athens, Ga. CSCL 20K

The NASTRAN analysis was used to determine the impact of new landing loads on the Leariet Model 55 wing. These new landing loads were the result of a performance improvement effort to increase the landing weight of the aircraft to 18,000 lbs. from 17,000 lbs. and extend the life of the tires and brakes by incorporating larger tires and heavy duty brakes. Landing loads for the original 17,000 lb. airplane landing configuration were applied to the full airplane NASTRAN model. The analytical results were correlated with the strain gage data from the original landing load static tests. The landing loads for the 18,000 lb. airplane were applied to the full airplane NASTRAN model, and a comparison was made with the original Model 55 data. The results of this comparison enable Learjet to determine the difference in stress distribution in the wing due to these two different sets of landing loads. E.A.K.

N85-25885*# Lockheed-Georgia Co., Marietta.

THE STRUCTURAL FINITE ELEMENT MODEL OF THE C-5A

G. W. MCCLELLAN /n NASA, Washington 13th NASTRAN

Lisers Coll. p. 364-376 May 1985

Users Coll., p 364-376 May 1985 Avail: NTIS HC A20/MF A01; also available from COSMIC, Athens, Ga. CSCL 20K

A substructured NASTRAN model of the C-5A was analyzed for several different load conditions. The size of the model and the number of load cases used presented special problems in computer file and space management. This resulted in revisions

to the in-house NASTRAN code. Despite the problems encountered the analyses were completed with excellent results. E.A.K.

N85-25894*# Akron Univ., Ohio. Dept. of Civil Engineering.
ON THERMOMECHANICAL TESTING IN SUPPORT OF
CONSTITUTIVE EQUATION DEVELOPMENT FOR HIGH
TEMPERATURE ALLOYS Final Report

D. N. ROBINSON May 1985 32 p refs (Contract NAG3-379)

(NASA-CR-174879; NAS 1.26:174879) Avail: NTIS HC A03/MF A01 CSCL 11F

Three major categories of testing are identified that are necessary to provide support for the development of constitutive equations for high temperature alloys. These are exploratory, charactrization and verification tests. Each category is addressed and specific examples of each are given. An extensive, but not exhaustive, set of references is provided concerning pertinent experimental results and their relationships to theoretical development. This guide to formulating a meaningful testing effort in support of consitutive equation development can also aid in defining the necessary testing equipment and instrumentation for the establishment of a deformation and structures testing laboratory.

N85-25895*# National Aeronautics and Space Administration. Langley Research Center, Hampton, Va.

STRUCTURES AND DYNAMICS DIVISION RESEARCH AND TECHNOLOGY PLANS FOR FY 1985 AND ACCOMPLISHMENTS FOR FY 1984

K. S. BALES Apr. 1985 102 p

(NASA-TM-86417; NAS 1.15:86417) Avail: NTIS HC A06/MF A01 CSCL 20K

The objectives, FY 1985 plans, approach, and FY 1985 milestones for the Structures and Dynamics Division's research programs are presented. The FY 1984 accomplishments are presented where applicable. This information is useful in program coordination with other government organizations in areas of mutual interest.

E.A.K.

N85-25899# Aeronautical Research Labs., Melbourne (Australia). Structures Div.

TENSILE AND FRACTURE TOUGHNESS PROPERTIES OF MIRAGE III SPARS

W. F. LUPSON and J. Y. MANN Apr. 1984 17 p refs (AR-003-019; ARL-STRUC-TM-376) Avail: NTIS HC A02/MF A01

Tensile and fracture toughness tests were conducted on specimens manufactured from the flange portions of the main spare of seven Mirage 3 wings. These have provided specific information relating to the mechanical properties of this component at locations close to where fatigue cracking occurred in service.

Author

N85-25907# Air Force Inst. of Tech., Wright-Patterson AFB, Ohio. School of Engineering.

CRACK CLOSURE CHARACTERISTICS CONSIDERING CENTER CRACKED AND COMPACT TENSION SPECIMENS M.S. Thesis C. L. HENKEL Dec. 1984 112 p

(AD-A151702; AFIT/GAE/AA/84D-9) Avail: NTIS HC A06/MF A01 CSCL 20K

Due to growing use of expensive, high performance gas turbine engines in the United States Air Force, there is no need for improved failure prediction methods for critical high temperature engine components. This thesis expands current research in the area of high temperature, low cycle fatigue of IN-100 at 1350 F. IN-100 is a superplastically forged, nickel-based superalloy used in F-100 engine turbine disks. This thesis describes an in-house 2-D, finite element program named VISCO which employs the Bodner-Partom Constitutive equation to accurately model the principal features of completely reversed cyclic loading. VISCO is used to compare the effects on material behavior by considering a 2.5 Hz compact tension specimen, and a 2.5 Hz center cracked specimen subjected to

fully reversed cyclic loading with a stress intensity factor of 35 and 45 ksi/sq in. The comparisons point out that the findings of Linear Elastic Mechanics must be modified under conditions of high temperature viscoplasticity.

N85-25911# Sandia Labs., Albuquerque, N. Mex.
NASTRAN-BASED SOFTWARE FOR THE STRUCTURAL
DYNAMIC ANALYSIS OF VERTICAL AND HORIZONTAL AXIS
WIND TURBINES

D. W. LOBITZ 1984 17 p refs (DE85-001712; SAND-84-0547C; CONF-841071-1) Avail: NTIS HC A02/MF A01

Throughout the vertical axis wind turbine program at Sandia, a significant effort has gone into developing finite element tools for predicting structural dynamic rotor response. Instead of creating new finite element packages, appropriate modifications to the NASTRAN code were made for the development of these tools. With this approach duplication of such things as input and output coding, finite element processors, and solution algorithms is avoided. Although some IMAP programming is required, most of the changes are effected through the use of NASTRAN a direct matrix input option. These matrix alterations are necessary to model a structure moving in a rotating frame. To date, tools which predict natural frequencies and mode shapes, and the forced vibration frequency response of the rotating turbine have been developed. More recently, for horizontal axis rotors, a capability has been created for computing transient behavior as the rotor turns in the wind. In this case, a solution procedure external to NASTRAN had to be employed in order to correctly attach the rotor hub. which moves in the rotating frame, to the lower which is modelled in a fixed frame. In all cases, these tools were compared with experimental data collected from various wind turbines and, for each, very satisfactory agreement was achieved.

N85-26616# Tokyo Univ. (Japan). Inst. of Space and Astronautical Sciences.

SOME NUMERICAL ANALYSES OF FLOWS WITH SEPARATION

K. KUWAHARA In National Aerospace Lab. Proc. of the NAL Symp. on Aircraft Computational Aerodyn. p 37-42 1983 refs In JAPANESE; ENGLISH summary

Avail: NTIS HC A10/MF A01

Computational study of high Reynolds number flow with large separation is the most important problem now in computational aerodynamics. Some examples of recent results of studies of such flows are presented. The methods used are finite-difference methods and vortex methods. The first example is that of an incompressible flow past two cylinders computed by the finite-difference method based on a stream function-vorticity formulation of the Navier-Stokes equations. It is pointed out that special care must be taken to determine the boundary values of the stream function on the bodies when using this method. The second example is that of an incompressible flow past a circular cylinder at a critical Reynolds number computed by the MAC method using an improved upwind difference. The sharp drag reduction is first captured numerically by this computation. Third is an example of the simplest version of the new vortex methods without conformal mapping, which enables us to compute incompressible flows with large separation very easily and economically. The last example is of a transonic flow past an oscillating airfoil computed by the Beam-Warming scheme.

N85-26629# Kawasaki Heavy Industries, Ltd., Akashi (Japan). THE ROLE OF COMPUTATIONAL FLUID DYNAMICS IN AERONAUTICAL ENGINEERING

J. OKUMURA, T. JYONOUCHI, and K. SAWADA *In* National Aerospace Lab. Proc. of the NAL Symp. on Aircraft Computational Aerodyn. p 169-186 1983 refs In JAPANESE; ENGLISH summary

Avail: NTIS HC A10/MF A01

Some of the available methods in actual design and the trend in computational fluid dynamics (CFD) are presented. Inviscid linear flow, the panel method and the vortex lattice method are the only

Avail: NTIS HC A13/MF A01

methods for analyzing arbitrary practical configurations and are the most useful engineering tools available. Although these approach a relatively mature level, the improvement required for these methods are: (1) capability of treating more complicated realistic geometries: (2) development of the resources needed to supply the error-free input data; and (3) extension to the free boundary problem such as leading-edge vortex. The inviscid nonlinear flow, the vigorous advance of CFD, especially in the transonic regime, had a strong impact on changing the previous semiempirical design methods to more rational ones and it has shortened the design time and reduced costs. The most promising available codes, which analyze wing-body combinations, are expected to provide the new technological capability of interpreting the various useful design rules. The separated viscous flow, the calculations of Reynold's averaged equations are expected to become effective design tools for evaluating off-design features. It leads to the elimination of oversized margins in design. The three groups of numerical methods are expected to make progress more or less in parallel with each other.

N85-26642# Naval Air Systems Command, Washington, D. C. DESIGN ADEQUACY: AN EFFECTIVENESS FACTOR
A. R. HABAYEB In AGARD Cost Effective and Affordable Guidance and Control Systems 16 p Feb. 1985 refs

The concept of system effectiveness is reviewed and examined from the perspective of weapon systems consisting of launch platforms, targeting avionics, weapons, and targets. The application of system effectiveness to hardware systems is based on three effectiveness factors: (1) reliability (dependability), (2) readiness (availability); and (3) design adequacy (capability). Design adequacy is a measure of how well a system performs its functions. It is the most desired factor in the definintion, design, and early stages of system development. A design adequacy quantification methodology is presented and the relationship between design limitation and adequacy is discussed. The design adequacy methodology is based on the measures of adequacy, system parameters, subsystem parameters and the employment phases of the system. In a weapon system context, the performance parameters of a guidance and control subsystem, are interdependent with the parameters of the remaining subsystems. The paper deals with three employment phases of a weapon system. The three phases are: (1) prelaunch phase; (2) free flight phase; and (3) end-game phase. Examples based on air-to-air missiles are given to illustrate these relationships and concepts.

N85-26660# Technische Univ., Brunswick (West Germany).
THE USE OF PRESSURE SENSING TAPS ON THE AIRCRAFT
WING AS SENSOR FOR FLIGHT CONTROL SYSTEMS
D. BRUNNER In AGARD Cost Effective and Affordable Guidance
and Control Systems 8 p Feb. 1985 refs
Avail: NTIS HC A13/MF A01

For the low speed operation of aircraft, during STOL-take off or STOL-landing and for windshear situations a precise measurement of the state of the aerodynamic flow is required. Normally the dynamic pressure is used to assess the state of flow, thus defining the stall margin in terms of a speed factor. However, flying at higher lift coefficients, a precise maintainence of a given lift coefficient by controlling the speed is no longer feasible. Instead, controlling the angle of attack or controlling the lift coefficient directly should be used. Some methods for the measurement and the control of the state of the aerodynamical flow including wing tap pressure measurements are discussed. Wind tunnel results are presented, that show the pressure distribution of a slotted STOL-wing and the typical relationship between the tap pressure, angle of attack and flap angle. Wing tape pressure measurements taken with the STOL-aircraft Do 28 aircraft are then discussed showing the feasibility of the method described to sense the state of flow.

N85-27027# General Dynamics/Fort Worth, Tex.

INITIAL QUALITY OF ADVANCED JOINING CONCEPTS Final Report, Jun. 1980 - Dec. 1983

W. R. GARVER, D. Y. LEE, and K. M. KOEPSEL Wright-Patterson AFB, Ohio AFWAL 12 Dec. 1984 188 p (Contract F33615-80-C-3226)

(AD-A152241; AFWAL-TR-84-3066) Avail: NTIS HC A09/MF A01 CSCL 11A

This initial fatigue quality of three types of aircraft construction studied. The three types included mechanically-fastened joints, adhesively-bonded joints, and monolithic aluminum castings. The objectives are to obtain data for setting initial flaw assumptions for U.S. Air Force damage tolerance specifications, and to develop a method for comparing the relative merit of competing structural concepts. Two hundred test elements representing these joining concepts were prepared and tested under realistic spectrum load histories. Nondestructive inspections were performed on all specimens, but no correlation to crack growth performance was found. Crack growth data were obtained by fractographic examination and analyzed using the equivalent initial flaw size (EIFS) concept. Statistical distributions, representing the variation in EIFS and in crack growth rate, were obtained. Adhesively-bonded structure was found to give the best overall combination of benefits. The scatter in crack growth was highest in castings, which limits reliability at high stresses. An improved methodology was developed for comparing structural performance and efficiency. The methods include consideration of initial material and manufacturing quality, and can be used to quantify reliability at any confidence level and service time. GRA

N85-27062# Joint Publications Research Service, Arlington, Va. AERODYNAMIC FORCES DEVELOPING IN CHANNELS BETWEEN VASES IN TURBINE DRIVE WHEELS Abstract Only In its USSR Rept.: Eng. and Equipment (JPRS-UEQ-84-006) p 55 6 Aug. 1985 Transl. into ENGLISH from Izv. Vyssh. Ucheb. Zaved., Energetika (Minsk, USSR), no. 9, Sep. 1983 p 79-83

Avail: NTIS HC A05/MF A01

B.W.

The steady flow of an ideal gas in a field of centrifugal forces is considered. A jet theory is used in which the mean absolute velocity of gas flow is determined by a quadratic equation. It is assumed that the angles between the tangential and curved paths are piecewise constant. Solution of the equation of continuity and an Euler system of equations of motion, as well as kinematic and thermodynamic equations for turbine machines, is used to develop the method for determining the aerodynamic forces arising in the channels between the vanes of the drive wheels of the turbine.

Author

N85-27114# Air Force Inst. of Tech., Wright-Patterson AFB, Ohio.

SURVEY OF NARROW BAND VOCODER TECHNOLOGY M.S. Thesis

W. B. MCMINN, JR. Dec. 1984 177 p (AD-A151919; AFIT/CI/NR-85-24T) Avail: NTIS HC A09/MF A01 CSCL 17B

The USAF has a need to identify a vocoder to insert into a Low Probability of Intercept (LPI) communications system. It should be small, lightweight, low power, capable of operating in many types of aircraft, and capable of processing intelligible, natural sounding speech at 400 to 600 bits/seconds. Two separate units are needed: one to be used in a near-term brassboard test system and one to be used in a far-term production system. Weighted characteristic values are combined through a mapping and summing procedure to form a Figure of Merit for each system. Using these characteristic values, primary vocoder candidates have been identified and are discussed in this paper.

Author (GRA)

N85-27115# Air Force Inst. of Tech., Wright-Patterson AFB, Ohio. School of Engineering.

AN EMPIRICAL SELF-PROTECTION CHAFF MODEL M.S. Thesis

R. J. ROHRS Dec. 1984 73 p

(AD-A151928) Avail: NTIS HC A04/MF A01 CSCL 17F

The purpose of this study was to develop a computer model to calculate the probability of attaining breaklock in an aircraft-chaff-tracking radar encounter. Although some of the assumptions made may seem to oversimplify the model, these were necessary to create the simple, quick running simulation that was desired. This thesis produced a simulation capable of charting the effectiveness of chaff used in the self-protective mode. Simulation results can be used to determine which type/design of chaff/chaff canister will produce a greater probability of breaklock for a given scenario. The radar included in this simulation is a Scan with Compensation tracking radar. Variable parameters include pulse width, beamwidth, pulse repetition frequency, and operation frequency. An ideal MTI filter is incorporated into the model to negate the effect of MTI blind speeds. Results of several simulation runs illustrate the effects of varying chatt radar cross section and aircraft velocity on the probability of attaining breaklock. Although aircraft maneuvers are not included in the simulation, conclusions as to how the probability of breaklock is affected can be made by varying the velocity vector.

N85-27119# Air Force Inst. of Tech., Wright-Patterson AFB, Ohio. School of Engineering.

EVALUATING SYNTACTIC CONSTRAINTS TO SPEECH RECOGNITION IN A FIGHTER AIRCRAFT ENVIRONMENT M.S. Thesis

D. B. STOCKTON Dec. 1984 292 p (AD-A152117; AD-E401303; AFIT/GE/ENG/84D-64) Avail: NTIS HC A13/MF A01 CSCL 05G

A flexible software system has been developed to test the effects of adding syntactic knowledge to an isolated speech phoneme-based word recognizer. Words from seventy-word fighter plane vocabulary, spoken by five pilots at four different levels of background noise, are automatically concatenated into commands randomly chosen from a set of over seven trillion. These commands are then recognized using an existing word recognizer together with grammars of differing specificity. Results are compiled automatically. The system is flexible in that system components such as the command generator, parser, grammar, or word recognizer can be interchanged with very little software modification. Preliminary testing demonstrated that, although the modified word recognizer exhibited very poor performance, the use of more specific grammars enhanced recognition accuracy, sometimes drastically. Author (GRA)

N85-27148# Naval Postgraduate School, Monterey, Calif. PULSEWIDTH MODULATED SPEED CONTROL OF BRUSHLESS DC MOTORS M.S. Thesis

A. A. ASKINAS Sep. 1984 67 p

(AD-A151966) Avail: NTIS HC A04/MF A01 CSCL 10B

Until recently, few alternatives existed for the use of hydraulic and pneumatic actuators in primary flight control applications. With the advent of the samarium-cobalt permanent magnet brushless DC motor, consideration must now be given to the utilization of an electromechanical actuator in missiles which require significant maneuvering capability and hence, greater torques. This thesis investigates the theory and techniques of pulse width modulator speed control of brushless DC motors. After describing basic pulse width modulation (PWM) concepts, two constant velocity control schemes are presented: current feedback and a limit cycle scheme. By calculating the motor form factor (a figure of merit for power losses in the switching transistors which comprise the PWM network), the relative worth of each scheme is then evaluated. An in depth study is conducted of the limit cycle approach, with an emphasis on the power loss reductions obtained through the reduction of the velocity limit settings. Author (GRA) N85-27167*# National Aeronautics and Space Administration. Ames Research Center, Moffett Field, Calif.

OBSERVATIONS, THEORETICAL IDEAS AND MODELING OF TURBULENT FLOWS: PAST, PRESENT AND FUTURE
G. T. CHAPMAN and M. TOBAK May 1985 41 p refs

(NASA-TM-86679; REPT-85072; NAS 1.15:86679) Avail: NTIS HC A03/MF A01 CSCL 20D

Turbulence was analyzed in a historical context featuring the interactions between observations, theoretical ideas, and modeling within three successive movements. These are identified as predominantly statistical, structural and deterministic. The statistical movement is criticized for its failure to deal with the structural elements observed in turbulent flows. The structural movement is criticized for its failure to embody observed structural elements within a formal theory. The deterministic movement is described as having the potential of overcoming these deficiencies by allowing structural elements to exhibit chaotic behavior that is nevertheless embodied within a theory. Four major ideas of this movement are described: bifurcation theory, strange attractors, fractals, and the renormalization group. A framework for the future study of turbulent flows is proposed, based on the premises of the deterministic movement.

N85-27177# Rutgers - The State Univ., New Brunswick, N. J. THEORETICAL INVESTIGATION OF THREE-DIMENSIONAL SHOCK WAVE TURBULENT BOUNDARY LAYER INTERACTIONS. PART 3 Annual Report, 1 Oct. 1983 - 30 Sep. 1984

D. D. KNIGHT 12 Dec. 1984 52 p (Contract AF-AFOSR-0040-82)

The focus of the research effort is the understanding of three-dimensional shock wave-turbulent boundary layer interactions. The approach uses the full mean compressible Navier-Stokes equations with turbulence incorporated through the algebraic turbulent eddy viscosity model of Baldwin and Lomax. This year's principle accomplishments are: (1) the Baldwin-Lomax model was evaluated for a series of non-separated two-dimensional turbulent boundary layers; (2) the 3-D Navier-Stokes codes was rewritten innto CYBER 200 FORTRAN; (3) the computed results for the 3-D sharp fin alpha sub g=10 deg were compared with the results of a separate calculation by C. Horstmann using the k-epsilon turbulence model, and the experimental data of McClure and Dolling; and (4) the 3-D sharp fin at alpha sub g=20 deg was computed, and the results compared with the available experimental data. The examination of the flowfield structure of the 3-D sharp fin at alphaa sub g=20 deg was initiated. GRA

N85-27218 Virginia Polytechnic Inst. and State Univ., Blacksburg.

AN ANALYTICAL INVESTIGATION OF DYNAMIC COUPLING IN NONLINEAR, GEARED ROTOR SYSTEMS Ph.D. Thesis
J. W. DAVID 1984 170 p

Avail: Univ. Microfilms Order No. DA8500906

The topic of dynamic response of geared rotor systems is addressed. In particular, the effects of second-order coupling terms (dynamic coupling) in the disk equations of motion on the predicted response of geared rotor systems are investigated. The equations of motion for a rigid disk attached to a rotating shaft are derived. qualitative analysis of these equations shows that the dynamic-coupling terms, neglected in most conventional rotor analyses, are important in geared systems. The harmonic-balance technique is shown to provide good approximate solutions to these types of nonlinear differential equations even with large nonlinearities. Two test problems having large nonlinearities are solved by the harmonic-balance technique. The results compare well with numerical solutions. The harmonic-balance technique was used to develop a nonlinear transfer matrix modeling technique which provides a route to a generalized geared-rotor modeling technique. Finally, a transfer matrix model of a trial geared system is developed to show that the inclusion of dynamic coupling produces significant changes in the predicted response.

Dissert. Abstr.

N85-27228*# National Aeronautics and Space Administration. Lewis Research Center, Cleveland, Ohio.

FATIGUE LIFE ANALYSIS OF A TURBOPROP REDUCTION GEARBOX

D. G. LEWICKI (Army Research and Technology Lab., Cleveland, Ohio), J. D. BLACK (Detroit Diesel Allison, Indianapolis, Ind.), M. SAVAGE (Akron Univ.), and J. J. COY (Army Research and Technology Lab., Cleveland, Ohio) 1985 25 p refs Prepared for presentation at the Design Tech. Conf., Cincinnati, 11-13 Sep. 1985; sponsored by ASME

(NASA-TM-87014; E-2559; NAS 1.15:87014;

ÙSAAVSCOM-TR-84-C-4) Avail: NTIS HC A02/MF A01 CSCL

A fatigue life analysis of the Allison T56/501 turboprop reduction gearbox was developed. The life and reliability of the gearbox was based on the lives and reliabilities of the main power train bearings and gears. The bearing and gear lives were determined using the Lundberg-Palmgren theory and a mission profile. The five planet bearing set had the shortest calculated life among the various gearbox components, which agreed with field experience where the planet bearing had the greatest incidences of failure. The analytical predictions of relative lives among the various bearings were in reasonable agreement with field experience. The predicted gearbox life was in excellent agreement with field data when the material life adjustment factors alone were used. The gearbox had a lower predicted life in comparison with field data when no life adjustment factors were used or when lubrication life adjustment factors were used either alone or in combination with the material factors. Author

N85-27237# Centre d'Essais Aeronautique Toulouse (France). Groupe de Travail Fiabilite.

GUIDE FOR THE EXECUTION OF RELIABILITY TESTS IN THE LABORATORY [GUIDE POUR LA REALISATION D'ESSAIS DE FIABILITE EN LABORATOIRE]

10 Oct. 1984 208 p refs In FRENCH Sponsored by Delegation Generale pour l'Armement

Avail: NTIS HC A10/MF A01

The guide includes reliability mathematics, reliability test planning, administration aspects, experimental design, estimation of reliability parameters, report content and information storage and retrieval.

Author (ESA)

N85-27238# Centre National d'Etudes Spatiales, Toulouse (France).

CHARACTERIZATION OF SOLDERLESS MINIWRAPPING CONNECTIONS [ETUDE DE CARACTERISATION DE LA TECHNIQUE DE LIAISON PAR CONNEXIONS ENROULEES MINIATURES]

S. CLEMENT and F. DEBENTZMANN 1984 93 p in FRENCH; ENGLISH summary

(CNES-NT-112) Avail: NTIS HC A05/MF A01

Miniature wrapping connections for aerospace application, including tools and operation techniques, connectors, wire characteristics, applicable quality tests, and reliability were studied. It is concluded that the technique is very reliable and the utilization in the aerospace industry is recommended.

Author (ESA)

N85-27257*# Virginia Polytechnic Inst. and State Univ., Blacksburg. Dept. of Aerospace and Ocean Engineering.

DEVELOPMENT AND APPLICATION OF OPTIMUM SENSITIVITY ANALYSIS OF STRUCTURES Semiannual Progress Report, Aug. - Dec. 1984

J. F. M. BARTHELEMY and W. L. HALLAUER, JR. 1984 6 p refs

(Contract NAG1-145)

(NASA-CR-175857; NAS 1.26:175857) Avail: NTIS HC A02/MF A01 CSCL 20K

The research focused on developing an algorithm applying optimum sensitivity analysis for multilevel optimization. The

research efforts have been devoted to assisting NASA Langley's Interdisciplinary Research Office (IRO) in the development of a mature methodology for a multilevel approach to the design of complex (large and multidisciplinary) engineering systems. An effort was undertaken to identify promising multilevel optimization algorithms. In the current reporting period, the computer program generating baseline single level solutions was completed and tested out.

N85-27276# Technical Research Centre of Finland, Espoo. Lab. of Structural Engineering.

DYNAMIC AND AEROELASTIC ACTION OF GUY CABLES Ph.D. Thesis

T. KAERNAE May 1984 94 p refs Sponsored by Broadcasting Company, Technical Research Centre of Finland, Finnish Foundation of Technology, Deutsche Akademischer Austauschdienst and Eemil Aaltonen Foundation

(VTT-18; ISBN-951-38-2005-X; ISSN-0358-5069) Avail: NTIS HC A05/MF A01

A complete mathematical model and simplified spring-mass model for linear three-dimensional dynamic analysis of guyed masts with the frequency response method and a substructure technique where frequency dependent springs and dashpots are substituted for the guys were derived. Examples of the dynamic and aeroelastic behavior of guys are computed in terms of complex dynamic stiffness. The crossover behavior of the natural frequencies is shown to exert significant effects on guy action. The dynamic sensitivity of a guy can be assessed using a single stiffness parameter which depends on gravity and wind load. The results show that the direction and intensity of the mean wind force have a marked influence on the dynamic behavior of light guys. The effects of icing on the aerodynamic stability of guys is discussed.

13

GEOSCIENCES

Includes geosciences (general); earth resources; energy production and conversion; environment pollution; geophysics; meteorology and climatology; and oceanography.

A85-33579

HYGIENIC EVALUATION OF NOISE IN LIVING QUARTERS NEAR AN AIRPORT [GIGIENICHESKAIA OTSENKA SHUMA V ZHILYKH POMESHCHENIIAKH, NAKHODIASHCHIKHSIA VBLIZI AERODROMA]

O. P. LOMOV and E. V. TATARINOVA Voenno-Meditsinskii Zhurnal (ISSN 0026-9050), March 1985, p. 45, 46. In Russian.

A85-35957#

THE HISTORY AND EVOLUTION OF AERONAUTICAL METEOROLOGY [HISTOIRE DE LA METEOROLOGIE AERONAUTIQUE ET DE SON EVOLUTION]

M. REDDAN (Compagnie Nationale Air France, Paris, France) La Meteorologie (ISSN 0026-1181), Feb. 1985, p. 11-17. In French.

The importance of developing aeronautical meteorological prediction techniques became evident as soon as the first aircraft were flown at the beginning of the 20th century. By 1919, thirty countries had formed an organization to standardize navigation practices and share meteorological data regarding 24 hr forecasts, particularly on flight routes. Meteorological stations became a feature of every major airport. Early instrumentation consisted of pluviometers, barometers, thermometers, anemometers and the human eye. Data were communicated by telephone, telegraph, radio and, occasionally, messenger pigeons. Balloon borne radiosondes entered development after 1927, about the same time that surface observations were collected daily from a hundred vessels at sea. Data sharing between the U.S. and Europe became a practice just prior to routine transatlantic passenger flights in

the later 1930s. Pilots flying the routes also reported observations at flight altitudes. Attempts at 5-6 day forecasts were made as an aid to the Normandy landing. Weather data and reporting, as well as worldwide grid of stations, have become standardized since the Chicago Convention of 1944 and the subsequent formation of the WMO. The most significant improvements since then, and still being upgraded, are meteorological radar, computerized assimilation and analyses of data, and automated zonal weather map generation.

M.S.K.

N85-25957# New South Wales Univ., Kensington (Australia).
A STUDY OF THE METHODS FOR EVALUATING THE NOISE
IMPACT OF A PROPOSED AIRPORT ON A COMMUNITY M.S.
Thesis. Abstract Only

P. J. GRIFFITHS 1984 3 p Avail: NTIS HC A02/MF A01

This project compares six different methods of evaluating the noise impact of a proposed airport. This comparison is made in terms of land use plans based on aircraft noise exposure. Land use plans are developed from community levels of annoyance correllated with some method of describing the noise exposure. The general principles and assumptions used in developing aircraft noise rating procedures are discussed. From this discussion, six indices are selected and used to assess the impact of aircraft noise on an area surrounding a (formerly) proposed site. B.W.

N85-25963# California Univ., Los Angeles. School of Engineering and Applied Science.

SIZE DISTRIBUTIONS OF ELEMENTAL CARBON IN ATMOSPHERIC AEROSOLS

A. H. MIGUEL (Pontifica Univ. Catolica do Rio de Janeiro) and S. K. FRIEDLANDER Jan. 1985 9 p refs (Contract EPA-R-801455)

(PB85-153534; EPA-600/D-85-003) Avail: NTIS HC A02/MF A01 CSCL 13B

Because of the importance played by particulate elemental carbon (PEC) on climatic impact, the size distribution of PEC was examined in samples collected in an urban area, inside the air duct of an urban tunnel, and next to the take off runway of a busy airport. Besides providing needed data to improve the precision of calculations of potential local and global environmental effects, the PEC size distributions reported facilitate the understanding the mechanism of association of PEC and polycyclic aromatic hydrocarbons (PAHs), a class of organic compounds that include several mutagens.

N85-25985*# Northrop Corp., Los Angeles, Calif.

APPLICATION OF INFRARED RADIOMETERS FOR AIRBORNE DETECTION OF CLEAR AIR TURBULENCE AND LOW LEVEL WIND SHEAR, AIRBORNE INFRARED LOW LEVEL WIND SHEAR DETECTION TEST Final Report, 31 Dec. 1982 - 31 Mar. 1985

P. M. KUHN 31 Mar. 1985 50 p refs

(Contract NAS2-10592)

(NASA-CR-175725; NÁS 1.26:175725) Avail: NTIS HC A03/MF A01 CSCL 04B

The feasibility of infrared optical techniques for the advance detection and avoidance of low level wind shear (LLWS) or low altitude wind shear hazardous to aircraft operations was investigated. A primary feasibility research effort was conducted with infrared detectors and instrumentation aboard the NASA Ames Research Center Learjet. The main field effort was flown on the NASA-Ames Dryden B57B aircraft. The original approach visualized a forward-looking, infrared transmitting (KRS-5) window through which signals would reach the detector. The present concept of a one inch diameter light pipe with a 45 deg angled mirror enables a much simpler installation virtually anywhere on the aircraft coupled with the possibility of horizontal scanning via rotation of the forward directed mirror. Present infrared detectors and filters would certainly permit ranging and horizontal scanning in a variety of methods. CRT display technology could provide a contoured picture with possible shear intensity levels from the infrared detection system on the weather radar or a small adjunct display. This procedure

shoud be further developed and pilot evaluated in a light aircraft such as a Cessna 207 or equivalent.

Author

N85-27441# Toronto Univ., Downsview (Ontario). Inst. for Aerospace Studies.

FLUID-DYNAMIC MODEL OF A DOWNBURST

S. ZHU and B. ETKIN Apr. 1983 47 p refs

(UTIAS-271; CN-ISSN-0082-5255) Avail: NTIS HC A03/MF A01
The downburst phenomenon associated with thunderstorms produces a flow like that of a jet directed vertically downward at the ground. The flow field near the ground has been modelled as a classical ideal fluid flow generated by a suitable singularity distribution. The resulting model of vertical, lateral and horizontal winds near the ground is useful for studying landing and takeoff of airplanes under thunderstorm conditions. It is used both for analysis, and for on-line real time simulation. With the model developed, analytical simulations of a large jet transport landing through a microburst were carried out on a digital computer. The wind fields generated confirm that phugoid resonance can occur, and is a hazardous condition.

N85-27734 Messerschmitt-Boelkow-Blohm G.m.b.H., Munich (West Germany).

INVESTIGATIONS OF THE ACCURACY OF THE DIGITAL PHOTOGRAMMETRY SYSTEM (DPS), A RIGOROUS THREE-DIMENSIONAL COMPILATION PROCESS FOR PUSHBROOM IMAGERY

O. HOFMANN *In its* Res. and Develop. Tech. and Sci. Repts. 1984 p 277-286 1984 refs Presented at ISPRS Kongr., Rio de Janeiro, Jun. 1984 Previously announced in IAA as A85-26393

(MBB-UA-753/83-O) Avail: Issuing Activity

A concept for a digital stereoscanner with three line sensor arrays working according to the pushbroom principal, and a suitable analytical compilation method was developed. The system gives the orientation data of the camera along the flight trajectory of aircraft, spacecraft or missiles; the three-dimensional coordinates of the digital elevation model (DEM); ortho and stereo-orthophotos; and geometrically rectified multispectral images. The procedure involves a digital correlation process and does not need any additional information besides the scanner data except a few control points for absolute orientation. Special stabilizations or measurements of flight data are not required. The accuracy of the process was tested by computer simulated models.

Author (ESA)

15

MATHEMATICAL AND COMPUTER SCIENCES

Includes mathematical and computer sciences (general); computer operations and hardware; computer programming and software; computer systems; cybernetics; numerical analysis; statistics and probability; systems analysis; and theoretical mathematics.

A85-34131* College of William and Mary, Williamsburg, Va. MOVING TARGET, DISTRIBUTED, REAL-TIME SIMULATION USING ADA

W. R. COLLINS, S. FEYOCK, L. A. KING, and L. J. MORELL (College of William and Mary, Williamsburg, VA) IN: Simulation in Ada; Proceedings of the Eastern Simulation Conference, Norfolk, VA, March 3-8, 1985. San Diego, CA, Society for Computer Simulation, 1985, p. 27-32. refs (Contract NAG3-232)

Research on a precompiler solution is described for the moving target compiler problem encountered when trying to run parallel simulation algorithms on several microcomputers. The precompiler is under development at NASA-Lewis for simulating jet engines. Since the behavior of any component of a jet engine, e.g., the fan inlet, rear duct, forward sensor, etc., depends on the previous

behaviors and not the current behaviors of other components, the behaviors can be modeled on different processors provided the outputs of the processors reach other processors in appropriate time intervals. The simulator works in compute and transfer modes. The Ada procedure sets for the behaviors of different components are divided up and routed by the precompiler, which essentially receives a multitasking program. The subroutines are synchronized after each computation cycle.

M.S.K.

A85-35175

ACCELERATED CONVERGENCE OF JAMESON'S FINITE-VOLUME EULER SCHEME USING VAN DER HOUWEN INTEGRATORS

J. PIKE and P. L. ROE (Royal Aircraft Establishment, Bedford, England) Computers and Fluids (ISSN 0045-7930), vol. 13, no. 2, 1985, p. 223-236, refs

It is pointed out that the interest in the Euler equations as a model for inviscid transonic flow has been greatly stimulated by the results of Jameson (1982). The present investigation is mainly concerned with one aspect of Jameson's finite volume method, taking into account the Runge-Kutta time-marching algorithm. Jameson's speculation that the efficiency of his standard method can be improved is confirmed by a search of the existing literature, and an apparently new theoretical result, concerning optimal schemes of even order, is obtained. According to three different tests of efficiency, the best method is a six-stage, first-order accurate scheme, which improves the standard four-stage method by some 15-20 percent.

A85-35796#

NUMERICAL COMPUTATION OF EXTENDED KALMAN FILTER AND ITS APPLICATION TO AERODYNAMIC PARAMETER IDENTIFICATION OF REENTRY SATELLITE

Q. CHEN and Q. JIANG (China Aerodynamic Research and Development Centre, People's Republic of China) Acta Aerodynamica Sinica, no. 1, 1985, p. 96-100. In Chinese, with abstract in English. refs

A85-35853

THE SELECTION OF THE DESIRED TRANSFER COEFFICIENTS FOR ANALOG COMPUTERS [VYBOR ZHELAEMYKH PEREDATOCHNYKH KOEFFITSIENTOV AVM]

F. M. BABUSHKIN (Belorusskii Politekhnicheskii Institut, Minsk, Belorussian SSR) Elektronnoe Modelirovanie (ISSN 0204-3572), vol. 7, May-June 1985, p. 13-17. In Russian. refs

In connection with the preparation of a problem for a solution on an analog computer, it is often necessary to calculate the coefficients for the system configuration needed. Sometimes, the values are determined by the design characteristics of the analog computer, while in other cases accuracy requirements are the determining factor. The values needed for the coefficients are obtained by employing resistors with the appropriate characteristics at the input of the operational amplifier, and by using suitable feedback resitors or capacitors. The determination of the coefficients by means of an informal approach, such as that discussed by Saprykin et al. (1971), does not always provide the desired results. The present investigation is, therefore, concerned with a formalized method for obtaining the desired values. Attention is given to the formulation of the problem, an analysis regarding the problem conditions, and the method of solution. The implementation of the considered procedures is illustrated with the aid of an example representing an aerodynamic problem for an aircraft.

N85-26221*# Boeing Commercial Airplane Co., Seattle, Wash. IPAD: INTEGRATED PROGRAMS FOR AEROSPACE-VEHICLE DESIGN Final Report

R. E. MILLER, JR. Washington NASA May 1985 29 p (Contract NAS1-14700)

(NASA-CR-3890; NAS 1.26:3890) Avail: NTIS HC A03/MF A01 CSCL 09B

Early work was performed to apply data base technology in support of the management of engineering data in the design and

manufacturing environments. The principal objective of the IPAD project is to develop a computer software system for use in the design of aerospace vehicles. Two prototype systems are created for this purpose. Relational Information Manager (RIM) is a successful commercial product. The IPAD Information Processor (IPIP), a much more sophisticated system, is still under development.

N85-26753# Avions Marcel Dassault-Breguet Aviation, Saint-Cloud (France).

INTERACTIVE DESIGN OF SPECIFICATIONS FOR AIRBORNE SOFTWARE SET (GISELE) Abstract Only

J. CHOPLIN and D. BEURRIER *In* AGARD Tech. Evaluation Rept. on the Flight Mech. Symp. on Active Control Systems p 5 Mar. 1985

Avail: NTIS HC A02/MF A01

An flight control system software development process/system is described that possesses the features needed to generate production level certifiable software. It was designed to assist the user at all stages of development and testing and to generate the required level of documentation. Giesele has been in use since 1983.

N85-27576# Air Force Inst. of Tech., Wright-Patterson AFB, Ohio. School of Engineering.

DIAGNOSIS: USING AUTOMATIC TEST EQUIPMENT AND AN ARTIFICIAL INTELLIGENCE EXPERT SYSTEM M.S. Thesis
J. E. RAMSEY, JR. Dec. 1984 367 p

(AD-A151918; AFIT/GE/ENG/84D-53) Avail: NTIS HC A16/MF A01 CSCL 09B

This reviews three different expert systems (ATEOPS, ATEFEXPERS, and ATEFATLAS) created to direct automatic test equipment (ATE). Although related, each expert system uses a different knowledge base or inference engine and base their testing on the circuit schematic, test requirements document (TRD), or ATLAS code. Implementing generalized modules allows the expert systems to be used for any unit under test. Because of numerous errors in the ATLAS code and problems with the actual hardware connection, a fully operational system was not developed. These expert systems provide insight into the necessary knowledge bases and inference engines needed by an expert system to direct ATE. Using converted ATLAS to LISP code allows the expert system to direct any ATE using ATLAS. The CP-FRL allows the expert system to expand its control by creating the ATLAS code, checking the code for good software engineering techniques, directing the ATE, and changing the test sequence as needed.

N85-27584*# Pratt and Whitney Aircraft, East Hartford, Conn. Engineering Div.

ERROR REDUCTION PROGRAM Final Report

S. A. SYED, L. M. CHIAPPETTA, and A. D. GOSMAN 11 Jan. 1985 246 p refs (Contract NAS3-23686)

(NASA-CR-174776; NAS 1.26:174776; PWA-5928-25) Avail: NTIS HC A11/MF A01 CSCL 12A

The details of a study to select, incorporate and evaluate the best available finite difference scheme to reduce numerical error in combustor performance evaluation codes are described. The combustor performance computer programs chosen were the two dimensional and three dimensional versions of Pratt & Whitney's TEACH code. The criteria used to select schemes required that the difference equations mirror the properties of the governing differential equation, be more accurate than the current hybrid difference scheme, be stable and economical, be compatible with TEACH codes, use only modest amounts of additional storage, and be relatively simple. The methods of assessment used in the selection process consisted of examination of the difference equation, evaluation of the properties of the coefficient matrix, Taylor series analysis, and performance on model problems. Five schemes from the literature and three schemes developed during the course of the study were evaluated. This effort resulted in the incorporation of a scheme in 3D-TEACH which is usually more accurate than the hybrid differencing method and never less accurate. M.G.

N85-27606# Air Force Inst. of Tech., Wright-Patterson AFB, Ohio. School of Engineering.

ADAPTIVE GRID GENERATION FOR NUMERICAL SOLUTION OF BURGER'S EQUATION M.S. Thesis

B. D. BOYD Dec. 1984 90 p

(AD-A152217; AFIT/GAE/AA/84D-2) Avail: NTIS HC A05/MF A01 CSCL 12A

An adaptive grid generation method is presented which is based on the reduction of truncation error in the computational plane. Grid adaption is achieved through minimization of the third derivative of the dependent variable in the computational plane. Burger's equation is solved because it represents typical nonlinear fluid-flow equations. An optimized Successive-Over-Relaxation used to solve Burger's equation method is second-order-upwind differences for the convective term. Results are presented for several cases which are compared to the results of a test case. The results show grid points are concentrated in high gradient regions.

N85-27623# Army Command and General Staff Coll., Fort Leavenworth, Kansas.

COMPUTER ASSISTED FLIGHT SCHEDULE OPTIMIZATION M.S. Thesis

R. D. DROWLEY 1 Jun. 1984 94 p (AD-A151689; AD-E750969) Avail: NTIS HC A05/MF A01 CSCL 05I

This project focuses on integrating flying requirements, duties, and training accomplishments on a microcomputer to produce an optimized weekly flight schedule. The thesis includes research for and examination of earlier attempts to solve this problem as well as a detailed explanation of the method used in approaching this work. The main and supporting programs are written in U.C.S.D. Pascal. The programs use a weekly flying schedule, track pilot availability, and integrate training accomplishments to arrive at an optimized flying schedule as prioritized by squadron supervisors.

GRA

N85-27624# Naval Postgraduate School, Monterey, Calif. THE NAVTAG (NAVAL TACTICAL GAME) SYSTEM AND ITS MODIFICATION TO INCLUDE THE SH-60B HELICOPTER M.S. Thesis

F. R. GOODWIN Sep. 1984 77 p

(AD-A152004) Avail: NTIS HC A05/MF A01 CSCL 15G

The Naval Tactical Game (NAVTAG) Training Systems are to become the standard war gaming computers in fleet use to train Surface Warfare Officers in tactical operations. As modern weapons platforms are developed, they need to be modeled into NAVTAG in order that they might be included in applicable atsea engagements. In support of this objective, the SH-60B (SEAHAWK) Anti-Submarine Warfare Helicopter, which is currently not supported by NAVTAG, is incorporated into the NAVTAG system. The SH-60B is incorporated into the NAVTAG System with the full range of functions that are enjoyed by other aircraft modeled in NAVTAG. Using NAVTAG the SH-60B is tested in an AntiSubmarine Warfare (ASW) scenario developed to test its capabilities against a Soviet submarine. For comparison and testing purposes the SH-60B is also compared to the SH-2F helicopter previously modeled in NAVTAG. Both helicopters have comparable mission objectives and tactics. This is a research project to determine if NAVTAG can be modified in a research environment and with what degree of difficulty this may be accomplished. This in no way is meant to modify the Standard NAVTAG Systems that have been distributed to fleet units without the consent of the Program Manager. GRA 16

PHYSICS

Includes physics (general); acoustics; atomic and molecular physics; nuclear and high-energy physics; optics; plasma physics; solid-state physics; and thermodynamics and statistical physics.

A85-33915* California Univ., Los Angeles.

DIFFRACTION OF A BAFFLED DIPOLE - FREQUENCY
DEPENDENCE

S. A. MCINERNY, W. C. MEECHAM, T. V. NGO, and S. C. LIU (California, University, Los Angeles, CA) Acoustical Society of America, Journal (ISSN 0001-4966), vol. 77, May 1985, p.

1713-1715. NASA-supported research. refs
Experimental results are presented which confirm the diffraction effects predicted by the MacDonald (1915) form of the Green's function for the baffled field in the theory of trailing edge noise. Using this Green's function, the acoustic intensity of noise generated by flow over a trailing edge has been determined to be proportional to the 5th-power of the flow velocity.

O.C.

A85-35128#

CONTROLLED SUPPRESSION OR AMPLIFICATION OF TURBULENT JET NOISE

D. F. LONG, H. KIM, and R. E. A. ARNDT (Minnesota, University, Minneapolis, MN) AIAA Journal (ISSN 0001-1452), vol. 23, June 1985, p. 828-833. Previously cited in issue 07, p. 988, Accession no. A84-20050. refs

(Contract F49620-80-C-0053; N00014-83-K-0145)

A85-35870

THE EFFECT OF THE FORCE STRUCTURE ON MOTION STABILITY [K VOPROSU VLIIANIIA STRUKTURY SIL NA USTOICHIVOST' DVIZHENIIA]

L. G. LOBAS (Akademiia Nauk Ukrainskoi SSR, Institut Mekhaniki, Kiev, Ukrainian SSR) Matematicheskaia Fizika i Nelineinaia Mekhanika (ISSN 0233-7568), no. 3, 1985, p. 28-33. In Russian.

An analysis is made of a two-degrees-of-freedom system exposed to inertial, dissipative, gyroscopic, potential, and nonconservative positional forces. It is shown that for dissipative forces with full dissipation, instability occurs only in the case of medium gyroscopic forces when the gyroscopic force parameter has both lower and upper bounds. For partial dissipation, depending on the stability coefficient ratio, instability occurs either in the case of medium gyroscopic forces or in the case of small gyroscopic forces, with the gyroscopic force parameter having only an upper bound. The self-excitation of vibrations in the front strut of aircraft landing gear and in the front suspension of a car with respect to the body is analyzed.

N85-26316 Pennsylvania State Univ., University Park.
AN EXPERIMENTAL STUDY OF THE NOISE GENERATED BY VAPOROUS CAVITATION IN TURBULENT SHEAR FLOWS PRODUCED BY CONFINED ORIFICE PLATES Ph.D. Thesis

S. R. BISTAFA 1984 284 p

Avail: Univ. Microfilms Order No. DA8429059

An experimental investigation of the noise generated by vaporous cavitation in turbulent shear flows produced by confined sharp-edged orifice plates is reported. The investigation was conducted in two recirculating water tunnels, one with 6-inch and the other with 12-inch inside diameter test sections. The acoustic source strength of cavitation was determined based on reciprocity type measurements. SA review of the theory related to the incipient mechanism in turbulent sheer flows is presented, as well as an overview on bubble dynamics and the spectral characteristics of a single bubble cavitation noise. The statistical theories of cavitation noise are also presented.

N85-26320*# Missouri Univ., Rolla. Dept. of Mechanical and Aerospace Engineering.

FUNDAMENTĂL STUDIES OF STRUCTURE BORNE NOISE FOR ADVANCED TURBOPROP APPLICATIONS Semiannual Report W. EVERSMAN and L. R. KOVAL May 1985 14 p refs (Contract NAG1-394)

(NASA-CR-175737; NAS 1.26:175737) Avail: NTIS HC A02/MF A01 CSCL 20A

The transmission of sound generated by wing-mounted, advanced turboprop engines into the cabin interior via structural paths is considered. The structural model employed is a beam representation of the wing box carried into the fuselage via a representative frame type of carry through structure. The structure for the cabin cavity is a stiffened shell of rectangular or cylindrical geometry. The structure is modelled using a finite element formulation and the acoustic cavity is modelled using an analytical representation appropriate for the geometry. The structural and acoustic models are coupled by the use of hard wall cavity modes for the interior and vacuum structural modes for the shell. The coupling is accomplished using a combination of analytical and finite element models. The advantage is the substantial reduction in dimensionality achieved by modelling the interior analytically. The mathematical model for the interior noise problem is demonstrated with a simple plate/cavity system which has all of the features of the fuselage interior noise problem.

N85-26358# Air Force Inst. of Tech., Wright-Patterson AFB, Ohio. School of Engineering.

LOW-RESOLUTION TARGET CLASSIFICATION FROM A STARING INFRARED SENSOR M.S. Thesis

J. N. TILLEY Dec. 1984 192 p

(AD-A151690; AFIT/GE/ENG/84D-67) Avail: NTIS HC A09/MF A01 CSCL 17E

A unique method to extract and classify aircraft targets from low-resolution staring infrared data is presented which uses sequences of sensor frames to obtain target signature samples. The classifier is based on a target feature description consisting of X and Y energy projections of the target. The target information is first extracted from sensor data through sampling windows consisting of contiguous rows and columns of detectors in the path of the expected target. The samples are then reduced to remove degradations from noise and sensor optics. The classifier assumes that approximate target position and velocity are available from a target detection and track subsystem. Tests were performed using a software sensor simulation that includes optical blur and sensor motion models. The classifier is shown through simulation to successfully extract and classify various transport and fighter class aircraft with sensor footprint resolution of 11 to 45 meters.

Author (GRA)

N85-27646# Institut Franco-Allemand de Recherches, St. Louis (France).

ANALYSES OF ORDERLY STRUCTURES IN JETS AND THE RELATIONSHIP WITH EMITTED NOISE [ANALYSE DES STRUCTURES ORDONNEES DANS LES JETS ET RELATION AVEC LE BRUIT EMIS]

J. HAERTIG and H. OERTEL 1 Aug. 1983 27 p refs In FRENCH

(Contract DRET-80/078)

(ISL-R-117/83) Avail: NTIS HC A03/MF A01

Excited subsonic and supersonic jets were studied using respectively a continuous jet and a shock tube to examine the regularity of the Mach waves, the structure of the acoustic field, and the aerodynamic characteristics of the flow in the pattern-containing regions. No differences in coherent structures are found between subsonic and supersonic jets. In the supersonic case the pressure field associated with the structures generates regular Mach waves which produce a dominant part of the noise.

Author (ESA)

N85-27647# Technische Hogeschool, Delft (Netherlands). Dept. of Aerospace Engineering.

PREDICTION OF FREE-FIELD NOISE LEVELS FROM AIRCRAFT FLYOVER MEASUREMENTS

G. J. J. RUIJGROK May 1984 31 p refs (VTH-LR-427) Avail: NTIS HC A03/MF A01

Results from a flight experiment on a light propeller-driven aircraft were used to examine the ability to correct flyover noise spectra to free-field conditions. Flyover noise was measured when the aircraft was overhead. Average direct measurement spectra were obtained at a measuring station comprising a microphone placed at a height of 1.2 m over grassland and a microphone laid on a metal plate at ground level. Both measurement spectra were corrected for ground interference effects to yield the free-field noise characteristics. The theoretical model used for the prediction of the effects of ground reflection on aircraft noise recorded above a partly reflecting ground surface is presented. Comparison of corrected noise spectra from the two receiver positions demonstrates the potential to accurately deduce free-field noise levels from acoustic data measured by a single microphone arrangement. Author (ESA)

17

SOCIAL SCIENCES

Includes social sciences (general); administration and management; documentation and information science; economics and cost analysis; law and political science; and urban technology and transportation.

A85-35817

INTERNATIONAL AIR TRANSPORT - ECONOMIC ASPECTS [MIROVOI VOZDUSHNYI TRANSPORT: EKONOMICHESKII ASPEKT]

V. G. AFANASEV Moscow, Izdatel'stvo Mezhdunarodnye Otnosheniia, 1985, 272 p. In Russian. refs

An economic analysis of the international civil aviation industry is presented. A brief history of the development of international air transport is given, and some important organizational trends are identified. The influence of state-regulated monopolies on the development of bilateral and multilateral economic agreements in the field of civil aviation is examined from a Marxist perspective. The related problems of price setting and tariff regulation are also considered.

N85-26440*# National Aeronautics and Space Administration, Washington, D. C.

THE 1985 LONG-RANGE PROGRAM PLAN

1984 247 p refs

(NASA-TM-87464; NAS 1.15:87464) Avail: NTIS HC A11/MF A01 CSCL 05A

That continual evolution of NASA's research and development, is reflected in the missions, goals, and objectives planned for FY1985 and later years, in accordance with the responsibilities by the National Aeronautics and Space Act of 1958, as amended. New starts for the next ten years and space program activities to year 2000 are highlighted including space science and applications, space flight, space station, space tracking and data systems, and space research and technology. Space programs for the early 21st century and aeronautics programs up to and beyond the year 2000 are also covered.

A.R.H.

N85-26651# European Organisation for the Safety of Air Navigation, Brussells (Belgium).

A COST-EFFICIENT CONTROL PROCEDURE FOR THE BENEFIT OF ALL AIRSPACE USERS

A. BENOIT and S. SWIERSTRA In AGARD Cost Effective and Affordable Guidance and Control Systems Feb. 1985 refs Avail: NTIS HC A13/MF A01

A control procedure for conducting time of arrival constrained flights in an economic manner is proposed. This procedure is intended to be compatible with present day voice communications (human or synthetic) although it is primarily designed to be used in conjunction with future automated digital data communications. The procedure is applicable to the transit of flights through terminal areas such as are considered in connection Zone-of-Convergence-type systems, and the final approach phase is accordingly integrated with the en route descent, cruise and (possibly) climb phases, or appropriate parts thereof. A detailed description of the procedure is presented together with brief summaries of the tests conducted in present and simulated future environments to assess its efficiency, and then sets out the results obtained to date and analyses them in terms of 4-d navigational accuracy and operational effectiveness.

N85-26657# Bodenseewerk Geraetetechnik G.m.b.H., Ueberlingen (West Germany). Missile Div.

SIMULATION: A TOOL FOR COST-EFFECTIVE SYSTEMS DESIGN AND LIVE TEST REDUCTION

R. GAUGETT In AGARD Cost Effective and Affordable Guidance and Control Systems 9 p Feb. 1985 refs

Avail: NTIS HC A13/MF A01

Taking advanced passive infrared guided missiles as an example of missile system simulation - both software and realtime hardware-in-the-loop including background - is a valuable tool to find cost-effective system designs and also to drastically reduce costs of field testing and live firing trials. The development of complex missile systems becomes questionable from a cost standpoint if the majority of the increased test efforts for this type of missiles is not substituted by missile system simulation. The author addresses Bodenseewrk's missile system simulation philosophy, simulation methods, high level programming language and the interfaces between the involved hardware and software. An in-depth discussion of the influence of simulation onto the flight testing requirements of missile developments and the resultant cost savings conclude this paper.

G.L.C.

N85-27724 Messerschmitt-Boelkow-Blohm G.m.b.H., Ottobrunn (West Germany). Unternehmensbereich Apparate.

RESEARCH AND DEVELOPMENT. TECHNICAL AND SCIENTIFIC REPORTS 1984 [FORSCHUNG UND ETWICKLUNG. TECHNISCHE-WISSENSCHAFTLICHE N 1984]

1984 354 p refs Partly in ENGLISH and GERMAN Avail: Issuing Activity

Flow-physical aspects in aerodynamics; ultrasonic testing of carbon fiber reinforced plastics using pattern recognition methods; characteristics and applications of superplastic materials for aeronautics and astronautics; and design of cost-effective flight control systems are discussed. The application of computer aided structural optimization to the design of aircraft components; the flight test support aircraft ATTAS; advanced flight simulation for helicopter development; a modular optoelectronic multispectral scanner for Earth observation; and a station for in-orbit testing of satellites are treated. Trends in warhead design; a remotely piloted vehicle for mine identification and disposal; and the transient behavior of a single-blade horizontal axis wind turbine are considered. A digital photogrammetry system; an automated riveting system for aircraft construction; and the testing of slip-controlled railroad wheel sets are outlined.

19

GENERAL

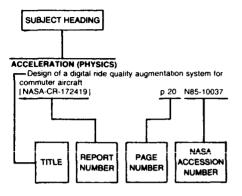
N85-26590*# National Aeronautics and Space Administration.
Ames Research Center, Moffett Field, Calif.
NASA AMES SUMMER HIGH SCHOOL APPRENTICESHIP
RESEARCH PROGRAM

P. POWELL Apr. 1985 108 p refs Program held at Moffett Field, Calif., 16 Jun. - 17 Aug. 1984

(NASA-TM-86006; A-9852; NAS 1.15:86006) Avail: NTIS HC A06/MF A01 CSCL 05I

The Summer High School Apprenticeship Research Program (SHARP) is described. This program is designed to provide engineering experience for gifted female and minority high school students. The students from this work study program which features trips, lectures, written reports, and job experience describe their individual work with their mentors.

Typical Subject Index Listing



The subject heading is a key to the subject content of the document. The title is used to provide a description of the subject matter. When the title is insufficiently descriptive of the document content, the title extension is added, separated from the title by three hyphens. The (NASA or AIAA) accession number and the page number are included in each entry to assist the user in locating the abstract in the abstract section. If applicable, a report number is also included as an aid in identifying the document. Under any one subject heading, the accession numbers are arranged in sequence with the AIAA accession numbers appearing first.

A-320 AIRCR	ΔFT				
		Airhus	A320	. Innov	ation in all
directions		/ III DUS	,1020		A85-33869
A-7 AIRCRAF	T			р от ,	A03-33003
	-	f a nerfo	rmance	and miss	sion planning
program for				and miss	non planiming
(AD-A1517				p 576	N85-25258
ACCELERAT	ION (PH)	(SICS)			
			alculation	ons in an	accelerated
reference fr					4444
AD-A15175	51			p 602	N85-25774
ACCELERAT	ION PRO	TECTIO	N	•	
Improving	inflight r	negative	Gz res	straint for	aircrewmen

(AD-A151909) p 565 N85-26688 **ACCELEROMETERS**

Low cost two gimbal inertial platform and its system ntegration p 569 N85-26661 **ACOUSTIC PROPERTIES**

Interaction of a turbulent vortex with a lifting surface p 557 N85-25214

ACOUSTIC RETROFITTING Evaluation of interior noise control treatments for

dvanced turboprop aircraft p 573 A85-35588 **ACTIVE CONTROL** Unstable Jaquar proves active controls for EEA

p 583 A85-33426 ngs with divergence Active control of forward swept and flutter aeroelastic instabilities

[AD-A151837] p 585 N85-25270 The ONERA establishment at Cannes in the service of aeronautical research

[ESA-TT-875] p 593 N85-25276 Technical evaluation report on the Flight Mechanics Symposium on Active Control Systems: Review. **Evaluation and Projections**

IAGARD-AR-2201 p 588 N85-26730 The state-of-the-art and future of flight control p 588 N85-26732

A perspective on superaugmented flight control advantages and problems p 588 N85-26733 Aspects of application of ACT systems for pilot workload p 588 N85-26734 Application of AFTI/F-16 task-tailored control modes in advanced multirole fighters p 589 N85-26735 X-29A digital flight control system design

p 589 N85-26736 The evaluation of ACS for helicopters: Conceptual simulation studies to preliminary design

p 589 N85-26737 ACT applied to helicopter flight control

p 589 N85-26738 An update on experience on the fly by wire Jaquar equipped with a full-time digital flight control system N85-26740

p 589 N85-26741 ACT flight research experience p 589 Operational and developmental experience with the F/A-18A digital flight control system

p 589 N85-26742 OLGA: An open loop gust alleviation p 590 N85-26744

Active control technology exper nce with the Space Shuttle in the landing regime N85-26747 The aerodynamics of controls p 590 N85-26748 Active control landing gear for ground loads alleviation p 590 N85-26749 Wing buffeting active control testing on a transport aircraft configuration in a large sonic tunnel

p 590 N85-26750 How to handle failures in advanced flight control systems future transport aircraft p 591 N85-26752 of future transport aircraft Automatic flight control mode the AFTI/E-111 mission adaptive wing aircraft p 591 N85-26756 The evolution of active control technology systems for p 591 the 1990's heliconter N85-26758

ADA (PROGRAMMING LANGUAGE) Moving target, distributed, real-time simulation using

p 609 A85-34131 Ada ADAPTIVE CONTROL p 599 A85-34443 Radar signal processing Adaptive control of an elastic rotor with a magnetic

p 600 A85-36321 bearing An approach to adaptive autopilot synthesis, with stabilization of a single-rotor helicopter used as an p 584 A85-36573 example

AERIAL PHOTOGRAPHY

Navigation and sensor orientation systems in aerial photography p 566 A85-36284 **AEROACOUSTICS**

Controlled suppression or amplification of turbulent jet p 611 A85-35128 noise aerodynamic theory based on time-domain p 546 A85-35135 aeroacoustics Evaluation of interior noise control treatments for advanced turboprop aircraft p 573 A85-35588 Analysis of selected problems involving vortical flows NASA-CR-177347 557 م N85-25212 AERODYNAMIC BALANCE

Aspects of a see-saw tail rotor balancing

[MBB-UD-423-84-OE] p 572 A85-35251 **AERODYNAMIC CHARACTERISTICS**

A numerical calculation of nonequilibrium flow past a wing in the approximation of a thin shock layer p 544 A85-33593

Calculation of nonlinear subsonic characteristics of wings with thickness and camber at high incidence n 545 A85-35126

A generalized discrete-vortex method for sharp-edged p 546 A85-35132 The position of laminar separation lines on smooth p 546 A85-35148 inclined bodies The discrete vortices from a delta wing

p 546 A85-35150 Upstream influence in conically symmetric flow p 546 A85-35153

Aspects of a see-saw tail rotor balancing [MBB-UD-423-84-OE] p 572 A85-35251 Thrust reverser effects fighter p 547 A85-35577 aerodynamics Fundamental aerodynamic characteristics of delta winos

p 547 A85-35581 with leading-edge vortex flows

A calculation method of ground effects for the aircraft p 549 A85-35762 A calculation of slender delta wing with leading-edge

separation by Quasi-Vortex-Lattice method p 550 A85-35768

The alleviation and control of the asymmetry load at high angle-of-attack p 583 A85-35797 Low-speed wind tunnel testing /2nd edition/ --- Book p 592 A85-35804

Theoretical determination of pressure coefficient Cp on double wedged delta wing and its agreement with experimental results p 552 A85-36340
Validity of solution of three-dimensional linearised

boundary value problem for axial disturbance velocity u, in transonic-supersonic flow p 553 A85-36341

Missions and vehicle concepts for modern, propelled, ighter-than-air vehicles

[NASA-TM-87461] p 542 N85-25170 Transonic Unsteady Aerodynamics and its Aeroelastic Applications (AGARD-CP-374) p 542 N85-25171

Analysis of transonic aerodynamic characteristics for a supercritical airfoil oscillating in heave, pitch and with p 554 N85-25175 oscillating flap A semi-empirical unsteady transonic method with

supersonic free stream p 555 N85-25179 Special course on V/STOL aerodynamics: assessment of European jet lift aircraft

p 542 N85-25188 [AGARD-R-710-ADDENDUM] Unsteady analysis of rotor blade tip flow

[NASA-CR-3868] p 556 N85-25202 Transonic aerodynamic and aeroelastic characteristics of a variable sweep wing

[NASA-TM-86677] p 556 N85-25203 Effects of side-stick controllers on rotorcraft handling qualities for terrain flight

[NASA-TM-86688] Mach-10 high Reynolds number development in the NSWC (Naval Surface Weapons Center) hypervelocity facility

IAD-A1512411 p 593 N85-25274 Numerical analyses in aerodynamic design of aero-engine fan p 582 N85-26618

Low Reynolds number vehicles [AGARD-AG-288] N85-26666 p 560 Rotor blade flap-lag stability and response in forward flight in turbulent flows p 577 N85-26698 Low-speed aerodynamic test an axisymmetric

supersonic inlet with variable cowl slot INASA-TM-870391 p.582 N85-26710 OLGA: An open loop gust alleviation

p 590 N85-26744 The aerodynamics of controls p 590 N85-26748 Observations, theoretical ideas and modeling of

turbulent flows: Past, present and future INASA-TM-866791 p 607 N85-27167 Analyses of orderly structures in jets and the relationship

with emitted noise [ISL-R-117/83] p 612 N85-27646

AERODYNAMIC COEFFICIENTS

Numerical computation of extended Kalman filter and its application to aerodynamic parameter identification of reentry satellite p 610 A85-35796 Aerodynamic hysteresis in stationan separated flow past p 552 A85-35881 elongated bodies

Design of apparatus for the determination of aerodynamic drag coefficients of automobiles [AD-A151842] p 558 N85-25219

A study of transonic flutter of a tv o-dimensional airfoil using the U-g and p-k methods

[AD-A151463] p 585 N85-25268 Wind tunnel wall interference

IAD-A1512121 p 593 N85-25273 La Recherche Aerospatiale Bimonthly Bulletin Number 1984-3, 220/May-June

[ESA-TT-882] p 543 N85-26636 Measurements of the symmetric aerodynamic coefficients for flat faced cylinders in the angle of attack regime 0 to 90 deg for transonic and supersonic speeds

IFFA-TN-1984-04 p 561 N85-26675 **AERODYNAMIC CONFIGURATIONS** p 544 A85-34273 Nonlinear conical flow --- Book

Design parameters for flow energizers --- of general **AERODYNAMIC LOADS** Computation of unsteady transonic flows about aviation aircraft p 547 A85-35582 A study for calculating rotor loads using free v two-dimensional and three-dimensional AGARD standard Oblique wing ready for research aircraft concept p 600 A85-35746 configurations p 555 N85-25183 p 573 A85-36149 Calculation of the flow around thick wings with separation Calculation of unsteady transonic flow around a high Experience with transonic unsteady aerodynamic p 550 A85-35769 swept wing p 555 N85-25184 vortices p 554 N85-25176 calculations The development of unsteady transonic 3-D full potential Prediction of vortex-induced loads on wind-tunnel turning Automatic Dynamic Aircraft Modeler (ADAM) for the code and its aeroelastic applications computer program NASTRAN p 604 N85-25875 p 555 N85-25187 p 556 N85-25204 INASA-TM-866781 Computational aerodynamics in designing aircraft p 576 N85-26622 Transonic aerodynamic and aeroelastic characteristics Description of a computer program treating transonic of a variable sweep wing steady state aeroelastic effects for a canard or tail sional flying object p 556 N85-25203 Numerical example of three [NASA-TM-86677] p 558 N85-26623 in shockless transonic flow Unsteady gas dynamics problems related to flight p 561 N85-26674 IFFA-TN-1983-231 Navier-Stokes solution of hypersonic blunt-nosed body vehicles The effect of load factor on aircraft handling qualities p 558 N85-26624 [AD-A151187] p 558 N85-25218 IAD-A1521181 p 587 N85-26724 Recent progress in computational aerodynamics Active control of forward swept wings with divergence Application of AFTI/F-16 task-tailored control modes in p 558 N85-26626 and flutter aeroelastic instabilities advanced multirole fighters p 589 N85-26735 Computational aerodynamics for aircraft wing design [AD-A151837] Some flight test results with redundant digital flight Description of a computer program treating transonic p 576 N85-26627 p 589 N85-26739 Comparison of computational results of a few steady state aeroelastic effects for a canard or tail entative three-dimensional transonic potential flow Study of stresses on surface of flat barrier immersed p 559 N85-26628 analysis programs in under expanded jet of rarefied gas IFFA-TN-1983-231 n 561 NR5-26674 A numerical design method for three-dimensional p 562 N85-27061 Dynamic and aeroelastic action of guy cables onic wings p 608 N85-27276 p 577 N85-26631 AFRODYNAMIC NOISE ESP (External-Stores Program): A pilot computer An experimental study of the noise generated by AERONAUTICAL ENGINEERING program for determining flutter-critical external-store Aerospace technology - Projections to the year 2000 vaporous cavitation in turbulent shear flows produced by p 573 A85-36725 igurations. Volume 1: User's manual confined orifice plates o 611 AD-A152268] p.587 N85-26725 ESP (External-Stores Program): A pilot computer IAD-A1522681 The 1985 long-range program plan La Recherche Aerospatiale Bimonthly Bulletin Number [NASA-TM-87464] p 612 N85-26440 1984-3, 220/May-June program for determining flutter-critical external-store Activities of the Aeronautics and Space Engineering p 543 N85-26636 IESA-TT-8821 configurations. Volume 2: Final report on program Board **AERODYNAMIC STABILITY** p 543 N85-26610 enhancement and delivery [NASA-CR-175825] Unstable Jaguar proves active controls for EFA p 587 N85-26726 [AD-A152269] Alternatives for jet engine control p 583 A85-33426 ESP (External-Stores Program): A pilot computer INASA-CR-1758321 p 583 N85-26714 An experimental study of aerodynamic damping program for determining flutter-critical external-store Alternatives for jet engine control characteristics of a compressor annular cascade in high [NASA-CR-175833] p 583 N85-26715 configurations. Volume 3, part 1: Program compilation speed flow and the visualization of annular cascade flow [AD-A1522701 p 588 N85-26727 Guide for the execution of reliability tests in the laboratory INAL-TR-838) p 602 N85-25759 The evaluation of ACS for helicopters: Conceptual aeronautical equipment p 608 N85-27237 Aerodynamic detuning analysis of an unstalled simulation studies to preliminary design **AERONAUTICS** supersonic turbofan cascade p 589 N85-26737 Aviation of the present and future --- Russian book p 560 N85-26670 INASA-TM-870011 AERODYNAMIC DRAG p 541 A85-33396 Dynamic and aeroelastic action of guy cables Investigations into the effects of scale and Flight investigation of stall, spin and recovery p 608 N85-27276 compressibility on lift and drag in the RAE 5m pressurised IVTT-181 characteristics of a low-wing, single-engine. T-tail light p 592 A85-34999 low-speed wind tunnel **AERODYNAMIC STALLING** p 578 A85-36144 [NASA-TP-2427] A method for the estimation of iet interferences Stall warning - Catching it early p 574 N85-25248 p 549 A85-35751 **AEROSOLS** Taming the deadly spin p 584 A85-36148 Investigation of the Vortex Tab Size distributions of elemental carbon in atmospheric Nonlinear problems in flight dynamics involving [NASA-CR-172586] p 557 N85-25209 rodynamic bifurcations aerosols Flow past a flat plat with a vortex/sink combination [PB85-153534] p 609 N85-25963 INASA-TM-867061 p 557 N85-25206 p 558 N85-25215 [JIAA-TR-58] AEROSPACE ENGINEERING Flight investigation of stall, spin and recovery Design of apparatus for the determination of characteristics of a low-wing, single-engine, T-tail light IPAD: Integrated Programs for Aerospace-vehicle prodynamic drag coefficients of automobiles Design airolane p 558 N85-25219 [AD-A151842] [NASA-TP-2427] p 574 N85-25248 [NASA-CR-3890] p 610 N85-26221 The development of a performance and mission planning The 1985 long-range program plan [NASA-TM-87464] Simulator study of the stall departure characteristics of program for the A-7E aircraft p 612 N85-26440 a light general aviation airplane with and without a p 576 N85-25258 [AD-A151717] **AEROTHERMODYNAMICS** wing-leading-edge modification A computer program for the drag prediction of subsonic, NASA R and T aerospace plane vehicles: Progress [NASA-TM-86309] p 574 N85-25250 turbine powered aircraft in the en-route configuration and plans Investigation of potential and viscous flow effects p 561 N85-26681 IVTH-LR-4121 contributing to dynamic stall [NASA-TM-86429] p 595 N85-25368 **AERODYNAMIC FORCES** [AD-A151696] p 602 N85-25773 AIR COOLING Calculation of harmonic aerodynamic forces of aerofoils The closed-loop air-cycle option for equipment cooling Unsteady Navier-Stokes calculations in an accelerated and wings from the Euler equations p 554 N85-25177 reference frame on aircraft Application of CFD techniques toward the validation of [SAE PAPER 840940] [AD-A151751] p 602 N85-25774 p 570 A85-33752 Helicopter cooling, air cycle/vapor cycle trade-offs [SAE PAPER A840942] p 570 A85-33753 near aerodynamic models Preliminary airworthiness evaluation of a National p 560 N85-26671 [NASA-TM-86715] Aeronautics and Space Administration automated stall Preliminary wind tunnel study of the influence of a jet varning system for an OV-1 aircraft Development and testing of forced-air cooled enclosures on the unsteady aerodynamics of a turbojet engine for high density electronic equipment IAD-A1520101 p 579 N85-26708 p 561 N85-26679 [ONERA-RT-12/5115-RY-230-R-] ISAE PAPER 8409521 p 566 A85-33763 **AÈRODYNAMIĆS** Flow around rotating and nonmoving circular cylinder An experimental investigation of the aerodynamics of AIR FLOW Heat transfer from rectangular plates inclined at different near flat screen. Report 1: Aerodynamic forces in nozzle flow in a rectangular passage p 562 N85-27059 cylinder angles of attack and yaw to an air stream p 547 A85-35500 Aerodynamic forces developing in channels between p 600 A85-35593 Application of the single-cycle optimization approach to ises in turbine drive wheels p 606 N85-27062 aerodynamic design p 548 A85-35586 AERODYNAMIC HEATING West Europe report: Science and technology [JPRS-WST-84-012] p 601 N The aerodynamical calculation of the wing section with Navier-Stokes solution of hypersonic blunt-nosed body p 551 A85-35784 p 601 N85-25552 p 558 N85-26624 flowfields MBB uses new CFC form tool for titanium alloy air Fundamentals of transonic flow --- Book **AERODYNAMIC INTERFERENCE** p 552 A85-35810 p 601 N85-25553 Exact solution for wind tunnel interference using the Nonlinear problems in flight dynamics involving Low-speed aerodynamic test of an axisymmetric panel method p 591 A85-34734 aerodynamic bifurcations supersonic inlet with variable cowl slot Wall-interference calculation of wind tunnel with [NASA-TM-86706] p 557 N85-25206 INASA-TM-870391 p 582 N85-26710 octagonal sections using conformal mapping method Three-Dimensional Boundary Layers AIR JETS p 592 A85-35750 [AGARD-R-719] p 603 N85-25784 Study of stresses on surface of flat barrier immersed Approximate neutral point of a subsonic canard A perspective on superaugmented flight control in under expanded jet of rarefied gas p 588 N85-26733 advantages and problems p 562 N85-27061 p 557 N85-25205 [NASA-TM-86694] Adaptive grid generation for numerical solution of AIR LAW Unsteady gas dynamics problems related to flight Burger's equation Civil air code international flights section explained [AD-A152217] p 611 N85-27606 p 563 N85-25194 [AD-A1511871 p 558 N85-25218 Research and development. Technical and scientific **AIR NAVIGATION** Wind tunnel wall interference reports 1984 p 613 N85-27724 Navigation and sensor orientation systems in aerial [AD-A151212] p 593 N85-25273 New flow physical aspects in aerody photography p 566 A85-36284 An experimental and analytical study of the aerodynamic MBB-FE-122/S/PUB/133] p 562 N85-27725 interference effects between two Sears-Haack bodies at Errare humanum est --- human factors contributing to AEROELASTICITY Mach 2.7 aircraft navigation errors p 567 A85-36429 Transonic Unsteady Aerodynamics and its Aeroelastic p 560 N85-26673 INASA-TM-857291 Applications Terrain following without use of forward looking Synthesis study: Validation of a gust generator in the resence of a model in a wind tunnel [AGARD-CP-374] p 542 N85-25171 sensors p 569 N85-26659 Experience with transonic unsteady aerodynamic Low cost two gimbal inertial platform and its system

integration

p 554 N85-25176

p 569 N85-26661

ONERA-RT-16/5108-RY-051

p 561 N85-26678

AIR TRAFFIC	AIRCRAFT CONSTRUCTION MATERIALS	Utilization of an automated riveting system in aircraft
Random air traffic generation for computer models p 567 A85-36509	Development of a field repair technique for mini-sandwich Kevlar/epoxy aircraft skin	construction [MBB-UT-11/84-O] p 578 N85-27736
Effects of measurement errors in estimating the	[AD-A151369] p 596 N85-25439	AIRCRAFT ENGINES
probability of vertical overlap in air traffic	AIRCRAFT CONTROL	System-theoretical solution of the failure diagnosis
p 567 A85-36510 National airspace review. Implementation plan.	Unstable Jaguar proves active controls for EFA p 583 A85-33426	problem using the example of a flight engine German thesis p 580 A85-33404
Revised	Versatile F/A-18 Hornet performs fighter and attack	Soviet aero engines p 580 A85-33849
AD-A151412 p 568 N85-25238 AIR TRAFFIC CONTROL	missions p 571 A85-34199 The X-29 - is it coming or going? p 572 A85-34699	Performance estimation for turbofans with and without mixers p 580 A85-34014
Radar signal processing p 599 A85-34443	The alleviation and control of the asymmetry load at	Performance assessment of exothermic compounds for
Administration chief on air traffic control improvements	high angle-of-attack p 583 A85-35797 On the identification of a highly augmented airplane	directional solidification p 596 A85-34201
p 567 N85-25193 Calculation and display of stack departure times for	p 584 A85-35979	Porsche's new light-aircraft engine p 581 A85-35354
aircraft inbound to Heathrow Airport	The design, development, and flight testing of a	USAF negotiating contracts for F100, F110
[AD-A151991] p 568 N85-25241 Wind modelling for increased aircraft operational	modern-control-designed autoland system p 584 A85-35981	improvements p 581 A85-35448 High frequency estimation of 2-dimensional cavity
efficiency p 559 N85-26652	A method for controlling the motion of a flight vehicle	scattering
National Airspace System Plan: Facilities, equipment and associated development p 569 N85-26692	relative to its center of mass p 585 A85-36581 Multivariable control law design for the AFTI/F-16 with	[AD-A151697] p 602 N85-25696 Advanced smoke meter development survey and
Probabilistic computer model of optimal runway	a failed control surface	analysis
turnoffs	[AD-A151908] p 586 N85-25271 Cost Effective and Affordable Guidance and Control	[NASA-CR-168287] p 604 N85-25792
NASA-CR-172549 p 594 N85-26760 AIR TRAFFIC CONTROLLERS (PERSONNEL)	Systems	Nondestructive tests of ceramic components for aircraft turbines p 583 N85-26718
Administration chief on air traffic control improvements	[AGARD-CP-360] p 543 N85-26638	AIRCRAFT EQUIPMENT
p 567 N85-25193 Calculation and display of stack departure times for	A method of estimating aircraft attitude from fly by wire flight control system data p 586 N85-26653	The closed-loop air-cycle option for equipment cooling on aircraft
aircraft inbound to Heathrow Airport	Application of linear optimal control theory to the design	[SAE PAPER 840940] p 570 A85-33752
[AD-A151991] p 568 N85-25241	of the elevator control system of the DHC-2 Beaver experimental aircraft	US Army Aviation Engineering Flight Activity (USAAEFA)
AIR TRANSPORTATION International air transport - Economic aspects Russian	[VTH-LR-411] p 588 N85-26729	report bibliography update 1983 - 1984 [AD-A151381] p 541 N85-25168
book p 612 A85-35817	AIRCRAFT DESIGN	Managing recoverable aircraft components in the PPB
USSR report: Transportation [JPRS-UTR-85-008] p 542 N85-25189	Aviation of the present and future Russian book p 541 A85-33396	(Planning, Programming and Budgeting) and related processes. Technical volume
Civil air code international flights section explained	Designing a V/STOL fighter - McDonnell's AV-8B Harrier	[AD-A152014] p 542 N85-25169
p 563 N85-25194 AIRBORNE EQUIPMENT	II p 570 A85-33437 C-17 will fill long-haul airlift gap p 570 A85-33850	Terrain following without use of forward looking sensors p 569 N85-26659
Design of a radar guidance mechanism using MECSYN	Systems for the Airbus A320 - Innovation in all	Improving inflight negative Gz restraint for aircrewmen
ANIMEC	directions p 571 A85-33869 Harrier GR5, second-generation jump jet - Easier ride.	[AD-A151909] p 565 N85-26688
[ASME PAPER 84-DET-139] p 566 A85-33774 Aero-optical turbulent boundary layer/shear layer	greater punch p 571 A85-33870	AIRCRAFT FUELS USSR report: Transportation
experiment on the KC-135 aircraft revisited	Japanese aerospace advances with XT-4 military	[JPRS-UTR-84-017] p 542 N85-25196
p 546 A85-35202	trainer p 571 A85-33871 The X-29 - Is it coming or going? p 572 A85-34699	Chronic fuel shortages in Volga civil aviation administration p 596 N85-25198
AIRBORNE RADAR APPROACH Development and flight test of a helicopter, X-band,	X-Wing Harrier speed and helicopter hovering	administration p 596 N85-25198 Ilyushin bureau designer on fuel conservation research
portable precision landing system concept	p 572 A85-35352 C-17 cleared for take-off new heavy lifter for US Air	p 564 N85-25231
[NASA-TM-86710] p 586 N85-26721 AIRBORNE SURVEILLANCE RADAR	Force p 572 A85-35353	Aviation turbine fuels from tar sands bitumen and heavy oils. Part 1: Process analysis
Problems of radome design for modern airborne radar.	Application of the single-cycle optimization approach to	[AD-A151319] p 597 N85-25539
II p 599 A85-34661 AIRBORNE/SPACEBORNE COMPUTERS	aerodynamic design p 548 A85-35586 The design, development, and flight testing of a	Realisation of relaxed static stability on a commercial transport p 590 N85-26746
A cost-efficient control procedure for the benefit of all	modern-control-designed autoland system	Jet fuel property changes and their effect on producibility
airspace users p 613 N85-26651 AIRCRAFT ACCIDENT INVESTIGATION	p 584 A85-35981 Designing aircraft on small computers	and cost in the U.S., Canada, and Europe [NASA-CR-174840] p 598 N85-27012
Safety recommendation(s), A-84-128 through -133	p 573 A85-36147	AIRCRAFT GUIDANCE
[REPT-3996C/41] p 563 N85-25221	Missions and vehicle concepts for modern, propelled, lighter-than-air vehicles	Cost Effective and Affordable Guidance and Control
Safety recommendation(s), A-84-123 and -124 [REPT-3894B/93] p 563 N85-25222	[NASA-TM-87461] p 542 N85-25170	Systems [AGARD-CP-360] p 543 N85-26638
Safety recommendation(s), A-84-96	Special course on V/STOL aerodynamics: An	AIRCRAFT HAZARDS
[REPT-3983A/217] p 563 N85-25223 Safety recommendation(s), A-84-76 through -78	assessment of European jet lift aircraft [AGARD-R-710-ADDENDUM] p 542 N85-25188	Droplet size distribution effects on aircraft ice accretion p 563 A85-35585
[REPT-3751E] p 564 N85-25224	USSR report: Transportation	Techniques for accommodating control effector failures
Aircraft accident report: United Airlines Flight 663,	[JPRS-UTR-84-014] p 564 N85-25229 Flying objects	on a mildly statically unstable airplane
Boeing 727-222, N7647U, Denver, Colorado, May 31, 1984	[CH-634516-A5] p 573 N85-25242	p 584 A85-35982 USSR report: Transportation
[PB85-910405] p 565 N85-26686	Aircraft	[JPRS-UTR-84-017] p 542 N85-25196
AIRCRAFT ACCIDENTS Safety recommendation(s), A-84-96	[CH-642598-A5] p 574 N85-25246 Simulator study of the stall departure characteristics of	Effects of lightning on aircraft studied at Sheremetyevo p 563 N85-25199
[REPT-3983A/217] p 563 N85-25223	a light general aviation airplane with and without a	Safety recommendation(s), A-84-96
Aircraft accident report: United Airlines Flight 663, Boeing 727-222, N7647U, Denver, Colorado, May 31,	wing-leading-edge modification [NASA-TM-86309] p 574 N85-25250	[REPT-3983A/217] p 563 N85-25223
1984	The ONERA establishment at Cannes in the service of	Safety recommendation(s), A-84-76 through -78 [REPT-3751E] p 564 N85-25224
[PB85-910405] p 565 N85-26686	aeronautical research	The impact of weather on aviation safety
AIRCRAFT ANTENNAS Effect of counterpoise on VOR antenna radiation	[ESA-TT-875] p 593 N85-25276 MBB cost-reduction plan for Airbus construction	[GPO-35-520] p 565 N85-26685 Lightning strikes on aircraft. The TRIP 82 experiment
patterns p 566 A85-33999	described p 542 N85-25616	and 3-dimensional electromagnetic interferometry
AIRCRAFT COMMUNICATION Satellite communication performance evaluation model	YAV-8B Harrier p 576 N85-26605 Computer software for aerodynamic design of aircraft	[ONERA-RF-88/7154-PY] p 565 N85-26690 AIRCRAFT INDUSTRY
for aircraft systems p 566 A85-34490	developed within the National Aerospace Laboratory	Aviation workers plenum reviews fuel conservation
The effects of atmospheric turbulence on an air-to-air	p 558 N85-26613 Numerical analyses in aerodynamic design of	progress p 542 N85-25197
optical communication link [AD-A151840] p 602 N85-25700	aero-engine fan p 582 N85-26618	National airspace review. Implementation plan. Revised
Survey of narrow band vocoder technology	Computational aerodynamics in designing aircraft	[AD-A151412] p 568 N85-25238
[AD-A151919] p 606 N85-27114 AIRCRAFT COMPARTMENTS	p 576 N85-26622 Numerical example of three-dimensional flying object	Characterization of solderless miniwrapping connections
Evaluation of interior noise control treatments for	in shockless transonic flow p 558 N85-26623	[CNES-NT-112] p 608 N85-27238
advanced turboprop aircraft p 573 A85-35588 AIRCRAFT CONFIGURATIONS	Computational aerodynamics for aircraft wing design p 576 N85-26627	AIRCRAFT INSTRUMENTS Measurement of ice accretion using ultrasonic
Computation of unsteady transonic flows about	Comparison of computational results of a few	pulse-echo techniques p 600 A85-35589
two-dimensional and three-dimensional AGARD standard	representative three-dimensional transonic potential flow	Combinatorial performance/cost analysis of an
configurations p 555 N85-25183 The application of transonic unsteady methods for	analysis programs p 559 N85-26628 Three-dimensinal wing boundary layer analysis program	autonomous navigation system for aircraft p 568 N85-26640
calculation of flutter airloads p 585 N85-25186	BLAY and its application p 559 N85-26632	Navigation and flight director guidance for the
Tensile and fracture toughness properties of Mirage III spars	ACT flight research experience p 589 N85-26741 Research and development. Technical and scientific	NASA/FAA helicopter MLS curved approach flight test program
[AR-003-019] p 605 N85-25899	reports 1984 p 613 N85-27724	[NASA-CR-177350] p 569 N85-26691

AUDODAST I ANDINO	AUDODAET ODEOUTIOATIONO	-
AIRCRAFT LANDING Trajectory measurements for take-off and landing tests	AIRCRAFT SPECIFICATIONS Boeing's grown-up baby p 570 A85-33848	Transonic Unsteady Aerodynamics and its Aeroelastic
and other short-range applications, volume 16	The second secon	Applications [AGARD-CP-374] p 542 N85-25171
[AGARD-AG-160-VOL-16] p 604 N85-25801	US Army Aviation Engineering Flight Activity (USAAEFA) report bibliography update 1983 - 1984	
The use of pressure sensing taps on the aircraft wing	[AD-A151381] p 541 N85-25168	Numerical studies of unsteady transonic flow over oscillating airfoil p 554 N85-25174
as sensor for flight control systems p 606 N85-26660	NASA/aircraft industry standard specification for	Experience with transonic unsteady aerodynamic
Study of longitudinal landing flying qualities evaluation	graphite fiber toughened thermoset resin composite	calculations p 554 N85-25176
using pilot model theory	material	Calculation of harmonic aerodynamic forces of aerofoils
[AD-A152194] p 577 N85-26702	NASA-RP-1142 p 597 N85-26923	and wings from the Euler equations p 554 N85-25177
AIRCRAFT MAINTENANCE	AIRCRAFT SPIN	Unsteady transonic aerodynamic and aeroelastic
Development of a field repair technique for	Taming the deadly spin p 584 A85-36148	calculations about airfoils and wings
mini-sandwich Kevlar/epoxy aircraft skin	A simplified analysis of aircraft steady spin	p 555 N85-25185
[AD-A151369] p 596 N85-25439	p 584 A85-36483	A study of transonic flutter of a two-dimensional airfoil
Graphic simulation of a machine-repairman model	Equilibrium conditions for aircraft steady spin	using the U-g and p-k methods
[AD-A151761] p 543 N85-26633	p 584 A85-36484	[AD-A151463] p 585 N85-25268
AIRCRAFT MANEUVERS Minimum time turns using vectored thrust	Flight investigation of stall, spin and recovery	Transient technique for measuring heat transfer
[AD-A151693] p 575 N85-25256	characteristics of a low-wing, single-engine, T-tail light	coefficients on stator airfoils in a jet engine environment [NASA-TM-87005] p 604 N85-25794
High specific power aircraft turn maneuvers: Tradeoff	airplane	[NASA-TM-87005] p 604 N85-25794 Investigation to optimize the passive shock
of time-to-turn versus change in specific energy	[NASA-TP-2427] p 574 N85-25248	wave/boundary layer control for supercritical airfoil drag
[AD-A151701] p 575 N85-25257	AIRCRAFT STABILITY	reduction
Application of CFD techniques toward the validation of	BK 117 for dual pilot IFR operation	[NASA-CR-175788] p 559 N85-26665
nonlinear aerodynamic models	[MBB-UD-422-84-OE] p 572 A85-35253	Low Reynolds number vehicles
[NASA-TM-86715] p 560 N85-26671	Thrust reverser effects on fighter aircraft	[AGARD-AG-288] p 560 N85-26666
Autofocus motion compensation for synthetic aperture	aerodynamics p 547 A85-35577	Automatic flight control modes for the AFTI/F-111
radar and its compatibility with strapdown inertial navigation	Aircraft flight stability testing: Dynamic loading	mission adaptive wing aircraft p 591 N85-26756
sensors on highly maneuverable aircraft	Russian book p 573 A85-35818	AIRFRAMES
[AD-A151940] p 569 N85-26693	Techniques for accommodating control effector failures	Aircraft skin penetrator and agent applicator. Volume
Piloted simulation of one-on-one helicopter air combat	on a mildly statically unstable airplane	2: Test and evaluation
at NOE flight levels	p 584 A85-35982	[AD-A151609] p 564 N85-25225
[NASA-TM-86686] p 586 N85-26720	An approach to adaptive autopilot synthesis, with	Design, fabrication and test of composite curved frames
AIRCRAFT MODELS Investigations into the effects of scale and	stabilization of a single-rotor helicopter used as an	for helicopter fuselage structure
compressibility on lift and drag in the RAE 5m pressurised	example p 584 A85-36573	[NASA-CR-172438] p 574 N85-25247
low-speed wind tunnel p 592 A85-34999	A method for controlling the motion of a flight vehicle	Tensile and fracture toughness properties of Mirage III
On the identification of a highly augmented airplane	relative to its center of mass p 585 A85-36581	spars [AR-003-019] p 605 N85-25899
p 584 A85-35979	AIRCRAFT STRUCTURES	Initial quality of advanced joining concepts
Automatic Dynamic Aircraft Modeler (ADAM) for the	Commission stacker - Incorporation in a total logistic	[AD-A152241] p 606 N85-27027
computer program NASTRAN p 604 N85-25875	concept for Airbus production	AIRLINE OPERATIONS
Wing buffeting active control testing on a transport	[MBB-UT-36-84-OE] p 541 A85-35073	International air transport - Economic aspects Russian
aircraft configuration in a large sonic tunnel	Aircraft corrosion and detection methods	book p 612 A85-35817
p 590 N85-26750	p 541 A85-36143	AIRPORTS
AIRCRAFT NOISE	Aircraft structure for application to training aircraft	A study of the methods for evaluating the noise impact
Hygienic evaluation of noise in living quarters near an	[CH-635286-A5] p 574 N85-25244	of a proposed airport on a community
airport p 608 A85-33579	Automatic Dynamic Aircraft Modeler (ADAM) for the	p 609 N85-25957
Diffraction of a baffled dipole - Frequency dependence	computer program NASTRAN p 604 N85-25875	Probabilistic computer model of optimal runway
p 611 A85-33915 Interaction of a turbulent vortex with a lifting surface	Protective coatings for aircraft structures: A review	turnoffs
p 557 N85-25214	[VTH-LR-413] p 577 N85-26704	[NASA-CR-172549] p 594 N85-26760
Fundamental studies of structure borne noise for	ESP (External-Stores Program): A pilot computer	Study of acceptance criteria for joint densities in
advanced turboprop applications	program for determining flutter-critical external-store	bituminous airport pavements [FAA-PM-85-5] p 594 N85-26761
[NASA-CR-175737] p 612 N85-26320	configurations. Volume 3, part 1: Program compilation [AD-A152270] p 588 N85-26727	[FAA-PM-85-5] p 594 N85-26761 Radioluminescent lighting for rural Alaskan runway
Prediction of free-field noise levels from aircraft flyover	Investigation of the influence of some paint systems	lighting and marking
measurements	and water displacing corrosion inhibitors on anodic	[DE85-007022] p 594 N85-26764
[VTH-LR-427] p 612 N85-27647	undermining corrosion of aluminum 2024 clad alloy	Acceptability testing of radioluminescent lights for
AIRCRAFT PARTS	aircraft structures	VFR-night air taxi operations
Experiments in superplastic forming of helicopter	[VTH-LR-443] p 598 N85-27009	[DE85-007303] p 594 N85-26765
components p 598 A85-33474	The application of computer aided structural optimization	AIRSHIPS
Fiber optics applications for MIL-STD-1760	to the design of aircraft components	Mooring airships p 562 A85-34259
[AD-A151113] p 575 N85-25251	[MBB-UT-21/84-O] p 578 N85-27728	Manufacture and operating cost appraisals for modern
AIRCRAFT PERFORMANCE Soviet aero engines p 580 A85-33849	AIRCRAFT SURVIVABILITY	airships p 571 A85-34260
	An empirical self-protection chaff model	The acquisition and operating cost of an advertising
Test flying the 146 p 571 A85-34581 Energy-modelled climb and climb-dash - The Kaiser	[AD-A151928] p 607 N85-27115	airship p 562 A85-34261
technique reviewed for Me 262 jet fighter aircraft	AIRFOIL FENCES	Missions and vehicle concepts for modern, propelled,
trajectories p 572 A85-35350	An exploratory study of apex fence flaps on a 74 deg	lighter-than-air vehicles [NASA-TM-87461] p 542 N85-25170
Scale-model tests of airfoils in simulated heavy rain	delta wing [NASA-CR-172463] p 557 N85-25208	[NASA-1M-87461] p 542 N85-25170 AIRSPACE
p 548 A85-35590	[NASA-CR-172463] p 557 N85-25208 AIRFOIL PROFILES	National airspace review. Implementation plan.
Oblique wing ready for research aircraft	A method for predicting unsteady potential flow about	Revised
p 573 A85-36149	an aerofoil p 545 A85-34707	[AD-A151412] p 568 N85-25238
Invincible aircraft may be a step closer to reality	Aspects of a see-saw tail rotor balancing	AIRSPEED
p 585 A85-36723	[MBB-UD-423-84-OE] p 572 A85-35251	X-Wing Harrier speed and helicopter hovering
Structures and Dynamics Division research and	An inverse boundary element method for single	p 572 A85-35352
technology plans for FY 1985 and accomplishments for	component airfoil design p 548 A85-35591	Safety recommendation(s), A-84-123 and -124
FY 1984	A fast algorithm of the finite difference method for	[REPT-3894B/93] p 563 N85-25222
[NASA-TM-86417] p 605 N85-25895	computation of the transonic flow past an arbitrary airfoil	High specific power aircraft turn maneuvers: Tradeoff
AIRCRAFT PRODUCTION	with the conservative full-potential equation	of time-to-turn versus change in specific energy
Boeing's grown-up baby p 570 A85-33848 AIRCRAFT PRODUCTION COSTS	p 548 A85-35742	[AD-A151701] p 575 N85-25257
Manufacture and operating cost appraisals for modern	Airfoil wing with flap	Formulation and implementation of nonstationary
airships p 571 A85-34260	[CH-634787-A5] p 574 N85-25243	adaptive estimation algorithm with applications to air-data
Commission stacker - Incorporation in a total logistic	Investigation of potential and viscous flow effects	reconstruction
concept for Airbus production	contributing to dynamic stall [AD-A151696] p 602 N85-25773	[NASA-TM-86727] p 577 N85-26699
[MBB-UT-36-84-OE] p 541 A85-35073	[AD-A151696] p 602 N85-25773 AIRFOILS	ALGEBRA
FRG journal analyzes state, prospects of airbus	Airloads on bluff bodies, with application to the	Alternatives for jet engine control
programs: General analysis p 542 N85-25638	rotor-induced downloads on tilt-rotor aircraft	(NASA-CR-175831) p 583 N85-26713
AIRCRAFT RELIABILITY	p 544 A85-33469	ALGORITHMS
The role of testing in qualification and certification of	On relaxation of transonic flows around zero-lift airfoil	Generation of flight paths using heuristic search
	and convergence of self-correcting wind tunnels	[AD-A151949] p 569 N85-26694
aircraft p 571 A85-34263	and convergence or self-correcting wind tonnels	
AIRCRAFT SAFETY	p 549 A85-35757	Formulation and implementation of nonstationary
AIRCRAFT SAFETY Preliminary design of a limb restraint evaluator		adaptive estimation algorithm with applications to air-data
AIRCRAFT SAFETY Preliminary design of a limb restraint evaluator [AD-A151749] p 564 N85-25226	p 549 A85-35757	adaptive estimation algorithm with applications to air-data reconstruction
AIRCRAFT SAFETY Preliminary design of a limb restraint evaluator [AD-A151749] Aircraft safety improvement p 564 N85-25206	p 549 A85-35757 Finite difference computation of the flow around airfois in two-dimensional transonic slotted wall wind tunnel p 549 A85-35764	adaptive estimation algorithm with applications to air-data reconstruction [NASA-TM-86727] p 577 N85-26699
AIRCRAFT SAFETY Preliminary design of a limb restraint evaluator [AD-A151749] p 564 N85-25226 Aircraft safety improvement p 564 N85-26602 Generalized escape system simulation: Its purpose,	p 549 A85-35757 Finite difference computation of the flow around airfoils in two-dimensional transonic slotted wall wind tunnel p 549 A85-35764 An experiment research of boundary layer control	adaptive estimation algorithm with applications to air-data reconstruction [NASA-TM-86727] p 577 N85-26698 Development and application of optimum sensitivity
AIRCRAFT SAFETY Preliminary design of a limb restraint evaluator [AD-A151749] Aircraft safety improvement p 564 N85-25206	p 549 A85-35757 Finite difference computation of the flow around airfois in two-dimensional transonic slotted wall wind tunnel p 549 A85-35764	adaptive estimation algorithm with applications to air-data reconstruction [NASA-TM-86727] p 577 N85-26699

ALLOYS		
Effects of surface chemistry on h	not corrosi	on life
[NASA-CR-174915]	p 582	N85-26711
ALUMINUM ALLOYS		
Mechanisms of corrosion fatigue	e in high s	trength I/M
(Ingot Metallurgy) and P/M (Powder	r Metallurg	y) aluminum
alloys		
[AD-A151177]	p 597	N85-25478
Tensile and fracture toughness p	properties	of Mirage III
spars		
[AR-003-019]	p 605	N85-25899
Investigation of the influence of	f some pa	int systems
and water displacing corrosion	inhibitors	s on anodic
undermining corrosion of aluminu	m 2024 cl	ad alloy
aircraft structures		
[VTH-LR-443]	p 598	N85-27009
ANALOG CIRCUITS		
An analog CMOS autopilot	p 583	A85-34096
ANALOG COMPUTERS		
The selection of the desired tr	ansfer co	efficients for
analog computers	p 610	A85-35853
ANCI E OF ATTACK		

35853 Reynolds number and fan/inlet coupling effects on

subsonic transport inlet distortion p 544 A85-34011 Heat transfer from rectangular plates inclined at different angles of attack and yaw to an air stream p 600 A85-35593

The effect of winglet on the spatial vortex of slender body at high angle of attack p 551 A85-35788 The alleviation and control of the asymmetry load at igh angle-of-attack p 583 A85-35797

high angle-of-attack Performance and surge limits of a TF30-P-3 turbofan engine/axisymmetric mixed-compression inlet propulsion system at Mach 2.5

[NASA-TP-2461] p 581 N85-25261 Investigation of potential and viscous flow effects contributing to dynamic stall

[AD-A151696] p 602 N85-25773 Measurements of the symmetric aerodynamic coefficients for flat faced cylinders in the angle of attack regime 0 to 90 deg for transonic and supersonic speeds p 561 N85-26675 [FFA-TN-1984-04]

ANGULAR MOMENTUM

Flight investigation of stall, spin and recovery characteristics of a low-wing, single-engine, T-tail light airplane

INASA-TP-24271 **ANNULAR FLOW**

p 574 N85-25248

An experimental study of aerodynamic damping characteristics of a compressor annular cascade in high speed flow and the visualization of annular cascade flow [NAL-TR-838] p 602 N85-25759

ANTARCTIC REGIONS Designer O. K. Antonov on new AN-74 arctic transport p 564 N85-25230

ANTENNA DESIGN Effect of counterpoise on VOR antenna radiation p 566 A85-33999 patterns Satellite communication performance evaluation model

for aircraft systems p 566 A85-34490 Problems of radome design for modern airborne radar. p 599 A85-34661

ANTENNA RADIATION PATTERNS

Effect of counterpoise on VOR antenna radiation ANTHROPOMETRY

Preliminary design of a limb restraint evaluator I AD-A1517491 p 564 N85-25226 ANTISUBMARINE WARFARE

The NAVTAG (Naval Tactical Game) system and its modification to include the SH-60B helicopter LAD-A1520041 p 611 N85-27624

ANTISUBMARINE WARFARE AIRCRAFT

Satellite communication performance evaluation model for aircraft systems p 566 A85-34490
The NAVTAG (Naval Tactical Game) system and its

modification to include the SH-60B helicopter p 611 N85-27624 IAD-A1520041

ANTONOV AIRCRAFT

Designer O. K. Antonov on new AN-74 arctic transport p 564 N85-25230

APPROACH CONTROL Thrust reverser effects on fighter n 547 A85-35577 aerodynamics Aspects of application of ACT systems for pilot workload

p 588 N85-26734

APPROACH INDICATORS

Safety recommendation(s), A-84-123 and -124 [BEPT-3894B/93] p 563 N85-25222

ARCHITECTURE (COMPUTERS)

Rotorcraft digital advanced avionics system (RODAAS) functional description p 568 N85-25237 INASA-CR-1666111

Navigation: Accounting for copy p 568 N85-26641

Design and specification of a local area network architecture for use in real-time flight simulation IAD-A1522421 p 594 N85-26762

ARCTIC REGIONS

Designer O. K. Antonov on new AN-74 arctic transport p 564 N85-25230

ARMED FORCES (UNITED STATES) Computer assisted flight schedule optimization

IAD-A1516891 p 611 N85-27623

ARTIFICIAL INTELLIGENCE

Status and prospects of computational fluid dynamics for unsteady transonic flow p 555 N85-25180 Generation of flight paths using heuristic search

p 569 N85-26694 IAD-A1519491 Diagnosis: Using automatic test equipment and an

artificial intelligence expert system IAD-A1519181 p 610 N85-27576

ASCENT TRAJECTORIES

Energy-modelled climb and climb-dash - The Kaisei technique --- reviewed for Me 262 jet fighter aircraft trajectories p 572 A85-35350

ASPECT RATIO

Wind tunnel wall interference

[AD-A151212] p 593 N85-25273 Hypersonic nonequilibrium gas flow past zero-aspect p 562 N85-27063

ATMOSPHERIC COMPOSITION

Size distributions of elemental carbon in atmospheric aerosols

[PB85-153534] p 609 N85-25963

ATMOSPHERIC EFFECTS

Droplet size distribution effects on aircraft ice p 563 A85-35585 accretion ATMOSPHERIC ELECTRICITY

Effects of lightning on aircraft studied Sheremetyevo p 563 N85-25199 ATMOSPHÉRIC ENTRY

p 595 A85-34193 Waveriders

ATMOSPHERIC MODELS

Wind modelling for increased aircraft operational p 559 N85-26652 ATMOSPHERIC OPTICS

Aero-optical turbulent boundary layer/shear layer experiment on the KC-135 aircraft revisited

p 546 A85-35202 La Recherche Aerospatiale Bimonthly Bulletin Number 1984-3, 220/May-June

[ESA-TT-882] p 543 N85-26636

ATMOSPHERIC TURBULENCE

The effects of atmospheric turbulence on an air-to-air optical communication link p 602 N85-25700

[AD-A151840]

ATTACK AIRCRAFT

Versatile F/A-18 Hornet performs fighter and attack p 571 A85-34199 missions Cost-estimating relationships for tactical combat aircraft

p 575 N85-25255 ESP (External-Stores Program): A pilot computer

program for determining flutter-critical external-store configurations. Volume 2: Final report on program enhancement and delivery p 587 N85-26726 IAD-A1522691

ATTITUDE (INCLINATION)

A method of estimating aircraft attitude from fly by wire flight control system data p 586 N85-26653 ATTITUDE CONTROL

A method for controlling the motion of a flight vehicle p 585 A85-36581 relative to its center of mass

AUGMENTATION

A modern control design methodology with application

to the CH-47 helicopter IAD-A1519461 n 587 N85-26723

AUTOMATIC FLIGHT CONTROL

Techniques for accommodating control effector failures on a mildly statically unstable airplane

p 584 A85-35982 Invincible aircraft may be a step closer to reality

p 585 A85-36723

AUTOMATIC LANDING CONTROL

Techniques for accommodating control effector failures on a mildly statically unstable airplane p 584 A85-35982

AUTOMATIC PILOTS

An analog CMOS autopilot p 583 A85-34096 An approach to adaptive autopilot synthesis, with stabilization of a single-rotor helicopter used as an p 584 A85-36573 example

AUTOMATION

West Europe report: Science and technology IJPRS-WST-84-012 | p 601 N85-25552

AUTOMOBILE ENGINES

Porsche's new light-aircraft engine p 581 A85-35354

Thermal test and analysis of SEM Format B integrated rack and application to SEM Format C --- Standard Electronic Modules for aircraft avionics p 566 A85-33755

[SAE PAPER 840944] Development and testing of forced-air cooled enclosures for high density electronic equipment [SAE PAPER 840952]

p 566 A85-33763 Versatile F/A-18 Hornet performs fighter and attack p 571 A85-34199

Flight systems of future commercial aircraft p 567 A85-36426

Rotorcraft digital advanced avionics system (RODAAS) functional description [NASA-CR-166611] p 568 N85-25237

YAV-8B Harrier p 576 N85-26605 Rotorcraft digital advanced avionics system (Rodaas) p 576 N85-26608

Design adequacy: An effectiveness factor

p 606 N85-26642 Design-To-Cost (DTC) methodology to achieve p 578 N85-26645 affordable avionics

Navigation and flight director guidance for the NASA/FAA helicopter MLS curved approach flight test program NASA-CR-177350] p 569 N85-26691

Avionics integrity issues presented during NAECON (National Aerospace and Electronics Convention) 1984 AD-A1519231 p 579 N85-26707

AXIAL FLOW

AVIONICS

On the structure of the turbulent vortex

p 557 N85-25213

AXIAL FLOW TURBINES

Procedure for the calculation of the characteristics of axial, respectively radial, one or multistage thermal flow machines, taking into consideration also the effect of adjustable guide devices --- German thesis

p 598 A85-33402 Predicted turbine stage performance using quasi-three-dimensional and boundary-layer analyses p 580 A85-34013

AXISYMMETRIC FLOW

Axisymmetric bluff-body drag reduction p 548 A85-35587 geometrical modification Numerical calculation of separation flow over severely indented blunt body p 551 A85-35777

Viscous influence in axisymmetric laminar supersonic p 552 A85-36339 flow over blunt bodies

В

BEARINGS

Fatigue life analysis of a turboprop reduction gearbox [NASA-TM-87014] p 608 N85-27228

BITUMENS

Study of acceptance criteria for joint densities in bituminous airport pavements

[FAA-PM-85-5]

BLADE SLAP NOISE

Interaction of a turbulent vortex with a lifting surface p 557 N85-25214

BLADE TIPS

flowfields

Unsteady analysis of rotor blade tip flow

[NASA-CR-3868] p 556 N85-25202 Interaction of a turbulent vortex with a lifting surface p 557 N85-25214

BLOWDOWN WIND TUNNELS

An experiment research of boundary layer control technique for multi-component airfoils p 550 A85-35775

BLUFF BODIES

Airloads on bluff bodies, with application to the rotor-induced downloads on tilt-rotor aircraft

p 544 A85-33469 reduction through p 548 A85-35587 Axisymmetric bluff-body drag geometrical modification

BLUNT BODIES

Knudsen layer characteristics for a highly cooled blunt body in hypersonic rarefied flow p 545 A85-35127 On detached shock wave of sphere moving with p 549 A85-35763 transonic velocities Numerical calculation of separation flow over severely p 551 A85-35777 indented blunt body Viscous influence in axisymmetric laminar supersonic p 552 A85-36339 flow over blunt bodies Navier-Stokes solution of hypersonic blunt-nosed body

BODY-WING AND TAIL CONFIGURATIONS

Grid generation for wing-tail-fuselage configurations p 547 A85-35579 A calculation method of ground effects for the aircraft p 549 A85-35762

p 558 N85-26624

An experimental study of the behavior of 3D-turbulent boundary layer in and out of the separation region at wing-plate junction p 551 A85-35787 Comparison of computational results of a few representative three-dimensional transonic potential flow analysis programs p 559 N85-26628 The role of computational fluid dynamics in aeronautical engineering p 605 N85-26629 BOEING 737 AIRCRAFT Boeing's grown-up baby p 570 A85-33848 BOMBER AIRCRAFT The effect of load factor on aircraft handling qualities [AD-A152118] p 587 N85-26724 BOUNDARY ELEMENT METHOD Stress intensity factors for an arc crack in a rotating disc p 599 A85-34974 An inverse boundary element method for single component airfoil design p 548 A85-35591 BOUNDARY LAYER CONTROL An experiment research of boundary layer control technique for multi-component airfoils p 550 A85-35775 Three-Dimensional Boundary Layers [AGARD-R-719] p 603 N85-25784 Investigation to optimize the passive shock wave/boundary layer control for supercritical airfoil drag	BRANCHING (MATHEMATICS) Nonlinear problems in flight dynamics involving aerodynamic bifurcations [NASA-TM-86706] p 557 N85-25206 BUFFETING La Recherche Aerospatiale Bimonthly Bulletin, Number 1984-4, 221/July-August [ESA-TT-884] p 543 N85-26637 Wing buffeting active control testing on a transport aircraft configuration in a large sonic tunnel p 590 N85-26750 C C-135 AIRCRAFT Aero-optical turbulent boundary layer/shear layer experiment on the KC-135 aircraft revisited p 546 A85-35202 C-5 AIRCRAFT The structural finite element model of the C-5A p 604 N85-25885 CALIBRATING Calibration loading of a strain-gauged diverless helicopter weapon recovery system	BK 117 for dual pilot IFR operation [MBB-UD-422-84-OE] p 572 A85-35253 Interactive design of specifications for airborne software set (GISELE) p 610 N85-26753 CH-47 HELICOPTER A modern control design methodology with application to the CH-47 helicopter [AD-A151946] p 587 N85-26723 CHAFF An empirical self-protection chaff model [AD-A151928] p 607 N85-27115 CHANNEL FLOW Near-sonic subsonic flow around a profile - In particular: the foot-point structure of a shock and the flow-reverse theorem p 553 A85-36342 CIRCULAR CYLINDERS Some problems in discrete vortex numerical modelling on vortex motion behind a circular cylinder p 550 A85-35766 A numerical study of the separation flow by Navier-Stokes equation past a circular cylinder and sphere Flow around rotating and nonmoving circular cylinder
An experimental study of the behavior of 3D-turbulent boundary layer in and out of the separation region at wing-plate junction p 551 A85-35787 Comparison of computational results of a few representative three-dimensional transonic potential flow analysis programs p 559 N85-26628 The role of computational fluid dynamics in aeronautical engineering p 605 N85-26629 BOEING 737 AIRCRAFT Boeing's grown-up baby p 570 A85-33848 BOMBER AIRCRAFT The effect of load factor on aircraft handling qualities [AD-A152118] p 587 N85-26724 BOUNDARY ELEMENT METHOD Stress intensity factors for an arc crack in a rotating disc p 599 A85-34974 An inverse boundary element method for single component airfoil design p 548 A85-35591 BOUNDARY LAYER CONTROL An experiment research of boundary layer control technique for multi-component airfoil sp 550 A85-35775 Three-Dimensional Boundary Layers [AGARD-R-719] p 603 N85-25784 Investigation to optimize the passive shock wave/boundary layer control for supercritical airfoil drag reduction [NASA-CR-175788] p 559 N85-26665	Nonlinear problems in flight dynamics involving aerodynamic bifurcations [NASA-TM-86706] p 557 N85-25206 BUFFETING La Recherche Aerospatiale Bimonthly Bulletin, Number 1984-4, 221/July-August [ESA-TT-884] p 543 N85-26637 Wing buffeting active control testing on a transport aircraft configuration in a large sonic tunnel p 590 N85-26750 C C-135 AIRCRAFT Aero-optical turbulent boundary layer/shear layer experiment on the KC-135 aircraft revisited p 546 A85-35202 C-5 AIRCRAFT The structural finite element model of the C-5A p 604 N85-25885 CALIBRATING Calibration loading of a strain-gauged diverless helicopter weapon recovery system	MBB-UD-422-84-OE p 572 A85-35253 Interactive design of specifications for airborne software set (GISELE) p 610 N85-26753 CH-47 HELICOPTER
wing-plate junction p 551 A85-35787 Comparison of computational results of a few representative three-dimensional transonic potential flow analysis programs p 559 N85-26628 The role of computational fluid dynamics in aeronautical engineering p 605 N85-26629 BOEING 737 AIRCRAFT Boeing's grown-up baby p 570 A85-33848 BOMBER AIRCRAFT The effect of load factor on aircraft handling qualities [AD-A152118] p 587 N85-26724 BOUNDARY ELEMENT METHOD Stress intensity factors for an arc crack in a rotating disc p 599 A85-34974 An inverse boundary element method for single component airfoil design p 548 A85-35591 BOUNDARY LAYER CONTROL An experiment research of boundary layer control technique for multi-component airfoils p 550 A85-35775 Three-Dimensional Boundary Layers [AGARD-R-719] p 603 N85-25784 Investigation to optimize the passive shock wave/boundary layer control for supercritical airfoil drag reduction [NASA-CR-175788] p 559 N85-26665	INASA-TM-86706 p 557 N85-25206 BUFFETING La Recherche Aerospatiale Bimonthly Bulletin, Number 1984-4, 221/July-August [ESA-TT-884] p 543 N85-26637 Wing buffeting active control testing on a transport aircraft configuration in a large sonic tunnel p 590 N85-26750 C C-135 AIRCRAFT Aero-optical turbulent boundary layer/shear layer experiment on the KC-135 aircraft revisited p 546 A85-35202 C-5 AIRCRAFT The structural finite element model of the C-5A p 604 N85-25885 CALIBRATING Calibration loading of a strain-gauged diverless helicopter weapon recovery system	Interactive design of specifications for airborne software set (GISELE) p 610 N85-26753 CH-47 HELICOPTER A modern control design methodology with application to the CH-47 helicopter [AD-A151946] p 587 N85-26723 CHAFF An empirical self-protection chaff model [AD-A151928] p 607 N85-27115 CHANNEL FLOW Near-sonic subsonic flow around a profile - In particular: the foot-point structure of a shock and the flow-reverse theorem p 553 A85-36342 CIRCULAR CYLINDERS Some problems in discrete vortex numerical modelling on vortex motion behind a circular cylinder p 550 A85-35766 A numerical study of the separation flow by Navier-Stokes equation past a circular cylinder and sphere p 550 A85-35782 Flow around rotating and nonmoving circular cylinder
Comparison of computational results of a few representative three-dimensional transonic potential flow analysis programs p 559 N85-26628 The role of computational fluid dynamics in aeronautical engineering p 605 N85-26629 BOEING 737 AIRCRAFT Boeing's grown-up baby p 570 A85-33848 BOMBER AIRCRAFT The effect of load factor on aircraft handling qualities [AD-A152118] p 587 N85-26724 BOUNDARY ELEMENT METHOD Stress intensity factors for an arc crack in a rotating disc p 599 A85-34974 An inverse boundary element method for single component airfoil design p 548 A85-35591 BOUNDARY LAYER CONTROL An experiment research of boundary layer control technique for multi-component airfoils p 550 A85-35775 Three-Dimensional Boundary Layers [AGARD-R-719] p 603 N85-25784 Investigation to optimize the passive shock wave/boundary layer control for supercritical airfoil drag reduction [NASA-CR-175788] p 559 N85-26665	BUFFETING La Recherche Aerospatiale Bimonthly Bulletin, Number 1984-4, 221/July-August [ESA-TT-884] p 543 N85-26637 Wing buffeting active control testing on a transport aircraft configuration in a large sonic tunnel p 590 N85-26750 C C-135 AIRCRAFT Aero-optical turbulent boundary layer/shear layer experiment on the KC-135 aircraft revisited p 546 A85-35202 C-5 AIRCRAFT The structural finite element model of the C-5A p 604 N85-25885 CALIBRATING Calibration loading of a strain-gauged diverless helicopter weapon recovery system	CH-47 HELICOPTER A modern control design methodology with application to the CH-47 helicopter [AD-A151946] p 587 N85-26723 CHAFF An empirical self-protection chaff model [AD-A151928] p 607 N85-27115 CHANNEL FLOW Near-sonic subsonic flow around a profile - In particular: the foot-point structure of a shock and the flow-reverse theorem p 553 A85-36342 CIRCULAR CYLINDERS Some problems in discrete vortex numerical modelling on vortex motion behind a circular cylinder p 550 A85-35766 A numerical study of the separation flow by Navier-Stokes equation past a circular cylinder and sphere p 550 A85-35782 Flow around rotating and nonmoving circular cylinder
representative three-dimensional transonic potential flow analysis programs p 559 N85-26628 The role of computational fluid dynamics in aeronautical engineering p 605 N85-26629 BOEING 737 AIRCRAFT Boeing's grown-up baby p 570 A85-33848 BOMBER AIRCRAFT The effect of load factor on aircraft handling qualities [AD-A152118] p 587 N85-26724 BOUNDARY ELEMENT METHOD Stress intensity factors for an arc crack in a rotating disc p 599 A85-34974 An inverse boundary element method for single component airfoil design p 548 A85-35591 BOUNDARY LAYER CONTROL An experiment research of boundary layer control technique for multi-component airfoils p 550 A85-35775 Three-Dimensional Boundary Layers [AGARD-R-719] p 603 N85-25784 Investigation to optimize the passive shock wave/boundary layer control for supercritical airfoil drag reduction [NASA-CR-175788] p 559 N85-26665	La Recherche Aerospatiale Bimonthly Bulletin, Number 1984-4, 221/July-August [ESA-TT-884] p 543 N85-26637 Wing buffeting active control testing on a transport aircraft configuration in a large sonic tunnel p 590 N85-26750 C C-135 AIRCRAFT Aero-optical turbulent boundary layer/shear layer experiment on the KC-135 aircraft revisited p 546 A85-35202 C-5 AIRCRAFT The structural finite element model of the C-5A p 604 N85-25885 CALIBRATING Calibration loading of a strain-gauged diverless helicopter weapon recovery system	A modern control design methodology with application to the CH-47 helicopter [AD-A151946] p 587 N85-26723 CHAFF An empirical self-protection chaff model [AD-A151928] p 607 N85-27115 CHANNEL FLOW Near-sonic subsonic flow around a profile - In particular: the foot-point structure of a shock and the flow-reverse theorem p 553 A85-36342 CIRCULAR CYLINDERS Some problems in discrete vortex numerical modelling on vortex motion behind a circular cylinder p 550 A85-35766 A numerical study of the separation flow by Navier-Stokes equation past a circular cylinder and sphere p 551 A85-35782 Flow around rotating and nonmoving circular cylinder
analysis programs p 559 N85-26628 The role of computational fluid dynamics in aeronautical engineering p 605 N85-26629 BOEING 737 AIRCRAFT Boeing's grown-up baby p 570 A85-33848 BOMBER AIRCRAFT The effect of load factor on aircraft handling qualities [AD-A152118] p 587 N85-26724 BOUNDARY ELEMENT METHOD Stress intensity factors for an arc crack in a rotating disc p 599 A85-34974 An inverse boundary element method for single component airfoil design p 548 A85-35591 BOUNDARY LAYER CONTROL An experiment research of boundary layer control technique for multi-component airfoils p 550 A85-35775 Three-Dimensional Boundary Layers [AGARD-R-719] p 603 N85-25784 Investigation to optimize the passive shock wave/boundary layer control for supercritical airfoil drag reduction [NASA-CR-175788] p 559 N85-26665	1984-4, 221/July-August [ESA-TT-884] p 543 N85-26637 Wing buffeting active control testing on a transport aircraft configuration in a large sonic tunnel p 590 N85-26750 C C-135 AIRCRAFT Aero-optical turbulent boundary layer/shear layer experiment on the KC-135 aircraft revisited p 546 A85-35202 C-5 AIRCRAFT The structural finite element model of the C-5A p 604 N85-25885 CALIBRATING Calibration loading of a strain-gauged diverless helicopter weapon recovery system	to the CH-47 helicopter [AD-A151946] p 587 N85-26723 CHAFF An empirical self-protection chaff model [AD-A151928] p 607 N85-27115 CHANNEL FLOW Near-sonic subsonic flow around a profile - In particular: the foot-point structure of a shock and the flow-reverse theorem p 553 A85-36342 CIRCULAR CYLINDERS Some problems in discrete vortex numerical modelling on vortex motion behind a circular cylinder p 550 A85-35766 A numerical study of the separation flow by Navier-Stokes equation past a circular cylinder and sphere p 551 A85-35782 Flow around rotating and nonmoving circular cylinder
The role of computational fluid dynamics in aeronautical engineering p 605 N85-26629 BOEING 737 AIRCRAFT Boeing's grown-up baby p 570 A85-33848 BOMBER AIRCRAFT The effect of load factor on aircraft handling qualities [AD-A152118] p 587 N85-26724 BOUNDARY ELEMENT METHOD Stress intensity factors for an arc crack in a rotating disc p 599 A85-34974 An inverse boundary element method for single component airfoil design p 548 A85-35591 BOUNDARY LAYER CONTROL An experiment research of boundary layer control technique for multi-component airfoils p 550 A85-35775 Three-Dimensional Boundary Layers [AGARD-R-719] p 603 N85-25784 Investigation to optimize the passive shock wave/boundary layer control for supercritical airfoil drag reduction [NASA-CR-175788] p 559 N85-26665	ESA-TT-884 p 543 N85-26637 Wing buffeting active control testing on a transport aircraft configuration in a large sonic tunnel p 590 N85-26750 CC P 590 N85-26750 N85-26750 N85-26750 P 590 N85-26750 N85-26750 P 590 N85-26750 N85-26750 P 590 N85-26750 N85-26750 P 590 N85-25850 P 590 N85-2585 P 590 N85-25885 P 590 N85-258	AD-A151946 p 587 N85-26723
BOEING 737 AIRCRAFT Boeing's grown-up baby p 570 A85-33848 BOMBER AIRCRAFT The effect of load factor on aircraft handling qualities [AD-A152118] p 587 N85-26724 BOUNDARY ELEMENT METHOD Stress intensity factors for an arc crack in a rotating disc p 599 A85-34974 An inverse boundary element method for single component airfoil design p 548 A85-35591 BOUNDARY LAYER CONTROL An experiment research of boundary layer control technique for multi-component airfoils p 550 A85-35775 Three-Dimensional Boundary Layers [AGARD-R-719] p 603 N85-25784 Investigation to optimize the passive shock wave/boundary layer control for supercritical airfoil drag reduction [NASA-CR-175788] p 559 N85-26665	Wing buffeting active control testing on a transport aircraft configuration in a large sonic tunnel p 590 N85-26750 C C-135 AIRCRAFT Aero-optical turbulent boundary layer/shear layer experiment on the KC-135 aircraft revisited p 546 A85-35202 C-5 AIRCRAFT The structural finite element model of the C-5A p 604 N85-25885 CALIBRATING Calibration loading of a strain-gauged diverless helicopter weapon recovery system	CHAFF An empirical self-protection chaff model [AD-A151928] p 607 N85-27115 CHANNEL FLOW Near-sonic subsonic flow around a profile - In particular: the foot-point structure of a shock and the flow-reverse theorem p 553 A85-36342 CIRCULAR CYLINDERS Some problems in discrete vortex numerical modelling on vortex motion behind a circular cylinder p 550 A85-35766 A numerical study of the separation flow by Navier-Stokes equation past a circular cylinder and sphere p 551 A85-35782 Flow around rotating and nonmoving circular cylinder
Boeing's grown-up baby p 570 A85-33848 BOMBER AIRCRAFT The effect of load factor on aircraft handling qualities [AD-A152118] p 587 N85-26724 BOUNDARY ELEMENT METHOD Stress intensity factors for an arc crack in a rotating disc p 599 A85-34974 An inverse boundary element method for single component airfoil design p 548 A85-35591 BOUNDARY LAYER CONTROL An experiment research of boundary layer control technique for multi-component airfoils p 550 A85-35775 Three-Dimensional Boundary Layers [AGARD-R-719] p 603 N85-25784 Investigation to optimize the passive shock wave/boundary layer control for supercritical airfoil drag reduction [NASA-CR-175788] p 559 N85-26665	aircraft configuration in a large sonic tunnel p 590 N85-26750 C C-135 AIRCRAFT Aero-optical turbulent boundary layer/shear layer experiment on the KC-135 aircraft revisited p 546 A85-35202 C-5 AIRCRAFT The structural finite element model of the C-5A p 604 N85-25885 CALIBRATING Calibration loading of a strain-gauged diverless helicopter weapon recovery system	AD-A151928 p 607 N85-27115
BOMBER AIRCRAFT The effect of load factor on aircraft handling qualities [AD-A152118] p 587 N85-26724 BOUNDARY ELEMENT METHOD Stress intensity factors for an arc crack in a rotating disc p 599 A85-34974 An inverse boundary element method for single component airfoil design p 548 A85-35591 BOUNDARY LAYER CONTROL An experiment research of boundary layer control technique for multi-component airfoils p 550 A85-35775 Three-Dimensional Boundary Layers [AGARD-R-719] p 603 N85-25784 Investigation to optimize the passive shock wave/boundary layer control for supercritical airfoil drag reduction [NASA-CR-175788] p 559 N85-26665	C-135 AIRCRAFT Aero-optical turbulent boundary layer/shear layer experiment on the KC-135 aircraft revisited p 546 A85-35202 C-5 AIRCRAFT The structural finite element model of the C-5A p 604 N85-25885 CALIBRATING Calibration loading of a strain-gauged diverless helicopter weapon recovery system	CHANNEL FLOW Near-sonic subsonic flow around a profile - In particular: the foot-point structure of a shock and the flow-reverse theorem p 553 A85-36342 CIRCULAR CYLINDERS Some problems in discrete vortex numerical modelling on vortex motion behind a circular cylinder p 550 A85-35766 A numerical study of the separation flow by Navier-Stokes equation past a circular cylinder and sphere p 551 A85-35782 Flow around rotating and nonmoving circular cylinder
The effect of load factor on aircraft handling qualities [AD-A152118] p 587 N85-26724 BOUNDAPY ELEMENT METHOD Stress intensity factors for an arc crack in a rotating disc p 599 A85-34974 An inverse boundary element method for single component airfoil design p 548 A85-35591 BOUNDARY LAYER CONTROL An experiment research of boundary layer control technique for multi-component airfoils p 550 A85-35775 Three-Dimensional Boundary Layers [AGARD-R-719] p 603 N85-25784 Investigation to optimize the passive shock wave/boundary layer control for supercritical airfoil drag reduction [NASA-CR-175788] p 559 N85-26665	C-135 AIRCRAFT Aero-optical turbulent boundary layer/shear layer experiment on the KC-135 aircraft revisited p 546 A85-35202 C-5 AIRCRAFT The structural finite element model of the C-5A p 604 N85-25885 CALIBRATING Calibration loading of a strain-gauged diverless helicopter weapon recovery system	Near-sonic subsonic flow around a profile - In particular: the foot-point structure of a shock and the flow-reverse theorem p 553 A85-36342 CIRCULAR CYLINDERS Some problems in discrete vortex numerical modelling on vortex motion behind a circular cylinder p 550 A85-35766 A numerical study of the separation flow by Navier-Stokes equation past a circular cylinder and sphere p 551 A85-35782 Flow around rotating and nonmoving circular cylinder
AD-A152118 p 587 N85-26724	C-135 AIRCRAFT Aero-optical turbulent boundary layer/shear layer experiment on the KC-135 aircraft revisited p 546 A85-35202 C-5 AIRCRAFT The structural finite element model of the C-5A p 604 N85-25885 CALIBRATING Calibration loading of a strain-gauged diverless helicopter weapon recovery system	the foot-point structure of a shock and the flow-reverse theorem p 553 A85-36342 CIRCULAR CYLINDERS Some problems in discrete vortex numerical modelling on vortex motion behind a circular cylinder p 550 A85-35766 A numerical study of the separation flow by Navier-Stokes equation past a circular cylinder and sphere p 551 A85-35782 Flow around rotating and nonmoving circular cylinder
BOUNDARY ELEMENT METHOD Stress intensity factors for an arc crack in a rotating disc p599 A85-34974 An inverse boundary element method for single component airfoil design p 548 A85-35591 BOUNDARY LAYER CONTROL An experiment research of boundary layer control technique for multi-component airfoils p 550 A85-35775 Three-Dimensional Boundary Layers [AGARD-R-719] p 603 N85-25784 Investigation to optimize the passive shock wave/boundary layer control for supercritical airfoil drag reduction [NASA-CR-175788] p 559 N85-26665	C-135 AIRCRAFT Aero-optical turbulent boundary layer/shear layer experiment on the KC-135 aircraft revisited p 546 A85-35202 C-5 AIRCRAFT The structural finite element model of the C-5A p 604 N85-25885 CALIBRATING Calibration loading of a strain-gauged diverless helicopter weapon recovery system	theorem p 553 A85-36342 CIRCULAR CYLINDERS Some problems in discrete vortex numerical modelling on vortex motion behind a circular cylinder p 550 A85-35766 A numerical study of the separation flow by Navier-Stokes equation past a circular cylinder and sphere p 551 A85-35782 Flow around rotating and nonmoving circular cylinder
disc p 599 A85-34974 method for single component airfoil design p 548 A85-35591 BOUNDARY LAYER CONTROL An experiment research of boundary layer control technique for multi-component airfoils p 550 A85-35775 Three-Dimensional Boundary Layers [AGARD-R-719] p 603 N85-25784 Investigation to optimize the passive shock wave/boundary layer control for supercritical airfoil drag reduction [NASA-CR-175788] p 559 N85-26665	Aero-optical turbulent boundary layer/shear layer experiment on the KC-135 aircraft revisited p 546 A85-35202 C-5 AIRCRAFT The structural finite element model of the C-5A p 604 N85-25885 CALIBRATING Calibration loading of a strain-gauged diverless helicopter weapon recovery system	CIRCULAR CYLINDERS Some problems in discrete vortex numerical modelling on vortex motion behind a circular cylinder p 550 A85-35766 A numerical study of the separation flow by Navier-Stokes equation past a circular cylinder and sphere Flow around rotating and nonmoving circular cylinder
An inverse boundary element method for single component airfoil design p 548 A85-34591 BOUNDARY LAYER CONTROL An experiment research of boundary layer control technique for multi-component airfoils p 550 A85-35775 Three-Dimensional Boundary Layers [AGARD-R-719] p 603 N85-25784 Investigation to optimize the passive shock wave/boundary layer control for supercritical airfoil drag reduction [NASA-CR-175788] p 559 N85-26665	Aero-optical turbulent boundary layer/shear layer experiment on the KC-135 aircraft revisited p 546 A85-35202 C-5 AIRCRAFT The structural finite element model of the C-5A p 604 N85-25885 CALIBRATING Calibration loading of a strain-gauged diverless helicopter weapon recovery system	on vortex motion behind a circular cylinder p 550 A85-35766 A numerical study of the separation flow by Navier-Stokes equation past a circular cylinder and sphere p 551 A85-35782 Flow around rotating and nonmoving circular cylinder
component airfoil design p 548 A85-35591 BOUNDARY LAYER CONTROL An experiment research of boundary layer control technique for multi-component airfoils p 550 A85-35775 Three-Dimensional Boundary Layers [AGARD-R-719] p 603 N85-25784 Investigation to optimize the passive shock wave/boundary layer control for supercritical airfoil drag reduction [NASA-CR-175788] p 559 N85-26665	experiment on the KC-135 aircraft revisited p 546 A85-35202 C-5 AIRCRAFT The structural finite element model of the C-5A p 604 N85-25885 CALIBRATING Calibration loading of a strain-gauged diverless helicopter weapon recovery system	p 550 A85-35766 A numerical study of the separation flow by Navier-Stokes equation past a circular cylinder and sphere p 551 A85-35782 Flow around rotating and nonmoving circular cylinder
BOUNDARY LAYER CONTROL An experiment research of boundary layer control technique for multi-component airfoils p 550 A85-35775 Three-Dimensional Boundary Layers [AGARD-R-719] Investigation to optimize the passive shock wave/boundary layer control for supercritical airfoil drag reduction [NASA-CR-175788] p 559 N85-26665	C-5 AIRCRAFT The structural finite element model of the C-5A p 604 N85-25885 CALIBRATING Calibration loading of a strain-gauged diverless helicopter weapon recovery system	A numerical study of the separation flow by Navier-Stokes equation past a circular cylinder and sphere p 551 A85-35782 Flow around rotating and nonmoving circular cylinder
An experiment research of boundary layer control technique for multi-component airfoils p 550 A85-35775 Three-Dimensional Boundary Layers [AGARD-R-719] p 603 N85-25784 Investigation to optimize the passive shock wave/boundary layer control for supercritical airfoil drag reduction [NASA-CR-175788] p 559 N85-26665	The structural finite element model of the C-5A p 604 N85-25885 CALIBRATING Calibration loading of a strain-gauged diverless helicopter weapon recovery system	Navier-Stokes equation past a circular cylinder and sphere p 551 A85-35782 Flow around rotating and nonmoving circular cylinder
technique for multi-component airfoils p 550 A85-35775 Three-Dimensional Boundary Layers [AGARD-R-719] p 603 N85-25784 Investigation to optimize the passive shock wave/boundary layer control for supercritical airfoil drag reduction [NASA-CR-175788] p 559 N85-26665	p 604 N85-25885 CALIBRATING Calibration loading of a strain-gauged diverless helicopter weapon recovery system	sphere p 551 A85-35782 Flow around rotating and nonmoving circular cylinder
Three-Dimensional Boundary Layers [AGARD-R-719] p 603 N85-25784 Investigation to optimize the passive shock wave/boundary layer control for supercritical airfoil drag reduction [NASA-CR-175788] p 559 N85-26665	CALIBRATING Calibration loading of a strain-gauged diverless helicopter weapon recovery system	Flow around rotating and nonmoving circular cylinder
AGARD-R-719 p 603 N85-25784 Investigation to optimize the passive shock wave/boundary layer control for supercritical airfoil drag reduction NASA-CR-175788 p 559 N85-26665	Calibration loading of a strain-gauged diverless helicopter weapon recovery system	
Investigation to optimize the passive shock wave/boundary layer control for supercritical airfoil drag reduction [NASA-CR-175788] p 559 N85-26665	helicopter weapon recovery system	near flat screen. Report 1: Aerodynamic forces in
wave/boundary layer control for supercritical airfoil drag reduction [NASA-CR-175788] p 559 N85-26665		cylinder p 562 N85-27059
reduction [NASA-CR-175788] p 559 N85-26665	[AD-A151486] p 575 N85-25253	CIRCULAR ORBITS
	CANARD CONFIGURATIONS	The effect of aerodynamic lift on near circular satellite orbits p 595 A85-34859
ROHNDARY LAYER COLLATIONS	Approximate neutral point of a subsonic canard	CIVIL AVIATION
	aircraft	International air transport - Economic aspects Russian
Three-Dimensional Boundary Layers	[NASA-TM-86694] p 557 N85-25205	book p 612 A85-35817
AGARD-R-719 p 603 N85-25784 Three-dimensional boundary layer research at NLR	Description of a computer program treating transonic	The history and evolution of aeronautical meteorology
p 603 N85-25787	steady state aeroelastic effects for a canard or tail airplane	p 608 A85-35957 Random air traffic generation for computer models
Computational aerodynamics in designing aircraft	[FFA-TN-1983-23] p 561 N85-26674	o 567 A85-36509
p 576 N85-26622	CANTILEVER PLATES	USSR report: Transportation
BOUNDARY LAYER FLOW	Flutter analysis of cantilevered quadrilateral plates	[JPRS-UTR-85-008] p 542 N85-25189
Effect of ambient pressure on nozzle centerline flow	p 600 A85-35296	Roundtable on effective use of flight simulators
properties p 546 A85-35146 Numerical analysis of a 3-D separated flow	CAPACITANCE SWITCHES	p 593 N85-25190
	An analog CMOS autopilot p 583 A85-34096 CARBON	Official on Soviet research in deicing techniques p 563 N85-25191
Numerical methods for the time dependent compressible	Aviation turbine fuels from tar sands bitumen and heavy	USSR report: Transportation
Navier-Stokes equations p 553 A85-36415	oils. Part 1: Process analysis	[JPRS-UTR-84-015] p 542 N85-25192
Wind tunnel wall interference	[AD-A151319] p 597 N85-25539	Administration chief on air traffic control improvements
[AD-A151212] p 593 N85-25273 Comparison of computational results of a few	West Europe report: Science and technology	p 567 N85-25193
representative three-dimensional transonic potential flow	[JPRS-WST-84-012] p 601 N85-25552	Civil air code international flights section explained
analysis programs p 559 N85-26628	Size distributions of elemental carbon in atmospheric aerosols	p 563 N85-25194 USSR report: Transportation
A curved test section for research on transonic shock	[PB85-153534] p 609 N85-25963	[JPRS-UTR-84-017] p 542 N85-25196
wave-boundary layer interaction	CARBON FIBER REINFORCED PLASTICS	Chronic fuel shortages in Volga civil aviation
[VTH-LR-414] p 561 N85-26682	Properties of glass and carbon fiber fabrics used in	administration p 596 N85-25198
Numerical solution of transonic normal shock wave-boundary layer interaction using the Bohning-Zierop	helicopter rotors [MBB-UD-424-84-OE] p 541 A85-35254	Safety recommendation(s), A-84-128 through -133 [REPT-3996C/41] p 563 N85-25221
	[MBB-UD-424-84-OE] p 541 A85-35254 CARBON FIBERS	[REPT-3996C/41] p 563 N85-25221 Safety recommendation(s), A-84-123 and -124
[VTH-LR-416] p 562 N85-26683	MBB uses new CFC form tool for titanium alloy air	[REPT-3894B/93] p 563 N85-25222
BOUNDARY LAYER SEPARATION	intake p 601 N85-25553	USSR report: Transportation
,	CARGO AIRCRAFT	[JPRS-UTR-84-014] p 564 N85-25229
inclined bodies p 546 A85-35148	C-17 will fill long-haul airlift gap p 570 A85-33850	Ilyushin bureau designer on fuel conservation research
An experimental study of the behavior of 3D-turbulent	C-17 cleared for take-off new heavy lifter for US Air Force p 572 A85-35353	p 564 N85-25231 Calculation and display of stack departure times for
boundary layer in and out of the separation region at wing-plate junction p 551 A85-35787	CASCADE FLOW	aircraft inbound to Heathrow Airport
Low-speed aerodynamic test of an axisymmetric	Simulation of rotating stall by the vortex method	[AD-A151991] p 568 N85-25241
supersonic inlet with variable cowl slot	p 544 A85-34012	FRG journal analyzes state, prospects of airbus
[NASA-TM-87039] p 582 N85-26710	Finite element solution of non-viscous flows in cascades	programs: General analysis p 542 N85-25638
BOUNDARY LAYER TRANSITION	of blades p 552 A85-36335	CLADDING
On the effect of wing taper and sweep direction on	An experimental study of aerodynamic damping characteristics of a compressor annular cascade in high	Investigation of the influence of some paint systems and water displacing corrosion inhibitors on anodic
leading edge transition p 545 A85-35000	speed flow and the visualization of annular cascade flow	undermining corrosion of aluminum 2024 clad alloy
Three-dimensional boundary layers and shear flows	[NAL-TR-838] p 602 N85-25759	aircraft structures
activities at ONERA/CERT p 597 N85-25785 Brief review of current work in the UK on three	Gasdynamic evaluation of choking cascade turns	[VTH-LR-443] p 598 N85-27009
dimensional boundary layers p 603 N85-25788	[AD-A151854] p 603 N85-25776	CLASSIFICATIONS
BOUNDARY LAYERS	Influence of surface roughness on compressor blades at high reynolds number in a two-dimensional cascade	Low-resolution target classification from a staring infrared sensor
Low Reynolds number vehicles	[AD-A151855] p 603 N85-25777	[AD-A151690] p 612 N85-26358
[AGARD-AG-288] p 560 N85-26666	Proceedings of the NAL Symposium on Aircraft	CLIMBING FLIGHT
BOUNDARY VALUE PROBLEMS	Computational Aerodynamics	Energy-modelled climb and climb-dash - The Kaiser
Determination of the discrepancy vector components	[NAL-SP-1] p 543 N85-26611	technique reviewed for Me 262 jet fighter aircraft
using nonlinear functions in solving certain boundary value	CAVITIES	trajectories p 572 A85-35350
elasticity problems p 600 A85-35900	High frequency estimation of 2-dimensional cavity scattering	CLOUD GLACIATION Droplet size distribution effects on aircraft ice
Theoretical determination of pressure coefficient Cp on double wedged delta wing and its agreement with	[AD-A151697] p 602 N85-25696	accretion p 563 A85-35585
experimental results p 552 A85-36340	CENTER OF MASS	CLUTTER
Validity of solution of three-dimensional linearised	A method for controlling the motion of a flight vehicle	Radar signal processing p 599 A85-34443
boundary value problem for axial disturbance velocity u,	relative to its center of mass p 585 A85-36581	CMOS
in transonic-supersonic flow p 553 A85-36341	CENTRIFUGAL FORCE	An analog CMOS autopilot p 583 A85-34096
Multigrid acceleration of an iterative method with	Aerodynamic forces developing in channels between	COCKPIT SIMULATORS Naval Center seeks new uses for centrifuge-based
application to transonic potential flow	vases in turbine drive wheels p 606 N85-27062 CENTRIFUGING STRESS	simulator p 591 A85-33800
p 553 A85-36404	Naval Center seeks new uses for centrifuge-based	COCKPITS
High specific power aircraft turn maneuvers: Tradeoff	simulator p 591 A85-33800	Versatile F/A-18 Hornet performs fighter and attack
of time-to-turn versus change in specific energy [AD-A151701] p 575 N85-25257	CERAMICS	missions p 571 A85-34199
A numerical design method for three-dimensional	Nondestructive tests of ceramic components for aircraft	Flight instrumentation p 578 A85-34585
transonic wings p 577 N85-26631	turbines p 583 N85-26718 CERTIFICATION	YAV-8B Harrier p 576 N85-26605
Three-dimensinal wing boundary layer analysis program	The role of testing in qualification and certification of	A comparison of pictorial and speech warning messages in the modern cockpit
BLAY and its application p 559 N85-26632	aircraft p 571 A85-34263	[AD-A151917] p 579 N85-26706

COLLISION AVOIDANCE		COMPOSITE STRUCTURES
Enhanced collision avoidance	system cuts unneeded	Design, fabrication and t
alerts	p 578 A85-35450	for helicopter fuselage stre
Effects of measurement er	rrors in estimating the	[NASA-CR-172438]
probability of vertical overlap		COMPRESSIBILITY EFFEC
producting or received	p 567 A85-36510	Investigations into t
Helicopter user survey: T		compressibility on lift and
avoidance system (TCAS)		low-speed wind tunnel
[FAA-PM-85-6]	p 567 N85-25236	COMPRESSIBLE FLOW
Aircraft accident report: Uni		Nonlinear conical flow -
Boeing 727-222, N7647U, De		An aerodynamic the
1984	·	aeroacoustics
[PB85-910405]	p 565 N85-26686	Triangular finite elem
COMBAT		equations
Piloted simulation of one-on-o	one helicopter air combat	Numerical methods for the
at NOE flight levels		Navier-Stokes equations
[NASA-TM-86686]	p 586 N85-26720	Gasdynamic evaluation
The STOL and maneuver techr	nology program integrated	[AD-A151854]
control system	p 591 N85-26757	Recent progress in com
COMBINATORIAL ANALYSIS		
Combinatorial performance/		COMPRESSOR BLADES
autonomous navigation system		A compatible mixed des
	p 568 N85-26640	method for the design of
COMBUSTIBLE FLOW		1-41
Error reduction program o	combustor performance	Influence of surface ro
evaluation codes		at high reynolds number
[NASA-CR-174776]	p 610 N85-27584	[AD-A151855]
COMBUSTION CHAMBERS		COMPRESSORS
Design and performance eva		Procedure for the calcu
variable geometry turbofan com		axial, respectively radial,
_ ,	p 580 A85-34005	machines, taking into co
Experiments in dilution jet mixi	ng effects of multiple rows	adjustable guide devices
and non-circular orifices		Configuration of a state of
[NASA-TM-86996]	p 582 N85-25266	Configuration of a shock
Analytical fuel property effects		compression fan An experimental stud
[NASA-CR-174738]	p 582 N85-26709	
Study of the primary zone of		characteristics of a comp speed flow and the visual
[ONERA-RTS-22/3256-EY]	p 583 N85-26719	[NAL-TR-838]
Advanced High Pressure O2/		COMPUTATION
[NASA-CP-2372]	p 595 N85-26862	
Error reduction program	combustor performance	Mathematical modeling Development Center) pro
evaluation codes	p 610 N85-27584	[AD-A151293]
[NASA-CR-174776] COMBUSTION EFFICIENCY	p 610 N85-27584	Recent progress in con
Design and performance eva	dustion of a two position	riccent progress in con
variable geometry turbofan com		Error reduction progr
variable geometry tarborati com	p 580 A85-34005	evaluation codes
Influence of fuel properties o		[NASA-CR-174776]
performance	ar gas tarbine combastion	COMPUTATIONAL FLUID
[AD-A151464]	p 596 N85-25448	A numerical calculation
COMMERCIAL AIRCRAFT	p 500 1100-254-10	wing in the approximation
The closed-loop air-cycle opt	ion for equipment cooling	
The closed-loop air-cycle opt on aircraft	ion for equipment cooling	Simulation of rotating s
on aircraft	•	Simulation of rotating s
on aircraft [SAE PAPER 840940]	p 570 A85-33752	-
on aircraft [SAE PAPER 840940] Reynolds number and fan/ir	p 570 A85-33752 nlet coupling effects on	Nonlinear conical flow
on aircraft [SAE PAPER 840940] Reynolds number and fan/ir subsonic transport inlet distortion	p 570 A85-33752 nlet coupling effects on on p 544 A85-34011	Nonlinear conical flow A compatible mixed de
on aircraft [SAE PAPER 840940] Reynolds number and fan/ir	p 570 A85-33752 nlet coupling effects on on p 544 A85-34011 aeronautical meteorology	Nonlinear conical flow
on aircraft [SAE PAPER 840940] Reynolds number and fan/ir subsonic transport inlet distortic The history and evolution of a	p 570 A85-33752 nlet coupling effects on on p 544 A85-34011 aeronautical meteorology p 608 A85-35957	Nonlinear conical flow A compatible mixed de method for the design of
on aircraft [SAE PAPER 840940] Reynolds number and fan/ir subsonic transport inlet distortic The history and evolution of a Techniques for accommodati	p 570 A85-33752 nlet coupling effects on p 544 A85-34011 aeronautical meteorology p 608 A85-35957 ng control effector failures	Nonlinear conical flow A compatible mixed de method for the design of A method for predicting
on aircraft [SAE PAPER 840940] Reynolds number and fan/ir subsonic transport inlet distortic The history and evolution of a	p 570 A85-33752 nlet coupling effects on on p 544 A85-34011 aeronautical meteorology p 608 A85-35957 ng control effector failures irplane	Nonlinear conical flow A compatible mixed de method for the design of A method for predictin an aerofoil
on aircraft [SAE PAPER 840940] Reynolds number and fan/ir subsonic transport inlet distortic The history and evolution of a Techniques for accommodation on a mildly statically unstable a	p 570 A85-33752 nlet coupling effects on p 544 A85-34011 aeronautical meteorology p 608 A85-35957 ng control effector failures irplane p 584 A85-35982	Nonlinear conical flow A compatible mixed de method for the design of A method for predictin an aerofoil
on aircraft [SAE PAPER 840940] Reynolds number and fan/ir subsonic transport inlet distortic The history and evolution of a Techniques for accommodati	p 570 A85-33752 nlet coupling effects on p 544 A85-34011 aeronautical meteorology p 608 A85-35957 ng control effector failures irplane p 584 A85-35982 mercial aircraft	Nonlinear conical flow A compatible mixed de method for the design of A method for predicting an aerofoil Computation of stea flux-difference/splitting m
on aircraft [SAE PAPER 840940] Reynolds number and fan/ir subsonic transport inlet distortic The history and evolution of a Techniques for accommodati on a mildly statically unstable a Flight systems of future comm	p 570 A85-33752 nlet coupling effects on n p 544 A85-34011 aeronautical meteorology p 608 A85-35957 ng control effector failures irplane p 584 A85-35982 mercial aircraft p 567 A85-36426	Nonlinear conical flow A compatible mixed de method for the design of A method for predictin an aerofoil Computation of stee flux-difference/splitting m Knudsen layer charact
on aircraft [SAE PAPER 840940] Reynolds number and fan/ir subsonic transport inlet distortic The history and evolution of a Techniques for accommodation on a mildly statically unstable a	p 570 A85-33752 nlet coupling effects on p 544 A85-34011 aeronautical meteorology p 608 A85-35957 ng control effector failures irplane p 584 A85-35982 mercial aircraft p 567 A85-36426 uel conservation research	Nonlinear conical flow A compatible mixed de method for the design of A method for predictin an aerofoil Computation of stea flux-difference/splitting m Knudsen layer charact body in hypersonic rarefie
on aircraft [SAE PAPER 840940] Reynolds number and fan/ir subsonic transport inlet distortic The history and evolution of a Techniques for accommodation on a mildly statically unstable a Flight systems of future commodation Ilyushin bureau designer on fi	p 570 A85-33752 nlet coupling effects on p 544 A85-34011 aeronautical meteorology p 608 A85-35957 ng control effector failures irplane p 584 A85-35982 mercial aircraft p 567 A85-36426 uel conservation research p 564 N85-25231	Nonlinear conical flow A compatible mixed de method for the design of A method for predictin an aerofoil Computation of stee flux-difference/splitting m Knudsen layer charact body in hypersonic rarefic Comparison of inviscid
on aircraft [SAE PAPER 840940] Reynolds number and fan/ir subsonic transport inlet distortic The history and evolution of a Techniques for accommodatio on a mildly statically unstable a Flight systems of future commodation Ilyushin bureau designer on fi	p 570 A85-33752 nlet coupling effects on p 544 A85-34011 aeronautical meteorology p 608 A85-35957 ng control effector failures irplane p 584 A85-35982 mercial aircraft p 567 A85-36426 uel conservation research p 564 N85-25231 stack departure times for	Nonlinear conical flow A compatible mixed de method for the design of A method for predictin an aerofoil Computation of stea flux-difference/splitting m Knudsen layer charact body in hypersonic rarefie
on aircraft [SAE PAPER 840940] Reynolds number and fan/ir subsonic transport inlet distortic The history and evolution of a Techniques for accommodati on a mildly statically unstable a Flight systems of future commodati llyushin bureau designer on fi Calculation and display of aircraft inbound to Heathrow Ai	p 570 A85-33752 nlet coupling effects on p 544 A85-34011 aeronautical meteorology p 608 A85-35957 ng control effector failures irrplane p 584 A85-35982 mercial aircraft p 567 A85-36426 uel conservation research p 564 N85-25231 stack departure times for report	Nonlinear conical flow A compatible mixed de method for the design of A method for predictin an aerofoil Computation of stee flux-difference/splitting m Knudsen layer charact body in hypersonic rarefic Comparison of inviscid
on aircraft [SAE PAPER 840940] Reynolds number and fan/ir subsonic transport inlet distortic The history and evolution of a Techniques for accommodatio on a mildly statically unstable a Flight systems of future commodation Ilyushin bureau designer on fi Calculation and display of a ircraft inbound to Heathrow Ai [AD-A151991]	p 570 A85-33752 nlet coupling effects on p 544 A85-34011 aeronautical meteorology p 608 A85-35957 ng control effector failures irplane p 584 A85-35982 mercial aircraft p 567 A85-36426 uel conservation research p 564 N85-25231 stack departure times for irport p 568 N85-25241	Nonlinear conical flow A compatible mixed de method for the design of A method for predictin an aerofoil Computation of stee flux-difference/splitting m Knudsen layer charact body in hypersonic rarefic Comparison of inviscid an interferometrically mea
on aircraft [SAE PAPER 840940] Reynolds number and fan/ir subsonic transport inlet distortic The history and evolution of a Techniques for accommodatio on a mildly statically unstable a Flight systems of future comments Ilyushin bureau designer on for Calculation and display of aircraft inbound to Heathrow Ai [AD-A151991] Demonstration of relaxed st	p 570 A85-33752 nlet coupling effects on p 544 A85-34011 aeronautical meteorology p 608 A85-35957 ng control effector failures irplane p 584 A85-35982 mercial aircraft p 567 A85-36426 uel conservation research p 564 N85-25231 stack departure times for riport p 568 N85-25241 ability on a commercial	Nonlinear conical flow A compatible mixed de method for the design of A method for predictin an aerofoil Computation of stea flux-difference/splitting m Knudsen layer charact body in hypersonic rarefle Comparison of inviscid an interferometrically mea
on aircraft [SAE PAPER 840940] Reynolds number and fan/ir subsonic transport inlet distortic The history and evolution of a Techniques for accommodati on a mildly statically unstable a Flight systems of future commodati llyushin bureau designer on fi Calculation and display of aircraft inbound to Heathrow Ai [AD-A151991] Demonstration of relaxed st transport	p 570 A85-33752 nlet coupling effects on p 544 A85-34011 aeronautical meteorology p 608 A85-35957 ng control effector failures irplane p 584 A85-35982 mercial aircraft p 567 A85-36426 uel conservation research p 564 N85-25231 stack departure times for irport p 568 N85-25241 ability on a commercial p 590 N85-26745	Nonlinear conical flow A compatible mixed de method for the design of A method for predictin, an aerofoil Computation of stee flux-difference/splitting m Knudsen layer charact body in hypersonic rarefic Comparison of inviscid an interferometrically met An aerodynamic the aeroacoustics
on aircraft [SAE PAPER 840940] Reynolds number and fan/ir subsonic transport inlet distortic The history and evolution of a Techniques for accommodation a mildly statically unstable a Flight systems of future commodation and display of saircraft inbound to Heathrow Ai [AD-A151991] Demonstration of relaxed st transport Realisation of relaxed static	p 570 A85-33752 nlet coupling effects on p 544 A85-34011 aeronautical meteorology p 608 A85-35957 ng control effector failures irplane p 584 A85-35982 mercial aircraft p 567 A85-36426 uel conservation research p 564 N85-25231 stack departure times for irport p 568 N85-25241 ability on a commercial p 590 N85-26745	Nonlinear conical flow A compatible mixed de method for the design of A method for predictin an aerofoil Computation of stee flux-difference/splitting m Knudsen layer charact body in hypersonic rarefic Comparison of inviscid an interferometrically mea
on aircraft [SAE PAPER 840940] Reynolds number and fan/ir subsonic transport inlet distortic The history and evolution of a Techniques for accommodatio on a mildly statically unstable a Flight systems of future commodation Ilyushin bureau designer on for aircraft inbound to Heathrow Ai [AD-A151991] Demonstration of relaxed statics transport	p 570 A85-33752 nlet coupling effects on p 544 A85-34011 aeronautical meteorology p 608 A85-35957 ng control effector failures irrplane p 584 A85-35982 mercial aircraft p 567 A85-36426 uel conservation research p 564 N85-25231 stack departure times for riport p 568 N85-25241 ability on a commercial p 590 N85-26745 stability on a commercial p 590 N85-26746	Nonlinear conical flow A compatible mixed de method for the design of A method for predictin, an aerofoil Computation of stee flux-difference/splitting m Knudsen layer charact body in hypersonic rarefic Comparison of inviscid an interferometrically mer An aerodynamic the aeroacoustics Perturbations of a tran waves Accelerated converger
on aircraft [SAE PAPER 840940] Reynolds number and fan/ir subsonic transport inlet distortic The history and evolution of a Techniques for accommodatio on a mildly statically unstable a Flight systems of future commellyushin bureau designer on for aircraft inbound to Heathrow Ai [AD-A151991] Demonstration of relaxed static transport Realisation of relaxed static transport COMMUNICATION NETWORKS	p 570 A85-33752 nlet coupling effects on p 544 A85-34011 aeronautical meteorology p 608 A85-35957 ng control effector failures lirplane p 584 A85-35982 mercial aircraft p 567 A85-36426 uel conservation research p 564 N85-25231 stack departure times for riport p 568 N85-25241 ability on a commercial p 590 N85-26745 stability on a commercial p 590 N85-26746	Nonlinear conical flow A compatible mixed de method for the design of A method for predictin an aerofoil Computation of stea flux-difference/spitting m Knudsen layer charact body in hypersonic rarefic Comparison of inviscid an interferometrically mea An aerodynamic the aeroacoustics Perturbations of a tran waves
on aircraft [SAE PAPER 840940] Reynolds number and fan/ir subsonic transport inlet distortic The history and evolution of a Techniques for accommodatio on a mildly statically unstable a Flight systems of future commendation llyushin bureau designer on fi Calculation and display of aircraft inbound to Heathrow Ai [AD-A151991] Demonstration of relaxed st transport Realisation of relaxed static transport COMMUNICATION NETWORKS Design and specification of	p 570 A85-33752 nlet coupling effects on p 544 A85-34011 aeronautical meteorology p 608 A85-35957 ng control effector failures irplane p 564 A85-35982 mercial aircraft p 567 A85-36426 uel conservation research p 564 N85-25231 stack departure times for rrport p 568 N85-25241 ability on a commercial p 590 N85-26745 stability on a commercial p 590 N85-26746 of a local area network	Nonlinear conical flow A compatible mixed de method for the design of A method for predictin an aerofoil Computation of stee flux-difference/splitting m Knudsen layer charact body in hypersonic rarefic Comparison of inviscid an interferometrically mea An aerodynamic the aeroacoustics Perturbations of a tran waves Accelerated converger Euler scheme using van de
on aircraft [SAE PAPER 840940] Reynolds number and fan/ir subsonic transport inlet distortic The history and evolution of a Techniques for accommodatio on a mildly statically unstable a Flight systems of future commodation Ilyushin bureau designer on for Calculation and display of a aircraft inbound to Heathrow Ai [AD-A151991] Demonstration of relaxed st transport Realisation of relaxed static transport COMMUNICATION NETWORKS Design and specification architecture for use in real-time	p 570 A85-33752 nlet coupling effects on p 544 A85-34011 aeronautical meteorology p 608 A85-35957 ng control effector failures irplane p 584 A85-35982 mercial aircraft p 567 A85-36426 uel conservation research p 564 N85-25231 stack departure times for riport p 568 N85-25241 ability on a commercial p 590 N85-26745 stability on a commercial p 590 N85-26746 of a local area network effight simulation	Nonlinear conical flow A compatible mixed de method for the design of A method for predictin, an aerofoil Computation of stee flux-difference/splitting m Knudsen layer charact body in hypersonic rarefic Comparison of inviscid an interferometrically mer An aerodynamic the aeroacoustics Perturbations of a tran waves Accelerated converger
on aircraft [SAE PAPER 840940] Reynolds number and fan/ir subsonic transport inlet distortic The history and evolution of a Techniques for accommodatio on a mildly statically unstable a Flight systems of future commended in the systems of future commended in the systems of systems of succession of the systems of succession of succession of relaxed static transport Realisation of relaxed static transport COMMUNICATION NETWORKS Design and specification of architecture for use in real-time [AD-A152242]	p 570 A85-33752 nlet coupling effects on p 544 A85-34011 aeronautical meteorology p 608 A85-35957 ng control effector failures irplane p 584 A85-35982 mercial aircraft p 567 A85-36426 uel conservation research p 564 N85-25231 stack departure times for report p 568 N85-25241 ability on a commercial p 590 N85-26745 stability on a commercial p 590 N85-26746 of a local area network of flight simulation p 594 N85-26762	Nonlinear conical flow A compatible mixed de method for the design of A method for predictin, an aerofoil Computation of stee flux-difference/splitting m Knudsen layer charact body in hypersonic rarefic Comparison of inviscid an interferometrically med An aerodynamic the aeroacoustics Perturbations of a tran waves Accelerated converger Euler scheme using van of Determination of forwa
on aircraft [SAE PAPER 840940] Reynolds number and fan/ir subsonic transport inlet distortic The history and evolution of a Techniques for accommodation a mildly statically unstable a Flight systems of future commodation and display of aircraft inbound to Heathrow Ai [AD-A151991] Demonstration of relaxed st transport Realisation of relaxed static transport COMMUNICATION NETWORKS Design and specification of architecture for use in real-time [AD-A152242] COMMUNICATION SATELLITES	p 570 A85-33752 nlet coupling effects on p 544 A85-34011 aeronautical meteorology p 608 A85-35957 ng control effector failures irplane p 564 A85-35982 mercial aircraft p 567 A85-36426 uel conservation research p 564 N85-25231 stack departure times for rrport p 568 N85-25241 ability on a commercial p 590 N85-26745 stability on a commercial p 590 N85-26746 of a local area network effight simulation p 594 N85-26762	Nonlinear conical flow A compatible mixed de method for the design of A method for predictin an aerofoil Computation of stee flux-difference/splitting m Knudsen layer charact body in hypersonic rarefic Comparison of inviscid an interferometrically mea An aerodynamic the aeroacoustics Perturbations of a tran waves Accelerated converger Euler scheme using van de
on aircraft [SAE PAPER 840940] Reynolds number and fan/ir subsonic transport inlet distortic The history and evolution of a Techniques for accommodation a mildly statically unstable a Flight systems of future commodation and display of saircraft inbound to Heathrow Ai [AD-A151991] Demonstration of relaxed static transport COMMUNICATION NETWORKS Design and specification architecture for use in real-time [AD-A152242] COMMUNICATION SATELLITES Satellite communication performance in the substance of the same and the same architecture for use in real-time [AD-A152242] COMMUNICATION SATELLITES Satellite communication performance in the same architecture for use in real-time [AD-A152242] COMMUNICATION SATELLITES Satellite communication performance in the same architecture for use in real-time [AD-A152242] COMMUNICATION SATELLITES Satellite communication performance in the same architecture for use in real-time [AD-A152242] COMMUNICATION SATELLITES Satellite communication performance in the same architecture for use in real-time [AD-A152242] COMMUNICATION SATELLITES Satellite communication performance in the same architecture for use in real-time [AD-A152242] COMMUNICATION SATELLITES Satellite communication performance in the same architecture for use in real-time [AD-A152242]	p 570 A85-33752 nlet coupling effects on p 544 A85-34011 aeronautical meteorology p 608 A85-35957 ng control effector failures irplane p 584 A85-35982 mercial aircraft p 567 A85-36426 uel conservation research p 564 N85-25231 stack departure times for irport p 568 N85-25241 ability on a commercial p 590 N85-26745 stability on a commercial p 590 N85-26746 of a local area network of flight simulation p 594 N85-26762	Nonlinear conical flow A compatible mixed de method for the design of A method for predictin an aerofoil Computation of stea flux-difference/splitting m Knudsen layer charact body in hypersonic rarefic Comparison of inviscid an interferometrically mea An aerodynamic the aeroacoustics Perturbations of a tran waves Accelerated converger Euler scheme using van of Determination of forwa
on aircraft [SAE PAPER 840940] Reynolds number and fan/ir subsonic transport inlet distortic The history and evolution of a Techniques for accommodatio on a mildly statically unstable a Flight systems of future comr llyushin bureau designer on fi Calculation and display of a ircraft inbound to Heathrow Ai [AD-A151991] Demonstration of relaxed st transport Realisation of relaxed static transport COMMUNICATION NETWORKS Design and specification a architecture for use in real-time [AD-A152242] COMMUNICATION SATELLITES Satellite communication perfe for aircraft systems	p 570 A85-33752 nlet coupling effects on p 544 A85-34011 aeronautical meteorology p 608 A85-35957 ng control effector failures irplane p 564 A85-35982 mercial aircraft p 567 A85-36426 uel conservation research p 564 N85-25231 stack departure times for rrport p 568 N85-25241 ability on a commercial p 590 N85-26745 stability on a commercial p 590 N85-26746 of a local area network effight simulation p 594 N85-26762	Nonlinear conical flow A compatible mixed de method for the design of A method for predictin, an aerofoil Computation of steat flux-difference/splitting m Knudsen layer charact body in hypersonic rarefic Comparison of inviscid an interferometrically mea An aerodynamic the aeroacoustics Perturbations of a tran waves Accelerated converger Euler scheme using van of Determination of forwa Grid generation for win Assessment of prelim
on aircraft [SAE PAPER 840940] Reynolds number and fan/ir subsonic transport inlet distortic The history and evolution of a Techniques for accommodation a mildly statically unstable a Flight systems of future commodation and display of saircraft inbound to Heathrow Ai [AD-A151991] Demonstration of relaxed static transport Realisation of relaxed static transport COMMUNICATION NETWORKS Design and specification or architecture for use in real-time [AD-A15242] COMMUNICATION SATELLITES Satellite communication performance in the static transport COMMUNICATION SATELLITES Satellite communication performance in the static transport COMMUNICATION SATELLITES Satellite communication performance in the static transport COMPACTING	p 570 A85-33752 nlet coupling effects on p 544 A85-34011 aeronautical meteorology p 608 A85-35957 ng control effector failures irplane p 564 A85-35982 mercial aircraft p 567 A85-36426 uel conservation research p 564 N85-25231 stack departure times for rrport p 568 N85-25241 ability on a commercial p 590 N85-26745 stability on a commercial p 590 N85-26746 of a local area network of flight simulation p 594 N85-26762 commance evaluation model p 566 A85-34490	Nonlinear conical flow A compatible mixed de method for the design of A method for predictin an aerofoil Computation of stea flux-difference/splitting m Knudsen layer charact body in hypersonic rarefic Comparison of inviscid an interferometrically mea An aerodynamic the aeroacoustics Perturbations of a tran waves Accelerated converger Euler scheme using van of Determination of forwa
on aircraft [SAE PAPER 840940] Reynolds number and fan/ir subsonic transport inlet distortic The history and evolution of a Techniques for accommodation a mildly statically unstable a Flight systems of future commodation and display of saircraft inbound to Heathrow Ai [AD-A151991] Demonstration of relaxed static transport COMMUNICATION NETWORKS Design and specification architecture for use in real-time [AD-A152242] COMMUNICATION SATELLITES Satellite communication perforaircraft systems COMPACTING Modification of titanium p	p 570 A85-33752 nlet coupling effects on p 544 A85-34011 aeronautical meteorology p 608 A85-35957 ng control effector failures irplane p 584 A85-35982 mercial aircraft p 567 A85-36426 uel conservation research p 564 N85-25231 stack departure times for irport p 568 N85-25241 ability on a commercial p 590 N85-26745 stability on a commercial p 590 N85-26746 of a local area network of light simulation p 594 N85-26762 formance evaluation model p 566 A85-34490 bowder metallurgy alloy	Nonlinear conical flow A compatible mixed de method for the design of A method for predictin an aerofoil Computation of stee flux-difference/splitting m Knudsen layer charact body in hypersonic rarefic Comparison of inviscid an interferometrically mea An aerodynamic the aeroacoustics Perturbations of a tran waves Accelerated converger Euler scheme using van of Determination of forwa Grid generation for win Assessment of prelin wing leading-edge vortex
on aircraft [SAE PAPER 840940] Reynolds number and fan/ir subsonic transport inlet distortic The history and evolution of a Techniques for accommodation a mildly statically unstable a Flight systems of future commodation and display of saircraft inbound to Heathrow Ai [AD-A151991] Demonstration of relaxed static transport COMMUNICATION NETWORKS Design and specification architecture for use in real-time [AD-A152242] COMMUNICATION SATELLITES Satellite communication performance in the systems COMPACTING Modification of titanium periorstructures by strain	p 570 A85-33752 nlet coupling effects on p 544 A85-34011 aeronautical meteorology p 608 A85-35957 ng control effector failures irplane p 584 A85-35982 mercial aircraft p 567 A85-36426 uel conservation research p 564 N85-25231 stack departure times for rport p 568 N85-25241 ability on a commercial p 590 N85-26745 stability on a commercial p 590 N85-26746 of a local area network of flight simulation p 594 N85-26762 commance evaluation model p 566 A85-34490 boowder metallurgy alloy energizing and rapid	Nonlinear conical flow A compatible mixed de method for the design of A method for predicting an aerofoil Computation of steat flux-difference/splitting m Knudsen layer charact body in hypersonic rarefice Comparison of inviscid an interferometrically met An aerodynamic the aeroacoustics Perturbations of a tran waves Accelerated converger Euler scheme using van of Determination of forwa Grid generation for win Assessment of pretin wing leading-edge vortex An inverse boundary
on aircraft [SAE PAPER 840940] Reynolds number and fan/ir subsonic transport inlet distortic The history and evolution of a Techniques for accommodation a mildly statically unstable a Flight systems of future commodation and display of aircraft inbound to Heathrow Ai [AD-A151991] Demonstration of relaxed static transport Realisation of relaxed static transport COMMUNICATION NETWORKS Design and specification or architecture for use in real-time [AD-A15242] COMMUNICATION SATELLITES Satellite communication perfor aircraft systems COMPACTING Modification of titanium princrostructures by strain omni-directional compaction	p 570 A85-33752 nlet coupling effects on p 544 A85-34011 aeronautical meteorology p 608 A85-35957 ng control effector failures irplane p 584 A85-35982 mercial aircraft p 567 A85-36426 uel conservation research p 564 N85-25231 stack departure times for irport p 568 N85-25241 ability on a commercial p 590 N85-26745 stability on a commercial p 590 N85-26746 of a local area network of light simulation p 594 N85-26762 formance evaluation model p 566 A85-34490 bowder metallurgy alloy	Nonlinear conical flow A compatible mixed de method for the design of A method for predictin, an aerofoil Computation of stee flux-difference/splitting m Knudsen layer charact body in hypersonic rarefic Comparison of inviscid an interferometrically mee An aerodynamic the aeroacoustics Perturbations of a tran waves Accelerated converger Euler scheme using van of Determination of forwa Grid generation for win Assessment of pretin wing leading-edge vortex An inverse boundary component airfoil design
on aircraft [SAE PAPER 840940] Reynolds number and fan/ir subsonic transport inlet distortic The history and evolution of a Techniques for accommodation a mildly statically unstable a Flight systems of future commodation and display of saircraft inbound to Heathrow Ai [AD-A151991] Demonstration of relaxed static transport COMMUNICATION NETWORKS Design and specification of architecture for use in real-time [AD-A152242] COMMUNICATION SATELLITES Satellite communication performer aircraft systems COMPACTING Modification of titanium pricrostructures by strain ormi-directional compaction COMPARISON	p 570 A85-33752 nlet coupling effects on p 544 A85-34011 aeronautical meteorology p 608 A85-35957 ng control effector failures irplane p 584 A85-35982 mercial aircraft p 567 A85-36426 uel conservation research p 564 N85-25231 stack departure times for irport p 568 N85-25241 ability on a commercial p 590 N85-26745 stability on a commercial p 590 N85-26746 of a local area network of light simulation p 594 N85-26762 formance evaluation model p 566 A85-34490 bowder metallurgy alloy energizing and rapid p 596 A85-35524	Nonlinear conical flow A compatible mixed de method for the design of A method for predicting an aerofoil Computation of steat flux-difference/splitting m Knudsen layer charact body in hypersonic rarefice Comparison of inviscid an interferometrically met An aerodynamic the aeroacoustics Perturbations of a tran waves Accelerated converger Euler scheme using van of Determination of forwa Grid generation for win Assessment of pretin wing leading-edge vortex An inverse boundary
on aircraft [SAE PAPER 840940] Reynolds number and fan/ir subsonic transport inlet distortic The history and evolution of a Techniques for accommodation a mildly statically unstable a Flight systems of future commodation and display of saircraft inbound to Heathrow Ai [AD-A151991] Demonstration of relaxed static transport Realisation of relaxed static transport COMMUNICATION NETWORKS Design and specification architecture for use in real-time [AD-A152242] COMMUNICATION SATELLITES Satellite communication performation of transport of the saircraft systems COMPACTING Modification of titanium performation of transport of the saircraft systems COMPACTING Modification of titanium performation of transport of the saircraft systems COMPACTING Modification of transport of	p 570 A85-33752 nlet coupling effects on p 544 A85-34011 aeronautical meteorology p 608 A85-35957 ng control effector failures irplane p 584 A85-35982 mercial aircraft p 567 A85-36426 uel conservation research p 564 N85-25231 stack departure times for rport p 568 N85-25241 ability on a commercial p 590 N85-26745 stability on a commercial p 590 N85-26746 of a local area network flight simulation p 594 N85-26762 formance evaluation model p 566 A85-34490 boowder metallurgy alloy energizing and rapid p 596 A85-35524	Nonlinear conical flow A compatible mixed de method for the design of A method for predictin, an aerofoil Computation of stee flux-difference/splitting m Knudsen layer charact body in hypersonic rarefic Comparison of inviscid an interferometrically mee An aerodynamic the aeroacoustics Perturbations of a tran waves Accelerated converger Euler scheme using van of Determination of forwa Grid generation for win Assessment of pretin wing leading-edge vortex An inverse boundary component airfoil design
on aircraft [SAE PAPER 840940] Reynolds number and fan/ir subsonic transport inlet distortic The history and evolution of a Techniques for accommodation a mildly statically unstable a Flight systems of future commodation and display of saircraft inbound to Heathrow Ai [AD-A151991] Demonstration of relaxed static transport Realisation of relaxed static transport COMMUNICATION NETWORKS Design and specification of architecture for use in real-time [AD-A152242] COMMUNICATION SATELLITES Satellite communication perform aircraft systems COMPACTING Modification of titanium principostructures by strain ormi-directional compaction COMPARISON	p 570 A85-33752 nlet coupling effects on p 544 A85-34011 aeronautical meteorology p 608 A85-35957 ng control effector failures irplane p 564 A85-35982 mercial aircraft p 567 A85-36426 uel conservation research p 564 N85-25231 stack departure times for report p 568 N85-25231 ability on a commercial p 590 N85-26745 stability on a commercial p 590 N85-26745 of a local area network flight simulation p 594 N85-26762 formance evaluation model p 566 A85-34490 cowder metallurgy alloy energizing and rapid p 596 A85-35524 se performance using pundary-layer analyses	Nonlinear conical flow A compatible mixed de method for the design of A method for predictin an aerofoil Computation of stee flux-difference/splitting m Knudsen layer charact body in hypersonic rarefic Comparison of inviscid an interferometrically mea An aerodynamic the aeroacoustics Perturbations of a tran waves Accelerated converger Euler scheme using van of Determination of forwa Grid generation for win Assessment of prelin wing leading-edge vortex An inverse boundary component airfoil design A fast algorithm of the
on aircraft [SAE PAPER 840940] Reynolds number and fan/ir subsonic transport inlet distortic The history and evolution of a Techniques for accommodation a mildly statically unstable a Flight systems of future commodation and display of saircraft inbound to Heathrow Ai [AD-A151991] Demonstration of relaxed static transport Realisation of relaxed static transport COMMUNICATION NETWORKS Design and specification architecture for use in real-time [AD-A152242] COMMUNICATION SATELLITES Satellite communication perform aircraft systems COMPACTING Modification of titanium principrostructures by strain ormi-directional compaction COMPARISON Predicted turbine stage quasi-three-dimensional and bo	p 570 A85-33752 nlet coupling effects on p 544 A85-34011 aeronautical meteorology p 608 A85-35957 ng control effector failures irplane p 584 A85-35982 mercial aircraft p 567 A85-36426 uel conservation research p 564 N85-25231 stack departure times for rport p 568 N85-25241 ability on a commercial p 590 N85-26745 stability on a commercial p 590 N85-26746 of a local area network flight simulation p 594 N85-26762 formance evaluation model p 566 A85-34490 boowder metallurgy alloy energizing and rapid p 596 A85-35524	Nonlinear conical flow A compatible mixed de method for the design of A method for predictin, an aerofoil Computation of steat flux-difference/splitting m Knudsen layer charact body in hypersonic rarefic Comparison of inviscid an interferometrically mea An aerodynamic the aeroacoustics Perturbations of a tran waves Accelerated converger Euler scheme using van of Determination of forwa Grid generation for win Assessment of prelin wing leading-edge vortex An inverse boundary component airfoil design A stallgorithm of the computation of the trans-
on aircraft [SAE PAPER 840940] Reynolds number and fan/ir subsonic transport inlet distortic The history and evolution of a Techniques for accommodatio on a mildly statically unstable a Flight systems of future commodatio llyushin bureau designer on for the commodation and display of aircraft inbound to Heathrow Ai [AD-A151991] Demonstration of relaxed static transport Realisation of relaxed static transport COMMUNICATION NETWORKS Design and specification architecture for use in real-time [AD-A152242] COMMUNICATION SATELLITES Satellite communication performic aircraft systems COMPACTING Modification of titanium performic commodification of titanium performic discontinuous performic discontinuo	p 570 A85-33752 nlet coupling effects on p 544 A85-34011 aeronautical meteorology p 608 A85-35957 ng control effector failures lirplane p 584 A85-35982 mercial aircraft p 567 A85-36426 uel conservation research p 564 N85-25231 stack departure times for report p 568 N85-25241 ability on a commercial p 590 N85-26745 stability on a commercial p 590 N85-26746 of a local area network of flight simulation p 594 N85-26762 formance evaluation model p 566 A85-34490 cowder metallurgy alloy energizing and rapid p 596 A85-35524 e performance using pundary-layer analyses p 580 A85-34013	Nonlinear conical flow A compatible mixed de method for the design of A method for predictin, an aerofoil Computation of stee flux-difference/splitting m Knudsen layer charact body in hypersonic rarefic Comparison of inviscid an interferometrically mea An aerodynamic the aeroacoustics Perturbations of a tran waves Accelerated converger Euler scheme using van of Determination of forwa Grid generation for win Assessment of prelin wing leading-edge vortex An inverse boundary component airfoil design A fast algorithm of the computation of the trans with the conservative full
on aircraft [SAE PAPER 840940] Reynolds number and fan/ir subsonic transport inlet distortic The history and evolution of a Techniques for accommodation a mildly statically unstable a Flight systems of future commodation and display of aircraft inbound to Heathrow Ai [AD-A151991] Demonstration of relaxed static transport Realisation of relaxed static transport COMMUNICATION NETWORKS Design and specification architecture for use in real-time [AD-A15242] COMMUNICATION SATELLITES Satellite communication perfora aircraft systems COMPACTING Modification of titanium pricrostructures by strain omni-directional compaction COMPARISON Predicted turbine stage quasi-three-dimensional and be COMPENSATORS Flight control system recor	p 570 A85-33752 nlet coupling effects on p 544 A85-34011 aeronautical meteorology p 608 A85-35957 ng control effector failures lirplane p 584 A85-35982 mercial aircraft p 567 A85-36426 uel conservation research p 564 N85-25231 stack departure times for report p 568 N85-25241 ability on a commercial p 590 N85-26745 stability on a commercial p 590 N85-26746 of a local area network of flight simulation p 594 N85-26762 formance evaluation model p 566 A85-34490 cowder metallurgy alloy energizing and rapid p 596 A85-35524 e performance using pundary-layer analyses p 580 A85-34013	Nonlinear conical flow A compatible mixed de method for the design of A method for predictin an aerofoil Computation of stea flux-difference/spitting m Knudsen layer charact body in hypersonic rarefic Comparison of inviscid an interferometrically mea An aerodynamic the aeroacoustics Perturbations of a tran waves Accelerated converger Euler scheme using van of Determination of forwa Grid generation for win Assessment of prelin wing leading-edge vortex An inverse boundary component airfoil design A fast algorithm of the computation of the trans with the conservative full
on aircraft [SAE PAPER 840940] Reynolds number and fan/ir subsonic transport inlet distortic The history and evolution of a Techniques for accommodation a mildly statically unstable a Flight systems of future commodation and display of a aircraft inbound to Heathrow Ai [AD-A151991] Demonstration of relaxed st transport COMMUNICATION NETWORKS Design and specification of architecture for use in real-time [AD-A152242] COMMUNICATION SATELLITES Satellite communication performation of titanium per	p 570 A85-33752 nlet coupling effects on p 544 A85-34011 aeronautical meteorology p 608 A85-35957 ng control effector failures irplane p 584 A85-35982 mercial aircraft p 567 A85-36426 uel conservation research p 564 N85-25231 stack departure times for irport p 568 N85-25241 ability on a commercial p 590 N85-26745 stability on a commercial p 590 N85-26746 of a local area network of light simulation p 594 N85-26762 formance evaluation model p 566 A85-34490 bowder metallurgy alloy energizing and rapid p 596 A85-35524 e performance using pundary-layer analyses p 580 A85-34013 infiguration design using	Nonlinear conical flow A compatible mixed de method for the design of A method for predictin, an aerofoil Computation of stee flux-difference/splitting m Knudsen layer charact body in hypersonic rarefic Comparison of inviscid an interferometrically mea An aerodynamic the aeroacoustics Perturbations of a tran waves Accelerated converger Euler scheme using van of Determination of forwa Grid generation for win Assessment of prelin wing leading-edge vortex An inverse boundary component airfoil design A fast algorithm of the computation of the trans with the conservative full
on aircraft [SAE PAPER 840940] Reynolds number and fan/ir subsonic transport inlet distortic The history and evolution of a Techniques for accommodatio on a mildly statically unstable a Flight systems of future commodatio lives a static systems of future commodatio Calculation and display of a sircraft inbound to Heathrow Ai [AD-A151991] Demonstration of relaxed static transport Realisation of relaxed static transport COMMUNICATION NETWORKS Design and specification architecture for use in real-time [AD-A152242] COMMUNICATION SATELLITES Satellite communication perfora ircraft systems COMPACTING Modification of titanium perfora ircraft systems COMPACTING COMPACTION Predicted turbine stage quasi-three-dimensional and bo COMPENSATORS Flight control system recorquantitative feedback theory [AD-A151771]	p 570 A85-33752 nlet coupling effects on p 544 A85-34011 aeronautical meteorology p 608 A85-35957 ng control effector failures lirplane p 584 A85-35982 mercial aircraft p 567 A85-36426 uel conservation research p 564 N85-25231 stack departure times for report p 568 N85-25241 ability on a commercial p 590 N85-26745 stability on a commercial p 590 N85-26746 of a local area network of flight simulation p 594 N85-26762 formance evaluation model p 566 A85-34490 cowder metallurgy alloy energizing and rapid p 596 A85-35524 e performance using pundary-layer analyses p 580 A85-34013	Nonlinear conical flow A compatible mixed de method for the design of A method for predictin, an aerofoil Computation of steet flux-difference/splitting m Knudsen layer charact body in hypersonic rarefic Comparison of inviscid an interferometrically med An aerodynamic the aeroacoustics Perturbations of a tran waves Accelerated converger Euler scheme using van of Determination of forwal Grid generation for win Assessment of prelim wing leading-edge vortex An inverse boundary component airfoil design A fast algorithm of the computation of the trans with the conservative full A mixed finite differen external transonic flow fie
on aircraft [SAE PAPER 840940] Reynolds number and fan/ir subsonic transport inlet distortic The history and evolution of a Techniques for accommodation a mildly statically unstable a Flight systems of future commodation and display of aircraft inbound to Heathrow Ai [AD-A151991] Demonstration of relaxed static transport Realisation of relaxed static transport COMMUNICATION NETWORKS Design and specification or architecture for use in real-time [AD-A152942] COMMUNICATION SATELLITES Satellite communication perfora aircraft systems COMPACTING Modification of titanium perfora aircraft systems COMPACTING Modification of titanium perfora aircraft systems COMPACTING Predicted turbine stage quasi-three-dimensional and both COMPENSATORS Flight control system recor quantitative feedback theory [AD-A151771] COMPOSITE MATERIALS	p 570 A85-33752 nlet coupling effects on p 544 A85-34011 aeronautical meteorology p 608 A85-35957 ng control effector failures irplane p 564 A85-35982 mercial aircraft p 567 A85-36426 uel conservation research p 564 N85-25231 stack departure times for roort p 568 N85-25241 ability on a commercial p 590 N85-26745 stability on a commercial p 590 N85-26745 of a local area network of flight simulation p 594 N85-26762 ormance evaluation model p 566 A85-34490 bowder metallurgy alloy energizing and rapid p 596 A85-35524 e performance using pundary-layer analyses p 580 A85-34013 infiguration design using	Nonlinear conical flow A compatible mixed de method for the design of A method for predictinan aerofoil Computation of stee flux-difference/splitting m Knudsen layer charact body in hypersonic rarefic Comparison of inviscid an interferometrically mea. An aerodynamic the aeroacoustics Perturbations of a tran waves Accelerated converger Euler scheme using van design of the secondary of the secon
on aircraft [SAE PAPER 840940] Reynolds number and fan/ir subsonic transport inlet distortic The history and evolution of a Techniques for accommodation a mildly statically unstable a Flight systems of future commodation at mildly statically unstable a Flight systems of future commodation at mildly statically unstable a Flight systems of future commodation at mildly statically unstable a Flight systems of future commodation at mildly statically unstable a [AD-A151991] Demonstration and display of saircraft inbound to Heathrow Ai [AD-A151991] Demonstration of relaxed static transport COMMUNICATION NETWORKS Design and specification of architecture for use in real-time [AD-A152242] COMMUNICATION SATELLITES Satellite communication performer of systems COMPACTING Modification of titanium performer of the systems COMPACTING Modification of titanium performer of the systems COMPACTING Predicted turbine stage quasi-three-dimensional and both compaction COMPENSATORS Flight control system recording quasi-three-dimensional and both compaction COMPENSATORS Flight control system recording the syst	p 570 A85-33752 nlet coupling effects on p 544 A85-34011 aeronautical meteorology p 608 A85-35957 ng control effector failures irplane p 584 A85-35982 mercial aircraft p 567 A85-36426 uel conservation research p 564 N85-25231 stack departure times for irport p 568 N85-25241 ability on a commercial p 590 N85-26745 stability on a commercial p 590 N85-26746 of a local area network of flight simulation p 594 N85-26762 formance evaluation model p 566 A85-34490 bowder metallurgy alloy energizing and rapid p 596 A85-35524 e performance using pundary-layer analyses p 580 A85-34013 infiguration design using p 587 N85-26722 e and technology	Nonlinear conical flow A compatible mixed de method for the design of A method for predicting an aerofoil Computation of steat flux-difference/splitting m Knudsen layer characted in hypersonic rarefice Comparison of inviscid an interferometrically mean control of the aeroacoustics Perturbations of a transwaves Accelerated converger Euler scheme using van design of the computation of forward Grid generation for win Assessment of preliming leading-edge vortex An inverse boundary component airfoil design of the transwith the conservative full A mixed finite different external transonic flow fice a study for calculatin concept
on aircraft [SAE PAPER 840940] Reynolds number and fan/ir subsonic transport inlet distortic. The history and evolution of a Techniques for accommodation a mildly statically unstable a Flight systems of future commodation at mildly statically unstable a Flight systems of future commodation at mildly statically unstable a Flight systems of future commodation at mildly statically unstable a light systems of future commodation and display of a aircraft inbound to Heathrow Ai [AD-A151991] Demonstration of relaxed static transport Realisation of relaxed static transport COMMUNICATION NETWORKS Design and specification architecture for use in real-time [AD-A152242] COMMUNICATION SATELLITES Satellite communication performic architecture for use in real-time [AD-A152242] COMMUNICATION SATELLITES Satellite communication performic reating systems COMPACTING Modification of titanium performic production compaction COMPARISON Predicted turbine stage quasi-three-dimensional and both compaction compaction compaction stage production stage quasi-three-dimensional and both compaction compa	p 570 A85-33752 nlet coupling effects on p 544 A85-34011 aeronautical meteorology p 608 A85-35957 ng control effector failures lirplane p 584 A85-35982 mercial aircraft p 567 A85-36426 uel conservation research p 564 N85-25231 stack departure times for report p 568 N85-25231 stack departure times for report p 590 N85-26745 stability on a commercial p 590 N85-26745 stability on a commercial p 590 N85-26746 of a local area network of flight simulation p 594 N85-26762 formance evaluation model p 566 A85-34490 conductor metallurgy alloy energizing and rapid p 596 A85-35524 se performance using pundary-layer analyses p 580 A85-34013 infiguration design using p 587 N85-26722 se and technology p 601 N85-25552	Nonlinear conical flow A compatible mixed de method for the design of A method for predictin, an aerofoil Computation of steat flux-difference/splitting m Knudsen layer charact body in hypersonic rarefic Comparison of inviscid an interferometrically met An aerodynamic the aeroacoustics Perturbations of a tran waves Accelerated converger Euler scheme using van of Determination of forwa Grid generation for win Assessment of prelin wing leading-edge vortex An inverse boundary component airfoil design A fast algorithm of th computation of the trans with the conservative full A mixed finite differen external transonic flow fie A study for calculatin concept Experimental investiga
on aircraft [SAE PAPER 840940] Reynolds number and fan/ir subsonic transport inlet distortic The history and evolution of a Techniques for accommodation a mildly statically unstable a Flight systems of future commodation and inlet systems of future commodation and isplay of a aircraft inbound to Heathrow Ai [AD-A151991] Demonstration of relaxed static transport Realisation of relaxed static transport COMMUNICATION NETWORKS Design and specification architecture for use in real-time [AD-A15242] COMMUNICATION SATELLITES Satellite communication perfora aircraft systems COMPACTING Modification of titanium perfora aircraft systems COMPARISON Predicted turbine stage quasi-three-dimensional and both COMPENSATORS Flight control system reconquantitative feedback theory [AD-A151771] COMPOSITE MATERIALS West Europe report: Science [JPRS-WST-84-012] MBB uses new CFC form	p 570 A85-33752 nlet coupling effects on p 544 A85-34011 aeronautical meteorology p 608 A85-35957 ng control effector failures irplane p 564 A85-35982 mercial aircraft p 567 A85-36426 uel conservation research p 564 N85-25231 stack departure times for report p 568 N85-25241 ability on a commercial p 590 N85-26745 stability on a commercial p 590 N85-26745 stability on a commercial p 590 N85-26746 of a local area network of light simulation p 594 N85-26762 formance evaluation model p 566 A85-34490 powder metallurgy alloy energizing and rapid p 596 A85-35524 a performance using pundary-layer analyses p 580 A85-34013 infiguration design using p 587 N85-26722 e and technology p 601 N85-25552 tool for titanium alloy air	Nonlinear conical flow A compatible mixed de method for the design of A method for predicting an aerofoil Computation of steat flux-difference/splitting m Knudsen layer characted in hypersonic rarefice Comparison of inviscid an interferometrically mean control of the aeroacoustics Perturbations of a transwaves Accelerated converger Euler scheme using van design of the computation of forward Grid generation for win Assessment of preliming leading-edge vortex An inverse boundary component airfoil design of the transwith the conservative full A mixed finite different external transonic flow fice a study for calculatin concept
on aircraft [SAE PAPER 840940] Reynolds number and fan/ir subsonic transport inlet distortic. The history and evolution of a Techniques for accommodatio on a mildly statically unstable a Flight systems of future commodation llyushin bureau designer on for the commodation and display of aircraft inbound to Heathrow Ai [AD-A151991] Demonstration of relaxed static transport Realisation of relaxed static transport COMMUNICATION NETWORKS Design and specification architecture for use in real-time [AD-A152242] COMMUNICATION SATELLITES Satellite communication performic aircraft systems COMPACTING Modification of titanium performic discounties and the commonity of the c	p 570 A85-33752 nlet coupling effects on p 544 A85-34011 aeronautical meteorology p 608 A85-35957 ng control effector failures lirplane p 584 A85-35982 mercial aircraft p 567 A85-36426 uel conservation research p 564 N85-25231 stack departure times for report p 568 N85-25231 stack departure times for report p 590 N85-26745 stability on a commercial p 590 N85-26745 stability on a commercial p 590 N85-26746 of a local area network of flight simulation p 594 N85-26762 formance evaluation model p 566 A85-34490 conductor metallurgy alloy energizing and rapid p 596 A85-35524 se performance using pundary-layer analyses p 580 A85-34013 infiguration design using p 587 N85-26722 se and technology p 601 N85-25552	Nonlinear conical flow A compatible mixed de method for the design of A method for predictin, an aerofoil Computation of steat flux-difference/splitting m Knudsen layer charact body in hypersonic rarefic Comparison of inviscid an interferometrically met An aerodynamic the aeroacoustics Perturbations of a tran waves Accelerated converger Euler scheme using van of Determination of forwa Grid generation for win Assessment of prelin wing leading-edge vortex An inverse boundary component airfoil design A fast algorithm of th computation of the trans with the conservative full A mixed finite differen external transonic flow fie A study for calculatin concept Experimental investiga

Design, raprication and test of composite curved frames	response analytical method p 573 A85-35748
for helicopter fuselage structure INASA-CR-172438I p 574 N85-25247	Wall-interference calculation of wind tunnel with
[NASA-CR-172438] p 574 N85-25247 COMPRESSIBILITY EFFECTS	octagonal sections using conformal mapping method
	p 592 A85-35750
	A method for the estimation of jet interferences
compressibility on lift and drag in the RAE 5m pressurised low-speed wind tunnel p 592 A85-34999	p 549 A85-35751
low-speed wind tunnel p 592 A85-34999 COMPRESSIBLE FLOW	A cryogenic high-Reynolds number transonic wind tunnel
	with pre-cooled and restricted flow p 592 A85-35752
	A locally linearized panel method for transubsonic flow
	past an oscillating wing p 549 A85-35755
aeroacoustics p 546 A85-35135	Transonic pressure distribution computations of a
Triangular finite element methods for the Euler	flexible wing p 549 A85-35756
equations p 601 A85-36414	Finite difference computation of the flow around airfoils
Numerical methods for the time dependent compressible	in two-dimensional transonic slotted wall wind tunnel
Navier-Stokes equations p 553 A85-36415	p 549 A85-35764
Gasdynamic evaluation of choking cascade turns [AD-A151854] p.603 N85-25776	•
	Advances in the study of separated flows
Recent progress in computational aerodynamics	p 550 A85-35765
p 558 N85-26626 COMPRESSOR BLADES	Some problems in discrete vortex numerical modelling
	on vortex motion behind a circular cylinder
A compatible mixed design and analysis finite element	p 550 A85-35766
method for the design of turbomachinery blades	A calculation of slender delta wing with leading-edge
p 599 A85-34706	separation by Quasi-Vortex-Lattice method
Influence of surface roughness on compressor blades	p 550 A85-35768
at high reynolds number in a two-dimensional cascade IAD-A151855 p 603 N85-25777	The split-coefficient matrix method for supersonic three
COMPRESSORS	dimensional flow p 550 A85-35771
	An implicit technique for computation of base flowfield
Procedure for the calculation of the characteristics of axial, respectively radial, one or multistage thermal flow	p 551 A85-35778
machines, taking into consideration also the effect of	A numerical study of the separation flow by
adjustable guide devices German thesis	Navier-Stokes equation past a circular cylinder and
p 598 A85-33402	sphere p 551 A85-35782
Configuration of a shock wave interacting with a centered	The aerodynamical calculation of the wing section with
compression fan p 544 A85-34379	separation p 551 A85-35784
An experimental study of aerodynamic damping	Numerical analysis of a 3-D separated flow
characteristics of a compressor annular cascade in high	p 552 A85-35792
speed flow and the visualization of annular cascade flow	A method computing viscous/inviscid interaction with
[NAL-TR-838] p 602 N85-25759	laminar separation p 552 A85-35795
COMPUTATION	Fundamentals of transonic flow Book p 552 A85-35810
Mathematical modeling of the AEDC (Arnold Engineering	Finite element solution of non-viscous flows in cascades
Development Center) propulsion wind tunnel (16T)	of blades p 552 A85-36335
[AD-A151293] p 593 N85-25275	Viscous influence in axisymmetric laminar supersonic
Recent progress in computational aerodynamics	flow over blunt bodies p 552 A85-36339
p 558 N85-26626	Design of a transonic flow with compression shock
Error reduction program combustor performance	p 553 A85-36344
evaluation codes	Numerical methods for the time dependent compressible
[NASA-CR-174776] p 610 N85-27584	Navier-Stokes equations p 553 A85-36415
COMPUTATIONAL FLUID DYNAMICS	Large CYBER 205 model of the Euler equations for
A numerical calculation of nonequilibrium flow past a	vortex-stretched turbulent flow around delta wings
wing in the approximation of a thin shock layer	p 553 A85-36675
p 544 A85-33593	Transonic Unsteady Aerodynamics and its Aeroelastic
Simulation of rotating stall by the vortex method	Applications
p 544 A85-34012	[AGARD-CP-374] p 542 N85-25171
Nonlinear conical flow Book p 544 A85-34273	Trends in computational capabilities for fluid dynamics
A compatible mixed design and analysis finite element	p 601 N85-25172
method for the design of turbornachinery blades	Numerical studies of unsteady transonic flow ove
p 599 A85-34706	oscillating airfoil p 554 N85-25174
A method for predicting unsteady potential flow about	Calculation of harmonic aerodynamic forces of aerofoils
an aerofoil p 545 A85-34707	and wings from the Euler equations p 554 N85-25177
Computation of steady supersonic flows by a	Calculation of unsteady transonic separated flows by
flux-difference/splitting method p 545 A85-34735	viscous-inviscid interaction p 554 N85-25178
Knudsen layer characteristics for a highly cooled blunt	A semi-empirical unsteady transonic method with
body in hypersonic rarefied flow p 545 A85-35127	supersonic free stream p 555 N85-25179
Comparison of inviscid and viscous computations with	Status and prospects of computational fluid dynamics
an interferometrically measured transonic flow	for unsteady transonic flow p 555 N85-25180
p 545 A85-35129	101 disteady fransonic flow p 355 1465-25160
	Improvement and extension of a numerical procedure
An aerodynamic theory based on time-domain	Improvement and extension of a numerical procedure for the three dimensional unsteady transonic flows
An aerodynamic theory based on time-domain aeroacoustics p 546 A85-35135	Improvement and extension of a numerical procedure for the three dimensional unsteady transonic flows p 555 N85-2518
An aerodynamic theory based on time-domain aeroacoustics p 546 A85-35135 Perturbations of a transonic flow with vanishing shock	Improvement and extension of a numerical procedure for the three dimensional unsteady transonic flows p.555 N85-2518: Application of time-linearized methods to oscillating
An aerodynamic theory based on time-domain aeroacoustics p. 546 A85-35135 Perturbations of a transonic flow with vanishing shock waves p. 546 A85-35152	Improvement and extension of a numerical procedure for the three dimensional unsteady transonic flows p 555 N85-2518: Application of time-linearized methods to oscillating wings in transonic flow and flutter p 585 N85-2518;
An aerodynamic theory based on time-domain aeroacoustics p 546 A85-35135 Perturbations of a transonic flow with vanishing shock waves p 546 A85-35152 Accelerated convergence of Jameson's finite-volume	Improvement and extension of a numerical procedure for the three dimensional unsteady transonic flows p.555. M85-2518. Application of time-linearized methods to oscillating wings in transonic flow and flutter p.585. N85-2518; Computation of unsteady transonic flows about
An aerodynamic theory based on time-domain aeroacoustics p 546 A85-35135 Perturbations of a transonic flow with vanishing shock waves p 546 A85-35152 Accelerated convergence of Jameson's finite-volume Euler scheme using van der Houwen integrators	Improvement and extension of a numerical procedur for the three dimensional unsteady transonic flows p 555 N85-2518: Application of time-linearized methods to oscillating wings in transonic flow and flutter p 585 N85-2518: Computation of unsteady transonic flows about two-dimensional and three-dimensional AGARD standard.
An aerodynamic theory based on time-domain aeroacoustics p-546 A85-35135 Perturbations of a transonic flow with vanishing shock waves p-546 A85-35152 Accelerated convergence of Jameson's finite-volume Euler scheme using van der Houwen integrators p-610 A85-35175	Improvement and extension of a numerical procedure for the three dimensional unsteady transonic flows p.555 N85-2518: Application of time-linearized methods to oscillating wings in transonic flow and flutter p.585 N85-2518: Computation of unsteady transonic flows about two-dimensional and three-dimensional AGARD standard configurations p.555 N85-2518:
An aerodynamic theory based on time-domain aeroacoustics p. 546 A85-35135 Perturbations of a transonic flow with vanishing shock waves p. 546 A85-35152 Accelerated convergence of Jameson's finite-volume Euler scheme using van der Houwen integrators p. 610 A85-35175 Determination of forward edge eddies in delta wings	Improvement and extension of a numerical procedure for the three dimensional unsteady transonic flows p 555 N85-2518: Application of time-linearized methods to oscillating wings in transonic flow and flutter p 585 N85-2518: Computation of unsteady transonic flows about two-dimensional and three-dimensional AGARD standard configurations p 555 N85-2518: Calculation of unsteady transonic flow around a high
An aerodynamic theory based on time-domain aeroacoustics p 546 A85-35135 Perturbations of a transonic flow with vanishing shock waves p 546 A85-35152 Accelerated convergence of Jameson's finite-volume Euler scheme using van der Houwen integrators p 610 A85-35175 Determination of forward edge eddies in delta wings p 547 A85-35260	Improvement and extension of a numerical procedure for the three dimensional unsteady transonic flows p 555 N85-2518. Application of time-linearized methods to oscillating wings in transonic flow and flutter p 585 N85-2518. Computation of unsteady transonic flows about two-dimensional and three-dimensional AGARD standard configurations p 555 N85-2518. Calculation of unsteady transonic flow around a high swept wing p 555 N85-2518.
An aerodynamic theory based on time-domain aeroacoustics Perturbations of a transonic flow with vanishing shock waves p 546 A85-35135 Accelerated convergence of Jameson's finite-volume Euler scheme using van der Houwen integrators p 610 A85-35175 Determination of forward edge eddies in delta wings p 547 A85-35260 Grid generation for wing-tail-fuselage configurations	Improvement and extension of a numerical procedur for the three dimensional unsteady transonic flows p 555 N85-2518: Application of time-linearized methods to oscillating wings in transonic flow and flutter p 585 N85-2518: Computation of unsteady transonic flows about two-dimensional and three-dimensional AGARD standard configurations p 555 N85-2518: Calculation of unsteady transonic flow around a high swept wing p 555 N85-2518: Unsteady transonic aerodynamic and aeroelastic
An aerodynamic theory based on time-domain aeroacoustics p-546 A85-35135 Perturbations of a transonic flow with vanishing shock waves p-546 A85-35152 Accelerated convergence of Jameson's finite-volume Euler scheme using van der Houwen integrators p-610 A85-35175 Determination of forward edge eddies in delta wings p-547 A85-35260 Grid generation for wing-tail-fuselage configurations p-547 A85-35579	Improvement and extension of a numerical procedure for the three dimensional unsteady transonic flows p 555 N85-2518: Application of time-linearized methods to oscillating wings in transonic flow and flutter p 585 N85-2518: Computation of unsteady transonic flows about two-dimensional and three-dimensional AGARD standard configurations p 555 N85-2518: Calculation of unsteady transonic flow around a high swept wing p 555 N85-2518: Unsteady transonic aerodynamic and aeroelastic calculations about airfoils and wings
An aerodynamic theory based on time-domain aeroacoustics p. 546 A85-35135 Perturbations of a transonic flow with vanishing shock waves p. 546 A85-35152 Accelerated convergence of Jameson's finite-volume Euler scheme using van der Houwen integrators p. 610 A85-35175 Determination of forward edge eddies in delta wings p. 547 A85-35260 Grid generation for wing-tail-fuselage configurations p. 547 A85-35579 Assessment of preliminary prediction techniques for	Improvement and extension of a numerical procedure for the three dimensional unsteady transonic flows p 555 N85-2518. Application of time-linearized methods to oscillating wings in transonic flow and flutter p 585 N85-2518. Computation of unsteady transonic flows about two-dimensional and three-dimensional AGARD standard configurations p 555 N85-2518. Calculation of unsteady transonic flow around a high swept wing p 555 N85-2518. Unsteady transonic aerodynamic and aeroelastic calculations about airfoils and wings p 555 N85-2518.
An aerodynamic theory based on time-domain aeroacoustics p 546 A85-35135 Perturbations of a transonic flow with vanishing shock waves p 546 A85-35152 Accelerated convergence of Jameson's finite-volume Euler scheme using van der Houwen integrators p 610 A85-35175 Determination of forward edge eddies in delta wings p 547 A85-35260 Grid generation for wing-tail-fuselage configurations p 547 A85-35579 Assessment of preliminary prediction techniques for wing leading-edge vortex flows at supersonic speeds	Improvement and extension of a numerical procedur for the three dimensional unsteady transonic flows p 555 N85-2518: Application of time-linearized methods to oscillating wings in transonic flow and flutter p 585 N85-2518: Computation of unsteady transonic flows about two-dimensional and three-dimensional AGARD standard configurations p 555 N85-2518: Calculation of unsteady transonic flow around a high swept wing p 555 N85-2518: Unsteady transonic aerodynamic and aeroelastic calculations about airfoils and wings p 555 N85-2518: The application of transonic unsteady methods for
An aerodynamic theory based on time-domain aeroacoustics p. 546 A85-35135 Perturbations of a transonic flow with vanishing shock waves p. 546 A85-35152 Accelerated convergence of Jameson's finite-volume Euler scheme using van der Houwen integrators p. 610 A85-35175 Determination of forward edge eddies in delta wings p. 547 A85-35260 Grid generation for wing-tail-fuselage configurations p. 547 A85-35579 Assessment of preliminary prediction techniques for	Improvement and extension of a numerical procedure for the three dimensional unsteady transonic flows p 555 N85-2518: Application of time-linearized methods to oscillating wings in transonic flow and flutter p 585 N85-2518: Computation of unsteady transonic flows about two-dimensional and three-dimensional AGARD standard configurations p 555 N85-2518: Calculation of unsteady transonic flow around a high swept wing p 555 N85-2518: Unsteady transonic aerodynamic and aeroelastic calculations about airfoils and wings p 555 N85-2518: The application of transonic unsteady methods for calculation of flutter airloads p 585 N85-2518:
An aerodynamic theory based on time-domain aeroacoustics p 546 A85-35135 Perturbations of a transonic flow with vanishing shock waves p 546 A85-35152 Accelerated convergence of Jameson's finite-volume Euler scheme using van der Houwen integrators p 610 A85-35175 Determination of forward edge eddies in delta wings p 547 A85-35260 Grid generation for wing-tail-fuselage configurations p 547 A85-35579 Assessment of preliminary prediction techniques for wing leading-edge vortex flows at supersonic speeds	Improvement and extension of a numerical procedure for the three dimensional unsteady transonic flows p 555 N85-2518. Application of time-linearized methods to oscillating wings in transonic flow and flutter p 585 N85-2518. Computation of unsteady transonic flows about two-dimensional and three-dimensional AGARD standard configurations p 555 N85-2518. Calculation of unsteady transonic flow around a high swept wing p 555 N85-2518. Unsteady transonic aerodynamic and aeroelastic calculations about airfoils and wings p 555 N85-2518. The application of transonic unsteady methods for calculation of flutter airloads p 585 N85-2518. The development of unsteady transonic 3-D full potential.
An aerodynamic theory based on time-domain aeroacoustics p. 546 A85-35135 Perturbations of a transonic flow with vanishing shock waves p. 546 A85-35152 Accelerated convergence of Jameson's finite-volume Euler scheme using van der Houwen integrators p. 610 A85-35175 Determination of forward edge eddies in delta wings p. 547 A85-35260 Grid generation for wing-tail-fuselage configurations p. 547 A85-35579 Assessment of preliminary prediction techniques for wing leading-edge vortex flows at supersonic speeds p. 547 A85-35580 An inverse boundary element method for single component airfoil design p. 548 A85-35591	Improvement and extension of a numerical procedur for the three dimensional unsteady transonic flows p 555 N85-2518: Application of time-linearized methods to oscillating wings in transonic flow and flutter p 585 N85-2518: Computation of unsteady transonic flows about two-dimensional and three-dimensional AGARD standar configurations p 555 N85-2518: Calculation of unsteady transonic flow around a high swept wing p 555 N85-2518: Unsteady transonic aerodynamic and aeroelastic calculations about airfoils and wings p 555 N85-2518: The application of transonic unsteady methods for calculation of flutter airloads p 585 N85-2518: The development of unsteady transonic 3-D full potential code and its aeroelastic applications
An aerodynamic theory based on time-domain aeroacoustics p. 546 A85-35135 Perturbations of a transonic flow with vanishing shock waves p. 546 A85-35152 Accelerated convergence of Jameson's finite-volume Euler scheme using van der Houwen integrators p. 610 A85-35175 Determination of forward edge eddies in delta wings p. 547 A85-35260 Grid generation for wing-tail-fuselage configurations p. 547 A85-35579 Assessment of preliminary prediction techniques for wing leading-edge vortex flows at supersonic speeds p. 547 A85-35580 An inverse boundary element method for single	Improvement and extension of a numerical procedure for the three dimensional unsteady transonic flows p 555 N85-2518: Application of time-linearized methods to oscillating wings in transonic flow and flutter p 585 N85-2518: Computation of unsteady transonic flows about two-dimensional and three-dimensional AGARD standard configurations p 555 N85-2518: Calculation of unsteady transonic flow around a high swept wing p 555 N85-2518: Unsteady transonic aerodynamic and aeroelastic calculations about airfoils and wings p 555 N85-2518: The application of transonic unsteady methods for calculation of flutter airloads p 585 N85-2518: The development of unsteady transonic 3-D full potentic code and its aeroelastic applications p 555 N85-2518:
An aerodynamic theory based on time-domain aeroacoustics p. 546 A85-35135 Perturbations of a transonic flow with vanishing shock waves p. 546 A85-35152 Accelerated convergence of Jameson's finite-volume Euler scheme using van der Houwen integrators p. 610 A85-35175 Determination of forward edge eddies in delta wings p. 547 A85-35260 Grid generation for wing-tail-fuselage configurations p. 547 A85-35579 Assessment of preliminary prediction techniques for wing leading-edge vortex flows at supersonic speeds p. 547 A85-35580 An inverse boundary element method for single component airfoil design p. 548 A85-35591	Improvement and extension of a numerical procedure for the three dimensional unsteady transonic flows p 555 N85-2518. Application of time-linearized methods to oscillating wings in transonic flow and flutter p 585 N85-2518. Computation of unsteady transonic flows about two-dimensional and three-dimensional AGARD standard configurations p 555 N85-2518. Calculation of unsteady transonic flow around a high swept wing p 555 N85-2518. Unsteady transonic aerodynamic and aeroelastic calculations about airfoils and wings p 555 N85-2518. The application of transonic unsteady methods for calculation of flutter airloads p 585 N85-2518. The development of unsteady transonic 3-D full potential code and its aeroelastic applications p 555 N85-2518. Transonic aerodynamic and aeroelastic characteristic
An aerodynamic theory based on time-domain aeroacoustics p. 546 A85-35135 Perturbations of a transonic flow with vanishing shock waves p. 546 A85-35152 Accelerated convergence of Jameson's finitiev-olume Euler scheme using van der Houwen integrators p. 610 A85-35175 Determination of forward edge eddies in delta wings p. 547 A85-35260 Grid generation for wing-tail-fuselage configurations p. 547 A85-35579 Assessment of preliminary prediction techniques for wing leading-edge vortex flows at supersonic speeds p. 547 A85-35580 An inverse boundary element method for single component airfoil design p. 548 A85-35591 A fast algorithm of the finite difference method for	Improvement and extension of a numerical procedure for the three dimensional unsteady transonic flows p 555 N85-2518. Application of time-linearized methods to oscillating wings in transonic flow and flutter p 585 N85-2518. Computation of unsteady transonic flows about two-dimensional and three-dimensional AGARD standard configurations p 555 N85-2518. Calculation of unsteady transonic flow around a high swept wing p 555 N85-2518. Unsteady transonic aerodynamic and aeroelastic calculations about airfoils and wings p 555 N85-2518. The application of transonic unsteady methods for calculation of flutter aircloads p 585 N85-2518. The development of unsteady transonic 3-D full potential code and its aeroelastic applications p 555 N85-2518. Transonic aerodynamic and aeroelastic characteristic of a variable sweep wing
An aerodynamic theory based on time-domain aeroacoustics p. 546 A85-35135 Perturbations of a transonic flow with vanishing shock waves p. 546 A85-35152 Accelerated convergence of Jameson's finite-volume Euler scheme using van der Houwer integrators p. 610 A85-35175 Determination of forward edge eddies in delta wings p. 547 A85-35260 Grid generation for wing-tail-fuselage configurations p. 547 A85-35579 Assessment of preliminary prediction techniques for wing leading-edge vortex flows at supersonic speeds p. 547 A85-35580 An inverse boundary element method for single component airfoil design p. 548 A85-35591 A fast algorithm of the finite difference method for computation of the transonic flow past an arbitrary airfoil	Improvement and extension of a numerical procedure for the three dimensional unsteady transonic flows p 555 N85-2518: Application of time-linearized methods to oscillating wings in transonic flow and flutter p 585 N85-2518: Computation of unsteady transonic flows about two-dimensional and three-dimensional AGARD standard configurations p 555 N85-2518: Calculation of unsteady transonic flow around a high swept wing p 555 N85-2518. Unsteady transonic aerodynamic and aeroelastic calculations about airfoils and wings p 555 N85-2518. The application of transonic unsteady methods for calculation of flutter airloads p 585 N85-2518. The development of unsteady transonic 3-D full potential code and its aeroelastic applications Transonic aerodynamic and aeroelastic characteristic of a variable sweep wing [NASA-TM-86677] p 556 N85-2520.
An aerodynamic theory based on time-domain aeroacoustics Perturbations of a transonic flow with vanishing shock waves Perturbations of a transonic flow with vanishing shock waves P 546 A85-35152 Accelerated convergence of Jameson's finitiev-olume Euler scheme using van der Houwen integrators P 610 A85-35175 Determination of forward edge eddies in delta wings P 547 A85-35260 Grid generation for wing-tail-fuselage configurations P 547 A85-35579 Assessment of preliminary prediction techniques for wing leading-edge vortex flows at supersonic speeds P 547 A85-35580 An inverse boundary element method for single component airfoil design P 548 A85-35591 A fast algorithm of the finite difference method for computation of the transonic flow past an arbitrary airfoil with the conservative full-potential equation P 548 A85-35742	Improvement and extension of a numerical procedure for the three dimensional unsteady transonic flows p 555 N85-2518. Application of time-linearized methods to oscillating wings in transonic flow and flutter p 585 N85-2518. Computation of unsteady transonic flows about two-dimensional and three-dimensional AGARD standard configurations p 555 N85-2518. Calculation of unsteady transonic flow around a high swept wing p 555 N85-2518. Unsteady transonic aerodynamic and aeroelastic calculations about airfoils and wings p 555 N85-2518. The application of transonic unsteady methods for calculation of flutter airloads p 585 N85-2518. The development of unsteady transonic 3-D full potential code and its aeroelastic applications p 555 N85-2518. Transonic aerodynamic and aeroelastic characteristic of a variable sweep wing [NASA-TM-86677] p 556 N85-2520.
An aerodynamic theory based on time-domain aeroacoustics p-546 A85-35135 Perturbations of a transonic flow with vanishing shock waves p-546 A85-35152 Accelerated convergence of Jameson's finite-volume Euler scheme using van der Houwen integrators p-610 A85-35175 Determination of forward edge eddies in delta wings p-547 A85-35260 Grid generation for wing-tail-fuselage configurations p-547 A85-35579 Assessment of preliminary prediction techniques for wing leading-edge vortex flows at supersonic speeds p-547 A85-35580 An inverse boundary element method for single component airfoit design p-548 A85-35591 A fast algorithm of the finite difference method for computation of the transonic flow past an arbitrary airfoil with the conservative full-potential equation p-548 A85-35742 A mixed finite difference analysis of the internal and	Improvement and extension of a numerical procedure for the three dimensional unsteady transonic flows p 555 N85-2518. Application of time-linearized methods to oscillating wings in transonic flow and flutter p 585 N85-2518. Computation of unsteady transonic flows about two-dimensional and three-dimensional AGARD standard configurations p 555 N85-2518. Calculation of unsteady transonic flow around a high swept wing p 555 N85-2518. Unsteady transonic aerodynamic and aeroelastic calculations about airfoils and wings p 555 N85-2518. The application of transonic unsteady methods for calculation of flutter airfolds p 585 N85-2518. The development of unsteady transonic 3-D full potential code and its aeroelastic applications p 555 N85-2518. Transonic aerodynamic and aeroelastic characteristic of a variable sweep wing [NASA-TM-86677] p 556 N85-2520. Flow over a biconic configuration with an afterbod compression flap
An aerodynamic theory based on time-domain aeroacoustics p. 546 A85-35135 Perturbations of a transonic flow with vanishing shock waves p. 546 A85-35152 Accelerated convergence of Jameson's finite-volume Euler scheme using van der Houwen integrators p. 610 A85-35175 Determination of forward edge eddies in delta wings p. 547 A85-35260 Grid generation for wing-tail-fuselage configurations p. 547 A85-35579 Assessment of preliminary prediction techniques for wing leading-edge vortex flows at supersonic speeds p. 547 A85-35580 An inverse boundary element method for single component airfoil design p. 548 A85-35591 A fast algorithm of the finite difference method for computation of the transonic flow past an arbitrary airfoil with the conservative full-potential equation p. 548 A85-35742 A mixed finite difference analysis of the internal and external transonic flow fields of inlets with centerbody	Improvement and extension of a numerical procedure for the three dimensional unsteady transonic flows p 555 N85-2518: Application of time-linearized methods to oscillating wings in transonic flow and flutter p 585 N85-2518: Computation of unsteady transonic flows about two-dimensional and three-dimensional AGARD standard configurations p 555 N85-2518: Calculation of unsteady transonic flow around a high swept wing p 555 N85-2518. Unsteady transonic aerodynamic and aeroelastic calculations about airfoils and wings p 555 N85-2518. The application of transonic unsteady methods for calculation of flutter airloads p 585 N85-2518. The development of unsteady transonic 3-D full potentia code and its aeroelastic applications p 555 N85-2518. Transonic aerodynamic and aeroelastic characteristic of a variable sweep wing [NASA-TM-86677] p 556 N85-2520. Flow over a biconic configuration with an afterbod compression flap [AD-A151882] p 603 N85-2577.
An aerodynamic theory based on time-domain aeroacoustics p. 546 A85-35135 Perturbations of a transonic flow with vanishing shock waves p. 546 A85-35152 Accelerated convergence of Jameson's finite-volume Euler scheme using van der Houwen integrators p. 610 A85-35175 Determination of forward edge eddies in delta wings p. 547 A85-35260 Grid generation for wing-tail-fuselage configurations p. 547 A85-35579 Assessment of preliminary prediction techniques for wing leading-edge vortex flows at supersonic speeds p. 547 A85-35580 An inverse boundary element method for single component airfoil design p. 548 A85-35591 A fast algorithm of the finite difference method for computation of the transonic flow past an arbitrary airfoil with the conservative full-potential equation p. 548 A85-35742 A mixed finite difference analysis of the internal and external transonic flow fields of inlets with centerbody p. 548 A85-35743	Improvement and extension of a numerical procedure for the three dimensional unsteady transonic flows p 555 N85-2518. Application of time-linearized methods to oscillating wings in transonic flow and flutter p 585 N85-2518. Computation of unsteady transonic flows about two-dimensional and three-dimensional AGARD standard configurations p 555 N85-2518. Calculation of unsteady transonic flow around a high swept wing p 555 N85-2518. Unsteady transonic aerodynamic and aeroelastic calculations about airfoils and wings p 555 N85-2518. The application of transonic unsteady methods for calculation of flutter airloads p 585 N85-2518. The development of unsteady transonic 3-D full potential code and its aeroelastic applications p 555 N85-2518. Transonic aerodynamic and aeroelastic characteristic of a variable sweep wing [NASA-TM-86677] p 556 N85-2520. Flow over a biconic configuration with an afterbod compression flap [AD-A151882] p 603 N85-2577. Three-dimensional boundary layers and shear flow
An aerodynamic theory based on time-domain aeroacoustics p-546 A85-35135 Perturbations of a transonic flow with vanishing shock waves p-546 A85-35152 Accelerated convergence of Jameson's finite-volume Euler scheme using van der Houwen integrators p-610 A85-35175 Determination of forward edge eddies in delta wings p-547 A85-35260 Grid generation for wing-tail-fuselage configurations p-547 A85-35579 Assessment of preliminary prediction techniques for wing leading-edge vortex flows at supersonic speeds p-547 A85-35580 An inverse boundary element method for single component airfoil design p-548 A85-35591 A fast algorithm of the finite difference method for computation of the transonic flow past an arbitrary airfoil with the conservative full-potential equation p-548 A85-35742 A mixed finite difference analysis of the internal and external transonic flow fields of inlets with centerbody p-548 A85-35743 A study for calculating rotor loads using free vortex	Improvement and extension of a numerical procedure for the three dimensional unsteady transonic flows p 555 N85-2518. Application of time-linearized methods to oscillating wings in transonic flow and flutter p 585 N85-2518. Computation of unsteady transonic flows about two-dimensional and three-dimensional AGARD standard configurations p 555 N85-2518. Calculation of unsteady transonic flow around a high swept wing p 555 N85-2518. Unsteady transonic aerodynamic and aeroelastic calculations about airfoils and wings p 555 N85-2518. The application of transonic unsteady methods to calculation of flutter airloads p 585 N85-2518. The development of unsteady transonic 3-D full potentic code and its aeroelastic applications p 555 N85-2518. Transonic aerodynamic and aeroelastic characteristic of a variable sweep wing [NASA-TM-86677] p 556 N85-2520. Flow over a biconic configuration with an afterbod compression flap [AD-A151882] p 603 N85-2577. Three-dimensional boundary layers and shear flow activities at ONERA/CERT p 597 N85-2578.
An aerodynamic theory based on time-domain aeroacoustics p-546 A85-35135 Perturbations of a transonic flow with vanishing shock waves p-546 A85-35152 Accelerated convergence of Jameson's finite-volume Euler scheme using van der Houwer integrators p-610 A85-35175 Determination of forward edge eddies in delta wings p-547 A85-35260 Grid generation for wing-tail-fuselage configurations p-547 A85-35579 Assessment of preliminary prediction techniques for wing leading-edge vortex flows at supersonic speeds p-547 A85-3580 An inverse boundary element method for single component airfoil design p-548 A85-35591 A fast algorithm of the finite difference method for computation of the transonic flow past an arbitrary airfoil with the conservative full-potential equation p-548 A85-35742 A mixed finite difference analysis of the internal and external transonic flow fields of inlets with centerbody p-548 A85-35743 A study for calculating rotor loads using free vortex concept p-600 A85-35746	Improvement and extension of a numerical procedure for the three dimensional unsteady transonic flows p 555 N85-2518. Application of time-linearized methods to oscillating wings in transonic flow and flutter p 585 N85-2518. Computation of unsteady transonic flows about two-dimensional and three-dimensional AGARD standard configurations p 555 N85-2518. Calculation of unsteady transonic flow around a high swept wing p 555 N85-2518. Unsteady transonic aerodynamic and aeroelastic calculations about airfoils and wings p 555 N85-2518. The application of transonic unsteady methods for calculation of flutter airloads p 585 N85-2518. The development of unsteady transonic 3-D full potential code and its aeroelastic applications p 555 N85-2518. Transonic aerodynamic and aeroelastic characteristic of a variable sweep wing [NASA-TM-86677] p 556 N85-2520. Flow over a biconic configuration with an afterbod compression flap [AD-A151882] p 603 N85-2577. Three-dimensional boundary layers and shear flow activities at ONERA/CERT p 597 N85-2578. Three-dimensional boundary layer research at NLR
An aerodynamic theory based on time-domain aeroacoustics p. 546 A85-35135 Perturbations of a transonic flow with vanishing shock waves p. 546 A85-35152 Accelerated convergence of Jameson's finite-volume Euler scheme using van der Houwen integrators p. 610 A85-35175 Determination of forward edge eddies in delta wings p. 547 A85-35260 Grid generation for wing-tail-fuselage configurations p. 547 A85-35579 Assessment of preliminary prediction techniques for wing leading-edge vortex flows at supersonic speeds p. 547 A85-35580 An inverse boundary element method for single component airfoil design p. 548 A85-35591 A fast algorithm of the finite difference method for computation of the transonic flow past an arbitrary airfoil with the conservative full-potential equation p. 548 A85-35742 A mixed finite difference analysis of the internal and external transonic flow fields of inlets with centerbody p. 548 A85-35743 A study for calculating rotor loads using free vortex concept p. 600 A85-35746 Experimental investigation of heat transfer to bluff	Improvement and extension of a numerical procedure for the three dimensional unsteady transonic flows p 555 N85-2518: Application of time-linearized methods to oscillating wings in transonic flow and flutter p 585 N85-2518: Computation of unsteady transonic flows about two-dimensional and three-dimensional AGARD standard configurations p 555 N85-2518: Calculation of unsteady transonic flow around a high swept wing p 555 N85-2518: Unsteady transonic aerodynamic and aeroelastic calculations about airfoils and wings p 555 N85-2518: The application of transonic unsteady methods for calculation of flutter airloads p 585 N85-2518: The development of unsteady transonic 3-D full potential code and its aeroelastic applications p 555 N85-2518: Transonic aerodynamic and aeroelastic characteristic of a variable sweep wing [NASA-TM-8667] p 556 N85-2509. Three-dimensional boundary layers and shear flow activities at ONERA/CERT p 597 N85-2577. Three-dimensional boundary layer research at NLR p 603 N85-2578.
An aerodynamic theory based on time-domain aeroacoustics p-546 A85-35135 Perturbations of a transonic flow with vanishing shock waves p-546 A85-35152 Accelerated convergence of Jameson's finite-volume Euler scheme using van der Houwer integrators p-610 A85-35175 Determination of forward edge eddies in delta wings p-547 A85-35260 Grid generation for wing-tail-fuselage configurations p-547 A85-35579 Assessment of preliminary prediction techniques for wing leading-edge vortex flows at supersonic speeds p-547 A85-3580 An inverse boundary element method for single component airfoil design p-548 A85-35591 A fast algorithm of the finite difference method for computation of the transonic flow past an arbitrary airfoil with the conservative full-potential equation p-548 A85-35742 A mixed finite difference analysis of the internal and external transonic flow fields of inlets with centerbody p-548 A85-35743 A study for calculating rotor loads using free vortex concept p-600 A85-35746	Improvement and extension of a numerical procedure for the three dimensional unsteady transonic flows p 555 N85-2518. Application of time-linearized methods to oscillating wings in transonic flow and flutter p 585 N85-2518. Computation of unsteady transonic flows about two-dimensional and three-dimensional AGARD standard configurations p 555 N85-2518. Calculation of unsteady transonic flow around a high swept wing p 555 N85-2518. Unsteady transonic aerodynamic and aeroelastic calculations about airfoils and wings p 555 N85-2518. The application of transonic unsteady methods for calculation of flutter airloads p 585 N85-2518. The development of unsteady transonic 3-D full potential code and its aeroelastic applications p 555 N85-2518. Transonic aerodynamic and aeroelastic characteristic of a variable sweep wing [NASA-TM-86677] p 556 N85-2520. Flow over a biconic configuration with an afterbod compression flap [AD-A151882] p 603 N85-2577. Three-dimensional boundary layers and shear flow activities at ONERA/CERT p 597 N85-2578. Three-dimensional boundary layer research at NLR

Unsteady analysis of rotor blade tip flow Proceedings of the NAL Symposium on Aircraft Simulation: A tool for cost-effective systems design and p 613 N85-26657 Computational Aerodynamics INASA-CR-38681 p 556 N85-25202 live test reduction p 543 N85-26611 Generalized escape system simulation: Its purpose, INAL-SP-11 The development of a performance and mission planning with separation Some numerical analyses of flows program for the A-7E aircraft ecent modifications and potential p 605 N85-26616 AD-A151717 p 576 N85-25258 IDE85-0055711 p 565 N85-26689 The role of computational fluid dynamics in aeronautical A user's manual for AMEER flight path trajectory Study of the primary zone of gas turbine hearths p 605 N85-26629 simulation code ONERA-RTS-22/3256-EY p 583 N85-26719 p 576 N85-25260 [DE85-006580] A method for simulating 3-D aircraft flow fields with jet The effect of load factor on aircraft handling qualities Mathematical modeling of the AEDC (Arnold Engineering IAD-A1521181 p 587 N85-26724 plume effects [NASA-CR-175802] p 559 N85-26664 Probabilistic computer model of Development Center) propulsion wind tunnel (16T) optimal runway p 593 N85-25275 Low Reynolds number vehicles IAD-A1512931 turnoffs [AGARD-AG-288] p 560 N85-26666 [NASA-CR-172549] p 594 N85-26760 Crack closure characteristics considering center cracked Application of CFD techniques toward the validation of nd compact tension specimens An empirical self-protection chaff model o 607 N85-27115 nonlinear aerodynamic models AD-A151702 p 605 N85-25907 IAD-A1519281 INASA-TM-867151 p 560 N85-26671 Pulsewidth modulated speed control of brushless dc Proceedings of the NAL Symposium on Aircraft Numerical solution of transonic normal shock motors Computational Aerodynamics [AD-A151966] wave-boundary layer interaction using the Bohning-Zierop p 607 N85-27148 INAL-SP-11 p 543 N85-26611 The NAVTAG (Naval Tactical Game) system and its -- wind tunnel flow Computer software for aerodynamic design of aircraft IVTH-LR-4161 p 562 N85-26683 modification to include the SH-60B helicopter developed within the National Aerospace Laboratory [AD-A152004] Theoretical investigation of three-dimensional shock p 558 N85-26613 p 611 N85-27624 vave turbulent boundary layer interactions. Part 3 A computer program for the drag prediction of subsonic, COMPUTERS p 607 N85-27177 Computer software for aerodynamic design of aircraft LAD-A152251 L turbine powered aircraft in the en-route configuration Adaptive grid generation for numerical solution of IVTH-LR-4121 developed within the National Aerospace Laboratory p 561 N85-26681 p 558 N85-26613 Burger's equation Generation of flight paths using heuristic search p 569 N85-26694 p 611 N85-27606 [AD-A151949] CONFERENCES IAD-A1522171 COMPUTATIONAL GRIDS Transonic Unsteady Aerodynamics and its Aeroelastic The effect of load factor on aircraft handling qualities Grid generation for wing-tail-fuselage configurations p 587 N85-26724 Applications [AD-A152118] AGARD-CP-3741 p 547 A85-35579 ESP (External-Stores Program): A pilot computer p 542 N85-25171 Multigrid acceleration of an iterative method with Roundtable on effective use of flight simulators program for determining flutter-critical external-store p 593 N85-25190 application to transonic potential flow configurations. Volume 3, part 1: Program compilation NASA R and T aerospace plane vehicles: Progress p 553 A85-36404 p 588 N85-26727 [AD-A152270] Interactive design of specifications for airborne software Triangular finite element methods for the Euler p 601 A85-36414 p 595 N85-25368 INASA-TM-864291 set (GISELE) p 610 N85-26753 Adaptive grid generation for numerical solution of Three-Dimensional Boundary Layers The flight control system for the Experimental Aircraft [AGARD-R-719] p 603 N85-25784 Burger's equation Programme (EAP) demonstrator aircraft p 611 N85-27606 p 591 N85-26755 IAD-A1522171 Proceedings of the NAL Symposium on Aircraft Computational Aerodynamics COMPUTER AIDED DESIGN Evaluating syntactic constraints to speech recognition p 543 N85-26611 Development and testing of forced-air cooled enclosures [NAL-SP-1] in a fighter aircraft environment for high density electronic equipment IAD-A1521171 p 607 N85-27119 Technical evaluation report on the Flight Mechanics p 566 A85-33763 ISAE PAPER 8409521 Symposium on Active Control Systems: Development and application of optimum sensitivity Review. Evaluation and Projections Design of a radar guidance mechanism using MECSYN analysis of structures NASA-CR-175857 p 608 N85-27257 AGARD-AR-2201 p 588 N85-26730 [ASME PAPER 84-DET-139] p 566 A85-33774 Advanced High Pressure O2/H2 Technology Error reduction program --- combustor performance p 595 A compatible mixed design and analysis finite element [NASA-CP-2372] N85-26862 evaluation codes CONFINEMENT method for the design of turbomachinery blades p 610 N85-27584 INASA-CR-1747761 p 599 A85-34706 Computer assisted flight schedule optimization Behavior of turbulent gas jets in an axisymmetric A method for predicting unsteady potential flow about AD-A1516891 p 611 N85-27623 confinement [NASA-CR-174829] p 545 A85-34707 an aerofoil COMPUTER SYSTEMS PROGRAMS p 581 N85-25265 Designing aircraft on small computers CONFORMAL MAPPING Description of a computer program treating transonic p 573 A85-36147 steady state aeroelastic effects for a canard or tail Wall-interference calculation of wind tunnel with Preliminary helicopter design decision making based on octagonal sections using conformal mapping method airplane flight performance factors p 592 A85-35750 FFA-TN-1983-231 p 561 N85-26674 IAD-A1514881 p 575 N85-25254 Investigation of potential and viscous flow effects COMPUTER TECHNIQUES The structural finite element model of the C-5A Calculation and display of stack departure times for contributing to dynamic stall p 604 N85-25885 p 602 N85-25773 aircraft inbound to Heathrow Airport (AD-A151696) IPAD: Integrated Programs for Aerospace-vehicle CONGRESSIONAL REPORTS [AD-A151991] p 568 N85-25241 The impact of weather on aviation safety Computer software for aerodynamic design of aircraft INASA-CR-38901 p 610 N85-26221 LGPO-35-520 L p 565 N85-26685 developed within the National Aerospace Laboratory CONICAL BODIES Computational aerodynamics for aircraft wing design p 558 N85-26613 p 576 N85-26627 Flow over a biconic configuration with an afterbody Planning fuel-conservative descents in an airline A numerical design method for three-dimensional compression flap environmental using a small programmable calculator: p 577 N85-26631 transonic wings [AD-A151882] p 603 N85-25778 Algorithm development and flight test results Three-dimensinal wing boundary layer analysis program [NASA-TP-2393] p 579 N85-26705 CONICAL FLOW BLAY and its application p 559 N85-26632 Adaptive grid generation for numerical solution of Nonlinear conical flow --- Book p 544 A85-34273 Design-To-Cost (DTC) methodology to Upstream influence in conically symmetric flow achieve Burger's equation p 578 N85-26645 affordable avionics p 546 A85-35153 LAD-A1522171 p 611 N85-27606 A modern control design methodology with application COMPUTERIZED SIMULATION Conical stagnation points in the flow around an external to the CH-47 helicopter corner --- delta wings Moving target, distributed, real-time simulation using (VTH-LR-396) p 587 N85-26723 IAD-A1519461 p 609 A85-34131 p 561 N85-26680 Development and application of optimum sensitivity Identification of power analysis models for ETS-III CONNECTORS nalysis of structures Fiber optics applications for MIL-STD-1760 operation p 595 A85-34426 A fast algorithm of the finite difference method for INASA-CR-1758571 p 608 N85-27257 [AD-A151113] p 575 N85-25251 The application of computer aided structural optimization computation of the transonic flow past an arbitrary airfoil CONSTITUTIVE EQUATIONS to the design of aircraft components On thermomechanical testing in support of constitutive with the conservative full-potential equation IMBB-UT-21/84-O1 p 578 N85-27728 p 548 A85-35742 equation development for high temperature alloys COMPUTER AIDED MANUFACTURING Random air traffic generation for computer models [NASA-CR-174879] p 605 N85-25894 IPAD: Integrated Programs for Aerospace-vehicle p 567 A85-36509 in estimating the CONTRACT NEGOTIATION Design Effects of measurement errors USAF negotiating contracts for F100. [NASA-CR-3890] p 610 N85-26221 probability of vertical overlap --- in air traffic improvements p 581 A85-35448 COMPUTER GRAPHICS p 567 A85-36510 V-22 Osprey development contract tests new Graphic simulation of a machine-repairman model Automatic Dynamic Aircraft Modeler (ADAM), volume procurement policy p 541 A85-36421 [AD-A151761] p 543 N85-26633 CONTROL STABILITY COMPUTER PROGRAMMING [AD-A151410] p 575 N85-25252 Static longitudinal stability and control characteristics The selection of the desired transfer coefficients for A user's manual for AMEER flight path trajectory of the Fokker F27 Friendship calculated by simple analog computers p 610 simulation code handbook methods Unsteady transonic aerodynamic and aeroelastic [DE85-006580] p 576 N85-25260 calculations about airfoils and wings [VTH-LR-3941 p 588 N85-26728 The effects of atmospheric turbulence on an air-to-air CONTROL SURFACES p 555 N85-25185 optical communication link Multivariable control law design for the AFTI/F-16 with Rotorcraft digital advanced avionics system (Rodaas) [AD-A151840] p 602 N85-25700 a failed control surface p 576 N85-26608 Low-resolution target classification from a staring p 586 N85-25271 COMPUTER PROGRAMS [AD-A151908] infrared sensor performance p 576 N85-26595 Predicted turbine stage Harrier using [AD-A151690] p 612 N85-26358 quasi-three-dimensional and boundary-layer analyses Flight control system reconfiguration design using Numerical simulation of transonic flutter of a high-aspect p 580 A85-34013 quantitative feedback theory p 586 N85-26630 ratio transport wing p 587 N85-26722 Trends in computational capabilities for fluid dynamics Graphic simulation of a machine-repairman model [AD-A151771] IAD-A1517611 p 590 N85-26748

p 543 N85-26633

The aerodynamics of controls

p 601 N85-25172

CONTROL SYSTEMS DESIGN	CORROSION RESISTANCE	CURVE FITTING
Multivariable control law design for the AFTI/F-16 with	Mechanisms of corrosion fatigue in high strength I/M	Determination of quantitative relationships between
a failed control surface [AD-A151908] p 586 N85-25271	(Ingot Metallurgy) and P/M (Powder Metallurgy) aluminum alloys	selected critical helicopter design parameters [AD-A152034] p 577 N85-26700
Cost Effective and Affordable Guidance and Control	[AD-A151177] p 597 N85-25478	CURVED BEAMS
Systems	Investigation of the influence of some paint systems	Design, fabrication and test of composite curved frames
AGARD-CP-360 p 543 N85-26638	and water displacing corrosion inhibitors on anodic undermining corrosion of aluminum 2024 clad alloy	for helicopter fuselage structure
Some aspects of how to design cost-effective flight	aircraft structures	NASA-CR-172438 p 574 N85-25247 CYLINDERS
control systems p 586 N85-26639 Design adequacy: An effectiveness factor	[VTH-LR-443] p 598 N85-27009	A generalized discrete-vortex method for sharp-edged
p 606 N85-26642	CORROSION TESTS	cylinders p 546 A85-35132
A modern control design methodology with application	Application of laboratory test data to engineering design stress corrosion threshold data applied to structural	CYLINDRICAL BODIES
to the CH-47 helicopter	failure p 599 A85-33630	Investigation of potential and viscous flow effects
(AD-A151946) p 587 N85-26723	COST ANALYSIS	contributing to dynamic stall [AD-A151696] p 602 N85-25773
Application of linear optimal control theory to the design of the elevator control system of the DHC-2 Beaver	The acquisition and operating cost of an advertising airship p 562 A85-34261	Measurements of the symmetric aerodynamic
experimental aircraft	Combinatorial performance/cost analysis of an	coefficients for flat faced cylinders in the angle of attack
[VTH-LR-411] p 588 N85-26729	autonomous navigation system for aircraft	regime 0 to 90 deg for transonic and supersonic speeds
The flight control system for the Experimental Aircraft	p 568 N85-26640	[FFA-TN-1984-04] p 561 N85-26675
Programme (EAP) demonstrator aircraft p 591 N85-26755	Design-To-Cost (DTC) methodology to achieve affordable avionics p 578 N85-26645	n
The STOL and maneuver technology program integrated	COST EFFECTIVENESS	D ,
control system p 591 N85-26757	Commission stacker - Incorporation in a total logistic	DAMPING
Some aspects of how to design cost-effective flight	concept for Airbus production (MBB-UT-36-84-OE) p 541 A85-35073	An experimental study of aerodynamic damping
control systems [MBB-LKE-32/S/PUB/143] p 591 N85-27729	Cost Effective and Affordable Guidance and Control	characteristics of a compressor annular cascade in high
CONTROL THEORY	Systems	speed flow and the visualization of annular cascade flow
System-theoretical solution of the failure diagnosis	[AGARD-CP-360] p 543 N85-26638	[NAL-TR-838] p 602 N85-25759 DATA BASES
problem using the example of a flight engine German	A cost-efficient control procedure for the benefit of all airspace users p 613 N85-26651	Diagnosis: Using automatic test equipment and an
thesis p 580 A85-33404	Simulation: A tool for cost-effective systems design and	artificial intelligence expert system
High specific power aircraft turn maneuvers: Tradeoff of time-to-turn versus change in specific energy	live test reduction p 613 N85-26657	[AD-A151918] p 610 N85-27576
[AD-A151701] p 575 N85-25257	Some aspects of how to design cost-effective flight	DATA TRANSMISSION
Multivariable control law design for the AFTI/F-16 with	control systems [MBB-LKE-32/S/PUB/143] p 591 N85-27729	A method of estimating aircraft attitude from fly by wire flight control system data p 586 N85-26653
a failed control surface	COST ESTIMATES	DC 10 AIRCRAFT
[AD-A151908] p 586 N85-25271	Manufacture and operating cost appraisals for modern	Safety recommendation(s), A-84-123 and -124
Flight control system reconfiguration design using quantitative feedback theory	airships p 571 A85-34260 Cost-estimating relationships for tactical combat	[REPT-3894B/93] p 563 N85-25222
[AD-A151771] p 587 N85-26722	aircraft	DC 9 AIRCRAFT Safety recommendation(s), A-84-76 through -78
Application of linear optimal control theory to the design	[AD-A151575] p 575 N85-25255	[REPT-3751E] p 564 N85-25224
of the elevator control system of the DHC-2 Beaver	COST REDUCTION	DECELERATION
experimental aircraft [VTH-LR-411] p 588 N85-26729	MBB cost-reduction plan for Airbus construction described p 542 N85-25616	Improving inflight negative Gz restraint for aircrewmen (AD-A151909) p 565 N85-26688
Technical evaluation report on the Flight Mechanics	COSTS	DECISION MAKING
Symposium on Active Control Systems: Review,	Jet fuel property changes and their effect on producibility	Preliminary helicopter design decision making based on
Evaluation and Projections	and cost in the U.S., Canada, and Europe	flight performance factors
[AGARD-AR-220] p 588 N85-26730	[NASA-CR-174840] p 598 N85-27012 COUPLING	[AD-A151488] p 575 N85-25254
ACT applied to helicopter flight control p 589 N85-26738	An analytical investigation of dynamic coupling in	Design adequacy: An effectiveness factor p 606 N85-26642
The flight control system for the Experimental Aircraft	nonlinear, geared rotor systems p 607 N85-27218	DECOUPLING
Programme (EAP) demonstrator aircraft	COWLINGS	A modern control design methodology with application
p 591 N85-26755	Low-speed aerodynamic test of an axisymmetric supersonic inlet with variable cowl slot	to the CH-47 helicopter [AD-A151946] p 587 N85-26723
CONTROLLERS Effects of side-stick controllers on rotorcraft handling	[NASA-TM-87039] p 582 N85-26710	DEGREES OF FREEDOM
qualities for terrain flight	CRACK CLOSURE	Simulator study of the stall departure characteristics of
[NASA-TM-86688] p 585 N85-25267	Crack closure characteristics considering center cracked and compact tension specimens	a light general aviation airplane with and without a wing-leading-edge modification
CONVECTIVE FLOW	[AD-A151702] p 605 N85-25907	[NASA-TM-86309] p 574 N85-25250
Computation of forced laminar convection in rotating cavities p 600 A85-35592	CRACK GEOMETRY	DEICING
CONVERGENCE p 000 A85-33392	Stress intensity factors for an arc crack in a rotating disc p 599 A85-34974	Official on Soviet research in deicing techniques
Accelerated convergence of Jameson's finite-volume	CRACK PROPAGATION	p 563 N85-25191 DELTA WINGS
Euler scheme using van der Houwen integrators	Finger materials for air cushion vehicles. Volume 1:	Calculation of nonlinear subsonic characteristics of
p 610 A85-35175	Flexible coatings for finger materials	wings with thickness and camber at high incidence
CONVERGENT NOZZLES An experimental investigation of the aerodynamics of	[AD-A151438] p 601 N85-25545 Initial quality of advanced joining concepts	p 545 A85-35126
nozzle flow in a rectangular passage	[AD-A152241] p 606 N85-27027	The discrete vortices from a delta wing p 546 A85-35150
p 547 A85-35500	CRACKING (CHEMICAL ENGINEERING)	Determination of forward edge eddies in delta wings
COOLING SYSTEMS	Jet fuel property changes and their effect on producibility	p 547 A85-35260
The closed-loop air-cycle option for equipment cooling on aircraft	and cost in the U.S., Canada, and Europe [NASA-CR-174840] p 598 N85-27012	Assessment of preliminary prediction techniques for wing leading-edge vortex flows at supersonic speeds
[SAE PAPER 840940] p 570 A85-33752	CRASHES	p 547 A85-35580
Helicopter cooling, air cycle/vapor cycle trade-offs	Structures and Dynamics Division research and	Fundamental aerodynamic characteristics of delta wings
[SAE PAPER A840942] p 570 A85-33753	technology plans for FY 1985 and accomplishments for FY 1984	with leading-edge vortex flows p 547 A85-35581
Development and testing of forced-air cooled enclosures	[NASA-TM-86417] p 605 N85-25895	An investigation of the tabbed vortex flap p 547 A85-35583
for high density electronic equipment [SAE PAPER 840952] p 566 A85-33763	CREW PROCEDURES (INFLIGHT)	A calculation of slender delta wing with leading-edge
CORIOLIS EFFECT	Errare humanum est human factors contributing to	separation by Quasi-Vortex-Lattice method
A method for the prediction of Coriolis induced	aircraft navigation errors p 567 A85-36429 CROSS FLOW	p 550 A85-35768 Aerodynamic hysteresis in stationary separated flow past
secondary flows and their influence on heat transfer in	Development of a temperature measurement system	elongated bodies p 552 A85-35881
rotating ducts p 601 A85-36672 CORNER FLOW	with application to a jet in a cross flow experiment	Theoretical determination of pressure coefficient Cp on
Three-dimensional boundary layers and shear flows	[NASA-CR-174896] p 581 N85-25262 Numerical calculation of subsonic jets in crossflow with	double wedged delta wing and its agreement with experimental results p 552 A85-36340
activities at ONERA/CERT p 597 N85-25785	reduced numerical diffusion	Validity of solution of three-dimensional linearised
Conical stagnation points in the flow around an external	[NASA-TM-87003] p 581 N85-25263	boundary value problem for axial disturbance velocity u,
corner delta wings [VTH-LR-396] p 561 N85-26680	CRYOGENIC WIND TUNNELS A cryogenic high-Reynolds number transonic wind tunnel	in transonic-supersonic flow p 553 A85-36341
CORROSION	with pre-cooled and restricted flow p 592 A85-35752	An exploratory study of apex fence flaps on a 74 deg delta wing
Aircraft corrosion and detection methods	Wind tunnel project demonstrates difficulties of	(NASA-CR-172463) p 557 N85-25208
p 541 A85-36143	European cooperation p 592 A85-36419	Investigation of the Vortex Tab
CORROSION PREVENTION Protective coatings for aircraft structures: A review	CURING Evaluation of experimental epoxy monomers	[NASA-CR-172586] p 557 N85-25209 Flow past a flat plat with a vortex/sink combination
[VTH-LR-413] p 577 N85-26704	[NASA-TM-87476] p 597 N85-26996	[JIAA-TR-58] p 558 N85-25215

Conical stagnation points in the flow around an external Exploratory wind-tunnel investigation of a **ELECTRIC EQUIPMENT** corner --- delta wings wingtip-mounted vortex turbine for vortex energy The closed-loop air-cycle option for equipment cooling VTH-LR-396 p 561 N85-26680 on aircraft INASA-TP-24681 p 570 A85-33752 DESCENT n 560 N85-26667 SAF PAPER 8409401 **ELECTRO-OPTICAL PHOTOGRAPHY** Planning fuel-conservative descents in an airline Demonstration of relaxed stability on a commercial p 590 N85-26745 environmental using a small programmable calculator: transport Investigations of the accuracy of the Digital System Algorithm development and flight test results Photogrammetry (DPS) Realisation of relaxed static stability on a commercial INASA-TP-23931 p 579 N85-26705 three-dimensional compilation process for pushbroom p 590 N85-26746 **DESIGN TO COST** Design-To-Cost (DTC) methodology to achieve affordable avionics p 578 N85-26645 DROP SIZE IMBB-UA-753/83-O1 o 609 N85-27734 Droplet size distribution effects on aircraft ice ELECTRO-OPTICS p 563 A85-35585 accretion **DHC 2 AIRCRAFT** ACT applied to helicopter flight control DUCTED FANS p 589 N85-26738 Application of linear optimal control theory to the design Numerical analyses in aerodynamic design of the elevator control system of the DHC-2 Beaver ELECTROFORMING aero-engine fan p 582 N85-26618 experimental aircraft Electroforming of complex parts and heat exchanger DUCTS I VTH-I R-411 I p 588 N85-26729 systems A method for the prediction of Coriolis induced DIFFERENCE EQUATIONS MBB-Z-42-85-OE1 p 599 A85-35256 secondary flows and their influence on heat transfer in Numerical analysis of a 3-D separated flow **ELECTROMAGNETIC INTERFERENCE** p 601 A85-36672 rotating ducts p 552 A85-35792 An update on experience on the fly by wire Jaquar High frequency estimation of 2-dimensional cavity equipped with a full-time digital flight control system DIFFUSERS scattering p 589 N85-26740 Analysis of unsteady inviscid diffuser flow with a shock (AD-A151697) p 602 N85-25696 p 580 A85-34010 ELECTROMAGNETIC MEASUREMENT wave DUST Mathematical modeling of the AEDC (Arnold Engineering Lightning strikes on aircraft. The TRIP 82 experiment Transonic small-disturbance theory for dusty gases Development Center) propulsion wind tunnel (16T) and 3-dimensional electromagnetic interferometry p 546 A85-35149 [ONERA-RF-88/7154-PY] IAD-A1512931 p 593 N85-25275 p 565 N85-26690 DYNAMIC CHARACTERISTICS DIGITAL INTEGRATORS **ELECTRONIC CONTROL** Investigation of potential and viscous flow effects Rotorcraft digital advanced avionics system (RODAAS) p 578 A85-34585 Flight instrumentation contributing to dynamic stall functional description Invincible aircraft may be a step closer to reality [AD-A151696] p 602 N85-25773 p 568 N85-25237 p 585 A85-36723 INASA-CR-1666111 Active control landing gear for ground loads alleviation DIGITAL SIMULATION ELECTRONIC EQUIPMENT p 590 N85-26749 An approach to adaptive autopilot synthesis, with Avionics integrity issues presented during NAECON DYNAMIC CONTROL stabilization of a single-rotor helicopter used as an example p 584 A85-36573 (National Aerospace and Electronics Convention) 1984 Alternatives for jet engine control [AD-A151923] p 579 N85-26707 n 583 N85-26713 INASA-CR-1758311 DIGITAL SYSTEMS ELECTRONIC MODULES Alternatives for jet engine control Rotorcraft digital advanced avionics system (Rodaas) Thermal test and analysis of SEM Format B integrated [NASA-CR-1758321 p 583 N85-26714 p 576 N85-26608 rack and application to SEM Format C --- Standard Alternatives for jet engine control Application of AFTI/F-16 task-tailored control modes in Electronic Modules for aircraft avionics p 583 N85-26715 (NASA-CR-175833) advanced multirole fighters. p.589 N85-26735 [SAE PAPER 8409441 p 566 A85-33755 A perspective on superaugmented flight control dvantages and problems p 588 N85-26733 ESP (External-Stores Program): A pilot computer X-29A digital flight control system design advantages and problems p 589 N85-26736 program for determining flutter-critical external-store DYNAMIC LOADS Some flight test results with redundant digital flight configurations. Volume 3, part 1: Program compilation [AD-A152270] p 588 N85-26727 Aircraft flight stability testing: Dynamic loading p 589 N85-26739 control systems Russian book p 573 A85-35818 An update on experience on the fly by wire Jaguar **ELEVATORS (CONTROL SURFACES)** DYNAMIC MODELS equipped with a full-time digital flight control system Observations, theoretical ideas and modeling of turbulent flows: Past, present and future Application of linear optimal control theory to the design p 589 N85-26740 the elevator control system of the DHC-2 Beaver experimental aircraft Operational and developmental experience with the p 607 N85-27167 INASA-TM-866791 F/A-18A digital flight control system (VTH-LR-411) p 588 N85-26729 DYNAMIC RESPONSE p 589 N85-26742 **ENERGY CONSERVATION** A general model of helicopter blade dynamics Flight testing and development of the F/A-18A digital p 570 A85-33471 Aviation workers plenum reviews fuel conservation flight control system p 590 N85-26743 progress p 542 N85-25197 NASTRAN-based software for the structural dynamic Automatic flight control modes for the AFTI/F-111 USSR report: Transportation analysis of vertical and horizontal axis wind turbines mission adaptive wing aircraft p 591 N85-26756 (JPRS-UTR-84-014) p 564 N85-25229 p 605 N85-25911 LDE85-0017121 Ilyushin bureau designer on fuel conservation research An analytical investigation of dynamic coupling in Development of a temperature measurement system p 564 N85-25231 nonlinear, geared rotor systems

DYNAMIC STRUCTURAL ANALYSIS p 607 N85-27218 with application to a jet in a cross flow experiment Aviation turbine fuels from tar sands bitumen and heavy NASA-CR-174896] p 581 N85-25262 oils. Part 1: Process analysis Load sharing in a planetary gear stage in the presence IAD-A1513191 DIPOLES p 597 N85-25539 of gear errors and misalignment Diffraction of a baffled dipole - Frequency dependence Planning fuel-conservative descents in an airline LASME PAPER 84-DET-541 n 580 A85-33768 p 611 A85-33915 environmental using a small programmable calculator: Experience with transonic unsteady aerodynamic DIRECT CURRENT Algorithm development and flight test results p 554 N85-25176 calculations Pulsewidth modulated speed control of brushless do p 579 N85-26705 [NASA-TP-23931 Status and prospects of computational fluid dynamics ENERGY CONVERSION motors p 555 N85-25180 for unsteady transonic flow [AD-A151966] Exploratory wind-tunnel investigation of a wingtip-mounted vortex turbine for vortex energy p 607 N85-27148 NASTRAN-based software for the structural dynamic DIRECTIONAL SOLIDIFICATION (CRYSTALS) analysis of vertical and horizontal axis wind turbines Performance assessment of exothermic compounds for recovery [DE85-001712] p 605 N85-25911 [NASA-TP-2468] directional solidification p 596 A85-34201 p 560 N85-26667 DISCONNECT DEVICES ENERGY POLICY Torso restraint system Ilyushin bureau designer on fuel conservation research (AD-D011609) p 564 N85-25231 p 564 N85-26684 DISCONTINUITY **ECHO SUPPRESSORS** ENGINE DESIGN Studies on the interference of wings and propeller Radar signal processing p 599 A85-34443 Procedure for the calculation of the characteristics of slipstreams ECONOMIC ANALYSIS axial, respectively radial, one or multistage thermal flow [NASA-CR-175753] International air transport - Economic aspects --- Russian machines, taking into consideration also the effect of DISPLAY DEVICES p 612 A85-35817 adjustable guide devices --- German thesis Flight instrumentation p 578 A85-34585 **EDUCATION** p 598 A85-33402 A comparison of pictorial and speech warning messages Administration chief on air traffic control improvements Design and performance evaluation of a two-position in the modern cockpit p 567 N85-25193 variable geometry turbofan combustor (AD-A151917) p 579 N85-26706 Rotorcraft digital advanced avionics system (Rodaas) p 580 A85-34005 DIVERGENT NOZZLES p 576 N85-26608 Predicted turbine stage performance using Observation of wave diagrams for shock tube with the **EJECTION SEATS** quasi-three-dimensional and boundary-layer analy divergent nozzle at diaphragm section Preliminary design of a limb restraint evaluator [AD-A151749] p 580 A85-34013 p 592 A85-35761 p 564 N85-25226 Porsche's new light-aircraft engine DOPPLER RADAR **ELASTIC BODIÉS** Comparison of wind velocity in thunderstorms determined from measurements by a ground-based p 581 A85-35354 Adaptive control of an elastic rotor with a magnetic Special course on V/STOL aerodynamics: An p 600 A85-36321 bearing assessment of European jet lift aircraft Doppler radar and an F-106B airplane **ELASTIC MEDIA** p 542 N85-25188 p 565 N85-26687 [NASA-TM-86348] [AGARD-R-710-ADDENDUM] Determination of the discrepancy vector components DOWNWASH ENGINE FAILURE using nonlinear functions in solving certain boundary value A study for calculating rotor loads using free vortex System-theoretical solution of the failure diagnosis elasticity problems p 600 A85-35900 problem using the example of a flight engine --- German thesis p 580 A85-33404 concept p 600 A85-35746 **ELASTIC PROPERTIES** DRAG CHUTES The application of transonic unsteady methods for Parachute extraction device for ultralight gliders calculation of flutter airloads Techniques for accommodating control effector failures p 585 N85-25186 ICH-643499-A51 p 559 N85-26663 on a mildly statically unstable airplane ELECTRIC CONNECTORS DRAG REDUCTION p 584 A85-35982 Characterization solderless of miniwrapping Axisymmetric bluff-body drag reduction through Safety recommendation(s), A-84-128 through -133 REPT-3996C/41] p 563 N85-25221 connections p 548 A85-35587

[CNES-NT-112]

p 608 N85-27238

IREPT-3996C/411

geometrical modification

p 605 N85-25907

p 608 N85-27228

EXPERT SYSTEMS **ENGINE INLETS** Crack closure characteristics considering center cracked Diagnosis: Using automatic test equipment and an artificial intelligence expert system Reynolds number and fan/inlet coupling effects on and compact tension specimens subsonic transport inlet distortion p 544 A85-34011 LAD-A1517021 IAD-A151918Ĭ **ENGINE MONITORING INSTRUMENTS** p 610 N85-27576 **FATIGUE LIFE EXPLODING WIRES** Advanced High Pressure O2/H2 Technology Fatigue life analysis of a turboprop reduction gearbox Lightning strikes on aircraft. The TRIP 82 experiment p 595 N85-26862 [NASA-CP-2372] [NASA-TM-87014] and 3-dimensional electromagnetic interferometry **ENGINE PARTS FATIGUE TESTS** Advanced High Pressure O2/H2 Technology
ASA-CP-2372| p 595 N85-26862 IONERA-RF-88/7154-PY p 565 N85-26690 **EXPOSURE** |NASA-CP-2372| A study of the methods for evaluating the noise impact **ENGINEERING DRAWINGS** of a proposed airport on a community Aircraft skin penetrator and agent applicator. Volume р 609 N85-25957 2: Test and evaluation **EXTERNAL STORES** IAD-A1516091 p 564 N85-25225 ESP (External-Stores Program): A pilot computer program for determining flutter-critical external-store **ENVIRONMENTAL CONTROL** Helicopter cooling, air cycle/vapor cycle trade-offs |SAE PAPER A840942| p 570 A85-33753 configurations. Volume 1: User's manual IAD-A1522681 p 587 N85-26725 A pilot computer **ENVIRONMENTAL MONITORING** ESP (External-Stores Program): The impact of weather on aviation safety program for determining flutter-critical external-store p 565 N85-26685 [GPO-35-520] configurations. Volume 2: Final report on program enhancement and delivery **ENVIRONMENTAL TESTS** Application of laboratory test data to engineering design p 587 N85-26726 [AD-A152269] ESP (External-Stores Program): A pilot computer stress corrosion threshold data applied to structural p 599 A85-33630 failure program for determining flutter-critical external-store configurations. Volume 3, part 1: Program compilation **EPOXY MATRIX COMPOSITES** Properties of class and carbon fiber fabrics used in AD-A1522701 p 588 N85-26727 helicopter rotors EXTRACTION p 541 A85-35254 [MBB-UD-424-84-OE] Parachute extraction device for ultralight gliders ICH-643499-A51 p 559 N85-26663 Development of a field repair technique for mini-sandwich Kevlar/epoxy aircraft skin p 596 N85-25439 F **EPOXY RESINS** Evaluation of experimental epoxy monomers F-106 AIRCRAFT I NASA-TM-87476 p 597 N85-26996 Comparison of wind velocity in thunderstorms **EQUATIONS OF MOTION** determined from measurements by a ground-based A user's manual for AMEER flight path trajectory Doppler radar and an F-106B airplane simulation code [NASA-TM-86348] p 565 N85-26687 p 576 N85-25260 LDE85-0065801 F-111 AIRCRAFT **EQUILIBRIUM EQUATIONS** Automatic flight control modes for the AFTI/F-111 Equilibrium conditions for aircraft steady spin mission adaptive wing aircraft p 591 N85-26756 p 584 A85-36484 F-14 AIRCRAFT **ERROR ANALYSIS** material Naval Center seeks new uses for centrifuge-based Effects of measurement errors in estimating the simulator p 591 A85-33800 probability of vertical overlap --- in air traffic F-15 AIRCRAFT p 567 A85-36510 for F100, F110 p 581 A85-35448 USAF negotiating contracts improvements Error reduction program --- combustor performance Diagnosis: Using automatic test equipment and an evaluation codes missions artificial intelligence expert system INASA-CR-174776) p 610 N85-27584 IAD-A1519181 p 610 N85-27576 **ESCAPE SYSTEMS** F-16 AIRCRAFT Preliminary design of a limb restraint evaluator USAF negotiating contracts for F100, F110 [AD-A151749] p 564 N85-25226 p 581 A85-35448 improvements Generalized escape system simulation: Its purpose. Multivariable control law design for the AFTI/F-16 with recent modifications and potential a failed control surface [DE85-005571] p 565 N85-26689 p 586 N85-25271 LAD-A1519081 **ESTIMATES** Flight control system reconfiguration design using High frequency estimation of 2-dimensional cavity quantitative feedback theory [AD-A151771] scattering [AD-A151697] p 587 N85-26722 p 602 N85-25696 F-18 AIRCRAFT **EULER EQUATIONS OF MOTION** Versatile F/A-18 Hornet performs fighter and attack Accelerated convergence of Jameson's finite-volume p 571 A85-34199 missions Euler scheme using van der Houwen integrators fighter p 610 A85-35175 Thrust reverser effects on aircraft aerodynamics p 547 A85-35577 An implicit technique for computation of base flowfield F-27 AIRCRAFT p 551 A85-35778 Safety recommendation(s), A-84-128 through -133 Triangular finite element methods for the Euler p 563 N85-25221 p 601 A85-36414 IREPT-3996C/411 equations Calculation of harmonic aerodynamic forces of aerofoils Static longitudinal stability and control characteristics and wings from the Euler equations p 554 N85-25177 of the Fokker F27 Friendship calculated by simple A new implicit plus minus splitting method for the solution handbook methods of the Euler equations in the transonic flow regime p 556 N85-25200 IVTH-I R-3943 p 588 N85-26728 **FABRICS EUROPE** Properties of class and carbon fiber fabrics used in **FINGERS** Wind tunnel project demonstrates difficulties of nelicopter rotors p 592 A85-36419 European cooperation p 541 A85-35254 IMBB-UD-424-84-OF I West Europe report: Science and technology [JPRS-WST-84-012] p 601 N **FAILURE ANALYSIS** n 601 N85-25552 System-theoretical solution of the failure diagnosis **EUROPEAN AIRBUS** problem using the example of a flight engine Commission stacker - Incorporation in a total logistic p 580 A85-33404 thesis concept --- for Airbus production Application of laboratory test data to engineering design [MBB-UT-36-84-OE] p 541 A85-35073 - stress corrosion threshold data applied to structural MBB cost-reduction plan for Airbus construction escribed p 542 N85-25616 described

FRG journal analyzes state, prospects of airbus

US Army Aviation Engineering Flight Activity (USAAEFA)

Performance assessment of exothermic compounds for

On thermomechanical testing in support of constitutive

equation development for high temperature alloys

p 542 N85-25638

p 541 N85-25168

p 596 A85-34201

p 605 N85-25894

[AD-A151177]

programs: General analysis

EXOTHERMIC REACTIONS

directional solidification

report bibliography update 1983 - 1984

EVALUATION

[AD-A151381]

EXPERIMENTATION

[NASA-CR-174879]

A description of Helix and Felix, standard fatigue loading sequences for helicopters, and of related fatigue tests used to assess them p 570 A85-33470 Initial quality of advanced joining concepts p 606 N85-27027 I AD-A152241 I FEASIBILITY ANALYSIS Application of infrared radiometers for airborne detection of clear air turbulence and low level wind shear, airborne infrared low level wind shear detection test [NASA-CR-175725] p 609 N85-25985 FEEDBACK CONTROL The closed-loop air-cycle option for equipment cooling [SAE PAPER 840940] p 570 A85-33752 The design, development, and flight testing of a modern-control-designed autoland system p 584 A85-35981 Flight control system reconfiguration design using quantitative feedback theory LAD-A151771 L p 587 N85-26722 Application of linear optimal control theory to the design of the elevator control system of the DHC-2 Beaver experimental aircraft IVTH-LR-4111 p 588 N85-26729 Flight testing and development of the F/A-18A digital flight control system p 590 N85-26743 OLGA: An open loop gust alleviation p 590 N85-26744 FIBER OPTICS Fiber optics applications for MIL-STD-1760 p 575 N85-25251 [AD-A151113] FIBER REINFORCED COMPOSITES NASA/aircraft industry standard specification for graphite fiber toughened thermoset resin composite [NASA-RP-1142] p 597 N85-26923 FIGHTER AIRCRAFT Japanese aerospace advances with XT-4 military p 571 A85-3387 Versatile F/A-18 Hornet performs fighter and attack p 571 A85-34199 Large CYBER 205 model of the Euler equations for vortex-stretched turbulent flow around delta wings p 553 A85-36675 Invincible aircraft may be a step closer to reality p 585 A85-36723 Status and prospects of computational fluid dynamics for unsteady transonic flow p 555 N85-25180 West Europe report: Science and technology

JPRS-WST-84-012] p 601 N85-25552 [JPRS-WST-84-012] Low-resolution target classification from a staring infrared sensor [AD-A151690] p 612 N85-26358 Some aspects of how to design cost-effective flight p 586 N85-26639 control systems Application of AFTI/F-16 task-tailored control modes in advanced multirole fighters p 589 N85-26735 The STOL and maneuver technology program integrated p 591 N85-26757 control system Some aspects of how to design cost-effective flight control systems [MBB-LKE-32/S/PUB/143] p 591 N85-27729 FINANCIAL MANAGEMENT FRG journal analyzes state, prospects of airbus programs: General analysis p 542 N85-25638 Finger materials for air cushion vehicles. Volume 1: Flexible coatings for finger materials [AD-A151438] p 601 N85-25545 FINITE DIFFERENCE THEORY Computation of steady supersonic flows by ux-difference/splitting method p 545 A85-34735 Computation of forced laminar convection in rotating avities p 600 A85-35592 flux-difference/splitting method A fast algorithm of the finite difference method for p 599 A85-33630 failure computation of the transonic flow past an arbitrary airfoil How to handle failures in advanced flight control systems with the conservative full-potential equation p 591 N85-26752 of future transport aircraft p 548 A85-35742 **FAN BLADES** A mixed finite difference analysis of the internal and analyses in aerodynamic design of Numerical external transonic flow fields of inlets with centerbody p 582 N85-26618 aero-engine fan p 548 A85-35743 Finite difference computation of the flow around airfoils Configuration of a shock wave interacting with a centered in two-dimensional transonic slotted wall wind tunnel p 549 A85-35764 The split-coefficient matrix method for supersonic three compression fan p 544 A85-34379 FATIGUE (MATERIALS) p 550 A85-35771 Mechanisms of corrosion fatigue in high strength I/M dimensional flow Determination of the discrepancy vector components (Ingot Metallurgy) and P/M (Powder Metallurgy) aluminum

p 597 N85-25478

p 600 A85-35900

using nonlinear functions in solving certain boundary value

elasticity problems

	0 . 50	
Numerical methods for the time dependent compressible	Cost Effective and Affordable Guidance and Control	A user's manual for AMEER flight path trajectory
Navier-Stokes equations p 553 A85-36415	Systems	simulation code
Some numerical analyses of flows with separation p 605 N85-26616	[AGARD-CP-360] p 543 N85-26638	DE85-006580 p 576 N85-25260
Finite-difference computations of rotor loads	Some aspects of how to design cost-effective flight	A method of estimating aircraft attitude from fly by wire
[NASA-TM-86682] p 560 N85-26669	control systems p 586 N85-26639	flight control system data p 586 N85-26653
Error reduction program combustor performance	Navigation: Accounting for copy p 568 N85-26641	Terrain following without use of forward looking sensors p.569 N85-26659
evaluation codes	A cost-efficient control procedure for the benefit of all	
NASA-CR-174776 p 610 N85-27584	airspace users p 613 N85-26651	Generation of flight paths using heuristic search [AD-A151949] p 569 N85-26694
FINITE ELEMENT METHOD	Study of longitudinal landing flying qualities evaluation	Planning fuel-conservative descents in an airline
A compatible mixed design and analysis finite element	using pilot model theory	environmental using a small programmable calculator:
method for the design of turbomachinery blades	[AD-A152194] p 577 N85-26702	Algorithm development and flight test results
p 599 A85-34706	Flight control system reconfiguration design using	[NASA-TP-2393] p 579 N85-26705
Triangular finite element methods for the Euler	quantitative feedback theory	Aspects of application of ACT systems for pilot workload
equations p 601 A85-36414	[AD-A151771] p 587 N85-26722	alleviation p 588 N85-26734
Design, fabrication and test of composite curved frames	A modern control design methodology with application	Probabilistic computer model of optimal runway
for helicopter fuselage structure	to the CH-47 helicopter	turnoffs
[NASA-CR-172438] p 574 N85-25247	[AD-A151946] p 587 N85-26723	[NASA-CR-172549] p 594 N85-26760
Learjet Model 55 wing analysis with landing loads	The state-of-the-art and future of flight control	FLIGHT SAFETY
p 604 N85-25883	systems p 588 N85-26732	Enhanced collision avoidance system cuts unneeded
The structural finite element model of the C-5A	A perspective on superaugmented flight control	alerts p 578 A85-35450
p 604 N85-25885	advantages and problems p 588 N85-26733	Stall warning - Catching it early p 578 A85-36144
Crack closure characteristics considering center cracked	Aspects of application of ACT systems for pilot workload	Official on Soviet research in deicing techniques
and compact tension specimens	alleviation p 588 N85-26734	p 563 N85-25191
[AD-A151702] p 605 N85-25907	Application of AFTI/F-16 task-tailored control modes in	Safety recommendation(s), A-84-96
FINITE VOLUME METHOD	advanced multirole fighters p 589 N85-26735	[REPT-3983A/217] p 563 N85-25223
Accelerated convergence of Jameson's finite-volume	X-29A digital flight control system design	Safety recommendation(s), A-84-76 through -78
Euler scheme using van der Houwen integrators	p 589 N85-26736	[REPT-3751E] p 564 N85-25224
p 610 A85-35175	ACT applied to helicopter flight control	The impact of weather on aviation safety
Multigrid acceleration of an iterative method with application to transonic potential flow	p 589 N85-26738	[GPO-35-520] p 565 N85-26685
••	Some flight test results with redundant digital flight	Aircraft accident report: United Airlines Flight 663,
p 553 A85-36404 FINS	control systems p 589 N85-26739	Boeing 727-222, N7647U, Denver, Colorado, May 31,
An exploratory investigation of sharp fin-induced shock	An update on experience on the fly by wire Jaguar	1984 (PR85 910405)
wave/turbulent boundary layer interactions at high shock	equipped with a full-time digital flight control system	[PB85-910405] p 565 N85-26686
strengths	equipped with a full-time digital flight control system p 589 N85-26740	FLIGHT SIMULATION Identification of power analysis models for ETS-III
[AD-A151571] p 602 N85-25772		
FIRE FIGHTING	ACT flight research experience p 589 N85-26741 Operational and developmental experience with the	· · · · · · · · · · · · · · · · · · ·
Aircraft skin penetrator and agent applicator. Volume		
2: Test and evaluation	F/A-18A digital flight control system	Piloted simulation of one-on-one helicopter air combat at NOE flight levels
[AD-A151609] p 564 N85-25225	p 589 N85-26742 Flight testing and development of the F/A-18A digital	[NASA-TM-86686] p 586 N85-26720
FIRES	flight control system p 590 N85-26743	The effect of load factor on aircraft handling qualities
Safety recommendation(s), A-84-76 through -78	Active control technology experience with the Space	[AD-A152118] p 587 N85-26724
[REPT-3751E] p 564 N85-25224	Shuttle in the landing regime p 590 N85-26747	Design and specification of a local area network
FLANGE WRINKLING	How to handle failures in advanced flight control systems	architecture for use in real-time flight simulation
Design, fabrication and test of composite curved frames	of future transport aircraft p 591 N85-26752	[AD-A152242] p 594 N85-26762
for helicopter fuselage structure	Interactive design of specifications for airborne software	Research and development. Technical and scientific
[NASA-CR-172438] p 574 N85-25247	set (GISELE) p 610 N85-26753	reports 1984 p 613 N85-27724
FLAPS (CONTROL SURFACES)		
FLAPS (CONTROL SURFACES) An experimental investigation of flap turbulent heat	The flight control system for the Experimental Aircraft	Advanced flight simulation for helicopter development
	The flight control system for the Experimental Aircraft Programme (EAP) demonstrator aircraft	Advanced flight simulation for helicopter development [MBB-UD-416/84-O] p 594 N85-27731
An experimental investigation of flap turbulent heat	The flight control system for the Experimental Aircraft Programme (EAP) demonstrator aircraft p 591 N85-26755	Advanced flight simulation for helicopter development [MBB-UD-416/84-O] p 594 N85-27731 FLIGHT SIMULATORS
An experimental investigation of flap turbulent heat transfer and pressure characteristics in hypersonic flow p 550 A85-35773	The flight control system for the Experimental Aircraft Programme (EAP) demonstrator aircraft p 591 N85-26755 Automatic flight control modes for the AFTI/F-111	Advanced flight simulation for helicopter development [MBB-UD-416/84-O] p 594 N85-27731 FLIGHT SIMULATORS Naval Center seeks new uses for centrifuge-based
An experimental investigation of flap turbulent heat transfer and pressure characteristics in hypersonic flow	The flight control system for the Experimental Aircraft Programme (EAP) demonstrator aircraft p 591 N85-26755 Automatic flight control modes for the AFTI/F-111 mission adaptive wing aircraft p 591 N85-26756	Advanced flight simulation for helicopter development [MBB-UD-416/84-O] p 594 N85-27731 FLIGHT SIMULATORS Naval Center seeks new uses for centrifuge-based simulator p 591 A85-33800
An experimental investigation of flap turbulent heat transfer and pressure characteristics in hypersonic flow p 550 A85-35773 Flow over a biconic configuration with an afterbody	The flight control system for the Experimental Aircraft Programme (EAP) demonstrator aircraft p 591 N85-26755 Automatic flight control modes for the AFTI/F-111 mission adaptive wing aircraft p 591 N85-26756 The STOL and maneuver technology program integrated	Advanced flight simulation for helicopter development [MBB-UD-416/84-O] p 594 N85-27731 FLIGHT SIMULATORS Naval Center seeks new uses for centrifuge-based
An experimental investigation of flap turbulent heat transfer and pressure characteristics in hypersonic flow p 550 A85-35773 Flow over a biconic configuration with an afterbody compression flap	The flight control system for the Experimental Aircraft Programme (EAP) demonstrator aircraft p 591 N85-26755 Automatic flight control modes for the AFTI/F-111 mission adaptive wing aircraft p 591 N85-26756 The STOL and maneuver technology program integrated	Advanced flight simulation for helicopter development [MBB-UD-416/84-O] p 594 N85-27731 FLIGHT SIMULATORS Naval Center seeks new uses for centrifuge-based simulator p 591 A85-33800 Roundtable on effective use of flight simulators p 593 N85-25190
An experimental investigation of flap turbulent heat transfer and pressure characteristics in hypersonic flow p 550 A85-35773 Flow over a biconic configuration with an afterbody compression flap [AD-A151882] p 603 N85-25778	The flight control system for the Experimental Aircraft Programme (EAP) demonstrator aircraft p 591 N85-26755 Automatic flight control modes for the AFTI/F-111 mission adaptive wing aircraft p 591 N85-26756 The STOL and maneuver technology program integrated control system p 591 N85-26757	Advanced flight simulation for helicopter development [MBB-UD-416/84-O] p 594 N85-27731 FLIGHT SIMULATORS Naval Center seeks new uses for centrifuge-based simulator p 591 A85-33800 Roundtable on effective use of flight simulators p 593 N85-25190 The evaluation of ACS for helicopters: Conceptual
An experimental investigation of flap turbulent heat transfer and pressure characteristics in hypersonic flow p 550 A85-35773 Flow over a biconic configuration with an afterbody compression flap [AD-A151882] p 603 N85-25778 FLAT PLATES	The flight control system for the Experimental Aircraft Programme (EAP) demonstrator aircraft p 591 N85-26755 Automatic flight control modes for the AFTI/F-111 mission adaptive wing aircraft p 591 N85-26756 The STOL and maneuver technology program integrated control system p 591 N85-26757 The evolution of active control technology systems for	Advanced flight simulation for helicopter development [MBB-UD-416/84-O] p 594 N85-27731 FLIGHT SIMULATORS Naval Center seeks new uses for centrifuge-based simulator p 591 A85-33800 Roundtable on effective use of flight simulators p 593 N85-25190 The evaluation of ACS for helicopters: Conceptual simulation studies to preliminary design p 589 N85-26737
An experimental investigation of flap turbulent heat transfer and pressure characteristics in hypersonic flow p 550 A85-35773 Flow over a biconic configuration with an afterbody compression flap [AD-A151882] p 603 N85-25778 FLAT PLATES Flow past a flat plat with a vortex/sink combination	The flight control system for the Experimental Aircraft Programme (EAP) demonstrator aircraft p 591 N85-26755 Automatic flight control modes for the AFTI/F-111 mission adaptive wing aircraft p 591 N85-26756 The STOL and maneuver technology program integrated control system p 591 N85-26757 The evolution of active control technology systems for the 1990's helicopter p 591 N85-26758 Some aspects of how to design cost-effective flight control systems	Advanced flight simulation for helicopter development [MBB-UD-416/84-O] p 594 N85-27731 FLIGHT SIMULATORS Naval Center seeks new uses for centrifuge-based simulator p 591 A85-33800 Roundtable on effective use of flight simulators p 593 N85-25190 The evaluation of ACS for helicopters: Conceptual simulation studies to preliminary design
An experimental investigation of flap turbulent heat transfer and pressure characteristics in hypersonic flow p 550 A85-35773 Flow over a biconic configuration with an afterbody compression flap [AD-A151882] p 603 N85-25778 FLAT PLATES Flow past a flat plat with a vortex/sink combination [JIAA-TR-58] p 558 N85-25215	The flight control system for the Experimental Aircraft Programme (EAP) demonstrator aircraft p 591 N85-26755 Automatic flight control modes for the AFTI/F-111 mission adaptive wing aircraft p 591 N85-26756 The STOL and maneuver technology program integrated control system p 591 N85-26757 The evolution of active control technology systems for the 1990's helicopter p 591 N85-26758 Some aspects of how to design cost-effective flight control systems [MBB-LKE-32/S/PUB/143] p 591 N85-27729	Advanced flight simulation for helicopter development [MBB-UD-416/84-O] p 594 N85-27731 FLIGHT SIMULATORS Naval Center seeks new uses for centrifuge-based simulator p 591 A85-33800 Roundtable on effective use of flight simulators p 593 N85-25190 The evaluation of ACS for helicopters: Conceptual simulation studies to preliminary design p 589 N85-26737 Advanced flight simulation for helicopter development [MBB-UD-416/84-O] p 594 N85-27731
An experimental investigation of flap turbulent heat transfer and pressure characteristics in hypersonic flow p 550 A85-35773 Flow over a biconic configuration with an afterbody compression flap [AD-A151882] p 603 N85-25778 FLAT PLATES Flow past a flat plat with a vortex/sink combination [JIAA-TR-58] p 558 N85-25215 FLEXIBLE WINGS	The flight control system for the Experimental Aircraft Programme (EAP) demonstrator aircraft p 591 N85-26755 Automatic flight control modes for the AFTI/F-111 mission adaptive wing aircraft p 591 N85-26756 The STOL and maneuver technology program integrated control system p 591 N85-26757 The evolution of active control technology systems for the 1990's helicopter p 591 N85-26758 Some aspects of how to design cost-effective flight control systems [MBB-LKE-32/S/PUB/143] p 591 N85-27729 FLIGHT CREWS	Advanced flight simulation for helicopter development [MBB-UD-416/84-O] p 594 N85-27731 FLIGHT SIMULATORS Naval Center seeks new uses for centrifuge-based simulator p 591 A85-33800 Roundtable on effective use of flight simulators p 593 N85-25190 The evaluation of ACS for helicopters: Conceptual simulation studies to preliminary design p 589 N85-26737 Advanced flight simulation for helicopter development [MBB-UD-416/84-O] p 594 N85-27731 FLIGHT STABILITY TESTS
An experimental investigation of flap turbulent heat transfer and pressure characteristics in hypersonic flow p 550 A85-35773 Flow over a biconic configuration with an afterbody compression flap [AD-A151882] p 603 N85-25778 FLAT PLATES Flow past a flat plat with a vortex/sink combination [JIAA-TR-58] p 558 N85-25215 FLEXIBLE WINGS Transonic pressure distribution computations of a	The flight control system for the Experimental Aircraft Programme (EAP) demonstrator aircraft p 591 N85-26755 Automatic flight control modes for the AFTI/F-111 mission adaptive wing aircraft p 591 N85-26756 The STOL and maneuver technology program integrated control system p 591 N85-26757 The evolution of active control technology systems for the 1990's helicopter p 591 N85-26758 Some aspects of how to design cost-effective flight control systems [MBB-LKE-32/S/PUB/143] p 591 N85-27729 FLIGHT CREWS Torso restraint system	Advanced flight simulation for helicopter development [MBB-UD-416/84-O] p 594 N85-27731 FLIGHT SIMULATORS Naval Center seeks new uses for centrifuge-based simulator p 591 A85-33800 Roundtable on effective use of flight simulators p 593 N85-25190 The evaluation of ACS for helicopters: Conceptual simulation studies to preliminary design p 589 N85-26737 Advanced flight simulation for helicopter development [MBB-UD-416/84-O] p 594 N85-27731 FLIGHT STABILITY TESTS Aircraft flight stability testing: Dynamic loading
An experimental investigation of flap turbulent heat transfer and pressure characteristics in hypersonic flow p 550 A85-35773 Flow over a biconic configuration with an afterbody compression flap [AD-A151882] p 603 N85-25778 FLAT PLATES Flow past a flat plat with a vortex/sink combination [JIAA-TR-58] p 558 N85-25215 FLEXIBLE WINGS Transonic pressure distribution computations of a flexible wing p 549 A85-35756 FLIGHT ALTITUDE	The flight control system for the Experimental Aircraft Programme (EAP) demonstrator aircraft p 591 N85-26755 Automatic flight control modes for the AFTI/F-111 mission adaptive wing aircraft p 591 N85-26756 The STOL and maneuver technology program integrated control system p 591 N85-26757 The evolution of active control technology systems for the 1990's helicopter p 591 N85-26758 Some aspects of how to design cost-effective flight control systems [MBB-LKE-32/S/PUB/143] p 591 N85-27729 FLIGHT CREWS Torso restraint system [AD-D011609] p 564 N85-26684	Advanced flight simulation for helicopter development [MBB-UD-416/84-O] p 594 N85-27731 FLIGHT SIMULATORS Naval Center seeks new uses for centrifuge-based simulator p 591 A85-33800 Roundtable on effective use of flight simulators p 593 N85-25190 The evaluation of ACS for helicopters: Conceptual simulation studies to preliminary design p 589 N85-26737 Advanced flight simulation for helicopter development [MBB-UD-416/84-O] p 594 N85-27731 FLIGHT STABILITY TESTS Aircraft flight stability testing: Dynamic loading
An experimental investigation of flap turbulent heat transfer and pressure characteristics in hypersonic flow p 550 A85-35773 Flow over a biconic configuration with an afterbody compression flap [AD-A151882] p 603 N85-25778 FLAT PLATES Flow past a flat plat with a vortex/sink combination [JIAA-TR-58] p 558 N85-25215 FLEXIBLE WINGS Transonic pressure distribution computations of a flexible wing p 549 A85-35756	The flight control system for the Experimental Aircraft Programme (EAP) demonstrator aircraft p 591 N85-26755 Automatic flight control modes for the AFTI/F-111 mission adaptive wing aircraft p 591 N85-26756 The STOL and maneuver technology program integrated control system p 591 N85-26757 The evolution of active control technology systems for the 1990's helicopter p 591 N85-26758 Some aspects of how to design cost-effective flight control systems [MBB-LKE-32/S/PUB/143] p 591 N85-27729 FLIGHT CREWS Torso restraint system [AD-0011609] p 564 N85-26684 FLIGHT HAZARDS	Advanced flight simulation for helicopter development [MBB-UD-416/84-O] p 594 N85-27731 FLIGHT SIMULATORS Naval Center seeks new uses for centrifuge-based simulator p 591 A85-33800 Roundtable on effective use of flight simulators The evaluation of ACS for helicopters: Conceptual simulation studies to preliminary design p 589 N85-26737 Advanced flight simulation for helicopter development [MBB-UD-416/84-O] p 594 N85-27731 FLIGHT STABILITY TESTS Aircraft flight stability testing: Dynamic loading
An experimental investigation of flap turbulent heat transfer and pressure characteristics in hypersonic flow p 550 A85-35773 Flow over a biconic configuration with an afterbody compression flap [AD-A151882] p 603 N85-25778 FLAT PLATES Flow past a flat plat with a vortex/sink combination JIAA-TR-58] p 558 N85-25215 FLEXIBLE WINGS Transonic pressure distribution computations of a flexible wing p 549 A85-35756 FLIGHT ALTITUDE Effects of measurement errors in estimating the	The flight control system for the Experimental Aircraft Programme (EAP) demonstrator aircraft p 591 N85-26755 Automatic flight control modes for the AFTI/F-111 mission adaptive wing aircraft p 591 N85-26756 The STOL and maneuver technology program integrated control system p 591 N85-26757 The evolution of active control technology systems for the 1990's helicopter p 591 N85-26758 Some aspects of how to design cost-effective flight control systems [MBB-LKE-32/S/PUB/143] P 591 N85-27729 FLIGHT CREWS Torso restraint system [AD-D011609] P 564 N85-26684 FLIGHT HAZARDS Enhanced collision avoidance system cuts unneeded	Advanced flight simulation for helicopter development [MBB-UD-416/84-O] p 594 N85-27731 FLIGHT SIMULATORS Naval Center seeks new uses for centrifuge-based simulator p 591 A85-33800 Roundtable on effective use of flight simulators p 593 N85-25190 The evaluation of ACS for helicopters: Conceptual simulation studies to preliminary design p 589 N85-26737 Advanced flight simulation for helicopter development [MBB-UD-416/84-O] p 594 N85-27731 FLIGHT TSABILITY TESTS Aircraft flight stability testing: Dynamic loading
An experimental investigation of flap turbulent heat transfer and pressure characteristics in hypersonic flow p 550 A85-35773 Flow over a biconic configuration with an afterbody compression flap [AD-A151882] p 603 N85-25778 FLAT PLATES Flow past a flat plat with a vortex/sink combination [JIAA-TR-58] p 558 N85-25215 FLEXIBLE WINGS Transonic pressure distribution computations of a flexible wing p 549 A85-35756 FLIGHT ALTITUDE Effects of measurement errors in estimating the probability of vertical overlap in air traffic p 567 A85-36510 FLIGHT CHARACTERISTICS	The flight control system for the Experimental Aircraft Programme (EAP) demonstrator aircraft p 591 N85-26755 Automatic flight control modes for the AFTI/F-111 mission adaptive wing aircraft p 591 N85-26756 The STOL and maneuver technology program integrated control system p 591 N85-26757 The evolution of active control technology systems for the 1990's helicopter p 591 N85-26758 Some aspects of how to design cost-effective flight control systems [MBB-LKE-32/S/PUB/143] p 591 N85-27729 FLIGHT CREWS Torso restraint system [AD-0011609] p 564 N85-26684 FLIGHT HAZARDS Enhanced collision avoidance system cuts unneeded alerts p 578 A85-35450	Advanced flight simulation for helicopter development [MBB-UD-416/84-O] p 594 N85-27731 FLIGHT TEST INSTRUMENTS FLIGHT FINDLAT TEST INSTRUMENTS FLIGHT SIMULATORS Naval Center seeks new uses for centrifuge-based simulator p 591 A85-33800 Roundtable on effective use of flight simulators p 593 N85-25190 The evaluation of ACS for helicopters: Conceptual simulation studies to preliminary design p 589 N85-26737 Advanced flight simulation for helicopter development [MBB-UD-416/84-O] p 594 N85-27731 FLIGHT STABILITY TESTS Aircraft flight stability testing: Dynamic loading Russian book p 573 A85-35818 FLIGHT TEST INSTRUMENTS Flight test support aircraft Advanced Technologies Testing Aircraft System (ATTAS) for the DFVLR
An experimental investigation of flap turbulent heat transfer and pressure characteristics in hypersonic flow p 550 A85-35773 Flow over a biconic configuration with an afterbody compression flap [AD-A151882] p 603 N85-25778 FLAT PLATES Flow past a flat plat with a vortex/sink combination [JIAA-TR-58] p 558 N85-25215 FLEXIBLE WINGS Transonic pressure distribution computations of a flexible wing p 549 A85-35756 FLIGHT ALTITUDE Effects of measurement errors in estimating the probability of vertical overlap in air traffic p 567 A85-36510	The flight control system for the Experimental Aircraft Programme (EAP) demonstrator aircraft p 591 N85-26755 Automatic flight control modes for the AFTI/F-111 mission adaptive wing aircraft p 591 N85-26756 The STOL and maneuver technology program integrated control system p 591 N85-26757 The evolution of active control technology systems for the 1990's helicopter p 591 N85-26758 Some aspects of how to design cost-effective flight control systems [MBB-LKE-32/S/PUB/143] p 591 N85-27729 FLIGHT CREWS Torso restraint system [AD-0011609] p 564 N85-26684 FLIGHT HAZARDS Enhanced collision avoidance system cuts unneeded alerts p 578 A85-35450 Taming the deadly spin p 584 A85-36148	Advanced flight simulation for helicopter development [MBB-UD-416/84-O] p 594 N85-27731 FLIGHT SIMULATORS Naval Center seeks new uses for centrifuge-based simulator p 591 A85-33800 Roundtable on effective use of flight simulators p 593 N85-25190 The evaluation of ACS for helicopters: Conceptual simulation studies to preliminary design p 589 N85-26737 Advanced flight simulation for helicopter development [MBB-UD-416/84-O] p 594 N85-27731 FLIGHT STABILITY TESTS Aircraft flight stability testing: Dynamic loading
An experimental investigation of flap turbulent heat transfer and pressure characteristics in hypersonic flow p 550 A85-35773 Flow over a biconic configuration with an afterbody compression flap [AD-A151882] p 603 N85-25778 FLAT PLATES Flow past a flat plat with a vortex/sink combination [JIAA-TR-58] p 558 N85-25215 FLEXIBLE WINGS Transonic pressure distribution computations of a flexible wing p 549 A85-35756 FLIGHT ALTITUDE Effects of measurement errors in estimating the probability of vertical overlap in air traffic p 567 A85-36510 FLIGHT CHARACTERISTICS	The flight control system for the Experimental Aircraft Programme (EAP) demonstrator aircraft p 591 N85-26755 Automatic flight control modes for the AFTI/F-111 mission adaptive wing aircraft p 591 N85-26756 The STOL and maneuver technology program integrated control system p 591 N85-26757 The evolution of active control technology systems for the 1990's helicopter p 591 N85-26758 Some aspects of how to design cost-effective flight control systems [MBB-LKE-32/S/PUB/143] p 591 N85-27729 FLIGHT CREWS Torso restraint system [AD-D011609] p 564 N85-26684 FLIGHT HAZARDS Enhanced collision avoidance system cuts unneeded alerts p 578 A85-35450 Taming the deadly spin p 584 A85-36148 Helicopter user survey: Traffic alert and collision	Advanced flight simulation for helicopter development [MBB-UD-416/84-O] p 594 N85-27731 FLIGHT SIMULATORS Naval Center seeks new uses for centrifuge-based simulator p 591 A85-33800 Roundtable on effective use of flight simulators p 593 N85-25190 The evaluation of ACS for helicopters: Conceptual simulation studies to preliminary design p 589 N85-26737 Advanced flight simulation for helicopter development [MBB-UD-416/84-O] p 594 N85-27731 FLIGHT STABILITY TESTS Aircraft flight stability testing: Dynamic loading
An experimental investigation of flap turbulent heat transfer and pressure characteristics in hypersonic flow p 550 A85-36773 Flow over a biconic configuration with an afterbody compression flap [AD-4151882] p 603 N85-25778 FLAT PLATES Flow past a flat plat with a vortex/sink combination [JIAA-TR-58] p 558 N85-25215 FLEXIBLE WINGS Transonic pressure distribution computations of a flexible wing p 549 A85-35756 FLIGHT ALTITUDE Effects of measurement errors in estimating the probability of vertical overlap in air traffic p 567 A85-36510 FLIGHT CHARACTERISTICS Equilibrium conditions for aircraft steady spin p 584 A85-36484 Preliminary helicopter design decision making based on	The flight control system for the Experimental Aircraft Programme (EAP) demonstrator aircraft p 591 N85-26755 Automatic flight control modes for the AFTI/F-111 mission adaptive wing aircraft p 591 N85-26756 The STOL and maneuver technology program integrated control system p 591 N85-26757 The evolution of active control technology systems for the 1990's helicopter p 591 N85-26758 Some aspects of how to design cost-effective flight control systems [MBB-LKE-32/S/PUB/143] FLIGHT CREWS Torso restraint system [AD-D011609] FLIGHT AEARDS Enhanced collision avoidance system cuts unneeded alerts p 578 A85-35450 Taming the deadly spin Helicopter user survey: Traffic alert and collision avoidance system (TCAS)	Advanced flight simulation for helicopter development [MBB-UD-416/84-O] p 594 N85-27731 FLIGHT SIMULATORS Naval Center seeks new uses for centrifuge-based simulator p 591 A85-33800 Roundtable on effective use of flight simulators p 593 N85-25190 The evaluation of ACS for helicopters: Conceptual simulation studies to preliminary design p 589 N85-26737 Advanced flight simulation for helicopter development [MBB-UD-416/84-O] p 594 N85-27731 FLIGHT STABILITY TESTS Aircraft flight stability testing: Dynamic loading
An experimental investigation of flap turbulent heat transfer and pressure characteristics in hypersonic flow p 550 A85-35773 Flow over a biconic configuration with an afterbody compression flap [AD-A151882] p 603 N85-25778 FLAT PLATES Flow past a flat plat with a vortex/sink combination [JIAA-TR-58] p 558 N85-25215 FLEXIBLE WINGS Transonic pressure distribution computations of a flexible wing p 549 A85-35756 FLIGHT ALTITUDE Effects of measurement errors in estimating the probability of vertical overlap in air traffic p 567 A85-36510 FLIGHT CHARACTERISTICS Equilibrium conditions for aircraft steady spin p 584 A85-36484 Preliminary helicopter design decision making based on flight performance factors	The flight control system for the Experimental Aircraft Programme (EAP) demonstrator aircraft p 591 N85-26755 Automatic flight control modes for the AFTI/F-111 mission adaptive wing aircraft p 591 N85-26756 The STOL and maneuver technology program integrated control system p 591 N85-26757 The evolution of active control technology systems for the 1990's helicopter p 591 N85-26758 Some aspects of how to design cost-effective flight control systems [MBB-I-KE-32/S/PUB/143] p 591 N85-27729 FLIGHT CREWS Torso restraint system [AD-0011609] p 564 N85-26684 FLIGHT HAZARDS Enhanced collision avoidance system cuts unneeded alerts p 578 A85-35450 Taming the deadly spin Helicopter user survey: Traffic alert and collision avoidance system (TCAS) [FAA-PM-85-6] p 567 N85-25236	Advanced flight simulation for helicopter development [MBB-UD-416/84-O] p 594 N85-27731 FLIGHT SIMULATORS Naval Center seeks new uses for centrifuge-based simulator p 591 A85-33800 Roundtable on effective use of flight simulators p 593 N85-25190 The evaluation of ACS for helicopters: Conceptual simulation studies to preliminary design p 589 N85-26737 Advanced flight simulation for helicopter development [MBB-UD-416/84-O] p 594 N85-27731 FLIGHT STABILITY TESTS Aircraft flight stability testing: Dynamic loading
An experimental investigation of flap turbulent heat transfer and pressure characteristics in hypersonic flow p 550 A85-35773 Flow over a biconic configuration with an afterbody compression flap [AD-A151882] p 603 N85-25778 FLAT PLATES Flow past a flat plat with a vortex/sink combination [JIAA-TR-58] p 558 N85-25215 FLEXIBLE WINGS Transonic pressure distribution computations of a flexible wing p 549 A85-35756 FLIGHT ALTITUDE Effects of measurement errors in estimating the probability of vertical overlap in air traffic p 567 A85-36510 FLIGHT CHARACTERISTICS Equilibrium conditions for aircraft steady spin p 584 A85-36484 Preliminary helicopter design decision making based on flight performance factors [AD-A151488] p 575 N85-25254	The flight control system for the Experimental Aircraft Programme (EAP) demonstrator aircraft p 591 N85-26755 Automatic flight control modes for the AFTI/F-111 mission adaptive wing aircraft p 591 N85-26756 The STOL and maneuver technology program integrated control system p 591 N85-26757 The evolution of active control technology systems for the 1990's helicopter p 591 N85-26758 Some aspects of how to design cost-effective flight control systems [MBB-LKE-32/S/PUB/143] p 591 N85-27729 FLIGHT CREWS Torso restraint system [AD-D011609] p 564 N85-26684 FLIGHT HAZARDS Enhanced collision avoidance system cuts unneeded alerts p 578 A85-35450 Taming the deadly spin p 584 A85-36148 Helicopter user survey: Traffic alert and collision avoidance system (TCAS) [FAA-PM-85-6] p 567 N85-25236 The impact of weather on aviation safety	Advanced flight simulation for helicopter development [MBB-UD-416/84-O] p 594 N85-27731 FLIGHT TEST VEHICLES Flight test support aircraft Advanced Technologies Testing Aircraft System (ATTAS) for the DFVLR [MBB-FE-732/S/PUB/154] p 578 N85-27730 FLIGHT TEST VEHICLES Flight test support aircraft Advanced Technologies Testing Aircraft System (ATTAS) for the DFVLR [MBB-FE-732/S/PUB/154] p 578 N85-27730 FLIGHT TEST VEHICLES Flight test support aircraft Advanced Technologies Testing Aircraft System (ATTAS) for the DFVLR [MBB-FE-732/S/PUB/154] p 578 N85-27730 FLIGHT TEST VEHICLES
An experimental investigation of flap turbulent heat transfer and pressure characteristics in hypersonic flow p 550 A85-35773 Flow over a biconic configuration with an afterbody compression flap [AD-A151882] p 603 N85-25778 FLAT PLATES Flow past a flat plat with a vortex/sink combination [JIAA-TR-58] p 558 N85-25215 FLEXIBLE WINGS Transonic pressure distribution computations of a flexible wing p 549 A85-35756 FLIGHT ALTITUDE Effects of measurement errors in estimating the probability of vertical overlap in air traffic p 567 A85-36510 FLIGHT CHARACTERISTICS Equilibrium conditions for aircraft steady spin p 584 A85-36484 Preliminary helicopter design decision making based on flight performance factors [AD-A151488] p 575 N85-25254	The flight control system for the Experimental Aircraft Programme (EAP) demonstrator aircraft p 591 N85-26755 Automatic flight control modes for the AFTI/F-111 mission adaptive wing aircraft p 591 N85-26756 The STOL and maneuver technology program integrated control system p 591 N85-26757 The evolution of active control technology systems for the 1990's helicopter p 591 N85-26758 Some aspects of how to design cost-effective flight control systems [MBB-LKE-32/S/PUB/143] FLIGHT CREWS Torso restraint system [AD-D011609] FLIGHT HAZARDS Enhanced collision avoidance system cuts unneeded alerts p 578 A85-35450 Taming the deadly spin Helicopter user survey: Traffic alert and collision avoidance system (TCAS) [FAA-PM-85-6] p 567 N85-25236 The impact of weather on aviation safety [GPO-35-520] p 555 N85-26685	Advanced flight simulation for helicopter development [MBB-UD-416/84-O] p 594 N85-27731 FLIGHT TEST IMULATORS Naval Center seeks new uses for centrifuge-based simulator p 591 A85-33800 Roundtable on effective use of flight simulators p 593 N85-25190 The evaluation of ACS for helicopters: Conceptual simulation studies to preliminary design p 589 N85-26737 Advanced flight simulation for helicopter development [MBB-UD-416/84-O] p 594 N85-27731 FLIGHT TSABILITY TESTS Aircraft flight stability testing: Dynamic loading
An experimental investigation of flap turbulent heat transfer and pressure characteristics in hypersonic flow p 550 A85-35773 Flow over a biconic configuration with an afterbody compression flap [AD-A151882] p 603 N85-25778 FLAT PLATES Flow past a flat plat with a vortex/sink combination JIAA-TR-58] p 558 N85-25215 FLEXIBLE WINGS Transonic pressure distribution computations of a flexible wing p 549 A85-35756 FLIGHT ALTITUDE Effects of measurement errors in estimating the probability of vertical overlap in air traffic p 567 A85-36510 FLIGHT CHARACTERISTICS Equilibrium conditions for aircraft steady spin p 584 A85-36484 Preliminary helicopter design decision making based on flight performance factors [AD-A151488] p 575 N85-25254 Study of longitudinal landing flying qualities evaluation using pilot model theory	The flight control system for the Experimental Aircraft Programme (EAP) demonstrator aircraft p 591 N85-26755 Automatic flight control modes for the AFTI/F-111 mission adaptive wing aircraft p 591 N85-26756 The STOL and maneuver technology program integrated control system p 591 N85-26757 The evolution of active control technology systems for the 1990's helicopter p 591 N85-26758 Some aspects of how to design cost-effective flight control systems [MBB-LKE-32/S/PUB/143] p 591 N85-27729 FLIGHT CREWS Torso restraint system [AD-0011609] p 564 N85-26684 FLIGHT HAZARDS Enhanced collision avoidance system cuts unneeded alerts p 578 A85-35450 Taming the deadly spin p 594 A85-36148 Helicopter user survey: Traffic alert and collision avoidance system (TCAS) [FAA-PM-85-6] p 567 N85-25236 The impact of weather on aviation safety [GPO-35-520] Aircraft accident report: United Airlines Flight 663,	Advanced flight simulation for helicopter development [MBB-UD-416/84-O] p 594 N85-27731 FLIGHT SIMULATORS Naval Center seeks new uses for centrifuge-based simulator p 591 A85-33800 Roundtable on effective use of flight simulators p 593 N85-25190 The evaluation of ACS for helicopters: Conceptual simulation studies to preliminary design p 589 N85-26737 Advanced flight simulation for helicopter development [MBB-UD-416/84-O] p 594 N85-27731 FLIGHT STABILITY TESTS Aircraft flight stability testing: Dynamic loading Russian book p 573 A85-35818 FLIGHT TEST INSTRUMENTS Flight test support aircraft Advanced Technologies Testing Aircraft System (ATTAS) for the DFVLR [MBB-FE-732/S/PUB/154] p 578 N85-27730 FLIGHT TEST VEHICLES Flight test support aircraft Advanced Technologies Testing Aircraft System (ATTAS) for the DFVLR [MBB-FE-732/S/PUB/154] p 578 N85-27730 FLIGHT TESTS Flight test planning from the bottom up - An alternate
An experimental investigation of flap turbulent heat transfer and pressure characteristics in hypersonic flow p 550 A85-35773 Flow over a biconic configuration with an afterbody compression flap [AD-A151882] p 603 N85-25778 FLAT PLATES Flow past a flat plat with a vortex/sink combination [JIAA-TR-58] p 558 N85-25215 FLEXIBLE WINGS Transonic pressure distribution computations of a flexible wing p 549 A85-35756 FLIGHT ALTITUDE Effects of measurement errors in estimating the probability of vertical overlap in air traffic p 567 A85-36510 FLIGHT CHARACTERISTICS Equilibrium conditions for aircraft steady spin p 584 A85-36484 Preliminary helicopter design decision making based on flight performance factors [AD-A151488] p 575 N85-25254 Study of longitudinal landing flying qualities evaluation using pilot model theory [AD-A152194] p 577 N85-26702	The flight control system for the Experimental Aircraft Programme (EAP) demonstrator aircraft p 591 N85-26755 Automatic flight control modes for the AFTI/F-111 mission adaptive wing aircraft p 591 N85-26756 The STOL and maneuver technology program integrated control system p 591 N85-26757 The evolution of active control technology systems for the 1990's helicopter p 591 N85-26758 Some aspects of how to design cost-effective flight control systems [MBB-LKE-32/S/PUB/143] FLIGHT CREWS Torso restraint system [AD-D011609] FLIGHT HAZARDS Enhanced collision avoidance system cuts unneeded alerts p 578 A85-35450 Taming the deadly spin Helicopter user survey: Traffic alert and collision avoidance system (TCAS) [FAA-PM-85-6] p 567 N85-25236 The impact of weather on aviation safety [GPO-35-520] p 555 N85-26685	Advanced flight simulation for helicopter development [MBB-UD-416/84-O] p 594 N85-27731 FLIGHT TEST VEHICLES FIGHT TEST WULATORS Naval Center seeks new uses for centrifuge-based simulator p 591 A85-33800 Roundtable on effective use of flight simulations mulations of ACS for helicopters: Conceptual simulation studies to preliminary design p 589 N85-26737 Advanced flight simulation for helicopter development [MBB-UD-416/84-O] p 594 N85-27731 FLIGHT STABILITY TESTS Aircraft flight stability testing: Dynamic loading
An experimental investigation of flap turbulent heat transfer and pressure characteristics in hypersonic flow p 550 A85-35773 Flow over a biconic configuration with an afterbody compression flap [AD-A151882] p 603 N85-25778 FLAT PLATES Flow past a flat plat with a vortex/sink combination [JIAA-TR-58] p 558 N85-25215 FLEXIBLE WINGS Transonic pressure distribution computations of a flexible wing p 549 A85-35756 FLIGHT ALTITUDE Effects of measurement errors in estimating the probability of vertical overlap in air traffic p 567 A85-36510 FLIGHT CHARACTERISTICS Equilibrium conditions for aircraft steady spin p 584 A85-36484 Preliminary helicopter design decision making based on flight performance factors [AD-A151488] p 575 N85-25254 Study of longitudinal landing flying qualities evaluation using pilot model theory [AD-A152194] Technical evaluation report on the Flight Mechanics	The flight control system for the Experimental Aircraft Programme (EAP) demonstrator aircraft p 591 N85-26755 Automatic flight control modes for the AFTI/F-111 mission adaptive wing aircraft p 591 N85-26756 The STOL and maneuver technology program integrated control system p 591 N85-26757 The evolution of active control technology systems for the 1990's helicopter p 591 N85-26758 Some aspects of how to design cost-effective flight control systems [MBB-LKE-32/S/PUB/143] F101 F102 F103 F103 F103 F103 F103 F103 F103 F103	Advanced flight simulation for helicopter development [MBB-UD-416/84-O] p 594 N85-27731 FLIGHT SIMULATORS Naval Center seeks new uses for centrifuge-based simulator p 591 A85-33800 Roundtable on effective use of flight simulators p 593 N85-25190 The evaluation of ACS for helicopters: Conceptual simulation studies to preliminary design p 589 N85-26737 Advanced flight simulation for helicopter development [MBB-UD-416/84-O] p 594 N85-27731 FLIGHT STABILITY TESTS Aircraft flight stability testing: Dynamic loading Russian book p 573 A85-35818 FLIGHT TEST INSTRUMENTS Flight test support aircraft Advanced Technologies Testing Aircraft System (ATTAS) for the DFVLR [MBB-FE-732/S/PUB/154] p 578 N85-27730 FLIGHT TEST VEHICLES Flight test support aircraft Advanced Technologies Testing Aircraft System (ATTAS) for the DFVLR [MBB-FE-732/S/PUB/154] p 578 N85-27730 FLIGHT TESTS Flight test planning from the bottom up - An alternate
An experimental investigation of flap turbulent heat transfer and pressure characteristics in hypersonic flow p 550 A85-35773 Flow over a biconic configuration with an afterbody compression flap [AD-A151882] p 603 N85-25778 FLAT PLATES Flow past a flat plat with a vortex/sink combination [JIAA-TR-58] p 558 N85-25215 FLEXIBLE WINGS Transonic pressure distribution computations of a flexible wing p 549 A85-35756 FLIGHT ALTITUDE Effects of measurement errors in estimating the probability of vertical overlap in air traffic p 567 A85-36510 FLIGHT CHARACTERISTICS Equilibrium conditions for aircraft steady spin p 584 A85-36484 Preliminary helicopter design decision making based on flight performance factors [AD-A151488] p 575 N85-25254 Study of longitudinal landing flying qualities evaluation using pilot model theory [AD-A152194] p 577 N85-26702 Technical evaluation report on the Flight Mechanics Symposium on Active Control Systems: Review,	The flight control system for the Experimental Aircraft Programme (EAP) demonstrator aircraft p 591 N85-26755 Automatic flight control modes for the AFTI/F-111 mission adaptive wing aircraft p 591 N85-26756 The STOL and maneuver technology program integrated control system p 591 N85-26757 The evolution of active control technology systems for the 1990's helicopter p 591 N85-26758 Some aspects of how to design cost-effective flight control systems [MBB-LKE-32/S/PUB/143] p 591 N85-27729 FLIGHT CREWS Torso restraint system [AD-D011609] p 564 N85-26684 FLIGHT HAZARDS Enhanced collision avoidance system cuts unneeded alerts p 578 A85-35450 Taming the deadly spin p 584 A85-36148 Helicopter user survey: avoidance system (TCAS) [FAA-PM-85-6] The impact of weather on aviation safety [GPO-35-520] Aircraft accident report: United Airlines Flight 663, Boeing 727-222, N7647U, Denver, Colorado, May 31, 1984	Advanced flight simulation for helicopter development [MBB-UD-416/84-O] p 594 N85-27731 FLIGHT TEST VEHICLES FIGHT TEST VEHICLES Fight test support aircraft Advanced Technologies Testing Aircraft System (ATTAS) for the DFVLR (MBB-FE-732/S/PUB/154] p 578 N85-27730 FLIGHT TESTS Fight test support aircraft Advanced Technologies Testing Aircraft System (ATTAS) for the DFVLR (MBB-FE-732/S/PUB/154) p 578 N85-27730 FLIGHT TESTS Flight test support aircraft Advanced Technologies Testing Aircraft System (ATTAS) for the DFVLR (MBB-FE-732/S/PUB/154) p 578 N85-27730 FLIGHT TEST VEHICLES Flight test support aircraft Advanced Technologies Testing Aircraft System (ATTAS) for the DFVLR (MBB-FE-732/S/PUB/154) p 578 N85-27730 FLIGHT TEST VEHICLES Flight test support aircraft Advanced Technologies Testing Aircraft System (ATTAS) for the DFVLR (MBB-FE-732/S/PUB/154) p 578 N85-27730 FLIGHT TEST VEHICLES Flight test support aircraft Advanced Technologies Testing Aircraft System (ATTAS) for the DFVLR (MBB-FE-732/S/PUB/154) p 578 N85-27730 FLIGHT TESTS Flight test planning from the bottom up - An alternate approach to flight testing unquilification and certification of
An experimental investigation of flap turbulent heat transfer and pressure characteristics in hypersonic flow p 550 A85-35773 Flow over a biconic configuration with an afterbody compression flap [AD-A151882] p 603 N85-25778 FLAT PLATES Flow past a flat plat with a vortex/sink combination [JIAA-Th-58] p 558 N85-25215 FLEXIBLE WINGS Transonic pressure distribution computations of a flexible wing p 549 A85-35756 FLIGHT ALTITUDE Effects of measurement errors in estimating the probability of vertical overlap in air traffic p 567 A85-36510 FLIGHT CHARACTERISTICS Equilibrium conditions for aircraft steady spin p 584 A85-36484 Preliminary helicopter design decision making based on flight performance factors [AD-A151488] p 575 N85-25254 Study of longitudinal landing flying qualities evaluation using pilot model theory [AD-A152194] p 577 N85-26702 Technical evaluation report on the Flight Mechanics Symposium on Active Control Systems: Review, Evaluation and Projections	The flight control system for the Experimental Aircraft Programme (EAP) demonstrator aircraft p 591 N85-26755 Automatic flight control modes for the AFTI/F-111 mission adaptive wing aircraft p 591 N85-26756 The STOL and maneuver technology program integrated control system p 591 N85-26757 The evolution of active control technology systems for the 1990's helicopter p 591 N85-26758 Some aspects of how to design cost-effective flight control systems [MBB-LKE-32/S/PUB/143] p 591 N85-27729 FLIGHT CREWS Torso restraint system [AD-0011609] p 564 N85-26684 FLIGHT HAZARDS Enhanced collision avoidance system cuts unneeded alerts p 578 A85-35450 Taming the deadly spin p 584 A85-36148 Helicopter user survey: Traffic alert and collision avoidance system (TCAS) [FAA-PM-85-6] p 567 N85-25236 The impact of weather on aviation safety [GPO-35-520] p 565 N85-26685 Aircraft accident report: United Airlines Flight 663, Boeing 727-222, N7647U, Denver, Colorado, May 31, 1984 [PB85-910405] p 565 N85-26686	Advanced flight simulation for helicopter development [MBB-UD-416/84-O] p 594 N85-27731 FLIGHT SIMULATORS Naval Center seeks new uses for centrifuge-based simulator p 591 A85-33800 Roundtable on effective use of flight simulators p 593 N85-25190 The evaluation of ACS for helicopters: Conceptual simulation studies to preliminary design p 589 N85-26737 Advanced flight simulation for helicopter development [MBB-UD-416/84-O] p 594 N85-26737 FLIGHT STABILITY TESTS Aircraft flight stability testing: Dynamic loading
An experimental investigation of flap turbulent heat transfer and pressure characteristics in hypersonic flow p 550 A85-35773 Flow over a biconic configuration with an afterbody compression flap [AD-A151882] p 603 N85-25778 FLAT PLATES Flow past a flat plat with a vortex/sink combination [JIAA-TR-58] p 558 N85-25215 FLEXIBLE WINGS Transonic pressure distribution computations of a flexible wing p 549 A85-35756 FLIGHT ALTITUDE Effects of measurement errors in estimating the probability of vertical overlap in air traffic p 567 A85-36510 FLIGHT CHARACTERISTICS Equilibrium conditions for aircraft steady spin p 584 A85-36484 Preliminary helicopter design decision making based on flight performance factors [AD-A151488] p 575 N85-25254 Study of longitudinal landing flying qualities evaluation using pilot model theory [AD-A152194] p 577 N85-26702 Technical evaluation report on the Flight Mechanics Symposium on Active Control Systems: Review, Evaluation and Projections [AGARD-AR-220] p 588 N85-26730	The flight control system for the Experimental Aircraft Programme (EAP) demonstrator aircraft p 591 N85-26755 Automatic flight control modes for the AFTI/F-111 mission adaptive wing aircraft p 591 N85-26756 The STOL and maneuver technology program integrated control system p 591 N85-26757 The evolution of active control technology systems for the 1990's helicopter p 591 N85-26758 Some aspects of how to design cost-effective flight control systems [MBB-IKE-32/S/PUB/143] p 591 N85-27729 FLIGHT CREWS Torsor restraint system [AD-D011609] p 564 N85-26684 FLIGHT HAZARDS Enhanced collision avoidance system cuts unneeded alerts p 578 A85-36148 Helicopter user survey: Traffic alert and collision avoidance system (TCAS) [FAA-PM-85-6] p 567 N85-2526 The impact of weather on aviation safety [GPO-35-520] p 565 N85-26685 Aircraft accident report: United Airlines Flight 663, Boeing 727-222, N7647U, Denver, Colorado, May 31, 1984 [PB85-910405] p 565 N85-26686 FLIGHT INSTRUMENTS	Advanced flight simulation for helicopter development [MBB-UD-416/84-O] p 594 N85-27731 FLIGHT TEST VEHICLES Flight test planning from the bottom up - An alternate approach to flight testing p 571 A85-34802 The role of testing in qualification and certification of acreate p 591 N85-27731 N85-27731 Advanced flight simulation for helicopters: Conceptual simulation studies to preliminary design p 589 N85-26737 Advanced flight simulation for helicopter development [MBB-UD-416/84-O] p 594 N85-27731 FLIGHT STABILITY TESTS Aircraft flight stability testing: Dynamic loading
An experimental investigation of flap turbulent heat transfer and pressure characteristics in hypersonic flow p 550 A85-36773 Flow over a biconic configuration with an afterbody compression flap [AD-A151882] p 603 N85-25778 FLAT PLATES Flow past a flat plat with a vortex/sink combination [JIAA-TR-58] p 558 N85-25215 FLEXIBLE WINGS Transonic pressure distribution computations of a flexible wing p 549 A85-35756 FLIGHT ALTITUDE Effects of measurement errors in estimating the probability of vertical overlap in air traffic p 567 A85-36510 FLIGHT CHARACTERISTICS Equilibrium conditions for aircraft steady spin p 584 A85-36484 Preliminary helicopter design decision making based on flight performance factors [AD-A151488] p 575 N85-25254 Study of longitudinal landing flying qualities evaluation using pilot model theory [AD-A152194] p 577 N85-26702 Technical evaluation report on the Flight Mechanics Symposium on Active Control Systems: Review, Evaluation and Projections [AGRD-AR-220] p 588 N85-26730 The state-of-the-art and future of flight control	The flight control system for the Experimental Aircraft Programme (EAP) demonstrator aircraft p 591 N85-26755 Automatic flight control modes for the AFTI/F-111 mission adaptive wing aircraft p 591 N85-26756 The STOL and maneuver technology program integrated control system p 591 N85-26757 The evolution of active control technology systems for the 1990's helicopter p 591 N85-26758 Some aspects of how to design cost-effective flight control systems [MBB-LKE-32/S/PUB/143] FLIGHT CREWS Torso restraint system [AD-D011609] FLIGHT HAZARDS Enhanced collision avoidance system cuts unneeded alerts p 578 A85-36450 Taming the deadly spin p 584 A85-36450 Taming the deadly spin p 584 A85-36148 Helicopter user survey: Traffic alert and collision avoidance system (TCAS) [FAA-PM-85-6] The impact of weather on aviation safety [GPO-35-520] Aircraft accident report: United Airlines Flight 663, Boeing 727-222. N7647U, Denver, Colorado, May 31, 1984 [PB85-910405] FLIGHT INSTRUMENTS Flight instrumentation p 578 A85-34585	Advanced flight simulation for helicopter development [MBB-UD-416/84-O] p 594 N85-27731 FLIGHT TEST WLUATORS Naval Center seeks new uses for centrifuge-based simulator p 591 A85-33800 Roundtable on effective use of flight simulators p 593 N85-25190 The evaluation of ACS for helicopters: Conceptual simulation studies to preliminary design p 589 N85-26737 Advanced flight simulation for helicopter development [MBB-UD-416/84-O] p 594 N85-27731 FLIGHT STABILITY TESTS Aircraft flight stability testing: Dynamic loading
An experimental investigation of flap turbulent heat transfer and pressure characteristics in hypersonic flow p 550 A85-35773 Flow over a biconic configuration with an afterbody compression flap [AD-A151882] p 603 N85-25778 FLAT PLATES Flow past a flat plat with a vortex/sink combination JIAA-TR-58] p 558 N85-25215 FLEXIBLE WINGS Transonic pressure distribution computations of a flexible wing p 549 A85-35756 FLIGHT ALTITUDE Effects of measurement errors in estimating the probability of vertical overlap in air traffic p 567 A85-36510 FLIGHT CHARACTERISTICS Equilibrium conditions for aircraft steady spin p 584 A85-36484 Preliminary helicopter design decision making based on flight performance factors [AD-A151488] p 575 N85-25254 Study of longitudinal landing flying qualities evaluation using pilot model theory [AD-A152194] p 577 N85-26702 Technical evaluation report on the Flight Mechanics Symposium on Active Control Systems: Review, Evaluation and Projections [AGARD-AR-220] p 588 N85-26730 The state-of-the-art and future of flight control systems	The flight control system for the Experimental Aircraft Programme (EAP) demonstrator aircraft p 591 N85-26755 Automatic flight control modes for the AFTI/F-111 mission adaptive wing aircraft p 591 N85-26756 The STOL and maneuver technology program integrated control system p 591 N85-26757 The evolution of active control technology systems for the 1990's helicopter p 591 N85-26758 Some aspects of how to design cost-effective flight control systems [MBB-LKE-32/S/PUB/143] p 591 N85-27729 FLIGHT CREWS Torso restraint system [AD-D011609] p 564 N85-26684 FLIGHT HAZARDS Enhanced collision avoidance system cuts unneeded alerts p 578 A85-35450 Taming the deadly spin p 584 A85-36148 Helicopter user survey: Traffic alert and collision avoidance system (TCAS) [FAA-PM-85-6] p 565 N85-25236 The impact of weather on aviation safety [GPO-35-520] p 565 N85-26686 Aircraft accident report: United Airlines Flight 663, Boeing 727-222, N7647U, Denver, Colorado, May 31, 1984 [PB85-910405] p 578 A85-34585 FLIGHT INSTRUMENTS Flight instrumentation p 578 A85-34586 FLIGHT INSTRUMENTS Systems for the Airbus A320 - Innovation in all directions	Advanced flight simulation for helicopter development [MBB-UD-416/84-O] p 594 N85-27731 FLIGHT SIMULATORS Naval Center seeks new uses for centrifuge-based simulator p 591 A85-33800 Roundtable on effective use of flight simulators p 593 N85-25190 The evaluation of ACS for helicopters: Conceptual simulation studies to preliminary design p 589 N85-26737 Advanced flight simulation for helicopter development [MBB-UD-416/84-O] p 594 N85-27731 FLIGHT STABILITY TESTS Aircraft flight stability testing: Dynamic loading
An experimental investigation of flap turbulent heat transfer and pressure characteristics in hypersonic flow p 550 A85-35773 Flow over a biconic configuration with an afterbody compression flap [AD-A151882] p 603 N85-25778 FLAT PLATES Flow past a flat plat with a vortex/sink combination [JIAA-TR-58] p 558 N85-25215 FLEXIBLE WINGS Transonic pressure distribution computations of a flexible wing p 549 A85-35756 FLIGHT ALTITUDE Effects of measurement errors in estimating the probability of vertical overlap in air traffic p 567 A85-36510 FLIGHT CHARACTERISTICS Equilibrium conditions for aircraft steady spin p 584 A85-36484 Preliminary helicopter design decision making based on flight performance factors [AD-A151488] p 575 N85-25254 Study of longitudinal landing flying qualities evaluation using pilot model theory [AD-A152194] p 577 N85-26702 Technical evaluation report on the Flight Mechanics Symposium on Active Control Systems: Review, Evaluation and Projections [AGARD-AR-220] p 588 N85-26730 The state-of-the-art and future of flight control systems p 581 N85-26732	The flight control system for the Experimental Aircraft Programme (EAP) demonstrator aircraft p 591 N85-26755 Automatic flight control modes for the AFTI/F-111 mission adaptive wing aircraft p 591 N85-26756 The STOL and maneuver technology program integrated control system p 591 N85-26757 The evolution of active control technology systems for the 1990's helicopter p 591 N85-26758 Some aspects of how to design cost-effective flight control systems [MBB-IKE-32/S/PUB/143] p 591 N85-27729 FLIGHT CREWS Torsor restraint system [AD-D011609] p 564 N85-26684 FLIGHT HAZARDS Enhanced collision avoidance system cuts unneeded alerts p 578 A85-36450 Taming the deadly spin p 584 A85-36418 Helicopter user survey: Traffic alert and collision avoidance system (TCAS) [FAA-PM-85-6] p 567 N85-25236 The impact of weather on aviation safety [GPO-35-520] p 565 N85-26885 Aircraft accident report: United Airlines Flight 663, Boeing 727-222, N7647U, Denver, Colorado, May 31, 1984 [PB85-910405] p 578 A85-34585 FLIGHT INSTRUMENTS Flight instrumentation p 578 A85-34585 FLIGHT MANAGEMENT SYSTEMS Systems for the Airbus A320 - Innovation in all	Advanced flight simulation for helicopter development [MBB-UD-416/84-O] p 594 N85-27731 FLIGHT SIMULATORS Naval Center seeks new uses for centrifuge-based simulator p 591 A85-33800 Roundtable on effective use of flight simulators p 593 N85-25190 The evaluation of ACS for helicopters: Conceptual simulation studies to preliminary design p 589 N85-26737 Advanced flight simulation for helicopter development [MBB-UD-416/84-O] p 594 N85-26737 FLIGHT STABILITY TESTS Aircraft flight stability testing: Dynamic loading
An experimental investigation of flap turbulent heat transfer and pressure characteristics in hypersonic flow p 550 A85-35773 Flow over a biconic configuration with an afterbody compression flap [AD-A151882] p 603 N85-25778 FLAT PLATES Flow past a flat plat with a vortex/sink combination [JIAA-TR-58] p 558 N85-25215 FLEXIBLE WINGS Transonic pressure distribution computations of a flexible wing p 549 A85-35756 FLIGHT ALTITUDE Effects of measurement errors in estimating the probability of vertical overlap — in air traffic p 567 A85-36510 FLIGHT CHARACTERISTICS Equilibrium conditions for aircraft steady spin p 584 A85-36484 Preliminary helicopter design decision making based on flight performance factors [AD-A151488] p 575 N85-25254 Study of longitudinal landing flying qualities evaluation using pilot model theory [AD-A152194] p 577 N85-26702 Technical evaluation report on the Flight Mechanics Symposium on Active Control Systems: Review, Evaluation and Projections [AGARD-AR-220] p 588 N85-26730 The state-of-the-art and future of flight control systems FLIGHT CONTROL Systems for the Airbus A320 - Innovation in all	The flight control system for the Experimental Aircraft Programme (EAP) demonstrator aircraft p 591 N85-26755 Automatic flight control modes for the AFTI/F-111 mission adaptive wing aircraft p 591 N85-26756 The STOL and maneuver technology program integrated control system p 591 N85-26757 The evolution of active control technology systems for the 1990's helicopter p 591 N85-26758 Some aspects of how to design cost-effective flight control systems [MBB-LKE-32/S/PUB/143] p 591 N85-27729 FLIGHT CREWS Torso restraint system [AD-D011609] p 564 N85-26684 FLIGHT HAZARDS Enhanced collision avoidance system cuts unneeded alerts p 578 A85-36450 Taming the deadly spin p 584 A85-36148 Helicopter user survey: Traffic alert and collision avoidance system (TCAS) [FAA-PM-85-6] p 567 N85-25236 The impact of weather on aviation safety [GPO-35-520] p 565 N85-26865 Aircraft accident report: United Airlines Flight 663, Boeing 727-222, N7647U, Denver, Colorado, May 31, 1984 [PB85-910405] p 578 A85-34585 FLIGHT INSTRUMENTS Flight instrumentation p 578 A85-34586 FLIGHT MANAGEMENT SYSTEMS Systems for the Airbus A320 - Innovation in all directions p 571 A85-33869 Flight systems of luture commercial aircraft	Advanced flight simulation for helicopter development [MBB-UD-416/84-O] p 594 N85-27731 FLIGHT SIMULATORS Naval Center seeks new uses for centrifuge-based simulator p 591 A85-33800 Roundtable on effective use of flight simulators p 593 N85-25190 The evaluation of ACS for helicopters: Conceptual simulation studies to preliminary design p 589 N85-26737 Advanced flight simulation for helicopter development [MBB-UD-416/84-O] p 594 N85-27731 FLIGHT STABILITY TESTS Aircraft flight stability testing: Dynamic loading
An experimental investigation of flap turbulent heat transfer and pressure characteristics in hypersonic flow p 550 A85-35773 Flow over a biconic configuration with an afterbody compression flap [AD-A151882] p 603 N85-25778 FLAT PLATES Flow past a flat plat with a vortex/sink combination [JIAA-TR-58] p 558 N85-25215 FLEXIBLE WINGS Transonic pressure distribution computations of a flexible wing p 549 A85-35756 FLIGHT ALTITUDE Effects of measurement errors in estimating the probability of vertical overlap in air traffic p 567 A85-36510 FLIGHT CHARACTERISTICS Equilibrium conditions for aircraft steady spin p 584 A85-36484 Preliminary helicopter design decision making based on flight performance factors [AD-A151488] p 575 N85-25254 Study of longitudinal landing flying qualities evaluation using pilot model theory [AD-A152194] p 577 N85-26702 Technical evaluation report on the Flight Mechanics Symposium on Active Control Systems: Review, Evaluation and Projections [AGARD-AR-220] p 588 N85-26730 The state-of-the-art and future of flight control systems p 581 N85-26732	The flight control system for the Experimental Aircraft Programme (EAP) demonstrator aircraft p 591 N85-26755 Automatic flight control modes for the AFTI/F-111 mission adaptive wing aircraft p 591 N85-26756 The STOL and maneuver technology program integrated control system p 591 N85-26757 The evolution of active control technology systems for the 1990's helicopter p 591 N85-26758 Some aspects of how to design cost-effective flight control systems [MBB-LKE-32/S/PUB/143] p 591 N85-27729 FLIGHT CREWS Torso restraint system [AD-D011609] p 564 N85-26684 FLIGHT HAZARDS Enhanced collision avoidance system cuts unneeded alerts p 578 A85-35450 Taming the deadly spin p 584 A85-36148 Helicopter user survey: Traffic alert and collision avoidance system (TCAS) [FAA-PM-85-6] p 565 N85-2526 The impact of weather on aviation safety [SPO-35-520] p 565 N85-26685 Aircraft accident report: United Airlines Flight 663, Boeing 727-222, N7647U, Denver, Colorado, May 31, 1984 [PB85-910405] p 578 A85-34585 FLIGHT INSTRUMENTS Flight instrumentation p 578 A85-34585 FLIGHT INSTRUMENTS Flight instrumentation p 571 A85-33869 Flight systems of future commercial aircraft p 567 A85-36426 Planning fuel-conservative descents in an airline	Advanced flight simulation for helicopter development [MBB-UD-416/84-O] p 594 N85-27731 FLIGHT SIMULATORS Naval Center seeks new uses for centrifuge-based simulator p 591 A85-33800 Roundtable on effective use of flight simulators p 593 N85-25190 The evaluation of ACS for helicopters: Conceptual simulation studies to preliminary design p 589 N85-26737 Advanced flight simulation for helicopter development [MBB-UD-416/84-O] p 594 N85-27731 FLIGHT STABILITY TESTS Aircraft flight stability testing: Dynamic loading
An experimental investigation of flap turbulent heat transfer and pressure characteristics in hypersonic flow p 550 A85-35773 Flow over a biconic configuration with an afterbody compression flap [AD-A151882] p 603 N85-25778 FLAT PLATES Flow past a flat plat with a vortex/sink combination [JIAA-TR-58] p 558 N85-25215 FLEXIBLE WINGS Transonic pressure distribution computations of a flexible wing p 549 A85-35756 FLIGHT ALTITUDE Effects of measurement errors in estimating the probability of vertical overlap in air traffic p 567 A85-36510 FLIGHT CHARACTERISTICS Equilibrium conditions for aircraft steady spin p 584 A85-36484 Preliminary helicopter design decision making based on flight performance factors [AD-A151488] p 575 N85-25254 Study of longitudinal landing flying qualities evaluation using pilot model theory [AD-A152194] p 577 N85-26702 Technical evaluation report on the Flight Mechanics Symposium on Active Control Systems: Review, Evaluation and Projections [AGARD-AR-220] p 588 N85-26730 The state-of-the-art and future of flight control p 588 N85-26732 FLIGHT CONTROL Systems for the Airbus A320 - Innovation in all	The flight control system for the Experimental Aircraft Programme (EAP) demonstrator aircraft p 591 N85-26755 Automatic flight control modes for the AFTI/F-111 mission adaptive wing aircraft p 591 N85-26756 The STOL and maneuver technology program integrated control system p 591 N85-26757 The evolution of active control technology systems for the 1990's helicopter p 591 N85-26758 Some aspects of how to design cost-effective flight control systems [MBB-LKE-32/S/PUB/143] p 591 N85-27729 FLIGHT CREWS Torso restraint system [AD-D011609] p 564 N85-26684 FLIGHT HAZARDS Enhanced collision avoidance system cuts unneeded alerts p 578 A85-36408 Taming the deadly spin p 584 A85-36148 Helicopter user survey: Traffic alert and collision avoidance system (TCAS) [FAA-PM-85-6] p 567 N85-25236 The impact of weather on aviation safety [SPO-35-520] p 565 N85-26685 Aircraft accident report: United Airlines Flight 663, Boeing 727-222, N7647U, Denver, Colorado, May 31, 1984 [PB85-910405] p 565 N85-26686 FLIGHT INSTRUMENTS Flight instrumentation p 578 A85-34585 FLIGHT MANAGEMENT SYSTEMS Systems for the Airbus A320 - Innovation in all directions Flight systems of luture commercial aircraft p 567 A85-36426 Planning fuel-conservative descents in an airline environmental using a small programmable calculator:	Advanced flight simulation for helicopter development [MBB-UD-416/84-O] p 594 N85-27731 FLIGHT SIMULATORS Naval Center seeks new uses for centrifuge-based simulator p 591 A85-33800 Roundtable on effective use of flight simulators p 593 N85-25190 The evaluation of ACS for helicopters: Conceptual simulation studies to preliminary design p 589 N85-26737 Advanced flight simulation for helicopter development [MBB-UD-416/84-O] p 594 N85-26737 FLIGHT STABILITY TESTS Aircraft flight stability testing: Dynamic loading
An experimental investigation of flap turbulent heat transfer and pressure characteristics in hypersonic flow p 550 A85-35773 Flow over a biconic configuration with an afterbody compression flap [AD-A151882] p 603 N85-25778 FLAT PLATES Flow past a flat plat with a vortex/sink combination [JIAA-TR-58] p 558 N85-25215 FLEXIBLE WINGS Transonic pressure distribution computations of a flexible wing p 549 A85-35756 FLIGHT ALTITUDE Effects of measurement errors in estimating the probability of vertical overlap in air traffic p 567 A85-36510 FLIGHT CHARACTERISTICS Equilibrium conditions for aircraft steady spin p 584 A85-36484 Preliminary helicopter design decision making based on flight performance factors [AD-A151488] p 575 N85-25254 Study of longitudinal landing flying qualities evaluation using pilot model theory [AD-A152194] p 577 N85-26702 Technical evaluation report on the Flight Mechanics Symposium on Active Control Systems: Review, Evaluation and Projections [AGARD-AR-220] p 588 N85-26730 The state-of-the-art and future of flight control systems P 571 A85-33869	The flight control system for the Experimental Aircraft Programme (EAP) demonstrator aircraft p 591 N85-26755 Automatic flight control modes for the AFTI/F-111 mission adaptive wing aircraft p 591 N85-26756 The STOL and maneuver technology program integrated control system p 591 N85-26757 The evolution of active control technology systems for the 1990's helicopter p 591 N85-26758 Some aspects of how to design cost-effective flight control systems [MBB-LKE-32/S/PUB/143] p 591 N85-27729 FLIGHT CREWS Torsor restraint system [AD-0011609] p 564 N85-26684 FLIGHT HAZARDS Enhanced collision avoidance system cuts unneeded alerts p 578 A85-36450 Taming the deadly spin p 584 A85-36148 Helicopter user survey: Traffic alert and collision avoidance system (TCAS) [FAA-PM-85-6] p 567 N85-25236 The impact of weather on aviation safety [GPO-35-520] p 565 N85-26685 Aircraft accident report: United Airlines Flight 663, Boeing 727-222, N7647U, Denver, Colorado, May 31, 1984 [PB85-910405] p 578 A85-34585 FLIGHT INSTRUMENTS Flight instrumentation p 578 A85-36426 Planning fuel-conservative descents in an airline environmental using a small programmable calculator: Algorithm development and flight test results	Advanced flight simulation for helicopter development [MBB-UD-416/84-O] p 594 N85-27731 FLIGHT SIMULATORS Naval Center seeks new uses for centrifuge-based simulator p 591 A85-33800 Roundtable on effective use of flight simulators p 593 N85-25190 The evaluation of ACS for helicopters: Conceptual simulation studies to preliminary design p 589 N85-26737 Advanced flight simulation for helicopter development [MBB-UD-416/84-O] p 594 N85-27731 FLIGHT STABILITY TESTS Aircraft flight stability testing: Dynamic loading Russian book p 573 A85-35818 FLIGHT TEST INSTRUMENTS Flight test support aircraft Advanced Technologies Testing Aircraft System (ATTAS) for the DFVLR [MBB-FE-732/S/PUB/154] p 578 N85-27730 FLIGHT TEST VEHICLES Flight test support aircraft Advanced Technologies Testing Aircraft System (ATTAS) for the DFVLR [MBB-FE-732/S/PUB/154] p 578 N85-27730 FLIGHT TESTS Flight test planning from the bottom up - An alternate approach to flight testing p 571 A85-34263 The role of testing in qualification and certification of aircraft Test flying the 146 p 571 A85-34263 Test flying the 146 p 571 A85-34263 Test flying the 146 p 571 A85-34581 Aero-optical turbulent boundary layer/shear layer experiment on the KC-135 aircraft revisited p 546 A85-35202 BK 117 for dual pilot IFR operation IMBB-UD-422-84-OE] p 572 A85-35253 The design, development, and flight testing of a modern-control-designed autoland system p 584 A85-35981 MLS exists - We have tested it p 567 A85-36430
An experimental investigation of flap turbulent heat transfer and pressure characteristics in hypersonic flow p 550 A85-35773 Flow over a biconic configuration with an afterbody compression flap [AD-A151882] p 603 N85-25778 FLAT PLATES Flow past a flat plat with a vortex/sink combination [JIAA-TR-58] p 558 N85-25215 FLEXIBLE WINGS Transonic pressure distribution computations of a flexible wing p 549 A85-35756 FLIGHT ALTITUDE Effects of measurement errors in estimating the probability of vertical overlap in air traffic p 567 A85-36510 FLIGHT CHARACTERISTICS Equilibrium conditions for aircraft steady spin p 584 A85-36484 Preliminary helicopter design decision making based on flight performance factors [AD-A151488] p 575 N85-25254 Study of longitudinal landing flying qualities evaluation using pilot model theory [AD-A152194] p 577 N85-26702 Technical evaluation report on the Flight Mechanics Symposium on Active Control Systems: Review, Evaluation and Projections [AGARD-AR-220] p 588 N85-26730 The state-of-the-art and future of flight control systems for the Airbus A320 - Innovation in all p 571 A85-33860 On the identification of a highly augmented airplane p 584 A85-35979	The flight control system for the Experimental Aircraft Programme (EAP) demonstrator aircraft p 591 N85-26755 Automatic flight control modes for the AFTI/F-111 mission adaptive wing aircraft p 591 N85-26756 The STOL and maneuver technology program integrated control system p 591 N85-26757 The evolution of active control technology systems for the 1990's helicopter p 591 N85-26758 Some aspects of how to design cost-effective flight control systems [MBB-LKE-32/S/PUB/143] FIGHT CREWS Torso restraint system [AD-D011609] FIGHT HAZARDS Enhanced collision avoidance system cuts unneeded alerts p 578 A85-35450 Taming the deadly spin p 584 A85-36148 Helicopter user survey: Traffic alert and collision avoidance system (TCAS) [FA-PM-85-6] p 565 N85-26685 Aircraft accident report: United Airlines Flight 663, Boeing 727-222, N7647U, Denver, Colorado, May 31, 1984 [PB85-910405] FIGHT INSTRUMENTS Flight instrumentation F 578 A85-34585 FLIGHT INSTRUMENTS Flight instrumentation p 578 A85-34585 FLIGHT INSTRUMENTS Flight instrumentation p 571 A85-33869 Flight systems of future commercial aircraft p 567 A85-33869 Flight systems of future commercial aircraft p 567 A85-33869 Flight m development and flight test results [NASA-TP-2393] p 579 N85-26705	Advanced flight simulation for helicopter development [MBB-UD-416/84-O] p 594 N85-27731 FLIGHT SIMULATORS Naval Center seeks new uses for centrifuge-based simulator p 591 A85-33800 Roundtable on effective use of flight simulators p 593 N85-25190 The evaluation of ACS for helicopters: Conceptual simulation studies to preliminary design p 589 N85-26737 Advanced flight simulation for helicopter development [MBB-UD-416/84-O] p 594 N85-27731 FLIGHT STABILITY TESTS Aircraft flight stability testing: Dynamic loading
An experimental investigation of flap turbulent heat transfer and pressure characteristics in hypersonic flow p 550 A85-35773 Flow over a biconic configuration with an afterbody compression flap [AD-A151882] p 603 N85-25778 FLAT PLATES Flow past a flat plat with a vortex/sink combination [JIAA-TR-58] p 558 N85-25215 FLEXIBLE WINGS Transonic pressure distribution computations of a flexible wing p 549 A85-35756 FLIGHT ALTITUDE Effects of measurement errors in estimating the probability of vertical overlap in air traffic p 567 A85-36510 FLIGHT CHARACTERISTICS Equilibrium conditions for aircraft steady spin p 584 A85-36484 Preliminary helicopter design decision making based on flight performance factors [AD-A151488] p 575 N85-25254 Study of longitudinal landing flying qualities evaluation using pilot model theory [AD-A152194] p 577 N85-26702 Technical evaluation report on the Flight Mechanics Symposium on Active Control Systems: Review, Evaluation and Projections [AGRD-AR-220] p 588 N85-26730 The state-of-the-art and future of flight control systems FLIGHT CONTROL Systems for the Airbus A320 - Innovation in all directions p 584 A85-33869 On the identification of a highly augmented airplane p 584 A85-35979 Flight systems of future commercial aircraft	The flight control system for the Experimental Aircraft Programme (EAP) demonstrator aircraft p 591 N85-26755 Automatic flight control modes for the AFTI/F-111 mission adaptive wing aircraft p 591 N85-26756 The STOL and maneuver technology program integrated control system p 591 N85-26757 The evolution of active control technology systems for the 1990's helicopter p 591 N85-26758 Some aspects of how to design cost-effective flight control systems [MBB-LKE-32/S/PUB/143] p 591 N85-27729 FLIGHT CREWS Torso restraint system [AD-D011609] p 564 N85-26684 FLIGHT HAZARDS Enhanced collision avoidance system cuts unneeded alerts p 578 A85-35450 Taming the deadly spin p 584 A85-36148 Helicopter user survey: Traffic alert and collision avoidance system (TCAS) [FAA-PM-85-6] p 567 N85-25236 The impact of weather on aviation safety [SPO-35-520] p 565 N85-26685 Aircraft accident report: United Airlines Flight 663, Boeing 727-222, N7647U, Denver, Colorado, May 31, 1984 [PB85-910405] p 565 N85-26686 FLIGHT INSTRUMENTS Flight instrumentation p 578 A85-34585 FLIGHT MANAGEMENT SYSTEMS Systems for the Airbus A320 - Innovation in all directions Flight systems of future commercial aircraft p 567 A85-36426 Planning fuel-conservative descents in an airline environmental using a small programmable calculator: Algorithm development and flight test results FLIGHT OPTIMIZATION	Advanced flight simulation for helicopter development [MBB-UD-416/84-O] p 594 N85-27731 FLIGHT SIMULATORS Naval Center seeks new uses for centrifuge-based simulator p 591 A85-33800 Roundtable on effective use of flight simulators p 593 N85-25190 The evaluation of ACS for helicopters: Conceptual simulation studies to preliminary design p 589 N85-26737 Advanced flight simulation for helicopter development [MBB-UD-416/84-O] p 594 N85-26737 Advanced flight stability testing: Dynamic loading Russian book p 573 A85-35818 FLIGHT TEST INSTRUMENTS Flight test support aircraft Advanced Technologies Testing Aircraft System (ATTAS) for the DFVLR [MBB-FE-732/S/PUB/154] p 578 N85-27730 FLIGHT TEST VEHICLES Flight test support aircraft Advanced Technologies Testing Aircraft System (ATTAS) for the DFVLR [MBB-FE-732/S/PUB/154] p 578 N85-27730 FLIGHT TEST VEHICLES Flight test planning from the bottom up - An alternate approach to flight testing p 571 A85-34263 Test flying the 146 p 571 A85-34263 Test flying the 146 p 571 A85-34263 Test flying the 146 p 571 A85-34263 Description [MBB-UD-422-84-OE] p 572 A85-35253 The design, development, and flight testing of a modern-control-designed autoland system p 584 A85-35981 MLS exists - We have tested it p 567 A85-36430 US Army Aviation Engineering Flight Activity (USAAEFA) report bibliography update 1983 - 1984
An experimental investigation of flap turbulent heat transfer and pressure characteristics in hypersonic flow p 550 A85-35773 Flow over a biconic configuration with an afterbody compression flap [AD-A151882] p 603 N85-25778 FLAT PLATES Flow past a flat plat with a vortex/sink combination JIAA-TR-58] p 558 N85-25215 FLEXIBLE WINGS Transonic pressure distribution computations of a flexible wing p 549 A85-35756 FLIGHT ALTITUDE Effects of measurement errors in estimating the probability of vertical overlap in air traffic p 567 A85-36510 FLIGHT CHARACTERISTICS Equilibrium conditions for aircraft steady spin p 584 A85-36444 Preliminary helicopter design decision making based on flight performance factors [AD-A151488] p 575 N85-25254 Study of longitudinal landing flying qualities evaluation using pilot model theory [AD-A152194] p 577 N85-26702 Technical evaluation report on the Flight Mechanics Symposium on Active Control Systems: Review, Evaluation and Projections [AGARD-AR-220] p 588 N85-26730 The state-of-the-art and future of flight control systems p 584 A85-3649 FLIGHT CONTROL Systems for the Airbus A320 - Innovation in all directions p 571 A85-33869 On the identification of a highly augmented airplane p 584 A85-35979 Flight systems of future commercial aircraft p 567 A85-36426	The flight control system for the Experimental Aircraft Programme (EAP) demonstrator aircraft p 591 N85-26755 Automatic flight control modes for the AFTI/F-111 mission adaptive wing aircraft p 591 N85-26756 The STOL and maneuver technology program integrated control system p 591 N85-26757 The evolution of active control technology systems for the 1990's helicopter p 591 N85-26758 Some aspects of how to design cost-effective flight control systems [MBB-LKE-32/S/PUB/143] p 591 N85-27729 FLIGHT CREWS Torsor restraint system [AD-0011609] p 564 N85-26684 FLIGHT HAZARDS Enhanced collision avoidance system cuts unneeded alerts p 578 A85-35450 Taming the deadly spin p 594 A85-36148 Helicopter user survey: Traffic alert and collision avoidance system (TCAS) [FAA-PM-85-6] p 567 N85-25236 The impact of weather on aviation safety [GPO-35-520] Aircraft accident report: United Airlines Flight 663, Boeing 727-222, N7647U, Denver, Colorado, May 31, 1984 [PB85-910405] P 568 N85-26686 FLIGHT INSTRUMENTS Flight instrumentation FLIGHT MANAGEMENT SYSTEMS Systems for the Airbus A320 - Innovation in all directions Flight systems of tuture commercial aircraft p 567 A85-36426 Planning fuel-conservative descents in an airline environmental using a small programmable calculator: Algorithm development and flight test results [NASA-TP-2393] FLIGHT OPTIMIZATION Computer assisted flight schedule optimization	Advanced flight simulation for helicopter development [MBB-UD-416/84-O] p 594 N85-27731 FLIGHT SIMULATORS Naval Center seeks new uses for centrifuge-based simulator p 591 A85-33800 Roundtable on effective use of flight simulators p 593 N85-25190 The evaluation of ACS for helicopters: Conceptual simulation studies to preliminary design p 589 N85-26737 Advanced flight simulation for helicopter development [MBB-UD-416/84-O] p 594 N85-27731 FLIGHT STABILITY TESTS Aircraft flight stability testing: Dynamic loading
An experimental investigation of flap turbulent heat transfer and pressure characteristics in hypersonic flow p 550 A85-35773 Flow over a biconic configuration with an afterbody compression flap [AD-A151882] p 603 N85-25778 FLAT PLATES Flow past a flat plat with a vortex/sink combination [JIAA-Th-58] p 558 N85-25215 FLEXIBLE WINGS Transonic pressure distribution computations of a flexible wing p 549 A85-35756 FLIGHT ALTITUDE Effects of measurement errors in estimating the probability of vertical overlap in air traffic p 567 A85-36510 FLIGHT CHARACTERISTICS Equilibrium conditions for aircraft steady spin p 584 A85-36484 Preliminary helicopter design decision making based on flight performance factors [AD-A151488] p 575 N85-25254 Study of longitudinal landing flying qualities evaluation using pilot model theory [AD-A152194] p 577 N85-26702 Technical evaluation report on the Flight Mechanics Symposium on Active Control Systems: Review, Evaluation and Projections [AGARD-AR-220] p 588 N85-26730 The state-of-the-art and future of flight control systems for the Airbus A320 Innovation in all directions On the identification of a highly augmented airplane p 584 A85-35979 Flight systems of future commercial aircraft p 567 A85-36426 High specific power aircraft turn maneuvers: Tradeoff	The flight control system for the Experimental Aircraft Programme (EAP) demonstrator aircraft p 591 N85-26755 Automatic flight control modes for the AFTI/F-111 mission adaptive wing aircraft p 591 N85-26756 The STOL and maneuver technology program integrated control system p 591 N85-26757 The evolution of active control technology systems for the 1990's helicopter p 591 N85-26758 Some aspects of how to design cost-effective flight control systems [MBB-LKE-32/S/PUB/143] p 591 N85-27729 FLIGHT CREWS Torso restraint system [AD-D011609] p 564 N85-26684 FLIGHT HAZARDS Enhanced collision avoidance system cuts unneeded alerts p 578 A85-36468 Helicopter user survey: Traffic alert and collision avoidance system (TCAS) [FA-PM-85-6] p 565 N85-26685 Aircraft accident report: United Airlines Flight 663, Boeing 727-222, N7647U, Denver, Colorado, May 31, 1984 [PB85-910405] p 566 N85-26686 FLIGHT INSTRUMENTS Flight instrumentation p 578 A85-34585 FLIGHT MANAGEMENT SYSTEMS Systems for the Airbus A320 - Innovation in all directions p 571 A85-33869 Flight systems of future commercial aircraft p 567 A85-36426 Planning fuel-conservative descents in an airline environmental using a small programmable calculator: Algorithm development and flight test results [NASA-TP-2393] p 579 N85-26705 FLIGHT OPTIMIZATION Computer assisted flight schedule optimization [AD-A151688] p 611 N85-27623	Advanced flight simulation for helicopter development [MBB-UD-416/84-O] p 594 N85-27731 FLIGHT SIMULATORS Naval Center seeks new uses for centrifuge-based simulator p 591 A85-33800 Roundtable on effective use of flight simulators p 593 N85-25190 The evaluation of ACS for helicopters: Conceptual simulation studies to preliminary design p 589 N85-26737 Advanced flight simulation for helicopter development [MBB-UD-416/84-O] p 594 N85-27731 FLIGHT STABILITY TESTS Aircraft flight stability testing: Dynamic loading
An experimental investigation of flap turbulent heat transfer and pressure characteristics in hypersonic flow p 550 A85-35773 Flow over a biconic configuration with an afterbody compression flap [AD-A151882] p 603 N85-25778 FLAT PLATES Flow past a flat plat with a vortex/sink combination [JIAA-TR-58] p 558 N85-25215 FLEXIBLE WINGS Transonic pressure distribution computations of a flexible wing p 549 A85-35756 FLIGHT ALTITUDE Effects of measurement errors in estimating the probability of vertical overlap — in air traffic p 567 A85-36510 FLIGHT CHARACTERISTICS Equilibrium conditions for aircraft steady spin p 584 A85-36484 Preliminary helicopter design decision making based on flight performance factors [AD-A151488] p 575 N85-25254 Study of longitudinal landing flying qualities evaluation using pilot model theory [AD-A152194] p 577 N85-26702 Technical evaluation report on the Flight Mechanics Symposium on Active Control Systems: Review, Evaluation and Projections [AGAD-AR-220] p 588 N85-26730 The state-of-the-art and future of flight control systems p 588 N85-26732 FLIGHT CONTROL Systems for the Airbus A320 - Innovation in all directions p 571 A85-33869 On the identification of a highly augmented airplane p 584 A85-35979 Flight systems of future commercial aircraft p 567 A85-36426 High specific power aircraft turn maneuvers: Tradeoff of time-to-turn versus change in specific energy	The flight control system for the Experimental Aircraft Programme (EAP) demonstrator aircraft p 591 N85-26755 Automatic flight control modes for the AFTI/F-111 mission adaptive wing aircraft p 591 N85-26756 The STOL and maneuver technology program integrated control system p 591 N85-26757 The evolution of active control technology systems for the 1990's helicopter p 591 N85-26758 Some aspects of how to design cost-effective flight control systems [MBB-LKE-32/S/PUB/143] p 591 N85-27729 FLIGHT CREWS Torso restraint system [AD-D011609] p 564 N85-26684 FLIGHT HAZARDS Enhanced collision avoidance system cuts unneeded alerts p 578 A85-35450 Taming the deadly spin p 584 A85-36148 Helicopter user survey: Traffic alert and collision avoidance system (TCAS) [FAA-PM-85-6] p 567 N85-25236 The impact of weather on aviation safety [SPO-35-520] p 565 N85-26685 Aircraft accident report: United Airlines Flight 663, Boeing 727-222, N7647U, Denver, Colorado, May 31, 1984 [PB85-910405] p 565 N85-26686 FLIGHT INSTRUMENTS Flight instrumentation p 578 A85-34585 FLIGHT MANAGEMENT SYSTEMS Systems for the Airbus A320 - Innovation in all directions FLIGHT MANAGEMENT SYSTEMS Systems for the Airbus A320 - Innovation in all directions FLIGHT Systems of luture commercial aircraft p 567 A85-3369 Flight systems of tuture commercial aircraft p 567 A85-3369 Flight open as a small programmable calculator: Algorithm development and flight test results [NASA-TP-2393] p 579 N85-26705 FLIGHT PATHS	Advanced flight simulation for helicopter development [MBB-UD-416/84-O] p 594 N85-27731 FLIGHT SIMULATORS Naval Center seeks new uses for centrifuge-based simulator p 591 A85-33800 Roundtable on effective use of flight simulators p 593 N85-25190 The evaluation of ACS for helicopters: Conceptual simulation studies to preliminary design p 589 N85-26737 Advanced flight simulation for helicopter development [MBB-UD-416/84-O] p 594 N85-26737 Advanced flight stability testing: Dynamic loading Russian book p 573 A85-35818 FLIGHT TEST INSTRUMENTS Flight test support aircraft Advanced Technologies Testing Aircraft System (ATTAS) for the DFVLR [MBB-FE-732/S/PUB/154] p 578 N85-27730 FLIGHT TEST VEHICLES Flight test support aircraft Advanced Technologies Testing Aircraft System (ATTAS) for the DFVLR [MBB-FE-732/S/PUB/154] p 578 N85-27730 FLIGHT TEST FLIGHT TEST VEHICLES Flight test planning from the bottom up - An alternate approach to flight testing p 571 A85-34263 Test flying the 146 p 571 A85-34263 Description of aircraft troublent boundary layer/shear layer experiment on the KC-135 aircraft revisited p 546 A85-35202 BK 117 for dual pilot IFR operation [MBB-UD-422-84-OE] p 572 A85-35253 The design, development, and flight testing of a modern-control-designed autoland system p 584 A85-35981 US Army Aviation Engineering Flight Activity (USAAEFA) report bibliography update 1983 - 1984 [AD-A151381] p 541 N85-25168 Trajectory measurements for take-off and landing tests and other short-range applications, volume 16
An experimental investigation of flap turbulent heat transfer and pressure characteristics in hypersonic flow p 550 A85-35773 Flow over a biconic configuration with an afterbody compression flap [AD-A151882] p 603 N85-25778 FLAT PLATES Flow past a flat plat with a vortex/sink combination [JIAA-TR-58] p 558 N85-25215 FLEXIBLE WINGS Transonic pressure distribution computations of a flexible wing p 549 A85-35756 FLIGHT ALTITUDE Effects of measurement errors in estimating the probability of vertical overlap in air traffic p 567 A85-36510 FLIGHT CHARACTERISTICS Equilibrium conditions for aircraft steady spin p 584 A85-36484 Preliminary helicopter design decision making based on flight performance factors [AD-A151488] p 575 N85-25254 Study of longitudinal landing flying qualities evaluation using pilot model theory [AD-A152194] p 577 N85-26702 Technical evaluation report on the Flight Mechanics Symposium on Active Control Systems: Review, Evaluation and Projections [AGARD-AR-220] p 588 N85-26730 The state-of-the-art and future of flight control systems p 571 A85-33869 On the identification of a highly augmented airplane p 584 A85-36979 Flight systems of future commercial aircraft p 567 A85-36426 High specific power aircraft turn maneuvers: Tradeoff of time-to-turn versus change in specific energy [AD-A151701] p 575 N85-2557	The flight control system for the Experimental Aircraft Programme (EAP) demonstrator aircraft p 591 N85-26755 Automatic flight control modes for the AFTI/F-111 mission adaptive wing aircraft p 591 N85-26756 The STOL and maneuver technology program integrated control system p 591 N85-26757 The evolution of active control technology systems for the 1990's helicopter p 591 N85-26758 Some aspects of how to design cost-effective flight control systems [MBB-LKE-32/S/PUB/143] p 591 N85-27729 FLIGHT CREWS Torsor restraint system [AD-0011609] p 564 N85-26684 FLIGHT HAZARDS Enhanced collision avoidance system cuts unneeded alerts p 578 A85-35450 Taming the deadly spin p 584 A85-36148 Helicopter user survey: Traffic alert and collision avoidance system (TCAS) [FAA-PM-85-6] p 567 N85-25236 The impact of weather on aviation safety [GPO-35-520] Aircraft accident report: United Airlines Flight 663, Boeing 727-222, N7647U, Denver, Colorado, May 31, 1984 [PB85-910405] p 568 N85-26686 FLIGHT INSTRUMENTS Flight instrumentation p 578 A85-34585 FLIGHT INSTRUMENTS Flight instrumentation p 578 A85-34585 FLIGHT MANAGEMENT SYSTEMS Systems for the Airbus A320 - Innovation in all directions p 567 A85-36426 Planning fuel-conservative descents in an airline environmental using a small programmable calculator: Algorithm development and flight test results [NASA-TP-2939] P 579 N85-26705 FLIGHT PATHS Minimum time turns using vectored thrust	Advanced flight simulation for helicopter development [MBB-UD-416/84-O] p 594 N85-27731 FLIGHT SIMULATORS Naval Center seeks new uses for centrifuge-based simulator p 591 A85-33800 Roundtable on effective use of flight simulators p 593 N85-25190 The evaluation of ACS for helicopters: Conceptual simulation studies to preliminary design p 589 N85-26737 Advanced flight simulation for helicopter development [MBB-UD-416/84-O] p 594 N85-27731 FLIGHT STABILITY TESTS Aircraft flight stability testing: Dynamic loading Russian book p 573 A85-35818 FLIGHT TEST INSTRUMENTS Flight test support aircraft Advanced Technologies Testing Aircraft System (ATTAS) for the DFVLR [MBB-FE-732/S/PUB/154] p 578 N85-27730 FLIGHT TEST VEHICLES Flight test support aircraft Advanced Technologies Testing Aircraft System (ATTAS) for the DFVLR [MBB-FE-732/S/PUB/154] p 578 N85-27730 FLIGHT TESTS Flight test planning from the bottom up - An alternate approach to flight testing p 571 A85-34263 The role of testing in qualification and certification of aircraft p 571 A85-34263 Test flying the 146 p 571 A85-34263 US Army Aviation Engineering Flight Activity (USAAEFA) report bibliography update 1983 - 1984 MLS exists - We have tested it p 567 A85-36430 US Army Aviation Engineering Flight Activity (USAAEFA) report bibliography update 1983 - 1984 [AD-A151381] p 540 N85-25801
An experimental investigation of flap turbulent heat transfer and pressure characteristics in hypersonic flow p 550 A85-35773 Flow over a biconic configuration with an afterbody compression flap [AD-A151882] p 603 N85-25778 FLAT PLATES Flow past a flat plat with a vortex/sink combination JIAA-TR-58] p 558 N85-25215 FLEXIBLE WINGS Transonic pressure distribution computations of a flexible wing p 549 A85-35756 FLIGHT ALTITUDE Effects of measurement errors in estimating the probability of vertical overlap in air traffic p 567 A85-36510 FLIGHT CHARACTERISTICS Equilibrium conditions for aircraft steady spin p 584 A85-36484 Preliminary helicopter design decision making based on flight performance factors [AD-A151488] p 575 N85-25254 Study of longitudinal landing flying qualities evaluation using pilot model theory [AD-A152194] p 577 N85-26702 Technical evaluation report on the Flight Mechanics Symposium on Active Control Systems: Review, Evaluation and Projections [AGARD-AR-220] p 588 N85-26730 The state-of-the-art and future of flight control systems or the Airbus A320 - Innovation in all directions p 584 A85-33869 On the identification of a highly augmented airplane p 584 A85-35979 Flight systems of future commercial aircraft p 567 A85-36426 High specific power aircraft turn maneuvers: Tradeoff of time-to-turn versus change in specific energy [AD-A151701] p 575 N85-25257 Effects of side-stick controllers on rotorcraft handling	The flight control system for the Experimental Aircraft Programme (EAP) demonstrator aircraft p 591 N85-26755 Automatic flight control modes for the AFTI/F-111 mission adaptive wing aircraft p 591 N85-26756 The STOL and maneuver technology program integrated control system p 591 N85-26757 The evolution of active control technology systems for the 1990's helicopter p 591 N85-26758 Some aspects of how to design cost-effective flight control systems [MBB-LKE-32/S/PUB/143] p 591 N85-27729 FLIGHT CREWS Torso restraint system [AD-D011609] p 564 N85-26684 FLIGHT HAZARDS Enhanced collision avoidance system cuts unneeded alerts p 578 A85-36468 Helicopter user survey: Traffic alert and collision avoidance system (TCAS) [FAA-PM-85-6] p 565 N85-26685 Taming the deadly spin p 564 A85-36148 Helicopter user survey: Traffic alert and collision avoidance system (TCAS) [FAA-PM-85-6] p 567 N85-25236 The impact of weather on aviation safety [GPO-35-520] p 565 N85-26686 FLIGHT INSTRUMENTS Flight instrumentation p 578 A85-34585 FLIGHT MANAGEMENT SYSTEMS Systems for the Airbus A320 - Innovation in all directions p 571 A85-33869 Flight systems of future commercial aircraft p 567 A85-36426 Planning fuel-conservative descents in an airline environmental using a small programmable calculator: Algorithm development and flight test results [NASA-TP-2393] p 579 N85-26705 FLIGHT PATHS Minimum time turns using vectored thrust [AD-A151689] p 575 N85-25256	Advanced flight simulation for helicopter development [MBB-UD-416/84-O] p 594 N85-27731 FLIGHT SIMULATORS Naval Center seeks new uses for centrifuge-based simulator p 591 A85-33800 Roundtable on effective use of flight simulators p 593 N85-25190 The evaluation of ACS for helicopters: Conceptual simulation studies to preliminary design p 589 N85-26737 Advanced flight simulation for helicopter development [MBB-UD-416/84-O] p 594 N85-27731 FLIGHT STABILITY TESTS Aircraft flight stability testing: Dynamic loading
An experimental investigation of flap turbulent heat transfer and pressure characteristics in hypersonic flow p 550 A85-35773 Flow over a biconic configuration with an afterbody compression flap [AD-A151882] p 603 N85-25778 FLAT PLATES Flow past a flat plat with a vortex/sink combination [JIAA-Th-58] p 558 N85-25215 FLEXIBLE WINGS Transonic pressure distribution computations of a flexible wing p 549 A85-35756 FLIGHT ALTITUDE Effects of measurement errors in estimating the probability of vertical overlap in air traffic p 567 A85-36510 FLIGHT CHARACTERISTICS Equilibrium conditions for aircraft steady spin p 584 A85-36484 Preliminary helicopter design decision making based on flight performance factors [AD-A151488] p 575 N85-25254 Study of longitudinal landing flying qualities evaluation using pilot model theory [AD-A152194] p 577 N85-26702 Technical evaluation report on the Flight Mechanics Symposium on Active Control Systems: Review, Evaluation and Projections [AGARD-AR-220] p 588 N85-26730 The state-of-the-art and future of flight control systems for the Airbus A320 - Innovation in all directions On the identification of a highly augmented airplane p 584 A85-35979 Flight systems of future commercial aircraft p 567 A85-33696 High specific power aircraft turn maneuvers: Tradeoff of time-to-turn versus change in specific energy [AD-A15701] p 575 N85-25257 Effects of side-stick controllers on rotorcraft handling qualities for terrain flight	The flight control system for the Experimental Aircraft Programme (EAP) demonstrator aircraft p 591 N85-26755 Automatic flight control modes for the AFTI/F-111 mission adaptive wing aircraft p 591 N85-26756 The STOL and maneuver technology program integrated control system p 591 N85-26757 The evolution of active control technology systems for the 1990's helicopter p 591 N85-26758 Some aspects of how to design cost-effective flight control systems [MBB-LKE-32/S/PUB/143] p 591 N85-27729 FLIGHT CREWS Torso restraint system [AD-0011609] p 564 N85-26684 FLIGHT HAZARDS Enhanced collision avoidance system cuts unneeded alerts p 578 A85-36408 Taming the deadly spin p 584 A85-36148 Helicopter user survey: Traffic alert and collision avoidance system (TCAS) [FAA-PM-85-6] p 567 N85-25236 The impact of weather on aviation safety [SPO-35-520] p 565 N85-26685 Aircraft accident report: United Airlines Flight 663, Boeing 727-222, N7647U, Denver, Colorado, May 31, 1984 [PB85-910405] p 565 N85-26686 FLIGHT INSTRUMENTS Flight instrumentation p 578 A85-34585 FLIGHT MANAGEMENT SYSTEMS Systems for the Airbus A320 - Innovation in all directions Flight systems of luture commercial aircraft p 567 A85-36426 Planning fuel-conservative descents in an airline environmental using a small programmable calculator: Algorithm development and flight test results [NAS-TP-2393] p 579 N85-26705 FLIGHT OPTIMIZATION Computer assisted flight schedule optimization [AD-A151689] p 611 N85-27623 FLIGHT PATHS Minimum time turns using vectored thrust [AD-A151693] m 9575 N85-25566	Advanced flight simulation for helicopter development [MBB-UD-416/84-O] p 594 N85-27731 FLIGHT SIMULATORS Naval Center seeks new uses for centrifuge-based simulator p 591 A85-33800 Roundtable on effective use of flight simulators p 593 N85-25190 The evaluation of ACS for helicopters: Conceptual simulation studies to preliminary design p 589 N85-26737 Advanced flight simulation for helicopter development [MBB-UD-416/84-O] p 594 N85-26737 Advanced flight stability testing: Dynamic loading Russian book p 573 A85-35818 FLIGHT TEST INSTRUMENTS Flight test support aircraft Advanced Technologies Testing Aircraft System (ATTAS) for the DFVLR [MBB-FE-732/S/PUB/154] p 578 N85-27730 FLIGHT TEST VEHICLES Flight test support aircraft Advanced Technologies Testing Aircraft System (ATTAS) for the DFVLR [MBB-FE-732/S/PUB/154] p 578 N85-27730 FLIGHT TEST VEHICLES Flight test planning from the bottom up - An alternate approach to flight testing upalification and certification of aircraft project of testing in qualification and certification of aircraft project of testing in qualification and certification of aircraft project turbulent boundary layer/shear layer experiment on the KC-135 aircraft revisited p 546 A85-35202 BK 117 for dual pilot IFR operation [MBB-UD-422-84-OE] p 572 A85-35253 The design, development, and flight testing of a modern-control-designed autoland system p 584 A85-35981 US Army Aviation Engineering Flight Activity (USAAEFA) report bibliography update 1983 - 1984 [AD-A151381] p 541 N85-25168 Trajectory measurements for take-off and landing tests and other short-range applications, volume 16 [AGARD-AG-160-VOL-16] p 604 N85-25801 NaSA/FAA helicopter MLS curved approach flight test
An experimental investigation of flap turbulent heat transfer and pressure characteristics in hypersonic flow p 550 A85-35773 Flow over a biconic configuration with an afterbody compression flap [AD-A151882] p 603 N85-25778 FLAT PLATES Flow past a flat plat with a vortex/sink combination JIAA-TR-58] p 558 N85-25215 FLEXIBLE WINGS Transonic pressure distribution computations of a flexible wing p 549 A85-35756 FLIGHT ALTITUDE Effects of measurement errors in estimating the probability of vertical overlap in air traffic p 567 A85-36510 FLIGHT CHARACTERISTICS Equilibrium conditions for aircraft steady spin p 584 A85-36484 Preliminary helicopter design decision making based on flight performance factors [AD-A151488] p 575 N85-25254 Study of longitudinal landing flying qualities evaluation using pilot model theory [AD-A152194] p 577 N85-26702 Technical evaluation report on the Flight Mechanics Symposium on Active Control Systems: Review, Evaluation and Projections [AGARD-AR-220] p 588 N85-26730 The state-of-the-art and future of flight control systems or the Airbus A320 - Innovation in all directions p 584 A85-33869 On the identification of a highly augmented airplane p 584 A85-35979 Flight systems of future commercial aircraft p 567 A85-36426 High specific power aircraft turn maneuvers: Tradeoff of time-to-turn versus change in specific energy [AD-A151701] p 575 N85-25257 Effects of side-stick controllers on rotorcraft handling	The flight control system for the Experimental Aircraft Programme (EAP) demonstrator aircraft p 591 N85-26755 Automatic flight control modes for the AFTI/F-111 mission adaptive wing aircraft p 591 N85-26756 The STOL and maneuver technology program integrated control system p 591 N85-26757 The evolution of active control technology systems for the 1990's helicopter p 591 N85-26758 Some aspects of how to design cost-effective flight control systems [MBB-LKE-32/S/PUB/143] p 591 N85-27729 FLIGHT CREWS Torso restraint system [AD-D011609] p 564 N85-26684 FLIGHT HAZARDS Enhanced collision avoidance system cuts unneeded alerts p 578 A85-36468 Helicopter user survey: Traffic alert and collision avoidance system (TCAS) [FAA-PM-85-6] p 565 N85-26685 Taming the deadly spin p 564 A85-36148 Helicopter user survey: Traffic alert and collision avoidance system (TCAS) [FAA-PM-85-6] p 567 N85-25236 The impact of weather on aviation safety [GPO-35-520] p 565 N85-26686 FLIGHT INSTRUMENTS Flight instrumentation p 578 A85-34585 FLIGHT MANAGEMENT SYSTEMS Systems for the Airbus A320 - Innovation in all directions p 571 A85-33869 Flight systems of future commercial aircraft p 567 A85-36426 Planning fuel-conservative descents in an airline environmental using a small programmable calculator: Algorithm development and flight test results [NASA-TP-2393] p 579 N85-26705 FLIGHT PATHS Minimum time turns using vectored thrust [AD-A151689] p 575 N85-25256	Advanced flight simulation for helicopter development [MBB-UD-416/84-O] p 594 N85-27731 FLIGHT SIMULATORS Naval Center seeks new uses for centrifuge-based simulator p 591 A85-33800 Roundtable on effective use of flight simulators p 593 N85-25190 The evaluation of ACS for helicopters: Conceptual simulation studies to preliminary design p 589 N85-26737 Advanced flight simulation for helicopter development [MBB-UD-416/84-O] p 594 N85-27731 FLIGHT STABILITY TESTS Aircraft flight stability testing: Dynamic loading

any iron montal uning a small programmable paleulates.	Experimental and analytical investigation of fan flow	A method of estimating aircraft attitude from fly by wire
environmental using a small programmable calculator:	interaction with downstream struts	flight control system data p 586 N85-26653
Algorithm development and flight test results [NASA-TP-2393] p 579 N85-26705	NASA-CR-175756 p 556 N85-25201 FLOW REGULATORS	An update on experience on the fly by wire Jaguar
Development and flight test of a helicopter, X-band,	A cryogenic high-Reynolds number transonic wind tunnel	equipped with a full-time digital flight control system
portable precision landing system concept	with pre-cooled and restricted flow p 592 A85-35752	p 589 N85-26740 FORCED CONVECTION
NASA-TM-86710 p 586 N85-26721	FLOW STABILITY	Computation of forced laminar convection in rotating
A modern control design methodology with application	Some problems in discrete vortex numerical modelling on vortex motion behind a circular cylinder	cavities p 600 A85-35592
to the CH-47 helicopter [AD-A151946] p 587 N85-26723	p 550 A85-35766	Heat transfer from rectangular plates inclined at different
The effect of load factor on aircraft handling qualities	FLOW THEORY	angles of attack and yaw to an air stream
AD-A152118 p 587 N85-26724	Transonic shock interaction with a tangentially injected	p 600 A85-35593 FORMING TECHNIQUES
Some flight test results with redundant digital flight	turbulent boundary layer p 548 A85-35584	Experiments in superplastic forming of helicopter
control systems p 589 N85-26739 Flight testing and development of the F/A-18A digital	Nonlinear waves theories in vortex flow p 550 A85-35767	components p 598 A85-33474
flight control system p 590 N85-26743	Computational aerodynamics in designing aircraft	FORTRAN
OLGA: An open loop gust alleviation	p 576 N85-26622	Pulsewidth modulated speed control of brushless dc
p 590 N85-26744	Conical stagnation points in the flow around an external	motors [AD-A151966] p 607 N85-27148
FLIGHT TRAINING	corner delta wings [VTH-LR-396] p 561 N85-26680	[AD-A151966] p 607 N85-27148 FRACTURE MECHANICS
Roundtable on effective use of flight simulators p 593 N85-25190	New flow physical aspects in aerodynamics	Stress intensity factors for an arc crack in a rotating
FLIR DETECTORS	[MBB-FE-122/S/PUB/133] p 562 N85-27725	disc p 599 A85-34974
Application of infrared radiometers for airborne detection	FLOW VELOCITY	Crack closure characteristics considering center cracked
of clear air turbulence and low level wind shear, airborne	Mean velocity and static pressure distributions in a	and compact tension specimens
infrared low level wind shear detection test [NASA-CR-175725] p 609 N85-25985	three-dimensional turbulent free jet p 546 A85-35155 An experimental investigation of the aerodynamics of	[AD-A151702] p 605 N85-25907
FLOW CHARACTERISTICS	nozzle flow in a rectangular passage	Multiaxial and thermomechanical fatigue considerations in damage tolerant design
Procedure for the calculation of the characteristics of	p 547 A85-35500	[NASA-TM-87022] p 597 N85-26964
axial, respectively radial, one or multistage thermal flow	Aerodynamic forces developing in channels between	FRACTURE STRENGTH
machines, taking into consideration also the effect of	vases in turbine drive wheels p 606 N85-27062	Tensile and fracture toughness properties of Mirage III
adjustable guide devices German thesis	FLOW VISUALIZATION Optical interferometry in fluid dynamics research	spars
p 598 A85-33402 Scale-model tests of airfoils in simulated heavy rain	p 599 A85-35203	[AR-003-019] p 605 N85-25899
p 548 A85-35590	Separated flows p 600 A85-36302	FRAMES (DATA PROCESSING)
The separation criteria and flow behavior for	FLUID DYNAMICS	Low-resolution target classification from a staring infrared sensor
three-dimensional steady separated flow	Separated flows p 600 A85-36302	[AD-A151690] p 612 N85-26358
p 551 A85-35783	Gasdynamic evaluation of choking cascade turns [AD-A151854] p 603 N85-25776	FREE FLOW
Analysis of selected problems involving vortical flows [NASA-CR-177347] p 557 N85-25212	Fluid-dynamic model of a downburst	The effect of freestream turbulence on pressure
Flow past a flat plat with a vortex/sink combination	[UTIAS-271] p 609 N85-27441	fluctuations in transonic flow p 545 A85-34998
[JIAA-TR-58] p 558 N85-25215	FLUID FILMS	Analyses of orderly structures in jets and the relationship with emitted noise
New flow physical aspects in aerodynamics	Scale-model tests of airfoils in simulated heavy rain	[ISL-R-117/83] p 612 N85-27646
[MBB-FE-122/S/PUB/133] p 562 N85-27725	p 548 A85-35590 FLUID JETS	FREE JETS
FLOW DEFLECTION Nonlinear conical flow Book p 544 A85-34273	A method for the estimation of jet interferences	Mean velocity and static pressure distributions in a
Aerodynamic hysteresis in stationary separated flow past	p 549 A85-35751	three-dimensional turbulent free jet p 546 A85-35155
elongated bodies p 552 A85-35881	Fluid-dynamic model of a downburst	FREE VIBRATION Flutter analysis of cantilevered quadrilateral plates
FLOW DISTORTION	[UTIAS-271] p 609 N85-27441	p 600 A85-35296
Experimental and analytical investigation of fan flow	FLUID MECHANICS	FREEZING
interaction with downstream struts {NASA-CR-175756} p 556 N85-25201	Adaptive grid generation for numerical solution of Burger's equation	Jet fuel property changes and their effect on producibility
FLOW DISTRIBUTION	[AD-A152217] p 611 N85-27606	and cost in the U.S., Canada, and Europe
A mixed finite difference analysis of the internal and	FLUTTER	[NASA-CR-174840] p 598 N85-27012 FRICTION DRAG
external transonic flow fields of inlets with centerbody	The perfection and application of the flutter subcritical	Design of apparatus for the determination of
p 548 A85-35743	response analytical method p 573 A85-35748	aerodynamic drag coefficients of automobiles
An implicit technique for computation of base flowfield	Transonic Unsteady Aerodynamics and its Aeroelastic	[AD-A151842] p 558 N85-25219
An implicit technique for computation of base flowfield p 551 A85-35778	Applications	FUEL COMBUSTION
An implicit technique for computation of base flowfield	Applications	FUEL COMBUSTION Influence of fuel properties on gas turbine combustion
An implicit technique for computation of base flowfield p 551 A85-35778 A new implicit plus minus splitting method for the solution of the Euler equations in the transonic flow regime p 556 N85-25200	Applications [AGARD-CP-374] p 542 N85-25171 Status and prospects of computational fluid dynamics for unsteady transonic flow p 555 N85-25180	FUEL COMBUSTION Influence of fuel properties on gas turbine combustion performance
An implicit technique for computation of base flowfield p 551 A85-35778 A new implicit plus minus splitting method for the solution of the Euler equations in the transonic flow regime p 556 N85-25200 Flow over a biconic configuration with an afterbody	Applications [AGARD-CP-374] Status and prospects of computational fluid dynamics for unsteady transonic flow p 555 N85-25180 Application of time-linearized methods to oscillating	FÜEL COMBUSTION Influence of fuel properties on gas turbine combustion performance [AD-A151464] p 596 N85-25448
An implicit technique for computation of base flowfield p 551 A85-35778 A new implicit plus minus splitting method for the solution of the Euler equations in the transonic flow regime p 556 N85-25200 Flow over a biconic configuration with an afterbody compression flap	Applications [AGARD-CP-374] p 542 N85-25171 Status and prospects of computational fluid dynamics for unsteady transonic flow p 555 N85-25180 Application of time-linearized methods to oscillating wings in transonic flow and flutter p 585 N85-25182	FUEL COMBUSTION Influence of fuel properties on gas turbine combustion performance [AD-A151464] p 596 N85-25448 Analytical fuel property effectssmall combustors [NASA-CR-174738] p 582 N85-26709
An implicit technique for computation of base flowfield p 551 A85-35778 A new implicit plus minus splitting method for the solution of the Euler equations in the transonic flow regime p 556 N85-25200 Flow over a biconic configuration with an afterbody compression flap [AD-A151882] p 603 N85-25778	Applications [AGARD-CP-374] Status and prospects of computational fluid dynamics for unsteady transonic flow Application of time-linearized methods to oscillating wings in transonic flow and flutter p 585 The application of transonic unsteady methods for	FUEL COMBUSTION Influence of fuel properties on gas turbine combustion performance [AD-A151464] p 596 N85-25448 Analytical fuel property effectssmall combustors [NASA-CR-174738] p 582 N85-26709 FUEL CONSUMPTION
An implicit technique for computation of base flowfield p 551 A85-35778 A new implicit plus minus splitting method for the solution of the Euler equations in the transonic flow regime p 556 N85-25200 Flow over a biconic configuration with an afterbody compression flap	Applications [AGARD-CP-374] Status and prospects of computational fluid dynamics for unsteady transonic flow Application of time-linearized methods to oscillating wings in transonic flow and flutter p 585 The application of transonic unsteady methods for	FUEL COMBUSTION Influence of fuel properties on gas turbine combustion performance [AD-A151464] p 596 N85-25448 Analytical fuel property effectssmall combustors [NASA-CR-174738] p 582 N85-26709 FUEL CONSUMPTION Helicopter cooling, air cycle/vapor cycle trade-offs
An implicit technique for computation of base flowfield p 551 A85-35778 A new implicit plus minus splitting method for the solution of the Euler equations in the transonic flow regime p 556 N85-25200 Flow over a biconic configuration with an afterbody compression flap [AD-A151882] p 603 N85-25778 Navier-Stokes solution of hypersonic blunt-nosed body flowfields p 558 N85-26624 The role of computational fluid dynamics in aeronautical	Applications [AGARD-CP-374] p 542 N85-25171 Status and prospects of computational fluid dynamics for unsteady transonic flow p 555 N85-25180 Application of time-linearized methods to oscillating wings in transonic flow and flutter p 585 N85-25182 The application of transonic unsteady methods for calculation of flutter airloads p 585 N85-25186 Active control of forward swept wings with divergence and flutter aeroelastic instabilities	FUEL COMBUSTION Influence of fuel properties on gas turbine combustion performance [AD-A151464] p 596 N85-25448 Analytical fuel property effectssmall combustors {NASA-CR-174738} p 582 N85-26709 FUEL CONSUMPTION Helicopter cooling, air cycle/vapor cycle trade-offs {SAE PAPER A840942} p 570 A85-33753
An implicit technique for computation of base flowfield p 551 A85-35778 A new implicit plus minus splitting method for the solution of the Euler equations in the transonic flow regime p 556 N85-25200 Flow over a biconic configuration with an afterbody compression flap [AD-A151882] p 603 N85-25778 Navier-Stokes solution of hypersonic blunt-nosed body flowfields p 558 N85-26624 The role of computational fluid dynamics in aeronautical engineering p 605 N85-26629	Applications [AGARD-CP-374] Status and prospects of computational fluid dynamics for unsteady transonic flow p.555 N85-25180 Application of time-linearized methods to oscillating wings in transonic flow and flutter p.585 N85-25182 The application of transonic unsteady methods for calculation of flutter airloads p.585 N85-25186 Active control of forward swept wings with divergence and flutter aeroelastic instabilities [AD-A151837] p.585 N85-25270	FUEL COMBUSTION Influence of fuel properties on gas turbine combustion performance [AD-A151464] p 596 N85-25448 Analytical fuel property effectssmall combustors [NASA-CR-174738] p 582 N85-26709 FUEL CONSUMPTION Helicopter cooling, air cycle/vapor cycle trade-offs
An implicit technique for computation of base flowfield p 551 AB5-35778 A new implicit plus minus splitting method for the solution of the Euler equations in the transonic flow regime p 556 N85-25200 Flow over a biconic configuration with an afterbody compression flap [AD-A151882] p 603 N85-25778 Navier-Stokes solution of hypersonic blunt-nosed body flowfields p 558 N85-26624 The role of computational fluid dynamics in aeronautical engineering p 605 N85-26629 A method for simulating 3-D aircraft flow fields with jet	Applications [AGARD-CP-374] Status and prospects of computational fluid dynamics for unsteady transonic flow p.555 N85-25180 Application of time-linearized methods to oscillating wings in transonic flow and flutter p.585 N85-25182 The application of transonic unsteady methods for calculation of flutter airloads p.585 N85-25186 Active control of forward swept wings with divergence and flutter aeroelastic instabilities [AD-4151837] P.585 N85-25270 Aerodynamic detuning analysis of an unstalled	FÜEL COMBUSTION Influence of fuel properties on gas turbine combustion performance [AD-A151464] p 596 N85-25448 Analytical fuel property effectssmall combustors [NASA-CR-174738] p 582 N85-26709 FUEL CONSUMPTION Helicopter cooling, air cycle/vapor cycle trade-offs [SAE PAPER A840942] p 570 A85-33753 Aviation workers plenum reviews fuel conservation progress p 542 N85-25197 Illyushin bureau designer on fuel conservation research
An implicit technique for computation of base flowfield p 551 A85-35778 A new implicit plus minus splitting method for the solution of the Euler equations in the transonic flow regime p 556 N85-25200 Flow over a biconic configuration with an afterbody compression flap [AD-A151882] p 603 N85-25778 Navier-Stokes solution of hypersonic blunt-nosed body flowfields p 558 N85-26624 The role of computational fluid dynamics in aeronautical engineering p 605 N85-26629 A method for simulating 3-D aircraft flow fields with jet plume effects	Applications [AGARD-CP-374] Status and prospects of computational fluid dynamics for unsteady transonic flow p.555 N85-25180 Application of time-linearized methods to oscillating wings in transonic flow and flutter p.585 N85-25182 The application of transonic unsteady methods for calculation of flutter airloads p.585 N85-25186 Active control of forward swept wings with divergence and flutter aeroelastic instabilities [AD-A151837] p.585 N85-25270	FÜEL COMBUSTION Influence of fuel properties on gas turbine combustion performance [AD-A151464] p 596 N85-25448 Analytical fuel property effectssmall combustors [NASA-CR-174738] p 582 N85-26709 FÜEL CONSUMPTION Helicopter cooling, air cycle/vapor cycle trade-offs [SAE PAPER A840942] p 570 A85-33753 Aviation workers plenum reviews fuel conservation progress p 542 N85-25197 Ilyushin bureau designer on fuel conservation research
An implicit technique for computation of base flowfield p 551 A85-35778 A new implicit plus minus splitting method for the solution of the Euler equations in the transonic flow regime p 556 N85-25200 Flow over a biconic configuration with an afterbody compression flap [AD-A151882] p 603 N85-25778 Navier-Stokes solution of hypersonic blunt-nosed body flowfields p 558 N85-26624 The role of computational fluid dynamics in aeronautical engineering p 605 N85-26629 A method for simulating 3-D aircraft flow fields with jet plume effects	Applications [AGARD-CP-374] Status and prospects of computational fluid dynamics for unsteady transonic flow p.555 N85-25180 Application of time-linearized methods to oscillating wings in transonic flow and flutter p.585 N85-25182 The application of transonic unsteady methods for calculation of flutter airloads p.585 N85-25186 Active control of forward swept wings with divergence and flutter aeroelastic instabilities [AD-A151837] p.585 N85-25270 Aerodynamic detuning analysis of an unstalled supersonic turbofan cascade [NASA-TM-87001] p.560 N85-26670 ESP (External-Stores Program): A pilot computer	FÜEL COMBUSTION Influence of fuel properties on gas turbine combustion performance [AD-A151464] p 596 N85-25448 Analytical fuel property effectssmall combustors [NASA-CR-174738] p 582 N85-26709 FUEL CONSUMPTION Helicopter cooling, air cycle/vapor cycle trade-offs [SAE PAPER A840942] p 570 A85-33753 Aviation workers plenum reviews fuel conservation progress p 542 N85-25197 Ilyushin bureau designer on fuel conservation research p 564 N85-25231 Planning fuel-conservative descents in an airline
An implicit technique for computation of base flowfield p 551 A85-35778 A new implicit plus minus splitting method for the solution of the Euler equations in the transonic flow regime p 556 N85-25200 Flow over a biconic configuration with an afterbody compression flap [AD-A151882] p 603 N85-25778 Navier-Stokes solution of hypersonic blunt-nosed body flowfields p 558 N85-26624 The role of computational fluid dynamics in aeronautical engineering p 605 N85-26624 A method for simulating 3-D aircraft flow fields with jet plume effects [NASA-CR-175802] p 559 N85-26664 Application of CFD techniques toward the validation of notlinear aerodynamic models	Applications [AGARD-CP-374] p 542 N85-25171 Status and prospects of computational fluid dynamics for unsteady transonic flow p 555 N85-25180 Application of time-linearized methods to oscillating wings in transonic flow and flutter p 585 N85-25182 The application of transonic unsteady methods for calculation of flutter airloads p 585 N85-25186 Active control of forward swept wings with divergence and flutter aeroelastic instabilities [AD-A151837] p 585 N85-25270 Aerodynamic detuning analysis of an unstalled supersonic turbofan cascade [NASA-TM-87001] p 560 N85-26670 ESP (External-Stores Program): A pilot computer program for determining flutter-critical external-store	FÜEL COMBUSTION Influence of fuel properties on gas turbine combustion performance [AD-A151464] p 596 N85-25448 Analytical fuel property effectssmall combustors [NASA-CR-174738] p 582 N85-26709 FUEL CONSUMPTION Helicopter cooling, air cycle/vapor cycle trade-offs [SAE PAPER A840942] p 570 A85-33753 Aviation workers plenum reviews fuel conservation progress p 542 N85-25197 Ilyushin bureau designer on fuel conservation research p 564 N85-25231 Planning fuel-conservative descents in an airline environmental using a small programmable calculator:
An implicit technique for computation of base flowfield p 551 A85-35778 A new implicit plus minus splitting method for the solution of the Euler equations in the transonic flow regime p 556 N85-25200 Flow over a biconic configuration with an afterbody compression flap [AD-A151882] p 603 N85-25778 Navier-Stokes solution of hypersonic blunt-nosed body flowfields p 558 N85-26624 The role of computational fluid dynamics in aeronautical engineering p 605 N85-26629 A method for simulating 3-D aircraft flow fields with jet plume effects [NASA-CR-175802] p 559 N85-26664 Application of CFD techniques toward the validation of nonlinear aerodynamic models [NASA-TM-86715] p 560 N85-26671	Applications [AGARD-CP-374] Status and prospects of computational fluid dynamics for unsteady transonic flow Application of time-linearized methods to oscillating wings in transonic flow and flutter p 585 N85-25182 The application of transonic unsteady methods for calculation of flutter airloads Active control of forward swept wings with divergence and flutter aeroelastic instabilities [AD-A151837] Aerodynamic detuning analysis of an unstalled supersonic turbofan cascade [NASA-TM-87001] ESP (External-Stores Program): A pilot computer program for determining flutter-critical external-store configurations. Volume 1: User's manual	FÜEL COMBUSTION Influence of fuel properties on gas turbine combustion performance [AD-A151464] p 596 N85-25448 Analytical fuel property effectssmall combustors [NASA-CR-174738] p 582 N85-26709 FUEL CONSUMPTION Helicopter cooling, air cycle/vapor cycle trade-offs [SAE PAPER A840942] p 570 A85-33753 Aviation workers plenum reviews fuel conservation progress p 542 N85-25197 Ilyushin bureau designer on fuel conservation research p 564 N85-25231 Planning fuel-conservative descents in an airline
An implicit technique for computation of base flowfield p 551 A85-35778 A new implicit plus minus splitting method for the solution of the Euler equations in the transonic flow regime p 556 N85-25200 Flow over a biconic configuration with an afterbody compression flap [AD-A151882] p 603 N85-25778 Navier-Stokes solution of hypersonic blunt-nosed body flowfields p 558 N85-26624 The role of computational fluid dynamics in aeronautical engineering p 605 N85-26629 A method for simulating 3-D aircraft flow fields with jet plume effects [NASA-CR-175802] p 559 N85-26664 Application of CFD techniques toward the validation of nonlinear aerodynamic models [NASA-TM-86715] p 560 N85-26671 FLOW EQUATIONS	Applications [AGARD-CP-374] Status and prospects of computational fluid dynamics for unsteady transonic flow p.555 N85-25180 Application of time-linearized methods to oscillating wings in transonic flow and flutter p.585 N85-25182 The application of transonic unsteady methods for calculation of flutter airloads p.585 N85-25186 Active control of forward swept wings with divergence and flutter aeroelastic instabilities [AD-A151837] p.585 N85-25270 Aerodynamic detuning analysis of an unstalled supersonic turbofan cascade [NASA-TM-87001] p.560 N85-26670 ESP (External-Stores Program): A pilot computer program for determining flutter-critical external-store configurations. Volume 1: User's manual [AD-A152268] p.587 N85-26725	FÜEL COMBUSTION Influence of fuel properties on gas turbine combustion performance [AD-A151464] p 596 N85-25448 Analytical fuel property effectssmall combustors [NASA-CR-174738] p 582 N85-26709 FUEL CONSUMPTION Helicopter cooling, air cycle/vapor cycle trade-offs [SAE PAPER A840942] p 570 A85-33753 Aviation workers plenum reviews fuel conservation progress p 542 N85-25197 Ilyushin bureau designer on fuel conservation research p 564 N85-25231 Planning fuel-conservative descents in an airline environmental using a small programmable calculator: Algorithm development and flight test results [NASA-TP-2393] p 579 N85-26705 FUEL FLOW
An implicit technique for computation of base flowfield p 551 A85-35778 A new implicit plus minus splitting method for the solution of the Euler equations in the transonic flow regime p 556 N85-25200 Flow over a biconic configuration with an afterbody compression flap [AD-A151882] p 603 N85-25778 Navier-Stokes solution of hypersonic blunt-nosed body flowfields p 558 N85-26624 The role of computational fluid dynamics in aeronautical engineering p 605 N85-26629 A method for simulating 3-D aircraft flow fields with jet plume effects [NASA-CH-175802] p 559 N85-26664 Application of CFD techniques toward the validation of nonlinear aerodynamic models [NASA-TM-86715] p 560 N85-26671 FLOW EQUATIONS Application of the single-cycle optimization approach to	Applications [AGARD-CP-374] Status and prospects of computational fluid dynamics for unsteady transonic flow Application of time-linearized methods to oscillating wings in transonic flow and flutter p 585 N85-25182 The application of transonic unsteady methods for calculation of flutter airloads Active control of forward swept wings with divergence and flutter aeroelastic instabilities [AD-A151837] Aerodynamic detuning analysis of an unstalled supersonic turbofan cascade [NASA-TM-87001] ESP (External-Stores Program): A pilot computer program for determining flutter-critical external-store configurations. Volume 1: User's manual	FUEL COMBUSTION Influence of fuel properties on gas turbine combustion performance [AD-A151464] p 596 N85-25448 Analytical fuel property effectssmall combustors [NASA-CR-174738] p 582 N85-26709 FUEL CONSUMPTION Helicopter cooling, air cycle/vapor cycle trade-offs [SAE PAPER A840942] p 570 A85-33753 Aviation workers plenum reviews fuel conservation progress p 542 N85-25197 Ilyushin bureau designer on fuel conservation research p 564 N85-25231 Planning fuel-conservative descents in an airline environmental using a small programmable calculator: Algorithm development and flight test results [NASA-TP-2393] p 579 N85-26705 FUEL FLOW Analysis of unsteady inviscid diffuser flow with a shock
An implicit technique for computation of base flowfield p 551 A85-35778 A new implicit plus minus splitting method for the solution of the Euler equations in the transonic flow regime p 556 N85-25200 Flow over a biconic configuration with an afterbody compression flap [AD-A151882] p 603 N85-25778 Navier-Stokes solution of hypersonic blunt-nosed body flowfields p 558 N85-26624 The role of computational fluid dynamics in aeronautical engineering p 605 N85-26624 A method for simulating 3-D aircraft flow fields with jet plume effects [NASA-CR-175802] p 559 N85-26664 Application of CFD techniques toward the validation of nonlinear aerodynamic models [NASA-TM-86715] p 560 N85-26671 FLOW EQUATIONS Application of the single-cycle optimization approach to	Applications [AGARD-CP-374] Status and prospects of computational fluid dynamics for unsteady transonic flow p 555 N85-25180 Application of time-linearized methods to oscillating wings in transonic flow and flutter p 585 N85-25182 The application of transonic unsteady methods for calculation of flutter airloads p 585 N85-25186 Active control of forward swept wings with divergence and flutter aeroelastic instabilities [AD-A151837] p 585 N85-25270 Aerodynamic detuning analysis of an unstalled supersonic turbofan cascade [NASA-TM-87001] p 560 N85-26670 ESP (External-Stores Program): A pilot computer program for determining flutter-critical external-store configurations. Volume 1: User's manual [AD-A152268] p 587 N85-26725 ESP (External-Stores Program): A pilot computer program for determining flutter-critical external-store configurations. Volume 2: Final report on program	FÜEL COMBUSTION Influence of fuel properties on gas turbine combustion performance [AD-A151464] p 596 N85-25448 Analytical fuel property effectssmall combustors [NASA-CR-174738] p 582 N85-26709 FUEL CONSUMPTION Helicopter cooling, air cycle/vapor cycle trade-offs [SAE PAPER A840942] p 570 A85-33753 Aviation workers plenum reviews fuel conservation progress p 542 N85-25219 Illyushin bureau designer on fuel conservation research p 564 N85-25231 Planning fuel-conservative descents in an airline environmental using a small programmable calculator: Algorithm development and flight test results [NASA-TP-2393] p 579 N85-26705 FUEL FLOW Analysis of unsteady inviscid diffuser flow with a shock wave p 580 A85-34010
An implicit technique for computation of base flowfield p 551 A85-35778 A new implicit plus minus splitting method for the solution of the Euler equations in the transonic flow regime p 556 N85-25200 Flow over a biconic configuration with an afterbody compression flap [AD-A151882] p 603 N85-25778 Navier-Stokes solution of hypersonic blunt-nosed body flowfields p 558 N85-26624 The role of computational fluid dynamics in aeronautical engineering p 605 N85-26624 A method for simulating 3-D aircraft flow fields with jet plume effects [NASA-CR-175802] p 559 N85-26664 Application of CFD techniques toward the validation of nonlinear aerodynamic models [NASA-TM-86715] p 560 N85-26671 FLOW EQUATIONS Application of the single-cycle optimization approach to aerodynamic design p 548 A85-35586 Calculation of harmonic aerodynamic forces of aerofoils and wings from the Euler equations p 554 N85-25177	Applications [AGARD-CP-374] p 542 N85-25171 Status and prospects of computational fluid dynamics for unsteady transonic flow p 555 N85-25180 Application of time-linearized methods to oscillating wings in transonic flow and flutter p 585 N85-25182 The application of transonic unsteady methods for calculation of flutter airloads p 585 N85-25182 Active control of forward swept wings with divergence and flutter aeroelastic instabilities [AD-A151837] p 585 N85-25270 Aerodynamic detuning analysis of an unstalled supersonic turbofan cascade [NASA-TM-87001] p 560 N85-26670 ESP (External-Stores Program): A pilot computer program for determining flutter-critical external-store configurations. Volume 1: User's manual [AD-A152268] p 587 N85-26725 ESP (External-Stores Program): A pilot computer program for determining flutter-critical external-store configurations. Volume 2: Final report on program enhancement and delivery	FÜEL COMBUSTION Influence of fuel properties on gas turbine combustion performance [AD-A151464] p 596 N85-25448 Analytical fuel property effectssmall combustors [NASA-CR-174738] p 582 N85-26709 FUEL CONSUMPTION Helicopter cooling, air cycle/vapor cycle trade-offs [SAE PAPER A840942] p 570 A85-33753 Aviation workers plenum reviews fuel conservation progress p 542 N85-25197 Ilyushin bureau designer on fuel conservation research p 564 N85-25231 Planning fuel-conservative descents in an airline environmental using a small programmable calculator: Algorithm development and flight test results [NASA-TP-2393] p 579 N85-26705 FUEL FLOW Analysis of unsteady inviscid diffuser flow with a shock wave p 580 A85-34010
An implicit technique for computation of base flowfield p 551 A85-35778 A new implicit plus minus splitting method for the solution of the Euler equations in the transonic flow regime p 556 N85-25200 Flow over a biconic configuration with an afterbody compression flap [AD-A151882] p 603 N85-25778 Navier-Stokes solution of hypersonic blunt-nosed body flowfields p 558 N85-26624 The role of computational fluid dynamics in aeronautical engineering p 605 N85-26624 A method for simulating 3-D aircraft flow fields with jet plume effects [NASA-CR-175802] p 559 N85-26664 Application of CFD techniques toward the validation of nonlinear aerodynamic models [NASA-TM-86715] p 560 N85-26671 FLOW EQUATIONS Application of the single-cycle optimization approach to aerodynamic design p 548 A85-35586 Calculation of harmonic aerodynamic forces of aerofolis and wings from the Euler equations p 554 N85-25177 Mathematical modeling of the AEDC (Arnold Engineering	Applications [AGARD-CP-374] p 542 N85-25171 Status and prospects of computational fluid dynamics for unsteady transonic flow p 555 N85-25180 Application of time-linearized methods to oscillating wings in transonic flow and flutter p 585 N85-25182 The application of transonic unsteady methods for calculation of flutter airloads p 585 N85-25186 Active control of forward swept wings with divergence and flutter aeroelastic instabilities [AD-A151837] p 585 N85-25270 Aerodynamic detuning analysis of an unstalled supersonic turbofan cascade [NASA-TM-87001] p 560 N85-26670 ESP (External-Stores Program): A pilot computer program for determining flutter-critical external-store configurations. Volume 1: User's manual [AD-A152268] p 587 N85-26725 ESP (External-Stores Program): A pilot computer program for determining flutter-critical external-store configurations. Volume 2: Final report on program enhancement and delivery [AD-A152269] p 587 N85-26726	FÜEL COMBUSTION Influence of fuel properties on gas turbine combustion performance [AD-A151464] p 596 N85-25448 Analytical fuel property effectssmall combustors [NASA-CR-174738] p 582 N85-26709 FUEL CONSUMPTION Helicopter cooling, air cycle/vapor cycle trade-offs [SAE PAPER A840942] p 570 A85-33753 Aviation workers plenum reviews fuel conservation progress p 542 N85-25219 Illyushin bureau designer on fuel conservation research p 564 N85-25231 Planning fuel-conservative descents in an airline environmental using a small programmable calculator: Algorithm development and flight test results [NASA-TP-2393] p 579 N85-26705 FUEL FLOW Analysis of unsteady inviscid diffuser flow with a shock wave p 580 A85-34010
An implicit technique for computation of base flowfield p 551 A85-35778 A new implicit plus minus splitting method for the solution of the Euler equations in the transonic flow regime p 556 N85-25200 Flow over a biconic configuration with an afterbody compression flap [AD-A151882] p 603 N85-25778 Navier-Stokes solution of hypersonic blunt-nosed body flowfields p 558 N85-26624 The role of computational fluid dynamics in aeronautical engineering p 605 N85-26629 A method for simulating 3-D aircraft flow fields with jet plume effects [NASA-CR-175802] p 559 N85-26664 Application of CFD techniques toward the validation of nonlinear aerodynamic models [NASA-TM-86715] p 560 N85-26671 FLOW EQUATIONS Application of the single-cycle optimization approach to aerodynamic design p 548 A85-35586 Calculation of harmonic aerodynamic forces of aerofolis and wings from the Euler equations p 554 N85-26177 Mathematical modeling of the AEDC (Arnold Engineering Development Center) propulsion wind tunnel (16T)	Applications [AGARD-CP-374] Status and prospects of computational fluid dynamics for unsteady transonic flow p 555 N85-25180 Application of time-linearized methods to oscillating wings in transonic flow and flutter p 585 N85-25182 The application of transonic unsteady methods for calculation of flutter airloads p 585 N85-25186 Active control of forward swept wings with divergence and flutter aeroelastic instabilities [AD-A151837] Aerodynamic detuning analysis of an unstalled supersonic turbofan cascade [NASA-TM-87001] ESP (External-Stores Program): A pilot computer program for determining flutter-critical external-store configurations. Volume 1: User's manual [AD-A152268] ESP (External-Stores Program): A pilot computer program for determining flutter-critical external-store configurations. Volume 2: Final report on program enhancement and delivery [AD-A152269] ESP (External-Stores Program): A pilot computer	FÜEL COMBUSTION Influence of fuel properties on gas turbine combustion performance [AD-A151464] p 596 N85-25448 Analytical fuel property effectssmall combustors [NASA-CR-174738] p 582 N85-26709 FUEL CONSUMPTION Helicopter cooling, air cycle/vapor cycle trade-offs [SAE PAPER A840942] p 570 A85-33753 Aviation workers plenum reviews fuel conservation progress llyushin bureau designer on fuel conservation research p 564 N85-25231 Planning fuel-conservative descents in an airline environmental using a small programmable calculator: Algorithm development and flight test results [NASA-TP-2393] p 579 N85-26705 FUEL FLOW Analysis of unsteady inviscid diffuser flow with a shock wave p 580 A85-34010 FUEL PRODUCTION Jet fuel property changes and their effect on producibility and cost in the U.S., Canada, and Europe [NASA-CR-174840] p 598 N85-27012
An implicit technique for computation of base flowfield p 551 A85-35778 A new implicit plus minus splitting method for the solution of the Euler equations in the transonic flow regime p 556 N85-25200 Flow over a biconic configuration with an afterbody compression flap [AD-A151882] p 603 N85-25778 Navier-Stokes solution of hypersonic blunt-nosed body flowfields p 558 N85-26624 The role of computational fluid dynamics in aeronautical engineering p 605 N85-26624 A method for simulating 3-D aircraft flow fields with jet plume effects [NASA-CR-175802] p 559 N85-26664 Application of CFD techniques toward the validation of nonlinear aerodynamic models [NASA-TM-86715] p 560 N85-26671 FLOW EQUATIONS Application of the single-cycle optimization approach to aerodynamic design p 548 A85-35586 Calculation of harmonic aerodynamic forces of aerofolis and wings from the Euler equations p 554 N85-25177 Mathematical modeling of the AEDC (Arnold Engineering	Applications [AGARD-CP-374] p 542 N85-25171 Status and prospects of computational fluid dynamics for unsteady transonic flow p 555 N85-25180 Application of time-linearized methods to oscillating wings in transonic flow and flutter p 585 N85-25182 The application of transonic unsteady methods for calculation of flutter airloads p 585 N85-25186 Active control of forward swept wings with divergence and flutter aeroelastic instabilities [AD-A151837] p 585 N85-25270 Aerodynamic detuning analysis of an unstalled supersonic turbofan cascade [NASA-TM-87001] p 560 N85-26670 ESP (External-Stores Program): A pilot computer program for determining flutter-critical external-store configurations. Volume 1: User's manual [AD-A152268] p 587 N85-26725 ESP (External-Stores Program): A pilot computer program for determining flutter-critical external-store configurations. Volume 2: Final report on program enhancement and delivery [AD-A152269] p 587 N85-26726	FÜEL COMBUSTION Influence of fuel properties on gas turbine combustion performance [AD-A151464] p 596 N85-25448 Analytical fuel property effectssmall combustors [NASA-CR-174738] p 582 N85-26709 FÜEL CONSUMPTION Helicopter cooling, air cycle/vapor cycle trade-offs [SAE PAPER A840942] p 570 A85-33753 Aviation workers plenum reviews fuel conservation progress p 542 N85-25197 Ilyushin bureau designer on fuel conservation research p 564 N85-25231 Planning fuel-conservative descents in an airline environmental using a small programmable calculator: Algorithm development and flight test results [NASA-TP-2393] p 579 N85-26705 FUEL FLOW Analysis of unsteady inviscid diffuser flow with a shock wave p 580 A85-34010 FUEL PRODUCTION Jet fuel property changes and their effect on producibility and cost in the U.S., Canada, and Europe [NASA-CR-174840] p 598 N85-27012 FUSELAGES
An implicit technique for computation of base flowfield p 551 A85-35778 A new implicit plus minus splitting method for the solution of the Euler equations in the transonic flow regime p 556 N85-25200 Flow over a biconic configuration with an afterbody compression flap [AD-A151882] p 603 N85-25778 Navier-Stokes solution of hypersonic blunt-nosed body flowfields p 558 N85-26624 The role of computational fluid dynamics in aeronautical engineering p 605 N85-26629 A method for simulating 3-D aircraft flow fields with jet plume effects [NASA-CR-175802] p 559 N85-2664 Application of CFD techniques toward the validation of nonlinear aerodynamic models [NASA-TM-86715] p 560 N85-26671 FLOW EQUATIONS Application of the single-cycle optimization approach to aerodynamic design p 548 A85-35586 Calculation of harmonic aerodynamic forces of aerofolis and wings from the Euler equations p 554 N85-26177 Mathematical modeling of the AEDC (Arnold Engineering Development Center) propulsion wind tunnel (16T) [AD-A151293] p 599 N85-25275 FLOW GEOMETRY Numerical calculation of subsonic jets in crossflow with	Applications [AGARD-CP-374] Status and prospects of computational fluid dynamics for unsteady transonic flow p 555 N85-25180 Application of time-linearized methods to oscillating wings in transonic flow and flutter p 585 N85-25182 The application of transonic unsteady methods for calculation of flutter airolads p 585 N85-25186 Active control of forward swept wings with divergence and flutter aeroelastic instabilities [AD-A151837] Aerodynamic detuning analysis of an unstalled supersonic turbofan cascade [NASA-TM-87001] ESP (External-Stores Program): A pilot computer program for determining flutter-critical external-store configurations. Volume 1: User's manual [AD-A152268] ESP (External-Stores Program): A pilot computer program for determining flutter-critical external-store configurations. Volume 2: Final report on program enhancement and delivery [AD-A152269] ESP (External-Stores Program): A pilot computer program for determining flutter-critical external-store configurations. Volume 2: Final report on program enhancement and delivery [AD-A152269] ESP (External-Stores Program): A pilot computer program for determining flutter-critical external-store configurations. Volume 3, part 1: Program compilation [AD-A152270] p 588 N85-26727	FÜEL COMBUSTION Influence of fuel properties on gas turbine combustion performance [AD-A151464] p 596 N85-25448 Analytical fuel property effectssmall combustors [NASA-CR-174738] p 582 N85-26709 FUEL CONSUMPTION Helicopter cooling, air cycle/vapor cycle trade-offs [SAE PAPER A840942] p 570 A85-33753 Aviation workers plenum reviews fuel conservation progress p 542 N85-25197 Ilyushin bureau designer on fuel conservation research p 564 N85-25231 Planning fuel-conservative descents in an airline environmental using a small programmable calculator: Algorithm development and flight test results [NASA-TP-2933] p 579 N85-26705 FUEL FLOW Analysis of unsteady inviscid diffuser flow with a shock wave p 580 A85-34010 FUEL PRODUCTION Jet fuel property changes and their effect on producibility and cost in the U.S., Canada, and Europe [NASA-CR-174840] p 598 N85-27012 FUSELAGES Grid generation for wing-tail-fuselage configurations
An implicit technique for computation of base flowfield p 551 A85-35778 A new implicit plus minus splitting method for the solution of the Euler equations in the transonic flow regime p 556 N85-25200 Flow over a biconic configuration with an afterbody compression flap [AD-A151882] p 603 N85-25778 Navier-Stokes solution of hypersonic blunt-nosed body flowfields p 558 N85-26624 The role of computational fluid dynamics in aeronautical engineering p 605 N85-26629 A method for simulating 3-D aircraft flow fields with jet plume effects [NASA-CR-175802] p 559 N85-26664 Application of CPD techniques toward the validation of nonlinear aerodynamic models [NASA-TM-86715] p 560 N85-26671 FLOW EQUATIONS Application of the single-cycle optimization approach to aerodynamic design p 548 A85-35586 Calculation of harmonic aerodynamic forces of aerofoils and wings from the Euler equations p 554 N85-25177 Mathematical modeling of the AEDC (Arnold Engineering) Development Centery) propulsion wind tunnel (16T) [AD-A151293] p 593 N85-25275 FLOW GEOMETRY Numerical calculation of subsonic jets in crossflow with reduced numerical diffusion	Applications [AGARD-CP-374] p 542 N85-25171 Status and prospects of computational fluid dynamics for unsteady transonic flow p 555 N85-25180 Application of time-linearized methods to oscillating wings in transonic flow and flutter p 585 N85-25182 The application of transonic unsteady methods for calculation of flutter airloads p 585 N85-25186 Active control of forward swept wings with divergence and flutter aeroelastic instabilities [AD-A151837] p 585 N85-25270 Aerodynamic detuning analysis of an unstalled supersonic turbofan cascade [NASA-TM-87001] p 560 N85-26670 ESP (External-Stores Program): A pilot computer program for determining flutter-critical external-store configurations. Volume 1: User's manual [AD-A152268] p 587 N85-26725 ESP (External-Stores Program): A pilot computer program for determining flutter-critical external-store configurations. Volume 2: Final report on program enhancement and delivery [AD-A152269] p 587 N85-26726 ESP (External-Stores Program): A pilot computer program for determining flutter-critical external-store configurations. Volume 3: Pogram acompilation (AD-A152270) p 588 N85-26727 FLUTTER ANALYSIS	FÜEL COMBUSTION Influence of fuel properties on gas turbine combustion performance [AD-A151464] p 596 N85-25448 Analytical fuel property effectssmall combustors [NASA-CR-174738] p 582 N85-26709 FÜEL CONSUMPTION Helicopter cooling, air cycle/vapor cycle trade-offs [SAE PAPER A840942] p 570 A85-33753 Aviation workers plenum reviews fuel conservation progress p 542 N85-25197 Ilyushin bureau designer on fuel conservation research p 564 N85-25231 Planning fuel-conservative descents in an airline environmental using a small programmable calculator: Algorithm development and flight test results [NASA-TP-2393] p 579 N85-26705 FUEL FLOW Analysis of unsteady inviscid diffuser flow with a shock wave p 580 A85-34010 FUEL PRODUCTION Jet fuel property changes and their effect on producibility and cost in the U.S., Canada, and Europe [NASA-CR-174840] p 598 N85-27012 FUSELAGES
An implicit technique for computation of base flowfield p 551 A85-35778 A new implicit plus minus splitting method for the solution of the Euler equations in the transonic flow regime p 556 N85-25200 Flow over a biconic configuration with an afterbody compression flap [AD-A151882] p 603 N85-25778 Navier-Stokes solution of hypersonic blunt-nosed body flowfields p 558 N85-26624 The role of computational fluid dynamics in aeronautical engineering p 605 N85-26629 A method for simulating 3-D aircraft flow fields with jet plume effects [NASA-CR-175802] p 559 N85-26664 Application of CFD techniques toward the validation of nonlinear aerodynamic models [NASA-TM-86715] p 560 N85-26671 FLOW EQUATIONS Application of the single-cycle optimization approach to aerodynamic design p 548 A85-35586 Calculation of harmonic aerodynamic forces of aerofolis and wings from the Euler equations p 554 N85-25177 Mathematical modeling of the AEDC (Arnold Engineering Development Center) propulsion wind tunnel [16T7] [AD-A151293] p 593 N85-25275 FLOW GEOMETRY Numerical calculation of subsonic jets in crossflow with reduced numerical diffusion [NASA-TM-87003] p 581 N85-25263	Applications [AGARD-CP-374] p 542 N85-25171 Status and prospects of computational fluid dynamics for unsteady transonic flow p 555 N85-25180 Application of time-linearized methods to oscillating wings in transonic flow and flutter p 585 N85-25182 The application of transonic unsteady methods for calculation of flutter airloads p 585 N85-25186 Active control of forward swept wings with divergence and flutter aeroelastic instabilities [AD-A151837] p 585 N85-25270 Aerodynamic detuning analysis of an unstalled supersonic turbofan cascade [NASA-TM-87001] p 560 N85-26670 ESP (External-Stores Program): A pilot computer program for determining flutter-critical external-store configurations. Volume 1: User's manual [AD-A152268] p 587 N85-26725 ESP (External-Stores Program): A pilot computer program for determining flutter-critical external-store configurations. Volume 2: Final report on program enhancement and delivery [AD-A152269] p 587 N85-26726 ESP (External-Stores Program): A pilot computer program for determining flutter-critical external-store configurations. Volume 3, part 1: Program compilation [AD-A152270] FUTTER ANALYSIS Flutter analysis of cantilevered quadrilateral plates	FÜEL COMBUSTION Influence of fuel properties on gas turbine combustion performance [AD-A151464] p 596 N85-25448 Analytical fuel property effectssmall combustors [NASA-CR-174738] p 592 N85-26709 FUEL CONSUMPTION Helicopter cooling, air cycle/vapor cycle trade-offs [SAE PAPER A840942] p 570 A85-33753 Aviation workers plenum reviews fuel conservation progress p 542 N85-25197 Illyushin bureau designer on fuel conservation research p 564 N85-25231 Planning fuel-conservative descents in an airline environmental using a small programmable calculator: Algorithm development and flight test results [NASA-TP-293] p 579 N85-26705 FUEL FLOW Analysis of unsteady inviscid diffuser flow with a shock wave p 580 A85-34010 FUEL PRODUCTION Jet fuel property changes and their effect on producibility and cost in the U.S., Canada, and Europe [NASA-CR-174840] p 598 N85-27012 FUSELAGES Grid generation for wing-tail-fuselage configurations
An implicit technique for computation of base flowfield p 551 A85-35778 A new implicit plus minus splitting method for the solution of the Euler equations in the transonic flow regime p 556 N85-25200 Flow over a biconic configuration with an afterbody compression flap [AD-A151882] p 603 N85-25778 Navier-Stokes solution of hypersonic blunt-nosed body flowfields p 558 N85-26624 The role of computational fluid dynamics in aeronautical engineering p 605 N85-26629 A method for simulating 3-D aircraft flow fields with jet plume effects [NASA-CR-175802] p 559 N85-2664 Application of CFD techniques toward the validation of nonlinear aerodynamic models [NASA-TM-86715] p 560 N85-26671 FLOW EQUATIONS Application of the single-cycle optimization approach to aerodynamic design p 548 A85-35586 Calculation of harmonic aerodynamic forces of aerofoils and wings from the Euler equations p 554 N85-25177 Mathematical modeling of the AEDC (Arnold Engineering Development Center) propulsion wind tunnel (16T) [AD-A151293] p 593 N85-25275 FLOW GEOMETRY Numerical calculation of subsonic jets in crossflow with reduced numerical diffusion [NASA-TM-87003] p 581 N85-25263 Computational aerodynamics in designing aircraft	Applications [AGARD-CP-374] Status and prospects of computational fluid dynamics for unsteady transonic flow p 555 N85-25180 Application of time-linearized methods to oscillating wings in transonic flow and flutter p 585 N85-25182 The application of transonic unsteady methods for calculation of flutter airloads p 585 N85-25186 Active control of forward swept wings with divergence and flutter aeroelastic instabilities [AD-A151837] p 585 N85-25270 Aerodynamic detuning analysis of an unstalled supersonic turbofan cascade [NASA-TM-87001] p 560 N85-26670 ESP (External-Stores Program): A pilot computer program for determining flutter-critical external-store configurations. Volume 1: User's manual [AD-A152268] p 587 N85-26725 ESP (External-Stores Program): A pilot computer program for determining flutter-critical external-store configurations. Volume 2: Final report on program enhancement and delivery [AD-A152269] p 587 N85-26726 ESP (External-Stores Program): A pilot computer program for determining flutter-critical external-store configurations. Volume 3, part 1: Program computer program for determining flutter-critical external-store configurations. Volume 3, part 1: Program compilation [AD-A152270] p 588 N85-26727 FLUTTER ANALYSIS Flutter analysis of cantilevered quadrilateral plates	FÜEL COMBUSTION Influence of fuel properties on gas turbine combustion performance [AD-A151464] p 596 N85-25448 Analytical fuel property effectssmall combustors [NASA-CR-174738] p 582 N85-26709 FUEL CONSUMPTION Helicopter cooling, air cycle/vapor cycle trade-offs [SAE PAPER A840942] p 570 A85-33753 Aviation workers plenum reviews fuel conservation progress p 542 N85-25197 Ilyushin bureau designer on fuel conservation research p 564 N85-25231 Planning fuel-conservative descents in an airline environmental using a small programmable calculator: Algorithm development and flight test results [NASA-TP-2933] p 579 N85-26705 FUEL FLOW Analysis of unsteady inviscid diffuser flow with a shock wave p 580 A85-34010 FUEL PRODUCTION Jet fuel property changes and their effect on producibility and cost in the U.S., Canada, and Europe [NASA-CR-174840] p 598 N85-27012 FUSELAGES Grid generation for wing-tail-fuselage configurations
An implicit technique for computation of base flowfield p 551 A85-35778 A new implicit plus minus splitting method for the solution of the Euler equations in the transonic flow regime p 556 N85-25200 Flow over a biconic configuration with an afterbody compression flap [AD-A151882] p 603 N85-25778 Navier-Stokes solution of hypersonic blunt-nosed body flowfields p 558 N85-26624 The role of computational fluid dynamics in aeronautical engineering p 605 N85-26629 A method for simulating 3-D aircraft flow fields with jet plume effects [NASA-CR-175802] p 559 N85-26664 Application of CFD techniques toward the validation of nonlinear aerodynamic models [NASA-TM-86715] p 560 N85-26671 FLOW EQUATIONS Application of the single-cycle optimization approach to aerodynamic design p 548 A85-35586 Calculation of harmonic aerodynamic forces of aerofolis and wings from the Euler equations p 554 N85-25177 Mathematical modeling of the AEDC (Arnold Engineering Development Center) propulsion wind tunnel [16T7] [AD-A151293] p 593 N85-25275 FLOW GEOMETRY Numerical calculation of subsonic jets in crossflow with reduced numerical diffusion [NASA-TM-87003] p 581 N85-25263	Applications [AGARD-CP-374] Status and prospects of computational fluid dynamics for unsteady transonic flow p 555 N85-25180 Application of time-linearized methods to oscillating wings in transonic flow and flutter p 585 N85-25182 The application of transonic unsteady methods for calculation of flutter airloads p 585 N85-25186 Active control of forward swept wings with divergence and flutter aeroelastic instabilities [AD-A151837] p 585 N85-25270 Aerodynamic detuning analysis of an unstalled supersonic turbofan cascade [NASA-TM-87001] p 560 N85-26670 ESP (External-Stores Program): A pilot computer program for determining flutter-critical external-store configurations. Volume 1: User's manual [AD-A152268] p 587 N85-26725 ESP (External-Stores Program): A pilot computer program for determining flutter-critical external-store configurations. Volume 2: Final report on program enhancement and delivery [AD-A152269] p 587 N85-26726 ESP (External-Stores Program): A pilot computer program for determining flutter-critical external-store configurations. Volume 3, part 1: Program compilation [AD-A152270] p 588 N85-26727 FLUTTER ANALYSIS Flutter analysis of cantilevered quadrilateral plates p 600 A85-35296 Experience with transonic unsteady aerodynamic calculations p 554 N85-25776	Influence of fuel properties on gas turbine combustion performance [AD-A151464] p 596 N85-25448 Analytical fuel property effectssmall combustors [NASA-CR-174738] p 582 N85-26709 FUEL CONSUMPTION Helicopter cooling, air cycle/vapor cycle trade-offs [SAE PAPER A840942] p 570 A85-33753 Aviation workers plenum reviews fuel conservation progress p 542 N85-25197 Ilyushin bureau designer on fuel conservation research p 564 N85-25231 Planning fuel-conservative descents in an airline environmental using a small programmable calculator: Algorithm development and flight test results [NASA-TP-2993] p 579 N85-26705 FUEL FLOW Analysis of unsteady inviscid diffuser flow with a shock wave p 580 A85-34010 FUEL PRODUCTION Jet fuel property changes and their effect on producibility and cost in the U.S., Canada, and Europe [NASA-CR-174840] p 598 N85-27012 FUSELAGES Grid generation for wing-tail-fuselage configurations p 547 A85-35579
An implicit technique for computation of base flowfield p 551 A85-35778 A new implicit plus minus splitting method for the solution of the Euler equations in the transonic flow regime p 556 N85-25200 Flow over a biconic configuration with an afterbody compression flap [AD-A151882] p 603 N85-25778 Navier-Stokes solution of hypersonic blunt-nosed body flowfields p 558 N85-26624 The role of computational fluid dynamics in aeronautical engineering p 605 N85-26629 A method for simulating 3-D aircraft flow fields with jet plume effects [NASA-CR-175802] p 559 N85-26664 Application of CFD techniques toward the validation of nonlinear aerodynamic models [NASA-TM-86715] p 560 N85-26671 FLOW EQUATIONS Application of the single-cycle optimization approach to aerodynamic design p 548 A85-35586 Calculation of harmonic aerodynamic forces of aerofoils and wings from the Euler equations p 554 N85-25177 Mathematical modeling of the AEDC (Arnold Engineering Development Center) propulsion wind tunnel (16T) [AD-A151293] p 593 N85-25275 FLOW GEOMETRY Numerical calculation of subsonic jets in crossflow with reduced numerical diffusion [NASA-TM-87003] p 581 N85-25263 Computational aerodynamics in designing aircraft p 576 N85-26622	Applications [AGARD-CP-374] Status and prospects of computational fluid dynamics for unsteady transonic flow p 555 N85-25180 Application of time-linearized methods to oscillating wings in transonic flow and flutter p 585 N85-25182 The application of transonic unsteady methods for calculation of flutter airloads p 585 N85-25186 Active control of forward swept wings with divergence and flutter aeroelastic instabilities [AD-A151837] p 585 N85-25270 Aerodynamic detuning analysis of an unstalled supersonic turbofan cascade [NASA-TM-87001] p 560 N85-26670 ESP (External-Stores Program): A pilot computer program for determining flutter-critical external-store configurations. Volume 1: User's manual [AD-A152268] p 587 N85-26725 ESP (External-Stores Program): A pilot computer program for determining flutter-critical external-store configurations. Volume 2: Final report on program enhancement and delivery [AD-A152269] p 587 N85-26726 ESP (External-Stores Program): A pilot computer program for determining flutter-critical external-store configurations. Volume 3, part 1: Program compilation (AD-A152270) p 588 N85-26727 FLUTTER ANALYSIS Flutter analysis of cantilevered quadrilateral plates p 600 A85-35296 Experience with transonic unsteady aerodynamic calculations p 554 N85-25176 A semi-empirical unsteady transonic method with	FÜEL COMBUSTION Influence of fuel properties on gas turbine combustion performance [AD-A151464] p 596 N85-25448 Analytical fuel property effectssmall combustors [NASA-CR-174738] p 592 N85-26709 FUEL CONSUMPTION Helicopter cooling, air cycle/vapor cycle trade-offs [SAE PAPER A840942] p 570 A85-33753 Aviation workers plenum reviews fuel conservation progress p 542 N85-25197 Illyushin bureau designer on fuel conservation research p 564 N85-25231 Planning fuel-conservative descents in an airline environmental using a small programmable calculator: Algorithm development and flight test results [NASA-TP-293] p 579 N85-26705 FUEL FLOW Analysis of unsteady inviscid diffuser flow with a shock wave p 580 A85-34010 FUEL PRODUCTION Jet fuel property changes and their effect on producibility and cost in the U.S., Canada, and Europe [NASA-CR-174840] p 598 N85-27012 FUSELAGES Grid generation for wing-tail-fuselage configurations p 547 A85-35579
An implicit technique for computation of base flowfield p 551 A85-35778 A new implicit plus minus splitting method for the solution of the Euler equations in the transonic flow regime p 556 N85-25200 Flow over a biconic configuration with an afterbody compression flap [AD-A151882] p 603 N85-25778 Navier-Stokes solution of hypersonic blunt-nosed body flowfields p 558 N85-26624 The role of computational fluid dynamics in aeronautical engineering p 605 N85-26629 A method for simulating 3-D aircraft flow fields with jet plume effects [NASA-CR-175802] p 559 N85-26664 Application of CFD techniques toward the validation of nonlinear aerodynamic models [NASA-TM-86715] p 560 N85-26671 FLOW EQUATIONS Application of the single-cycle optimization approach to aerodynamic design p 548 A85-35586 Calculation of that minus aerodynamic forces of aerofoils and wings from the Euler equations p 554 N85-25177 Mathematical modeling of the AEDC (Arnold Engineering Development Center) propulsion wind tunnel (167) [AD-A151293] p 593 N85-25275 FLOW GEOMETRY Numerical calculation of subsonic jets in crossflow with reduced numerical diffusion [NASA-TM-87003] p 581 N85-25263 Computational aerodynamics in designing aircraft p 576 N85-26622 FLOW MEASUREMENT Mean velocity and static pressure distributions in a three-dimensional turbulent free jet p 546 A85-35155	Applications [AGARD-CP-374] Status and prospects of computational fluid dynamics for unsteady transonic flow p 555 N85-25180 Application of time-linearized methods to oscillating wings in transonic flow and flutter p 585 N85-25182 The application of transonic unsteady methods for calculation of flutter airloads p 585 N85-25182 Active control of forward swept wings with divergence and flutter aeroelastic instabilities [AD-A151837] Aerodynamic detuning analysis of an unstalled supersonic turbofan cascade [NASA-TM-87001] ESP (External-Stores Program): A pilot computer program for determining flutter-critical external-store configurations. Volume 1: User's manual [AD-A152268] ESP (External-Stores Program): A pilot computer program for determining flutter-critical external-store configurations. Volume 2: Final report on program enhancement and delivery [AD-A152269] ESP (External-Stores Program): A pilot computer program for determining flutter-critical external-store configurations. Volume 2: Final report on program enhancement and delivery [AD-A152269] ESP (External-Stores Program): A pilot computer program for determining flutter-critical external-store configurations. Volume 3, part 1: Program compilation (AD-A152270) FLUTTER ANALYSIS Flutter analysis of cantilevered quadrilateral plates p 600 A85-35296 Experience with transonic unsteady aerodynamic calculations p 554 N85-25176 A semi-empirical unsteady transonic method with supersonic free stream p 555 N85-25179	FÜEL COMBUSTION Influence of fuel properties on gas turbine combustion performance [AD-A151464] p 596 N85-25448 Analytical fuel property effectssmall combustors [NASA-CR-174738] p 582 N85-26709 FUEL CONSUMPTION Helicopter cooling, air cycle/vapor cycle trade-offs [SAE PAPER A840942] p 570 A85-33753 Aviation workers plenum reviews fuel conservation progress p 542 N85-25197 Ilyushin bureau designer on fuel conservation research p 564 N85-25231 Planning fuel-conservative descents in an airline environmental using a small programmable calculator: Algorithm development and flight test results [NASA-TP-2993] p 579 N85-26705 FUEL FLOW Analysis of unsteady inviscid diffuser flow with a shock wave p 580 A85-34010 FUEL PRODUCTION Jet fuel property changes and their effect on producibility and cost in the U.S., Canada, and Europe [NASA-CR-174840] p 598 N85-27012 FUSELAGES Grid generation for wing-tail-fuselage configurations p 547 A85-35579 G GAS DYNAMICS Transonic small-disturbance theory for dusty gases p 546 A85-35149
An implicit technique for computation of base flowfield p 551 A85-35778 A new implicit plus minus splitting method for the solution of the Euler equations in the transonic flow regime p 556 N85-25200 Flow over a biconic configuration with an afterbody compression flap [AD-A151882] p 603 N85-25778 Navier-Stokes solution of hypersonic blunt-nosed body flowfields p 558 N85-26624 The role of computational fluid dynamics in aeronautical engineering p 605 N85-26624 A method for simulating 3-D aircraft flow fields with jet plume effects [NASA-CR-175802] p 559 N85-26664 Application of CFD techniques toward the validation of nonlinear aerodynamic models [NASA-TM-86715] p 560 N85-26671 FLOW EQUATIONS Application of the single-cycle optimization approach to aerodynamic design p 548 A85-35586 Calculation of harmonic aerodynamic forces of aerofoils and wings from the Euler equations p 554 N85-25177 Mathematical modeling of the AEDC (Arnold Engineering Development Center) propulsion wind tunnel (16T) [AD-A151293] p 593 N85-25275 FLOW GEOMETRY Numerical calculation of subsonic jets in crossflow with reduced numerical diffusion [NASA-TM-87003] p 581 N85-25263 Computational aerodynamics in designing aircraft p 576 N85-26622 FLOW MEASUREMENT Mean velocity and static pressure distributions in a three-dimensional turbulent free jet p 546 A85-35155 An experimental investigation of the aerodynamics of	Applications [AGARD-CP-374] Status and prospects of computational fluid dynamics for unsteady transonic flow p 555 N85-25180 Application of time-linearized methods to oscillating wings in transonic flow and flutter p 585 N85-25182 The application of transonic unsteady methods for calculation of flutter airloads p 585 N85-25186 Active control of forward swept wings with divergence and flutter aeroelastic instabilities [AD-A151837] p 585 N85-25270 Aerodynamic detuning analysis of an unstalled supersonic turbofan cascade [NASA-TM-87001] p 560 N85-26670 ESP (External-Stores Program): A pilot computer program for determining flutter-critical external-store configurations. Volume 1: User's manual [AD-A152268] p 587 N85-26725 ESP (External-Stores Program): A pilot computer program for determining flutter-critical external-store configurations. Volume 2: Final report on program enhancement and delivery [AD-A152269] p 587 N85-26726 ESP (External-Stores Program): A pilot computer program for determining flutter-critical external-store configurations. Volume 3, part 1: Program compilation [AD-A152269] p 588 N85-26727 FLUTTER ANALYSIS Flutter analysis of cantilevered quadrilateral plates p 600 A85-35296 Experience with transonic unsteady aerodynamic calculations p 554 N85-25176 A semi-empirical unsteady transonic method with supersonic free stream p 555 N85-25179 A study of transonic flutter of a two-dimensional arrioil	FÜEL COMBUSTION Influence of fuel properties on gas turbine combustion performance [AD-A151464] p 596 N85-25448 Analytical fuel property effectssmall combustors [NASA-CR-174738] p 582 N85-26709 FUEL CONSUMPTION Helicopter cooling, air cycle/vapor cycle trade-offs [SAE PAPER A840942] p 570 A85-33753 Aviation workers plenum reviews fuel conservation progress p 542 N85-25197 Illyushin bureau designer on fuel conservation research p 564 N85-25231 Planning fuel-conservative descents in an airline environmental using a small programmable calculator: Algorithm development and flight test results [NASA-TP-2393] p 579 N85-26705 FUEL FLOW Analysis of unsteady inviscid diffuser flow with a shock wave p 580 A85-34010 FUEL PRODUCTION Jet fuel property changes and their effect on producibility and cost in the U.S., Canada, and Europe [NASA-CR-174840] p 598 N85-27012 FUSELAGES Grid generation for wing-tail-fuselage configurations p 547 A85-35579 G G GAS DYNAMICS Transonic small-disturbance theory for dusty gases p 546 A85-35149 Gasdynamic evaluation of choking cascade turns
An implicit technique for computation of base flowfield p 551 A85-35778 A new implicit plus minus splitting method for the solution of the Euler equations in the transonic flow regime p 556 N85-25200 Flow over a biconic configuration with an afterbody compression flap [AD-A151882] p 603 N85-25778 Navier-Stokes solution of hypersonic blunt-nosed body flowfields p 558 N85-26624 The role of computational fluid dynamics in aeronautical engineering p 605 N85-26629 A method for simulating 3-D aircraft flow fields with jet plume effects [NASA-CR-175802] p 559 N85-2664 Application of CFD techniques toward the validation of nonlinear aerodynamic models [NASA-TM-86715] p 560 N85-26671 FLOW EQUATIONS Application of the single-cycle optimization approach to aerodynamic design p 548 A85-35586 Calculation of tharmonic aerodynamic forces of aerofoils and wings from the Euler equations p 554 N85-25177 Mathematical modeling of the AEDC (Arnold Engineering Development Center) propulsion wind tunnel (16T) [AD-A151293] p 593 N85-25275 FLOW GEOMETRY Numerical calculation of subsonic jets in crossflow with reduced numerical diffusion [NASA-TM-87003] p 581 N85-25263 Computational aerodynamics in designing aircraft p 576 N85-26622 FLOW MEASUREMENT Mean velocity and static pressure distributions in a three-dimensional turbulent free jet p 546 A85-35155 An experimental investigation of the aerodynamics of nozzle flow in a rectangular passage	Applications [AGARD-CP-374] Status and prospects of computational fluid dynamics for unsteady transonic flow p 555 N85-25180 Application of time-linearized methods to oscillating wings in transonic flow and flutter p 585 N85-25182 The application of transonic unsteady methods for calculation of flutter airloads p 585 N85-25186 Active control of forward swept wings with divergence and flutter aeroelastic instabilities [AD-A151837] p 585 N85-25270 Aerodynamic detuning analysis of an unstalled supersonic turbofan cascade [NASA-TM-87001] p 560 N85-26670 ESP (External-Stores Program): A pilot computer program for determining flutter-critical external-store configurations. Volume 1: User's manual [AD-A152268] p 587 N85-26725 ESP (External-Stores Program): A pilot computer program for determining flutter-critical external-store configurations. Volume 2: Final report on program enhancement and delivery [AD-A152269] p 587 N85-26726 ESP (External-Stores Program): A pilot computer program for determining flutter-critical external-store configurations. Volume 2: Final report on program enhancement and delivery [AD-A152269] p 587 N85-26726 ESP (External-Stores Program): A pilot computer program for determining flutter-critical external-store configurations. Volume 3, part 1: Program compilation [AD-A152270] p 588 N85-26727 FLUTTER ANALYSIS Flutter analysis of cantilevered quadrilateral plates p 600 A85-35296 Experience with transonic unsteady aerodynamic calculations p 554 N85-25176 A semi-empirical unsteady transonic method with supersonic free stream p 555 N85-25179 A study of transonic flutter of a two-dimensional airfoil using the U-g and p-k methods	FÜEL COMBUSTION Influence of fuel properties on gas turbine combustion performance [AD-A151464] p 596 N85-25448 Analytical fuel property effectssmall combustors [NASA-CR-174738] p 582 N85-26709 FUEL CONSUMPTION Helicopter cooling, air cycle/vapor cycle trade-offs [SAE PAPER A840942] p 570 A85-33753 Aviation workers plenum reviews fuel conservation progress p 542 N85-25197 Ilyushin bureau designer on fuel conservation research p 564 N85-25231 Planning fuel-conservative descents in an airline environmental using a small programmable calculator: Algorithm development and flight test results [NASA-TP-2993] p 579 N85-26705 FUEL FLOW Analysis of unsteady inviscid diffuser flow with a shock wave p 580 A85-34010 FUEL PRODUCTION Jet fuel property changes and their effect on producibility and cost in the U.S., Canada, and Europe [NASA-CR-174840] p 598 N85-27012 FUSELAGES Grid generation for wing-tail-fuselage configurations p 547 A85-35579 G GAS DYNAMICS Transonic small-disturbance theory for dusty gases p 546 A85-35149 Gasdynamic evaluation of choking cascade turns [AD-A151854] p 603 N85-25776
An implicit technique for computation of base flowfield p 551 A85-35778 A new implicit plus minus splitting method for the solution of the Euler equations in the transonic flow regime p 556 N85-25200 Flow over a biconic configuration with an afterbody compression flap [AD-A151882] p 603 N85-25778 Navier-Stokes solution of hypersonic blunt-nosed body flowfields p 558 N85-26624 The role of computational fluid dynamics in aeronautical engineering p 605 N85-26624 A method for simulating 3-D aircraft flow fields with jet plume effects [NASA-CR-175802] p 559 N85-26664 Application of CFD techniques toward the validation of nonlinear aerodynamic models [NASA-TM-86715] p 560 N85-26671 FLOW EQUATIONS Application of the single-cycle optimization approach to aerodynamic design p 548 A85-35586 Calculation of harmonic aerodynamic forces of aerofoils and wings from the Euler equations p 554 N85-25177 Mathematical modeling of the AEDC (Arnold Engineering Development Center) propulsion wind tunnel (16T) [AD-A151293] p 593 N85-25275 FLOW GEOMETRY Numerical calculation of subsonic jets in crossflow with reduced numerical diffusion [NASA-TM-87003] p 581 N85-25263 Computational aerodynamics in designing aircraft p 576 N85-26622 FLOW MEASUREMENT Mean velocity and static pressure distributions in a three-dimensional turbulent free jet p 546 A85-35155 An experimental investigation of the aerodynamics of	Applications [AGARD-CP-374] Status and prospects of computational fluid dynamics for unsteady transonic flow p 555 N85-25180 Application of time-linearized methods to oscillating wings in transonic flow and flutter p 585 N85-25182 The application of transonic unsteady methods for calculation of flutter airloads p 585 N85-25186 Active control of forward swept wings with divergence and flutter aeroelastic instabilities [AD-A151837] p 585 N85-25270 Aerodynamic detuning analysis of an unstalled supersonic turbofan cascade [NASA-TM-87001] p 560 N85-26670 ESP (External-Stores Program): A pilot computer program for determining flutter-critical external-store configurations. Volume 1: User's manual [AD-A152268] p 587 N85-26725 ESP (External-Stores Program): A pilot computer program for determining flutter-critical external-store configurations. Volume 2: Final report on program enhancement and delivery [AD-A152269] p 587 N85-26726 ESP (External-Stores Program): A pilot computer program for determining flutter-critical external-store configurations. Volume 3, part 1: Program compilation [AD-A152269] p 588 N85-26727 FLUTTER ANALYSIS Flutter analysis of cantilevered quadrilateral plates p 600 A85-35296 Experience with transonic unsteady aerodynamic calculations p 554 N85-25176 A semi-empirical unsteady transonic method with supersonic free stream p 555 N85-25179 A study of transonic flutter of a two-dimensional arrioil	FÜEL COMBUSTION Influence of fuel properties on gas turbine combustion performance [AD-A151464] p 596 N85-25448 Analytical fuel property effectssmall combustors [NASA-CR-174738] p 582 N85-26709 FUEL CONSUMPTION Helicopter cooling, air cycle/vapor cycle trade-offs [SAE PAPER A840942] p 570 A85-33753 Aviation workers plenum reviews fuel conservation progress p 542 N85-25197 Ilyushin bureau designer on fuel conservation research p 564 N85-25231 Planning fuel-conservative descents in an airline environmental using a small programmable calculator: Algorithm development and flight test results [NASA-TP-2993] p 579 N85-26705 FUEL FLOW Analysis of unsteady inviscid diffuser flow with a shock wave p 580 A85-34010 FUEL PRODUCTION Jet fuel property changes and their effect on producibility and cost in the U.S., Canada, and Europe [NASA-CR-174840] p 598 N85-27012 FUSELAGES Grid generation for wing-tail-fuselage configurations p 547 A85-35579 G GAS DYNAMICS Transonic small-disturbance theory for dusty gases p 546 A85-35149 Gasdynamic evaluation of choking cascade turns [AD-A151854] p 603 N85-25776
An implicit technique for computation of base flowfield p 551 A85-35778 A new implicit plus minus splitting method for the solution of the Euler equations in the transonic flow regime p 556 N85-25200 Flow over a biconic configuration with an afterbody compression flap [AD-A151882] p 603 N85-25778 Navier-Stokes solution of hypersonic blunt-nosed body flowfields p 558 N85-26624 The role of computational fluid dynamics in aeronautical engineering p 605 N85-26629 A method for simulating 3-D aircraft flow fields with jet plume effects [NASA-CR-175802] p 559 N85-26664 Application of CFD techniques toward the validation of nonlinear aerodynamic models [NASA-TM-86715] p 560 N85-26671 FLOW EQUATIONS Application of the single-cycle optimization approach to aerodynamic design p 548 A85-35586 Calculation of tharmonic aerodynamic forces of aerofolis and wings from the Euler equations p 554 N85-25177 Mathematical modeling of the AEDC (Arnold Engineering Development Center) propulsion wind tunnel (167) [AD-A151233] p 593 N85-25275 FLOW GEOMETRY Numerical calculation of subsonic jets in crossflow with reduced numerical diffusion [NASA-TM-87003] p 581 N85-25263 Computational aerodynamics in designing aircraft p 576 N85-26622 FLOW MEASUREMENT Mean velocity and static pressure distributions in a three-dimensional turbulent free jet p 546 A85-35155 An experimental investigation of the aerodynamics of nozzle flow in a rectangular passage	Applications [AGARD-CP-374] p 542 N85-25171 Status and prospects of computational fluid dynamics for unsteady transonic flow p 555 N85-25180 Application of time-linearized methods to oscillating wings in transonic flow and flutter p 585 N85-25182 The application of transonic unsteady methods for calculation of flutter airloads p 585 N85-25186 Active control of forward swept wings with divergence and flutter aeroelastic instabilities [AD-A151837] p 585 N85-25270 Aerodynamic detuning analysis of an unstalled supersonic turbofan cascade [NASA-TM-87001] p 560 N85-26670 ESP (External-Stores Program): A pilot computer program for determining flutter-critical external-store configurations. Volume 1: User's manual [AD-A152268] p 587 N85-26725 ESP (External-Stores Program): A pilot computer program for determining flutter-critical external-store configurations. Volume 2: Final report on program enhancement and delivery [AD-A152269] p 587 N85-26726 ESP (External-Stores Program): A pilot computer program for determining flutter-critical external-store configurations. Volume 3, part 1: Program compilation (AD-A152276) FLUTTER ANALYSIS Flutter analysis of cantilevered quadrilateral plates p 600 A85-35296 Experience with transonic unsteady aerodynamic calculations p 554 N85-25176 A semi-empirical unsteady transonic method with supersonic free stream p 555 N85-25179 A study of transonic flutter of a two-dimensional airfoil using the U-g and p-k methods [AD-A151463] p 588 N85-25268	FÜEL COMBUSTION Influence of fuel properties on gas turbine combustion performance [AD-A151464] p 596 N85-25448 Analytical fuel property effectssmall combustors [NASA-CR-174738] p 582 N85-26709 FUEL CONSUMPTION Helicopter cooling, air cycle/vapor cycle trade-offs [SAE PAPER A840942] p 570 A85-33753 Aviation workers plenum reviews fuel conservation progress p 542 N85-25197 Ilyushin bureau designer on fuel conservation research p 564 N85-25231 Planning fuel-conservative descents in an airline environmental using a small programmable calculator: Algorithm development and flight test results [NASA-TP-2993] p 579 N85-26705 FUEL FLOW Analysis of unsteady inviscid diffuser flow with a shock wave p 580 A85-34010 FUEL PRODUCTION Jet fuel property changes and their effect on producibility and cost in the U.S., Canada, and Europe [NASA-CR-174840] p 598 N85-27012 FUSELAGES Grid generation for wing-tail-fuselage configurations p 547 A85-35579 G GAS DYNAMICS Transonic small-disturbance theory for dusty gases p 546 A85-35149 Gasdynamic evaluation of choking cascade turns [AD-A151854] p 603 N85-25776

	Characters and Disposition Divining annuals and	HEAT TRANSFER ASSESSMENTS
GAS FLOW Design and testing of axisymmetric nozzles for	Structures and Dynamics Division research and technology plans for FY 1985 and accomplishments for	HEAT TRANSFER COEFFICIENTS Heat transfer from rectangular plates inclined at different
ion-molecule reaction studies between 20 K and 160 K	FY 1984	angles of attack and yaw to an air stream
p 596 A85-33537	NASA-TM-86417 p 605 N85-25895	p 600 A85-35593
Experimental investigation of heat transfer to bluff	GROUND EFFECT (COMMUNICATIONS)	HELICOPTER CONTROL
cylinders and cones in hypersonic rarefied gas flow	Effect of counterpoise on VOR antenna radiation	Flight instrumentation p 578 A85-34585
p 548 A85-35747	patterns p 566 A85-33999	BK 117 for dual pilot IFR operation [MBB-UD-422-84-OE] p 572 A85-35253
Aerodynamic forces developing in channels between vases in turbine drive wheels p 606 N85-27062	GROUND EFFECT MACHINES	HELICOPTER DESIGN
Hypersonic nonequilibrium gas flow past zero-aspect	Finger materials for air cushion vehicles. Volume 1: Flexible coatings for finger materials	A description of Helix and Felix, standard fatigue loading
wing p 562 N85-27063	AD-A151438 p 601 N85-25545	sequences for helicopters, and of related fatigue tests used
GAS TURBINE ENGINES	GROUND WIND	to assess them p 570 A85-33470
Soviet aero engines p 580 A85-33849	Application of infrared radiometers for airborne detection	A general model of helicopter blade dynamics
Computation of forced laminar convection in rotating cavities p 600 A85-35592	of clear air turbulence and low level wind shear, airborne	p 570 A85-33471
cavities p 600 A85-35592 A method for the prediction of Coriolis induced	infrared low level wind shear detection test	Experiments in superplastic forming of helicopter components p 598 A85-33474
secondary flows and their influence on heat transfer in	[NASA-CR-175725] p 609 N85-25985	LHX - Not just another helicopter p 572 A85-35351
rotating ducts p 601 A85-36672	GRUMMAN AIRCRAFT The X-29 - Is it coming or going? p 572 A85-34699	Preliminary helicopter design decision making based on
Experiments in dilution jet mixing effects of multiple rows	GUIDANCE (MOTION)	flight performance factors
and non-circular orifices	A cost-efficient control procedure for the benefit of all	[AD-A151488] p 575 N85-25254
[NASA-TM-86996] p 582 N85-25266	airspace users p 613 N85-26651	Determination of quantitative relationships between
Crack closure characteristics considering center cracked and compact tension specimens	GUIDANCE SENSORS	selected critical helicopter design parameters [AD-A152034] p 577 N85-26700
[AD-A151702] p 605 N85-25907	The impact of VLSI on guidance and control system	The evaluation of ACS for helicopters: Conceptual
Analytical fuel property effectssmall combustors	design p 595 N85-26654	simulation studies to preliminary design
[NASA-CR-174738] p 582 N85-26709	GUIDE VANES Gasdynamic evaluation of choking cascade turns	p 589 N85-26737
Multiaxial and thermomechanical fatigue considerations	[AD-A151854] p 603 N85-25776	Advanced flight simulation for helicopter development
in damage tolerant design	GUST ALLEVIATORS	[MBB-UD-416/84-O] p 594 N85-27731
[NASA-TM-87022] p 597 N85-26964	OLGA: An open loop gust alleviation	HELICOPTER PERFORMANCE
GAS TURBINES	p 590 N85-26744	The role of testing in qualification and certification of aircraft p 571 A85-34263
Predicted turbine stage performance using guasi-three-dimensional and boundary-layer analyses	GUSTS	BK 117 for dual pilot IFR operation
p 580 A85-34013	Synthesis study: Validation of a gust generator in the	[MBB-UD-422-84-OE] p 572 A85-35253
Study of the primary zone of gas turbine hearths	presence of a model in a wind tunnel [ONERA-RT-16/5108-RY-051] p 561 N85-26678	Preliminary helicopter design decision making based on
[ONERA-RTS-22/3256-EY] p 583 N85-26719	GUY WIRES	flight performance factors
GAS-SOLID INTERFACES	Dynamic and aeroelastic action of guy cables	[AD-A151488] p 575 N85-25254
The effect of aerodynamic lift on near circular satellite	[VTT-18] p 608 N85-27276	HELICOPTER PROPELLER DRIVE
orbits p 595 A85-34859	GYROSCOPES	A 2400 kW lightweight helicopter transmission with split-torque gear trains
GEAR TEETH	Superconducting gyroscope research	[ASME PAPER 84-DET-91] p 580 A85-33773
Load sharing in a planetary gear stage in the presence	[NASA-CR-171406] p 604 N85-25795	HELICOPTER TAIL ROTORS
of gear errors and misalignment	Low cost two gimbal inertial platform and its system integration p 569 N85-26661	Aspects of a see-saw tail rotor balancing
[ASME PAPER 84-DET-54] p 580 A85-33768	GYROSCOPIC STABILITY	[MBB-UD-423-84-OE] p 572 A85-35251
GEARS A 2400 kW lightweight helicopter transmission with	The effect of the force structure on motion stability	HELICOPTER WAKES
	p 611 A85-35870	Unsteady analysis of rotor blade tip flow
split-torque gear trains	p 011 A03-33670	
split-torque gear trains (ASME PAPER 84-DET-91) p 580 A85-33773	р 011 - доз-53670	[NASA-CR-3868] p 556 N85-25202
split-torque gear trains [ASME PAPER 84-DET-91] p 580 A85-33773 An analytical investigation of dynamic coupling in		[NASA-CR-3868] p 556 N85-25202 HELICOPTERS
[ASME PAPER 84-DET-91] p 580 A85-33773	H	[NASA-CR-3868] p 556 N85-25202 HELICOPTERS Rotor/body aerodynamic interactions
[ASME PAPER 84-DET-91] p 580 A85-33773 An analytical investigation of dynamic coupling in		[NASA-CR-3868] p 556 N85-25202 HELICOPTERS
[ASME PAPER 84-DET-91] p 580 A85-33773 An analytical investigation of dynamic coupling in nonlinear, geared rotor systems p 607 N85-27218	н	[NASA-CR-3868] p 556 N85-25202 HELICOPTERS Rotor/body aerodynamic interactions p 544 A85-33473 Helicopter cooling, air cycle/vapor cycle trade-offs [SAE PAPER A840942] p 570 A85-33753
[ASME PAPER 84-DET-91] p 580 A85-33773 An analytical investigation of dynamic coupling in nonlinear, geared rotor systems p 607 N85-27218 Fatigue life analysis of a turboprop reduction gearbox [NASA-TM-87014] p 608 N85-27228 GENERAL AVIATION AIRCRAFT	HARNESSES Torso restraint system [AD-D011609] p 564 N85-26684	[NASA-CR-3868] p 556 N85-25202 HELICOPTERS Rotor/body aerodynamic interactions p 544 A85-33473 Helicopter cooling, air cycle/vapor cycle trade-ofts [SAE PAPER A840942] p 570 A85-33753 An approach to adaptive autopilot synthesis, with
[ASME PAPER 84-DET-91] p 580 A85-33773 An analytical investigation of dynamic coupling in nonlinear, geared rotor systems p 607 N85-27218 Fatigue life analysis of a turboprop reduction gearbox [NASA-TM-87014] p 608 N85-27228 GENERAL AVIATION AIRCRAFT Porsche's new light-aircraft engine	HARNESSES Torso restraint system [AD-D011609] p 564 N85-26684 Improving inflight negative Gz restraint for aircrewmen	[NASA-CR.3868] p 556 N85-25202 HELICOPTERS Rotor/body aerodynamic interactions
[ASME PAPER 84-DET-91] p 580 A85-33773 An analytical investigation of dynamic coupling in nonlinear, geared rotor systems p 607 N85-27218 Fatigue life analysis of a turboprop reduction gearbox [NASA-TM-87014] p 608 N85-27228 GENERAL AVIATION AIRCRAFT Porsche's new light-aircraft engine p 581 A85-35354	HARNESSES Torso restraint system [AD-D011609] p 564 N85-26684 Improving inflight negative Gz restraint for aircrewmen [AD-A151909] p 565 N85-26688	[NASA-CR-3868] p 556 N85-25202 HELICOPTERS Rotor/body aerodynamic interactions
[ASME PAPER 84-DET-91] p 580 A85-33773 An analytical investigation of dynamic coupling in nonlinear, geared rotor systems p 607 N85-27218 Fatigue life analysis of a turboprop reduction gearbox [NASA-TM-87014] p 608 N85-27228 GENERAL AVIATION AIRCRAFT Porsche's new light-aircraft engine p 581 A85-35354 Design parameters for flow energizers of general	HARNESSES Torso restraint system [AD-D011609] p 564 N85-26684 Improving inflight negative Gz restraint for aircrewmen [AD-A151909] p 565 N85-26688 HARRIER AIRCRAFT	[NASA-CR-3868] p 556 N85-25202 HELICOPTERS Rotor/body aerodynamic interactions p 544 A85-33473 Helicopter cooling, air cycle/vapor cycle trade-offs [SAE PAPER A840942] p 570 A85-33753 An approach to adaptive autopilot synthesis, with stabilization of a single-rotor helicopter used as an example p 584 A85-36573 Investigation of technology needs for avoiding helicopter
An analytical investigation of dynamic coupling in nonlinear, geared rotor systems p 607 N85-27218 Fatigue life analysis of a turboprop reduction gearbox [NASA-TM-87014] p 608 N85-27228 GENERAL AVIATION AIRCRAFT Porsche's new light-aircraft engine p 581 A85-35354 Design parameters for flow energizers of general aviation aircraft p 547 A85-35582	HARNESSES Torso restraint system [AD-D011609] p 564 N85-26684 Improving inflight negative Gz restraint for aircrewmen [AD-A151909] p 565 N85-26688 HARRIER AIRCRAFT Designing a V/STOL fighter - McDonnell's AV-8B Harrier	[NASA-CR.3868] p 556 N85-25202 HELICOPTERS Rotor/body aerodynamic interactions
ASME PAPER 84-DET-91 p 580 A85-33773 An analytical investigation of dynamic coupling in nonlinear, geared rotor systems p 607 N85-27218 Fatigue life analysis of a turboprop reduction gearbox NASA-TM-87014 p 608 N85-27228 GENERAL AVIATION AIRCRAFT Porsche's new light-aircraft engine p 581 A85-3535 Design parameters for flow energizers of general aviation aircraft p 547 A85-35582 Taming the deadly spin p 584 A85-36148	HARNESSES Torso restraint system [AD-D011609] p 564 N85-26684 Improving inflight negative Gz restraint for aircrewmen [AD-A151909] p 565 N85-26688 HARRIER AIRCRAFT	[NASA-CR-3868] p 556 N85-25202 HELICOPTERS Rotor/body aerodynamic interactions
Asme Paper 84-Det-91] p 580 A85-33773 An analytical investigation of dynamic coupling in nonlinear, geared rotor systems p 607 N85-27218 Fatigue life analysis of a turboprop reduction gearbox [NASA-TM-87014] p 608 N85-27228 GENERAL AVIATION AIRCRAFT Porsche's new light-aircraft engine p 581 A85-35354 Design parameters for flow energizers of general aviation aircraft p 547 A85-35582 Taming the deadly spin p 584 A85-36148 GLASS FIBER REINFORCED PLASTICS	HARNESSES Torso restraint system [AD-D011609] p 564 N85-26684 Improving inflight negative Gz restraint for aircrewmen [AD-A151909] p 565 N85-26688 HARRIER AIRCRAFT Designing a V/STOL fighter - McDonnell's AV-8B Harrier II p 570 A85-33437	[NASA-CR.3868] p 556 N85-25202 HELICOPTERS Rotor/body aerodynamic interactions
A analytical investigation of dynamic coupling in nonlinear, geared rotor systems p 607 N85-27218 Fatigue life analysis of a turboprop reduction gearbox [NASA-TM-87014] p 608 N85-27228 GENERAL AVIATION AIRCRAFT Porsche's new light-aircraft engine p 581 A85-35354 Design parameters for flow energizers of general aviation aircraft p 547 A85-35582 Taming the deadly spin p 584 A85-36148 GLASS FIBER REINFORCED PLASTICS Properties of glass and carbon fiber fabrics used in	HARNESSES Torso restraint system [AD-D011609] p 564 N85-26684 Improving inflight negative Gz restraint for aircrewmen [AD-A151909] p 565 N85-26688 HARRIER AIRCRAFT Designing a V/STOL fighter - McDonnell's AV-8B Harrier II p 570 A85-33437 Harrier GR5, second-generation jump jet - Easier ride, greater punch p 571 A85-33870 Harrier p 576 N85-26595	[NASA-CR-3868] p 556 N85-25202 HELICOPTERS Rotor/body aerodynamic interactions
ASME PAPER 84-DET-91] p 580 A85-33773 An analytical investigation of dynamic coupling in nonlinear, geared rotor systems p 607 N85-27218 Fatigue life analysis of a turboprop reduction gearbox [NASA-TM-87014] p 608 N85-27228 GENERAL AVIATION AIRCRAFT Porsche's new light-aircraft engine p 581 A85-35354 Design parameters for flow energizers of general aviation aircraft p 547 A85-35582 Taming the deadly spin p 584 A85-36148 GLASS FIBER REINFORCED PLASTICS	HARNESSES Torso restraint system [AD-D011609] p 564 N85-26684 Improving inflight negative Gz restraint for aircrewmen [AD-A151909] p 565 N85-26688 HARRIER AIRCRAFT Designing a V/STOL fighter - McDonnell's AV-8B Harrier II p 570 A85-33437 Harrier GR5, second-generation jump jet - Easier ride, greater punch p 571 A85-33870 Harrier p 576 N85-26695 YAV-8B Harrier p 576 N85-26605	INASA-CR-3868] p 556 N85-25202 HELICOPTERS Rotor/body aerodynamic interactions p 544 A85-33473 Helicopter cooling, air cycle/vapor cycle trade-ofts [SAE PAPER A840942] p 570 A85-33753 An approach to adaptive autopilot synthesis, with stabilization of a single-rotor helicopter used as an example p 584 A85-36573 Investigation of technology needs for avoiding helicopter pilot error related accidents [NASA-CR-3895] p 563 N85-25220 Helicopter user survey: Traffic alert and collision avoidance system (TCAS)
Asservable Religible 1 p 580 A85-33773 An analytical investigation of dynamic coupling in nonlinear, geared rotor systems p 607 N85-27218 Fatigue life analysis of a turboprop reduction gearbox [NASA-TM-87014] p 608 N85-27228 GENERAL AVIATION AIRCRAFT Porsche's new light-aircraft engine p 581 A85-35354 Design parameters for flow energizers of general aviation aircraft p 547 A85-35582 Taming the deadly spin p 584 A85-36148 GLASS FIBER REINFORCED PLASTICS Properties of glass and carbon fiber fabrics used in helicopter rotors	HARNESSES Torso restraint system [AD-D011609] p 564 N85-26684 Improving inflight negative Gz restraint for aircrewmen [AD-A151909] p 565 N85-26688 HARRIER AIRCRAFT Designing a V/STOL fighter - McDonnell's AV-8B Harrier II p 570 A85-33437 Harrier GR5, second-generation jump jet - Easier ride, greater punch p 571 A85-33870 Harrier p 576 N85-26595 YAV-8B Harrier p 576 N85-26605	[NASA-CR-3868] p 556 N85-25202 HELICOPTERS Rotor/body aerodynamic interactions p 544 A85-33473 Helicopter cooling, air cycle/vapor cycle trade-offs [SAE PAPER A840942] p 570 A85-33753 An approach to adaptive autopilot synthesis, with stabilization of a single-rotor helicopter used as an example p 584 A85-36573 Investigation of technology needs for avoiding helicopter pilot error related accidents [NASA-CR-3895] p 563 N85-25220 Helicopter user survey: Traffic alert and collision avoidance system (TCAS) [FAA-PM-85-6] p 567 N85-25236 Calibration loading of a strain-gauged diverless helicopter weapon recovery system
ASME PAPER 84-DET-91 p 580 A85-33773 An analytical investigation of dynamic coupling in nonlinear, geared rotor systems p 607 N85-27218 Fatigue life analysis of a turboprop reduction gearbox [NASA-TM-87014 p 608 N85-27228	HARNESSES Torso restraint system [AD-D011609] p 564 N85-26684 Improving inflight negative Gz restraint for aircrewmen [AD-A151909] p 565 N85-26688 HARRIER AIRCRAFT Designing a V/STOL fighter - McDonnell's AV-8B Harrier II p 570 A85-33437 Harrier GR5, second-generation jump jet - Easier ride, greater punch p 571 A85-33870 Harrier p 576 N85-26595 YAV-8B Harrier p 576 N85-26605 HEAT EXCHANGERS Electroforming of complex parts and heat exchanger	INASA-CR-3868] p 556 N85-25202 HELICOPTERS Rotor/body aerodynamic interactions p 544 A85-33473 Helicopter cooling, air cycle/vapor cycle trade-ofts [SAE PAPER A840942] p 570 A85-33753 An approach to adaptive autopilot synthesis, with stabilization of a single-rotor helicopter used as an example p 584 A85-36573 Investigation of technology needs for avoiding helicopter pilot error related accidents [NASA-CR-3895] p 563 N85-25220 Helicopter user survey: Traffic alert and collision avoidance system (TCAS) [FAA-PM-85-6] p 567 N85-25236 Calibration loading of a strain-gauged diverless helicopter weapon recovery system [AD-A151486] p 575 N85-25253
ASME PAPER 84-DET-91 p 580 A85-33773 An analytical investigation of dynamic coupling in nonlinear, geared rotor systems p 607 N85-27218 Fatigue life analysis of a turboprop reduction gearbox [NASA-TM-87014] p 608 N85-27228 GENERAL AVIATION AIRCRAFT Porsche's new light-aircraft engine p 581 A85-35354 Design parameters for flow energizers of general aviation aircraft p 547 A85-35882 Taming the deadly spin p 584 A85-36148 GLASS FIBER REINFORCED PLASTICS Properties of glass and carbon fiber fabrics used in helicopter rotors [MBB-UD-424-84-OE] p 541 A85-35254 GLIDERS Waveriders p 595 A85-34193 Parachute extraction device for ultralight gliders	HARNESSES Torso restraint system [AD-D011609] p 564 N85-26684 Improving inflight negative Gz restraint for aircrewmen [AD-A151909] p 565 N85-26688 HARRIER AIRCRAFT Designing a V/STOL fighter - McDonnell's AV-8B Harrier II p 570 A85-33437 Harrier GR5, second-generation jump jet - Easier ride, greater punch p 571 A85-33870 Harrier p 576 N85-26695 YAV-8B Harrier p 576 N85-26605 HEAT EXCHANGERS Electroforming of complex parts and heat exchanger systems	[NASA-CR.3868] p 556 N85-25202 HELICOPTERS Rotor/body aerodynamic interactions
ASME PAPER 84-DET-91 p 580 A85-33773 An analytical investigation of dynamic coupling in nonlinear, geared rotor systems p 607 N85-27218 Fatigue life analysis of a turboprop reduction gearbox [NASA-TM-87014] p 608 N85-27228	HARNESSES Torso restraint system [AD-D011609] p 564 N85-26684 Improving inflight negative Gz restraint for aircrewmen [AD-A151909] p 565 N85-26688 HARRIER AIRCRAFT Designing a V/STOL fighter - McDonnell's AV-8B Harrier II p 570 A85-33437 Harrier GR5, second-generation jump jet - Easier ride, greater punch p 571 A85-33870 Harrier p 576 N85-26595 YAV-8B Harrier p 576 N85-26605 HEAT EXCHANGERS Electroforming of complex parts and heat exchanger	[NASA-CR-3868] p 556 N85-25202 HELICOPTERS Rotor/body aerodynamic interactions p 544 A85-33473 Helicopter cooling, air cycle/vapor cycle trade-offs [SAE PAPER A840942] p 570 A85-33753 An approach to adaptive autopilot synthesis, with stabilization of a single-rotor helicopter used as an example p 584 A85-36573 Investigation of technology needs for avoiding helicopter pilot error related accidents [NASA-CR-3895] p 563 N85-25220 Helicopter user survey: Traffic alert and collision avoidance system (TCAS) [FAA-PM-85-6] p 567 N85-25236 Calibration loading of a strain-gauged diverless helicopter weapon recovery system [AD-A151486] p 575 N85-25253 Effects of side-stick controllers on rotorcraft handling qualities for terrain flight
An analytical investigation of dynamic coupling in nonlinear, geared rotor systems p 607 N85-27218 Fatigue life analysis of a turboprop reduction gearbox [NASA-TM-87014] p 608 N85-27228 GENERAL AVIATION AIRCRAFT Porsche's new light-aircraft engine p 581 A85-35354 Design parameters for flow energizers of general aviation aircraft p 547 A85-35582 Taming the deadly spin p 584 A85-36148 GLASS FIBER REINFORCED PLASTICS Properties of glass and carbon fiber fabrics used in helicopter rotors [MBB-UD-424-84-OE] p 541 A85-35254 GLIDERS Waveriders p 595 A85-34193 Parachute extraction device for ultralight gliders [CH-643499-A5] p 559 N85-26663 GLOBAL POSITIONING SYSTEM	HARNESSES Torso restraint system [AD-D011609] p 564 N85-26684 Improving inflight negative Gz restraint for aircrewmen [AD-A151909] p 565 N85-26688 HARRIER AIRCRAFT Designing a V/STOL fighter - McDonnell's AV-8B Harrier II p 570 A85-33437 Harrier GR5, second-generation jump jet - Easier ride, greater punch p 571 A85-33870 Harrier p 576 N85-26595 YAV-8B Harrier p 576 N85-26605 HEAT EXCHANGERS Electroforming of complex parts and heat exchanger systems [MBB-Z-42-85-OE] p 599 A85-35256	INASA-CR-3868] p 556 N85-25202 HELICOPTERS Rotor/body aerodynamic interactions p 544 A85-33473 Helicopter cooling, air cycle/vapor cycle trade-offs [SAE PAPER A840942] p 570 A85-33753 An approach to adaptive autopilot synthesis, with stabilization of a single-rotor helicopter used as an example p 584 A85-36573 Investigation of technology needs for avoiding helicopter pilot error related accidents [NASA-CR-3895] p 563 N85-25220 Helicopter user survey: Traffic alert and collision avoidance system (TCAS) [FAA-PM-85-6] p 567 N85-25236 Calibration loading of a strain-gauged diverless helicopter weapon recovery system [AD-A151486] p 575 N85-25253 Effects of side-stick controllers on rotorcraft handling qualities for terrain flight [NASA-TM-86688] p 585 N85-25267
ASME PAPER 84-DET-91 p 580 A85-33773 An analytical investigation of dynamic coupling in nonlinear, geared rotor systems p 607 N85-27218 Fatigue life analysis of a turboprop reduction gearbox [NASA-TM-87014] p 608 N85-27228 GENERAL AVIATION AIRCRAFT Porsche's new light-aircraft engine p 581 A85-35354 Design parameters for flow energizers of general aviation aircraft p 547 A85-35582 Taming the deadly spin p 584 A85-36148 GLASS FIBER REINFORCED PLASTICS Poperties of glass and carbon fiber fabrics used in helicopter rotors MBB-UD-424-84-OE p 541 A85-35254 GLIDERS Waveriders p 595 A85-34193 Parachute extraction device for ultralight gliders CH-643499-A5 g 559 N85-26663 GLOBAL POSITIONING SYSTEM Widespread civil uses envisioned for satellite navigation	HARNESSES Torso restraint system [AD-D011609] p 564 N85-26684 Improving inflight negative Gz restraint for aircrewmen [AD-A151909] p 565 N85-26688 HARRIER AIRCRAFT Designing a V/STOL fighter · McDonnell's AV-8B Harrier II p 570 A85-33437 Harrier GR5, second-generation jump jet · Easier ride, greater punch p 571 A85-33870 Harrier p 576 N85-26695 YAV-8B Harrier p 576 N85-26605 HEAT EXCHANGERS Electroforming of complex parts and heat exchanger systems [MBB-Z-42-85-OE] p 599 A85-35256 HEAT MEASUREMENT Transient technique for measuring heat transfer coefficients on stator airfoils in a jet engine environment	INASA-CR-3868] p 556 N85-25202 HELICOPTERS Rotor/body aerodynamic interactions
ASME PAPER 84-DET-91 p 580 A85-33773 An analytical investigation of dynamic coupling in nonlinear, geared rotor systems p 607 N85-27218 Fatigue life analysis of a turboprop reduction gearbox [NASA-TM-87014] p 608 N85-27228	HARNESSES Torso restraint system [AD-D011609] p 564 N85-26684 Improving inflight negative Gz restraint for aircrewmen [AD-A151909] p 565 N85-26688 HARRIER AIRCRAFT Designing a V/STOL fighter - McDonnell's AV-8B Harrier II p 570 A85-33437 Harrier GR5, second-generation jump jet - Easier ride, greater punch p 571 A85-33870 Harrier p 576 N85-26595 YAV-8B Harrier p 576 N85-26605 HEAT EXCHANGERS Electroforming of complex parts and heat exchanger systems IMBB-Z-42-85-OE] p 599 A85-35256 HEAT MEASUREMENT Transient technique for measuring heat transfer coefficients on stator airfoils in a jet engine environment [NASA-TM-87005] p 604 N85-25794	[NASA-CR-3868] p 556 N85-25202 HELICOPTERS Rotor/body aerodynamic interactions
ASME PAPER 84-DET-91 p 580 A85-33773 An analytical investigation of dynamic coupling in nonlinear, geared rotor systems p 607 N85-27218 Fatigue life analysis of a turboprop reduction gearbox [NASA-TM-87014] p 608 N85-27228	HARNESSES Torso restraint system [AD-D011609] p 564 N85-26684 Improving inflight negative Gz restraint for aircrewmen [AD-A151909] p 565 N85-26688 HARRIER AIRCRAFT Designing a V/STOL fighter - McDonnell's AV-8B Harrier II p 570 A85-33437 Harrier GR5, second-generation jump jet - Easier ride, greater punch p 571 N85-26595 YAV-8B Harrier p 576 N85-26605 HEAT EXCHANGERS Electroforming of complex parts and heat exchanger systems [MBB-Z-42-85-OE] p 599 A85-35256 HEAT MEASUREMENT Transient technique for measuring heat transfer coefficients on stator airfoils in a jet engine environment [NASA-TM-87005] p 604 N85-25794 HEAT RESISTANT ALLOYS	[NASA-CR-3868] p 556 N85-25202 HELICOPTERS Rotor/body aerodynamic interactions
An analytical investigation of dynamic coupling in nonlinear, geared rotor systems p 607 N85-27218 Fatigue life analysis of a turboprop reduction gearbox [NASA-TM-87014] p 608 N85-27228 GENERAL AVIATION AIRCRAFT Porsche's new light-aircraft engine p 581 A85-35354 Design parameters for flow energizers of general aviation aircraft p 547 A85-35582 Taming the deadly spin p 584 A85-36148 GLASS FIBER REINFORCED PLASTICS Properties of glass and carbon fiber fabrics used in helicopter rotors [MBB-UD-424-84-OE] p 541 A85-35254 GLIDERS Waveriders p 595 A85-34193 Parachute extraction device for ultralight gliders [CH-643499-A5] p 559 N85-26663 GLOBAL POSITIONING SYSTEM Widespread civil uses envisioned for satellite navigation system p 566 A85-34217 GOVERNMENT PROCUREMENT V-22 Osprey development contract tests new	HARNESSES Torso restraint system [AD-D011609] p 564 N85-26684 Improving inflight negative Gz restraint for aircrewmen [AD-A151909] p 565 N85-26688 HARRIER AIRCRAFT Designing a V/STOL fighter · McDonnell's AV-8B Harrier II p 570 A85-33437 Harrier GR5, second-generation jump jet · Easier ride, greater punch p 571 A85-33870 Harrier p 576 N85-26695 YAV-8B Harrier p 576 N85-26605 HEAT EXCHANGERS Electroforming of complex parts and heat exchanger systems [MBB-Z-42-85-OE] p 599 A85-35256 HEAT MEASUREMENT Transient technique for measuring heat transfer coefficients on stator airfoils in a jet engine environment [NASA-TM-87005] p 604 N85-25794 HEAT RESISTANT ALLOYS Performance assessment of exothermic compounds for	[NASA-CR-3868] p 556 N85-25202 HELICOPTERS Rotor/body aerodynamic interactions
ASME PAPER 84-DET-91 p 580 A85-33773 An analytical investigation of dynamic coupling in nonlinear, geared rotor systems p 607 N85-27218 Fatigue life analysis of a turboprop reduction gearbox [NASA-TM-87014] p 608 N85-27228	HARNESSES Torso restraint system [AD-D011609] p 564 N85-26684 Improving inflight negative Gz restraint for aircrewmen [AD-A151909] p 565 N85-26688 HARRIER AIRCRAFT Designing a V/STOL fighter - McDonnell's AV-8B Harrier II p 570 A85-33437 Harrier GR5, second-generation jump jet - Easier ride, greater punch p 571 A85-33870 Harrier p 576 N85-26595 YAV-8B Harrier p 576 N85-26605 HEAT EXCHANGERS Electroforming of complex parts and heat exchanger systems IMBB-Z-42-85-OE] p 599 A85-35256 HEAT MEASUREMENT Transient technique for measuring heat transfer coefficients on stator airfoils in a jet engine environment [NASA-TM-87005] p 604 N85-25794 HEAT RESISTANT ALLOYS Performance assessment of exothermic compounds for directional solidification p 596 A85-34201	INASA-CR-3868] p 556 N85-25202 HELICOPTERS Rotor/body aerodynamic interactions p 544 A85-33473 Helicopter cooling, air cycle/vapor cycle trade-ofts [SAE PAPER A840942] p 570 A85-33753 An approach to adaptive autopilot synthesis, with stabilization of a single-rotor helicopter used as an example p 584 A85-36573 Investigation of technology needs for avoiding helicopter pilot error related accidents [NASA-CR-3895] p 563 N85-25220 Helicopter user survey: Traffic alert and collision avoidance system (TCAS) [FAA-PM-85-6] p 567 N85-25236 Calibration loading of a strain-gauged diverless helicopter weapon recovery system [AD-A151486] p 575 N85-25253 Effects of side-stick controllers on rotorcraft handling qualities for terrain flight [NASA-TM-86688] p 585 N85-25267 Rotorcraft digital advanced avionics system (Rodaas) p 576 N85-26608 The use of a self-compensated magnetometer in an economical navigation system for the helicopter
ASME PAPER 84-DET-91 p 580 A85-33773 An analytical investigation of dynamic coupling in nonlinear, geared rotor systems p 607 N85-27218 Fatigue life analysis of a turboprop reduction gearbox [NASA-TM-87014] p 608 N85-27228	HARNESSES Torso restraint system [AD-D011609] p 564 N85-26684 Improving inflight negative Gz restraint for aircrewmen [AD-A151909] p 565 N85-26688 HARRIER AIRCRAFT Designing a V/STOL fighter · McDonnell's AV-8B Harrier II p 570 A85-33437 Harrier GR5, second-generation jump jet · Easier ride, greater punch p 571 A85-33870 Harrier p 576 N85-26695 YAV-8B Harrier p 576 N85-26605 HEAT EXCHANGERS Electroforming of complex parts and heat exchanger systems [MBB-Z-42-85-OE] p 599 A85-35256 HEAT MEASUREMENT Transient technique for measuring heat transfer coefficients on stator airfoils in a jet engine environment [NASA-TM-87005] p 604 N85-25794 HEAT RESISTANT ALLOYS Performance assessment of exothermic compounds for	INASA-CR-3868 p 556 N85-25202 HELICOPTERS Rotor/body aerodynamic interactions p 544 A85-33473 Helicopter cooling, air cycle/vapor cycle trade-ofts SAE PAPER A840942 p 570 A85-33753 An approach to adaptive autopilot synthesis, with stabilization of a single-rotor helicopter used as an example p 584 A85-36573 Investigation of technology needs for avoiding helicopter pilot error related accidents NASA-CR-3895 p 563 N85-25220 Helicopter user survey: Traffic alert and collision avoidance system (TCAS) FAA-PM-85-6 p 567 N85-25236 Calibration loading of a strain-gauged diverless helicopter weapon recovery system AD-A151486 p 575 N85-25253 Effects of side-stick controllers on rotorcraft handling qualities for terrain flight NASA-TM-86688 p 585-25267 Rotorcraft digital advanced avionics system (Rodaas) p 576 N85-26608 The use of a self-compensated magnetometer in an economical navigation system for the helicopter p 568 N85-26650
ASME PAPER 84-DET-91 p 580 A85-33773 An analytical investigation of dynamic coupling in nonlinear, geared rotor systems p 607 N85-27218 Fatigue life analysis of a turboprop reduction gearbox [NASA-TM-87014] p 608 N85-27228	HARNESSES Torso restraint system [AD-D011609] p 564 N85-26684 Improving inflight negative Gz restraint for aircrewmen [AD-A151909] p 565 N85-26688 HARRIER AIRCRAFT Designing a V/STOL fighter - McDonnell's AV-8B Harrier II p 570 A85-33437 Harrier GR5, second-generation jump jet - Easier ride, greater punch p 571 A85-33870 Harrier p 576 N85-26595 YAV-8B Harrier p 576 N85-26605 HEAT EXCHANGERS Electroforming of complex parts and heat exchanger systems IMBB-Z-42-85-OE p 599 A85-35256 HEAT MEASUREMENT Transient technique for measuring heat transfer coefficients on stator airfoils in a jet engine environment [NASA-TM-87005] p 604 N85-25794 HEAT RESISTANT ALLOYS Performance assessment of exothermic compounds for directional solidification p 596 A85-34201 Coating composition and the formation of protective oxide layers at high temperatures p 596 A85-36234 On thermomechanical testing in support of constitutive	INASA-CR-3868] p 556 N85-25202 HELICOPTERS Rotor/body aerodynamic interactions
A sme PAPER 84-DET-91] p 580 A85-33773 An analytical investigation of dynamic coupling in nonlinear, geared rotor systems p 607 N85-27218 Fatigue life analysis of a turboprop reduction gearbox [NASA-TM-87014] p 608 N85-27228 GENERAL AVIATION AIRCRAFT Porsche's new light-aircraft engine	HARNESSES Torso restraint system [AD-D011609] p 564 N85-26684 Improving inflight negative Gz restraint for aircrewmen [AD-A151909] p 565 N85-26688 HARRIER AIRCRAFT Designing a V/STOL fighter - McDonnell's AV-8B Harrier II p 570 A85-33437 Harrier GR5, second-generation jump jet - Easier ride, greater punch p 571 A85-33870 Harrier p 576 N85-26595 YAV-8B Harrier p 576 N85-26605 HEAT EXCHANGERS Electroforming of complex parts and heat exchanger systems [MBB-Z-42-85-OE] p 599 A85-35256 HEAT MEASUREMENT Transient technique for measuring heat transfer coefficients on stator airfoils in a jet engine environment [NASA-TM-87005] p 604 N85-25794 HEAT RESISTANT ALLOYS Performance assessment of exothermic compounds for directional solidification p 596 A85-34201 Coating composition and the formation of protective oxide layers at high temperatures p 596 A85-36234 On thermomechanical testing in support of constitutive equation development for high temperature alloys	[NASA-CR-3868] p 556 N85-25202 HELICOPTERS Rotor/body aerodynamic interactions
A sme PAPER 84-DET-91] p 580 A85-33773 An analytical investigation of dynamic coupling in nonlinear, geared rotor systems p 607 N85-27218 Fatigue life analysis of a turboprop reduction gearbox [NASA-TM-87014] p 608 N85-27228 GENERAL AVIATION AIRCRAFT Porsche's new light-aircraft engine p 581 A85-35354 Design parameters for flow energizers of general aviation aircraft p 547 A85-35582 Taming the deadly spin p 584 A85-36148 GLASS FIBER REINFORCED PLASTICS Properties of glass and carbon fiber fabrics used in helicopter rotors [MBB-UD-424-84-OE] p 541 A85-35254 GLIDERS Waveriders p 595 A85-34193 Parachute extraction device for ultralight gliders [CH-643499-A5] p 559 N85-26663 GLOBAL POSITIONING SYSTEM Widespread civil uses envisioned for satellite navigation system p 566 A85-34217 GOVERNMENT PROCUREMENT V-22 Osprey development contract tests new procurement policy p 541 A85-36421 GOVERNMENT/INDUSTRY RELATIONS USAF negotiating contracts for F100, F110 improvements p 581 A85-36421	HARNESSES Torso restraint system [AD-D011609] p 564 N85-26684 Improving inflight negative Gz restraint for aircrewmen [AD-A151909] p 565 N85-26688 HARRIER AIRCRAFT Designing a V/STOL fighter - McDonnell's AV-8B Harrier II p 570 A85-33370 Harrier GR5, second-generation jump jet - Easier ride, greater punch p 571 A85-33370 Harrier p 576 N85-26695 YAV-8B Harrier p 576 N85-26695 YAV-8B Harrier p 576 N85-26605 HEAT EXCHANGERS Electroforming of complex parts and heat exchanger systems [MBB-Z-42-85-OE] p 599 A85-35256 HEAT MEASUREMENT Transient technique for measuring heat transfer coefficients on stator airfoils in a jet engine environment [NASA-TM-87005] p 604 N85-25794 HEAT RESISTANT ALLOYS Performance assessment of exothermic compounds for directional solidification p 596 A85-36234 On thermomechanical testing in support of constitutive equation development for high temperature alloys [NASA-CR-174879] p 605 N85-25894	INASA-CR-3868 p 556 N85-25202 HELICOPTERS Rotor/body aerodynamic interactions p 544 A85-33473 Helicopter cooling, air cycle/vapor cycle trade-offs SAE PAPER A840942 p 570 A85-33753 An approach to adaptive autopilot synthesis, with stabilization of a single-rotor helicopter used as an example p 584 A85-36573 Investigation of technology needs for avoiding helicopter pilot error related accidents NASA-CR-3895 p 563 N85-25220 Helicopter user survey: Traffic alert and collision avoidance system (TCAS) p 567 N85-25236 Calibration loading of a strain-gauged diverless helicopter weapon recovery system AD-A151486 p 575 N85-25253 Effects of side-stick controllers on rotorcraft handling qualities for terrain flight NASA-TM-86688 p 585 N85-25267 Rotorcraft digital advanced avionics system (Rodaas) p 576 N85-26608 The use of a self-compensated magnetometer in an economical navigation system for the helicopter p 568 N85-26650 Finite-difference computations of rotor loads NASA-TM-86682 p 577 N85-26698 Rotor blade flap-lag stability and response in forward flight in turbulent flows p 577 N85-26698 Determination of quantitative relationships between
ASME PAPER 84-DET-91 p 580 A85-33773 An analytical investigation of dynamic coupling in nonlinear, geared rotor systems p 607 N85-27218 Fatigue life analysis of a turboprop reduction gearbox [NASA-TM-87014] p 608 N85-27228 GENERAL AVIATION AIRCRAFT Porsche's new light-aircraft engine p 581 A85-35354 Design parameters for flow energizers of general aviation aircraft p 547 A85-35582 Taming the deadly spin p 584 A85-36148 GLASS FIBER REINFORCED PLASTICS Poperties of glass and carbon fiber fabrics used in helicopter rotors MBB-UD-424-84-OE p 541 A85-35254 GLIDERS Waveriders p 595 A85-34193 Parachute extraction device for ultralight gliders [CH-643499-A5] p 559 N85-26663 GLOBAL POSITIONING SYSTEM Widespread civil uses envisioned for satellite navigation system p 566 A85-34217 GOVERNMENT PROCUREMENT V-22 Osprey development contract tests new procurement policy p 581 A85-35448 V-22 Osprey development contract tests new procurements p 581 A85-35448 V-22 Osprey development contract tests new procurements p 581 A85-35448 V-22 Osprey development contract tests new procurement policy p 581 A85-35448 V-22 Osprey development contract tests new procurement policy p 581 A85-35448 V-22 Osprey development contract tests new procurement policy p 581 A85-35448 V-22 Osprey development contract tests new procurement policy p 581 A85-35448 V-22 Osprey development contract tests new procurement policy p 581 A85-35441 A85-36421 GRAPHITE	HARNESSES Torso restraint system [AD-D011609] p 564 N85-26684 Improving inflight negative Gz restraint for aircrewmen [AD-A151909] p 565 N85-26688 HARRIER AIRCRAFT Designing a V/STOL fighter - McDonnell's AV-8B Harrier II p 570 A85-33437 Harrier GR5, second-generation jump jet - Easier ride, greater punch p 571 A85-33870 Harrier p 576 N85-26595 YAV-8B Harrier p 576 N85-26605 HEAT EXCHANGERS Electroforming of complex parts and heat exchanger systems [MBB-Z-42-85-OE] p 599 A85-35256 HEAT MEASUREMENT Transient technique for measuring heat transfer coefficients on stator airfoils in a jet engine environment [NASA-TM-87005] p 604 N85-25794 HEAT RESISTANT ALLOYS Performance assessment of exothermic compounds for directional solidification p 596 A85-34201 Coating composition and the formation of protective oxide layers at high temperatures p 596 A85-36234 On thermomechanical testing in support of constitutive equation development for high temperature alloys [NASA-CR-174879] p 605 N85-25894 Crack closure characteristics considering center cracked	INASA-CR-3868 p 556 N85-25202 HELICOPTERS Rotor/body aerodynamic interactions p 544 A85-33473 Helicopter cooling, air cycle/vapor cycle trade-offs SAE PAPER A840942 p 570 A85-33753 An approach to adaptive autopilot synthesis, with stabilization of a single-rotor helicopter used as an example p 584 A85-36573 Investigation of technology needs for avoiding helicopter pilot error related accidents NASA-CR-3895 p 563 N85-25220 Helicopter user survey: Traffic alert and collision avoidance system (TCAS) FAA-PM-85-6 p 567 N85-25236 Calibration loading of a strain-gauged diverless helicopter weapon recovery system AD-A151486 p 575 N85-25253 Effects of side-stick controllers on rotorcraft handling qualities for terrain flight NASA-TM-86688 p 585 N85-25267 Rotorcraft digital advanced avionics system (Rodaas) p 576 N85-26608 The use of a self-compensated magnetometer in an economical navigation system for the helicopter p 568 N85-26650 Finite-difference computations of rotor loads NASA-TM-86682 p 560 N85-26669 Rotor blade flap-lag stability and response in forward flight in turbulent flows p 577 N85-26698 Determination of quantitative relationships between selected critical helicopter design parameters
ASME PAPER 84-DET-91 p 580 A85-33773 An analytical investigation of dynamic coupling in nonlinear, geared rotor systems p 607 N85-27218 Fatigue life analysis of a turboprop reduction gearbox [NASA-TM-87014] p 608 N85-27228 GENERAL AVIATION AIRCRAFT Porsche's new light-aircraft engine p 581 A85-35354 Design parameters for flow energizers of general aviation aircraft p 547 A85-35582 Taming the deadly spin p 584 A85-35182 Taming the deadly spin p 584 A85-36148 GLASS FIBER REINFORCED PLASTICS Properties of glass and carbon fiber fabrics used in helicopter rotors [MBB-UD-424-84-OE] p 541 A85-35254 GLIDERS Waveriders p 595 A85-34193 Parachute extraction device for ultralight gliders [CH-643499-A5] p 559 N85-26663 GLOBAL POSITIONING SYSTEM Widespread civil uses envisioned for satellite navigation system p 566 A85-34217 GOVERNMENT PROCUREMENT V-22 Osprey development contract tests new procurement policy p 541 A85-36421 GOVERNMENT/INDUSTRY RELATIONS USAF negotiating contracts for F100, F110 improvements p 581 A85-364421 GRAPHITE NASA/aircraft industry standard specification for	HARNESSES Torso restraint system [AD-D011609] p 564 N85-26684 Improving inflight negative Gz restraint for aircrewmen [AD-A151909] p 565 N85-26688 HARRIER AIRCRAFT Designing a V/STOL fighter - McDonnell's AV-8B Harrier II p 570 A85-33437 Harrier GR5, second-generation jump jet - Easier ride, greater punch p 571 A85-33870 Harrier p 576 N85-26595 YAV-8B Harrier p 576 N85-26605 HEAT EXCHANGERS Electroforming of complex parts and heat exchanger systems [MBB-Z-42-85-OE] p 599 A85-35256 HEAT MEASUREMENT Transient technique for measuring heat transfer coefficients on stator airfolis in a jet engine environment [NASA-TM-87005] p 604 N85-25794 HEAT RESISTANT ALLOYS Performance assessment of exothermic compounds for directional solidification p 596 A85-34201 Coating composition and the formation of protective oxide layers at high temperatures p 596 A85-36234 On thermomechanical testing in support of constitutive equation development for high temperature alloys [NASA-CR-174879] p 605 N85-25894 Crack closure characteristics considering center cracked and compact tension specimens	[NASA-CR-3868] p 556 N85-25202 HELICOPTERS Rotor/body aerodynamic interactions
A analytical investigation of dynamic coupling in nonlinear, geared rotor systems p 607 N85-27218 Fatigue life analysis of a turboprop reduction gearbox [NASA-TM-87014] Porsche's new light-aircraft engine p 581 A85-35354 Design parameters for flow energizers of general aviation aircraft p 547 A85-35582 Taming the deadly spin p 584 A85-36148 GLASS FIBER REINFORCED PLASTICS Properties of glass and carbon fiber fabrics used in helicopter rotors [MBB-UD-424-84-OE] p 541 A85-35254 GLIDERS Waveriders Waveriders Parachute extraction device for ultralight gliders [CH-643499-A5] p 559 N85-26663 GLOBAL POSITIONING SYSTEM Widespread civil uses envisioned for satellite navigation system p 566 A85-34217 GOVERNMENT PROCUREMENT V-22 Osprey development contract tests new procurement policy p 541 A85-36421 GOVERNMENT/INDUSTRY RELATIONS USAF negotiating contracts for F100, F110 improvements v p 541 A85-36421 GRAPHITE NASA/aircraft industry standard specification for graphite fiber toughened thermoset resin composite	HARNESSES Torso restraint system [AD-D011609] p 564 N85-26684 Improving inflight negative Gz restraint for aircrewmen [AD-A151909] p 565 N85-26688 HARRIER AIRCRAFT Designing a V/STOL fighter - McDonnell's AV-8B Harrier II p 570 A85-33437 Harrier GR5, second-generation jump jet - Easier ride, greater punch p 571 A85-33870 Harrier p 576 N85-26695 YAV-8B Harrier p 576 N85-26695 YAV-8B Harrier p 576 N85-26695 HEAT EXCHANGERS Electroforming of complex parts and heat exchanger systems [MBB-Z-42-85-OE] p 599 A85-35256 HEAT MEASUREMENT Transient technique for measuring heat transfer coefficients on stator airfoils in a jet engine environment [NASA-TM-87005] p 604 N85-25794 HEAT RESISTANT ALLOYS Performance assessment of exothermic compounds for directional solidification p 596 A85-34201 Coating composition and the formation of protective oxide layers at high temperatures p 596 A85-36234 On thermomechanical testing in support of constitutive equation development for high temperature alloys [NASA-CR-174879] p 605 N85-25894 Crack closure characteristics considering center cracked and compact tension specimens [AD-A151702] p 605 N85-25907	INASA-CR-3868 p 556 N85-25202 HELICOPTERS Rotor/body aerodynamic interactions p 544 A85-33473 Helicopter cooling, air cycle/vapor cycle trade-offs SAE PAPER A840942 p 570 A85-33753 An approach to adaptive autopilot synthesis, with stabilization of a single-rotor helicopter used as an example p 584 A85-36573 Investigation of technology needs for avoiding helicopter pilot error related accidents NASA-CR-3895 p 563 N85-25220 Helicopter user survey: Traffic alert and collision avoidance system (TCAS) p 567 N85-25236 Calibration loading of a strain-gauged diverless helicopter weapon recovery system AD-A151486 p 575 N85-25253 Effects of side-stick controllers on rotorcraft handling qualities for terrain flight NASA-TM-86688 p 585 N85-25267 Rotorcraft digital advanced avionics system (Rodaas) p 576 N85-26608 The use of a self-compensated magnetometer in an economical navigation system for the helicopter p 568 N85-26660 Finite-difference computations of rotor loads NASA-TM-86682 p 560 N85-26669 Rotor blade flap-lag stability and response in forward flight in turbulent flows p 577 N85-26698 Determination of quantitative relationships between selected critical helicopter design parameters [AD-A152034 p 577 N85-26700 Development and flight test of a helicopter, X-band,
ASME PAPER 84-DET-91 p 580 A85-33773 An analytical investigation of dynamic coupling in nonlinear, geared rotor systems p 607 N85-27218 Fatigue life analysis of a turboprop reduction gearbox [NASA-TM-87014] p 608 N85-27228 GENERAL AVIATION AIRCRAFT Porsche's new light-aircraft engine p 581 A85-35354 Design parameters for flow energizers of general aviation aircraft p 547 A85-35582 Taming the deadly spin p 584 A85-36148 GLASS FIBER REINFORCED PLASTICS Poperties of glass and carbon fiber fabrics used in helicopter rotors MBB-UD-424-84-OE p 541 A85-35254 GLIDERS P 595 A85-34193 P 584 A85-34193 P 585 A85-34193 P 586 A85-34193 P 586 A85-34193 P 586 A85-34193 P 586 A85-34217 GUERNMENT PROCUREMENT V-22 Osprey development contract tests new procurement policy p 541 A85-36421 GOVERNMENT/INDUSTRY RELATIONS USAF negotiating contracts for F100, F110 improvements policy p 541 A85-35448 V-22 Osprey development contract tests new procurement policy p 541 A85-36421 GRAPHITE NASA/aircraft industry standard specification for graphite fiber toughened thermoset resin composite material	HARNESSES Torso restraint system [AD-D011609] p 564 N85-26684 Improving inflight negative Gz restraint for aircrewmen [AD-A151909] p 565 N85-26688 HARRIER AIRCRAFT Designing a V/STOL fighter - McDonnell's AV-8B Harrier II p 570 A85-33437 Harrier GR5, second-generation jump jet - Easier ride, greater punch p 571 A85-33870 Harrier p 576 N85-26595 YAV-8B Harrier p 576 N85-26605 HEAT EXCHANGERS Electroforming of complex parts and heat exchanger systems [MBB-Z-42-85-OE] p 599 A85-35256 HEAT MEASUREMENT Transient technique for measuring heat transfer coefficients on stator airfolis in a jet engine environment [NASA-TM-87005] p 604 N85-25794 HEAT RESISTANT ALLOYS Performance assessment of exothermic compounds for directional solidification p 596 A85-34201 Coating composition and the formation of protective oxide layers at high temperatures p 596 A85-36234 On thermomechanical testing in support of constitutive equation development for high temperature alloys [NASA-CR-174879] p 605 N85-25894 Crack closure characteristics considering center cracked and compact tension specimens	INASA-CR-3868] p 556 N85-25202 HELICOPTERS Rotor/body aerodynamic interactions p 544 A85-33473 Helicopter cooling, air cycle/vapor cycle trade-offs SAE PAPER A840942] p 570 A85-33753 An approach to adaptive autopilot synthesis, with stabilization of a single-rotor helicopter used as an example p 584 A85-36573 Investigation of technology needs for avoiding helicopter pilot error related accidents [NASA-CR-3895] p 563 N85-25220 Helicopter user survey: Traffic alert and collision avoidance system (TCAS) [FAA-PM-85-6] p 567 N85-25236 Calibration loading of a strain-gauged diverless helicopter weapon recovery system [AD-A151486] p 575 N85-25253 Effects of side-stick controllers on rotorcraft handling qualities for terrain flight [NASA-TM-86688] p 585 N85-25267 Rotorcraft digital advanced avionics system (Rodaas) p 576 N85-26608 The use of a self-compensated magnetometer in an economical navigation system for the helicopter p 568 N85-26650 Finite-difference computations of rotor loads [NASA-TM-86682] p 560 N85-26669 Rotor blade flap-lag stability and response in forward flight in turbulent flows p 577 N85-26698 Determination of quantitative relationships between selected critical helicopter design parameters [AD-A152034] p 577 N85-26700 Development and flight test of a helicopter, X-band, portable precision landing system concept
A sanalytical investigation of dynamic coupling in nonlinear, geared rotor systems p 607 N85-27218 Fatigue life analysis of a turboprop reduction gearbox [NASA-TM-87014] p 608 N85-27228 GENERAL AVIATION AIRCRAFT Porsche's new light-aircraft engine p 581 A85-35354 Design parameters for flow energizers of general aviation aircraft p 547 A85-35582 Taming the deadly spin p 584 A85-36148 GLASS FIBER REINFORCED PLASTICS Properties of glass and carbon fiber fabrics used in helicopter rotors [MBB-UD-424-84-OE] p 541 A85-35254 GLIDERS Waveriders p 595 A85-34193 Parachute extraction device for ultralight gliders [CH-643499-A5] p 559 N85-26663 GLOBAL POSITIONING SYSTEM Widespread civil uses envisioned for satellite navigation system p 566 A85-34217 GOVERNMENT PROCUREMENT V-22 Osprey development contract tests new procurement policy p 541 A85-36421 GOVERNMENT/INDUSTRY RELATIONS USAF negotiating contracts for F100, F110 improvements p 581 A85-36421 GRAPHITE NASA/aircraft industry standard specification for graphite fiber toughened thermoset resin composite material [NASA-RP-1142] p 597 N85-26923	HARNESSES Torso restraint system [AD-D011609] p 564 N85-26684 Improving inflight negative Gz restraint for aircrewmen [AD-A151909] p 565 N85-26688 HARRIER AIRCRAFT Designing a V/STOL fighter - McDonnell's AV-8B Harrier II p 570 A85-33437 Harrier GR5, second-generation jump jet - Easier ride, greater punch p 571 A85-33870 Harrier p 576 N85-26695 YAV-8B Harrier p 576 N85-26695 YAV-8B Harrier p 576 N85-26695 HEAT EXCHANGERS Electroforming of complex parts and heat exchanger systems [MBB-Z-42-85-OE] p 599 A85-35256 HEAT MEASUREMENT Transient technique for measuring heat transfer coefficients on stator airfoils in a jet engine environment [NASA-TM-87005] p 604 N85-25794 HEAT RESISTANT ALLOYS Performance assessment of exothermic compounds for directional solidification p 596 A85-34201 Coating composition and the formation of protective oxide layers at high temperatures p 596 A85-36234 On thermomechanical testing in support of constitutive equation development for high temperature alloys [NASA-CR-174879] p 605 N85-25894 Crack closure characteristics considering center cracked and compact tension specimens [AD-A151702] p 605 N85-25907 HEAT TRANSFER Experimental investigation of heat transfer to bluff cylinders and cones in hypersonic rarefieled gas flow	INASA-CR-3868] p 556 N85-25202 HELICOPTERS Rotor/body aerodynamic interactions
An analytical investigation of dynamic coupling in nonlinear, geared rotor systems p 607 N85-27218 Fatigue life analysis of a turboprop reduction gearbox [NASA-TM-87014] p 608 N85-27228 GENERAL AVIATION AIRCRAFT Porsche's new light-aircraft engine p 581 A85-35354 Design parameters for flow energizers of general aviation aircraft p 547 A85-35582 Taming the deadly spin p 584 A85-36148 GLASS FIBER REINFORCED PLASTICS Properties of glass and carbon fiber fabrics used in helicopter rotors [MBB-UD-424-84-OE] p 541 A85-35254 GLIDERS Waveriders p 595 A85-34193 Parachute extraction device for ultralight gliders [CH-643499-A5] p 559 N85-26663 GLOBAL POSITIONING SYSTEM Widespread civil uses envisioned for satellite navigation system p 566 A85-34217 GOVERNMENT PROCUREMENT V-22 Osprey development contract tests new procurement policy p 541 A85-36421 GOVERNMENT/INDUSTRY RELATIONS USAF negotiating contracts for F100, F110 improvements p 541 A85-36421 GRAPHITE NASA/aircraft industry standard specification for graphite fiber toughened thermoset resin composite material [NASA-RP-1142] p 597 N85-26923 GRAPHITE-EPOXY COMPOSITES	HARNESSES Torso restraint system [AD-D011609] p 564 N85-26684 Improving inflight negative Gz restraint for aircrewmen [AD-A151909] p 565 N85-26688 HARRIER AIRCRAFT Designing a V/STOL fighter - McDonnell's AV-8B Harrier II p 570 A85-33437 Harrier GR5, second-generation jump jet - Easier ride, greater punch p 571 A85-26595 YAV-8B Harrier p 576 N85-26595 YAV-8B Harrier p 576 N85-26605 HEAT EXCHANGERS Electroforming of complex parts and heat exchanger systems [MBB-Z-42-85-OE] p 599 A85-35256 HEAT MEASUREMENT Transient technique for measuring heat transfer coefficients on stator airfolis in a jet engine environment [NASA-TM-87005] p 604 N85-25794 HEAT RESISTANT ALLOYS Performance assessment of exothermic compounds for directional solidification p 596 A85-34201 Coating composition and the formation of protective oxide layers at high temperatures p 596 A85-36234 On thermomechanical testing in support of constitutive equation development for high temperature alloys [NASA-CR-174879] p 605 N85-25894 Crack closure characteristics considering center cracked and compact tension specimens [AD-A151702] p 605 N85-25907 HEAT TRANSFER Experimental investigation of heat transfer to bluff cylinders and cones in hypersonic rarefied gas flow p 548 A85-35747	INASA-CR-3868] p 556 N85-25202 HELICOPTERS Rotor/body aerodynamic interactions p 544 A85-33473 Helicopter cooling, air cycle/vapor cycle trade-offs SAE PAPER A840942] p 570 A85-33753 An approach to adaptive autopilot synthesis, with stabilization of a single-rotor helicopter used as an example p 584 A85-36573 Investigation of technology needs for avoiding helicopter pilot error related accidents [NASA-CR-3895] p 563 N85-25220 Helicopter user survey: Traffic alert and collision avoidance system (TCAS) [FAA-PM-85-6] p 567 N85-25236 Calibration loading of a strain-gauged diverless helicopter weapon recovery system [AD-A151486] p 575 N85-25253 Effects of side-stick controllers on rotorcraft handling qualities for terrain flight [NASA-TM-86688] p 585 N85-25267 Rotorcraft digital advanced avionics system (Rodaas) p 576 N85-26608 The use of a self-compensated magnetometer in an economical navigation system for the helicopter p 568 N85-26650 Finite-difference computations of rotor loads [NASA-TM-86682] p 560 N85-26669 Rotor blade flap-lag stability and response in forward flight in turbulent flows p 577 N85-26698 Determination of quantitative relationships between selected critical helicopter design parameters [AD-A152034] p 577 N85-26700 Development and flight test of a helicopter, X-band, portable precision landing system concept
A sanalytical investigation of dynamic coupling in nonlinear, geared rotor systems p 607 N85-27218 Fatigue life analysis of a turboprop reduction gearbox [NASA-TM-87014] p 608 N85-27228 GENERAL AVIATION AIRCRAFT Porsche's new light-aircraft engine p 581 A85-35354 Design parameters for flow energizers of general aviation aircraft p 547 A85-35582 Taming the deadly spin p 584 A85-36148 GLASS FIBER REINFORCED PLASTICS Properties of glass and carbon fiber fabrics used in helicopter rotors [MBB-UD-424-84-OE] p 541 A85-35254 GLIDERS Waveriders p 595 A85-34193 Parachute extraction device for ultralight gliders [CH-643499-A5] p 559 N85-26663 GLOBAL POSITIONING SYSTEM Widespread civil uses envisioned for satellite navigation system p 566 A85-34217 GOVERNMENT PROCUREMENT V-22 Osprey development contract tests new procurement policy p 541 A85-36421 GOVERNMENT/INDUSTRY RELATIONS USAF negotiating contracts for F100, F110 improvements p 581 A85-36421 GRAPHITE NASA/aircraft industry standard specification for graphite fiber toughened thermoset resin composite material [NASA-RP-1142] p 597 N85-26923	HARNESSES Torso restraint system [AD-D011609] p 564 N85-26684 Improving inflight negative Gz restraint for aircrewmen [AD-A151909] p 565 N85-26688 HARRIER AIRCRAFT Designing a V/STOL fighter - McDonnell's AV-8B Harrier [II p 570 A85-33437 Harrier GR5, second-generation jump jet - Easier ride, greater punch p 571 A85-33870 Harrier p 576 N85-26595 YAV-8B Harrier p 576 N85-26595 YAV-8B Harrier p 576 N85-26605 HEAT EXCHANGERS Electroforming of complex parts and heat exchanger systems [MBB-2-42-85-OE] p 599 A85-35256 HEAT MEASUREMENT Transient technique for measuring heat transfer coefficients on stator airfolls in a jet engine environment [NASA-TM-87005] p 604 N85-25794 HEAT RESISTANT ALLOYS Performance assessment of exothermic compounds for directional solidification p 596 A85-34201 Coating composition and the formation of protective oxide layers at high temperatures p 596 A85-34201 On thermomechanical testing in support of constitutive equation development for high temperature alloys [NASA-CR-174879] p 605 N85-25994 Grack closure characteristics considering center cracked and compact tension specimens [AD-A151702] p 605 N85-25907 HEAT TRANSFER Experimental investigation of heat transfer to bluff cylinders and cones in hypersonic rarefied gas flow p 548 A85-35747 A method for the prediction of Coriolis induced	INASA-CR-3868 p 556 N85-25202 HELICOPTERS Rotor/body aerodynamic interactions p 544 A85-33473 Helicopter cooling, air cycle/vapor cycle trade-offs [SAE PAPER A840942 p 570 A85-33753 An approach to adaptive autopilot synthesis, with stabilization of a single-rotor helicopter used as an example p 584 A85-36573 Investigation of technology needs for avoiding helicopter pilot error related accidents NASA-CR-3895 p 563 N85-25220 Helicopter user survey: Traffic alert and collision avoidance system (TCAS) p 567 N85-25236 Calibration loading of a strain-gauged diverless helicopter weapon recovery system AD-A151486 p 575 N85-25253 Effects of side-stick controllers on rotorcraft handling qualities for terrain flight NASA-TM-86688 p 585 N85-25267 Rotorcraft digital advanced avionics system (Rodaas) p 576 N85-26608 The use of a self-compensated magnetometer in an economical navigation system for the helicopter p 568 N85-26669 Rotor blade flap-lag stability and response in forward flight in turbulent flows p 577 N85-26698 Determination of quantitative relationships between selected critical helicopter design parameters AD-A152034 p 577 N85-26700 Development and flight test of a helicopter, X-band, portable precision landing system concept NASA-TM-86710 p 586 N85-26721 The evaluation of ACS for helicopters: Conceptual
An analytical investigation of dynamic coupling in nonlinear, geared rotor systems p 607 N85-27218 Fatigue life analysis of a turboprop reduction gearbox [NASA-TM-87014] p 608 N85-27228 GENERAL AVIATION AIRCRAFT Porsche's new light-aircraft engine p 581 A85-35354 Design parameters for flow energizers of general aviation aircraft p 547 A85-35582 Taming the deadly spin p 584 A85-36148 GLASS FIBER REINFORCED PLASTICS Properties of glass and carbon fiber fabrics used in helicopter rotors [MBB-UD-424-84-OE] p 541 A85-35254 GLIDERS Waveriders p 595 A85-34193 Parachute extraction device for ultralight gliders [CH-643499-A5] p 559 N85-26663 GLOBAL POSITIONING SYSTEM Widespread civil uses envisioned for satellite navigation system p 566 A85-34217 GOVERNMENT PROCUREMENT V-22 Osprey development contract tests new procurement policy p 541 A85-36421 GOVERNMENT/INDUSTRY RELATIONS USAF negotiating contracts for F100, F110 improvements p 541 A85-36421 GOVERNMENT/INDUSTRY RELATIONS USAF negotiating contracts for F100, F110 improvements p 541 A85-36421 GOVERNMENT/INDUSTRY RELATIONS USAF negotiating contracts for F100, F110 improvements policy p 541 A85-36421 GOVERNMENT/INDUSTRY RELATIONS USAF negotiating contracts for F100, F110 improvements p 541 A85-36421 GOVERNMENT/INDUSTRY RELATIONS USAF negotiating contracts for F100, F110 improvements p 541 A85-36421 GOVERNMENT/INDUSTRY RELATIONS USAF negotiating contracts for F100, F110 improvements p 541 A85-36421 GOVERNMENT/INDUSTRY RELATIONS USAF negotiating contracts for F100, F110 improvements p 541 A85-36421 GOVERNMENT/INDUSTRY RELATIONS USAF negotiating contracts for F100, F110 improvements p 541 A85-36421 GOVERNMENT/INDUSTRY RELATIONS USAF negotiation for graphite fiber toughened thermoset resin composite material [NASA-RP-1142] p 597 N85-26923 GRAPHITE Design, fabrication and test of composite curved frames	HARNESSES Torso restraint system [AD-D011609] p 564 N85-26684 Improving inflight negative Gz restraint for aircrewmen [AD-A151909] p 565 N85-26688 HARRIER AIRCRAFT Designing a V/STOL fighter - McDonnell's AV-8B Harrier II p 570 A85-33437 Harrier GR5, second-generation jump jet - Easier ride, greater punch p 571 A85-33870 Harrier p 576 N85-26695 YAV-8B Harrier p 576 N85-26695 YAV-8B Harrier p 576 N85-26605 HEAT EXCHANGERS Electroforming of complex parts and heat exchanger systems [MBB-Z-42-85-OE] p 599 A85-35256 HEAT MEASUREMENT Transient technique for measuring heat transfer coefficients on stator airfoils in a jet engine environment [NASA-TM-87005] p 604 N85-25794 HEAT RESISTANT ALLOYS Performance assessment of exothermic compounds for directional solidification p 596 A85-34201 Coating composition and the formation of protective oxide layers at high temperatures p 596 A85-36234 On thermomechanical testing in support of constitutive equation development for high temperature alloys [NASA-CR-174879] p 605 N85-25994 Crack closure characteristics considering center cracked and compact tension specimens [AD-A151702] p 605 N85-25907 HEAT TRANSFER Experimental investigation of heat transfer to bluff cylinders and cones in hypersonic rarefied gas flow p 548 A85-35747 A method for the prediction of Coriolis induced secondary flows and their influence on heat transfer in	INASA-CR-3868 p 556 N85-25202 HELICOPTERS Rotor/body aerodynamic interactions p 544 A85-33473 Helicopter cooling, air cycle/vapor cycle trade-offs SAE PAPER A840942 p 570 A85-33753 An approach to adaptive autopilot synthesis, with stabilization of a single-rotor helicopter used as an example p 584 A85-36573 Investigation of technology needs for avoiding helicopter pilot error related accidents NASA-CR-3895 p 563 N85-25220 Helicopter user survey: Traffic alert and collision avoidance system (TCAS) FAA-PM-85-6 p 567 N85-25236 Calibration loading of a strain-gauged diverless helicopter weapon recovery system AD-A151486 p 575 N85-25253 Effects of side-stick controllers on rotorcraft handling qualities for terrain flight NASA-TM-86688 p 585 N85-25267 Rotorcraft digital advanced avionics system (Rodas) p 576 N85-26608 The use of a self-compensated magnetometer in an economical navigation system for the helicopter p 568 N85-26650 Finite-difference computations of rotor loads NASA-TM-86682 p 577 N85-26698 Rotor blade flap-lag stability and response in forward flight in turbulent flows p 577 N85-26698 Determination of quantitative relationships between selected critical helicopter design parameters AD-A152034 p 577 N85-26700 Development and flight test of a helicopter, X-band, portable precision landing system concept NASA-TM-86710 p 586 N85-26721 The evaluation of ACS for helicopters: Conceptual simulation studies to preliminary design p 589 N85-26737 ACT applied to helicopter flight control
An analytical investigation of dynamic coupling in nonlinear, geared rotor systems p 607 N85-27218 Fatigue life analysis of a turboprop reduction gearbox [NASA-TM-87014] p 608 N85-27228 GENERAL AVIATION AIRCRAFT Porsche's new light-aircraft engine	HARNESSES Torso restraint system [AD-D011609] p 564 N85-26684 Improving inflight negative Gz restraint for aircrewmen [AD-A151909] p 565 N85-26688 HARRIER AIRCRAFT Designing a V/STOL fighter - McDonnell's AV-8B Harrier p 570 A85-33437 Harrier GR5, second-generation jump jet - Easier ride, greater punch p 571 A85-33870 Harrier p 576 N85-26595 YAV-8B Harrier p 576 N85-26595 YAV-8B Harrier p 576 N85-26605 HEAT EXCHANGERS Electroforming of complex parts and heat exchanger systems [MBB-Z-42-85-OE] p 599 A85-35256 HEAT MEASUREMENT Transient technique for measuring heat transfer coefficients on stator airfolis in a jet engine environment [NASA-TM-87005] p 604 N85-25794 HEAT RESISTANT ALLOYS Performance assessment of exothermic compounds for directional solidification p 596 A85-34201 Coating composition and the formation of protective oxide layers at high temperatures p 596 A85-34201 Coating composition and the formation of protective oxide layers at high temperatures p 596 A85-36234 On thermomechanical testing in support of constitutive equation development for high temperature alloys [NASA-CR-174879] p 605 N85-25994 Crack closure characteristics considering center cracked and compact tension specimens [AD-A151702] p 605 N85-25907 HEAT TRANSFER Experimental investigation of heat transfer to bluff cylinders and cones in hypersonic rarefied gas flow p 548 A85-35747 A method for the prediction of Coriolis induced secondary flows and their influence on heat transfer in rotating ducts p 601 A85-36672	INASA-CR-3868 p 556 N85-25202 HELICOPTERS Rotor/body aerodynamic interactions p 544 A85-33473 Helicopter cooling, air cycle/vapor cycle trade-offs SAE PAPER A840942 p 570 A85-33753 An approach to adaptive autopilot synthesis, with stabilization of a single-rotor helicopter used as an example p 584 A85-36573 Investigation of technology needs for avoiding helicopter pilot error related accidents NASA-CR-3895 p 563 N85-25220 Helicopter user survey: Traffic alert and collision avoidance system (TCAS) p 567 N85-25236 Calibration loading of a strain-gauged diverless helicopter weapon recovery system AD-A151486 p 575 N85-25253 Effects of side-stick controllers on rotorcraft handling qualities for terrain flight NASA-TM-86688 p 585 N85-25267 Rotorcraft digital advanced avionics system (Rodaas) p 576 N85-26608 The use of a self-compensated magnetometer in an economical navigation system for the helicopter p 568 N85-26665 Finite-difference computations of rotor loads NASA-TM-86682 p 570 N85-26698 Rotor blade flap-lag stability and response in forward flight in turbulent flows p 577 N85-26698 Determination of quantitative relationships between selected critical helicopter design parameters AD-A152034 p 577 N85-26700 Development and flight test of a helicopter, X-band, portable precision landing system concept NASA-TM-86710 p 586 N85-26721 The evaluation of ACS for helicopters: Conceptual simulation studies to preliminary design p 589 N85-26737 ACT applied to helicopter flight control
An analytical investigation of dynamic coupling in nonlinear, geared rotor systems p 607 N85-27218 Fatigue life analysis of a turboprop reduction gearbox [NASA-TM-87014] p 608 N85-27228 GENERAL AVIATION AIRCRAFT Porsche's new light-aircraft engine p 581 A85-35354 Design parameters for flow energizers of general aviation aircraft p 547 A85-35582 Taming the deadly spin p 584 A85-36148 GLASS FIBER REINFORCED PLASTICS Properties of glass and carbon fiber fabrics used in helicopter rotors [MBB-UD-424-84-OE] p 541 A85-35254 GLIDERS Waveriders p 595 A85-34193 Parachute extraction device for ultralight gliders [CH-643499-A5] p 559 N85-26663 GLOBAL POSITIONING SYSTEM Widespread civil uses envisioned for satellite navigation system p 566 A85-34217 GOVERNMENT PROCUREMENT V-22 Osprey development contract tests new procurement policy p 541 A85-36421 GOVERNMENT/INDUSTRY RELATIONS USAF negotiating contracts for F100, F110 improvements p 581 A85-36421 GRAPHITE NASA/aircraft industry standard specification for graphite fiber toughened thermoset resin composite material [NASA-RP-1142] p 597 N85-26923 GRAPHITE-EPOXY COMPOSITES Design, fabrication and test of composite curved frames for helicopoter fuselage structure [NASA-CR-172438] p 574 N85-25247	HARNESSES Torso restraint system [AD-D011609] p 564 N85-26684 Improving inflight negative Gz restraint for aircrewmen [AD-A151909] p 565 N85-26688 HARRIER AIRCRAFT Designing a V/STOL fighter - McDonnell's AV-8B Harrier II p 570 A85-33437 Harrier GR5, second-generation jump jet - Easier ride, greater punch p 571 A85-33870 Harrier p 576 N85-26695 YAV-8B Harrier p 576 N85-26695 YAV-8B Harrier p 576 N85-26605 HEAT EXCHANGERS Electroforming of complex parts and heat exchanger systems [MBB-Z-42-85-OE] p 599 A85-35256 HEAT MEASUREMENT Transient technique for measuring heat transfer coefficients on stator airfoils in a jet engine environment [NASA-TM-87005] p 604 N85-25794 HEAT RESISTANT ALLOYS Performance assessment of exothermic compounds for directional solidification p 596 A85-34201 Coating composition and the formation of protective oxide layers at high temperatures p 596 A85-36234 On thermomechanical testing in support of constitutive equation development for high temperature alloys [NASA-CR-174879] p 605 N85-25994 Crack closure characteristics considering center cracked and compact tension specimens [AD-A151702] p 605 N85-25907 HEAT TRANSFER Experimental investigation of heat transfer to bluff cylinders and cones in hypersonic rarefied gas flow p 548 A85-35747 A method for the prediction of Coriolis induced secondary flows and their influence on heat transfer in	INASA-CR-3868 p 556 N85-25202 HELICOPTERS Rotor/body aerodynamic interactions p 544 A85-33473 Helicopter cooling, air cycle/vapor cycle trade-offs SAE PAPER A840942 p 570 A85-33753 An approach to adaptive autopilot synthesis, with stabilization of a single-rotor helicopter used as an example p 584 A85-36573 Investigation of technology needs for avoiding helicopter pilot error related accidents NASA-CR-3895 p 563 N85-25220 Helicopter user survey: Traffic alert and collision avoidance system (TCAS) FAA-PM-85-6 p 567 N85-25236 Calibration loading of a strain-gauged diverless helicopter weapon recovery system AD-A151486 p 575 N85-25253 Effects of side-stick controllers on rotorcraft handling qualities for terrain flight NASA-TM-86688 p 585 N85-25267 Rotorcraft digital advanced avionics system (Rodas) p 576 N85-26608 The use of a self-compensated magnetometer in an economical navigation system for the helicopter p 568 N85-26650 Finite-difference computations of rotor loads NASA-TM-86682 p 577 N85-26698 Rotor blade flap-lag stability and response in forward flight in turbulent flows p 577 N85-26698 Determination of quantitative relationships between selected critical helicopter design parameters AD-A152034 p 577 N85-26700 Development and flight test of a helicopter, X-band, portable precision landing system concept NASA-TM-86710 p 586 N85-26721 The evaluation of ACS for helicopters: Conceptual simulation studies to preliminary design p 589 N85-26737 ACT applied to helicopter flight control

Compression (ap. [AD-A151882] p 603 N85-25778
Transient technique for measuring heat transfer coefficients on stator airfoils in a jet engine environment [NASA-TM-87005] p 604 N85-25794

Adaptive grid generation for numerical solution of Burger's equation | AD-A152217 | p 611 N85-27606

p 611 N85-27606

HEURISTIC METHODS

The NAVTAG (Naval Tactical Game) system and its

p 569 N85-26694

modification to include the SH-60B helicopter [AD-A152004] p 611 N85-27624

Generation of flight paths using heuristic search [AD-A151949] p 569 N85-

GREEN'S FUNCTIONS

GROUND EFFECT (AERODYNAMICS)

Diffraction of a baffled dipole - Frequency dependence p 611 A85-33915

Wall lift interference corrections in ground effect esting p 592 A85-35781

INLET FLOW

Mumorical simulation of transports flutter of a high concet	compression flor	INLET FLOW
Numerical simulation of transonic flutter of a high-aspect	compression flap	A mixed finite difference analysis of the internal and
ratio transport wing p 586 N85-26630	[AD-A151882] p 603 N85-25778	external transonic flow fields of inlets with centerbody
HIGH FREQUENCIES	Hypersonic nonequilibrium gas flow past zero-aspect	p 548 A85-35743
High frequency estimation of 2-dimensional cavity	wing p 562 N85-27063	Aerodynamic detuning analysis of an unstalled
scattering	HYPERSONIC HEAT TRANSFER	supersonic turbofan cascade
[AD-A151697] p 602 N85-25696	An experimental investigation of flap turbulent heat	[NASA-TM-87001] p 560 N85-26670
HIGH GRAVITY ENVIRONMENTS	transfer and pressure characteristics in hypersonic flow	INSTRUMENT APPROACH
Naval Center seeks new uses for centrifuge-based	p 550 A85-35773	Safety recommendation(s), A-84-123 and -124
simulator p 591 A85-33800	HYPERSONIC REENTRY	[REPT-3894B/93] p 563 N85-25222
	Waveriders p 595 A85-34193	INSTRUMENT COMPENSATION
HIGH REYNOLDS NUMBER	HYPERSONIC WIND TUNNELS	The use of a self-compensated magnetometer in an
A cryogenic high-Reynolds number transonic wind tunnel	Mach-10 high Reynolds number development in the	
with pre-cooled and restricted flow p 592 A85-35752	NSWC (Naval Surface Weapons Center) hypervelocity	economical navigation system for the helicopter
Mach-10 high Reynolds number development in the	facility	p 568 N85-26650
NSWC (Naval Surface Weapons Center) hypervelocity	[AD-A151241] p 593 N85-25274	INSTRUMENT FLIGHT RULES
facility		BK 117 for dual pilot IFR operation
[AD-A151241] p 593 N85-25274	HYPERVELOCITY	[MBB-UD-422-84-OE] p 572 A85-35253
HIGH TEMPERATURE	Mach-10 high Reynolds number development in the	INSTRUMENT ORIENTATION
Multiaxial and thermomechanical fatigue considerations	NSWC (Naval Surface Weapons Center) hypervelocity	Navigation and sensor orientation systems in aerial
in damage tolerant design	facility	photography p 566 A85-36284
	[AD-A151241] p 593 N85-25274	INTAKE SYSTEMS
· · · · · · · · · · · · · · · · · · ·	HYPERVELOCITY WIND TUNNELS	Performance and surge limits of a TF30-P-3 turbofan
HIGH TEMPERATURE TESTS	Experimental investigation of heat transfer to bluff	engine/axisymmetric mixed-compression inlet propulsion
Thermal test and analysis of SEM Format B integrated	cylinders and cones in hypersonic rarefied gas flow	system at Mach 2.5
rack and application to SEM Format C Standard	p 548 A85-35747	[NASA-TP-2461] p 581 N85-25261
Electronic Modules for aircraft avionics	•	INTEGRATED CIRCUITS
[SAE PAPER 840944] p 566 A85-33755	HYSTERESIS	The impact of VLSI on guidance and control system
HIGHLY MANEUVERABLE AIRCRAFT	Aerodynamic hysteresis in stationary separated flow past	
Autofocus motion compensation for synthetic aperture	elongated bodies p 552 A85-35881	design p 595 N85-26654
radar and its compatibility with strapdown inertial navigation		INTEGRATORS
sensors on highly maneuverable aircraft	1	Accelerated convergence of Jameson's finite-volume
	1	Euler scheme using van der Houwen integrators
[AD-A151940] p 569 N85-26693		p 610 A85-35175
HISTORIES	ICE	INTERACTIONAL AERODYNAMICS
Special course on V/STOL aerodynamics: An	Droplet size distribution effects on aircraft ice	Transonic shock interaction with a tangentially injected
assessment of European jet lift aircraft	accretion p 563 A85-35585	turbulent boundary layer p 548 A85-35584
[AGARD-R-710-ADDENDUM] p 542 N85-25188		Numerical analysis of a 3-D separated flow
HOLOGRAPHIC INTERFEROMETRY	ICE FORMATION	p 552 A85-35792
Comparison of inviscid and viscous computations with	Measurement of ice accretion using ultrasonic	A method computing viscous/inviscid interaction with
an interferometrically measured transonic flow	pulse-echo techniques p 600 A85-35589	laminar separation p 552 A85-35795
p 545 A85-35129	IMAGE ANALYSIS	Calculation of unsteady transpric separated flows by
Optical interferometry in fluid dynamics research	The impact of VLSI on guidance and control system	viscous-inviscid interaction p 554 N85-25178
p 599 A85-35203	design p 595 N85-26654	An experimental and analytical study of the aerodynamic
HONEYCOMB CORES	IMAGE MOTION COMPENSATION	
Aircraft safety improvement p 564 N85-26602	Autofocus motion compensation for synthetic aperture	interference effects between two Sears-Haack bodies at
HOT CORROSION	radar and its compatibility with strapdown inertial navigation	Mach 2.7
	sensors on highly maneuverable aircraft	[NASA-TM-85729] p 560 N85-26673
Coating composition and the formation of protective		Flow around rotating and nonmoving circular cylinder
oxide layers at high temperatures p 596 A85-36234	[AD-A151940] p 569 N85-26693	near flat screen. Report 1: Aerodynamic forces in
Effects of surface chemistry on hot corrosion life	IMPINGEMENT	cylinder p 562 N85-27059
[NASA-CR-174915] p 582 N85-26711	Experimental and numerical investigation of a shock	Study of stresses on surface of flat barrier immersed
HOT-FILM ANEMOMETERS	wave impingement on a cylinder p 545 A85-35130	in under expanded jet of rarefied gas
Stall warning - Catching it early p 578 A85-36144	IN-FLIGHT MONITORING	p 562 N85-27061
HOVERING	Measurement of ice accretion using ultrasonic	INTERFERENCE LIFT
X-Wing Harrier speed and helicopter hovering	pulse-echo techniques p 600 A85-35589	Wall lift interference corrections in ground effect
p 572 A85-35352	INCOMPRESSIBLE FLOW	testing p 592 A85-35781
Harrier p 576 N85-26595	Exact solution for wind tunnel interference using the	INTERNATIONAL COOPERATION
HUBS		International air transport - Economic aspects Russian
Aspects of a see-saw tail rotor balancing	panel method p 591 A85-34734	book p 612 A85-35817
[MBB-UD-423-84-OE] p 572 A85-35251	A method for the estimation of jet interferences	Wind tunnel project demonstrates difficulties of
HUMAN CENTRIFUGES	p 549 A85-35751	European cooperation p 592 A85-36419
Naval Center seeks new uses for centrifuge-based	A numerical study of the separation flow by	INVISCID FLOW
simulator p 591 A85-33800	Navier-Stokes equation past a circular cylinder and	
HUMAN FACTORS ENGINEERING	sphere p 551 A85-35782	Analysis of unsteady inviscid diffuser flow with a shock
	INDUSTRIAL PLANTS	wave p 580 A85-34010
Investigation of technology needs for avoiding helicopter	West Europe report: Science and technology	Accelerated convergence of Jameson's finite-volume
pilot error related accidents	[JPRS-WST-84-012] p 601 N85-25552	Euler scheme using van der Houwen integrators
[NASA-CR-3895] p 563 N85-25220		p 610 A85-35175
Preliminary design of a limb restraint evaluator	MBB uses new CFC form tool for titanium alloy air	The split-coefficient matrix method for supersonic three
[AD-A151749] p 564 N85-25226	intake p 601 N85-25553	dimensional flow p 550 A85-35771
Rotorcraft digital advanced avionics system (RODAAS)	INERTIAL NAVIGATION	Finite element solution of non-viscous flows in cascades
functional description	MENTIAL NAVIGATION	
[NASA-CR-166611] p 568 N85-25237	Combinatorial performance/cost analysis of an	of blades p 552 A85-36335
[NASA-CR-166611] p 568 N85-25237 A comparison of pictorial and speech warning messages	Combinatorial performance/cost analysis of an autonomous navigation system for aircraft	of blades p 552 A85-36335 Triangular finite element methods for the Euler
A comparison of pictorial and speech warning messages	Combinatorial performance/cost analysis of an autonomous navigation system for aircraft p 568 N85-26640	of blades p 552 A85-36335 Triangular finite element methods for the Euler equations p 601 A85-36414
A comparison of pictorial and speech warning messages in the modern cockpit	Combinatorial performance/cost analysis of an autonomous navigation system for aircraft p 568 N85-26640 Navigation: Accounting for copy p 568 N85-26641	of blades p 552 A85-36335 Triangular finite element methods for the Euler equations p 601 A85-36414 Wind tunnel wall interference
A comparison of pictorial and speech warning messages in the modern cockpit [AD-A151917] p 579 N85-26706	Combinatorial performance/cost analysis of an autonomous navigation system for aircraft p 568 N85-26640 Navigation: Accounting for copy p 568 N85-26641 Low cost two gimbal inertial platform and its system	of blades p 552 A85-36335 Triangular finite element methods for the Euler equations p 601 A85-36414 Wind tunnel wall interference [AD-A151212] p 593 N85-25273
A comparison of pictorial and speech warning messages in the modern cockpit [AD-At51917] p 579 N85-26706 Utilization of an automated riveting system in aircraft	Combinatorial performance/cost analysis of an autonomous navigation system for aircraft p 568 N85-26640 Navigation: Accounting for copy p 568 N85-26641	of blades p 552 A85-36335 Triangular finite element methods for the Euler equations p 601 A85-36414 Wind tunnel wall interference [AD-A151212] p 593 N85-25273 Investigation of potential and viscous flow effects
A comparison of pictorial and speech warning messages in the modern cockpit {AD-A151917} p 579 N85-26706 Utilization of an automated riveting system in aircraft construction	Combinatorial performance/cost analysis of an autonomous navigation system for aircraft p 568 N85-26640 Navigation: Accounting for copy p 568 N85-26641 Low cost two gimbal inertial platform and its system	of blades p 552 A85-36335 Triangular finite element methods for the Euler equations p 601 A85-36414 Wind tunnel wall interference [AD-A151212] p 593 N85-25273 Investigation of potential and viscous flow effects contributing to dynamic stall
A comparison of pictorial and speech warning messages in the modern cockpit [AD-A151917] p 579 N85-26706 Utilization of an automated riveting system in aircraft construction [MBB-UT-11/84-O] p 578 N85-27736	Combinatorial performance/cost analysis of an autonomous navigation system for aircraft p 568 N85-26640 Navigation: Accounting for copy p 568 N85-26641 Low cost two gimbal inertial platform and its system integration p 569 N85-26661	of blades p 552 A85-36335 Triangular finite element methods for the Euler equations p 601 A85-36414 Wind tunnel wall interference [AD-A151212] p 593 N85-25273 Investigation of potential and viscous flow effects contributing to dynamic stall [AD-A151696] p 602 N85-25773
A comparison of pictorial and speech warning messages in the modern cockpit [AD-A151917] p 579 N85-26706 Utilization of an automated riveting system in aircraft construction [MBB-UT-11/84-O] p 578 N85-27736 HYBRID NAVIGATION SYSTEMS	Combinatorial performance/cost analysis of an autonomous navigation system for aircraft p 568 N85-26640 Navigation: Accounting for copy p 568 N85-26641 Low cost two gimbal inertial platform and its system integration p 569 N85-26661 INERTIAL PLATFORMS Low cost two gimbal inertial platform and its system	of blades p 552 A85-36335 Triangular finite element methods for the Euler equations p 601 A85-36414 Wind tunnel wall interference [AD-A151212] p 593 N85-25273 Investigation of potential and viscous flow effects contributing to dynamic stall [AD-A151696] p 602 N85-25773 The role of computational fluid dynamics in aeronautical
A comparison of pictorial and speech warning messages in the modern cockpit [AD-A151917] p 579 N85-26706 Utilization of an automated riveting system in aircraft construction [MBB-UT-11/84-0] p 578 N85-27736 HYBRID NAVIGATION SYSTEMS Terrain following without use of forward looking	Combinatorial performance/cost analysis of an autonomous navigation system for aircraft p 568 N85-26640 Navigation: Accounting for copy p 568 N85-26641 Low cost two gimbal inertial platform and its system integration p 569 N85-26661 INERTIAL PLATFORMS Low cost two gimbal inertial platform and its system integration p 569 N85-26661	of blades p 552 A85-36335 Triangular finite element methods for the Euler equations p 601 A85-36414 Wind tunnel wall interference [AD-A151212] p 593 N85-25273 Investigation of potential and viscous flow effects contributing to dynamic stall [AD-A151696] p 602 N85-25773 The role of computational fluid dynamics in aeronautical engineering p 605 N85-26629
A comparison of pictorial and speech warning messages in the modern cockpit {AD-A151917} p 579 N85-26706 Utilization of an automated riveting system in aircraft construction [MBB-UT-11/84-O] p 578 N85-27736 HYBRID NAVIGATION SYSTEMS Terrain following without use of forward looking sensors p 569 N85-26659	Combinatorial performance/cost analysis of an autonomous navigation system for aircraft p 568 N85-26640 Navigation: Accounting for copy p 568 N85-26641 Low cost two gimbal inertial platform and its system integration p 569 N85-26661 INERTIAL PLATFORMS Low cost two gimbal inertial platform and its system integration p 569 N85-26661 INFRARED DETECTORS	of blades p 552 A85-36335 Triangular finite element methods for the Euler equations p 601 A85-36414 Wind tunnel wall interference [AD-A151212] p 593 N85-25273 Investigation of potential and viscous flow effects contributing to dynamic stall [AD-A151696] p 602 N85-25773 The role of computational fluid dynamics in aeronautical
A comparison of pictorial and speech warning messages in the modern cockpit [AD-A151917] p 579 N85-26706 Utilization of an automated riveting system in aircraft construction [MBB-UT-11/84-O] p 578 N85-27736 HYBRID NAVIGATION SYSTEMS Terrain following without use of forward looking sensors p 569 N85-26659 HYDROGEN OXYGEN ENGINES	Combinatorial performance/cost analysis of an autonomous navigation system for aircraft p. 568 N85-26640 Navigation: Accounting for copy p. 568 N85-26641 Low cost two gimbal inertial platform and its system integration p. 569 N85-26661 INERTIAL PLATFORMS Low cost two gimbal inertial platform and its system integration p. 569 N85-26661 INERTIAL PLATFORMS Low cost two gimbal inertial platform and its system integration p. 569 N85-26661 INFARED DETECTORS Low-resolution target classification from a staring	of blades p 552 A85-36335 Triangular finite element methods for the Euler equations p 601 A85-36414 Wind tunnel wall interference [AD-A151212] p 593 N85-25273 Investigation of potential and viscous flow effects contributing to dynamic stall [AD-A151696] p 602 N85-25773 The role of computational fluid dynamics in aeronautical engineering p 605 N85-26629
A comparison of pictorial and speech warning messages in the modern cockpit {AD-A151917} p 579 N85-26706 Utilization of an automated riveting system in aircraft construction [MBB-UT-11/84-O] p 578 N85-27736 HYBRID NAVIGATION SYSTEMS Terrain following without use of forward looking sensors p 569 N85-26659	Combinatorial performance/cost analysis of an autonomous navigation system for aircraft p 568 N85-26640 Navigation: Accounting for copy p 568 N85-26641 Low cost two gimbal inertial platform and its system integration p 569 N85-26661 INERTIAL PLATFORMS Low cost two gimbal inertial platform and its system integration p 569 N85-26661 INFRARED DETECTORS Low-resolution target classification from a staring infrared sensor	of blades p 552 A85-36335 Triangular finite element methods for the Euler equations p 601 A85-36414 Wind tunnel wall interference [AD-A151212] p 593 N85-25273 Investigation of potential and viscous flow effects contributing to dynamic stall [AD-A151696] p 602 N85-25773 The role of computational fluid dynamics in aeronautical engineering p 605 N85-26629 Theoretical investigation of three-dimensional shock
A comparison of pictorial and speech warning messages in the modern cockpit [AD-At51917] p 579 N85-26706 Utilization of an automated riveting system in aircraft construction [MBB-UT-11/84-O] p 578 N85-27736 HYBRID NAVIGATION SYSTEMS Terrain following without use of forward looking sensors HYDROGEN OXYGEN ENGINES Advanced High Pressure O2/H2 Technology	Combinatorial performance/cost analysis of an autonomous navigation system for aircraft p 568 N85-26640 Navigation: Accounting for copy p 568 N85-26641 Low cost two gimbal inertial platform and its system integration p 569 N85-26661 INERTIAL PLATFORMS Low cost two gimbal inertial platform and its system integration p 569 N85-26661 INFRARED DETECTORS Low-resolution target classification from a staring infrared sensor [AD-A151690] p 612 N85-26358	of blades p 552 A85-36335 Triangular finite element methods for the Euler equations p 601 A85-36414 Wind tunnel wall interference [AD-A151212] p 593 N85-25273 Investigation of potential and viscous flow effects contributing to dynamic stall [AD-A151696] p 602 N85-25773 The role of computational fluid dynamics in aeronautical engineering p 605 N85-26629 Theoretical investigation of three-dimensional shock wave turbulent boundary layer interactions. Part 3 [AD-A152251] p 607 N85-27177
A comparison of pictorial and speech warning messages in the modern cockpit [AD-At51917] p 579 N85-26706 Utilization of an automated riveting system in aircraft construction [MBB-UT-11/84-O] p 578 N85-27736 HYBRID NAVIGATION SYSTEMS Terrain following without use of forward looking sensors p 569 N85-26659 HYDROGEN OXYGEN ENGINES Advanced High Pressure O2/H2 Technology	Combinatorial performance/cost analysis of an autonomous navigation system for aircraft p 568 N85-26640 Navigation: Accounting for copy p 568 N85-26641 Low cost two gimbal inertial platform and its system integration p 569 N85-26661 INERTIAL PLATFORMS Low cost two gimbal inertial platform and its system integration p 569 N85-26661 INFRARED DETECTORS Low-resolution target classification from a staring infrared sensor [AD-A151690] p 612 N85-26358 INFRARED RADIATION	of blades p 552 A85-36335 Triangular finite element methods for the Euler equations p 601 A85-36414 Wind tunnel wall interference [AD-A151212] p 593 N85-25273 Investigation of potential and viscous flow effects contributing to dynamic stall [AD-A151696] p 602 N85-25773 The role of computational fluid dynamics in aeronautical engineering p 605 N85-26629 Theoretical investigation of three-dimensional shock wave turbulent boundary layer interactions. Part 3 [AD-A152251] p 607 N85-27177 IONIC REACTIONS
A comparison of pictorial and speech warning messages in the modern cockpit [AD-A151917] p 579 N85-26706 Utilization of an automated riveting system in aircraft construction [MBB-UT-111/84-O] p 578 N85-27736 HYBRID NAVIGATION SYSTEMS Terrain following without use of forward looking sensors HYDROGEN OXYGEN ENGINES Advanced High Pressure O2/H2 Technology [NASA-CP-2372] p 595 N85-26862 HYPERSONIC FLOW	Combinatorial performance/cost analysis of an autonomous navigation system for aircraft p 568 N85-26640 Navigation: Accounting for copy p 568 N85-26641 Low cost two gimbal inertial platform and its system integration p 569 N85-26661 INERTIAL PLATFORMS Low cost two gimbal inertial platform and its system integration p 569 N85-26661 INFRARED DETECTORS Low-resolution target classification from a staring infrared sensor [AD-A151690] p 612 N85-26358	of blades p 552 A85-36335 Triangular finite element methods for the Euler equations p 601 A85-36414 Wind tunnel wall interference [AD-A151212] p 593 N85-25273 Investigation of potential and viscous flow effects contributing to dynamic stall [AD-A151696] p 602 N85-25773 The role of computational fluid dynamics in aeronautical engineering p 605 N85-26629 Theoretical investigation of three-dimensional shock wave turbulent boundary layer interactions. Part 3 [AD-A15251] p 607 N85-27177 IONIC REACTIONS Design and testing of axisymmetric nozzles for
A comparison of pictorial and speech warning messages in the modern cockpit (AD-A151917) p 579 N85-26706 Utilization of an automated riveting system in aircraft construction [MBB-UT-11/84-O] p 578 N85-27736 HYBRID NAVIGATION SYSTEMS Terrain following without use of forward looking sensors p 569 N85-26659 HYDROGEN OXYGEN ENGINES Advanced High Pressure O2/H2 Technology [NASA-CP-2372] p 595 N85-26862 HYPERSONIC FLOW A numerical calculation of nonequilibrium flow past a	Combinatorial performance/cost analysis of an autonomous navigation system for aircraft p 568 N85-26640 Navigation: Accounting for copy p 568 N85-26641 Low cost two gimbal inertial platform and its system integration p 569 N85-26661 INERTIAL PLATFORMS Low cost two gimbal inertial platform and its system integration p 569 N85-26661 INFRARED DETECTORS Low-resolution target classification from a staring infrared sensor [AD-A151690] p 612 N85-26358 INFRARED RADIATION	of blades p 552 A85-36335 Triangular finite element methods for the Euler equations p 601 A85-36414 Wind tunnel wall interference [AD-A151212] p 593 N85-25273 Investigation of potential and viscous flow effects contributing to dynamic stall [AD-A151696] p 602 N85-25773 The role of computational fluid dynamics in aeronautical engineering p 605 N85-26629 Theoretical investigation of three-dimensional shock wave turbulent boundary layer interactions. Part 3 [AD-A152251] p 607 N85-27177 IONIC REACTIONS Design and testing of axisymmetric nozzles for ion-molecule reaction studies between 20 K and 160 K
A comparison of pictorial and speech warning messages in the modern cockpit [AD-A151917] p 579 N85-26706 Utilization of an automated riveting system in aircraft construction [MBB-UT-11/84-O] p 578 N85-27736 HYBRID NAVIGATION SYSTEMS Terrain following without use of forward looking sensors p 569 N85-26659 HYDROGEN OXYGEN ENGINES Advanced High Pressure O2/H2 Technology [NASA-CP-2372] p 595 N85-26862 HYPERSONIC FLOW A numerical calculation of nonequilibrium flow past a wing in the approximation of a thin shock layer	Combinatorial performance/cost analysis of an autonomous navigation system for aircraft p 568 N85-26640 Navigation: Accounting for copy p 568 N85-26641 Low cost two gimbal inertial platform and its system integration p 569 N85-26661 INERTIAL PLATFORMS Low cost two gimbal inertial platform and its system integration p 569 N85-26661 INFRARED DETECTORS Low-resolution target classification from a staring infrared sensor [AD-A151690] p 612 N85-26358 INFRARED RADIATION Low-resolution target classification from a staring infrared sensor	of blades p 552 A85-36335 Triangular finite element methods for the Euler equations p 601 A85-36414 Wind tunnel wall interference [AD-A151212] p 593 N85-25273 Investigation of potential and viscous flow effects contributing to dynamic stall [AD-A151696] p 602 N85-25773 The role of computational fluid dynamics in aeronautical engineering p 605 N85-26629 Theoretical investigation of three-dimensional shock wave turbulent boundary layer interactions. Part 3 [AD-A152251] p 607 N85-27177 IONIC REACTIONS Design and testing of axisymmetric nozzles for ion-molecule reaction studies between 20 K and 160 K p 596 A85-33537
A comparison of pictorial and speech warning messages in the modern cockpit [AD-A151917] p 579 N85-26706 Utilization of an automated riveting system in aircraft construction [MBB-UT-11184-O] p 578 N85-27736 HYBRID NAVIGATION SYSTEMS Terrain following without use of forward looking sensors HYDROGEN OXYGEN ENGINES Advanced High Pressure O2/H2 Technology [NASA-CP-2372] p 595 N85-26862 HYPERSONIC FLOW A numerical calculation of nonequilibrium flow past a wing in the approximation of a thin shock layer p 544 A85-33593	Combinatorial performance/cost analysis of an autonomous navigation system for aircraft p 568 N85-26640 Navigation: Accounting for copy p 568 N85-26641 Low cost two gimbal inertial platform and its system integration p 569 N85-26661 INERTIAL PLATFORMS Low cost two gimbal inertial platform and its system integration p 569 N85-26661 INFRARED DETECTORS Low-resolution target classification from a staring infrared sensor [AD-A151690] p 612 N85-26358 INFRARED RADIATION Low-resolution target classification from a staring infrared sensor [AD-A151690] p 612 N85-26358	of blades p 552 A85-36335 Triangular finite element methods for the Euler equations p 601 A85-36414 Wind tunnel wall interference [AD-A151212] p 593 N85-25273 Investigation of potential and viscous flow effects contributing to dynamic stall [AD-A151696] p 602 N85-25773 The role of computational fluid dynamics in aeronautical engineering p 605 N85-26629 Theoretical investigation of three-dimensional shock wave turbulent boundary layer interactions. Part 3 [AD-A152251] p 607 N85-27177 IONIC REACTIONS Design and testing of axisymmetric nozzles for ion-molecule reaction studies between 20 K and 160 K p 596 A85-33537 IONS
A comparison of pictorial and speech warning messages in the modern cockpit [AD-A151917] p 579 N85-26706 Utilization of an automated riveting system in aircraft construction [MBB-UT-11/84-O] p 578 N85-27736 HYBRID NAVIGATION SYSTEMS Terrain following without use of forward looking sensors p 569 N85-26659 HYDROGEN OXYGEN ENGINES Advanced High Pressure O2/H2 Technology [NASA-CP-2372] p 595 N85-26862 HYPERSONIC FLOW A numerical calculation of nonequilibrium flow past a wing in the approximation of a thin shock layer p 544 A85-33593 Knudsen layer characteristics for a highly cooled blunt	Combinatorial performance/cost analysis of an autonomous navigation system for aircraft p 568 N85-26640 Navigation: Accounting for copy p 568 N85-26641 Low cost two gimbal inertial platform and its system integration p 569 N85-26661 INERTIAL PLATFORMS Low cost two gimbal inertial platform and its system integration p 569 N85-26661 INFRARED DETECTORS Low-resolution target classification from a staring infrared sensor [AD-A151690] p 612 N85-26358 INFRARED RADIATION Low-resolution target classification from a staring infrared sensor [AD-A151690] p 612 N85-26358 INGOTS	of blades p 552 A85-36335 Triangular finite element methods for the Euler equations p 601 A85-36414 Wind tunnel wall interference [AD-A151212] p 593 N85-25273 Investigation of potential and viscous flow effects contributing to dynamic stall [AD-A151696] p 602 N85-25773 The role of computational fluid dynamics in aeronautical engineering p 605 N85-26629 Theoretical investigation of three-dimensional shock wave turbulent boundary layer interactions. Part 3 [AD-A152251] p 607 N85-27177 IONIC REACTIONS Design and testing of axisymmetric nozzles for ion-molecule reaction studies between 20 K and 160 K p 596 A85-33537 IONS Comparison of computational results of a few
A comparison of pictorial and speech warning messages in the modern cockpit [AD-At51917] p 579 N85-26706 Utilization of an automated riveting system in aircraft construction [MBB-UT-11/84-O] p 578 N85-27736 HYBRID NAVIGATION SYSTEMS Terrain following without use of forward looking sensors p 569 N85-26659 HYDROGEN OXYGEN ENGINES Advanced High Pressure O2/H2 Technology [NASA-CP-2372] p 595 N85-26862 HYPERSONIC FLOW A numerical calculation of nonequilibrium flow past a wing in the approximation of a thin shock layer p 544 A85-33593 Knudsen layer characteristics for a highly cooled blunt body in hypersonic rarefied flow p 545 A85-35127	Combinatorial performance/cost analysis of an autonomous navigation system for aircraft p 568 N85-26640 Navigation: Accounting for copy p 568 N85-26641 Low cost two gimbal inertial platform and its system integration p 569 N85-26661 INERTIAL PLATFORMS Low cost two gimbal inertial platform and its system integration p 569 N85-26661 INFRARED DETECTORS Low-resolution target classification from a staring infrared sensor [AD-A151690] p 612 N85-26358 INFRARED RADIATION Low-resolution target classification from a staring infrared sensor [AD-A151690] p 612 N85-26358 INFORMS PROBLEM P	of blades p 552 A85-36335 Triangular finite element methods for the Euler equations p 601 A85-36414 Wind tunnel wall interference [AD-A151212] p 593 N85-25273 Investigation of potential and viscous flow effects contributing to dynamic stall [AD-A151696] p 602 N85-25773 The role of computational fluid dynamics in aeronautical engineering p 605 N85-26629 Theoretical investigation of three-dimensional shock wave turbulent boundary layer interactions. Part 3 [AD-A152251] p 607 N85-27177 IONIC REACTIONS Design and testing of axisymmetric nozzles for ion-molecule reaction studies between 20 K and 160 K p 596 A85-33537 IONS Comparison of computational results of a few representative three-dimensional transonic potential flow
A comparison of pictorial and speech warning messages in the modern cockpit [AD-A151917] p 579 N85-26706 Utilization of an automated riveting system in aircraft construction [MBB-UT-11/84-O] p 578 N85-27736 HYBRID NAVIGATION SYSTEMS Terrain following without use of forward looking sensors Advanced High Pressure O2/H2 Technology [NSA-CP-2372] p 595 N85-26862 HYPERSONIC FLOW A numerical calculation of nonequilibrium flow past a wing in the approximation of a thin shock layer p 544 A85-33593 Knudsen layer characteristics for a highly cooled blunt body in hypersonic rarefied flow p 545 A85-35127 Experimental investigation of heat transfer to bluff	Combinatorial performance/cost analysis of an autonomous navigation system for aircraft p 568 N85-26640 Navigation: Accounting for copy p 568 N85-26641 Low cost two gimbal inertial platform and its system integration p 569 N85-26661 INERTIAL PLATFORMS Low cost two gimbal inertial platform and its system integration p 569 N85-26661 INFRARED DETECTORS Low-resolution target classification from a staring infrared sensor [AD-A151690] p 612 N85-26358 INFRARED RADIATION Low-resolution target classification from a staring infrared sensor [AD-A151690] p 612 N85-26358 INGOTS Mechanisms of corrosion fatigue in high strength I/M (Ingot Metallurgy) and P/M (Powder Metallurgy) aluminum	of blades p 552 A85-36335 Triangular finite element methods for the Euler equations p 601 A85-36414 Wind tunnel wall interference [AD-A151212] p 593 N85-25273 Investigation of potential and viscous flow effects contributing to dynamic stall [AD-A151696] p 602 N85-25773 The role of computational fluid dynamics in aeronautical engineering p 605 N85-26629 Theoretical investigation of three-dimensional shock wave turbulent boundary layer interactions. Part 3 [AD-A152251] p 607 N85-27177 IONIC REACTIONS Design and testing of axisymmetric nozzles for ion-molecule reaction studies between 20 K and 160 K p 596 A85-33537 IONS Comparison of computational results of a few representative three-dimensional transonic potential flow analysis programs p 559 N85-26628
A comparison of pictorial and speech warning messages in the modern cockpit [AD-A151917] p 579 N85-26706 Utilization of an automated riveting system in aircraft construction [MBB-UT-11/84-O] p 578 N85-27736 HYBRID NAVIGATION SYSTEMS Terrain following without use of forward looking sensors p 569 N85-26659 HYDROGEN OXYGEN ENGINES Advanced High Pressure O2/H2 Technology [NASA-CP-2372] p 595 N85-26862 HYPERSONIC FLOW A numerical calculation of nonequilibrium flow past a wing in the approximation of a thin shock layer p 544 A85-33593 Knudsen layer characteristics for a highly cooled blunt body in hypersonic rarefied flow p 545 A85-35127 Experimental investigation of heat transfer to bluff cylinders and cones in hypersonic rarefied gas flow	Combinatorial performance/cost analysis of an autonomous navigation system for aircraft p. 568 N85-26640 Navigation: Accounting for copy p. 568 N85-26641 Low cost two gimbal inertial platform and its system integration p. 569 N85-26661 INERTIAL PLATFORMS Low cost two gimbal inertial platform and its system integration p. 569 N85-26661 INFRARED DETECTORS Low-resolution target classification from a staring infrared sensor [AD-A151690] p. 612 N85-26358 INFRARED RADIATION Low-resolution target classification from a staring infrared sensor [AD-A151690] p. 612 N85-26358 INFRARED RADIATION Low-resolution target classification from a staring infrared sensor [AD-A151690] p. 612 N85-26358 INGOTS Mechanisms of corrosion fatigue in high strength I/M (Ingot Metallurgy) and P/M (Powder Metallurgy) aluminum alloys	of blades p 552 A85-36335 Triangular finite element methods for the Euler equations p 601 A85-36414 Wind tunnel wall interference [AD-A151212] p 593 N85-25273 Investigation of potential and viscous flow effects contributing to dynamic stall [AD-A151696] p 602 N85-25773 The role of computational fluid dynamics in aeronautical engineering p 605 N85-26629 Theoretical investigation of three-dimensional shock wave turbulent boundary layer interactions. Part 3 [AD-A152251] p 607 N85-27177 IONIC REACTIONS Design and testing of axisymmetric nozzles for ion-molecule reaction studies between 20 K and 160 K p 596 A85-33537 IONS Comparison of computational results of a few representative three-dimensional transonic potential flow analysis programs p 559 N85-26628
A comparison of pictorial and speech warning messages in the modern cockpit (AD-A151917) p 579 N85-26706 Utilization of an automated riveting system in aircraft construction [MBB-UT-11/84-O] p 578 N85-27736 HYBRID NAVIGATION SYSTEMS Terrain following without use of forward looking sensors p 569 N85-26659 HYDROGEN OXYGEN ENGINES Advanced High Pressure O2/H2 Technology [NASA-CP-2372] p 595 N85-26862 HYPERSONIC FLOW A numerical calculation of nonequilibrium flow past a wing in the approximation of a thin shock layer p 544 A85-33593 Knudsen layer characteristics for a highly cooled blunt body in hypersonic rarefied flow p 545 A85-35127 Experimental investigation of heat transfer to bluff cylinders and cones in hypersonic rarefied gas flow p 548 A85-35747	Combinatorial performance/cost analysis of an autonomous navigation system for aircraft p 568 N85-26640 Navigation: Accounting for copy p 568 N85-26641 Low cost two gimbal inertial platform and its system integration p 569 N85-26661 INERTIAL PLATFORMS Low cost two gimbal inertial platform and its system integration p 569 N85-26661 INFRARED DETECTORS Low-resolution target classification from a staring infrared sensor [AD-A151690] p 612 N85-26358 INFRARED RADIATION Low-resolution target classification from a staring infrared sensor [AD-A151690] p 612 N85-26358 INFRARED RADIATION Low-resolution target classification from a staring infrared sensor [AD-A151690] p 612 N85-26358 INGOTS Mechanisms of corrosion fatigue in high strength I/M (Ingot Metallurgy) and P/M (Powder Metallurgy) aluminum alloys [AD-A151177] p 597 N85-25478	of blades p 552 A85-36335 Triangular finite element methods for the Euler equations p 601 A85-36414 Wind tunnel wall interference [AD-A151212] p 593 N85-25273 Investigation of potential and viscous flow effects contributing to dynamic stall [AD-A151696] p 602 N85-25773 The role of computational fluid dynamics in aeronautical engineering p 605 N85-26629 Theoretical investigation of three-dimensional shock wave turbulent boundary layer interactions. Part 3 [AD-A152251] p 607 N85-27777 IONIC REACTIONS Design and testing of axisymmetric nozzles for ion-molecule reaction studies between 20 K and 160 K p 596 A85-33537 IONS Comparison of computational results of a few representative three-dimensional transonic potential flow analysis programs p 559 N85-26628 ITERATIVE SOLUTION Application of the single-cycle optimization approach to
A comparison of pictorial and speech warning messages in the modern cockpit [AD-A151917] p 579 N85-26706 Utilization of an automated riveting system in aircraft construction [MBB-UT-11/84-O] p 578 N85-27736 HYBRID NAVIGATION SYSTEMS Terrain following without use of forward looking sensors Advanced High Pressure O2/H2 Technology [NAS-CP-2372] p 595 N85-26862 HYPERSONIC FLOW A numerical calculation of nonequilibrium flow past a wing in the approximation of a thin shock layer p 544 A85-33593 Knudsen layer characteristics for a highly cooled blunt body in hypersonic rarefied flow p 545 A85-35127 Experimental investigation of heat transfer to bluff cylinders and cones in hypersonic rarefied gas flow p 548 A85-35747 An experimental investigation of flap turbulent heat	Combinatorial performance/cost analysis of an autonomous navigation system for aircraft p 568 N85-26640 Navigation: Accounting for copy p 568 N85-26641 Low cost two gimbal inertial platform and its system integration p 569 N85-26661 INERTIAL PLATFORMS Low cost two gimbal inertial platform and its system integration p 569 N85-26661 INFRARED DETECTORS Low-resolution target classification from a staring infrared sensor [AD-A151690] p 612 N85-26358 INFRARED RADIATION Low-resolution target classification from a staring infrared sensor [AD-A151690] p 612 N85-26358 INGOTS INGOTS Mechanisms of corrosion fatigue in high strength I/M (ingot Metallurgy) and P/M (Powder Metallurgy) aluminum alloys [AD-A151177] p 597 N85-25478 INLET AIRFRAME CONFIGURATIONS	of blades p 552 A85-36335 Triangular finite element methods for the Euler equations p 601 A85-36414 Wind tunnel wall interference [AD-A151212] p 593 N85-25273 Investigation of potential and viscous flow effects contributing to dynamic stall [AD-A151696] p 602 N85-25773 The role of computational fluid dynamics in aeronautical engineering p 605 N85-26629 Theoretical investigation of three-dimensional shock wave turbulent boundary layer interactions. Part 3 [AD-A152251] p 607 N85-27177 IONIC REACTIONS Design and testing of axisymmetric nozzles for ion-molecule reaction studies between 20 K and 160 K p 596 A85-33537 IONS Comparison of computational results of a few representative three-dimensional transonic potential flow analysis programs p 559 N85-26628
A comparison of pictorial and speech warning messages in the modern cockpit (AD-A151917) p 579 N85-26706 Utilization of an automated riveting system in aircraft construction [MBB-UT-11/84-O] p 578 N85-27736 HYBRID NAVIGATION SYSTEMS Terrain following without use of forward looking sensors p 569 N85-26659 HYDROGEN OXYGEN ENGINES Advanced High Pressure O2/H2 Technology [NASA-CP-2372] p 595 N85-26862 HYPERSONIC FLOW A numerical calculation of nonequilibrium flow past a wing in the approximation of a thin shock layer p 544 A85-33593 Knudsen layer characteristics for a highly cooled blunt body in hypersonic rarefied flow p 545 A85-35127 Experimental investigation of heat transfer to bluff cylinders and cones in hypersonic rarefied gas flow p 548 A85-35747	Combinatorial performance/cost analysis of an autonomous navigation system for aircraft p 568 N85-26640 Navigation: Accounting for copy p 568 N85-26641 Low cost two gimbal inertial platform and its system integration p 569 N85-26661 INERTIAL PLATFORMS Low cost two gimbal inertial platform and its system integration p 569 N85-26661 INFRARED DETECTORS Low-resolution target classification from a staring infrared sensor [AD-A151690] p 612 N85-26358 INFRARED RADIATION Low-resolution target classification from a staring infrared sensor [AD-A151690] p 612 N85-26358 INFRARED RADIATION Low-resolution target classification from a staring infrared sensor [AD-A151690] p 612 N85-26358 INGOTS Mechanisms of corrosion fatigue in high strength I/M (Ingot Metallurgy) and P/M (Powder Metallurgy) aluminum alloys [AD-A151177] p 597 N85-25478	of blades p 552 A85-36335 Triangular finite element methods for the Euler equations p 601 A85-36414 Wind tunnel wall interference [AD-A151212] p 593 N85-25273 Investigation of potential and viscous flow effects contributing to dynamic stall [AD-A151696] p 602 N85-25773 The role of computational fluid dynamics in aeronautical engineering p 605 N85-26629 Theoretical investigation of three-dimensional shock wave turbulent boundary layer interactions. Part 3 [AD-A152251] p 607 N85-27777 IONIC REACTIONS Design and testing of axisymmetric nozzles for ion-molecule reaction studies between 20 K and 160 K p 596 A85-33537 IONS Comparison of computational results of a few representative three-dimensional transonic potential flow analysis programs p 559 N85-26628 ITERATIVE SOLUTION Application of the single-cycle optimization approach to
A comparison of pictorial and speech warning messages in the modern cockpit [AD-A151917] p 579 N85-26706 Utilization of an automated riveting system in aircraft construction [MBB-UT-11/84-O] p 578 N85-27736 HYBRID NAVIGATION SYSTEMS Terrain following without use of forward looking sensors p 569 N85-26659 HYDROGEN OXYGEN ENGINES Advanced High Pressure O2/H2 Technology [NASA-CP-2372] p 595 N85-26862 HYPERSONIC FLOW A numerical calculation of nonequilibrium flow past a wing in the approximation of a thin shock layer p 544 A85-33593 Knudsen layer characteristics for a highly cooled blunt body in hypersonic rarefied flow p 545 A85-35127 Experimental investigation of heat transfer to bluff cylinders and cones in hypersonic rarefied gas flow p 548 A85-35747 An experimental investigation of flap turbulent heat transfer and pressure characteristics in hypersonic flow p 550 A85-35773	Combinatorial performance/cost analysis of an autonomous navigation system for aircraft p 568 N85-26640 Navigation: Accounting for copy p 568 N85-26641 Low cost two gimbal inertial platform and its system integration p 569 N85-26661 INERTIAL PLATFORMS Low cost two gimbal inertial platform and its system integration p 569 N85-26661 INFRARED DETECTORS Low-resolution target classification from a staring infrared sensor [AD-A151690] p 612 N85-26358 INFRARED RADIATION Low-resolution target classification from a staring infrared sensor [AD-A151690] p 612 N85-26358 INGOTS INGOTS Mechanisms of corrosion fatigue in high strength I/M (ingot Metallurgy) and P/M (Powder Metallurgy) aluminum alloys [AD-A151177] p 597 N85-25478 INLET AIRFRAME CONFIGURATIONS	of blades p 552 A85-36335 Triangular finite element methods for the Euler equations p 601 A85-36414 Wind tunnel wall interference [AD-A151212] p 593 N85-25273 Investigation of potential and viscous flow effects contributing to dynamic stall [AD-A151696] p 602 N85-25773 The role of computational fluid dynamics in aeronautical engineering p 605 N85-26629 Theoretical investigation of three-dimensional shock wave turbulent boundary layer interactions. Part 3 [AD-A152251] p 607 N85-2777 IONIC REACTIONS Design and testing of axisymmetric nozzles for ion-molecule reaction studies between 20 K and 160 K p 596 A85-33537 IONS Comparison of computational results of a few representative three-dimensional transonic potential flow analysis programs p 559 N85-26628 ITERATIVE SOLUTION Application of the single-cycle optimization approach to aerodynamic design p 548 A85-35586
A comparison of pictorial and speech warning messages in the modern cockpit [AD-A151917] p 579 N85-26706 Utilization of an automated riveting system in aircraft construction [MBB-UT-11/84-O] p 578 N85-27736 HYBRID NAVIGATION SYSTEMS Terrain following without use of forward looking sensors Advanced High Pressure O2/H2 Technology [NAS-CP-2372] p 595 N85-26862 HYPERSONIC FLOW A numerical calculation of nonequilibrium flow past a wing in the approximation of a thin shock layer p 544 A85-33593 Knudsen layer characteristics for a highly cooled blunt body in hypersonic rarefied flow p 545 A85-35127 Experimental investigation of heat transfer to bluff cylinders and cones in hypersonic rarefied gas flow p 548 A85-35747 An experimental investigation of flap turbulent heat transfer and pressure characteristics in hypersonic flow p 550 A85-35773 Numerical calculation of separation flow over severely	Combinatorial performance/cost analysis of an autonomous navigation system for aircraft p 568 N85-26640 Navigation: Accounting for copy p 568 N85-26641 Low cost two gimbal inertial platform and its system integration p 569 N85-26661 INERTIAL PLATFORMS Low cost two gimbal inertial platform and its system integration p 569 N85-26661 INFRARED DETECTORS Low-resolution target classification from a staring infrared sensor [AD-A151690] p 612 N85-26358 INFRARED RADIATION Low-resolution target classification from a staring infrared sensor [AD-A151690] p 612 N85-26358 INFRARED RADIATION Low-resolution target classification from a staring infrared sensor [AD-A151690] p 612 N85-26358 INGOTS Mechanisms of corrosion fatigue in high strength I/M (ingot Metallurgy) and P/M (Powder Metallurgy) aluminum alloys [AD-A151177] INLET AIRFRAME CONFIGURATIONS Performance and surge limits of a TF30-P-3 turbofan	of blades Triangular finite element methods for the Euler equations p 601 A85-36414 Wind tunnel wall interference [AD-A151212] Investigation of potential and viscous flow effects contributing to dynamic stall [AD-A151696] The role of computational fluid dynamics in aeronautical engineering p 605 N85-25773 The role of computational fluid dynamics in aeronautical engineering p 605 N85-26629 Theoretical investigation of three-dimensional shock wave turbulent boundary layer interactions. Part 3 [AD-A152251] p 607 N85-27177 IONIC REACTIONS Design and testing of axisymmetric nozzles for ion-molecule reaction studies between 20 K and 160 K p 596 A85-33537 IONS Comparison of computational results of a few representative three-dimensional transonic potential flow analysis programs p 559 N85-26629 ITERATIVE SOLUTION Application of the single-cycle optimization approach to aerodynamic design A fast algorithm of the finite difference method for
A comparison of pictorial and speech warning messages in the modern cockpit [AD-A151917] p 579 N85-26706 Utilization of an automated riveting system in aircraft construction [MBB-UT-11/84-O] p 578 N85-27736 HYBRID NAVIGATION SYSTEMS Terrain following without use of forward looking sensors p 569 N85-26659 HYDROGEN OXYGEN ENGINES Advanced High Pressure O2/H2 Technology [NASA-CP-2372] p 595 N85-26862 HYPERSONIC FLOW A numerical calculation of nonequilibrium flow past a wing in the approximation of a thin shock layer p 544 A85-33593 Knudsen layer characteristics for a highly cooled blunt body in hypersonic rarefied flow p 545 A85-35127 Experimental investigation of heat transfer to bluff cylinders and cones in hypersonic rarefied gas flow p 548 A85-35747 An experimental investigation of flap turbulent heat transfer and pressure characteristics in hypersonic flow p 550 A85-35773	Combinatorial performance/cost analysis of an autonomous navigation system for aircraft p 568 N85-26640 Navigation: Accounting for copy p 568 N85-26641 Low cost two gimbal inertial platform and its system integration p 569 N85-26661 INFRIAL PLATFORMS Low cost two gimbal inertial platform and its system integration p 569 N85-26661 INFRARED DETECTORS Low-resolution target classification from a staring infrared sensor [AD-A151690] p 612 N85-26358 INFRARED RADIATION Low-resolution target classification from a staring infrared sensor [AD-A151690] p 612 N85-26358 INGOTS Mechanisms of corrosion fatigue in high strength I/M (Ingot Metallurgy) and P/M (Powder Metallurgy) aluminum alloys [AD-A151177] p 597 N85-25478 INLET AIRFRAME CONFIGURATIONS Performance and surge limits of a TF30-P-3 turbotan engine/axisymmetric mixed-compression inlet propulsion	of blades p 552 A85-36335 Triangular finite element methods for the Euler equations p 601 A85-36414 Wind tunnel wall interference [AD-A151212] p 593 N85-25273 Investigation of potential and viscous flow effects contributing to dynamic stall [AD-A151696] p 602 N85-25773 The role of computational fluid dynamics in aeronautical engineering p 605 N85-26629 Theoretical investigation of three-dimensional shock wave turbulent boundary layer interactions. Part 3 [AD-A152251] p 607 N85-27177 IONIC REACTIONS Design and testing of axisymmetric nozzles for ion-molecule reaction studies between 20 K and 160 K p 596 A85-33537 IONS Comparison of computational results of a few representative three-dimensional transonic potential flow analysis programs p 559 N85-26628 ITERATIVE SOLUTION Application of the single-cycle optimization approach to aerodynamic design p 548 A85-35586 A fast algorithm of the finite difference method for computation of the transonic flow past an arbitrary airfoil

Flow over a biconic configuration with an afterbody compression flap [AD-A151882] p 603 N85-25778

A study for calculating rotor loads using free vortex A calculation of slender delta wing with leading-edge oncept p 600 A85-35746 An iteration panel method for predicting three separation by Quasi-Vortex-Lattice method LABORATORIES p 550 A85-35768 dimensional surface pressure distribution of a wing with Guide for the execution of reliability tests in the laboratory LDA measurements for leading edge vortex core of a thickness in the subcritical steady transonic flow aeronautical equipment p 608 N85-27237 p 550 A85-35774 p 549 A85-35749 The study on the wing leading edge vortex breakdown LAMINAR BOUNDARY LAYER Multigrid acceleration of an iterative method with The effect of freestream turbulence on pressure uctuations in transonic flow p 545 A85-34998 p 551 A85-35791 application to transonic potential flow An exploratory study of apex fence flaps on a 74 deg fluctuations in transonic flow p 553 A85-36404 delta wing Three-dimensional boundary layer research at NLR [NASA-CR-172463] p 557 N85-25208 p 603 N85-25787 Flow past a flat plat with a vortex/sink combination JJIAA-TR-58 | p.558 N85-25215 Brief review of current work the UK on three p 558 N85-25215 dimensional boundary layers p 603 N85-25788 LEAR JET AIRCRAFT JAGUAR AIRCRAFT LAMINAR FLOW Learjet Model 55 wing analysis with landing loads Unstable Jaguar proves active controls for EFA The position of laminar separation lines on smooth p 604 N85-25883 p 546 A85-35148 nclined bodies p 583 A85-33426 LIFE (DURABILITY) Computation of forced laminar convection in rotating JAPANESE SPACECRAFT Effects of surface chemistry on hot corrosion life p 600 A85-35592 Identification of power analysis models for ETS-III [NASA-CR-174915] p 582 N85-26711 p 595 A85-34426 A method computing viscous/inviscid interaction with Fatigue life analysis of a turboprop reduction gearbox INASA-TM-870141 p 552 A85-35795 JET AIRCRAFT laminar separation p 608 N85-27228 Designer O. K. Antonov on new AN-74 arctic transport Viscous influence in axisymmetric laminar supersonic LIFE CYCLE COSTS p 564 N85-25230 Some aspects of how to design cost-effective flight p 552 A85-36339 flow over blunt bodies control systems p 586 N85-26639 A method for simulating 3-D aircraft flow fields with jet La Recherche Aerospatiale Bimonthly Bulletin Number LIFT 984-3, 220/May-June p 559 N85-26664 The effect of aerodynamic lift on near circular satellite p 543 N85-26636 INASA-CR-1758021 [ESA-TT-882] orbits p 595 A85-34859 JET AIRCRAFT NOISE Low Reynolds number vehicles Investigations into the effects of scale and p 560 N85-26666 Controlled suppression or amplification of turbulent iet LAGARD-ÁG-2881 compressibility on lift and drag in the RAE 5m pressurised p 611 A85-35128 LAMINAR FLOW AIRFOILS low-speed wind tunnel p 592 A85-34999 JET ENGINE FUELS Unsteady Navier-Stokes calculations in an accelerated Flow past a flat plat with a vortex/sink combination Influence of fuel properties on gas turbine combustion reference frame IJIAA-TR-581 p 558 N85-25215 performance [AD-A151751] p 602 N85-25774 High specific power aircraft turn maneuvers: Tradeoff AD-A151464 I p 596 N85-25448 LAMINATES of time-to-turn versus change in specific energy IAD-A151701 | p 575 N85-25257 Aviation turbine fuels from tar sands bitumen and heavy Properties of glass and carbon fiber fabrics used in oils. Part 1: Process analysis helicopter rotors LIFT DEVICES IAD-A1513191 p 597 N85-25539 [MBB-UD-424-84-OE] p 541 A85-35254 Wind tunnel wall interference Jet fuel property changes and their effect on producibility LAND USE p 593 N85-25273 and cost in the U.S., Canada, and Europe A study of the methods for evaluating the noise impact LIFTING BODIES INASA-CR-1748401 p 598 N85-27012 of a proposed airport on a community Exact solution for wind tunnel interference using the p 609 N85-25957 JET ENGINES p 591 A85-34734 panel method Advanced smoke meter development survey and LANDING AIDS Design parameters for flow energizers --- of general p 547 A85-35582 The design, development, and flight testing of a aviation aircraft p 604 N85-25792 LNASA-CR-1682871 modern-control-designed autoland system LIGHT AIRCRAFT p 584 A85-35981 Alternatives for jet engine control A 2400 kW lightweight helicopter transmission with [NASA-CR-175831] Development and flight test of a helicopter, X-band, split-torque gear trains p 583 N85-26713 Alternatives for jet engine control portable precision landing system concept ASME PAPER 84-DET-91 p 580 A85-33773 NASA-TM-86710 p 586 N85-26721 [NASA-CR-175832] p 583 N85-26714 LHX - Not just another helicopter p 572 A85-35351 Porsche's new light-aircraft engine Alternatives for jet engine control LANDING GEAR p 581 A85-35354 Active control landing gear for ground loads alleviation [NASA-CR-175833] p 583 N85-26715 p 590 N85-26749 LIGHTNING JET FLOW USSR report: Transportation **LANDING LOADS** Numerical calculation of subsonic jets in crossflow with Learjet Model 55 wing analysis with landing loads [JPRS-UTR-84-017] p 542 N85-25196 reduced numerical diffusion p 604 N85-25883 Effects of lightning on aircraft studied at heremetyevo p 563 N85-25199 p 581 N85-25263 INASA-TM-870031 LARGE SCALE INTEGRATION Sheremetvevo Experiments in dilution jet mixing effects of multiple rows An analog CMOS autopilot Lightning strikes on aircraft. The TRIP 82 experiment p 583 A85-34096 and non-circular orifices The impact of VLSI on guidance and control system and 3-dimensional electromagnetic interferometry |NASA-TM-86996| p 582 N85-25266 ONERA-RF-88/7154-PY p 565 N85-26690 p 595 N85-26654 Preliminary wind tunnel study of the influence of a jet LARGE SPACE STRUCTURES LOAD DISTRIBUTION (FORCES) on the unsteady aerodynamics of a turbojet engine Structures and Dynamics Division research and technology plans for FY 1985 and accomplishments for Load sharing in a planetary gear stage in the presence of gear errors and misalignment [ONERA-RT-12/5115-RY-230-R-] p 561 N85-26679 Analyses of orderly structures in jets and the relationship FV 1984 (ASME PAPER 84-DET-54) p 580 A85-33768 with emitted noise |NASA-TM-86417| p 605 N85-25895 LOAD TESTS Calibration loading of a strain-gauged diverless HSL-R-117/831 p 612 N85-27646 LASER DOPPLER VELOCIMETERS JET MIXING FLOW helicopter weapon recovery system Optical interferometry in fluid dynamics research Development of a temperature measurement system [AD-A151486] p 599 A85-35203 p 575 N85-25253 with application to a jet in a cross flow experiment LOADING OPERATIONS LDA measurements for leading edge vortex core of a p 581 N85-25262 strake-wing [NASA-CR-174896] Calibration loading of a strain-gauged diverless p 550 A85-35774 Experiments in dilution jet mixing effects of multiple rows La Recherche Aerospatiale Bimonthly Bulletin, Number helicopter weapon recovery system 1984-4, 221/July-August [AD-A151486] and non-circular orifices p 575 N85-25253 [NASA-TM-86996] FSA-TT-884 LOADS (FORCES) p 582 N85-25266 p 543 N85-26637 Airloads on bluff bodies, with application to the JOINTS (JUNCTIONS) LASER GYROSCOPES rotor-induced downloads on tilt-rotor aircraft Autofocus motion compensation for synthetic aperture Initial quality of advanced joining concepts radar and its compatibility with strapdown inertial navigation [AD-A152241] p 606 N85-27027 p 544 A85-33469 Unsteady gas dynamics problems related to flight sensors on highly maneuverable aircraft [AD-A151940] p 569 N85-26693 vehicles LASER TARGETS [AD-A151187] p 558 N85-25218 Finite-difference computations of rotor loads Autofocus motion compensation for synthetic aperture INASA-TM-866821 p 560 N85-26669 radar and its compatibility with strapdown inertial navigation **KALMAN FILTERS** Automatic flight control modes for the AFTI/F-111 sensors on highly maneuverable aircraft Numerical computation of extended Kalman filter and p 569 N85-26693 its application to aerodynamic parameter identification of (AD-A151940) mission adaptive wing aircraft p 591 N85-26756 LATERAL STABILITY reentry satellite p 610 A85-35796 A preliminary analysis of C-12 aircraft usage by the Navy Operational and developmental experience with the The design, development, and flight testing of a F/A-18A digital flight control system Air Logistics System modern-control-designed autoland system [AD-A151921] p 543 N85-26634 p 589 N85-26742 p 584 A85-35981 **LEADING EDGE FLAPS** LOGISTICS MANAGEMENT Formulation and implementation of nonstationary Commission stacker - Incorporation in a total logistic Investigation of the Vortex Tab adaptive estimation algorithm with applications to air-data [NASA-CR-172586] concept --- for Airbus production p 557 N85-25209 reconstruction [MBB-UT-36-84-OE] p 541 A85-35073 Simulator study of the stall departure characteristics of INASA-TM-867271 p 577 N85-26699 a light general aviation airplane with and without a Managing recoverable aircraft components in the PPB

wing-leading-edge modification

On the effect of wing taper and sweep direction on

Determination of forward edge eddies in delta wings

p 574 N85-25250

p 545 A85-35000

p 547 A85-35260

INASA-TM-863091

leading edge transition

LEADING EDGES

(Planning, Programming and Budgeting) and related

Tensile and fracture toughness properties of Mirage III

p 542 N85-25169

p 605 N85-25899

processes. Technical volume

[AD-A152014]

[AR-003-019]

LONGERONS

KEVLAR (TRADEMARK)

IAD-A151369 I

KNUDSEN FLOW

Development of a field repair technique for

Knudsen layer characteristics for a highly cooled blunt

p 596 N85-25439

p 545 A85-35127

mini-sandwich Kevlar/epoxy aircraft skin

body in hypersonic rarefied flow

LONGITUDINAL STABILITY	USSR report: Transportation	Military missions call for oblique wing
Approximate neutral point of a subsonic canard aircraft	[JPRS-UTR-84-017] p 542 N85-25196 USSR report: Transportation	p 573 A85-36150
[NASA-TM-86694] p 557 N85-25205	JPRS-UTR-84-014 p 564 N85-25229	High specific power aircraft turn maneuvers: Tradeoff of time-to-turn versus change in specific energy
Static longitudinal stability and control characteristics	MARKETING	[AD-A151701] p 575 N85-25257
of the Fokker F27 Friendship calculated by simple handbook methods	The acquisition and operating cost of an advertising airship p 562 A85-34261	Generation of flight paths using heuristic search
VTH-LR-394 p 588 N85-26728	MBB cost-reduction plan for Airbus construction described p.542 N85-25616	[AD-A151949] p 569 N85-26694 MILITARY HELICOPTERS
LOOP ANTENNAS Effect of counterpoise on VOR antenna radiation	described p 542 N85-25616 FRG journal analyzes state, prospects of airbus	LHX - Not just another helicopter p 572 A85-35351
patterns p 566 A85-33999	programs: General analysis p 542 N85-25638 MATHEMATICAL MODELS	Cost-estimating relationships for tactical combat
National Airspace System Plan: Facilities, equipment	Automatic Dynamic Aircraft Modeler (ADAM), volume	aircraft [AD-A151575] p 575 N85-25255
and associated development p 569 N85-26692	1 [AD-A151410] p 575 N85-25252	Piloted simulation of one-on-one helicopter air combat
A calculation method of ground effects for the aircraft	Mathematical modeling of the AEDC (Arnold Engineering	at NOE flight levels [NASA-TM-86686] p 586 N85-26720
p 549 A85-35762	Development Center) propulsion wind tunnel (16T) [AD-A151293] p 593 N85-25275	MILITARY OPERATIONS
LOW ASPECT RATIO WINGS A numerical calculation of nonequilibrium flow past a	Fundamental studies of structure borne noise for	Fiber optics applications for MIL-STD-1760
wing in the approximation of a thin shock layer	advanced turboprop applications [NASA-CR-175737] p 612 N85-26320	[AD-A151113] p 575 N85-25251 The evolution of active control technology systems for
p 544 A85-33593 LOW COST	Fluid-dynamic model of a downburst	the 1990's helicopter p 591 N85-26758
Navigation: Accounting for copy p 568 N85-26641	[UTIAS-271] p 609 N85-27441 / MCDONNELL DOUGLAS AIRCRAFT	The NAVTAG (Naval Tactical Game) system and its
LOW DENSITY WIND TUNNELS	C-17 will fill long-haul airlift gap p 570 A85-33850	modification to include the SH-60B helicopter [AD-A152004] p 611 N85-27624
Experimental investigation of heat transfer to bluff cylinders and cones in hypersonic rarefied gas flow	MEASURING INSTRUMENTS Advanced smoke meter development survey and	MILITARY TECHNOLOGY
p 548 A85-35747	analysis	Harrier GR5, second-generation jump jet - Easier ride, greater punch p 571 A85-33870
Low Reynolds number vehicles	[NASA-CR-168287] p 604 N85-25792 Study of acceptance criteria for joint densities in	MIRAGE AIRCRAFT
[AGARD-AG-288] p 560 N85-26666	bituminous airport pavements	Calculation of unsteady transonic flow around a high
LOW SPEED The use of pressure sensing taps on the aircraft wing	[FAA-PM-85-5] p 594 N85-26761 MECHANICAL DRIVES	swept wing p 555 N85-25184 MIRAGE 3 AIRCRAFT
as sensor for flight control systems p 606 N85-26660	A 2400 kW lightweight helicopter transmission with	Tensile and fracture toughness properties of Mirage III
LOW SPEED WIND TUNNELS An experiment research of boundary layer control	/split-torque gear trains [ASME PAPER 84-DET-91] p 580 A85-33773	spars [AR-003-019] p 605 N85-25899
technique for multi-component airfoils	MECHANICAL PROPERTIES	MISALIGNMENT
p 550 A85-35775 Low-speed wind tunnel testing /2nd edition/ Book	Modification of titanium powder metallurgy alloy microstructures by strain energizing and rapid	Load sharing in a planetary gear stage in the presence
p 592 A85-35804	omni-directional compaction p 596 A85-35524 MELTING POINTS	of gear errors and misalignment [ASME PAPER 84-DET-54] p 580 A85-33768
LUMINAIRES Radioluminescent lighting for rural Alaskan runway	Jet fuel property changes and their effect on producibility	MISSILE CONTROL
lighting and marking	and cost in the U.S., Canada, and Europe [NASA-CR-174840] p.598 N85-27012	An analog CMOS autopilot p 583 A85-34096
[DE85-007022] p 594 N85-26764 Acceptability testing of radioluminescent lights for	MEMORY (COMPUTERS)	MISSILE DESIGN Simulation: A tool for cost-effective systems design and
VFR-night air taxi operations	Trends in computational capabilities for fluid dynamics p 601 N85-25172	live test reduction p 613 N85-26657
DE85-007303 p 594 N85-26765	MENTAL PERFORMANCE	MISSILE SYSTEMS Simulation: A tool for cost-effective systems design and
	Hygienic evaluation of noise in living quarters near an	
M		live test reduction p 613 N85-26657
M	airport p 608 A85-33579 METAL COATINGS	MISSION PLANNING
MACH NUMBER	airport p 608 A85-33579 METAL COATINGS Coating composition and the formation of protective	•
MACH NUMBER Near-sonic subsonic flow around a profile - In particular: the foot-point structure of a shock and the flow-reverse	airport p 608 A85-33579 METAL COATINGS Coating composition and the formation of protective oxide layers at high temperatures p 596 A85-36234 Effects of surface chemistry on hot corrosion life	MISSION PLANNING The development of a performance and mission planning program for the A-7E aircraft [AD-A151717] p 576 N85-25258
MACH NUMBER Near-sonic subsonic flow around a profile - In particular: the foot-point structure of a shock and the flow-reverse theorem p 553 A85-36342	airport p 608 A85-33579 METAL COATINGS Coating composition and the formation of protective oxide layers at high temperatures p 596 A85-36234 Effects of surface chemistry on hot corrosion life [NASA-CR-174915] p 582 N85-26711	MISSION PLANNING The development of a performance and mission planning program for the A-7E aircraft [AD-A151717] p 576 N85-25258 MIXERS
MACH NUMBER Near-sonic subsonic flow around a profile - In particular: the foot-point structure of a shock and the flow-reverse theorem p 553 A85-36342 Mach-10 high Reynolds number development in the NSWC (Naval Surface Weapons Center) hypervelocity	airport p 608 A85-33579 METAL COATINGS Coating composition and the formation of protective oxide layers at high temperatures p 596 A85-36234 Effects of surface chemistry on hot corrosion life NASA-CR-174915 p 582 N85-26711 METAL FATIGUE Application of laboratory test data to engineering design	MISSION PLANNING The development of a performance and mission planning program for the A-7E aircraft [AD-A151717] p 576 N85-25258
MACH NUMBER Near-sonic subsonic flow around a profile - In particular: the foot-point structure of a shock and the flow-reverse theorem p 553 A85-36342 Mach-10 high Reynolds number development in the NSWC (Naval Surface Weapons Center) hypervelocity facility	airport p 608 A85-33579 METAL COATINGS Coating composition and the formation of protective oxide layers at high temperatures p 596 A85-36234 Effects of surface chemistry on hot corrosion life [NASA-CR-174915] p 582 N85-26711 METAL FATIGUE Application of laboratory test data to engineering design stress corrosion threshold data applied to structural	MISSION PLANNING The development of a performance and mission planning program for the A-7E aircraft [AD-A151717] p 576 N85-25258 MIXERS Performance estimation for turbofans with and without mixers p 580 A85-34014 MIXING
MACH NUMBER Near-sonic subsonic flow around a profile - In particular: the foot-point structure of a shock and the flow-reverse theorem p 553 A85-36342 Mach-10 high Reynolds number development in the NSWC (Naval Surface Weapons Center) hypervelocity facility [AD-A151241] p 593 N85-25274 Measurements of the symmetric aerodynamic	airport p 608 A85-33579 METAL COATINGS Coating composition and the formation of protective oxide layers at high temperatures p 596 A85-36234 Effects of surface chemistry on hot corrosion life NASA-CR-174915 p 582 N85-26711 METAL FATIGUE Application of laboratory test data to engineering design stress corrosion threshold data applied to structural failure p 599 A85-33630 METAL OXIDES	MISSION PLANNING The development of a performance and mission planning program for the A-7E aircraft [AD-A151717] p 576 N85-25258 MIXERS Performance estimation for turbofans with and without mixers p 580 A85-34014
MACH NUMBER Near-sonic subsonic flow around a profile - In particular: the foot-point structure of a shock and the flow-reverse theorem p 553 A85-36342 Mach-10 high Reynolds number development in the NSWC (Naval Surface Weapons Center) hypervelocity facility [AD-A151241] p 593 N85-25274 Measurements of the symmetric aerodynamic coefficients for flat faced cylinders in the angle of attack	airport p 608 A85-33579 METAL COATINGS Coating composition and the formation of protective oxide layers at high temperatures p 596 A85-36234 Effects of surface chemistry on hot corrosion life NASA-CR-174915 p 582 N85-26711 METAL FATIGUE Application of laboratory test data to engineering design stress corrosion threshold data applied to structural failure p 599 A85-33630 METAL OXIDES Coating composition and the formation of protective	MISSION PLANNING The development of a performance and mission planning program for the A-7E aircraft [AD-A151717] p 576 N85-25258 MIXERS Performance estimation for turbofans with and without mixers p 580 A85-34014 MIXING Evaluation of experimental epoxy monomers [NASA-TM-87476] p 597 N85-26996 MODELS
MACH NUMBER Near-sonic subsonic flow around a profile - In particular: the foot-point structure of a shock and the flow-reverse theorem p 553 A85-36342 Mach-10 high Reynolds number development in the NSWC (Naval Surface Weapons Center) hypervelocity facility [AD-A151241] p 593 N85-25274 Measurements of the symmetric aerodynamic coefficients for flat faced cylinders in the angle of attack regime 0 to 90 deg for transonic and supersonic speeds [FFA-TN-1984-04] p 561 N85-26675	airport p 608 A85-33579 METAL COATINGS Coating composition and the formation of protective oxide layers at high temperatures p 596 A85-36234 Effects of surface chemistry on hot corrosion life [NASA-CR-174915] p 582 N85-26711 METAL FATIGUE Application of laboratory test data to engineering design	MISSION PLANNING The development of a performance and mission planning program for the A-7E aircraft [AD-A151717] p 576 N85-25258 MIXERS Performance estimation for turbofans with and without mixers p 580 A85-34014 MIXING Evaluation of experimental epoxy monomers [NASA-TM-87476] p 597 N85-26996 MODELS Study of longitudinal landing flying qualities evaluation
MACH NUMBER Near-sonic subsonic flow around a profile - In particular: the foot-point structure of a shock and the flow-reverse theorem p.553 A85-36342 Mach-10 high Reynolds number development in the NSWC (Naval Surface Weapons Center) hypervelocity facility [AD-A151241] p.593 N85-25274 Measurements of the symmetric aerodynamic coefficients for flat faced cylinders in the angle of attack regime 0 to 90 deg for transonic and supersonic speeds [FFA-TN-1984-04] p.561 N85-26675 MAGNETIC BEARINGS	airport p 608 A85-33579 METAL COATINGS Coating composition and the formation of protective oxide layers at high temperatures p 596 A85-36234 Effects of surface chemistry on hot corrosion life NASA-CR-174915 p 582 N85-26711 METAL FATIGUE Application of laboratory test data to engineering design stress corrosion threshold data applied to structural failure p 599 A85-33630 METAL OXIDES Coating composition and the formation of protective oxide layers at high temperatures p 596 A85-36234 METALLIZING Electroforming of complex parts and heat exchanger	MISSION PLANNING The development of a performance and mission planning program for the A-7E aircraft [AD-A151717] p 576 N85-25258 MIXERS Performance estimation for turbofans with and without mixers p 580 A85-34014 MIXING Evaluation of experimental epoxy monomers [NASA-TM-87476] p 597 N85-26996 MODELS
MACH NUMBER Near-sonic subsonic flow around a profile - In particular: the foot-point structure of a shock and the flow-reverse theorem p 553 A85-36342 Mach-10 high Reynolds number development in the NSWC (Naval Surface Weapons Center) hypervelocity facility [AD-A151241] p 593 N85-25274 Measurements of the symmetric aerodynamic coefficients for flat faced cylinders in the angle of attack regime 0 to 90 deg for transonic and supersonic speeds [FFA-TN-1984-04] p 561 N85-26675 MAGNETIC BEARINGS Adaptive control of an elastic rotor with a magnetic bearing p 600 A85-36321	airport p 608 A85-33579 METAL COATINGS Coating composition and the formation of protective oxide layers at high temperatures p 596 A85-36234 Effects of surface chemistry on hot corrosion life NASA-CR-174915 p 582 N85-26711 METAL FATIGUE Application of laboratory test data to engineering design	MISSION PLANNING The development of a performance and mission planning program for the A-7E aircraft [AD-A151717] p 576 N85-25258 MIXERS Performance estimation for turbofans with and without mixers p 580 A85-34014 MIXING Evaluation of experimental epoxy monomers [NASA-TM-87476] p 597 N85-26996 MODELS Study of longitudinal landing flying qualities evaluation using pilot model theory [AD-A152194] p 577 N85-26702 MOLECULAR INTERACTIONS
MACH NUMBER Near-sonic subsonic flow around a profile - In particular: the foot-point structure of a shock and the flow-reverse theorem p.553 A85-36342 Mach-10 high Reynolds number development in the NSWC (Naval Surface Weapons Center) hypervelocity facility [AD-A151241] p.593 N85-25274 Measurements of the symmetric aerodynamic coefficients for flat faced cylinders in the angle of attack regime 0 to 90 deg for transonic and supersonic speeds [FFA-TN-1984-04] p.561 N85-26675 MAGNETIC BEARINGS Adaptive control of an elastic rotor with a magnetic bearing p.600 A85-36321 MAGNETIC SUSPENSION	airport p 608 A85-33579 METAL COATINGS Coating composition and the formation of protective oxide layers at high temperatures p 596 A85-36234 Effects of surface chemistry on hot corrosion life [NASA-CR-174915] p 582 N85-26711 METAL FATIGUE Application of laboratory test data to engineering design stress corrosion threshold data applied to structural failure p 599 A85-39630 METAL OXIDES Coating composition and the formation of protective oxide layers at high temperatures p 596 A85-36234 METALLIZING Electroforming of complex parts and heat exchanger systems	MISSION PLANNING The development of a performance and mission planning program for the A-7E aircraft [AD-A151717] p 576 N85-25258 MIXERS Performance estimation for turbofans with and without mixers p 580 A85-34014 MIXING Evaluation of experimental epoxy monomers [NASA-TM-87476] p 597 N85-26996 MODELS Study of longitudinal landing flying qualities evaluation using pilot model theory [AD-A152194] p 577 N85-26702 MOLECULAR INTERACTIONS Design and testing of axisymmetric nozzles for ion-molecule reaction studies between 20 K and 160 K
MACH NUMBER Near-sonic subsonic flow around a profile - In particular: the foot-point structure of a shock and the flow-reverse theorem p 553 A85-96342 Mach-10 high Reynolds number development in the NSWC (Naval Surface Weapons Center) hypervelocity facility [AD-A151241] p 593 N85-25274 Measurements of the symmetric aerodynamic coefficients for flat faced cylinders in the angle of attack regime 0 to 90 deg for transonic and supersonic speeds [FFA-TN-1984-04] p 561 N85-26675 MAGNETIC BEARINGS Adaptive control of an elastic rotor with a magnetic bearing p 600 A85-36321 MAGNETIC SUSPENSION Study on needs for a magnetic suspension system operating with a transonic wind tunnel	airport p 608 A85-33579 METAL COATINGS Coating composition and the formation of protective oxide layers at high temperatures p 596 A85-36234 Effects of surface chemistry on hot corrosion life [NASA-CR-174915] p 582 N85-26711 METAL FATIGUE Application of laboratory test data to engineering design stress corrosion threshold data applied to structural failure p 599 A85-33630 METAL OXIDES Coating composition and the formation of protective oxide layers at high temperatures p 596 A85-36234 METALLIZING Electroforming of complex parts and heat exchanger systems [MBB-Z-42-85-OE] p 599 A85-35256 METEOROLOGICAL FLIGHT The history and evolution of aeronautical meteorology p 608 A85-35957	MISSION PLANNING The development of a performance and mission planning program for the A-7E aircraft [AD-A151717] p 576 N85-25258 MIXERS Performance estimation for turbofans with and without mixers p 580 A85-34014 MIXING Evaluation of experimental epoxy monomers [NASA-TM-87476] p 597 N85-26996 MODELS Study of longitudinal landing flying qualities evaluation using pilot model theory [AD-A152194] p 577 N85-26702 MOLECULAR INTERACTIONS Design and testing of axisymmetric nozzles for ion-molecule reaction studies between 20 K and 160 K p 596 A85-33537
MACH NUMBER Near-sonic subsonic flow around a profile - In particular: the foot-point structure of a shock and the flow-reverse theorem p 553 A85-36342 Mach-10 high Reynolds number development in the NSWC (Naval Surface Weapons Center) hypervelocity facility [AD-A151241] p 593 N85-25274 Measurements of the symmetric aerodynamic coefficients for flat faced cylinders in the angle of attack regime 0 to 90 deg for transonic and supersonic speeds [FFA-TN-1984-04] p 561 N85-26675 MAGNETIC BEARINGS Adaptive control of an elastic rotor with a magnetic bearing p 600 A85-36321 MAGNETIC SUSPENSION Study on needs for a magnetic suspension system	airport p 608 A85-33579 METAL COATINGS Coating composition and the formation of protective oxide layers at high temperatures p 596 A85-36234 Effects of surface chemistry on hot corrosion life [NASA-CR-174915] p 582 N85-26711 METAL FATIGUE Application of laboratory test data to engineering design stress corrosion threshold data applied to structural failure p 599 A85-33630 METAL OXIDES Coating composition and the formation of protective oxide layers at high temperatures p 596 A85-36234 METALLIZING Electroforming of complex parts and heat exchanger systems [MBB-Z-42-85-OE] p 599 A85-35256 METEOROLOGICAL FLIGHT The history and evolution of aeronautical meteorology	MISSION PLANNING The development of a performance and mission planning program for the A-7E aircraft [AD-A151717] p 576 N85-25258 MIXERS Performance estimation for turbofans with and without mixers p 580 A85-34014 MIXING Evaluation of experimental epoxy monomers [NASA-TM-87476] p 597 N85-26996 MODELS Study of longitudinal landing flying qualities evaluation using pilot model theory [AD-A152194] p 577 N85-26702 MOLECULAR INTERACTIONS Design and testing of axisymmetric nozzles for ion-molecule reaction studies between 20 K and 160 K
MACH NUMBER Near-sonic subsonic flow around a profile - In particular: the foot-point structure of a shock and the flow-reverse theorem p 553 A85-36342 Mach-10 high Reynolds number development in the NSWC (Naval Surface Weapons Center) hypervelocity facility [AD-A151241] p 593 N85-25274 Measurements of the symmetric aerodynamic coefficients for flat faced cylinders in the angle of attack regime 0 to 90 deg for transonic and supersonic speeds [FFA-TN-1984-04] p 561 N85-26675 MAGNETIC BEARINGS Adaptive control of an elastic rotor with a magnetic bearing p 600 A85-36321 MAGNETIC SUSPENSION Study on needs for a magnetic suspension system operating with a transonic wind tunnel [NASA-CR-3900] p 593 N85-26759 MAGNETOMETERS The use of a self-compensated magnetometer in an	airport p 608 A85-33579 METAL COATINGS Coating composition and the formation of protective oxide layers at high temperatures p 596 A85-36234 Effects of surface chemistry on hot corrosion life [NASA-CR-174915] p 582 N85-26711 METAL FATIGUE Application of laboratory test data to engineering design stress corrosion threshold data applied to structural failure p 599 A85-33630 METAL OXIDES Coating composition and the formation of protective oxide layers at high temperatures p 596 A85-36234 METALLIZING Electroforming of complex parts and heat exchanger systems [MBB-Z-42-85-OE] p 599 A85-35256 METEOROLOGICAL FLIGHT The history and evolution of aeronautical meteorology p 608 A85-35957 METEOROLOGICAL RESEARCH AIRCRAFT The history and evolution of aeronautical meteorology p 608 A85-35957	MISSION PLANNING The development of a performance and mission planning program for the A-7E aircraft [AD-A151717] p 576 N85-25258 MIXERS Performance estimation for turbofans with and without mixers p 580 A85-34014 MIXING Evaluation of experimental epoxy monomers [NASA-TM-87476] p 597 N85-26996 MODELS Study of longitudinal landing flying qualities evaluation using pilot model theory [AD-A152194] p 577 N85-26702 MOLECULAR INTERACTIONS Design and testing of axisymmetric nozzles for ion-molecule reaction studies between 20 K and 160 K p 596 A85-33537 MOMENTUM Investigation of potential and viscous flow effects contributing to dynamic stall
MACH NUMBER Near-sonic subsonic flow around a profile - In particular: the foot-point structure of a shock and the flow-reverse theorem p.553 A85-36342 Mach-10 high Reynolds number development in the NSWC (Naval Surface Weapons Center) hypervelocity facility [AD-A151241] p.593 N85-25274 Measurements of the symmetric aerodynamic coefficients for flat faced cylinders in the angle of attack regime 0 to 90 deg for transonic and supersonic speeds [FFA-TN-1984-04] p.561 N85-26675 MAGNETIC BEARINGS Adaptive control of an elastic rotor with a magnetic bearing p.600 A85-36321 MAGNETIC SUSPENSION Study on needs for a magnetic suspension system operating with a transonic wind tunnel [NASA-CR-3900] p.593 N85-26759 MAGNETOMETERS	airport p 608 A85-33579 METAL COATINGS Coating composition and the formation of protective oxide layers at high temperatures p 596 A85-36234 Effects of surface chemistry on hot corrosion life [NASA-CR-174915] p 582 N85-26711 METAL FATIGUE Application of laboratory test data to engine-ering design stress corrosion threshold data applied to structural failure p 599 A85-33630 METAL OXIDES Coating composition and the formation of protective oxide layers at high temperatures p 596 A85-36234 METALLIZING Electroforming of complex parts and heat exchanger systems [MBB-Z-42-85-OE] p 599 A85-35256 METEOROLOGICAL FLIGHT The history and evolution of aeronautical meteorology p 608 A85-35957 METEOROLOGICAL RESEARCH AIRCRAFT The history and evolution of aeronautical meteorology	MISSION PLANNING The development of a performance and mission planning program for the A-7E aircraft [AD-A151717] p 576 N85-25258 MIXERS Performance estimation for turbofans with and without mixers p 580 A85-34014 MIXING Evaluation of experimental epoxy monomers [NASA-TM-87476] p 597 N85-26996 MODELS Study of longitudinal landing flying qualities evaluation using pilot model theory [AD-A152194] p 577 N85-26702 MOLECULAR INTERACTIONS Design and testing of axisymmetric nozzles for ion-molecule reaction studies between 20 K and 160 K p 596 A85-33537 MOMENTUM Investigation of potential and viscous flow effects
MACH NUMBER Near-sonic subsonic flow around a profile - In particular: the foot-point structure of a shock and the flow-reverse theorem p 553 A85-36342 Mach-10 high Reynolds number development in the NSWC (Naval Surface Weapons Center) hypervelocity facility [AD-A151241] p 593 N85-25274 Measurements of the symmetric aerodynamic coefficients for flat faced cylinders in the angle of attack regime 0 to 90 deg for transonic and supersonic speeds [FFA-TN-1984-04] p 561 N85-26675 MAGNETIC BEARINGS Adaptive control of an elastic rotor with a magnetic bearing p 600 A85-36321 MAGNETIC SUSPENSION Study on needs for a magnetic suspension system operating with a transonic wind tunnel [NASA-CR-3900] p 593 N85-26759 MAGNETOMETERS The use of a self-compensated magnetometer in an economical navigation system for the helicopter p 568 N85-26650 A method of estimating aircraft attitude from fly by wire	airport p 608 A85-33579 METAL COATINGS Coating composition and the formation of protective oxide layers at high temperatures p 596 A85-36234 Effects of surface chemistry on hot corrosion life [NASA-CR-174915] p 582 N85-26711 METAL FATIGUE Application of laboratory test data to engine-ering design stress corrosion threshold data applied to structural failure p 599 A85-33630 METAL OXIDES Coating composition and the formation of protective oxide layers at high temperatures p 599 A85-36234 METALLIZING Electroforming of complex parts and heat exchanger systems [MBB-Z-42-85-OE] p 599 A85-35256 METEOROLOGICAL FLIGHT The history and evolution of aeronautical meteorology p 608 A85-35957 METEOROLOGY The history and evolution of aeronautical meteorology p 608 A85-35957 METEOROLOGY The history and evolution of aeronautical meteorology p 608 A85-35957	MISSION PLANNING The development of a performance and mission planning program for the A-7E aircraft [AD-A151717] p 576 N85-25258 MIXERS Performance estimation for turbofans with and without mixers p 580 A85-34014 MIXING Evaluation of experimental epoxy monomers [NASA-TM-87476] p 597 N85-26996 MODELS Study of longitudinal landing flying qualities evaluation using pilot model theory [AD-A152194] p 577 N85-26702 MOLECULAR INTERACTIONS Design and testing of axisymmetric nozzles for ion-molecule reaction studies between 20 K and 160 K p 596 A85-33537 MOMENTUM Investigation of potential and viscous flow effects contributing to dynamic stall [AD-A151696] p 602 N85-25773 MONOMERS Evaluation of experimental epoxy monomers
MACH NUMBER Near-sonic subsonic flow around a profile - In particular: the foot-point structure of a shock and the flow-reverse theorem p.553 A85-36342 Mach-10 high Reynolds number development in the NSWC (Naval Surface Weapons Center) hypervelocity facility [AD-A151241] p.593 N85-25274 Measurements of the symmetric aerodynamic coefficients for flat faced cylinders in the angle of attack regime 0 to 90 deg for transonic and supersonic speeds [FFA-TN-1984-04] p.561 N85-26675 MAGNETIC BEARINGS Adaptive control of an elastic rotor with a magnetic bearing p.600 A85-36321 MAGNETIC SUSPENSION Study on needs for a magnetic suspension system operating with a transonic wind tunnel [NASA-CR-3900] p.593 N85-26759 MAGNETOMETERS The use of a self-compensated magnetometer in an economical navigation system for the helicopter p.568 N85-26650 A method of estimating aircraft attitude from fly by wire flight control system data p.586 N85-26653	airport p 608 A85-33579 METAL COATINGS Coating composition and the formation of protective oxide layers at high temperatures p 596 A85-36234 Effects of surface chemistry on hot corrosion life [NASA-CR-174915] p 582 N85-26711 METAL FATIGUE Application of laboratory test data to engine-ering design stress corrosion threshold data applied to structural failure p 599 A85-33630 METAL OXIDES Coating composition and the formation of protective oxide layers at high temperatures p 596 A85-36234 METALLIZING Electroforming of complex parts and heat exchanger systems [MBB-Z-42-85-OE] p 599 A85-35256 METEOROLOGICAL FLIGHT The history and evolution of aeronautical meteorology p 608 A85-35957 METEOROLOGICAL RESEARCH AIRCRAFT The history and evolution of aeronautical meteorology p 608 A85-35957 METEOROLOGY The history and evolution of aeronautical meteorology	MISSION PLANNING The development of a performance and mission planning program for the A-7E aircraft [AD-A151717] p 576 N85-25258 MIXERS Performance estimation for turbofans with and without mixers p 580 A85-34014 MIXING Evaluation of experimental epoxy monomers [NASA-TM-87476] p 597 N85-26996 MODELS Study of longitudinal landing flying qualities evaluation using pilot model theory [AD-A152194] p 577 N85-26702 MOLECULAR INTERACTIONS Design and testing of axisymmetric nozzles for ion-molecule reaction studies between 20 K and 160 K p 596 A85-33537 MOMENTUM Investigation of potential and viscous flow effects contributing to dynamic stall [AD-A151696] p 602 N85-25773 MONOMENS Evaluation of experimental epoxy monomers [NASA-TM-87476] p 597 N85-26996
MACH NUMBER Near-sonic subsonic flow around a profile - In particular: the foot-point structure of a shock and the flow-reverse theorem p 553 A85-36324 Mach-10 high Reynolds number development in the NSWC (Naval Surface Weapons Center) hypervelocity facility [AD-A151241] p 593 N85-25274 Measurements of the symmetric aerodynamic coefficients for flat faced cylinders in the angle of attack regime 0 to 90 deg for transonic and supersonic speeds [FFA-TN-1984-04] p 561 N85-26675 MAGNETIC BEARINGS Adaptive control of an elastic rotor with a magnetic bearing p 600 A85-36321 MAGNETIC SUSPENSION Study on needs for a magnetic suspension system operating with a transonic wind tunnel [NASA-CR-3900] p 593 N85-26759 MAGNETOMETERS The use of a self-compensated magnetometer in an economical navigation system for the helicopter p 568 N85-26650 A method of estimating aircraft attitude from fly by wire flight control system data p 586 N85-26653 MAINTENANCE Graphic simulation of a machine-repairman model	airport p 608 A85-33579 METAL COATINGS Coating composition and the formation of protective oxide layers at high temperatures p 596 A85-36234 Effects of surface chemistry on hot corrosion life [NASA-CR-174915] p 582 N85-26711 METAL FATIGUE Application of laboratory test data to engine-ering design stress corrosion threshold data applied to structural failure p 599 A85-33630 METAL OXIDES Coating composition and the formation of protective oxide layers at high temperatures p 596 A85-36234 METALLIZING Electroforming of complex parts and heat exchanger systems [MBB-Z-42-85-OE] p 599 A85-35256 METEOROLOGICAL FLIGHT The history and evolution of aeronautical meteorology p 608 A85-35957 METEOROLOGICAL RESEARCH AIRCRAFT The history and evolution of aeronautical meteorology p 608 A85-35957 METEOROLOGY The history and evolution of aeronautical meteorology p 608 A85-35957 METEOROLOGY The history and evolution of aeronautical meteorology p 608 A85-35957 METHOD OF CHARACTERISTICS The split-coefficient matrix method for supersonic three dimensional flow p 550 A85-35771	MISSION PLANNING The development of a performance and mission planning program for the A-7E aircraft [AD-A151717] p.576 N85-25258 MIXERS Performance estimation for turbofans with and without mixers p.580 A85-34014 MIXING Evaluation of experimental epoxy monomers [NASA-TM-87476] p.597 N85-26996 MODELS Study of longitudinal landing flying qualities evaluation using pilot model theory [AD-A152194] p.577 N85-26702 MOLECULAR INTERACTIONS Design and testing of axisymmetric nozzles for ion-molecule reaction studies between 20 K and 160 K p.596 A85-33537 MOMENTUM Investigation of potential and viscous flow effects contributing to dynamic stall [AD-A151696] p.602 N85-25773 MONOMERS Evaluation of experimental epoxy monomers [NASA-TM-87476] p.597 N85-26996 MONTE CARLO METHOD Knudsen layer characteristics for a highly cooled blunt
MACH NUMBER Near-sonic subsonic flow around a profile - In particular: the foot-point structure of a shock and the flow-reverse theorem p.553 A85-36342 Mach-10 high Reynolds number development in the NSWC (Naval Surface Weapons Center) hypervelocity facility [AD-A151241] p.593 N85-25274 Measurements of the symmetric aerodynamic coefficients for flat faced cylinders in the angle of attack regime 0 to 90 deg for transonic and supersonic speeds [FFA-TN-1984-04] p.561 N85-26675 MAGNETIC BEARINGS Adaptive control of an elastic rotor with a magnetic bearing p.600 A85-36321 MAGNETIC SUSPENSION Study on needs for a magnetic suspension system operating with a transonic wind tunnel [NASA-CR-3900] p.593 N85-26759 MAGNETOMETERS The use of a self-compensated magnetometer in an economical navigation system for the helicopter p.568 N85-26650 A method of estimating aircraft attitude from fly by wire flight control system data p.586 N85-26653 MAINTENANCE Graphic simulation of a machine-repairman model [AD-A151761] p.543 N85-26633	airport p 608 A85-33579 METAL COATINGS Coating composition and the formation of protective oxide layers at high temperatures p 596 A85-36234 Effects of surface chemistry on hot corrosion life [NASA-CR-174915] p 582 N85-26711 METAL FATIGUE Application of laboratory test data to engine-ering design stress corrosion threshold data applied to structural failure p 599 A85-33630 METAL OXIDES Coating composition and the formation of protective oxide layers at high temperatures p 596 A85-36234 METALLIZING Electroforming of complex parts and heat exchanger systems [MBB-Z-42-85-OE] p 599 A85-35256 METEOROLOGICAL FLIGHT The history and evolution of aeronautical meteorology p 608 A85-35957 METEOROLOGICAL RESEARCH AIRCRAFT The history and evolution of aeronautical meteorology p 608 A85-35957 METEOROLOGY The history and evolution of aeronautical meteorology p 608 A85-35957 METEOROLOGY The history and evolution of aeronautical meteorology p 608 A85-35957 METEOROLOGY The history and evolution of aeronautical meteorology p 608 A85-35957 METEOROLOGY The history and evolution of aeronautical meteorology p 608 A85-35957 METHOD OF CHARACTERISTICS The split-coefficient matrix method for supersonic three	MISSION PLANNING The development of a performance and mission planning program for the A-7E aircraft [AD-A151717] p 576 N85-25258 MIXERS Performance estimation for turbofans with and without mixers p 580 A85-34014 MIXING Evaluation of experimental epoxy monomers [NASA-TM-87476] p 597 N85-26996 MODELS Study of longitudinal landing flying qualities evaluation using pilot model theory [AD-A152194] p 577 N85-26702 MOLECULAR INTERACTIONS Design and testing of axisymmetric nozzles for ion-molecule reaction studies between 20 K and 160 K p 596 A85-33537 MOMENTUM Investigation of potential and viscous flow effects contributing to dynamic stall [AD-A151696] p 602 N85-25773 MONOMERS Evaluation of experimental epoxy monomers [NASA-TM-87476] p 597 N85-26996 MONTE CARLO METHOD Knudsen layer characteristics for a highly cooled blunt body in hypersonic rarefied flow p 545 A85-35127
MACH NUMBER Near-sonic subsonic flow around a profile - In particular: the foot-point structure of a shock and the flow-reverse theorem p 553 A85-36324 Mach-10 high Reynolds number development in the NSWC (Naval Surface Weapons Center) hypervelocity facility [AD-A151241] p 593 N85-25274 Measurements of the symmetric aerodynamic coefficients for flat faced cylinders in the angle of attack regime 0 to 90 deg for transonic and supersonic speeds [FFA-TN-1984-04] p 561 N85-26675 MAGNETIC BEARINGS Adaptive control of an elastic rotor with a magnetic bearing p 600 A85-36321 MAGNETIC SUSPENSION Study on needs for a magnetic suspension system operating with a transonic wind tunnel [NASA-CR-3900] p 593 N85-26759 MAGNETOMETERS The use of a self-compensated magnetometer in an economical navigation system for the helicopter p 568 N85-26650 A method of estimating aircraft attitude from fly by wire flight control system data p 586 N85-26653 MAINTENANCE Graphic simulation of a machine-repairman model [AD-A151761] p 543 N85-26633 MAN MACHINE SYSTEMS Errare humanum est human factors contributing to	metal coatings Coating composition and the formation of protective oxide layers at high temperatures p 596 A85-36234 Effects of surface chemistry on hot corrosion life [NASA-CR-174915] p 582 N85-26711 METAL FATIGUE Application of laboratory test data to engine-ering design stress corrosion threshold data applied to structural failure p 599 A85-33630 METAL OXIDES Coating composition and the formation of protective oxide layers at high temperatures p 596 A85-36234 METALLIZING Electroforming of complex parts and heat exchanger systems [MBB-Z-42-85-OE] p 599 A85-35256 METEOROLOGICAL FLIGHT The history and evolution of aeronautical meteorology p 608 A85-35957 METEOROLOGICAL RESEARCH AIRCRAFT The history and evolution of aeronautical meteorology p 608 A85-35957 METEOROLOGY The history and evolution of aeronautical meteorology p 608 A85-35957 METEOROLOGY The history and evolution of aeronautical meteorology p 508 A85-35957 METEOROLOGY The history and evolution of aeronautical meteorology p 508 A85-35957 METEOROLOGY The history and evolution of aeronautical meteorology p 508 A85-35957 METHOD OF CHARACTERISTICS The split-coefficient matrix method for supersonic three dimensional flow p 550 A85-3571 MICROCOMPUTERS Designing aircraft on small computers	MISSION PLANNING The development of a performance and mission planning program for the A-7E aircraft [AD-A151717] p.576 N85-25258 MIXERS Performance estimation for turbofans with and without mixers p.580 A85-34014 MIXING Evaluation of experimental epoxy monomers [NASA-TM-87476] p.597 N85-26996 MODELS Study of longitudinal landing flying qualities evaluation using pilot model theory [AD-A152194] p.577 N85-26702 MOLECULAR INTERACTIONS Design and testing of axisymmetric nozzles for ion-molecule reaction studies between 20 K and 160 K p.596 A85-33537 MOMENTUM Investigation of potential and viscous flow effects contributing to dynamic stall [AD-A151696] p.602 N85-25773 MONOMERS Evaluation of experimental epoxy monomers [NASA-TM-87476] p.597 N85-26996 MONTE CARLO METHOD Knudsen layer characteristics for a highly cooled blunt body in hypersonic rarefied flow p.545 A85-35127 MOORING MOORING
MACH NUMBER Near-sonic subsonic flow around a profile - In particular: the foot-point structure of a shock and the flow-reverse theorem p. 553 A85-36342 Mach-10 high Reynolds number development in the NSWC (Naval Surface Weapons Center) hypervelocity facility [AD-A151241] p. 593 N85-25274 Measurements of the symmetric aerodynamic coefficients for flat faced cylinders in the angle of attack regime 0 to 90 deg for transonic and supersonic speeds [FFA-TN-1984-04] p. 561 N85-26675 MAGNETIC BEARINGS Adaptive control of an elastic rotor with a magnetic bearing p. 600 A85-36321 MAGNETIC SUSPENSION Study on needs for a magnetic suspension system operating with a transonic wind tunnel [NASA-CR-3900] p. 593 N85-26759 MAGNETOMETERS The use of a self-compensated magnetometer in an economical navigation system for the helicopter p. 568 N85-26650 A method of estimating aircraft attitude from fly by wire flight control system data p. 586 N85-26653 MAINTENANCE Graphic simulation of a machine-repairman model [AD-A151761] p. 543 N85-26633 MAN MACHINE SYSTEMS Errare humanum est human factors contributing to aircraft navigation errors p. 567 A85-36429 A comparison of pictorial and speech warning messages	airport p 608 A85-33579 METAL COATINGS Coating composition and the formation of protective oxide layers at high temperatures p 596 A85-36234 Effects of surface chemistry on hot corrosion life [NASA-CR-174915] p 582 N85-26711 METAL FATIGUE Application of laboratory test data to engineering design stress corrosion threshold data applied to structural failure p 599 A85-33630 METAL OXIDES Coating composition and the formation of protective oxide layers at high temperatures p 596 A85-36234 METALLIZING Electroforming of complex parts and heat exchanger systems [MBB-Z-42-85-OE] p 599 A85-35256 METECOROLOGICAL FLIGHT The history and evolution of aeronautical meteorology p 608 A85-35957 METEOROLOGICAL RESEARCH AIRCRAFT The history and evolution of aeronautical meteorology p 608 A85-35957 METECOROLOGY The history and evolution of aeronautical meteorology p 608 A85-35957 METEOROLOGY The history and evolution of aeronautical meteorology p 608 A85-35957 METEOROLOGY The history and evolution of aeronautical meteorology p 508 A85-35957 METEOROLOGY The history and evolution of aeronautical meteorology p 508 A85-35957 METHOD OF CHARACTERISTICS The split-coefficient matrix method for supersonic three dimensional flow p 550 A85-35771 MICROCOMPUTERS Designing aircraft on small computers	MISSION PLANNING The development of a performance and mission planning program for the A-7E aircraft [AD-A151717] p 576 N85-25258 MIXERS Performance estimation for turbofans with and without mixers p 580 A85-34014 MIXING Evaluation of experimental epoxy monomers [NASA-TM-87476] p 597 N85-26996 MODELS Study of longitudinal landing flying qualities evaluation using pilot model theory [AD-A152194] p 577 N85-26702 MOLECULAR INTERACTIONS Design and testing of axisymmetric nozzles for ion-molecule reaction studies between 20 K and 160 K p 596 A85-33537 MOMENTUM Investigation of potential and viscous flow effects contributing to dynamic stall [AD-A151696] p 602 N85-25773 MONOMERS Evaluation of experimental epoxy monomers [NASA-TM-87476] p 597 N85-26996 MONTE CARLO METHOD Knudsen layer characteristics for a highly cooled blunt body in hypersonic rarefied flow p 545 A85-33127 MOORING MOORING Mooring airships p 562 A85-34259 MOTION STABILITY
MACH NUMBER Near-sonic subsonic flow around a profile - In particular: the foot-point structure of a shock and the flow-reverse theorem p 553 A85-36342 Mach-10 high Reynolds number development in the NSWC (Naval Surface Weapons Center) hypervelocity facility [AD-A151241] p 593 N85-25274 Measurements of the symmetric aerodynamic coefficients for flat faced cylinders in the angle of attack regime 0 to 90 deg for transonic and supersonic speeds [FFA-TN-1984-04] p 561 N85-26675 MAGNETIC BEARINGS Adaptive control of an elastic rotor with a magnetic bearing p 600 A85-36321 MAGNETIC SUSPENSION Study on needs for a magnetic suspension system operating with a transonic wind tunnel [NASA-CR-3900] p 593 N85-26759 MAGNETOMETERS The use of a self-compensated magnetometer in an economical navigation system for the helicopter p 568 N85-26650 A method of estimating aircraft attitude from fly by wire flight control system data p 586 N85-26653 MAINTENANCE Graphic simulation of a machine-repairman model [AD-A151761] p 543 N85-26633 MAN MACHINE SYSTEMS Errare humanum est human factors contributing to aircraft navigation errors p 567 A85-36429	airport p 608 A85-33579 METAL COATINGS Coating composition and the formation of protective oxide layers at high temperatures p 596 A85-36234 Effects of surface chemistry on hot corrosion life [NASA-CR-174915] p 592 N85-26711 METAL FATIGUE Application of laboratory test data to engine-ering design stress corrosion threshold data applied to structural failure p 599 A85-33630 METAL OXIDES Coating composition and the formation of protective oxide layers at high temperatures p 596 A85-36234 METALLIZING Electroforming of complex parts and heat exchanger systems [MBB-Z-42-85-OE] p 599 A85-35256 METEOROLOGICAL FLIGHT The history and evolution of aeronautical meteorology p 608 A85-35957 METEOROLOGICAL RESEARCH AIRCRAFT The history and evolution of aeronautical meteorology p 608 A85-35957 METEOROLOGY The history and evolution of aeronautical meteorology p 608 A85-35957 METEOROLOGY The history and evolution of aeronautical meteorology p 508 A85-35957 METEOROLOGY The history and evolution of aeronautical meteorology p 508 A85-35957 METEOROLOGY The history and evolution of aeronautical meteorology p 508 A85-35957 METEOROLOGY The history and evolution of aeronautical meteorology p 508 A85-35957 METEOROLOGY The history and evolution of aeronautical meteorology p 508 A85-35957 METEOROLOGY The pilit-coefficient matrix method for supersonic three dimensional flow p 550 A85-35771 MICROCOMPUTERS Designing aircraft on small computers p 573 A85-36147 Computer assisted flight schedule optimization [AD-A151689] p 611 N85-27623	MISSION PLANNING The development of a performance and mission planning program for the A-7E aircraft [AD-A151717] p 576 N85-25258 MIXERS Performance estimation for turbofans with and without mixers p 580 A85-34014 MIXING Evaluation of experimental epoxy monomers [NASA-TM-87476] p 597 N85-26996 MODELS Study of longitudinal landing flying qualities evaluation using pilot model theory [AD-A152194] p 577 N85-26702 MOLECULAR INTERACTIONS Design and testing of axisymmetric nozzles for ion-molecule reaction studies between 20 K and 160 K p 596 A85-33537 MOMENTUM Investigation of potential and viscous flow effects contributing to dynamic stall [AD-A151696] p 602 N85-25773 MONOMERS Evaluation of experimental epoxy monomers [NASA-TM-87476] p 597 N85-26996 MONTE CARLO METHOD Knudsen layer characteristics for a highly cooled blunt body in hypersonic rarefied flow p 545 A85-35127 MOORING Mooring airships p 562 A85-34259 MOTION STABILITY The effect of the force structure on motion stability p 611 A85-35870
MACH NUMBER Near-sonic subsonic flow around a profile - In particular: the foot-point structure of a shock and the flow-reverse theorem p. 553 A85-36342 Mach-10 high Reynolds number development in the NSWC (Naval Surface Weapons Center) hypervelocity facility [AD-A151241] p. 593 N85-25274 Measurements of the symmetric aerodynamic coefficients for flat faced cylinders in the angle of attack regime 0 to 90 deg for transonic and supersonic speeds [FFA-TN-1984-04] p. 561 N85-26675 MAGNETIC BEARINGS Adaptive control of an elastic rotor with a magnetic bearing p. 600 A85-36321 MAGNETIC SUSPENSION Study on needs for a magnetic suspension system operating with a transonic wind tunnel [NASA-CR-3900] p. 593 N85-26759 MAGNETOMETERS The use of a self-compensated magnetometer in an economical navigation system for the helicopter p. 568 N85-26650 A method of estimating aircraft attitude from fly by wire flight control system data p. 586 N85-26653 MAINTENANCE Graphic simulation of a machine-repairman model [AD-A151761] p. 543 N85-26633 MAN MACHINE SYSTEMS Errare humanum est human factors contributing to aircraft navigation errors p. 567 A85-36429 A comparison of pictorial and speech warning messages in the modern cockpit [AD-A151917] p. 579 N85-26706	airport p 608 A85-33579 METAL COATINGS Coating composition and the formation of protective oxide layers at high temperatures p 596 A85-36234 Effects of surface chemistry on hot corrosion life [NASA-CR-174915] p 582 N85-26711 METAL FATIGUE Application of laboratory test data to engineering design series corrosion threshold data applied to structural failure p 599 A85-33630 METAL OXIDES Coating composition and the formation of protective oxide layers at high temperatures p 596 A85-36234 METALLIZING Electroforming of complex parts and heat exchanger systems [MBB-Z-42-85-OE] p 599 A85-35256 METEOROLOGICAL FLIGHT The history and evolution of aeronautical meteorology p 608 A85-35957 METEOROLOGY The history and evolution of aeronautical meteorology p 608 A85-35957 METEOROLOGY The history and evolution of aeronautical meteorology p 608 A85-35957 METEOROLOGY The history and evolution of aeronautical meteorology p 608 A85-35957 METHOD OF CHARACTERISTICS The split-coefficient matrix method for supersonic three dimensional flow p 550 A85-35771 MICROCOMPUTERS Designing aircraft on small computers p 573 A85-36147 Computer assisted flight schedule optimization [AD-A151689] p 611 N85-27623	MISSION PLANNING The development of a performance and mission planning program for the A-7E aircraft [AD-A151717] p.576 N85-25258 MIXERS Performance estimation for turbofans with and without mixers p.580 A85-34014 MIXING Evaluation of experimental epoxy monomers [NASA-TM-87476] p.597 N85-26996 MODELS Study of longitudinal landing flying qualities evaluation using pilot model theory [AD-A152194] p.577 N85-26702 MOLECULAR INTERACTIONS Design and testing of axisymmetric nozzles for ion-molecule reaction studies between 20 K and 160 K p.596 A85-33537 MOMENTUM Investigation of potential and viscous flow effects contributing to dynamic stall [AD-A151696] p.502 N85-25773 MONOMERS Evaluation of experimental epoxy monomers [NASA-TM-87476] p.597 N85-26996 MONTE CARLO METHOD Knudsen layer characteristics for a highly cooled blunt body in hypersonic rarefied flow p.545 A85-35127 MOORING MOORING MOORING MOORING MOORING MOORING MOORING MOOTOR VEHICLES
MACH NUMBER Near-sonic subsonic flow around a profile - In particular: the foot-point structure of a shock and the flow-reverse theorem p 553 A85-36342 Mach-10 high Reynolds number development in the NSWC (Naval Surface Weapons Center) hypervelocity facility [AD-A151241] p 593 N85-25274 Measurements of the symmetric aerodynamic coefficients for flat faced cylinders in the angle of attack regime 0 to 90 deg for transonic and supersonic speeds [FFA-TN-1984-04] p 561 N85-26675 MAGNETIC BEARINGS Adaptive control of an elastic rotor with a magnetic bearing p 600 A85-36321 MAGNETIC SUSPENSION Study on needs for a magnetic suspension system operating with a transonic wind tunnel [NASA-CR-3900] p 593 N85-26759 MAGNETOMETERS The use of a self-compensated magnetometer in an economical navigation system for the helicopter p 568 N85-26650 A method of estimating aircraft attitude from fly by wire flight control system data p 586 N85-26653 MAINTENANCE Graphic simulation of a machine-repairman model [AD-A151761] p 543 N85-26633 MAN MACHINE SYSTEMS Errare humanum est human factors contributing to aircraft navigation errors p 567 A85-36429 A comparison of pictorial and speech warning messages in the modern cockpit [AD-A151917] p 579 N85-26706 MANAGEMENT SYSTEMS National Airspace System Plan: Facilities, equipment and associated development p 559 N85-26692	metal coating composition and the formation of protective oxide layers at high temperatures p 596 A85-36234 Effects of surface chemistry on hot corrosion life [NASA-CR-174915] p 582 N85-26711 METAL FATIGUE Application of laboratory test data to engineering design stress corrosion threshold data applied to structural failure p 599 A85-33630 METAL OXIDES Coating composition and the formation of protective oxide layers at high temperatures p 596 A85-36234 METALLIZING Electroforming of complex parts and heat exchanger systems [MBB-Z-42-85-OE] p 599 A85-35256 METEOROLOGICAL FLIGHT The history and evolution of aeronautical meteorology p 608 A85-35957 METEOROLOGICAL FLIGHT The history and evolution of aeronautical meteorology p 608 A85-35957 METEOROLOGICAL RESEARCH AIRCRAFT The history and evolution of aeronautical meteorology p 608 A85-35957 METEOROLOGICAL RESEARCH AIRCRAFT The history and evolution of aeronautical meteorology p 608 A85-35957 METEOROLOGY The history and evolution of aeronautical meteorology p 508 A85-35957 METEOROLOGY METEOROLOGY The bistory and evolution of aeronautical meteorology p 508 A85-35957 METEOROLOGY METEOROLOGY The bistory and evolution of aeronautical meteorology p 508 A85-35957 METEOROLOGY MICROCOMPUTERS Designing aircraft on small computers p 573 A85-36147 Computer assisted flight schedule optimization [AD-A151689] p 611 N85-27623 MICROSTRUCTURE Modification of titanium powder metallurgy alloy microstructures by strain energizing and rapid omni-directional compaction p 596 A85-35524	MISSION PLANNING The development of a performance and mission planning program for the A-7E aircraft [AD-A151717] p 576 N85-25258 MIXERS Performance estimation for turbofans with and without mixers p 580 A85-34014 MIXING Evaluation of experimental epoxy monomers [NASA-TM-87476] p 597 N85-26996 MODELS Study of longitudinal landing flying qualities evaluation using pilot model theory [AD-A152194] p 577 N85-26702 MOLECULAR INTERACTIONS Design and testing of axisymmetric nozzles for ion-molecule reaction studies between 20 K and 160 K p 596 A85-33537 MOMENTUM Investigation of potential and viscous flow effects contributing to dynamic stall [AD-A151696] p 602 N85-25773 MONOMERS Evaluation of experimental epoxy monomers [NASA-TM-87476] p 597 N85-26996 MONTE CARLO METHOD Knudsen layer characteristics for a highly cooled blunt body in hypersonic rarefied flow p 545 A85-35127 MOORING Mooring airships p 562 A85-34259 MOTION STABILITY The effect of the force structure on motion stability p 611 A85-35870 MOTOR VEHICLES USSR report: Transportation [JPRS-UTR-84-015] p 542 N85-25192
MACH NUMBER Near-sonic subsonic flow around a profile - In particular: the foot-point structure of a shock and the flow-reverse theorem p 553 A85-36342 Mach-10 high Reynolds number development in the NSWC (Naval Surface Weapons Center) hypervelocity facility [AD-A151241] p 593 N85-25274 Measurements of the symmetric aerodynamic coefficients for flat faced cylinders in the angle of attack regime 0 to 90 deg for transonic and supersonic speeds [FFA-TN-1984-04] p 561 N85-26675 MAGNETIC BEARINGS Adaptive control of an elastic rotor with a magnetic bearing p 600 A85-36321 MAGNETIC SUSPENSION Study on needs for a magnetic suspension system operating with a transonic wind tunnel [NASA-CR-3900] p 593 N85-26759 MAGNETOMETERS The use of a self-compensated magnetometer in an economical navigation system for the helicopter p 568 N85-26650 A method of estimating aircraft attitude from fly by wire flight control system data p 596 N85-26653 MAINTENANCE Graphic simulation of a machine-repairman model [AD-A151761] p 543 N85-26633 MAN MACHINE SYSTEMS Errare humanum est human factors contributing to aircraft navigation errors p 567 A85-36429 A comparison of pictorial and speech warning messages in the modern cockpit [AD-A151917] p 579 N85-26706 MANAGEMENT SYSTEMS National Airspace System Plan: Facilities, equipment and associated development p 569 N85-26692	airport p 608 A85-33579 METAL COATINGS Coating composition and the formation of protective oxide layers at high temperatures p 596 A85-36234 Effects of surface chemistry on hot corrosion life [NASA-CR-174915] p 582 N85-26711 METAL FATIGUE Application of laboratory test data to engineering design	MISSION PLANNING The development of a performance and mission planning program for the A-7E aircraft [AD-A151717] p.576 N85-25258 MIXERS Performance estimation for turbofans with and without mixers p.580 A85-34014 MIXING Evaluation of experimental epoxy monomers [NASA-TM-87476] p.597 N85-26996 MODELS Study of longitudinal landing flying qualities evaluation using pilot model theory [AD-A152194] p.577 N85-26702 MOLECULAR INTERACTIONS Design and testing of axisymmetric nozzles for ion-molecule reaction studies between 20 K and 160 K p.596 A85-33537 MOMENTUM Investigation of potential and viscous flow effects contributing to dynamic stall [AD-A151696] p.602 N85-25773 MONOMERS Evaluation of experimental epoxy monomers [NASA-TM-87476] p.597 N85-26996 MONTE CARLO METHOD Knudsen layer characteristics for a highly cooled blunt body in hypersonic rarefied flow p.545 A85-35127 MOORING MOORING MOORING MOORING MOORING MOORING MOORING MOORING MOORING The effect of the force structure on motion stability p.611 A85-35870 MOTOR VEHICLES USSR report: Transportation [JPRS-UTR-84-015] p.542 N85-25192 USSR report: Transportation
MACH NUMBER Near-sonic subsonic flow around a profile - In particular: the foot-point structure of a shock and the flow-reverse theorem p 553 A85-36342 Mach-10 high Reynolds number development in the NSWC (Naval Surface Weapons Center) hypervelocity facility [AD-A151241] p 593 N85-25274 Measurements of the symmetric aerodynamic coefficients for flat faced cylinders in the angle of attack regime 0 to 90 deg for transonic and supersonic speeds [FFA-TN-1984-04] p 561 N85-26675 MAGNETIC BEARINGS Adaptive control of an elastic rotor with a magnetic bearing p 600 A85-36321 MAGNETIC SUSPENSION Study on needs for a magnetic suspension system operating with a transonic wind tunnel [NASA-CR-3900] MAGNETOMETERS The use of a self-compensated magnetometer in an economical navigation system for the helicopter p 568 N85-26650 A method of estimating aircraft attitude from fly by wire flight control system data p 586 N85-26653 MAINTENANCE Graphic simulation of a machine-repairman model [AD-A151761] p 543 N85-26633 MANNENANCE Graphic simulation of a machine-repairman model [AD-A151761] p 547 N85-26633 MANNENANCE Graphic simulation of a machine-repairman model [AD-A151761] p 547 N85-26633 MANNENANCHINE SYSTEMS Errare humanum est human factors contributing to aircraft navigation errors p 567 A85-36429 A comparison of pictorial and speech warning messages in the modern cockpit [AD-A151917] p 579 N85-26706 MANAGEMENT SYSTEMS National Airspace System Plan: Facilities, equipment and associated development p 569 N85-26692 MANUEVERS Harrier p 576 N85-26595	metal coatings Coating composition and the formation of protective oxide layers at high temperatures p 596 A85-36234 Effects of surface chemistry on hot corrosion life [NASA-CR-174915] p 582 N85-26711 METAL FATIGUE Application of laboratory test data to engineering design stress corrosion threshold data applied to structural failure p 599 A85-33630 METAL OXIDES Coating composition and the formation of protective oxide layers at high temperatures p 596 A85-36234 METALLIZING Electroforming of complex parts and heat exchanger systems [MBB-Z-42-85-OE] p 599 A85-35256 METEOROLOGICAL FLIGHT The history and evolution of aeronautical meteorology p 608 A85-35957 METEOROLOGICAL RESEARCH AIRCRAFT The history and evolution of aeronautical meteorology p 608 A85-35957 METEOROLOGY The history and evolution of aeronautical meteorology p 608 A85-35957 METEOROLOGY The history and evolution of aeronautical meteorology p 608 A85-35957 METEOROLOGY The bistory and evolution of aeronautical meteorology p 608 A85-35957 METEOROLOGY The bistory and evolution of aeronautical meteorology p 608 A85-35957 METEOROLOGY The bistory and evolution of aeronautical meteorology p 608 A85-35957 METEOROLOGY The bistory and evolution of aeronautical meteorology p 608 A85-35957 METHOD OF CHARACTERISTICS The split-coefficient matrix method for supersonic three dimensional flow p 550 A85-35771 MICROCOMPUTERS Designing aircraft on small computers p 573 A85-36147 Computer assisted flight schedule optimization [AD-A151689] p 611 N85-27623 MICROSTRUCTURE Modification of titanium powder metallurgy alloy microstructures by strain energizing and rapid omni-directional compaction p 596 A85-35524 MICROWAVE LANDING SYSTEMS MLS exists - We have tested it p 567 A85-36430 MILITARY AIRCRAFT	MISSION PLANNING The development of a performance and mission planning program for the A-7E aircraft [AD-A151717] p 576 N85-25258 MIXERS Performance estimation for turbofans with and without mixers p 580 A85-34014 MIXING Evaluation of experimental epoxy monomers [NASA-TM-87476] p 597 N85-26996 MODELS Study of longitudinal landing flying qualities evaluation using pilot model theory [AD-A152194] p 577 N85-26702 MOLECULAR INTERACTIONS Design and testing of axisymmetric nozzles for ion-molecule reaction studies between 20 K and 160 K p 596 A85-33537 MOMENTUM Investigation of potential and viscous flow effects contributing to dynamic stall [AD-A151696] p 602 N85-25773 MONDERS Evaluation of experimental epoxy monomers [NASA-TM-87476] p 597 N85-26996 MONTE CARLO METHOD Knudsen layer characteristics for a highly cooled blunt body in hypersonic rarefied flow p 545 A85-35127 MOORING Mooring airships p 562 A85-34259 MOTION STABILITY The effect of the force structure on motion stability p 611 A85-35870 MOTOR VEHICLES USSR report: Transportation [JPRS-UTR-84-015] p 564 N85-25229 MOVING TARGET INDICATORS
MACH NUMBER Near-sonic subsonic flow around a profile - In particular: the foot-point structure of a shock and the flow-reverse theorem p 553 A85-36342 Mach-10 high Reynolds number development in the NSWC (Naval Surface Weapons Center) hypervelocity facility [AD-A151241] p 593 N85-25274 Measurements of the symmetric aerodynamic coefficients for flat faced cylinders in the angle of attack regime 0 to 90 deg for transonic and supersonic speeds [FFA-TN-1984-04] p 561 N85-26675 MAGNETIC BEARINGS Adaptive control of an elastic rotor with a magnetic bearing p 600 A85-36321 MAGNETIC SUSPENSION Study on needs for a magnetic suspension system operating with a transonic wind tunnel [NASA-CR-3900] p 593 N85-26759 MAGNETOMETERS The use of a self-compensated magnetometer in an economical navigation system for the helicopter p 568 N85-26650 A method of estimating aircraft attitude from fly by wire flight control system data p 586 N85-26653 MAINTENANCE Graphic simulation of a machine-repairman model [AD-A151761] p 543 N85-26633 MAN MACHINE SYSTEMS Errare humanum est human factors contributing to aircraft navigation errors p 567 A85-36429 A comparison of pictorial and speech warning messages in the modern cockpit [AD-A151917] p 579 N85-26706 MANAGEMENT SYSTEMS National Airspace System Plan: Facilities, equipment and associated development p 569 N85-26692 MANUEVERS Harrier p 576 N85-26595 MANUEVERS Fiber optics applications for MIL-STD-1760	metal coatings Coating composition and the formation of protective oxide layers at high temperatures p 596 A85-36234 Effects of surface chemistry on hot corrosion life [NASA-CR-174915] p 582 N85-26711 METAL FATIGUE Application of laboratory test data to engineering design stress corrosion threshold data applied to structural failure p 599 A85-33630 METAL OXIDES Coating composition and the formation of protective oxide layers at high temperatures p 596 A85-36234 METALLIZING Electroforming of complex parts and heat exchanger systems [MBB-Z-42-85-OE] p 599 A85-35256 METEOROLOGICAL FLIGHT The history and evolution of aeronautical meteorology p 608 A85-35957 METEOROLOGICAL RESEARCH AIRCRAFT The history and evolution of aeronautical meteorology p 608 A85-35957 METEOROLOGY The history and evolution of aeronautical meteorology p 608 A85-35957 METHOD OF CHARACTERISTICS The split-coefficient matrix method for supersonic three dimensional flow p 550 A85-35771 MICROCOMPUTERS Designing aircraft on small computers p 573 A85-36147 Computer assisted flight schedule optimization [AD-A151689] p 611 N85-27623 MICROSTRUCTURE Modification of titanium powder metallurgy alloy microstructures by strain energizing and rapid omni-directional compaction p 596 A85-36430 MICROWAVE LANDING SYSTEMS MLS exists - We have tested it p 567 A85-36430	MISSION PLANNING The development of a performance and mission planning program for the A-7E aircraft [AD-A151717] p 576 N85-25258 MIXERS Performance estimation for turbofans with and without mixers p 580 A85-34014 MIXING Evaluation of experimental epoxy monomers [NASA-TM-87476] p 597 N85-26996 MODELS Study of longitudinal landing flying qualities evaluation using pilot model theory [AD-A152194] p 577 N85-26702 MOLECULAR INTERACTIONS Design and testing of axisymmetric nozzles for ion-molecule reaction studies between 20 K and 160 K p 596 A85-33537 MOMENTUM Investigation of potential and viscous flow effects contributing to dynamic stall [AD-A151696] p 602 N85-25773 MONOMERS Evaluation of experimental epoxy monomers [NASA-TM-87476] p 597 N85-26996 MONTE CARLO METHOD Knudsen layer characteristics for a highly cooled blunt body in hypersonic rarefied flow p 545 A85-35127 MOORING MOORING Mooring airships p 562 A85-34259 MOTION STABILITY The effect of the force structure on motion stability p 611 A85-35870 MOTOR VEHICLES USSR report: Transportation [JPRS-UTR-84-015] p 542 N85-25229 MOVING TARGET INDICATORS Moving target, distributed, real-time simulation using
MACH NUMBER Near-sonic subsonic flow around a profile - In particular: the foot-point structure of a shock and the flow-reverse theorem p 553 A85-36342 Mach-10 high Reynolds number development in the NSWC (Naval Surface Weapons Center) hypervelocity facility [AD-A151241] p 593 N85-25274 Measurements of the symmetric aerodynamic coefficients for flat faced cylinders in the angle of attack regime 0 to 90 deg for transonic and supersonic speeds [FFA-TN-1984-04] p 561 N85-26675 MAGNETIC BEARINGS Adaptive control of an elastic rotor with a magnetic bearing p 600 A85-36321 MAGNETIC SUSPENSION Study on needs for a magnetic suspension system operating with a transonic wind tunnel [NASA-CR-3900] MAGNETOMETERS The use of a self-compensated magnetometer in an economical navigation system for the helicopter p 568 N85-26650 A method of estimating aircraft attitude from fly by wire flight control system data p 586 N85-26653 MAINTENANCE Graphic simulation of a machine-repairman model [AD-A151761] p 543 N85-26633 MAN MACHINE SYSTEMS Errare humanum est human factors contributing to aircraft navigation errors p 567 A85-36429 A comparison of pictorial and speech warning messages in the modern cockpit [AD-A151791] p 579 N85-26706 MANAGEMENT SYSTEMS National Airspace System Plan: Facilities, equipment and associated development p 569 N85-26692 MANUFACTURING Fiber optics applications for MIL-STD-1760 [AD-A151113] MARINE TRANSPORTATION	airport p 608 A85-33579 METAL COATINGS Coating composition and the formation of protective oxide layers at high temperatures p 596 A85-36234 Effects of surface chemistry on hot corrosion life [NASA-CR-174915] p 582 N85-26711 METAL FATIGUE Application of laboratory test data to engineering design stress corrosion threshold data applied to structural failure p 599 A85-33630 METAL OXIDES Coating composition and the formation of protective oxide layers at high temperatures p 596 A85-36234 METALLIZING Electroforming of complex parts and heat exchanger systems [MBB-Z-42-85-OE] p 599 A85-35256 METEOROLOGICAL FLIGHT The history and evolution of aeronautical meteorology p 608 A85-35957 METEOROLOGICAL RESEARCH AIRCRAFT The history and evolution of aeronautical meteorology p 608 A85-35957 METEOROLOGY The history and evolution of aeronautical meteorology p 608 A85-35957 METEOROLOGY The pistory and evolution of aeronautical meteorology p 608 A85-35957 METHOD OF CHARACTERISTICS The split-coefficient matrix method for supersonic three dimensional flow p 550 A85-35711 MICROCOMPUTERS Designing aircraft on small computers	MISSION PLANNING The development of a performance and mission planning program for the A-7E aircraft [AD-A151717] p 576 N85-25258 MIXERS Performance estimation for turbofans with and without mixers p 580 A85-34014 MIXING Evaluation of experimental epoxy monomers [NASA-TM-87476] p 597 N85-26996 MODELS Study of longitudinal landing flying qualities evaluation using pilot model theory [AD-A152194] p 577 N85-26702 MOLECULAR INTERACTIONS Design and testing of axisymmetric nozzles for ion-molecule reaction studies between 20 K and 160 K p 596 A85-33537 MOMENTUM Investigation of potential and viscous flow effects contributing to dynamic stall [AD-A151696] p 602 N85-25773 MONOMERS Evaluation of experimental epoxy monomers [NASA-TM-87476] p 597 N85-26996 MONTE CARLO METHOD Knudsen layer characteristics for a highly cooled blunt body in hypersonic rarefied flow p 545 A85-35127 MOORING Mooring airships p 562 A85-34259 MOTION STABILITY The effect of the force structure on motion stability p 611 A85-35870 MOTOR VEHICLES USSR report: Transportation [JPRS-UTR-84-015] p 542 N85-25192 USSR report: Transportation [JPRS-UTR-84-014] p 564 N85-25229 MOVING TARGET INDICATORS Moving target, distributed, real-time simulation using Ada MTBF
MACH NUMBER Near-sonic subsonic flow around a profile - In particular: the foot-point structure of a shock and the flow-reverse theorem p 553 A85-36312 Mach-10 high Reynolds number development in the NSWC (Naval Surface Weapons Center) hypervelocity facility [AD-A151241] p 593 N85-25274 Measurements of the symmetric aerodynamic coefficients for flat faced cylinders in the angle of attack regime 0 to 90 deg for transonic and supersonic speeds [FFA-TN-1984-04] p 561 N85-26675 MAGNETIC BEARINGS Adaptive control of an elastic rotor with a magnetic bearing p 600 A85-36321 MAGNETIC SUSPENSION Study on needs for a magnetic suspension system operating with a transonic wind tunnel [NASA-CR-3900] p 593 N85-26759 MAGNETOMETERS The use of a self-compensated magnetometer in an economical navigation system for the helicopter p 568 N85-26650 A method of estimating aircraft attitude from fly by wire flight control system data p 586 N85-26653 MAINTENANCE Graphic simulation of a machine-repairman model [AD-A151761] p 543 N85-26633 MAN MACHINE SYSTEMS Errare humanum est human factors contributing to aircraft navigation errors p 567 A85-36429 A comparison of pictorial and speech warning messages in the modern cockpit [AD-A15197] p 579 N85-26706 MANGEMENT SYSTEMS National Airspace System Plan: Facilities, equipment and associated development p 569 N85-26692 MANUFACTURING Fiber optics applications for MIL-STD-1760 [AD-A151113] p 575 N85-25251	airport p 608 A85-33579 METAL COATINGS Coating composition and the formation of protective oxide layers at high temperatures p 596 A85-36234 Effects of surface chemistry on hot corrosion life [NASA-CR-174915] p 592 N85-26711 METAL FATIGUE Application of laboratory test data to engineering design stress corrosion threshold data applied to structural failure p 599 A85-33630 METAL OXIDES Coating composition and the formation of protective oxide layers at high temperatures p 596 A85-36234 METALLIZING Electroforming of complex parts and heat exchanger systems [MBB-Z-42-85-OE] p 599 A85-35256 METEOROLOGICAL FLIGHT The history and evolution of aeronautical meteorology p 608 A85-35957 METEOROLOGICAL RESEARCH AIRCRAFT The history and evolution of aeronautical meteorology p 608 A85-35957 METEOROLOGY The history and evolution of aeronautical meteorology p 608 A85-35957 METHOD OF CHARACTERISTICS The split-coefficient matrix method for supersonic three dimensional flow p 550 A85-35771 MICROCOMPUTERS Designing aircraft on small computers p 573 A85-36147 Computer assisted flight schedule optimization [AD-A151689] p 611 N85-27623 MICROSTRUCTURE Modification of titanium powder metallurgy alloy microstructures by strain energizing and rapid omni-directional compaction p 596 A85-35524 MICROWAVE LANDING SYSTEMS MLS exists - We have tested it p 567 A85-36430 MILITARY AIRCRAFT Aviation of the present and future Russian book p 541 A85-33396	MISSION PLANNING The development of a performance and mission planning program for the A-7E aircraft [AD-A151717] p.576 N85-25258 MIXERS Performance estimation for turbofans with and without mixers p.580 A85-34014 MIXING Evaluation of experimental epoxy monomers [NASA-TM-87476] p.597 N85-26996 MODELS Study of longitudinal landing flying qualities evaluation using pilot model theory [AD-A152194] p.577 N85-26702 MOLECULAR INTERACTIONS Design and testing of axisymmetric nozzles for ion-molecule reaction studies between 20 K and 160 K p.596 A85-33537 MOMENTUM Investigation of potential and viscous flow effects contributing to dynamic stall [AD-A151696] p.597 N85-26996 MONTE CARLO METHOD Knudsen layer characteristics for a highly cooled blunt body in hypersonic rarefied flow p.545 A85-35127 MOORING MOORING MOORING MOORING MOORING MOORING MOORING MOORING MOORING SAB-3485-34259 MOTION STABILITY The effect of the force structure on motion stability p.611 A85-35870 MOTOR VEHICLES USSR report: Transportation [JPRS-UTR-84-014] p.564 N85-25229 MOVING TARGET INDICATORS Moving target, distributed, real-time simulation using Ada p.609 A85-34131

N		
NAP-OF-THE-EARTH NAVIGATION Piloted simulation of one-on-one he	liconter air comhat	
at NOE flight levels	incopier all combat	
[NASA-TM-86686]	p 586 N85-26720	
NARROWBAND Survey of narrow band vocoder tech	anology	
	p 606 N85-27114	
NASA PROGRAMS	•	
The 1985 long-range program plan	040 NOT 00440	
NASA-TM-87464 NASA Ames Summer High School	p 612 N85-26440	
Research Program	5. 7. pp. 6	
	p 613 N85-26590	
Activities of the Aeronautics and Board	Space Engineering	
	p 543 N85-26610	
NASTRAN		
Automatic Dynamic Aircraft Model	er (ADAM) for the p 604 N85-25875	
computer program NASTRAN Learjet Model 55 wing analysis with		
	p 604 N85-25883	
The structural finite element model		
NASTRAN-based software for the	p 604 N85-25885	
analysis of vertical and horizontal axis		
[DE85-001712]	p 605 N85-25911	
NATIONAL AIRSPACE SYSTEM National Airspace System Plan: F	acilities equipment	
and associated development	p 569 N85-26692	
NAVIER-STOKES EQUATION		
Advances in the study of separated	l flows p 550 A85-35765	
Numerical calculation of separation		
indented blunt body	p 551 A85-35777	
An implicit technique for computation		
A numerical study of the se	p 551 A85-35778 eparation flow by	
Navier-Stokes equation past a circ	cular cylinder and	
sphere	p 551 A85-35782	
Numerical methods for the time depe Navier-Stokes equations	p 553 A85-36415	
Unsteady Navier-Stokes calculation		
reference frame		
[AD-A151751] Flow over a biconic configuration	p 602 N85-25774	
compression flap	with an alterbody	
[AD-A151882]	p 603 N85-25778	
Numerical analyses in aerody aero-engine fan	namic design of p 582 N85-26618	
Navier-Stokes solution of hyperson		
flowfields	p 558 N85-26624	
Recent progress in computational a	aerodynamics p 558 N85-26626	
Theoretical investigation of three-		
wave turbulent boundary layer interact	ctions. Part 3	
[AD-A152251] NAVIGATION	p 607 N85-27177	
A cost-efficient control procedure	for the benefit of all	
airspace users	p 613 N85-26651	
NAVIGATION AIDS	analysis of an	
Combinatorial performance/cost autonomous navigation system for air		
	p 568 N85-26640	
The use of a self-compensated r		
economical navigation system for the	p 568 N85-26650	
A method of estimating aircraft atti		
flight control system data	p 586 N85-26653	
Terrain following without use of sensors	p 569 N85-26659	
Low cost two gimbal inertial platf		
integration	p 569 N85-26661	
Navigation and flight director NASA/FAA helicopter MLS curved	guidance for the	
program	approach mynt test	
[NASA-CR-177350]	p 569 N85-26691	
NAVIGATION INSTRUMENTS Navigation and sensor orientation	systems in aerial	

```
p 566 A8
 photography
 Navigation and flight director guidance
NASA/FAA helicopter MLS curved approach fli
  program
  INASA-CR-177350 I
                                       p 569 NR
NAVSTAR SATELLITES
    Widespread civil uses envisioned for satellite navigation
  system
                                       p 566 A85-34217
NAVY
    A preliminary analysis of C-12 aircraft usage by the Navy
  Air Logistics System
 IAD-A1519211
                                       p 543 N85-26634
NEWTON-RAPHSON METHOD
```

A compatible mixed design and analysis finite element

p 599 A85-34706

method for the design of turbomachinery blades

	Nic
combat	a I NIC
-26720	NIC a
-27114	NO.
-26440 ceship	· ·
-26590 neering	[
-26610	NC
for the -25875 ds -25883	NC
-25885 lynamic es	•
i-25911 iipment i-26692	NC
i-35765 everely i-35777 owfield i-35778	N
ow by er and 5-35782 ressible 5-36415 elerated	NO
5-25774 terbody	N
5-25778 ign of 5-26618 ed body 5-26624 s	N
5-26626 shock 3 5-27177	
fit of all 5-26651	
of an	
5-26640 er in an	
5-26650 by wire 5-26653 looking 5-26659	N
system 5-26661 for the ght test	N
5-26691	N
n aerial 5-36284 for the ght test	N
5-26691	

```
CKEL
 Crack closure characteristics considering center cracked
and compact tension specimens
AD-A1517021
                                     n 605 N85-25907
GHT
 Hygienic evaluation of noise in living quarters near an
                                     p 608 A85-33579
ISE MEASUREMENT
 An experimental study of the noise generated by
raporous cavitation in turbulent shear flows produced by confined orifice plates p 611 N85-26316
 Analyses of orderly structures in jets and the relationship
with emitted noise
                                     p 612 N85-27646
ISL-R-117/831
 Prediction of free-field noise levels from aircraft flyover
neasurements
VTH-LR-4271
                                     p 612 N85-27647
ISE POLLUTION
 Hygienic evaluation of noise in living quarters near an
                                     p 608 A85-33579
airport
DISE PREDICTION (AIRCRAFT)
 Diffraction of a baffled dipole - Frequency dependence
p 611 A85-33915
 A study of the methods for evaluating the noise impact
of a proposed airport on a community
                                     p 609 N85-25957
 Prediction of free-field noise levels from aircraft flyover
measurements
VTH-I B-4271
DISE REDUCTION
```

p 612 N85-27647 iet 38 ct 57

Controlled suppression or amplification of	turbulent je
noise p 611	A85-3512
Evaluation of interior noise control tre	atments fo
advanced turboprop aircraft p 573	A85-3558
A study of the methods for evaluating the	noise impac
of a proposed airport on a community	
	N85-2595
ONDESTRUCTIVE TESTS	

Aircraft corrosion and detection methods	
p 541	A85-36143
Nondestructive tests of ceramic component	ts for aircraft
turbines p 583	N85-26718
Initial quality of advanced joining concepts	;

NEQUILIBRIUM FLOW A numerical calculation of nonequilibrium flow past a wing in the approximation of a thin shock layer p 544 A85-33593

Hypersonic nonequilibrium gas flow past zero-aspect p 562 N85-27063 wing Onlinear Systems

Determination of the discrepancy vector components using nonlinear functions in solving certain boundary value elasticity problems p 600 A85-35900 Application of CFD techniques toward the validation of nonlinear aerodynamic models [NASA-TM-86715] p 560 N85-26671 Alternatives for jet engine control

p 583 N85-26713 INASA-CR-1758311 Alternatives for jet engine control [NASA-CR-175832] p 583 N85-26714 Alternatives for jet engine control [NASA-CR-175833] p 583 N85-26715 Observations, theoretical ideas and turbulent flows: Past, present and future and modeling of INASA-TM-866791 p 607 N85-27167

An analytical investigation of dynamic coupling in nonlinear, geared rotor systems p 607 N85-27218 DNLINEARITY Nonlinear waves theories in vortex flow

n 550 A85-35767 Nonlinear problems in flight dynamics involving aerodynamic bifurcations [NASA-TM-86706] p 557 N85-25206

INSTABILIZED OSCILLATION Nonlinear problems in flight dynamics involving aerodynamic bifurcations NASA-TM-867061 p 557 N85-25206 ONUNIFORM FLOW

Studies on the interference of wings and propeller INASA-CR-175753] p 557 N85-25210 OZZLE DESIGN

Design and testing of axisymmetric nozzles for ion-molecule reaction studies between 20 K and 160 K p 596 A85-33537 NOZZLE FLOW

Effect of ambient pressure on nozzle centerline flow properties p 546 A85-35146 An experimental investigation of the aerodynamics of nozzle flow in a rectangular passage p 547 A85-35500

NOZZLE WALLS A curved test section for research on transonic shock vave-boundary layer interaction 1VTH-LR-4141 p 561 N85-26682

NUMERICAL ANALYSIS

Unsteady Navier-Stokes calculations in an accelerated eference frame IAD-A151751 | p 602 N85-25774 Proceedings of the NAL Symposium on Aircraft Computational Aerodynamics INAL-SP-11 n 543 N85-26611 Numerical analyses in aerodynamic desian ero-engine fan p 582 N85-26618 NUMERICAL CONTROL

The X-29 - Is it coming or going? p 572 A85-34699 Application of AFTI/F-16 task-tailored control modes in p 589 N85-26735 advanced multirole fighters X-29A digital flight control system design p 589 N85-26736

Some flight test results with redundant digital flight p 589 N85-26739 control systems An update on experience on the fly by wire Jaguar equipped with a full-time digital flight control system p 589 N85-26740

NUMERICAL FLOW VISUALIZATION

Simulation of rotating stall by the vortex method

p 544 A85-34012 Experimental and numerical investigation of a shock wave impingement on a cylinder p 545 A85-35130 Determination of forward edge eddies in delta wings

p 547 A85-35260

NUMERICAL WEATHER FORECASTING

Wind modelling for increased aircraft operational efficiency p 559 N85-26652



OBLIQUE SHOCK WAVES

Experimental and numerical investigation of a shock wave impingement on a cylinder p 545 A85-35130 OBLIQUE WINGS

Oblique wing ready for research aircraft p 573 A85-36149

Military missions call for oblique wi p 573 A85-36150

Aviation turbine fuels from tar sands bitumen and heavy

oils. Part 1: Process analysis [AD-A151319] n 597 N85-25539 ON-LINE SYSTEMS

Calculation and display of stack departure times for aircraft inbound to Heathrow Airport

p 568 N85-25241 (AD-A1519911 OPEN CHANNEL FLOW

Behavior of turbulent gas jets in an axisymmetric confinement [NASA-CR-174829] p 581 N85-25265

OPERATING COSTS Manufacture and operating cost appraisals for modern airships p 571 A85-34260

The acquisition and operating cost of an advertising p 562 A85-34261 airship OPERATORS (MATHEMATICS)

A new implicit plus minus splitting method for the solution of the Euler equations in the transonic flow regime p 556 N85-25200

OPTICAL COMMUNICATION

The effects of atmospheric turbulence on an air-to-air

optical communication link [AD-A151840] p 602 N85-25700 OPTICAL DATA PROCESSING

La Recherche Aerospatiale Bimonthly Bulletin, Number 1984-4, 221/July-August [ESA-TT-884] p 543 N85-26637

OPTICAL EQUIPMENT

ACT applied to helicopter flight control p 589 N85-26738

OPTICAL MEASURING INSTRUMENTS Aero-optical turbulent boundary layer/shear layer

experiment on the KC-135 aircraft revisited p 546 A85-35202 Application of infrared radiometers for airborne detection

of clear air turbulence and low level wind shear, airborne infrared low level wind shear detection test p 609 N85-25985 INASA-CR-1757251

OPTIMAL CONTROL Application of linear optimal control theory to the design of the elevator control system of the DHC-2 Beaver

experimental aircraft (VTH-LR-4111 p 588 N85-26729

OPTIMIZATION

Alternatives for jet engine control (NASA-CR-175831) p 583 N85-26713

Alternatives for jet engine control [NASA-CR-175833] p 583 N85-26715 ESP (External-Stores Program): A pilot computer program for determining flutter-critical external-store configurations. Volume 1: User's manual

AD-A1522681 p 587 N85-26725

Drahabilistic computer model of entimal		
Probabilistic computer model of optimal runway	Aircraft	PLATE THEORY
turnoffs NASA-CR-172549 p 594 N85-26760	CH-642598-A5 p 574 N85-25246 PATENTS	Flutter analysis of cantilevered quadrilateral plates p 600 A85-35296
Development and application of optimum sensitivity	Flying objects	PLATES (STRUCTURAL MEMBERS)
analysis of structures	[CH-634516-A5] p 573 N85-25242	Determination of the discrepancy vector components
[NASA-CR-175857] p 608 N85-27257	Airfoil wing with flap CH-634787-A5 p 574 N85-25243	using nonlinear functions in solving certain boundary value
ORBIT PERTURBATION The effect of accord/pagins lift on page circular notallite.	[CH-634787-A5] p 574 N85-25243 Aircraft structure for application to training aircraft	elasticity problems p 600 A85-35900
The effect of aerodynamic lift on near circular satellite orbits p 595 A85-34859	[CH-635286-A5] p 574 N85-25244	PLUGS Superconducting gyroscope research
ORIFICE FLOW	Aircraft	[NASA-CR-171406] p 604 N85-25795
Experiments in dilution jet mixing effects of multiple rows	[CH-642598-A5] p 574 N85-25246 PAVEMENTS	PLUMES
and non-circular orifices NASA-TM-86996 p 582 N85-25266	Study of acceptance criteria for joint densities in	A method for simulating 3-D aircraft flow fields with jet
An experimental study of the noise generated by	bituminous airport pavements	plume effects [NASA-CR-175802] p 559 N85-26664
vaporous cavitation in turbulent shear flows produced by	[FAA-PM-85-5] p 594 N85-26761 PENETRATION	POLYMERIC FILMS
confined orifice plates p 611 N85-26316	Aircraft skin penetrator and agent applicator. Volume	Finger materials for air cushion vehicles. Volume 1:
OSCILLATING FLOW	2: Test and evaluation	Flexible coatings for finger materials [AD-A151438] p 601 N85-25545
A locally linearized panel method for transubsonic flow past an oscillating wing p 549 A85-35755	[AD-A151609] p 564 N85-25225 PERFORATION	[AD-A151438] p 601 N85-25545 POLYURETHANE RESINS
Numerical studies of unsteady transonic flow over	Wind tunnel wall interference	Finger materials for air cushion vehicles. Volume 1:
oscillating airfoil p 554 N85-25174	[AD-A151212] p 593 N85-25273	Flexible coatings for finger materials
OSCILLATION DAMPERS	PERFORMANCE PREDICTION	[AD-A151438] p 601 N85-25545 POROSITY
A study of transonic flutter of a two-dimensional airfoil using the U-g and p-k methods	Predicted turbine stage performance using quasi-three-dimensional and boundary-layer analyses	Investigation to optimize the passive shock
[AD-A151463] p 585 N85-25268	p 580 A85-34013	wave/boundary layer control for supercritical airfoil drag
OV-1 AIRCRAFT	A simplified analysis of aircraft steady spin	reduction
Preliminary airworthiness evaluation of a National Aeronautics and Space Administration automated stall	p 584 A85-36483 Simulation: A tool for cost-effective systems design and	[NASA-CR-175788] p 559 N85-26665 POSITION (LOCATION)
warning system for an OV-1 aircraft	live test reduction p 613 N85-26657	Low-resolution target classification from a staring
[AD-A152010] p 579 N85-26708	Analytical fuel property effectssmall combustors	infrared sensor
OXIDATION	[NASA-CR-174738] p 582 N85-26709 PERFORMANCE TESTS	[AD-A151690] p 612 N85-26358
Effects of surface chemistry on hot corrosion life [NASA-CR-174915] p 582 N85-26711	Development and testing of forced-air cooled enclosures	POTENTIAL FLOW A method for predicting unsteady potential flow about
[NASA-OR-174915] p 362 N65-20711	for high density electronic equipment	an aerofoil p 545 A85-34707
P	[SAE PAPER 840952] p 566 A85-33763	A mixed finite difference analysis of the internal and
r	Design and performance evaluation of a two-position variable geometry turbofan combustor	external transonic flow fields of inlets with centerbody
PAINTS	p 580 A85-34005	p 548 A85-35743
Investigation of the influence of some paint systems	US Army Aviation Engineering Flight Activity (USAAEFA)	Finite element solution of non-viscous flows in cascades of blades p 552 A85-36335
and water displacing corrosion inhibitors on anodic undermining corrosion of aluminum 2024 clad alloy	report bibliography update 1983 - 1984 [AD-A151381] p 541 N85-25168	Multigrid acceleration of an iterative method with
aircraft structures	PERSONNEL DEVELOPMENT	application to transonic potential flow
[VTH-LR-443] p 598 N85-27009	Administration chief on air traffic control improvements	p 553 A85-36404
PANEL METHOD (FLUID DYNAMICS)	p 567 N85-25193	Wind tunnel wall interference [AD-A151212] p 593 N85-25273
Exact solution for wind tunnel interference using the panel method p 591 A85-34734	PERTURBATION Improvement and extension of a numerical procedure	Investigation of potential and viscous flow effects
Calculation of nonlinear subsonic characteristics of	for the three dimensional unsteady transonic flows	contributing to dynamic stall
wings with thickness and camber at high incidence	p 555 N85-25181	[AD-A151696] p 602 N85-25773
p 545 A85-35126 A generalized discrete-vortex method for sharp-edged	PERTURBATION THEORY	POWDER METALLURGY Modification of titanium powder metallurgy alloy
cylinders p 546 A85-35132	Perturbations of a transonic flow with vanishing shock waves p 546 A85-35152	microstructures by strain energizing and rapid
An iteration panel method for predicting three	•	omni-directional compaction p 596 A85-35524
dimensional surface pressure distribution of a wing with	PHONEMES Evaluating syntactic constraints to speech recognition	Mechanisms of corrosion fatigue in high strength I/M
	PHONEMES Evaluating syntactic constraints to speech recognition in a fighter aircraft environment	Mechanisms of corrosion fatigue in high strength I/M (Ingot Metallurgy) and P/M (Powder Metallurgy) aluminum
dimensional surface pressure distribution of a wing with thickness in the subcritical steady transonic flow p 549 A85-35749 A locally linearized panel method for transubsonic flow	PHONEMES Evaluating syntactic constraints to speech recognition in a fighter aircraft environment [AD-A152117] p 607 N85-27119	Mechanisms of corrosion fatigue in high strength I/M (Ingot Metallurgy) and P/M (Powder Metallurgy) aluminum alloys [AD-A151177] p 597 N85-25478
dimensional surface pressure distribution of a wing with thickness in the subcritical steady transonic flow p 549 A85-35749 A locally linearized panel method for transubsonic flow past an oscillating wing p 549 A85-35755	PHONEMES Evaluating syntactic constraints to speech recognition in a fighter aircraft environment	Mechanisms of corrosion fatigue in high strength I/M (Ingot Metallurgy) and P/M (Powder Metallurgy) aluminum alloys [AD-A151177] p 597 N85-25478 POWER SPECTRA
dimensional surface pressure distribution of a wing with thickness in the subcritical steady transonic flow p 549 A85-35749 A locally linearized panel method for transubsonic flow	PHONEMES Evaluating syntactic constraints to speech recognition in a fighter aircraft environment [AD-A152117] p 607 N85-27119 PHOTOGRAMMETRY Investigations of the accuracy of the Digital Photogrammetry System (DPS), a rigorous	Mechanisms of corrosion fatigue in high strength I/M (Ingot Metallurgy) and P/M (Powder Metallurgy) aluminum alloys [AD-A151177] p 597 N85-25478 POWER SPECTRA The perfection and application of the flutter subcritical
dimensional surface pressure distribution of a wing with thickness in the subcritical steady transonic flow p 549 A85-35749 A locally linearized panel method for transubsonic flow past an oscillating wing p 549 A85-35755 Calculation of the flow around thick wings with separation vortices p 550 A85-35769 Application of time-linearized methods to oscillating	PHONEMES Evaluating syntactic constraints to speech recognition in a fighter aircraft environment [AD-A152117] p 607 N85-27119 PHOTOGRAMMETRY Investigations of the accuracy of the Digital Photogrammetry System (DPS), a rigorous three-dimensional compilation process for pushbroom	Mechanisms of corrosion fatigue in high strength I/M (Ingot Metallurgy) and P/M (Powder Metallurgy) aluminum alloys [AD-A151177] p 597 N85-25478 POWER SPECTRA
dimensional surface pressure distribution of a wing with thickness in the subcritical steady transonic flow p 549 A85-35749 A locally linearized panel method for transubsonic flow past an oscillating wing p 549 A85-35755 Calculation of the flow around thick wings with separation vortices p 550 A85-35769 Application of time-linearized methods to oscillating wings in transonic flow and flutter p 585 N85-25182	PHONEMES Evaluating syntactic constraints to speech recognition in a fighter aircraft environment AD-A152117 p 607 N85-27119 PHOTOGRAMMETRY Investigations of the accuracy of the Digital Photogrammetry System (DPS), a rigorous three-dimensional compilation process for pushbroom imagery	Mechanisms of corrosion fatigue in high strength I/M (Ingot Metallurgy) and P/M (Powder Metallurgy) aluminum alloys [AD-A151177] p 597 N85-25478 POWER SPECTRA The perfection and application of the flutter subcritical response analytical method p 573 A85-35748 PREDICTION ANALYSIS TECHNIQUES Prediction of vortex-induced loads on wind-tunnel turning
dimensional surface pressure distribution of a wing with thickness in the subcritical steady transonic flow p 549 A85-35749 A locally linearized panel method for transubsonic flow past an oscillating wing p 549 A85-35755 Calculation of the flow around thick wings with separation vortices p 550 A85-35769 Application of time-linearized methods to oscillating wings in transonic flow and flutter p 585 N85-25182 PANELS	PHONEMES Evaluating syntactic constraints to speech recognition in a fighter aircraft environment [AD-A152117] p 607 N85-27119 PHOTOGRAMMETRY Investigations of the accuracy of the Digital Photogrammetry System (DPS), a rigorous three-dimensional compilation process for pushbroom imagery [MBB-UA-753/83-O] p 609 N85-27734 PHYSIOLOGICAL EFFECTS	Mechanisms of corrosion fatigue in high strength I/M (Ingot Metallurgy) and P/M (Powder Metallurgy) aluminum alloys [AD-A151177] p 597 N85-25478 POWER SPECTRA The perfection and application of the flutter subcritical response analytical method p 573 A85-35748 PREDICTION ANALYSIS TECHNIQUES Prediction of vortex-induced loads on wind-tunnel turning vanes
dimensional surface pressure distribution of a wing with thickness in the subcritical steady transonic flow p 549 A85-35749 A locally linearized panel method for transubsonic flow past an oscillating wing p 549 A85-35755 Calculation of the flow around thick wings with separation vortices p 550 A85-36769 Application of time-linearized methods to oscillating wings in transonic flow and flutter p 585 N85-25182 PANELS Aircraft safety improvement p 564 N85-26602 PARACHUTES	PHONEMES Evaluating syntactic constraints to speech recognition in a fighter aircraft environment AD-A152117 p 607 N85-27119 PHOTOGRAMMETRY Investigations of the accuracy of the Digital Photogrammetry System (DPS), a rigorous three-dimensional compilation process for pushbroom imagery MBB-UA-753/83-O p 609 N85-27734 PHYSIOLOGICAL EFFECTS Hygienic evaluation of noise in living quarters near an	Mechanisms of corrosion fatigue in high strength I/M (Ingot Metallurgy) and P/M (Powder Metallurgy) aluminum alloys [AD-A151177] p 597 N85-25478 POWER SPECTRA The perfection and application of the flutter subcritical response analytical method p 573 A85-35748 PREDICTION ANALYSIS TECHNIQUES Prediction of vortex-induced loads on wind-tunnel turning vanes [NASA-TM-86678] p 556 N85-25204 PRESSURE DISTRIBUTION
dimensional surface pressure distribution of a wing with thickness in the subcritical steady transonic flow p 549 A85-35749 A locally linearized panel method for transubsonic flow past an oscillating wing p 549 A85-35755 Calculation of the flow around thick wings with separation vortices p 550 A85-35769 Application of time-linearized methods to oscillating wings in transonic flow and flutter p 585 N85-25182 PANELS Aircraft safety improvement p 564 N85-26602 PARACHUTES Parachute extraction device for ultralight gliders	PHONEMES Evaluating syntactic constraints to speech recognition in a fighter aircraft environment AD-A152117 p 607 N85-27119 PHOTOGRAMMETRY Investigations of the accuracy of the Digital Photogrammetry System (DPS), a rigorous three-dimensional compilation process for pushbroom imagery MBB-UA-753/83-O p 609 N85-27734 PHYSIOLOGICAL EFFECTS Hygienic evaluation of noise in living quarters near an airport p 608 A85-33579	Mechanisms of corrosion fatigue in high strength I/M (Ingot Metallurgy) and P/M (Powder Metallurgy) aluminum alloys [AD-A151177] p 597 N85-25478 POWER SPECTRA The perfection and application of the flutter subcritical response analytical method p 573 A85-35748 PREDICTION ANALYSIS TECHNIQUES Prediction of vortex-induced loads on wind-tunnel turning vanes [NASA-TM-86678] p 556 N85-25204 PRESSURE DISTRIBUTION Mean velocity and static pressure distributions in a
dimensional surface pressure distribution of a wing with thickness in the subcritical steady transonic flow p 549 A85-35749 A locally linearized panel method for transubsonic flow past an oscillating wing p 549 A85-35755 Calculation of the flow around thick wings with separation vortices p 550 A85-36769 Application of time-linearized methods to oscillating wings in transonic flow and flutter p 585 N85-25182 PANELS Aircraft safety improvement p 564 N85-26602 PARACHUTES	PHONEMES Evaluating syntactic constraints to speech recognition in a fighter aircraft environment AD-A152117 p 607 N85-27119 PHOTOGRAMMETRY Investigations of the accuracy of the Digital Photogrammetry System (DPS), a rigorous three-dimensional compilation process for pushbroom imagery MBB-UA-753/83-O p 609 N85-27734 PHYSIOLOGICAL EFFECTS Hygienic evaluation of noise in living quarters near an	Mechanisms of corrosion fatigue in high strength I/M (Ingot Metallurgy) and P/M (Powder Metallurgy) aluminum alloys [AD-A151177] p 597 N85-25478 POWER SPECTRA The perfection and application of the flutter subcritical response analytical method p 573 A85-35748 PREDICTION ANALYSIS TECHNIQUES Prediction of vortex-induced loads on wind-tunnel turning vanes [NASA-TM-86678] p 556 N85-25204 PRESSURE DISTRIBUTION Mean velocity and static pressure distributions in a three-dimensional turbulent free jet p 546 A85-35155
dimensional surface pressure distribution of a wing with thickness in the subcritical steady transonic flow p 549 A85-35749 A locally linearized panel method for transubsonic flow past an oscillating wing p 549 A85-35755 Calculation of the flow around thick wings with separation vortices p 550 A85-35769 Application of time-linearized methods to oscillating wings in transonic flow and flutter p 585 N85-25182 PANELS Aircraft safety improvement p 564 N85-26602 PARACHUTES Parachute extraction device for ultralight gliders [CH-643499-A5] p 559 N85-26663 PARAMETER IDENTIFICATION Numerical computation of extended Kalman filter and	PHONEMES Evaluating syntactic constraints to speech recognition in a fighter aircraft environment AD-A152117 p 607 N85-27119 PHOTOGRAMMETRY Investigations of the accuracy of the Digital Photogrammetry System (DPS), a rigorous three-dimensional compilation process for pushbroom imagery MBB-UA-753/83-O p 609 N85-27734 PHYSIOLOGICAL EFFECTS Hygienic evaluation of noise in living quarters near an airport p 608 A85-33579 PILOT ERROR Errare humanum est human factors contributing to aircraft navigation errors p 567 A85-36429	Mechanisms of corrosion fatigue in high strength I/M (Ingot Metallurgy) and P/M (Powder Metallurgy) aluminum alloys [AD-A151177] p 597 N85-25478 POWER SPECTRA The perfection and application of the flutter subcritical response analytical method p 573 A85-35748 PREDICTION ANALYSIS TECHNIQUES Prediction of vortex-induced loads on wind-tunnel turning vanes [NASA-TM-86678] p 556 N85-25204 PRESSURE DISTRIBUTION Mean velocity and static pressure distributions in a
dimensional surface pressure distribution of a wing with thickness in the subcritical steady transonic flow p 549 A85-35749 A locally linearized panel method for transubsonic flow past an oscillating wing p 549 A85-35755 Calculation of the flow around thick wings with separation vortices p 550 A85-35769 Application of time-linearized methods to oscillating wings in transonic flow and flutter p 585 N85-25182 PANELS Aircraft safety improvement p 564 N85-26602 PARACHUTES Parachute extraction device for ultralight gliders [CH-643499-A5] p 559 N85-26663 PARAMETER IDENTIFICATION Numerical computation of extended Kalman filter and its application to aerodynamic parameter identification of	PHONEMES Evaluating syntactic constraints to speech recognition in a fighter aircraft environment [AD-A152117] p 607 N85-27119 PHOTOGRAMMETRY Investigations of the accuracy of the Digital Photogrammetry System (DPS), a rigorous three-dimensional compilation process for pushbroom imagery [MBB-UA-753/83-O] p 609 N85-27734 PHYSIOLOGICAL EFFECTS Hygienic evaluation of noise in living quarters near an airport p 608 A85-33579 PILOT ERROR Errare humanum est human factors contributing to aircraft navigation errors p 567 A85-36429 Investigation of technology needs for avoiding helicopter	Mechanisms of corrosion fatigue in high strength I/M (Ingot Metallurgy) and P/M (Powder Metallurgy) aluminum alloys [AD-A151177] p 597 N85-25478 POWER SPECTRA The perfection and application of the flutter subcritical response analytical method p 573 A85-35748 PREDICTION ANALYSIS TECHNIQUES Prediction of vortex-induced loads on wind-tunnel turning vanes [NASA-TM-86678] p 556 N85-25204 PRESSURE DISTRIBUTION Mean velocity and static pressure distributions in a three-dimensional turbulent free jet p 546 A85-35155 An iteration panel method for predicting three dimensional surface pressure distribution of a wing with thickness in the subcritical steady transonic flow
dimensional surface pressure distribution of a wing with thickness in the subcritical steady transonic flow p 549 A85-35749 A locally linearized panel method for transubsonic flow past an oscillating wing p 549 A85-35755 Calculation of the flow around thick wings with separation vortices p 550 A85-35769 Application of time-linearized methods to oscillating wings in transonic flow and flutter p 585 N85-25182 PANELS Aircraft safety improvement p 564 N85-26602 PARACHUTES Parachute extraction device for ultralight gliders [CH-643499-A5] p 559 N85-26663 PARAMETER IDENTIFICATION Numerical computation of extended Kalman filter and its application to aerodynamic parameter identification of reentry satellite p 610 A85-35796	PHONEMES Evaluating syntactic constraints to speech recognition in a fighter aircraft environment [AD-A152117] p 607 N85-27119 PHOTOGRAMMETRY Investigations of the accuracy of the Digital Photogrammetry System (DPS), a rigorous three-dimensional compilation process for pushbroom imagery [MBB-UA-753/83-O] p 609 N85-27734 PHYSIOLOGICAL EFFECTS Hygienic evaluation of noise in living quarters near an airport p 608 A85-33579 PILOT ERROR Errare humanum est human factors contributing to aircraft navigation errors p 557 A85-36429 Investigation of technology needs for avoiding helicopter pilot error related accidents	Mechanisms of corrosion fatigue in high strength I/M (Ingot Metallurgy) and P/M (Powder Metallurgy) aluminum alloys [AD-A151177] p 597 N85-25478 POWER SPECTRA The perfection and application of the flutter subcritical response analytical method p 573 A85-35748 PREDICTION ANALYSIS TECHNIQUES Prediction of vortex-induced loads on wind-tunnel turning vanes (NASA-TM-86678) p 556 N85-25204 PRESSURE DISTRIBUTION Mean velocity and static pressure distributions in a three-dimensional turbulent free jet p 546 A85-35155 An iteration panel method for predicting three dimensional surface pressure distribution of a wing with thickness in the subcritical steady transonic flow p 549 A85-35749
dimensional surface pressure distribution of a wing with thickness in the subcritical steady transonic flow p 549 A85-35749 A locally linearized panel method for transubsonic flow past an oscillating wing p 549 A85-35755 Calculation of the flow around thick wings with separation vortices p 550 A85-35769 Application of time-linearized methods to oscillating wings in transonic flow and flutter p 585 N85-25182 PANELS Aircraft safety improvement p 564 N85-26602 PARACHUTES Parachute extraction device for ultralight gliders [CH-643499-A5] p 559 N85-26663 PARAMETER IDENTIFICATION Numerical computation of extended Kalman filter and its application to aerodynamic parameter identification of	PHONEMES Evaluating syntactic constraints to speech recognition in a fighter aircraft environment [AD-A152117] p 607 N85-27119 PHOTOGRAMMETRY Investigations of the accuracy of the Digital Photogrammetry System (DPS), a rigorous three-dimensional compilation process for pushbroom imagery [MBB-UA-753/83-O] p 609 N85-27734 PHYSIOLOGICAL EFFECTS Hygienic evaluation of noise in living quarters near an airport p 608 A85-33579 PILOT ERROR Errare humanum est human factors contributing to aircraft navigation errors p 567 A85-36429 Investigation of technology needs for avoiding helicopter pilot error related accidents [NASA-CR-3895] p 563 N85-25220	Mechanisms of corrosion fatigue in high strength I/M (Ingot Metallurgy) and P/M (Powder Metallurgy) aluminum alloys [AD-A151177] p 597 N85-25478 POWER SPECTRA The perfection and application of the flutter subcritical response analytical method p 573 A85-35748 PREDICTION ANALYSIS TECHNIQUES Prediction of vortex-induced loads on wind-tunnel turning vanes [NASA-TM-86678] p 556 N85-25204 PRESSURE DISTRIBUTION Mean velocity and static pressure distributions in a three-dimensional turbulent free jet p 546 A85-35155 An iteration panel method for predicting three dimensional surface pressure distribution of a wing with thickness in the subcritical steady transonic flow
dimensional surface pressure distribution of a wing with thickness in the subcritical steady transonic flow p 549 A85-35749 A locally linearized panel method for transubsonic flow past an oscillating wing p 549 A85-35755 Calculation of the flow around thick wings with separation vortices p 550 A85-35769 Application of time-linearized methods to oscillating wings in transonic flow and flutter p 585 N85-25182 PANELS Aircraft safety improvement p 564 N85-26602 PARACHUTES Parachute extraction device for ultralight gliders [CH-643499-A5] p 559 N85-26663 PARAMETER IDENTIFICATION Numerical computation of extended Kalman filter and its application to aerodynamic parameter identification of reentry satellite p 610 A85-35796 Development and application of optimum sensitivity analysis of structures [NASA-CR-175857] p 608 N85-27257	Evaluating syntactic constraints to speech recognition in a fighter aircraft environment [AD-A152117] p 607 N85-27119 PHOTOGRAMMETRY Investigations of the accuracy of the Digital Photogrammetry System (DPS), a rigorous three-dimensional compilation process for pushbroom imagery [MBB-UA-753/83-O] p 609 N85-27734 PHYSIOLOGICAL EFFECTS Hygienic evaluation of noise in living quarters near an airport p 608 A85-33579 PILOT ERROR Errare humanum est human factors contributing to aircraft navigation errors p 567 A85-36429 Investigation of technology needs for avoiding helicopter pilot error related accidents [NASA-CR-3895] p 563 N85-25220 Safety recommendation(s), A-84-96 [REPT-3983A/217] p 563 N85-25223	Mechanisms of corrosion fatigue in high strength I/M (Ingot Metallurgy) and P/M (Powder Metallurgy) aluminum alloys [AD-A151177] p 597 N85-25478 POWER SPECTRA The perfection and application of the flutter subcritical response analytical method p 573 A85-35748 PREDICTION ANALYSIS TECHNIQUES Prediction of vortex-induced loads on wind-tunnel turning vanes (NASA-TM-86678) p 556 N85-25204 PRESSURE DISTRIBUTION Mean velocity and static pressure distributions in a three-dimensional turbulent free jet p 546 A85-35155 An iteration panel method for predicting three dimensional surface pressure distribution of a wing with thickness in the subcritical steady transonic flow p 549 A85-35749 Transonic pressure distribution computations of a flexible wing p 549 A85-35756 An experimental investigation of flap turbulent heat
dimensional surface pressure distribution of a wing with thickness in the subcritical steady transonic flow p 549 A85-35749 A locally linearized panel method for transubsonic flow past an oscillating wing p 549 A85-35755 Calculation of the flow around thick wings with separation vortices p 550 A85-35769 Application of time-linearized methods to oscillating wings in transonic flow and flutter p 585 N85-25182 PANELS Aircraft safety improvement p 564 N85-26602 PARACHUTES Parachute extraction device for ultralight gliders [CH-643499-A5] p 559 N85-26663 PARAMETER IDENTIFICATION Numerical computation of extended Kalman filter and its application to aerodynamic parameter identification of reentry satellite p 610 A85-35796 Development and application of optimum sensitivity analysis of structures [NASA-CR-175857] p 608 N85-27257 PARSING ALGORITHMS	PHONEMES Evaluating syntactic constraints to speech recognition in a fighter aircraft environment [AD-A152117] p 607 N85-27119 PHOTOGRAMMETRY Investigations of the accuracy of the Digital Photogrammetry System (DPS), a rigorous three-dimensional compilation process for pushbroom imagery [MBB-UA-753/83-O] p 609 N85-27734 PHYSIOLOGICAL EFFECTS Hygienic evaluation of noise in living quarters near an airport p 608 A85-33579 PILOT ERROR Errare humanum est human factors contributing to aircraft navigation errors p 557 A85-36429 Investigation of technology needs for avoiding helicopter pilot error related accidents [NASA-CR-3895] p 563 N85-25220 Satety recommendation(s), A-84-96 [PEPT-3983A/217] p 563 N85-25223 PILOT PERFORMANCE	Mechanisms of corrosion fatigue in high strength I/M (Ingot Metallurgy) and P/M (Powder Metallurgy) aluminum alloys [AD-A151177] p 597 N85-25478 POWER SPECTRA The perfection and application of the flutter subcritical response analytical method p 573 A85-35748 PREDICTION ANALYSIS TECHNIQUES Prediction of vortex-induced loads on wind-tunnel turning vanes [NASA-TM-86678] p 556 N85-25204 PRESSURE DISTRIBUTION Mean velocity and static pressure distributions in a three-dimensional turbulent free jet p 546 A85-35155 An iteration panel method for predicting three dimensional surface pressure distribution of a wing with thickness in the subcritical steady transonic flow p 549 A85-35749 Transonic pressure distribution computations of a flexible wing p 549 A85-35766 An experimental investigation of flap turbulent heat transfer and pressure characteristics in hypersonic flow
dimensional surface pressure distribution of a wing with thickness in the subcritical steady transonic flow p 549 A85-35749 A locally linearized panel method for transubsonic flow past an oscillating wing p 549 A85-35755 Calculation of the flow around thick wings with separation vortices p 550 A85-35769 Application of time-linearized methods to oscillating wings in transonic flow and flutter p 585 N85-25182 PANELS Aircraft safety improvement p 564 N85-26602 PARACHUTES Parachute extraction device for ultralight gliders [CH-643499-A5] p 559 N85-26663 PRAMETER IDENTIFICATION Numerical computation of extended Kalman filter and its application to aerodynamic parameter identification of reentry satellite p 610 A85-35796 Development and application of optimum sensitivity analysis of structures [NASA-CR-175857] p 608 N85-27257 PARSING ALGORITHMS Evaluating syntactic constraints to speech recognition in a flighter aircraft environment	Evaluating syntactic constraints to speech recognition in a fighter aircraft environment AD-A152117 p 607 N85-27119 PHOTOGRAMMETRY Investigations of the accuracy of the Digital Photogrammetry System (DPS), a rigorous three-dimensional compilation process for pushbroom imagery MBB-UA-753/83-O p 609 N85-27734 PHYSIOLOGICAL EFFECTS Hygienic evaluation of noise in living quarters near an airport p 608 A85-33579 PILOT ERROR Errare humanum est human factors contributing to aircraft navigation errors p 567 A85-36429 Investigation of technology needs for avoiding helicopter pilot error related accidents NASA-CR-3895 p 563 N85-25220 Safety recommendation(s), A-84-96 REPT-3983A/217 p 563 N85-25223 PILOT PERFORMANCE A comparison of pictorial and speech warning messages	Mechanisms of corrosion fatigue in high strength I/M (Ingot Metallurgy) and P/M (Powder Metallurgy) aluminum alloys [AD-A151177] p 597 N85-25478 POWER SPECTRA The perfection and application of the flutter subcritical response analytical method p 573 A85-35748 PREDICTION ANALYSIS TECHNIQUES Prediction of vortex-induced loads on wind-tunnel turning vanes (NASA-TM-86678) p 556 N85-25204 PRESSURE DISTRIBUTION Mean velocity and static pressure distributions in a three-dimensional turbulent free jet p 546 A85-35155 An iteration panel method for predicting three dimensional surface pressure distribution of a wing with thickness in the subcritical steady transonic flow p 549 A85-35749 Transonic pressure distribution computations of a flexible wing p 549 A85-35756 An experimental investigation of flap turbulent heat
dimensional surface pressure distribution of a wing with thickness in the subcritical steady transonic flow p 549 A85-35749 A locally linearized panel method for transubsonic flow past an oscillating wing p 549 A85-35755 Calculation of the flow around thick wings with separation vortices p 550 A85-35769 Application of time-linearized methods to oscillating wings in transonic flow and flutter p 585 N85-25182 PANELS Aircraft safety improvement p 564 N85-26602 PARACHUTES Parachute extraction device for ultralight gliders [CH-643499-A5] p 559 N85-26663 PARAMETER IDENTIFICATION Numerical computation of extended Kalman filter and its application to aerodynamic parameter identification of reentry satellite Development and application of optimum sensitivity analysis of structures [NASA-CR-175857] p 608 N85-27257 PARSING ALGORITHMS Evaluating syntactic constraints to speech recognition in a fighter aircraft environment [AD-A152117] p 607 N85-27119	PHONEMES Evaluating syntactic constraints to speech recognition in a fighter aircraft environment [AD-A152117] p 607 N85-27119 PHOTOGRAMMETRY Investigations of the accuracy of the Digital Photogrammetry System (DPS), a rigorous three-dimensional compilation process for pushbroom imagery [MBB-UA-753/83-O] p 609 N85-27734 PHYSIOLOGICAL EFFECTS Hygienic evaluation of noise in living quarters near an airport p 608 A85-33579 PILOT ERROR Errare humanum est human factors contributing to aircraft navigation errors p 557 A85-36429 Investigation of technology needs for avoiding helicopter pilot error related accidents [NASA-CR-3895] p 563 N85-25220 Satety recommendation(s), A-84-96 [PEPT-3983A/217] p 563 N85-25223 PILOT PERFORMANCE	Mechanisms of corrosion fatigue in high strength I/M (Ingot Metallurgy) and P/M (Powder Metallurgy) aluminum alloys [AD-A151177] p 597 N85-25478 POWER SPECTRA The perfection and application of the flutter subcritical response analytical method p 573 A85-35748 PREDICTION ANALYSIS TECHNIQUES Prediction of vortex-induced loads on wind-tunnel turning vanes [NASA-TM-86678] p 556 N85-25204 PRESURE DISTRIBUTION Mean velocity and static pressure distributions in a three-dimensional turbulent free jet p 546 A85-35155 An iteration panel method for predicting three dimensional surface pressure distribution of a wing with thickness in the subcritical steady transonic flow p 549 A85-35749 Transonic pressure distribution computations of a flexible wing p 549 A85-35766 An experimental investigation of flap turbulent heat transfer and pressure characteristics in hypersonic flow p 550 A85-35773 Transonic pressure distributions on a two-dimensional 0012 and supercritical MBB-A3 profile oscillating in heave
dimensional surface pressure distribution of a wing with thickness in the subcritical steady transonic flow p 549 A85-35749 A locally linearized panel method for transubsonic flow past an oscillating wing p 549 A85-35755 Calculation of the flow around thick wings with separation vortices p 550 A85-35769 Application of time-linearized methods to oscillating wings in transonic flow and flutter p 585 N85-25182 PANELS Aircraft safety improvement p 564 N85-26602 PARACHUTES Parachute extraction device for ultralight gliders [CH-643499-A5] p 559 N85-26663 PARAMETER IDENTIFICATION Numerical computation of extended Kalman filter and its application to aerodynamic parameter identification of reentry satellite p 610 A85-35796 Development and application of optimum sensitivity analysis of structures [NASA-CR-175857] p 608 N85-27257 PARSING ALGORITHMS Evaluating syntactic constraints to speech recognition in a fighter aircraft environment AD-A152117 p 607 N85-27119	PHONEMES Evaluating syntactic constraints to speech recognition in a fighter aircraft environment [AD-A152117] p 607 N85-27119 PHOTOGRAMMETRY Investigations of the accuracy of the Digital Photogrammetry System (DPS), a rigorous three-dimensional compilation process for pushbroom imagery [MBB-UA-753/83-O] p 609 N85-27734 PHYSIOLOGICAL EFFECTS Hygienic evaluation of noise in living quarters near an airport p 608 A85-33579 PILOT ERROR Errare humanum est human factors contributing to aircraft navigation errors p 567 A85-36429 Investigation of technology needs for avoiding helicopter pilot error related accidents [NASA-CR-3895] p 563 N85-25220 Safety recommendation(s), A-84-96 [REPT-3983A/217] p 563 N85-25223 PILOT PERFORMANCE A comparison of pictorial and speech warning messages in the modern cockpit [AD-A151917] p 579 N85-26706	Mechanisms of corrosion fatigue in high strength I/M (Ingot Metallurgy) and P/M (Powder Metallurgy) aluminum alloys [AD-A151177] p 597 N85-25478 POWER SPECTRA The perfection and application of the flutter subcritical response analytical method p 573 A85-35748 PREDICTION ANALYSIS TECHNIQUES Prediction of vortex-induced loads on wind-tunnel turning vanes [NASA-TM-86678] p 556 N85-25204 PRESSURE DISTRIBUTION Mean velocity and static pressure distributions in a three-dimensional turbulent free jet p 546 A85-35155 An iteration panel method for predicting three dimensional surface pressure distribution of a wing with thickness in the subcritical steady transonic flow p 549 A85-35749 Transonic pressure distribution computations of a flexible wing p 549 A85-35756 An experimental investigation of flap turbulent heat transfer and pressure characteristics in hypersonic flow p 550 A85-35773 Transonic pressure distributions on a two-dimensional 0012 and supercritical MBB-A3 profile oscillating in heave and pitch p 554 N85-25173
dimensional surface pressure distribution of a wing with thickness in the subcritical steady transonic flow p 549 A85-35749 A locally linearized panel method for transubsonic flow past an oscillating wing p 549 A85-35755 Calculation of the flow around thick wings with separation vortices p 550 A85-35769 Application of time-linearized methods to oscillating wings in transonic flow and flutter p 585 N85-25182 PANELS Aircraft safety improvement p 564 N85-26602 PARACHITES Parachute extraction device for ultralight gliders [CH-643499-A5] p 559 N85-26663 PARAMETER IDENTIFICATION Numerical computation of extended Kalman filter and its application to aerodynamic parameter identification of reentry satellite Development and application of optimum sensitivity analysis of structures [NASA-CR-175857] p 608 N85-27257 PARSING ALGORITHMS Evaluating syntactic constraints to speech recognition in a fighter aircraft environment [AD-A152117] p 607 N85-27119 PARTICLE SIZE DISTRIBUTION Droplet size distribution effects on aircraft ice accretion p 563 A85-35585	PHONEMES Evaluating syntactic constraints to speech recognition in a fighter aircraft environment [AD-A152117] p 607 N85-27119 PHOTOGRAMMETRY Investigations of the accuracy of the Digital Photogrammetry System (DPS), a rigorous three-dimensional compilation process for pushbroom imagery [MBB-UA-753/83-O] p 609 N85-27734 PHYSIOLOGICAL EFFECTS Hygienic evaluation of noise in living quarters near an airport p 608 A85-33579 PILOT ERROR Errare humanum est human factors contributing to aircraft navigation errors p 567 A85-36429 Investigation of technology needs for avoiding helicopter pilot error related accidents [NASA-CR-3895] p 563 N85-25220 Safety recommendation(s), A-84-96 [REPT-3983A/217] p 563 N85-25223 PILOT PERFORMANCE A comparison of pictorial and speech warning messages in the modern cockpit [AD-A151917] p 579 N85-26706 PILOTS (PERSONNEL) US Army Aviation Engineering Flight Activity (USAAEFA)	Mechanisms of corrosion fatigue in high strength I/M (Ingot Metallurgy) and P/M (Powder Metallurgy) aluminum alloys [AD-A151177] p 597 N85-25478 POWER SPECTRA The perfection and application of the flutter subcritical response analytical method p 573 A85-35748 PREDICTION ANALYSIS TECHNIQUES Prediction of vortex-induced loads on wind-tunnel turning vanes [NASA-TM-86678] p 556 N85-25204 PRESURE DISTRIBUTION Mean velocity and static pressure distributions in a three-dimensional turbulent free jet p 546 A85-35155 An iteration panel method for predicting three dimensional surface pressure distribution of a wing with thickness in the subcritical steady transonic flow p 549 A85-35749 Transonic pressure distribution computations of a flexible wing p 549 A85-35766 An experimental investigation of flap turbulent heat transfer and pressure characteristics in hypersonic flow p 550 A85-35773 Transonic pressure distributions on a two-dimensional 0012 and supercritical MBB-A3 profile oscillating in heave
dimensional surface pressure distribution of a wing with thickness in the subcritical steady transonic flow p 549 A85-35749 A locally linearized panel method for transubsonic flow past an oscillating wing p 549 A85-35755 Calculation of the flow around thick wings with separation vortices p 550 A85-35769 Application of time-linearized methods to oscillating wings in transonic flow and flutter p 585 N85-25182 PANELS Aircraft safety improvement p 564 N85-26602 PARACHUTES Parachute extraction device for ultralight gliders [CH-643499-A5] p 559 N85-26663 PARAMETER IDENTIFICATION Numerical computation of extended Kalman filter and its application to aerodynamic parameter identification of reentry satellite p 610 A85-35769 Development and application of optimum sensitivity analysis of structures [NASA-CR-175857] p 608 N85-27257 PARSING ALGORITHMS Evaluating syntactic constraints to speech recognition in a flighter aircraft environment [AD-A152117] p 607 N85-27119 PARTICLE SIZE DISTRIBUTION Droplet size distribution effects on aircraft ice accretion p 563 A85-35585 Size distributions of elemental carbon in atmospheric	PHONEMES Evaluating syntactic constraints to speech recognition in a fighter aircraft environment [AD-A152117] p 607 N85-27119 PHOTOGRAMMETRY Investigations of the accuracy of the Digital Photogrammetry System (DPS), a rigorous three-dimensional compilation process for pushbroom imagery [MBB-UA-753/83-O] p 609 N85-27734 PHYSIOLOGICAL EFFECTS Hygienic evaluation of noise in living quarters near an airport p 608 A85-33579 PILOT ERROR Errare humanum est human factors contributing to aircraft navigation errors p 567 A85-36429 Investigation of technology needs for avoiding helicopter pilot error related accidents [NASA-CR-3895] p 563 N85-25220 Safety recommendation(s), A-84-96 [REPT-3983A/217] p 563 N85-25223 PILOT PERFORMANCE A comparison of pictorial and speech warning messages in the modern cockpit [AD-A151917] p 579 N85-26706	Mechanisms of corrosion fatigue in high strength I/M (Ingot Metallurgy) and P/M (Powder Metallurgy) aluminum alloys [AD-A151177] p 597 N85-25478 POWER SPECTRA The perfection and application of the flutter subcritical response analytical method p 573 A85-35748 PREDICTION ANALYSIS TECHNIQUES Prediction of vortex-induced loads on wind-tunnel turning vanes [NASA-TM-86678] p 556 N85-25204 PRESSURE DISTRIBUTION Mean velocity and static pressure distributions in a three-dimensional turbulent free jet p 546 A85-35155 An iteration panel method for predicting three dimensional surface pressure distribution of a wing with thickness in the subcritical steady transonic flow p 549 A85-35749 Transonic pressure distribution computations of a flexible wing p 549 A85-35756 An experimental investigation of flap turbulent heat transfer and pressure characteristics in hypersonic flow p 550 A85-35773 Transonic pressure distributions on a two-dimensional 0012 and supercritical MBB-A3 profile oscillating in heave and pitch p 554 N85-25173 Mathematical modeling of the AEDC (Arnold Engineering Development Center) propulsion wind tunnel (16T) [AD-A151293] p 593 N85-25275
dimensional surface pressure distribution of a wing with thickness in the subcritical steady transonic flow p 549 A85-35749 A locally linearized panel method for transubsonic flow past an oscillating wing p 549 A85-35755 Calculation of the flow around thick wings with separation vortices p 550 A85-35769 Application of time-linearized methods to oscillating wings in transonic flow and flutter p 585 N85-25182 PANELS Aircraft safety improvement p 564 N85-26602 PARCHUTES Parachute extraction device for uttralight gliders [CH-643499-A5] p 559 N85-26663 PARAMETER IDENTIFICATION Numerical computation of extended Kalman filter and its application to aerodynamic parameter identification of reentry satellite p 610 A85-35796 Development and application of optimum sensitivity analysis of structures [NASA-CR-175857] p 608 N85-27257 PARSING ALGORITHMS Evaluating syntactic constraints to speech recognition in a fighter aircraft environment [AD-A152117] p 607 N85-27119 PARTICLE SIZE DISTRIBUTION Droplet size distribution effects on aircraft ice accretion p 563 A85-35585 Size distributions of elemental carbon in atmospheric aerosols	PHONEMES Evaluating syntactic constraints to speech recognition in a fighter aircraft environment [AD-A152117] p 607 N85-27119 PHOTOGRAMMETRY Investigations of the accuracy of the Digital Photogrammetry System (DPS), a rigorous three-dimensional compilation process for pushbroom imagery [MBB-UA-753/83-O] p 609 N85-27734 PHYSIOLOGICAL EFFECTS Hygienic evaluation of noise in living quarters near an airport p 608 A85-33579 PILOT ERROR Errare humanum est human factors contributing to aircraft navigation errors p 567 A85-36429 Investigation of technology needs for avoiding helicopter pilot error related accidents [NASA-CR-3895] p 563 N85-25220 Safety recommendation(s), A-84-96 [REPT-3983A/217] p 563 N85-25223 PILOT PERFORMANCE A comparison of pictorial and speech warning messages in the modern cockpit [AD-A151917] p 579 N85-26706 PILOTS (PERSONNEL) US Army Aviation Engineering Flight Activity (USAAEFA) report bibliography update 1983 - 1984 [AD-A151381] p 541 N85-25168 Aspects of application of ACT systems for pilot workload	Mechanisms of corrosion fatigue in high strength I/M (Ingot Metallurgy) and P/M (Powder Metallurgy) aluminum alloys [AD-A151177] p 597 N85-25478 POWER SPECTRA The perfection and application of the flutter subcritical response analytical method p 573 A85-35748 PREDICTION ANALYSIS TECHNIQUES Prediction of vortex-induced loads on wind-tunnel turning vanes (NASA-TM-86678) p 556 N85-25204 PRESSURE DISTRIBUTION Mean velocity and static pressure distributions in a three-dimensional turbulent free jet p 546 A85-35155 An iteration panel method for predicting three dimensional surface pressure distribution of a wing with thickness in the subcritical steady transonic flow p 549 A85-35749 Transonic pressure distribution computations of a flexible wing p 549 A85-35756 An experimental investigation of flap turbulent heat transfer and pressure characteristics in hypersonic flow p 550 A85-35773 Transonic pressure distributions on a two-dimensional 0012 and supercritical MBB-A3 profile oscillating in heave and pitch p 554 N85-25173 Mathematical modeling of the AEDC (Arnold Engineering Development Center) propulsion wind tunnel (16T) p 593 N85-25275 Investigation to optimize the passive shock
dimensional surface pressure distribution of a wing with thickness in the subcritical steady transonic flow p 549 A85-35749 A locally linearized panel method for transubsonic flow past an oscillating wing p 549 A85-35755 Calculation of the flow around thick wings with separation vortices p 550 A85-35769 Application of time-linearized methods to oscillating wings in transonic flow and flutter p 585 N85-25182 PANELS Aircraft safety improvement p 564 N85-26602 PARACHUTES Parachute extraction device for ultralight gliders [CH-643499-A5] p 559 N85-26663 PARAMETER IDENTIFICATION Numerical computation of extended Kalman filter and its application to aerodynamic parameter identification of reentry satellite p 610 A85-35796 Development and application of optimum sensitivity analysis of structures [NASA-CR-175857] p 608 N85-27257 PARSING ALGORITHMS Evaluating syntactic constraints to speech recognition in a fighter aircraft environment [AD-A152117] p 607 N85-27119 PARTICLE SIZE DISTRIBUTION Droplet size distribution effects on aircraft ice accretion p 563 A85-35585 Size distributions of elemental carbon in atmospheric aerosols [P885-153534] p 609 N85-25963 PASSENGER AIRCRAFT	PHONEMES Evaluating syntactic constraints to speech recognition in a fighter aircraft environment [AD-A152117] p 607 N85-27119 PHOTOGRAMMETRY Investigations of the accuracy of the Digital Photogrammetry System (DPS), a rigorous three-dimensional compilation process for pushbroom imagery [MBB-UA-753/83-O] p 609 N85-27734 PHYSIOLOGICAL EFFECTS Hygienic evaluation of noise in living quarters near an airport p 608 A85-33579 PILOT ERROR Errare humanum est human factors contributing to aircraft navigation errors p 567 A85-36429 Investigation of technology needs for avoiding helicopter pilot error related accidents [NASA-CR-3895] p 563 N85-25220 Safety recommendation(s), A-84-96 [REPT-3983A/217] p 563 N85-25223 PILOT PERFORMANCE A comparison of pictorial and speech warning messages in the modern cockpit [AD-A151917] p 579 N85-26706 PILOTS (PERSONNEL) US Army Aviation Engineering Flight Activity (USAAEFA) report bibliography update 1983 - 1984 [AD-A151381] p 541 N85-25168 Aspects of application of ACT systems for pilot workload alleviation p 588 N85-26734	Mechanisms of corrosion fatigue in high strength I/M (Ingot Metallurgy) and P/M (Powder Metallurgy) aluminum alloys [AD-A151177] p 597 N85-25478 POWER SPECTRA The perfection and application of the flutter subcritical response analytical method p 573 A85-35748 PREDICTION ANALYSIS TECHNIQUES Prediction of vortex-induced loads on wind-tunnel turning vanes [NASA-TM-86678] p 556 N85-25204 PRESSURE DISTRIBUTION Mean velocity and static pressure distributions in a three-dimensional turbulent free jet p 546 A85-35155 An iteration panel method for predicting three dimensional surface pressure distribution of a wing with thickness in the subcritical steady transonic flow p 549 A85-35749 Transonic pressure distribution computations of a flexible wing p 549 A85-35756 An experimental investigation of flap turbulent heat transfer and pressure characteristics in hypersonic flow p 550 A85-35773 Transonic pressure distributions on a two-dimensional 0012 and supercritical MBB-A3 profile oscillating in heave and pitch p 554 N85-25173 Mathematical modeling of the AEDC (Arnold Engineering Development Center) propulsion wind tunnel (16T) [AD-A151293] p 593 N85-25275 Investigation to optimize the passive shock wave/boundary layer control for supercritical airfoil drag reduction
dimensional surface pressure distribution of a wing with thickness in the subcritical steady transonic flow p 549 A85-35749 A locally linearized panel method for transubsonic flow past an oscillating wing p 549 A85-35755 Calculation of the flow around thick wings with separation vortices p 550 A85-35769 Application of time-linearized methods to oscillating wings in transonic flow and flutter p 585 N85-25182 PANELS PARELS Parachute extraction device for ultralight gliders [CH-643499-A5] p 559 N85-26602 PARACHUTES Parachute extraction device for ultralight gliders [CH-643499-A5] p 559 N85-26663 PARAMETER IDENTIFICATION Numerical computation of extended Kalman filter and its application to aerodynamic parameter identification of reentry satellite p 610 A85-35796 Development and application of optimum sensitivity analysis of structures [NASA-CR-175857] p 608 N85-27257 PARSING ALGORITHMS Evaluating syntactic constraints to speech recognition in a flighter aircraft environment [AD-A152117] p 607 N85-27119 PARTICLE SIZE DISTRIBUTION Droplet size distribution effects on aircraft ice accretion p 563 A85-35585 Size distributions of elemental carbon in atmospheric aerosols [PB85-153534] p 609 N85-25963 PASSENGER AIRCRAFT Test flying the 146 p 571 A85-34581	PHONEMES Evaluating syntactic constraints to speech recognition in a fighter aircraft environment [AD-A152117] p 607 N85-27119 PHOTOGRAMMETRY Investigations of the accuracy of the Digital Photogrammetry System (DPS), a rigorous three-dimensional compilation process for pushbroom imagery [MBB-UA-753/83-O] p 609 N85-27734 PHYSIOLOGICAL EFFECTS Hygienic evaluation of noise in living quarters near an airport p 608 A85-33579 PILOT ERROR Errare humanum est human factors contributing to aircraft navigation errors p 567 A85-36429 Investigation of technology needs for avoiding helicopter pilot error related accidents [NASA-CR-3895] p 563 N85-25220 Safety recommendation(s), A-84-96 [REPT-3983A/217] p 563 N85-25223 PILOT PERFORMANCE A comparison of pictorial and speech warning messages in the modern cockpit [AD-A151917] p 579 N85-26706 PILOTS (PERSONNEL) US Army Aviation Engineering Flight Activity (USAAEFA) report bibliography update 1983 - 1984 [AD-A151381] p 541 N85-25168 Aspects of application of ACT systems for pilot workload alleviation p 588 N85-26734 PIPE FLOW	Mechanisms of corrosion fatigue in high strength I/M (Ingot Metallurgy) and P/M (Powder Metallurgy) aluminum alloys [AD-A151177] p 597 N85-25478 POWER SPECTRA The perfection and application of the flutter subcritical response analytical method p 573 A85-35748 PREDICTION ANALYSIS TECHNIQUES Prediction of vortex-induced loads on wind-tunnel turning vanes (NASA-TM-86678) p 556 N85-25204 PRESSURE DISTRIBUTION Mean velocity and static pressure distributions in a three-dimensional turbulent free jet p 546 A85-35155 An iteration panel method for predicting three dimensional surface pressure distribution of a wing with thickness in the subcritical steady transonic flow p 549 A85-35749 Transonic pressure distribution computations of a flexible wing p 549 A85-35756 An experimental investigation of flap turbulent heat transfer and pressure characteristics in hypersonic flow p 550 A85-35773 Transonic pressure distributions on a two-dimensional 0012 and supercritical MBB-A3 profile oscillating in heave and pitch p 554 N85-25173 Mathematical modeling of the AEDC (Arnold Engineering Development Center) propulsion wind tunnel (16T) [AD-A151293] p 593 N85-25275 Investigation to optimize the passive shock wave/boundary layer control for supercritical airfoil drag reduction [NASA-CR-175788] p 559 N85-26665
dimensional surface pressure distribution of a wing with thickness in the subcritical steady transonic flow p 549 A85-35749 A locally linearized panel method for transubsonic flow past an oscillating wing p 549 A85-35755 Calculation of the flow around thick wings with separation vortices p 550 A85-35769 Application of time-linearized methods to oscillating wings in transonic flow and flutter p 585 N85-25182 PANELS Aircraft safety improvement p 564 N85-26602 PARACHUTES Parachute extraction device for ultralight gliders [CH-643499-A5] p 559 N85-26663 PARAMETER IDENTIFICATION Numerical computation of extended Kalman filter and its application to aerodynamic parameter identification of reentry satellite p 610 A85-35796 Development and application of optimum sensitivity analysis of structures [NASA-CR-175857] p 608 N85-27257 PARSING ALGORITHMS Evaluating syntactic constraints to speech recognition in a fighter aircraft environment [AD-A152117] p 607 N85-27119 PARTICLE SIZE DISTRIBUTION Droplet size distribution effects on aircraft ice accretion p 563 A85-35585 Size distributions of elemental carbon in atmospheric aerosols [PB85-153534] p 609 N85-25963 PASSENGER AIRCRAFT Test flying the 146 p 571 A85-34581 A preliminary analysis of C-12 aircraft usage by the Navy	PHONEMES Evaluating syntactic constraints to speech recognition in a fighter aircraft environment [AD-A152117] p 607 N85-27119 PHOTOGRAMMETRY Investigations of the accuracy of the Digital Photogrammetry System (DPS), a rigorous three-dimensional compilation process for pushbroom imagery [MBB-UA-753/83-O] p 609 N85-27734 PHYSIOLOGICAL EFFECTS Hygienic evaluation of noise in living quarters near an airport p 608 A85-33579 PILOT ERROR Errare humanum est human factors contributing to aircraft navigation errors p 567 A85-36429 Investigation of technology needs for avoiding helicopter pilot error related accidents [NASA-CR-3895] p 563 N85-25220 Safety recommendation(s), A-84-96 [REPT-3983A/217] p 563 N85-25223 PILOT PERFORMANCE A comparison of pictorial and speech warning messages in the modern cockpit [AD-A151917] p 579 N85-26706 PILOTS (PERSONNEL) US Army Aviation Engineering Flight Activity (USAAEFA) report bibliography update 1983 - 1984 [AD-A151381] p 541 N85-25168 Aspects of application of ACT systems for pilot workload alleviation p 588 N85-26734	Mechanisms of corrosion fatigue in high strength I/M (Ingot Metallurgy) and P/M (Powder Metallurgy) aluminum alloys [AD-A151177] p 597 N85-25478 POWER SPECTRA The perfection and application of the flutter subcritical response analytical method p 573 A85-35748 PREDICTION ANALYSIS TECHNIQUES Prediction of vortex-induced loads on wind-tunnel turning vanes [NASA-TM-86678] p 556 N85-25204 PRESSURE DISTRIBUTION Mean velocity and static pressure distributions in a three-dimensional turbulent free jet p 546 A85-35155 An iteration panel method for predicting three dimensional surface pressure distribution of a wing with thickness in the subcritical steady transonic flow p 549 A85-35749 Transonic pressure distribution computations of a flexible wing p 549 A85-35756 An experimental investigation of flap turbulent heat transfer and pressure characteristics in hypersonic flow p 550 A85-35773 Transonic pressure distributions on a two-dimensional 0012 and supercritical MBB-A3 profile oscillating in heave and pitch p 554 N85-25173 Mathematical modeling of the AEDC (Arnold Engineering Development Center) propulsion wind tunnel (16T) [AD-A151293] p 593 N85-25275 Investigation to optimize the passive shock wave/boundary layer control for supercritical airfoil drag reduction [NASA-CR-175788] p 559 N85-26665
dimensional surface pressure distribution of a wing with thickness in the subcritical steady transonic flow p 549 A85-35749 A locally linearized panel method for transubsonic flow past an oscillating wing p 549 A85-35755 Calculation of the flow around thick wings with separation vortices p 550 A85-35769 Application of time-linearized methods to oscillating wings in transonic flow and flutter p 585 N85-25182 PANELS PARACHUTES Parachute extraction device for ultralight gliders [CH-643499-A5] p 559 N85-26602 PARACHUTES Parachute extraction device for ultralight gliders [CH-643499-A5] p 559 N85-26663 PARAMETER IDENTIFICATION Numerical computation of extended Kalman filter and its application to aerodynamic parameter identification of reentry satellite p 610 A85-35796 Development and application of optimum sensitivity analysis of structures [NASA-CR-175857] p 608 N85-27257 PARSING ALGORITHMS Evaluating syntactic constraints to speech recognition in a flighter aircraft environment [AD-A152117] p 607 N85-27119 PARTICLE SIZE DISTRIBUTION Droplet size distribution effects on aircraft ice accretion p 563 A85-35585 Size distributions of elemental carbon in atmospheric aerosols [PB85-153534] p 609 N85-25963 PASSENGER AIRCRAFT Test flying the 146 p 571 A85-34581 A preliminary analysis of C-12 aircraft usage by the Navy Air Logistics System	Evaluating syntactic constraints to speech recognition in a fighter aircraft environment [AD-A152117] p 607 N85-27119 PHOTOGRAMMETRY Investigations of the accuracy of the Digital Photogrammetry System (DPS), a rigorous three-dimensional compilation process for pushbroom imagery [MBB-UA-753/83-O] p 609 N85-27734 PHYSIOLOGICAL EFFECTS Hygienic evaluation of noise in living quarters near an airport p 608 A85-33579 PILOT ERROR Errare humanum est human factors contributing to aircraft navigation errors p 567 A85-36429 Investigation of technology needs for avoiding helicopter pilot error related accidents [NASA-CR-3895] p 563 N85-25220 Safety recommendation(s), A-84-96 [REPT-3983A/217] p 563 N85-25223 PILOT PERFORMANCE A companison of pictorial and speech warning messages in the modern cockpit [AD-A151917] p 579 N85-26706 PILOTS (PERSONNEL) US Army Aviation Engineering Flight Activity (USAAEFA) report bibliography update 1983 - 1984 [AD-A151381] p 541 N85-25168 Aspects of application of ACT systems for pilot workload alleviation p 588 N85-26734 PIPE FLOW Behavior of turbulent gas jets in an axisymmetric confirement [NASA-CR-174829] p 581 N85-25265	Mechanisms of corrosion fatigue in high strength I/M (Ingot Metallurgy) and P/M (Powder Metallurgy) aluminum alloys [AD-A151177] p 597 N85-25478 POWER SPECTRA The perfection and application of the flutter subcritical response analytical method p 573 A85-35748 PREDICTION ANALYSIS TECHNIQUES Prediction of vortex-induced loads on wind-tunnel turning vanes (NASA-TM-86678) p 556 N85-25204 PRESSURE DISTRIBUTION Mean velocity and static pressure distributions in a three-dimensional turbulent free jet p 546 A85-35155 An iteration panel method for predicting three dimensional surface pressure distribution of a wing with thickness in the subcritical steady transonic flow p 549 A85-35749 Transonic pressure distribution computations of a flexible wing p 549 A85-35756 An experimental investigation of flap turbulent heat transfer and pressure characteristics in hypersonic flow p 550 A85-35773 Transonic pressure distributions on a two-dimensional 0012 and supercritical MBB-A3 profile oscillating in heave and pitch p 554 N85-25173 Mathematical modeling of the AEDC (Arnold Engineering Development Center) propulsion wind tunnel (16T) [AD-A151293] p 593 N85-25275 Investigation to optimize the passive shock wave/boundary layer control for supercritical airfoil drag reduction [NASA-CR-175788] p 559 N85-26665
dimensional surface pressure distribution of a wing with thickness in the subcritical steady transonic flow p 549 A85-35749 A locally linearized panel method for transubsonic flow past an oscillating wing p 549 A85-35755 Calculation of the flow around thick wings with separation vortices p 550 A85-35769 Application of time-linearized methods to oscillating wings in transonic flow and flutter p 585 N85-25182 PANELS Aircraft safety improvement p 564 N85-26602 PARACHUTES Parachute extraction device for ultralight gliders [CH-643499-A5] p 559 N85-26663 PARAMETER IDENTIFICATION Numerical computation of extended Kalman filter and its application to aerodynamic parameter identification of reentry satellite p 610 A85-35796 Development and application of optimum sensitivity analysis of structures [NASA-CR-175857] p 608 N85-27257 PARSING ALGORITHMS Evaluating syntactic constraints to speech recognition in a fighter aircraft environment [AD-A152117] p 607 N85-27119 PARTICLE SIZE DISTRIBUTION Droplet size distribution effects on aircraft ice accretion p 563 A85-35585 Size distributions of elemental carbon in atmospheric aerosols [PB85-153534] p 609 N85-25963 PASSENGER AIRCRAFT Test flying the 146 p 571 A85-34581 A preliminary analysis of C-12 aircraft usage by the Navy Air Logistics System [AD-A151921] p 543 N85-26634	PHONEMES Evaluating syntactic constraints to speech recognition in a fighter aircraft environment [AD-A152117] p 607 N85-27119 PHOTOGRAMMETRY Investigations of the accuracy of the Digital Photogrammetry System (DPS), a rigorous three-dimensional compilation process for pushbroom imagery [MBB-UA-753/83-O] p 609 N85-27734 PHYSIOLOGICAL EFFECTS Hygienic evaluation of noise in living quarters near an airport p 608 A85-33579 PILOT ERROR Errare humanum est human factors contributing to aircraft navigation errors p 557 A85-36429 Investigation of technology needs for avoiding helicopter pilot error related accidents [NASA-CR-3895] p 563 N85-25220 Safety recommendation(s), A-84-96 [REPT-3983A/217] p 563 N85-25223 PILOT PERFORMANCE A comparison of pictorial and speech warning messages in the modern cockpit [AD-A151917] p 579 N85-26706 PILOTS (PERSONNEL) US Army Aviation Engineering Flight Activity (USAAEFA) report bibliography update 1983 - 1984 [AD-A151381] p 541 N85-25168 Aspects of application of ACT systems for pilot workload alleviation p 588 N85-26734 PIPE FLOW Behavior of turbulent gas jets in an axisymmetric confinement [NASA-CR-174829] p 581 N85-25265	Mechanisms of corrosion fatigue in high strength I/M (Ingot Metallurgy) and P/M (Powder Metallurgy) aluminum alloys [AD-A151177] p 597 N85-25478 POWER SPECTRA The perfection and application of the flutter subcritical response analytical method p 573 A85-35748 PREDICTION ANALYSIS TECHNIQUES Prediction of vortex-induced loads on wind-tunnel turning vanes [NASA-TM-86678] p 556 N85-25204 PRESSURE DISTRIBUTION Mean velocity and static pressure distributions in a three-dimensional turbulent free jet p 546 A85-35155 An iteration panel method for predicting three dimensional surface pressure distribution of a wing with thickness in the subcritical steady transonic flow p 549 A85-35749 Transonic pressure distribution computations of a flexible wing p 549 A85-35765 An experimental investigation of flap turbulent heat transfer and pressure characteristics in hypersonic flow p 550 A85-35773 Transonic pressure distributions on a two-dimensional 0012 and supercritical MBB-A3 profile oscillating in heave and pitch p 554 N85-25173 Mathematical modeling of the AEDC (Arnold Engineering Development Center) propulsion wind tunnel (16T) [AD-A151293] p 593 N85-25675 Investigation to optimize the passive shock wave/boundary layer control for supercritical airfoil drag reduction [NASA-CR-175788] p 559 N85-26665 PRESSURE EFFECTS Effect of ambient pressure on nozzle centerline flow properties
dimensional surface pressure distribution of a wing with thickness in the subcritical steady transonic flow p 549 A85-35749 A locally linearized panel method for transubsonic flow past an oscillating wing p 549 A85-35755 Calculation of the flow around thick wings with separation vortices p 550 A85-35769 Application of time-linearized methods to oscillating wings in transonic flow and flutter p 585 N85-25182 PANELS Aircraft safety improvement p 564 N85-26602 PARACHUTES Parachute extraction device for ultralight gliders [CH-643499-A5] p 559 N85-26663 PARAMETER IDENTIFICATION Numerical computation of extended Kalman filter and its application to aerodynamic parameter identification of reentry satellite p 610 A85-35796 Development and application of optimum sensitivity analysis of structures [NASA-CR-175857] p 608 N85-27257 PARSING ALGORITHMS Evaluating syntactic constraints to speech recognition in a fighter aircraft environment [AD-A152117] p 607 N85-27119 PARTICLE SIZE DISTRIBUTION Droplet size distribution effects on aircraft ice accretion p 563 A85-35585 Size distributions of elemental carbon in atmospheric aerosols [PB85-153534] p 609 N85-25963 PASSENGER AIRCRAFT Test flying the 146 p 571 A85-34581 A preliminary analysis of C-12 aircraft usage by the Navy Air Logistics System [AD-A151921] p 543 N85-26634	PHONEMES Evaluating syntactic constraints to speech recognition in a fighter aircraft environment [AD-A152117] p 607 N85-27119 PHOTOGRAMMETRY Investigations of the accuracy of the Digital Photogrammetry System (DPS), a rigorous three-dimensional compilation process for pushbroom imagery [MBB-UA-753/83-O] p 609 N85-27734 PHYSIOLOGICAL EFFECTS Hygienic evaluation of noise in living quarters near an airport p 608 A85-33579 PILOT ERROR Errare humanum est human factors contributing to aircraft navigation errors p 567 A85-36429 Investigation of technology needs for avoiding helicopter pilot error related accidents [NASA-CR-3895] p 563 N85-25220 Safety recommendation(s), A-84-96 [REPT-3983A/217] p 563 N85-25223 PILOT PERFORMANCE A comparison of pictorial and speech warning messages in the modern cockpit [AD-A151917] p 579 N85-26706 PILOTS (PERSONNEL) US Army Aviation Engineering Flight Activity (USAAEFA) report bibliography update 1983 - 1984 [AD-A151381] p 541 N85-25168 Aspects of application of ACT systems for pilot workload alleviation p 588 N85-26734 PIPE FLOW Behavior of turbulent gas jets in an axisymmetric confinement [NASA-CR-174829] p 581 N85-25265 PISTONS Active control landing gear for ground loads alleviation	Mechanisms of corrosion fatigue in high strength I/M (Ingot Metallurgy) and P/M (Powder Metallurgy) aluminum alloys [AD-A151177] p 597 N85-25478 POWER SPECTRA The perfection and application of the flutter subcritical response analytical method p 573 A85-35748 PREDICTION ANALYSIS TECHNIQUES Prediction of vortex-induced loads on wind-tunnel turning vanes [NASA-TM-86678] p 556 N85-25204 PRESSURE DISTRIBUTION Mean velocity and static pressure distributions in a three-dimensional turbulent free jet p 546 A85-35155 An iteration panel method for predicting three dimensional surface pressure distribution of a wing with thickness in the subcritical steady transonic flow p 549 A85-35749 Transonic pressure distribution computations of a flexible wing p 549 A85-35756 An experimental investigation of flap turbulent heat transfer and pressure characteristics in hypersonic flow p 550 A85-35773 Transonic pressure distributions on a two-dimensional 0012 and supercritical MBB-A3 profile oscillating in heave and pitch p 554 N85-25173 Mathematical modeling of the AEDC (Arnold Engineering Development Center) propulsion wind tunnel (16T) [AD-A151293] p 593 N85-25275 Investigation to optimize the passive shock wave/boundary layer control for supercritical airfold drag reduction [NASA-CR-175788] p 559 N85-26665 PRESSURE EFFECTS Effect of ambient pressure on nozzle centerline flow properties p 546 A85-35146
dimensional surface pressure distribution of a wing with thickness in the subcritical steady transonic flow p 549 A85-35749 A locally linearized panel method for transubsonic flow past an oscillating wing p 549 A85-35755 Calculation of the flow around thick wings with separation vortices p 550 A85-35769 Application of time-linearized methods to oscillating wings in transonic flow and flutter p 585 N85-25182 PANELS Aircraft safety improvement p 564 N85-26602 PARACHUTES Parachute extraction device for ultralight gliders [CH-643499-A5] p 559 N85-26663 PARAMETER IDENTIFICATION Numerical computation of extended Kalman filter and its application to aerodynamic parameter identification of reentry satellite p 610 A85-35796 Development and application of optimum sensitivity analysis of structures [NASA-CR-175857] p 608 N85-27257 PARSING ALGORITHMS Evaluating syntactic constraints to speech recognition in a fighter aircraft environment [AD-A152117] p 607 N85-27119 PARTICLE SIZE DISTRIBUTION Droplet size distribution effects on aircraft ice accretion p 563 A85-35585 Size distributions of elemental carbon in atmospheric aerosols [PB85-153534] p 609 N85-25963 PASSENGER AIRCRAFT Test flying the 146 p 571 A85-34581 A preliminary analysis of C-12 aircraft usage by the Navy Air Logistics System [AD-A151921] p 543 N85-26634	PHONEMES Evaluating syntactic constraints to speech recognition in a fighter aircraft environment [AD-A152117] p 607 N85-27119 PHOTOGRAMMETRY Investigations of the accuracy of the Digital Photogrammetry System (DPS), a rigorous three-dimensional compilation process for pushbroom imagery [MBB-UA-753/83-O] p 609 N85-27734 PHYSIOLOGICAL EFFECTS Hygienic evaluation of noise in living quarters near an airport p 608 A85-33579 PILOT ERROR Errare humanum est human factors contributing to aircraft navigation errors p 557 A85-36429 Investigation of technology needs for avoiding helicopter pilot error related accidents [NASA-CR-3895] p 563 N85-25220 Safety recommendation(s), A-84-96 [REPT-3983A/217] p 563 N85-25223 PILOT PERFORMANCE A comparison of pictorial and speech warning messages in the modern cockpit [AD-A151917] p 579 N85-26706 PILOTS (PERSONNEL) US Army Aviation Engineering Flight Activity (USAAEFA) report bibliography update 1983 - 1984 [AD-A151381] p 541 N85-25168 Aspects of application of ACT systems for pilot workload alleviation p 588 N85-26734 PIPE FLOW Behavior of turbulent gas jets in an axisymmetric confinement [NASA-CR-174829] p 581 N85-25265	Mechanisms of corrosion fatigue in high strength I/M (Ingot Metallurgy) and P/M (Powder Metallurgy) aluminum alloys [AD-A151177] p 597 N85-25478 POWER SPECTRA The perfection and application of the flutter subcritical response analytical method p 573 A85-35748 PREDICTION ANALYSIS TECHNIQUES Prediction of vortex-induced loads on wind-tunnel turning vanes [NASA-TM-86678] p 556 N85-25204 PRESSURE DISTRIBUTION Mean velocity and static pressure distributions in a three-dimensional turbulent free jet p 546 A85-35155 An iteration panel method for predicting three dimensional surface pressure distribution of a wing with thickness in the subcritical steady transonic flow p 549 A85-35749 Transonic pressure distribution computations of a flexible wing p 549 A85-35765 An experimental investigation of flap turbulent heat transfer and pressure characteristics in hypersonic flow p 550 A85-35773 Transonic pressure distributions on a two-dimensional 0012 and supercritical MBB-A3 profile oscillating in heave and pitch p 554 N85-25173 Mathematical modeling of the AEDC (Arnold Engineering Development Center) propulsion wind tunnel (16T) [AD-A151293] p 593 N85-25675 Investigation to optimize the passive shock wave/boundary layer control for supercritical airfoil drag reduction [NASA-CR-175788] p 559 N85-26665 PRESSURE EFFECTS Effect of ambient pressure on nozzle centerline flow properties
dimensional surface pressure distribution of a wing with thickness in the subcritical steady transonic flow p 549 A85-35749 A locally linearized panel method for transubsonic flow past an oscillating wing p 549 A85-35755 Calculation of the flow around thick wings with separation vortices p 550 A85-35769 Application of time-linearized methods to oscillating wings in transonic flow and flutter p 585 N85-25182 PANELS Aircraft safety improvement p 564 N85-26602 PARACHUTES Parachute extraction device for ultralight gliders [CH-643499-A5] p 559 N85-26663 PARAMETER IDENTIFICATION Numerical computation of extended Kalman filter and its application to aerodynamic parameter identification of reentry satellite p 610 A85-35796 Development and application of optimum sensitivity analysis of structures [NASA-CR-175857] p 608 N85-27257 PARSING ALGORITHMS Evaluating syntactic constraints to speech recognition in a fighter aircraft environment [AD-A152117] p 607 N85-27119 PARTICLE SIZE DISTRIBUTION Droplet size distribution effects on aircraft ice accretion p 563 A85-35585 Size distributions of elemental carbon in atmospheric aerosols [PB85-153534] p 609 N85-25963 PASSENGER AIRCRAFT Test flying the 146 p 571 A85-34581 A preliminary analysis of C-12 aircraft usage by the Navy Air Logistics System [AD-A151921] p 543 N85-26634 PATENT APPLICATIONS Flying objects [CH-634787-A5] p 574 N85-25242 Airfoil wing with flap [CH-634787-A5] p 574 N85-25243	PHONEMES Evaluating syntactic constraints to speech recognition in a fighter aircraft environment [AD-A152117] p 607 N85-27119 PHOTOGRAMMETRY Investigations of the accuracy of the Digital Photogrammetry System (DPS), a rigorous three-dimensional compilation process for pushbroom imagery [MBB-UA-753/83-O] p 609 N85-27734 PHYSIOLOGICAL EFFECTS Hygienic evaluation of noise in living quarters near an airport p 608 A85-33579 PILOT ERROR Errare humanum est human factors contributing to aircraft navigation errors p 567 A85-36429 Investigation of technology needs for avoiding helicopter pilot error related accidents [NASA-CR-3895] p 563 N85-25220 Safety recommendation(s), A-84-96 [REPT-3983A/217] p 563 N85-25223 PILOT PERFORMANCE A comparison of pictorial and speech warning messages in the modern cockpit [AD-A151917] p 579 N85-26706 PILOTS (PERSONNEL) US Army Aviation Engineering Flight Activity (USAAEFA) report bibliography update 1983 - 1984 [AD-A151381] p 541 N85-25168 Aspects of application of ACT systems for pilot workload alleviation p 588 N85-26734 PIPE FLOW Behavior of turbulent gas jets in an axisymmetric confinement [NASA-CR-174829] p 581 N85-25265 PISTONS Active control landing gear for ground loads alleviation p 590 N85-26749 PITCH (INCLINATION) Investigation of potential and viscous flow effects	Mechanisms of corrosion fatigue in high strength I/M (Ingot Metallurgy) and P/M (Powder Metallurgy) aluminum alloys [AD-A151177] p 597 N85-25478 POWER SPECTRA The perfection and application of the flutter subcritical response analytical method p 573 A85-35748 PREDICTION ANALYSIS TECHNIQUES Prediction of vortex-induced loads on wind-tunnel turning vanes [NASA-TM-86678] p 556 N85-25204 PRESSURE DISTRIBUTION Mean velocity and static pressure distributions in a three-dimensional turbulent free jet p 546 A85-35155 An iteration panel method for predicting three dimensional surface pressure distribution of a wing with thickness in the subcritical steady transonic flow p 549 A85-35749 Transonic pressure distribution computations of a flexible wing p 549 A85-35756 An experimental investigation of flap turbulent heat transfer and pressure characteristics in hypersonic flow p 550 A85-35773 Transonic pressure distributions on a two-dimensional 0012 and supercritical MBB-A3 profile oscillating in heave and pitch p 554 N85-25173 Mathematical modeling of the AEDC (Arnold Engineering Development Center) propulsion wind tunnel (16T) [AD-A151293] p 593 N85-25275 Investigation to optimize the passive shock wave/boundary layer control for supercritical airfold drag reduction [NASA-CR-175788] p 559 N85-26665 PRESSURE EFFECTS Effect of ambient pressure on nozzle centerline flow properties p 546 A85-35146 PRESSURE MEASUREMENT Theoretical determination of pressure coefficient Cp on
dimensional surface pressure distribution of a wing with thickness in the subcritical steady transonic flow p 549 A85-35749 A locally linearized panel method for transubsonic flow past an oscillating wing p 549 A85-35755 Calculation of the flow around thick wings with separation vortices p 550 A85-35769 Application of time-linearized methods to oscillating wings in transonic flow and flutter p 585 N85-25182 PANELS Aircraft safety improvement p 564 N85-26602 PARACHUTES Parachute extraction device for ultralight gliders [CH-634399-A5] p 559 N85-26663 PARAMETER IDENTIFICATION Numerical computation of extended Kalman filter and its application to aerodynamic parameter identification of reentry satellite p 610 A85-35796 Development and application of optimum sensitivity analysis of structures [NASA-CR-175857] p 608 N85-27257 PARSING ALGORITHMS Evaluating syntactic constraints to speech recognition in a fighter aircraft environment [AD-A152117] p 607 N85-27119 PARTICLE SIZE DISTRIBUTION Droplet size distribution effects on aircraft ice accretion p 563 A85-35585 Size distributions of elemental carbon in atmospheric aerosols [PB85-153534] p 609 N85-25963 PASSENGER AIRCRAFT Test flying the 146 p 571 A85-34581 A preliminary analysis of C-12 aircraft usage by the Navy Air Logistics System [AD-A151921] p 543 N85-26634 PATENT APPLICATIONS Flying objects [CH-634516-A5] p 573 N85-25242 Airfoil wing with flap	PHONEMES Evaluating syntactic constraints to speech recognition in a fighter aircraft environment [AD-A152117] p 607 N85-27119 PHOTOGRAMMETRY Investigations of the accuracy of the Digital Photogrammetry System (DPS), a rigorous three-dimensional compilation process for pushbroom imagery [MBB-UA-753/83-O] p 609 N85-27734 PHYSIOLOGICAL EFFECTS Hygienic evaluation of noise in living quarters near an airport p 608 A85-33579 PILOT ERROR Errare humanum est human factors contributing to aircraft navigation errors p 567 A85-36429 Investigation of technology needs for avoiding helicopter pilot error related accidents [NASA-CR-3895] p 563 N85-25220 Safety recommendation(s), A-84-96 [REPT-3983A/217] p 563 N85-25223 PILOT PERFORMANCE A comparison of pictorial and speech warning messages in the modern cockpit [AD-A151917] p 579 N85-26706 PILOTS (PERSONNEL) US Army Aviation Engineering Flight Activity (USAAEFA) report bibliography update 1983 - 1984 [AD-A151381] p 541 N85-25168 Aspects of application of ACT systems for pilot workload alleviation p 588 N85-26734 PIPE FLOW Behavior of turbulent gas jets in an axisymmetric confinement [NASA-CR-174829] p 581 N85-2565 PISTONS Active control landing gear for ground loads alleviation p 590 N85-26749 PITCH (INCLINATION)	Mechanisms of corrosion fatigue in high strength I/M (Ingot Metallurgy) and P/M (Powder Metallurgy) aluminum alloys [AD-A151177] p 597 N85-25478 POWER SPECTRA The perfection and application of the flutter subcritical response analytical method p 573 A85-35748 PREDICTION ANALYSIS TECHNIQUES Prediction of vortex-induced loads on wind-tunnel turning vanes [NASA-TM-86678] p 556 N85-25204 PRESSURE DISTRIBUTION Mean velocity and static pressure distributions in a three-dimensional turbulent free jet p 546 A85-35155 An iteration panel method for predicting three dimensional surface pressure distribution of a wing with thickness in the subcritical steady transonic flow p 549 A85-35749 Transonic pressure distribution computations of a flexible wing p 549 A85-35749 Transonic pressure distribution of flap turbulent heat transfer and pressure characteristics in hypersonic flow p 550 A85-35773 Transonic pressure distributions on a two-dimensional 0012 and supercritical MBB-A3 profile oscillating in heave and pitch p 554 N85-25173 Mathematical modeling of the AEDC (Arnold Engineering Development Center) propulsion wind tunnel (16T) [AD-A151293] p 593 N85-25275 Investigation to optimize the passive shock wave/boundary layer control for supercritical airfoil drag reduction [NASA-CR-175788] p 559 N85-26665 PRESSURE EFFECTS Effect of ambient pressure on nozzle centerline flow properties p 546 A85-35146 PRESSURE GRADIENTS Wind turnel wall interference [AD-A151212] p 593 N85-25273

PRESSURE OSCILLATIONS	PUSHBROOM SENSOR MODES	RAREFIED GAS DYNAMICS
The effect of freestream turbulence on pressure	Investigations of the accuracy of the Digital	Knudsen layer characteristics for a highly cooled blunt
fluctuations in transonic flow p 545 A85-34998 Transonic pressure distributions on a two-dimensional	Photogrammetry System (DPS), a rigorous three-dimensional compilation process for pushbroom	body in hypersonic rarefied flow p 545 A85-35127
0012 and supercritical MBB-A3 profile oscillating in heave	imagery	Study of stresses on surface of flat barrier immersed in under expanded jet of rarefied gas
and pitch p 554 N85-25173	[MBB-UA-753/83-O] p 609 N85-27734	p 562 N85-27061
PROBLEM SOLVING	11	RAY TRACING
Finite-difference computations of rotor loads	^	High frequency estimation of 2-dimensional cavity
NASA-TM-86682 p 560 N85-26669	Q	scattering
PROCEDURES Childs for the quanties of reliability tests in the laboratory	01111	[AD-A151697] p 602 N85-25696
Guide for the execution of reliability tests in the laboratory aeronautical equipment p 608 N85-27237	QUALITY CONTROL Administration objet on air traffic control improvements	REAL TIME OPERATION Moving target, distributed, real-time simulation using
PRODUCT DEVELOPMENT	Administration chief on air traffic control improvements p 567 N85-25193	Ada p 609 A85-34131
C-17 cleared for take-off new heavy lifter for US Air	Nondestructive tests of ceramic components for aircraft	Graphic simulation of a machine-repairman model
Force p 572 A85-35353	turbines p 583 N85-26718	(AD-A151761) p 543 N85-26633
Flying objects		Design and specification of a local area network
[CH-634516-A5] p 573 N85-25242	R	architecture for use in real-time flight simulation (AD-A152242) p 594 N85-26762
Airfoil wing with flap [CH-634787-A5] p 574 N85-25243	n	(AD-A152242) p 594 N85-26762 RECOVERY
Helicopter rotor	RACKS (FRAMES)	Calibration loading of a strain-gauged diverless
[CH-637890-A5] p 574 N85-25245	Thermal test and analysis of SEM Format B integrated	helicopter weapon recovery system
Aircraft	rack and application to SEM Format C Standard	[AD-A151486] p 575 N85-25253
[CH-642598-A5] p 574 N85-25246	Electronic Modules for aircraft avionics	RECOVERY VEHICLES
PRODUCTION MANAGEMENT Design-To-Cost (DTC) methodology to achieve	[SAE PAPER 840944] p 566 A85-33755	Calibration loading of a strain-gauged diverless
affordable avionics p 578 N85-26645	RADAR ANTENNAS	helicopter weapon recovery system [AD-A151486] p 575 N85-25253
PROGRAMMING (SCHEDULING)	Design of a radar guidance mechanism using MECSYN	RECTANGULAR PLATES
Computer assisted flight schedule optimization	ANIMEC	Heat transfer from rectangular plates inclined at different
[AD-A151689] p 611 N85-27623	[ASME PAPER 84-DET-139] p 566 A85-33774	angles of attack and yaw to an air stream
PROGRAMMING LANGUAGES	Problems of radome design for modern airborne radar. II p 599 A85-34661	p 600 A85-35593
IPAD: Integrated Programs for Aerospace-vehicle	RADAR BEACONS	RECTANGULAR WINGS Transporte pressure distributions on a two-dimensional
Design NASA-CR-3890 p 610 N85-26221	Development and flight test of a helicopter, X-band,	Transonic pressure distributions on a two-dimensional 0012 and supercritical MBB-A3 profile oscillating in heave
Graphic simulation of a machine-repairman model	portable precision landing system concept	and pitch p 554 N85-25173
[AD-A151761] p 543 N85-26633	[NASA-TM-86710] p 586 N85-26721	REDUNDANCY
PROJECT PLANNING	RADAR CROSS SECTIONS	Some flight test results with redundant digital flight
Flight test planning from the bottom up - An alternate	High frequency estimation of 2-dimensional cavity	control systems p 589 N85-26739
approach to flight testing p 571 A85-34262 The 1985 long-range program plan	scattering [AD-A151697] p 602 N85-25696	REENTRY VEHICLES Waveriders p 595 A85-34193
[NASA-TM-87464] p 612 N85-26440	An empirical self-protection chaff model	REFINING
National Airspace System Plan: Facilities, equipment	[AD-A151928] p 607 N85-27115	Jet fuel property changes and their effect on producibility
and associated development p 569 N85-26692	RADAR DETECTION	and cost in the U.S., Canada, and Europe
PROPELLER BLADES	Radar signal processing p 599 A85-34443	[NASA-CR-174840] p 598 N85-27012
Interaction of a turbulent vortex with a lifting surface	RADAR ECHOES	REGULATIONS
p 557 N85-25214 PROPELLER FANS	High frequency estimation of 2-dimensional cavity scattering	Civil air code international flights section explained p 563 N85-25194
Evaluation of interior noise control treatments for	[AD-A151697] p 602 N85-25696	RELIABILITY
advanced turboprop aircraft p 573 A85-35588	RADAR EQUIPMENT	Avionics integrity issues presented during NAECON
PROPELLER SLIPSTREAMS	Design of a radar guidance mechanism using MECSYN	(National Aerospace and Electronics Convention) 1984
Studies on the interference of wings and propeller	ANIMEC	[AD-A151923] p 579 N85-26707
slipstreams [NASA-CR-175753] p 557 N85-25210	[ASME PAPER 84-DET-139] p 566 A85-33774	Technical evaluation report on the Flight Mechanics Symposium on Active Control Systems: Review,
PROPELLERS	Trajectory measurements for take-off and landing tests and other short-range applications, volume 16	Evaluation and Projections
An aerodynamic theory based on time-domain	[AGARD-AG-160-VOL-16] p 604 N85-25801	[AGARD-AR-220] p 588 N85-26730
aeroacoustics p 546 A85-35135	RADAR NAVIGATION	Initial quality of advanced joining concepts
PROPULSION SYSTEM CONFIGURATIONS	Autofocus motion compensation for synthetic aperture	[AD-A152241] p 606 N85-27027
Mathematical modeling of the AEDC (Arnold Engineering Development Center) propulsion wind tunnel (16T)	radar and its compatibility with strapdown inertial navigation	RELIABILITY ENGINEERING Guide for the execution of reliability tests in the laboratory
[AD-A151293] p 593 N85-25275	sensors on highly maneuverable aircraft [AD-A151940] p 569 N85-26693	aeronautical equipment p 608 N85-27237
PROPULSION SYSTEM PERFORMANCE	RADAR TRACKING	Characterization of solderless miniwrapping
Performance estimation for turbofans with and without	An empirical self-protection chaff model	connections
mixers p 580 A85-34014	[AD-A151928] p 607 N85-27115	[CNES-NT-112] p 608 N85-27238
Missions and vehicle concepts for modern, propelled,	RADIAL FLOW	RESEARCH AIRCRAFT
lighter-than-air vehicles [NASA-TM-87461] p 542 N85-25170	Procedure for the calculation of the characteristics of	X-Wing Harrier speed and helicopter hovering
Performance and surge limits of a TF30-P-3 turbofan	axial, respectively radial, one or multistage thermal flow machines, taking into consideration also the effect of	p 572 A85-35352 Oblique wing ready for research aircraft
engine/axisymmetric mixed-compression inlet propulsion	adjustable guide devices German thesis	p 573 A85-36149
system at Mach 2.5	p 598 A85-33402	Multivariable control law design for the X-29 aircraft
[NASA-TP-2461] p 581 N85-25261	RADIO BEACONS	[AD-A151828] p 576 N85-25259
Mathematical modeling of the AEDC (Arnold Engineering	Trajectory measurements for take-off and landing tests	RESEARCH AND DEVELOPMENT
Development Center) propulsion wind tunnel (16T) [AD-A151293] p 593 N85-25275	and other short-range applications, volume 16	Development and testing of forced-air cooled enclosures for high density electronic equipment
Error reduction program combustor performance	{AGARD-AG-160-VOL-16 p 604 N85-25801 RADIO COMMUNICATION	[SAE PAPER 840952] p 566 A85-33763
evaluation codes	Survey of narrow band vocoder technology	C-17 will fill long-haul airlift gap p 570 A85-33850
[NASA-CR-174776] p 610 N85-27584	[AD-A151919] p 606 N85-27114	Flight testing and development of the F/A-18A digital
PROPULSIVE EFFICIENCY	RADIO NAVIGATION	flight control system p 590 N85-26743
Missions and vehicle concepts for modern, propelled,	Navigation: Accounting for copy p 568 N85-26641	Research and development. Technical and scientific
lighter-than-air vehicles [NASA-TM-87461] p 542 N85-25170	RADOMES	reports 1984 p 613 N85-27724
PROTECTIVE COATINGS	Problems of radome design for modern airborne radar. I) p 599 A85-34661	RESIN MATRIX COMPOSITES NASA/aircraft industry standard specification for
Electroforming of complex parts and heat exchanger	RAIL TRANSPORTATION	graphite fiber toughened thermoset resin composite
systems	USSR report: Transportation	material
[MBB-Z-42-85-OE] p 599 A85-35256	[JPRS-UTR-85-008] p 542 N85-25189	[NASA-RP-1142] p 597 N85-26923
Coating composition and the formation of protective oxide layers at high temperatures p 596 A85-36234	USSR report: Transportation	RESOURCES MANAGEMENT
Protective coatings for aircraft structures: A review	[JPRS-UTR-84-017] p 542 N85-25196	Managing recoverable aircraft components in the PPB (Planning, Programming and Budgeting) and related
[VTH-LR-413] p 577 N85-26704	USSR report: Transportation [JPRS-UTR-84-014] p 564 N85-25229	processes. Technical volume
Effects of surface chemistry on hot corrosion life	RAIN p 564 1085-25229	[AD-A152014] p 542 N85-25169
[NASA-CR-174915] p 582 N85-26711	Scale-model tests of airfoils in simulated heavy rain	REVERSED FLOW
PSYCHOLOGICAL EFFECTS Hydienic evaluation of poise in living quarters poor as	p 548 A85-35590	Near-sonic subsonic flow around a profile - in particular:
Hygienic evaluation of noise in living quarters near an airport p 608 A85-33579	RAMJET ENGINES	the foot-point structure of a shock and the flow-reverse
PULSE MODULATION	Gasdynamic evaluation of choking cascade turns [AD-A151854] p 603 N85-25776	theorem p 553 A85-36342
Pulsewidth modulated speed control of brushless do	[AU-A151854] p 603 N85-25776 RANDOM PROCESSES	RIVETING Utilization of an automated riveting system in aircraft
motors	Random air traffic generation for computer models	construction
[AD-A151966] p 607 N85-27148	p 567 A85-36509	[MBB-UT-11/84-O] p 578 N85-27736

ROBOTICS	5	Assessment of preliminary prediction techniques for
West Europe report: Science and technology	A	wing leading-edge vortex flows at supersonic speeds
JPRS-WST-84-012 p 601 N85-25552	SAFETY	p 547 A85-35580
ROLLING MOMENTS	Some aspects of how to design cost-effective flight control systems p 586 N85-26639	Fundamental aerodynamic characteristics of delta wings
Operational and developmental experience with the F/A-18A digital flight control system	SAFETY DEVICES	with leading-edge vortex flows p 547 A85-35581
p 589 N85-26742	Parachute extraction device for ultralight gliders	SHEAR FLOW
ROTARY WING AIRCRAFT	[CH-643499-A5] p 559 N85-26663	Three-dimensional boundary layers and shear flows activities at ONERA/CERT p 597 N85-25785
Rotorcraft digital advanced avionics system (RODAAS)	Torso restraint system	An experimental study of the noise generated by
functional description	[AD-D011609] p 564 N85-26684	vaporous cavitation in turbulent shear flows produced by
[NASA-CR-166611] p 568 N85-25237	SAILS	confined orifice plates p 611 N85-26316
ROTARY WINGS	La Recherche Aerospatiale Birmonthly Bulletin, Number	SHEAR LAYERS
A general model of helicopter blade dynamics	1984-4, 221/July-August	Aero-optical turbulent boundary layer/shear layer
p 570 A85-33471	ESA-TT-884 p 543 N85-26637 SANDWICH STRUCTURES	experiment on the KC-135 aircraft revisited
Properties of glass and carbon fiber fabrics used in	Aircraft safety improvement p 564 N85-26602	p 546 A85-35202
helicopter rotors	SATELLITE NAVIGATION SYSTEMS	SHEAR STRESS
[MBB-UD-424-84-OE] p 541 A85-35254	Widespread civil uses envisioned for satellite navigation	Study of stresses on surface of flat barrier immersed
Unsteady analysis of rotor blade tip flow	system p 566 A85-34217	in under expanded jet of rarefied gas
[NASA-CR-3868] p 556 N85-25202	SATELLITE NETWORKS	p 562 N85-27061
Interaction of a turbulent vortex with a lifting surface	Satellite communication performance evaluation model	SHOCK LAYERS
p 557 N85-25214 Helicopter rotor	for aircraft systems p 566 A85-34490	A numerical calculation of nonequilibrium flow past a
[CH-637890-A5] p 574 N85-25245	SATELLITE ORBITS The effect of aerodynamic lift on near circular satellite	wing in the approximation of a thin shock layer p 544 A85-33593
Rotor blade flap-lag stability and response in forward	orbits p 595 A85-34859	SHOCK TUBES
flight in turbulent flows p 577 N85-26698	SCALE (CORROSION)	Observation of wave diagrams for shock tube with the
ROTATING CYLINDERS	Coating composition and the formation of protective	divergent nozzle at diaphragm section
A method for the prediction of Coriolis induced	oxide layers at high temperatures p 596 A85-36234	p 592 A85-35761
secondary flows and their influence on heat transfer in	SCALE MODELS	SHOCK TUNNELS
rotating ducts p 601 A85-36672	Investigations into the effects of scale and	An experimental investigation of flap turbulent heat
Flow around rotating and nonmoving circular cylinder	compressibility on lift and drag in the RAE 5m pressurised	transfer and pressure characteristics in hypersonic flow
near flat screen. Report 1: Aerodynamic forces in	low-speed wind tunnel p 592 A85-34999	p 550 A85-35773
cylinder p 562 N85-27059 ROTATING DISKS	SEAMS (JOINTS) Study of acceptance criteria for joint densities in	SHOCK WAVE ATTENUATION
Stress intensity factors for an arc crack in a rotating	bituminous airport pavements	Analysis of unsteady inviscid diffuser flow with a shock wave p 580 A85-34010
disc p 599 A85-34974	[FAA-PM-85-5] p 594 N85-26761	
Computation of forced laminar convection in rotating	SEAT BELTS	Perturbations of a transonic flow with vanishing shock waves p 546 A85-35152
cavities p 600 A85-35592	Improving inflight negative Gz restraint for aircrewmen	SHOCK WAVE INTERACTION
ROTATING SHAFTS	[AD-A151909] p 565 N85-26688	Configuration of a shock wave interacting with a centered
An analytical investigation of dynamic coupling in	SELF ADAPTIVE CONTROL SYSTEMS	compression fan p 544 A85-34379
nonlinear, geared rotor systems p 607 N85-27218 ROTATING STALLS	Technical evaluation report on the Flight Mechanics Symposium on Active Control Systems: Review,	The effect of freestream turbulence on pressure
Simulation of rotating stall by the vortex method	Evaluation and Projections	fluctuations in transonic flow p 545 A85-34998
p 544 A85-34012	[AGARD-AR-220] p 588 N85-26730	Upstream influence in conically symmetric flow
ROTOR AERODYNAMICS	SELF REPAIRING DEVICES	p 546 A85-35153
A general model of helicopter blade dynamics	Invincible aircraft may be a step closer to reality	Transonic shock interaction with a tangentially injected
p 570 A85-33471	p 585 A85-36723	turbulent boundary layer p 548 A85-35584
Rotor/body aerodynamic interactions	SEMICONDUCTORS (MATERIALS) The impact of M.S. on guideness and central cyclem	An exploratory investigation of sharp fin-induced shock
p 544 A85-33473 An aerodynamic theory based on time-domain	The impact of VLSI on guidance and control system design p 595 N85-26654	wave/turbulent boundary layer interactions at high shock
aeroacoustics p 546 A85-35135	SENSORS	strengths [AD-A151571] p 602 N85-25772
Finite-difference computations of rotor loads	Low-resolution target classification from a staring	A curved test section for research on transonic shock
[NASA-TM-86682] p 560 N85-26669	infrared sensor	wave-boundary layer interaction
ROTOR BLADES (TURBOMACHINERY)	[AD-A151690] p 612 N85-26358	[VTH-LR-414] p 561 N85-26682
Development of a rotor wake-vortex model, volume 1	SEPARATED FLOW	Numerical solution of transonic normal shock
[NASA-CR-174849] p 560 N85-26668	Advances in the study of separated flows	wave-boundary layer interaction using the Bohning-Zierop
Aerodynamic detuning analysis of an unstalled supersonic turbofan cascade	p 550 A85-35765 A calculation of slender delta wing with leading-edge	model wind tunnel flow
[NASA-TM-87001] p 560 N85-26670	separation by Quasi-Vortex-Lattice method	[VTH-LR-416] p 562 N85-26683 Theoretical investigation of three-dimensional shock
ROTOR SPEED	p 550 A85-35768	wave turbulent boundary layer interactions. Part 3
Development of a rotor wake-vortex model, volume 1	Calculation of the flow around thick wings with separation	[AD-A152251] p 607 N85-27177
[NASA-CR-174849] p 560 N85-26668	vortices p 550 A85-35769	SHOCK WAVE PROFILES
ROTORCRAFT AIRCRAFT	Numerical calculation of separation flow over severely	Experimental and numerical investigation of a shock
Effects of side-stick controllers on rotorcraft handling	indented blunt body p 551 A85-35777	wave impingement on a cylinder p 545 A85-35130
qualities for terrain flight	A numerical study of the separation flow by Navier-Stokes equation past a circular cylinder and	SHOCK WAVES
[NASA-TM-86688] p 585 N85-25267 ROTORS	sphere p 551 A85-35782	Observation of wave diagrams for shock tube with the
A study for calculating rotor loads using free vortex	The separation criteria and flow behavior for	divergent nozzle at diaphragm section p 592 A85-35761
concept p 600 A85-35746	three-dimensional steady separated flow	On detached shock wave of sphere moving with
Adaptive control of an elastic rotor with a magnetic	p 551 A85-35783	transonic velocities p 549 A85-35763
bearing p 600 A85-36321	The aerodynamical calculation of the wing section with	Near-sonic subsonic flow around a profile - In particular:
Superconducting gyroscope research	separation p 551 A85-35784	the foot-point structure of a shock and the flow-reverse
[NASA-CR-171406] p 604 N85-25795	Numerical analysis of a 3-D separated flow	theorem p 553 A85-36342
An analytical investigation of dynamic coupling in	p 552 A85-35792 A method computing viscous/inviscid interaction with	Design of a transonic flow with compression shock
nonlinear, geared rotor systems p 607 N85-27218 RUN TIME (COMPUTERS)	laminar separation p 552 A85-35795	p 553 A85-36344
Trends in computational capabilities for fluid dynamics	Aerodynamic hysteresis in stationary separated flow past	Numerical studies of unsteady transonic flow over oscillating airfoil p 554 N85-25174
p 601 N85-25172	elongated bodies p 552 A85-35881	Investigation to optimize the passive shock
RUNGE-KUTTA METHOD	Separated flows p 600 A85-36302	wave/boundary layer control for supercritical airfoil drag
Accelerated convergence of Jameson's finite-volume	Calculation of unsteady transonic separated flows by	reduction
Euler scheme using van der Houwen integrators	viscous-inviscid interaction p 554 N85-25178	[NASA-CR-175788] p 559 N85-26665
p 610 A85-35175	An exploratory investigation of sharp fin-induced shock wave/turbulent boundary layer interactions at high shock	Analyses of orderly structures in jets and the relationship
RUNWAY LIGHTS Radioluminescent lighting for rural Alaskan runway	strengths	with emitted noise
lighting and marking	[AD-A151571] p 602 N85-25772	[ISL-R-117/83] p 612 N85-27646 SHORT TAKEOFF AIRCRAFT
[DE85-007022] p 594 N85-26764	The role of computational fluid dynamics in aeronautical	The use of pressure sensing taps on the aircraft wing
Acceptability testing of radioluminescent lights for	engineering p 605 N85-26629	as sensor for flight control systems p 606 N85-26660
VFR-night air taxi operations	SEQUENCING	The STOL and maneuver technology program integrated
[DE85-007303] p 594 N85-26765	Low-resolution target classification from a staring	control system p 591 N85-26757
RUNWAYS	infrared sensor	SIGNAL PROCESSING
Probabilistic computer model of optimal runway	[AD-A151690] p 612 N85-26358 SHARP LEADING EDGES	Radar signal processing p 599 A85-34443
turnoffs [NASA-CR-172549] p 594 N85-26760	A generalized discrete-vortex method for sharp-edged	The impact of VLSI on guidance and control system design p 595 N85-26654
Study of acceptance criteria for joint densities in	cylinders p 546 A85-35132	SIMULATION p 595 1465-26654
bituminous airport pavements	The discrete vortices from a delta wing	Flight testing and development of the F/A-18A digital
[FAA-PM-85-5] p 594 N85-26761	p 546 A85-35150	flight control system p 590 N85-26743

			-
SIMU	JLA	ıυ	мэ

Rotorcraft digital advanced avionics system (Rodaas) p 576 N85-26608

Flow past a flat plat with a vortex/sink combination

IJIAA-TR-581 p 558 N85-25215

SKIN (STRUCTURAL MEMBER)

Aircraft skin penetrator and agent applicator. Volume 2: Test and evaluation

[AD-A151609] p 564 N85-25225 Development of a field repair technique for mini-sandwich Kevlar/epoxy aircraft skin

p 596 N85-25439

SLENDER BODIES

The effect of winglet on the spatial vortex of slender body at high angle of attack p 551 A85-35788 Aerodynamic hysteresis in stationary separated flow past

elongated bodies p 552 A85-35881 An experimental and analytical study of the aerodynamic interference effects between two Sears-Haack bodies at Mach 2.7

INASA-TM-857291 p 560 N85-26673

SLENDER WINGS

A calculation of slender delta wing with leading-edge separation by Quasi-Vortex-Lattice method

p 550 A85-35768 Numerical simulation of transonic flutter of a high-aspect ratio transport wing p 586 N85-26630

SLOTTED WIND TUNNELS

Wind tunnel wall interference |AD-A151212| p 593 N85-25273

SMALL PERTURBATION FLOW

Transonic small-disturbance theory for dusty gases

p 546 A85-35149

Advanced smoke meter development survey and analysis

[NASA-CR-168287]

p 604 N85-25792

SOFTWARE ENGINEERING

IPAD: Integrated Programs for Aerospace-vehicle Design

INASA-CR-38901 p 610 N85-26221 Diagnosis: Using automatic test equipment and an

artificial intelligence expert system IAD-A1519181 p 610 N85-27576

SOLID SURFACES

Investigation to optimize the passive shock wave/boundary layer control for supercritical airfoil drag reduction

[NASA-CR-175788] p 559 N85-26665

SOUND AMPLIFICATION

Controlled suppression or amplification of turbulent je p 611 A85-35128 noise

SOUND PROPAGATION

Fundamental studies of structure borne noise for

advanced turboprop applications p 612 N85-26320 INASA-CR-1757371

SPACE COMMERCIALIZATION

Widespread civil uses envisioned for satellite navigation system p 566 A85-34217

SPACE EXPLORATION

The 1985 long-range program plan [NASA-TM-87464] p 612 N85-26440

SPACE SHUTTLE MAIN ENGINE

Advanced High Pressure O2/H2 Technology

INASA-CP-23721 p 595 N85-26862

SPACE SHUTTLES

Formulation and implementation of nonstationary adaptive estimation algorithm with applications to air-data reconstruction

[NASA-TM-86727] p 577 N85-26699 Active control technology experience with the Space

Shuttle in the landing regime SPACE TRANSPORTATION SYSTEM

NASA R and T aerospace plane vehicles: Progress and plans

p 590

N85-26747

INASA-TM-864291 p 595 N85-25368

SPACEBORNE EXPERIMENTS

NASA Ames Summer High School Apprenticeship Research Program

INASA-TM-860061 p 613 N85-26590

SPACECRAFT POWER SUPPLIES

Identification of power analysis models for ETS-III operation p 595 A85-34426

SPACECRAFT REENTRY

Numerical computation of extended Kalman filter and its application to aerodynamic parameter identification of reentry satellite p 610 A85-35796

SPARE PARTS

Managing recoverable aircraft components in the PPB (Planning, Programming and Budgeting) and related processes. Technical volume AD-A1520141 p 542 N85-25169

SPEECH RECOGNITION

Evaluating syntactic constraints to speech recognition in a fighter aircraft environment

|AD-A152117| p 607 N85-27119

SPEED CONTROL

Pulsewidth modulated speed control of brushless do motors

IAD-A1519661 p 607 N85-27148 SPIN DYNAMICS

A simplified analysis of aircraft steady spin

p 584 A85-36483

p 584 A85-36148

Equilibrium conditions for aircraft steady spin p 584 A85-36484

Flight investigation of stall, spin and recovery characteristics of a low-wing, single-engine, T-tail light

INASA-TP-24271 p 574 N85-25248 SPIN REDUCTION

Taming the deadly spin

SPOILERS Calculation of unsteady transonic separated flows by

p 554 N85-25178 viscous-inviscid interaction

SQUID (DETECTORS) Superconducting gyroscope research

|NASA-CR-171406| p 604 N85-25795

STABILITY AUGMENTATION

A perspective on superaugmented flight control advantages and problems p 588 N85-26733 Demonstration of relaxed stability on a commercial p 590 N85-26745 transport

STAGNATION POINT

Conical stagnation points in the flow around an external corner --- delta wings

IVTH-LR-3961 p 561 N85-26680 STATIC AERODYNAMIC CHARACTERISTICS

Static longitudinal stability and control characteristics of the Fokker F27 Friendship calculated by simple handbook methods

IVTH-LR-3941 p 588 N85-26728

STATIC LOADS

Investigation to optimize the passive wave/boundary layer control for supercritical airfoil drag reduction

[NASA-CR-175788] p 559 N85-26665

STATIC STABILITY

Approximate neutral point of a subsonic canard aircraft [NASA-TM-86694]

p 557 N85-25205 Realisation of relaxed static stability on a commercial p 590 N85-26746 transport

STATOR BLADES

Development of a rotor wake-vortex model, volume to NASA-CR-174849 p 560 N85-26668 STATORS

Transient technique for measuring heat transfer coefficients on stator airfoils in a jet engine environment [NASA-TM-87005] p 604 N85-25794

STEADY FLOW

Computation of steady supersonic flows by flux-difference/splitting method p 545 A85-34735 An iteration panel method for predicting three dimensional surface pressure distribution of a wing with thickness in the subcritical steady transonic flow

p 549 A85-35749 On relaxation of transonic flows around zero-lift airfoil and convergence of self-correcting wind tunnels

p 549 A85-35757 The separation criteria and flow behavior for three-dimensional steady separated flow

p 551 A85-35783 Nonlinear problems in flight dynamics involving aerodynamic bifurcations

[NASA-TM-86706] p 557 N85-25206 STEADY STATE

Rotor blade flap-lag stability and response in forward flight in turbulent flows p 577 N85-26698 STEEL STRUCTURES

Aircraft corrosion and detection methods

p 541 A85-36143

STEERABLE ANTENNAS

Design of a radar guidance mechanism using MECSYN ANIMEC (ASME PAPER 84-DET-139) p 566 A85-33774

STOCHASTIC PROCESSES

Graphic simulation of a machine-repairman model p 543 N85-26633 IAD-A1517611

STRAIN ENERGY METHODS

Modification of titanium powder metallurgy alloy microstructures by strain energizing and rapid p 596 A85-35524 omni-directional compaction STRAKES

Design parameters for flow energizers --- of general aviation aircraft p 547 A85-35582

STRAPDOWN INERTIAL GUIDANCE

p 568 N85-26641 Navigation: Accounting for copy

Autofocus motion compensation for synthetic aperture radar and its compatibility with strapdown inertial navigation sensors on highly maneuverable aircraft

IAD-A151940 I p 569 N85-26693

STREAM FUNCTIONS (FLUIDS)

Some numerical analyses of flows with separation STREAMLINED BODIES

An experimental and analytical study of the aerodynamic interference effects between two Sears-Haack bodies at Mach 2.7

| NASA-TM-85729 | p 560 N85-26673

STRESS CORROSION CRACKING Application of laboratory test data to engineering design

stress corrosion threshold data applied to structural failure p 599 A85-33630

STRESS INTENSITY FACTORS

Stress intensity factors for an arc crack in a rotating p 599 A85-34974 STRESS-STRAIN RELATIONSHIPS

On thermomechanical testing in support of constitutive equation development for high temperature alloys [NASA-CR-174879] p 605 N85-25894

STRUCTURAL ANALYSIS

On the structure of the turbulent vortex

p 557 N85-25213 Automatic Dynamic Aircraft Modeler (ADAM), volume

[AD-A151410] p 575 N85-25252 NASA R and T aerospace plane vehicles: Progress and plans

I NASA-TM-864291 p 595 N85-25368 Learjet Model 55 wing analysis with landing loads

p 604 N85-25883 The structural finite element model of the C-5A

p 604 N85-25885 Structures and Dynamics Division research and technology plans for FY 1985 and accomplishments for

FY 1984 [NASA-TM-86417] p 605 N85-25895 ESP (External-Stores Program): A pilot computer program for determining flutter-critical external-store configurations. Volume 1: User's manual

[AD-A152268] p 587 N85-26725 STRUCTURAL DESIGN

Problems of radome design for modern airborne radar p 599 A85-34661

The application of computer aided structural optimization to the design of aircraft components [MBB-UT-21/84-O] p 578 N85-27728

Some aspects of how to design cost-effective flight control systems MBB-LKE-32/S/PUB/1431 p 591 N85-27729

STRUCTURAL DESIGN CRITERIA A description of Helix and Felix, standard fatigue loading sequences for helicopters, and of related fatigue tests used p 570 A85-33470 to assess them

Application of laboratory test data to engineering design stress corrosion threshold data applied to structural p 599 A85-33630 failure Synthesis study: Validation of a gust generator in the

presence of a model in a wind tunnel [ONERA-RT-16/5108-RY-051] p 561 N85-26678

STRUCTURAL ENGINEERING Automatic Dynamic Aircraft Modeler (ADAM) for the p 604 N85-25875

computer program NASTRAN STRUCTURAL VIBRATION

Aspects of a see-saw tail rotor balancing

IMBB-UD-423-84-OE1 p 572 A85-35251 Flutter analysis of cantilevered quadrilateral plates

p 600 A85-35296 The effect of the force structure on motion stability

p 611 A85-35870 La Recherche Aerospatiale Bimonthly Bulletin Number 1984-3, 220/May-June

[ESA-TT-882] p 543 N85-26636 STUDENTS

NASA Ames Summer High School Apprenticeship

Research Program INASA-TM-860061 p 613 N85-26590 SUBCRITICAL FLOW

dimensional surface pressure distribution of a wing with

An iteration panel method for predicting three

p 549 A85-35749

thickness in the subcritical steady transonic flow

SUBSONIC AIRCRAFT Reynolds number and fan/inlet coupling effects on onic transport inlet distortion p 544 A85-34011

SUBSONIC FLOW Calculation of nonlinear subsonic characteristics of wings with thickness and camber at high incidence

p 545 A85-35126 A method for the estimation of jet interferences

p 549 A85-35751 A locally linearized panel method for transubsonic flow past an oscillating wing p 549 A85-35755

Approximate neutral point of a subsonic canard	Experience with transonic unsteady aerodynamic	Protective coatings for aircraft structures: A review
aircraft [NASA-TM-86694] ρ 557 N85-25205	calculations p 554 N85-25176 SYNTAX	[VTH-LR-413] p 577 N85-26704
SUBSONIC SPEED	Evaluating syntactic constraints to speech recognition	The state-of-the-art and future of flight control systems p 588 N85-26732
A computer program for the drag prediction of subsonic,	in a fighter aircraft environment	Flight test support aircraft Advanced Technologies
turbine powered aircraft in the en-route configuration	[AD-A152117] p 607 N85-27119 SYNTHETIC APERTURE RADAR	Testing Aircraft System (ATTAS) for the DFVLR
VTH-LR-412 p 561 N85-26681 SUPERCONDUCTORS	Autofocus motion compensation for synthetic aperture	[MBB-FE-732/S/PUB/154] p 578 N85-27730
Superconducting gyroscope research	radar and its compatibility with strapdown inertial navigation	TECHNOLOGY UTILIZATION
[NASA-CR-171406] p 604 N85-25795	sensors on highly maneuverable aircraft	Widespread civil uses envisioned for satellite navigation system p 566 A85-34217
SUPERCRITICAL AIRFOILS	[AD-A151940] p 569 N85-26693	Roundtable on effective use of flight simulators
Optical interferometry in fluid dynamics research	SYSTEM EFFECTIVENESS Combinatorial performance/cost analysis of an	p 593 N85-25190
p 599 A85-35203	autonomous navigation system for aircraft	Aspects of application of ACT systems for pilot workload
Investigation to optimize the passive shock wave/boundary layer control for supercritical airfoil drag	p 568 N85-26640	alleviation p 588 N85-26734
reduction	SYSTEM IDENTIFICATION	TEMPERATURE DISTRIBUTION
[NASA-CR-175788] p 559 N85-26665	On the identification of a highly augmented airplane p 584 A85-35979	Development of a temperature measurement system with application to a jet in a cross flow experiment
SUPERCRITICAL WINGS	SYSTEMS ENGINEERING	[NASA-CR-174896] p 581 N85-25262
Transonic pressure distributions on a two-dimensional	Systems for the Airbus A320 - Innovation in all	TEMPERATURE MEASUREMENT
0012 and supercritical MBB-A3 profile oscillating in heave and pitch p 554 N85-25173	directions p 571 A85-33869	Development of a temperature measurement system
Analysis of transonic aerodynamic characteristics for a	Design adequacy: An effectiveness factor	with application to a jet in a cross flow experiment
supercritical airfoil oscillating in heave, pitch and with	p 606 N85-26642 Simulation: A tool for cost-effective systems design and	[NASA-CR-174896] p 581 N85-25262 TENSILE STRENGTH
oscillating flap p 554 N85-25175	live test reduction p 613 N85-26657	Tensile and fracture toughness properties of Mirage III
Experience with transonic unsteady aerodynamic	Technical evaluation report on the Flight Mechanics	spars
calculations p 554 N85-25176	Symposium on Active Control Systems: Review,	[AR-003-019] p 605 N85-25899
The development of unsteady transonic 3-D full potential code and its aeroelastic applications	Evaluation and Projections [AGARD-AR-220] p 588 N85-26730	TENSOR ANALYSIS
p 555 N85-25187	X-29A digital flight control system design	Alternatives for jet engine control [NASA-CR-175831] p 583 N85-26713
SUPERHIGH FREQUENCIES	p 589 N85-26736	[NASA-CR-175831] p 583 N85-26713 Alternatives for jet engine control
Development and flight test of a helicopter, X-band,	ACT flight research experience p 589 N85-26741	[NASA-CR-175832] p 583 N85-26714
portable precision landing system concept	Operational and developmental experience with the	Alternatives for jet engine control
[NASA-TM-86710] p 586 N85-26721 SUPERPLASTICITY	F/A-18A digital flight control system p 589 N85-26742	[NASA-CR-175833] p 583 N85-26715 TEST FACILITIES
Experiments in superplastic forming of helicopter	Flight testing and development of the F/A-18A digital	Influence of surface roughness on compressor blades
components p 598 A85-33474	flight control system p 590 N85-26743	at high reynolds number in a two-dimensional cascade
SUPERSONIC BOUNDARY LAYERS	SYSTEMS SIMULATION	[AD-A151855] p 603 N85-25777
Experimental and numerical investigation of a shock wave impingement on a cylinder p 545 A85-35130	Moving target, distributed, real-time simulation using Ada p 609 A85-34131	THERMAL ANALYSIS
SUPERSONIC FLOW	Simulation: A tool for cost-effective systems design and	Thermal test and analysis of SEM Format B integrated rack and application to SEM Format C Standard
Design and testing of axisymmetric nozzles for	live test reduction p 613 N85-26657	Electronic Modules for aircraft avionics
ion-molecule reaction studies between 20 K and 160 K		[SAE PAPER 840944] p 566 A85-33755
ρ 596 A85-33537	T	THERMAL DISSOCIATION
Computation of steady supersonic flows by a flux-difference/splitting method p 545 A85-34/35	•	Jet fuel property changes and their effect on producibility
Assessment of preliminary prediction techniques for	TABS (CONTROL SURFACES)	and cost in the U.S., Canada, and Europe [NASA-CR-174840] p 598 N85-27012
wing leading-edge vortex flows at supersonic speeds	An investigation of the tabbed vortex flap	THERMOCOUPLES
p 547 A85-35580	p 547 A85-35583 TAIL ASSEMBLIES	Development of a temperature measurement system
The split-coefficient matrix method for supersonic three dimensional flow p 550 A85-35771	Description of a computer program treating transonic	with application to a jet in a cross flow experiment
Viscous influence in axisymmetric laminar supersonic	steady state aeroelastic effects for a canard or tail	[NASA-CR-174896] p 581 N85-25262 THERMODYNAMIC EFFICIENCY
flow over blunt bodies p 552 A85-36339	airplane	Influence of fuel properties on gas turbine combustion
Validity of solution of three-dimensional linearised	[FFA-TN-1983-23] p 561 N85-26674 TAIL SURFACES	performance
boundary value problem for axial disturbance velocity u, in transonic-supersonic flow p 553 A85-36341	Thrust reverser effects on fighter aircraft	[AD-A151464] p 596 N85-25448
in transonic-supersonic flow ρ 553 A85-36341 A semi-empirical unsteady transonic method with	aerodynamics p 547 A85-35577	THERMODYNAMIC PROPERTIES On thermomechanical testing in support of constitutive
supersonic free stream p 555 N85-25179	TAKEOFF	equation development for high temperature alloys
Numerical calculation of subsonic jets in crossflow with	Trajectory measurements for take-off and landing tests	[NASA-CR-174879] p 605 N85-25894
reduced numerical diffusion	and other short-range applications, volume 16 [AGARD-AG-160-VOL-16] p 604 N85-25801	THERMODYNAMICS
[NASA-TM-87003] p 581 N85-25263	The use of pressure sensing taps on the aircraft wing	Analytical fuel property effectssmall combustors
An experimental and analytical study of the aerodynamic interference effects between two Sears-Haack bodies at	as sensor for flight control systems p 606 N85-26660	[NASA-CR-174738] p 582 N85-26709 THERMOMECHANICAL TREATMENT
Mach 2.7	Probabilistic computer model of optimal runway	Multiaxial and thermomechanical fatigue considerations
(NASA-TM-85729) p 560 N85-26673	turnoffs [NASA-CR-172549] p 594 N85-26760	in damage tolerant design
Measurements of the symmetric aerodynamic	TAKEOFF RUNS	[NASA-TM-87022] p 597 N85-26964
coefficients for flat faced cylinders in the angle of attack regime 0 to 90 deg for transonic and supersonic speeds	Probabilistic computer model of optimal runway	THERMOSETTING RESINS
[FFA-TN-1984-04] p 561 N85-26675	turnoffs	NASA/aircraft industry standard specification for graphite fiber toughened thermoset resin composite
SUPPLYING	[NASA-CR-172549] p 594 N85-26760	material
Chronic fuel shortages in Volga civil aviation	TAR SANDS	[NASA-RP-1142] p 597 N85-26923
administration p 596 N85-25198	Aviation turbine fuels from tar sands bitumen and heavy	THIN WINGS
SURFACE PROPERTIES Scale-model tests of airfoils in simulated heavy rain	oils. Part 1: Process analysis [AD-A151319] p 597 N85-25539	ESP (External-Stores Program): A pilot computer program for determining flutter-critical external-store
p 548 A85-35590	TARGET RECOGNITION	configurations. Volume 2: Final report on program
SURFACE REACTIONS	Low-resolution target classification from a staring	enhancement and delivery
Effects of surface chemistry on hot corrosion life	infrared sensor	[AD-A152269] p 587 N85-26726
[NASA-CR-174915] p 582 N85-26711 SWEPT FORWARD WINGS	[AD-A151690] p 612 N85-26358	THREAT EVALUATION
The X-29 - Is it coming or going? p 572 A85-34699	Design adequacy: An effectiveness factor p 606 N85-26642	Generation of flight paths using heuristic search [AD-A151949] p 569 N85-26694
On the effect of wing taper and sweep direction on	TARGET SIMULATORS	THREE DIMENSIONAL BOUNDARY LAYER
leading edge transition p 545 A85-35000	Moving target, distributed, real-time simulation using	An experimental study of the behavior of 3D-turbulen
Multivariable control law design for the X-29 aircraft	Ada p 609 A85-34131	boundary layer in and out of the separation region a
[AD-A151828] p 576 N85-25259 Active control of forward swept wings with divergence	TECHNOLOGICAL FORECASTING	wing-plate junction p 551 A85-3578; An exploratory investigation of sharp fin-induced shock
and flutter aeroelastic instabilities	LHX - Not just another helicopter p 572 A85-35351	wave/turbulent boundary layer interactions at high shool
[AD-A151837] p 585 N85-25270	X-Wing Harrier speed and helicopter hovering	strengths
SWEPT WINGS	p 572 A85-35352	[AD-A151571] p 602 N85-25772
Calculation of unsteady transonic flow around a high	Aerospace technology - Projections to the year 2000 p 573 A85-36725	Three-Dimensional Boundary Layers
swept wing p 555 N85-25184 La Recherche Aerospatiale Bimonthly Bulletin, Number	TECHNOLOGY ASSESSMENT	[AGARD-R-719] p 603 N85-25784 Three-dimensional boundary layers and shear flows
1984-4, 221/July-August	Aviation of the present and future Russian book	activities at ONERA/CERT p 597 N85-2578
[ESA-TT-884] p 543 N85-26637	p 541 A85-33396	Three-dimensional boundary layer research at NLR
SWEPTBACK WINGS	Investigation of technology needs for avoiding helicopter	p 603 N85-2578
On the effect of wing taper and sweep direction on leading edge transition p 545 A85-35000	pilot error related accidents [NASA-CR-3895] p 563 N85-25220	Brief review of current work in the UK on three dimensional boundary layers p 603 N85-2578
gg		amonomia boundary layers p 000 1400-20/60

THREE DIMENSIONAL BOUNDARY LAYER

Three-dimensinal wing boundary layer analysis program **TRAJECTORIES** Improvement and extension of a numerical procedure BLAY and its application p 559 N85-26632 A user's manual for AMEER flight path trajectory for the three dimensional unsteady transonic flow THREE DIMENSIONAL FLOW simulation code p 555 N85-25181 Mean velocity and static pressure distributions in a 1DE85-0065801 p 576 N85-25260 Application of time-linearized methods to oscillating three-dimensional turbulent free jet p 546 A85-35155 Numerical calculation of subsonic jets in crossflow with wings in transonic flow and flutter p 585 N85-25182 The split-coefficient matrix method for supersonic three reduced numerical diffusion Computation of unsteady transonic flows about dimensional flow p 550 A85-35771 p 581 N85-25263 INASA-TM-870031 two-dimensional and three-dimensional AGARD standard The separation criteria and flow behavior for TRAJECTORY ANALYSIS configurations p 555 N85-25183 three-dimensional steady separated flow Calculation of unsteady transonic flow around a high Energy-modelled climb and climb-dash - The Kaiser p 551 A85-35783 p 555 N85-25184 technique --- reviewed for Me 262 jet fighter aircraft swept wing Numerical analysis of a 3-D separated flow Unsteady transonic aerodynamic and aeroelastic trajectories p 572 A85-35350 p 552 A85-35792 calculations about airfoils and wings TRAJECTORY MEASUREMENT p 600 A85-36302 Separated flows p 555 N85-25185 Trajectory measurements for take-off and landing tests Unsteady transonic aerodynamic and aeroelastic The development of unsteady transonic 3-D full potential and other short-range applications, volume 16 calculations about airfoils and wings code and its aeroelastic applications LAGARD-AG-160-VOL-161 p 604 N85-25801 p 555 N85-25185 p 555 N85-25187 TRAJECTORY OPTIMIZATION Numerical example of three-dimensional flying object A new implicit plus minus splitting method for the solution Minimum time turns using vectored thrust in shockless transonic flow p 558 N85-26623 of the Euler equations in the transonic flow regime IAD-A1516931 p 575 N85-25256 Study of the primary zone of gas turbine hearths p 556 N85-25200 TRANSATMOSPHERIC VEHICLES [ONERA-RTS-22/3256-EY] p 583 N85-26719 Transonic aerodynamic and aeroelastic characteristics NASA R and T aerospace plane vehicles: Progress of a variable sweep wing THRUST REVERSAL effects on and plans Thrust reverser fiahter aircraft p 556 N85-25203 I NASA-TM-86677 i [NASA-TM-86429] p 595 N85-25368 aerodynamics p 547 A85-35577 Numerical analyses in aerodynamic design THRUST VECTOR CONTROL TRANSMISSION EFFICIENCY p 582 aero-engine fan N85-26618 Minimum time turns using vectored thrust Problems of radome design for modern airborne radar. Numerical example of three-dimensional flying object IAD-A1516931 п p 599 A85-34661 p 575 N85-25256 in shockless transonic flow p 558 N85-26623 TRANSMISSIONS (MACHINE ELEMENTS) THUNDERSTORMS A numerical design method for three-dimensional Comparison of wind velocity in thunderstorms p 577 N85-26631 A 2400 kW lightweight helicopter transmission with transonic wings determined from measurements by a ground-based split-torque gear trains Description of a computer program treating transonic p 580 A85-33773 Doppler radar and an F-106B airplane (ASME PAPER 84-DET-91) steady state aeroelastic effects for a canard or tail INASA-TM-863481 p 565 N85-26687 TRANSONIC FLOW airplane Fluid-dynamic model of a downburst [FFA-TN-1983-23] The effect of freestream turbulence on pressure p 561 N85-26674 p 609 N85-27441 of the symmetric fluctuations in transonic flow p 545 A85-34998 Measurements aerodynamic **TILT ROTOR AIRCRAFT** Comparison of inviscid and viscous computations with coefficients for flat faced cylinders in the angle of attack Airloads on bluff bodies, with application to the regime 0 to 90 deg for transonic and supersonic speeds an interferometrically measured transonic flow rotor-induced downloads on tilt-rotor aircraft [FFA-TN-1984-04] p 545 A85-35129 p 561 N85-26675 Transonic small-disturbance theory for dusty gases p 544 A85-33469 Numerical solution of transonic normal shock TIME CONSTANT wave-boundary layer interaction using the Bohning-Zierop p 546 A85-35149 Development of a temperature measurement system Perturbations of a transonic flow with vanishing shock model --- wind tunnel flow with application to a jet in a cross flow experiment [VTH-LR-416] waves p 546 A85-35152 p 562 N85-26683 INASA-CR-1748961 p 581 N85-25262 Transonic shock interaction with a tangentially injected TRANSONIC FLUTTER TIME OPTIMAL CONTROL turbulent boundary layer Experience with transonic unsteady aerodynamic p 548 A85-35584 Minimum time turns using vectored thrust p 554 N85-25176 Application of the single-cycle optimization approach to calculations 1AD-A1516931 p 575 N85-25256 A semi-empirical unsteady transonic method with aerodynamic design p 548 A85-35586 High specific power aircraft turn maneuvers: Tradeoff A fast algorithm of the finite difference method for supersonic free stream p 555 N85-25179 of time-to-turn versus change in specific energy computation of the transonic flow past an arbitrary airfoil A study of transonic flutter of a two-dimensional airfoil IAD-A1517011 p 575 N85-25257 with the conservative full-potential equation using the U-g and p-k methods TIME SERIES ANALYSIS p 548 A85-35742 IAD-A1514631 p 585 N85-25268 Study of longitudinal landing flying qualities evaluation A mixed finite difference analysis of the internal and Numerical simulation of transonic flutter of a high-aspect using pilot model theory external transonic flow fields of inlets with centerbody ratio transport wing p 586 N85-26630 AD-A1521941 p 577 N85-26702 p 548 A85-35743 TRANSONIC WIND TUNNELS TITANIUM ALLOYS An iteration panel method for predicting three Optical interferometry in fluid dynamics research Modification of titanium powder metallurgy alloy dimensional surface pressure distribution of a wing with p 599 A85-35203 microstructures by strain energizing and rapid thickness in the subcritical steady transonic flow A cryogenic high-Reynolds number transonic wind tunnel omni-directional compaction p 596 A85-35524 with pre-cooled and restricted flow p 592 A85-35752 p 549 A85-35749 West Europe report: Science and technology Wind tunnel project demonstrates difficulties of A locally linearized panel method for transubsonic flow [JPRS-WST-84-012] p 601 N85-25552 p 549 A85-35755 past an oscillating wing European cooperation p 592 A85-36419 MBB uses new CFC form tool for titanium alloy air Mathematical modeling of the AEDC (Arnold Engineering Transonic pressure distribution computations of a intake p 601 N85-25553 flexible wing p 549 A85-35756 Development Center) propulsion wind tunnel (16T) **TOLERANCES (MECHANICS)** On relaxation of transonic flows around zero-lift airfoil [AD-A151293] p 593 N85-25275 Multiaxial and thermomechanical fatigue considerations to optimize the and convergence of self-correcting wind tunnels Investigation passive shock in damage tolerant design p 549 A85-35757 wave/boundary layer control for supercritical airfoil drag INASA-TM-87022| p 597 N85-26964 On detached shock wave of sphere moving with reduction TOOLS INASA-CR-1757881 transonic velocities p 549 A85-35763 p 559 N85-26665 Aircraft skin penetrator and agent applicator. Volume Finite difference computation of the flow around airfoils A curved test section for research on transonic shock 2: Test and evaluation in two-dimensional transonic slotted wall wind tunnel wave-boundary layer interaction [AD-A151609] p 564 N85-25225 [VTH-LR-414] p 549 A85-35764 p 561 N85-26682 TOPOLOGY Study on needs for a magnetic suspension system Fundamentals of transonic flow --- Book Advances in the study of separated flows p 552 A85-35810 operating with a transonic wind tunnel p 550 A85-35765 [NASA-CR-3900] Validity of solution of three-dimensional linearised p 593 N85-26759 **TORQUE** TRANSPORT AIRCRAFT boundary value problem for axial disturbance velocity u, A 2400 kW lightweight helicopter transmission with in transonic-supersonic flow p 553 A85-36341 Demonstration of relaxed stability on a commercial split-torque gear trains Design of a transpric flow with compression shock transport p 590 N85-26745 IASME PAPER 84-DET-911 p 580 A85-33773 p 553 A85-36344 Realisation of relaxed static stability on a commercial Superconducting gyroscope research Multigrid acceleration of an iterative method with p 590 N85-26746 [NASA-CR-171406] p 604 N85-25795 application to transonic potential flow Wing buffeting active control testing on a transport **TORSO** aircraft configuration in a large sonic tunnel Torso restraint system Triangular finite element methods for the Euler p.590 N85-26750 [AD-D011609] p 564 N85-26684 p 601 A85-36414 equations How to handle failures in advanced flight control systems Transonic Unsteady Aerodynamics and its Aeroelastic **TRADEOFFS** of future transport aircraft p 591 N85-26752 Applications High specific power aircraft turn maneuvers: Tradeoff TRANSPORTATION [AGARD-CP-374] p 542 N85-25171 of time-to-turn versus change in specific energy USSR report: Transportation Transonic pressure distributions on a two-dimensional [AD-A151701] p 575 N85-25257 [JPRS-UTR-84-015] p 542 N85-25192 0012 and supercritical MBB-A3 profile oscillating in heave TRAILING EDGES Structures and Dynamics Division research and and pitch p 554 N85-25173 Diffraction of a baffled dipole - Frequency dependence technology plans for FY 1985 and accomplishments for Numerical studies of unsteady transonic flow over p 611 A85-33915 FY 1984 oscillating airfoil p 554 N85-25174 TRAINING AIRCRAFT INASA-TM-864171 p 605 N85-25895 Analysis of transonic aerodynamic characteristics for a Japanese aerospace advances with XT-4 military TURBINE BLADES supercritical airfoil oscillating in heave, pitch and with p 571 A85-33871 p 554 N85-25175 Performance assessment of exothermic compounds for oscillating flap Aircraft structure for application to training aircraft Calculation of harmonic aerodynamic forces of aerofoils directional solidification p 596 A85-34201 TRAINING EVALUATION p 574 N85-25244 and wings from the Euler equations p 554 N85-25177 A compatible mixed design and analysis finite element Calculation of unsteady transonic separated flows by method for the design of turbomachinery blades NASA Ames Summer High School Apprenticeship viscous-inviscid interaction p 599 A85-34706 p 554 N85-25178 Research Program Advanced High Pressure O2/H2 Technology A semi-empirical unsteady transonic method with [NASA-TM-86006] p 613 N85-26590 supersonic free stream p 555 N85-25179 [NASA-CP-2372] p 595 N85-26862

		•
TURBINE PUMPS	Aero-optical turbulent boundary layer/shear layer	TWO PHASE FLOW
Advanced High Pressure O2/H2 Technology	experiment on the KC-135 aircraft revisited	Transonic small-disturbance theory for dusty gases
NASA-CP-2372 p 595 N85-26862	p 546 A85-35202	p 546 A85-35149
TURBINE WHEELS	Transonic shock interaction with a tangentially injected	TWO STAGE TURBINES
Aerodynamic forces developing in channels between	turbulent boundary layer p 548 A85-35584	Procedure for the calculation of the characteristics of
vases in turbine drive wheels p 606 N85-27062	An experimental study of the behavior of 3D-turbulent	axial, respectively radial, one or multistage thermal flow
TURBINES	boundary layer in and out of the separation region at	machines, taking into consideration also the effect of
Unsteady gas dynamics problems related to flight	wing-plate junction p 551 A85-35787 An exploratory investigation of sharp fin-induced shock	adjustable guide devices German thesis
vehicles	wave/turbulent boundary layer interactions at high shock	p 598 A85-33402
[AD-A151187] p 558 N85-25218	strengths	
Aviation turbine fuels from tar sands bitumen and heavy	[AD-A151571] p 602 N85-25772	U
oils. Part 1: Process analysis [AD-A151319] p 597 N85-25539	Three-dimensional boundary layers and shear flows	•
·	activities at ONERA/CERT p 597 N85-25785	U.S.S.R.
Exploratory wind-tunnel investigation of a wingtip-mounted vortex turbine for vortex energy	Three-dimensional boundary layer research at NLR	USSR report: Transportation
recovery	p 603 N85-25787	[JPRS-UTR-85-008] p 542 N85-25189
[NASA-TP-2468] p 560 N85-26667	Brief review of current work in the UK on three	Official on Soviet research in deicing techniques
TURBOFAN AIRCRAFT	dimensional boundary layers p 603 N85-25788	p 563 N85-25191
Aerodynamic detuning analysis of an unstalled	Theoretical investigation of three-dimensional shock	USSR report: Transportation
supersonic turbofan cascade	wave turbulent boundary layer interactions. Part 3	[JPRS-UTR-84-015] p 542 N85-25192
[NASA-TM-87001] p 560 N85-26670	[AD-A152251] p 607 N85-27177 TURBULENT FLOW	Civil air code international flights section explained
A computer program for the drag prediction of subsonic,	A method for the prediction of Coriolis induced	p 563 N85-25194
turbine powered aircraft in the en-route configuration	secondary flows and their influence on heat transfer in	UH-1 HELICOPTER
[VTH-LR-412] p 561 N85-26681	rotating ducts p 601 A85-36672	Navigation and flight director guidance for the
TURBOFAN ENGINES	Large CYBER 205 model of the Euler equations for	NASA/FAA helicopter MLS curved approach flight test
System-theoretical solution of the failure diagnosis	vortex-stretched turbulent flow around delta wings	program
problem using the example of a flight engine German	p 553 A85-36675	[NASA-CR-177350] p 569 N85-26691
thesis p 580 A85-33404	Unsteady transonic aerodynamic and aeroelastic	ULTRALIGHT AIRCRAFT
Soviet aero engines p 580 A85-33849	calculations about airfoils and wings	Parachute extraction device for ultralight gliders
Design and performance evaluation of a two-position	p 555 N85-25185	[CH-643499-A5] p 559 N85-26663
variable geometry turbofan combustor	Analysis of selected problems involving vortical flows	ULTRASONIC FLAW DETECTION
p 580 A85-34005	[NASA-CR-177347] p 557 N85-25212	Nondestructive tests of ceramic components for aircraft
Reynolds number and fan/inlet coupling effects on	On the structure of the turbulent vortex	turbines p 583 N85-26718
subsonic transport inlet distortion p 544 A85-34011	p 557 N85-25213	ULTRASONIC TESTS
Performance estimation for turbofans with and without	An experimental study of the noise generated by vaporous cavitation in turbulent shear flows produced by	Measurement of ice accretion using ultrasonic
mixers p 580 A85-34014	confined orifice plates p 611 N85-26316	pulse-echo techniques p 600 A85-35589
Performance and surge limits of a TF30-P-3 turbofan	La Recherche Aerospatiale Bimonthly Bulletin Number	ULTRASONICS
engine/axisymmetric mixed-compression inlet propulsion	1984-3, 220/May-June	Evaluation of experimental epoxy monomers INASA-TM-874761 p 597 N85-26996
system at Mach 2.5	[ESA-TT-882] p 543 N85-26636	[NASA-TM-87476] p 597 N85-26996 UNITED KINGDOM
[NASA-TP-2461] p 581 N85-25261	Low Reynolds number vehicles	Brief review of current work in the UK on three
Transient technique for measuring heat transfer	[AGARD-ÁG-288] p 560 N85-26666	dimensional boundary layers p 603 N85-25788
coefficients on stator airfoils in a jet engine environment	Rotor blade flap-lag stability and response in forward	UNSTEADY FLOW
[NASA-TM-87005] p 604 N85-25794	flight in turbulent flows p 577 N85-26698	Analysis of unsteady inviscid diffuser flow with a shock
TURBOJET ENGINES	Observations, theoretical ideas and modeling of	wave p 580 A85-34010
Influence of fuel properties on gas turbine combustion	turbulent flows: Past, present and future	A method for predicting unsteady potential flow about
performance	[NASA-TM-86679] p 607 N85-27167	an aerofoil p 545 A85-34707
[AD-A151464] p 596 N85-25448	TURBULENT HEAT TRANSFER	Some problems in discrete vortex numerical modelling
Transient technique for measuring heat transfer	An experimental investigation of flap turbulent heat	on vortex motion behind a circular cylinder
coefficients on stator airfoils in a jet engine environment [NASA-TM-87005] p 604 N85-25794	transfer and pressure characteristics in hypersonic flow p 550 A85-35773	p 550 A85-35766
[NASA-TM-87005] p 604 N85-25794 Preliminary wind tunnel study of the influence of a jet	TURBULENT JETS	Transonic Unsteady Aerodynamics and its Aeroelastic
on the unsteady aerodynamics of a turbojet engine	Controlled suppression or amplification of turbulent jet	Applications [AGARD-CP-374] p 542 N85-25171
[ONERA-RT-12/5115-RY-230-R-] p 561 N85-26679	noise p 611 A85-35128	[AGARD-CP-374] p 542 N85-25171 Trends in computational capabilities for fluid dynamics
TURBOMACHINE BLADES	Mean velocity and static pressure distributions in a	p 601 N85-25172
Experimental and analytical investigation of fan flow	three-dimensional turbulent free jet p 546 A85-35155	Transonic pressure distributions on a two-dimensional
interaction with downstream struts	Behavior of turbulent gas jets in an axisymmetric	0012 and supercritical MBB-A3 profile oscillating in heave
[NASA-CR-175756] p 556 N85-25201	confinement	and pitch p 554 N85-25173
TURBOMACHINERY	[NASA-CR-174829] p 581 N85-25265	Analysis of transonic aerodynamic characteristics for a
Experimental and analytical investigation of fan flow	TURBULENT MIXING	supercritical airfoil oscillating in heave, pitch and with
interaction with downstream struts	Behavior of turbulent gas jets in an axisymmetric	oscillating flap p 554 N85-25175
[NASA-CR-175756] p 556 N85-25201 TURBOPROP AIRCRAFT	confinement	Experience with transonic unsteady aerodynamic
Fundamental studies of structure borne noise for	[NASA-CR-174829] p 581 N85-25265	calculations p 554 N85-25176
advanced turboprop applications	TURBULENT WAKES	Calculation of unsteady transonic separated flows by
[NASA-CR-175737] p 612 N85-26320	A study for calculating rotor loads using free vortex	viscous-inviscid interaction p 554 N85-25178 A semi-empirical unsteady transonic method with
A computer program for the drag prediction of subsonic,	concept p 600 A85-35746	supersonic free stream p 555 N85-25179
turbine powered aircraft in the en-route configuration	Development of a rotor wake-vortex model, volume 1	Improvement and extension of a numerical procedure
[VTH-LR-412] p 561 N85-26681	[NASA-CR-174849] p 560 N85-26668	for the three dimensional unsteady transonic flows
TURBOPROP ENGINES	TURNING FLIGHT	p 555 N85-25181
Load sharing in a planetary gear stage in the presence	High specific power aircraft turn maneuvers: Tradeoff	Computation of unsteady transonic flows about
of gear errors and misalignment	of time-to-turn versus change in specific energy	two-dimensional and three-dimensional AGARD standard
[ASME PAPER 84-DET-54] p 580 A85-33768	[AD-A151701] p 575 N85-25257	configurations p 555 N85-25183
Fatigue life analysis of a turboprop reduction gearbox	TWO DIMENSIONAL BODIES	Calculation of unsteady transonic flow around a high
[NASA-TM-87014] p 608 N85-27228	A method for predicting unsteady potential flow about	swept wing p 555 N85-25184
TURBULENCE Numerical studies of unsteady transonic flow over	an aerofoil p 545 A85-34707	The development of unsteady transonic 3-D full potential
oscillating airfoil p 554 N85-25174	TWO DIMENSIONAL FLOW	code and its aeroelastic applications p 555 N85-25187
Studies on the interference of wings and propeller	Exact solution for wind tunnel interference using the	Unsteady analysis of rotor blade tip flow
slipstreams	panel method p 591 A85-34734	[NASA-CR-3868] p 556 N85-25202
(NASA-CR-175753) p 557 N85-25210	Computation of steady supersonic flows by a flux-difference/splitting method p 545 A85-34735	Transonic aerodynamic and aeroelastic characteristics
Observations, theoretical ideas and modeling of	An experimental investigation of the aerodynamics of	of a variable sweep wing
turbulent flows: Past, present and future	nozzle flow in a rectangular passage	[NASA-TM-86677] p 556 N85-25203
[NASA-TM-86679] p 607 N85-27167	p 547 A85-35500	Recent progress in computational aerodynamics
TURBULENCE EFFECTS	An experiment research of boundary layer control	p 558 N85-26626
The effect of freestream turbulence on pressure	technique for multi-component airfoils	UPSTREAM
fluctuations in transonic flow p 545 A85-34998 The effects of atmospheric turbulance on an air to air	p 550 A85-35775	Upstream influence in conically symmetric flow
The effects of atmospheric turbulence on an air-to-air optical communication link	Separated flows p 600 A85-36302	p 546 A85-35153
[AD-A151840] p 602 N85-25700	Unsteady transonic aerodynamic and aeroelastic	USER MANUALS (COMPUTER PROGRAMS) Automatic Dynamic Aircraft Modeler (ADAM), volume
TURBULENT BOUNDARY LAYER	calculations about airfoils and wings	Automatic Dynamic Aircraft Modeler (ADAM), volume
Experimental and numerical investigation of a shock	p 555 N85-25185	[AD-A151410] p 575 N85-25252
wave impingement on a cylinder p 545 A85-35130	Influence of surface roughness on compressor blades	A user's manual for AMEER flight path trajectory
Upstream influence in conically symmetric flow	at high reynolds number in a two-dimensional cascade	simulation code
p 546 A85-35153	[AD-A151855] p 603 N85-25777	[DE85-006580] p 576 N85-25260

USER MANUALS (COMPUTER PROGRAMS)

ESP (External-Stores Program): A pilot computer Helicopter user survey: Traffic alert and collision program for determining flutter-critical external-store Survey of narrow band vocoder technology avoidance system (TCAS) p 606 N85-27114 IAD-A1519191 configurations. Volume 1: User's manual IFAA-PM-85-61 n 567 N85-25236 IAD-A1522681 p 587 N85-26725 VORTEX BREAKDOWN Preliminary airworthiness evaluation of a National USER REQUIREMENTS LDA measurements for leading edge vortex core of a Aeronautics and Space Administration automated stall p 550 A85-35774 Study on needs for a magnetic suspension system warning system for an OV-1 aircraft [AD-A152010] strake-wing p 579 N85-26708 operating with a transonic wind tunnel The study on the wing leading edge vortex breakdown p 593 N85-26759 INASA-CR-3900 L WATER TUNNEL TESTS p 551 A85-35791 UTILITY AIRCRAFT LDA measurements for leading edge vortex core of a La Recherche Aerospatiale Bimonthly Bulletin, Number LHX - Not just another helicopter p 572 A85-35351 p 550 A85-35774 1984-4, 221/July-August WAVE DIFFRACTION FSA-TT-8841 p 543 N85-26637 Diffraction of a baffled dipole - Frequency dependence p 611 A85-33915 VORTEX FLAPS An investigation of the tabbed vortex flap **WAVE PROPAGATION** p 547 A85-35583 V/STOL AIRCRAFT Computation of steady supersonic flows by a Designing a V/STOL fighter - McDonnell's AV-8B Harrier Investigation of the Vortex Tab flux-difference/splitting method p 545 A85-34735 INASA-CR-172586) p 557 N85-25209 p 570 A85-33437 Nonlinear waves theories in vortex flow Harrier GR5, second-generation jump jet - Easier ride, VORTEX SHEETS p 550 A85-35767 p 571 A85-33870 greater punch A generalized discrete-vortex method for sharp-edged WEAPON SYSTEMS Special course on V/STOL aerodynamics: p 546 A85-35132 cylinders Design adequacy: An effectiveness factor assessment of European jet lift aircraft The position of laminar separation lines on smooth p 606 N85-26642 [AGARD-R-710-ADDENDUM] p 542 N85-25188 p 546 A85-35148 Design-To-Cost (DTC) methodology inclined bodies VANES p 578 N85-26645 affordable avionics VORTICES Prediction of vortex-induced loads on wind-tunnel turning WEATHER Simulation of rotating stall by the vortex method p 544 A85-34012 The impact of weather on aviation safety p 556 N85-25204 NASA-TM-866781 [GPO-35-520] Calculation of nonlinear subsonic characteristics of p 565 N85-26685 Aerodynamic forces developing in channels between WEDGE FLOW wings with thickness and camber at high incidence p 606 N85-27062 ases in turbine drive wheels Comparison of inviscid and viscous computations with p 545 A85-35126 VAPOR PHASES an interferometrically measured transonic flow The discrete vortices from a delta wing Helicopter cooling, air cycle/vapor cycle trade-offs VARIABLE GEOMETRY STRUCTURES

Design and podders p 545 A85-35129 p 546 A85-35150 WEIGHT (MASS) Determination of forward edge eddies in delta wings Some aspects of how to design cost-effective flight p 547 A85-35260 p 586 N85-26639 variable geometry turbofan combustor Assessment of preliminary prediction techniques for WIND (METEOROLOGY) p 580 A85-34005 wing leading-edge vortex flows at supersonic speeds Wind modelling for increased aircraft operational VARIABLE SWEEP WINGS p 547 A85-35580 p 559 N85-26652 Transonic aerodynamic and aeroelastic characteristics Fundamental aerodynamic characteristics of delta wings WIND EFFECTS of a variable sweep wing with leading-edge vortex flows p 547 A85-35581 Dynamic and aeroelastic action of guy cables NASA-TM-86677 p 556 N85-25203 method for single p 608 N85-27276 An inverse boundary element **VECTORS (MATHEMATICS)** p 548 A85-35591 WIND MEASUREMENT component airfoil design Determination of the discrepancy vector components Application of infrared radiometers for airborne detection A study for calculating rotor loads using free vortex using nonlinear functions in solving certain boundary value p 600 A85-35746 of clear air turbulence and low level wind shear, airborne concept elasticity problems p 600 A85-35900 Some problems in discrete vortex numerical modelling infrared low level wind shear detection test VELOCITY DISTRIBUTION INASA-CR-1757251 p 609 N85-25985 on vortex motion behind a circular cylinder Mean velocity and static pressure distributions in Wind modelling for increased aircraft operational p 550 A85-35766 three-dimensional turbulent free jet p 546 A85-35155 efficiency p 559 N85-26652 Nonlinear waves theories in vortex flow LDA measurements for leading edge vortex core of a p 550 A85-35767 strake-wing p 550 A85-35774 Application of infrared radiometers for airborne detection Calculation of the flow around thick wings with separation Investigation of potential and viscous flow effects of clear air turbulence and low level wind shear, airborne vortices p 550 A85-35769 contributing to dynamic stall infrared low level wind shear detection test LDA measurements for leading edge vortex core of a p 609 N85-25985 p 602 N85-25773 IAD-A1516961 [NASA-CR-175725] p 550 A85-35774 strake-wing The use of pressure sensing taps on the aircraft wing VERTICAL TAKEOFF AIRCRAFT Wall lift interference corrections in ground effect V-22 Osprey development contract tests new as sensor for flight control systems p 606 N85-26660 p 592 A85-35781 testina procurement policy p 541 A85-36421 WIND TUNNEL APPARATUS The effect of winglet on the spatial vortex of slender ody at high angle of attack p 551 A85-35788 Prediction of vortex-induced loads on wind-tunnel turning VHF OMNIRANGE NAVIGATION body at high angle of attack Effect of counterpoise on VOR antenna radiation Prediction of vortex-induced loads on wind-tunnel turning [NASA-TM-86678] patterns p 566 A85-33999 p 556 N85-25204 vanes VIBRATION EFFECTS INASA-TM-866781 The ONERA establishment at Cannes in the service of p 556 N85-25204 Load sharing in a planetary gear stage in the presence An exploratory study of apex fence flaps on a 74 deg aeronautical research delta wing [NASA-CR-172463] of dear errors and misalignment [ESA-TT-875] p 593 N85-25276 [ASME PAPER 84-DET-54] p 580 A85-33768 p 557 N85-25208 Study on needs for a magnetic suspension system Analysis of selected problems involving vortical flows VIBRATION ISOLATORS operating with a transonic wind tunnel p 557 N85-25212 p 593 N85-26759 INASA-CR-1773471 INASA-CR-39001 Helicopter rotor On the structure of the turbulent vortex p 574 N85-25245 [CH-637890-A51 WIND TUNNEL MODELS p 557 N85-25213 VIBRATION TESTS An expioratory study of apex fence flaps on a 74 deg Flow past a flat plat with a vortex/sink combination Evaluation of interior noise control treatments for (JIAA-TR-58) p 558 N85-25215 p 557 N85-25208 advanced turboprop aircraft p 573 A85-35588 [NASA-CR-172463] wind-tunnel investigation Exploratory Synthesis study: Validation of a gust generator in the presence of a model in a wind tunnel VISCOPLASTICITY vortex energy wingtip-mounted vortex turbine for On thermomechanical testing in support of constitutive [ONERA-RT-16/5108-RY-051] quation development for high temperature alloys p 561 N85-26678 [NASA-TP-2468] INASA-CR-174879] p 560 N85-26667 p 605 N85-25894 WIND TUNNEL TESTS Development of a rotor wake-vortex model, volume 1 Airloads on bluff bodies, with application to the rotor-induced downloads on tilt-rotor aircraft VISCOUS FLOW [NASA-CR-174849] p 560 N85-26668 Numerical calculation of separation flow over severely indented blunt body p 551 A85-35777 p 544 A85-33469 A numerical study of the separation flow by Rotor/body aerodynamic interactions p 544 A85-33473 Navier-Stokes equation past a circular cylinder and sphere p 551 A85-35782 WAKES Investigations into the effects of scale and Viscous influence in axisymmetric laminar supersonic Prediction of vortex-induced loads on wind-tunnel turning compressibility on lift and drag in the RAE 5m pressurised low-speed wind tunnel p 592 A85-34999 p 552 A85-36339 flow over blunt bodies p 556 N85-25204 Large CYBER 205 model of the Euler equations for [NASA-TM-86678] On the effect of wing taper and sweep direction on vortex-stretched turbulent flow around delta wings Analysis of selected problems involving vortical flows leading edge transition p 545 A85-35000 [NASA-CR-177347] p 557 N85-25212 p 553 A85-36675 Comparison of inviscid and viscous computations with On the structure of the turbulent vortex Numerical calculation of subsonic jets in crossflow with an interferometrically measured transonic flow p 557 N85-25213 p 545 A85-35129 reduced numerical diffusion **WALL FLOW** INASA-TM-870031 p 581 N85-25263 Optical interferometry in fluid dynamics research Wall-interference calculation of wind tunnel with p 599 A85-35203 Investigation of potential and viscous flow effects octagonal sections using conformal mapping method contributing to dynamic stall Design parameters for flow energizers --- of general p 592 A85-35750 [AD-A151696] p 602 N85-25773 p 547 A85-35582 aviation aircraft Near-sonic subsonic flow around a profile - In particular: Computational aerodynamics in designing aircraft the foot-point structure of a shock and the flow-reverse An investigation of the tabbed vortex flap p 576 N85-26622 p 547 A85-35583 theorem p 553 A85-36342 Recent progress in computational aerodynamics Axisymmetric bluff-body drag reduction through WARNING SYSTEMS

Enhanced collision avoidance system cuts unneeded

Stall warning - Catching it early

p 578 A85-35450

p 578 A85-36144

geometrical modification

response analytical method

The perfection and application of the flutter subcritical

p 548 A85-35587

p 573 A85-35748

engineering

p 558 N85-26626

p 605 N85-26629

alerts

The role of computational fluid dynamics in aeronautical

SUBJECT INDEX YAW

Computational aerodynamics for aircraft wing design

transonic wings

wing

A numerical design method for three-dimensional

Hypersonic nonequilibrium gas flow past zero-aspect

p 576 N85-26627

p 577 N85-26631

p 562 N85-27063

Wall-interference calculation of wind tunnel with Airfoil wing with flan octagonal sections using conformal mapping method ICH-634787-A51 n 574 N85-25243 p 592 A85-35750 Simulator study of the stall departure characteristics of A cryogenic high-Reynolds number transonic wind tunnel a light general aviation airplane with and without a wing-leading-edge modification with pre-cooled and restricted flow p 592 A85-35752 INASA-TM-863091 On relaxation of transonic flows around zero-lift airfoil and convergence of self-correcting wind tunnels WING FLOW METHOD TESTS Determination of forward edge eddies in delta wings p 549 A85-35757 p 547 A85-35260 Low-speed wind tunnel testing /2nd edition/ --- Book WING LOADING p 592 A85-35804 A description of Helix and Felix, standard fatigue loading Transonic pressure distributions on a two-dimensional sequences for helicopters, and of related fatigue tests used 0012 and supercritical MBB-A3 profile oscillating in heave p 570 A85-33470 to assess them and pitch p 554 N85-25173 Calculation of the flow around thick wings with separation Analysis of transonic aerodynamic characteristics for a supercritical airfoil oscillating in heave, pitch and with oscillating flap p 554 N85-25175 WING OSCILLATIONS A locally linearized panel method for transubsonic flow An exploratory study of apex fence flaps on a 74 deg past an oscillating wing p 549 A85-35755 delta wing INASA-CR-172463 I Transonic Unsteady Aerodynamics and its Aeroelastic p 557 N85-25208 Applications Investigation of the Vortex Tab LAGARD-CP-3741 [NASA-CR-172586] p 557 N85-25209 Analysis of transonic aerodynamic characteristics for a supercritical airfoil oscillating in heave, pitch and with Behavior of turbulent gas jets in an axisymmetric p 554 N85-25175 oscillating flap INASA-CR-1748291 p 581 N85-25265 Calculation of harmonic aerodynamic forces of aerofoils Experiments in dilution jet mixing effects of multiple rows and wings from the Euler equations p 554 N85-25177 and non-circular orifices A semi-empirical unsteady transonic method with INASA-TM-86996 p 582 N85-25266 supersonic free stream p 555 N85-25179
Application of time-linearized methods to oscillating The ONERA establishment at Cannes in the service of wings in transonic flow and flutter p 585 N85-25182 aeronautical research p 593 N85-25276 1ESA-TT-8751 The development of unsteady transonic 3-D full potential code and its aeroelastic applications Low Reynolds number vehicles [AGARD-AG-288] p 555 N85-25187 p 560 N85-26666 Exploratory wind-tunnel investigation WING PANELS wingtip-mounted vortex turbine for vortex energy Flutter analysis of cantilevered quadrilateral plates p 600 A85-35296 INASA-TP-24681 p 560 N85-26667 WING PLANFORMS An experimental and analytical study of the aerodynamic Calculation of nonlinear subsonic characteristics of interference effects between two Sears-Haack bodies at wings with thickness and camber at high incidence Mach 27 p 545 A85-35126 [NASA-TM-85729] p 560 N85-26673 WING PROFILES of the symmetric aerodynamic Measurements Scale-model tests of airfoils in simulated heavy rain coefficients for flat faced cylinders in the angle of attack p 548 A85-35590 regime 0 to 90 deg for transonic and supersonic speeds Calculation of the flow around thick wings with separation µ 561 N85-26675 vortices p 550 A85-35769 Synthesis study: Validation of a gust generator in the presence of a model in a wind tunnel The aerodynamical calculation of the wing section with eparation p 551 A85-35784 separation p 561 N85-26678 ONERA-RT-16/5108-RY-051 Studies on the interference of wings and propeller Preliminary wind tunnel study of the influence of a jet slipstreams on the unsteady aerodynamics of a turbolet engine INASA-CR-1757531 [ONERA-RT-12/5115-RY-230-R-] p 561 N85-26679 p 557 N85-25210 WING TIP VORTICES Wing buffeting active control testing on a transport Large CYBER 205 model of the Euler equations for aircraft configuration in a large sonic tunnel vortex-stretched turbulent flow around delta wings WIND TUNNEL WALLS p 553 A85-36675 Exact solution for wind tunnel interference using the Investigation of the Vortex Tab (NASA-CR-172586) panel method p 591 A85-34734 p 557 N85-25209 An experiment research of boundary layer control Interaction of a turbulent vortex with a lifting surface technique for multi-component airfoils N85-25214 p 550 A85-35775 WING TIPS Wall lift interference corrections in ground effect Exploratory wind-tunnel investigation of a wingtip-mounted vortex turbine for vortex energy testing p 592 A85-35781 Unsteady gas dynamics problems related to flight recovery vehicles INASA-TP-24681 p 560 N85-26667 [AD-A151187] p 558 N85-25218 WINGED VEHICLES Wind tunnel wall interference p 595 A85-34193 Waveriders p 593 N85-25273 IAD-A1512121 WINGLETS A curved test section for research on transonic shock The effect of winglet on the spatial vortex of slender wave-boundary layer interaction body at high angle of attack p 551 A85-35788 IVTH-I R-4141 p 561 N85-26682 WINGS WIND TUNNELS An iteration panel method for predicting three The ONERA establishment at Cannes in the service of dimensional surface pressure distribution of a wing with aeronautical research thickness in the subcritical steady transonic flow (ESA-TT-875) n 593 N85-25276 p 549 A85-35749 WIND TURBINES NASTRAN-based software for the structural dynamic The study on the wing leading edge vortex breakdown analysis of vertical and horizontal axis wind turbines p 551 A85-35791 [DE85-001712] p 605 N85-25911 Computation of unsteady transonic flows about WIND VELOCITY two-dimensional and three-dimensional AGARD standard Comparison of wind velocity in thunderstorms p 555 N85-25183 configurations determined from measurements by a ground-based The application of transonic unsteady methods for Doppler radar and an F-106B airplane p 585 N85-25186 calculation of flutter airloads p 565 N85-26687 [NASA-TM-86348] Studies on the interference of wings and propeller Formulation and implementation of nonstationary slipstreams adaptive estimation algorithm with applications to air-data p 557 N85-25210 INASA-CR-1757531 reconstruction Aircraft structure for application to training aircraft NASA-TM-867271 p 577 N85-26699 p 574 N85-25244 ICH-635286-A51 WIND VELOCITY MEASUREMENT Learjet Model 55 wing analysis with landing loads The use of pressure sensing taps on the aircraft wing as sensor for flight control systems p 606 N85-26660 p 604 N85-25883

WING FLAPS

oscillating flap

An investigation of the tabbed vortex flan

Analysis of transonic aerodynamic characteristics for a

supercritical airfoil oscillating in heave, pitch and with

p 547

A85-35583

p 554 N85-25175

WIRE CLOTH

Flow around rotating and nonmoving circular cylinder near flat screen. Report 1: Aerodynamic forces in cylinder p 562 N85-27059

WORKLOADS (PSYCHOPHYSIOLOGY)

A comparison of pictorial and speech warning messages in the modern cockpit

IAD-A151917 p. 579 N85-26706

Aspects of application of ACT systems for pilot workload alleviation p 588 N85-26734



X RAY ANALYSIS

La Recherche Aerospatiale Bimonthly Bulletin Number 1984-3, 220/May-June IESA-TT-8821 p. 543 N85-26636

X WING ROTORS

X-Wing Harrier speed and helicopter hovering

p 572 A85-35352

X-29 AIRCRAFT
The X-29 - Is it coming or going? p 572 A85-34699

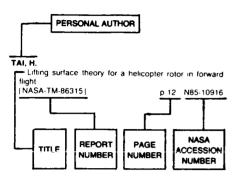


YAW

Heat transfer from rectangular plates inclined at different angles of attack and yaw to an air stream

p 600 A85-35593

Typical Personal Author Index Listing



Listings in this index are arranged alphabetically by personal author. The title of the document provides the user with a brief description of the subject matter. The report number helps to indicate the type of document listed (e.g., NASA report, translation, NASA contractor report). The page and accession numbers are located beneath and to the right of the title. Under any one author's name the accession numbers are arranged in sequence with the AIAA accession numbers appearing first.

Α

ADAMCIK, P. V.

Preliminary helicopter design decision making based on flight performance factors p 575 N85-25254

IAD-A1514881

ADAMS R J

Helicopter user survey: Traffic alert and collision avoidance system (TCAS)

1FAA-PM-85-61

p 567 N85-25236 ADLER, R. S.

Preliminary airworthiness evaluation of a National Aeronautics and Space Administration automated stall warning system for an OV-1 aircraft [AD-A152010]

p 579 N85-26708 AFANASEV, V. G.

International air transport - Economic aspects

p 612 A85-35817

AGRELL, N.

Description of a computer program treating transonic steady state aeroelastic effects for a canard or tail airplane [FFA-TN-1983-23]

p 561 N85-26674

AHMED, S. A.

Behavior of turbulent gas jets in an axisymmetric confinement

INASA-CR-1748291 AIKEN, E. W.

p 581 N85-25265

Effects of side-stick controllers on rotorcraft handling qualities for terrain flight

[NASA-TM-86688] p 585 N85-25267 Piloted simulation of one-on-one helicopter air combat

at NOE flight levels [NASA-TM-86686] p 586 N85-26720

ALLAIRE, A. J. S.

Investigation of potential and viscous flow effects contributing to dynamic stall

[AD-A151696] p 602 N85-25773 ALLEN, C.

Aero-optical turbulent boundary layer/shear layer experiment on the KC-135 aircraft revisited p 546 A85-35202

ANDERSON, D. C

Application of AFTI/F-16 task-tailored control modes in advanced multirole fighters p 589 N85-26735

ANGELINI J. J.

Improvement and extension of a numerical procedure for the three dimensional unsteady transonic flows p 555 N85-25181

ANGRAND, F.

Triangular finite element methods for the Euler aguatione p 601 A85-36414 ANTONOV. O. K.

Designer O. K. Antonov on new AN-74 arctic transport p 564 N85-25230

APPFI .I

Lightning strikes on aircraft. The TRIP 82 experiment and 3-dimensional electromagnetic interferomet p 565 N85-26690

ARDEMA, M. D.

Missions and vehicle concepts for modern, propelled, lighter-than-air vehicles p 542 N85-25170

INASA-TM-87461 I ARENA, J. A.

Cost-estimating relationships for tactical combat

IAD-A1515751 p 575 N85-25255

ARNAUTOV, E. V.

Aircraft flight stability testing: Dynamic loading p 573 A85-35818

ARNDT, R. E. A.

Controlled suppression or amplification of turbulent let p 611 A85-35128

ARNOLD, P. B. Flight control system reconfiguration design using

quantitative feedback theory AD-A151771] p 587 N85-26722

ASHLEY, H.

Unsteady gas dynamics problems related to flight vehicles

IAD-A1511871 p 558 N85-25218

ASKINAS, A. A.

Pulsewidth modulated speed control of brushless do motors I AD-A151966 I p 607 N85-27148

Properties of glass and carbon fiber fabrics used in helicopter rotors IMBB-UD-424-84-OF1 p 541 A85-35254

AVELLA, A. J., JR.

Jet fuel property changes and their effect on producibility and cost in the U.S., Canada, and Europe

p 598 N85-27012 INASA-CR-174840 I

В

BABU, B. J. C.

Flutter analysis of cantilevered quadrilateral plates p 600 A85-35296

BABUSHKIN, F. M.

The selection of the desired transfer coefficients for p 610 A85-35853 analog computers

BACHALO, W. D.

Optical interferometry in fluid dynamics research p 599 A85-35203

BAILEY, A. B.

Effect of ambient pressure on nozzle centerline flow properties p 546 A85-35146

BAILEY, J.

Rotorcraft digital advanced avionics system (RODAAS)

functional description [NASA-CR-166611] p 568 N85-25237

BAIRD, H. D., JR.

Autofocus motion compensation for synthetic aperture radar and its compatibility with strapdown inertial navigation sensors on highly maneuverable aircraft p 569 N85-26693

BAKKER, P. G.

p 561 N85-26680

Conical stagnation points in the flow around an external corner

[VTH-LR-396] BALENA, F. J.

Evaluation of interior noise control treatments for advanced turboprop aircraft p 573 A85-35588

Structures and Dynamics Division research and technology plans for EY 1985 and accomplishments for

INASA-TM-864171 BANNINK, W. J.

p 605 N85-25895

A curved test section for research on transonic shock wave-boundary layer interaction

IVTH-LR-4141 p 561 N85-26682 solution of transonic

wave-boundary layer interaction using the Bohning-Zierop model p 562 N85-26683 VTH-LR-4161

BANTLE, J. W.

An experimental and analytical study of the aerodynamic interference effects between two Sears-Haack bodies at Mach 2.7 INASA-TM-857291

BÀR-COHEN, Y.

p 560 N85-26673

Aircraft corrosion and detection methods

p 541 A85-36143 BARTHELEMY, J. F. M.

Development and application of optimum sensitivity

analysis of structures INASA-CR-175857] p 608 N85-27257

BATTERSON, J. G.

On the identification of a highly augmented airplane

p 584 A85-35979

RENOIT. A.

A cost-efficient control procedure for the benefit of all p 613 N85-26651 airspace users

BERENSCHOT, G. H.

A computer program for the drag prediction of subsonic, turbine powered aircraft in the en-route configuration
[VTH-LR-412] p 561 N85-26681

BERGLUND, H.

Measurements of the symmetric aerodynamic coefficients for flat faced cylinders in the angle of attack regime 0 to 90 deg for transonic and supersonic speeds 1FFA-TN-1984-041 p 561 N85-26675

BERTING, R.

Theoretical determination of pressure coefficient Cp on double wedged delta wing and its agreement with experimental results p 552 A85-36340

BETZINA, M. D.

Rotor/body aerodynamic interactions

p 544 A85-33473

BEURRIER, D.

Interactive design of specifications for airborne software set (GISELE) p 610 N85-26753

The ONERA establishment at Cannes in the service of aeronautical research [ESA-TT-875] p 593 N85-25276

BHATIA, M. L.

Performance assessment of exothermic compounds for directional solidification p 596 A85-34201 RIGELOW J

Managing recoverable aircraft components in the PPB (Planning, Programming and Budgeting) and related processes. Technical volume

[AD-A152014] p 542 N85-25169

Multiaxial and thermomechanical fatigue considerations in damage tolerant design [NASA-TM-87022] p 597 N85-26964

BINFORD R S

Design parameters for flow energizers p 547 A85-35582

BISTAFA S.R.

An experimental study of the noise generated by vaporous cavitation in turbulent shear flows produced by p 611 N85-26316 confined orifice plates

BLACK, J. D. Fatigue life analysis of a turboprop reduction gearbox p 608 N85-27228 INASA-TM-870141

BLACKWELDER, R. F. The discrete vortices from a delta wing

p 546 A85-35150 BLAJER, W.

A simplified analysis of aircraft steady spin

p 584 A85-36483

Equilibrium conditions for aircraft steady spin	BUTLER, R. W.	CLAUS, R. W.
p 584 A85-36484 BLAND, S. R.	Study on needs for a magnetic suspension system operating with a transonic wind tunnel	Numerical calculation of subsonic jets in crossflow with reduced numerical diffusion
Experience with transonic unsteady aerodynamic	[NASA-CR-3900] p 593 N85-26759	[NASA-TM-87003] p 581 N85-25263
calculations p 554 N85-25176 BLISS, D. B.	BUTTER, U.	CLEMENT, S.
Wind tunnel wall interference	Some aspects of how to design cost-effective flight control systems p 586 N85-26639	Characterization of solderless miniwrapping connections
[AD-A151212] p 593 N85-25273	Some aspects of how to design cost-effective flight	[CNES-NT-112] p 608 N85-27238
BOHRET, H. OLGA: An open loop gust alleviation	control systems	CLIFF, E. M. Energy-modelled climb and climb-dash - The Kaiser
p 590 N85-26744	[MBB-LKE-32/S/PUB/143] p 591 N85-27729 BYCHKOV, N. M.	technique p 572 A85-35350
BOROUGHS, R. R.	Flow around rotating and nonmoving circular cylinder	COLEMAN, E. B.
Learjet Model 55 wing analysis with landing loads	near flat screen. Report 1: Aerodynamic forces in	Design and performance evaluation of a two-position variable geometry turbofan combustor
BORZOV, V. I.	cylinder p 562 N85-27059	p 580 A85-34005
A method for controlling the motion of a flight vehicle	С	Experiments in dilution jet mixing effects of multiple rows
relative to its center of mass p 585 A85-36581 BOTMAN, M.	C	and non-circular orifices [NASA-TM-86996] p 582 N85-25266
Load sharing in a planetary gear stage in the presence	CAFFEE, S.	COLLINS, W. R.
of gear errors and misalignment [ASME PAPER 84-DET-54] p 580 A85-33768	Harrier p 576 N85-26595	Moving target, distributed, real-time simulation using Ada p 609 A85-34131
BOTZLER, L.	CARADONNA, F. X. Finite-difference computations of rotor loads	CONDOM, P.
Some aspects of how to design cost-effective flight	[NASA-TM-86682] p 560 N85-26669	Systems for the Airbus A320 - Innovation in all
control systems p 586 N85-26639 Some aspects of how to design cost-effective flight	CAUGHEY, D. A. Grid generation for wing-tail-fuselage configurations	directions p 571 A85-33869 CONN, P. K.
control systems	p 547 A85-35579	Finger materials for air cushion vehicles. Volume 1:
[MBB-LKE-32/S/PUB/143] p 591 N85-27729	CEDAR, R. D.	Flexible coatings for finger materials [AD-A151438] p 601 N85-25545
BOULARD, V. Triangular finite element methods for the Euler	A compatible mixed design and analysis finite element method for the design of turbomachinery blades	COOK, J. O.
equations p 601 A85-36414	p 599 A85-34706	Calculation and display of stack departure times for
BOULAY, J. L. Lightning strikes on aircraft. The TRIP 82 experiment	CHAFFIN, M. H. Aviation turbine fuels from tar sands bitumen and heavy	aircraft inbound to Heathrow Airport [AD-A151991] p 568 N85-25241
and 3-dimensional electromagnetic interferometry	oils. Part 1: Process analysis	CORTEN, F. L. J. H.
[ONERA-RF-88/7154-PY] p 565 N85-26690 BOYD, B. D.	[AD-A151319] p 597 N85-25539	Navigation and sensor orientation systems in aerial
Adaptive grid generation for numerical solution of	CHAIS, R. I. Investigation of technology needs for avoiding helicopter	photography p 566 A85-36284 COURTHEYN, T. L.
Burger's equation	pilot error related accidents	Multivariable control law design for the X-29 aircraft
[AD-A152217] p 611 N85-27606 BOYLE, R. J.	[NASA-CR-3895] p 563 N85-25220 CHAIX, P.	(AD-A151828) p 576 N85-25259 COY. J. J.
Predicted turbine stage performance using	The use of a self-compensated magnetometer in an	Fatigue life analysis of a turboprop reduction gearbox
quasi-three-dimensional and boundary-layer analyses p 580 A85-34013	economical navigation system for the helicopter	[NASA-TM-87014] p 608 N85-27228
BOZINIS, A.	p 568 N85-26650 CHAPMAN, G. T.	CRAIG, J. E. Aero-optical turbulent boundary layer/shear layer
Theoretical determination of pressure coefficient Cp on	Nonlinear problems in flight dynamics involving	experiment on the KC-135 aircraft revisited
double wedged delta wing and its agreement with experimental results p 552 A85-36340	aerodynamic bifurcations [NASA-TM-86706] p 557 N85-25206	p 546 A85-35202
BRAHNEY, J. H.	Observations, theoretical ideas and modeling of	CRAWFORD, C. C., JR. The role of testing in qualification and certification of
Aerospace technology - Projections to the year 2000 p 573 A85-36725	turbulent flows: Past, present and future	aircraft p 571 A85-34263
BRETTING, E.	[NASA-TM-86679] p 607 N85-27167 CHEN, B.	CRIPPS, D. B.
Airfoil wing with flap	The aerodynamical calculation of the wing section with	Development of a field repair technique for mini-sandwich Kevlar/epoxy aircraft skin
[CH-634787-A5] p 574 N85-25243 BRIDGMAN, J. C.	separation p 551 A85-35784 CHEN, Q.	[AD-A151369] p 596 N85-25439
Status and prospects of computational fluid dynamics	Numerical computation of extended Kalman filter and	CULICK, F. E. C.
for unsteady transonic flow p 555 N85-25180 BRISTEAU, M. O.	its application to aerodynamic parameter identification of	Analysis of unsteady inviscid diffuser flow with a shock wave p 580 A85-34010
Numerical methods for the time dependent compressible	reentry satellite p 610 A85-35796 CHEN, Z.	CUNNINGHAM, A. R.
Navier-Stokes equations p 553 A85-36415	A calculation method of ground effects for the aircraft	Jet fuel property changes and their effect on producibility and cost in the U.S., Canada, and Europe
BROSH, A. Experimental and numerical investigation of a shock	p 549 A85-35762 A method computing viscous/inviscid interaction with	[NASA-CR-174840] p 598 N85-27012
wave impingement on a cylinder p 545 A85-35130	laminar separation p 552 A85-35795	CUTHBERTSON, R. H.
BROTTE, C. Synthesis study: Validation of a gust generator in the	CHENG, W. W. An analog CMOS autopilot p 583 A85-34096	Aircraft skin penetrator and agent applicator. Volume 2: Test and evaluation
presence of a model in a wind tunnel	An analog CMOS autopilot p 583 A85-34096 CHENG, Y.	[AD-A151609] p 564 N85-25225
[ONERA-RT-16/5108-RY-051] p 561 N85-26678 BROUTET, F.	LDA measurements for leading edge vortex core of a	
Lightning strikes on aircraft. The TRIP 82 experiment	strake-wing p 550 A85-35774 CHEW, J. W .	D
and 3-dimensional electromagnetic interferometry	Computation of forced laminar convection in rotating	
[ONERA-RF-88/7154-PY] p 565 N85-26690 BRUNNER, D.	cavities p 600 A85-35592 CHIAPPETTA, L. M.	DAGUT, P. Trajectory measurements for take-off and landing tests
The use of pressure sensing taps on the aircraft wing	Error reduction program	and other short-range applications, volume 16
as sensor for flight control systems p 606 N85-26660 BRYANSTON-CROSS, P. J.	[NASA-CR-174776] p 610 N85-27584	[AGARD-AG-160-VOL-16] p 604 N85-25801
Comparison of inviscid and viscous computations with	CHIN, J. X-29A digital flight control system design	DAHL, H. J. Advanced flight simulation for helicopter development
an interferometrically measured transonic flow	p 589 N85-26736	[MBB-UD-416/84-O] p 594 N85-27731
p 545 A85-35129 BUCK, JC.	CHISHOLM, J. P. Development and flight test of a helicopter, X-band,	DALEY, E.
Errare humanum est p 567 A85-36429	portable precision landing system concept	Unstable Jaguar proves active controls for EFA p 583 A85-33426
BUCKINGHAM, R. D. Helicopter cooling, air cycle/vapor cycle trade-offs	[NASA-TM-86710] p 586 N85-26721 CHOPLIN, J.	An update on experience on the fly by wire Jaguar
[SAE PAPER A840942] p 570 A85-33753	Interactive design of specifications for airborne software	equipped with a full-time digital flight control system p 589 N85-26740
BUCKINGHAM, S. L. The evaluation of ACS for helicopters: Conceptual	set (GISELE) p 610 N85-26753	DAVID, J. W.
simulation studies to preliminary design	CHRUSCIEL, G. T. Knudsen layer characteristics for a highly cooled blunt	An analytical investigation of dynamic coupling in
p 589 N85-26737 BULAKH, B. M.	body in hypersonic rarefied flow p 545 A85-35127	nonlinear, geared rotor systems p 607 N85-27218 DAVIS, F. G.
Nonlinear conical flow p 544 A85-34273	CHYU, W. J. Numerical studies of unsteady transonic flow over	Design and performance evaluation of a two-position
BURATI, J. L.	oscillating airfoil p 554 N85-25174	variable geometry turbofan combustor
Study of acceptance criteria for joint densities in bituminous airport pavements	CIRRITO, V. Thermal test and analysis of SEM Format B integrated	p 580 A85-34005 DAVIS, S. S.
[FAA-PM-85-5] p 594 N85-26761	rack and application to SEM Format C	Numerical studies of unsteady transonic flow over
BURNS, R. J. An analog CMOS autopilot p 583 A85-34096	[SAE PAPER 840944] p 566 A85-33755	oscillating airfoil p 554 N85-25174
BURTON, R. A.	CLARY, G. R. Development and flight test of a helicopter, X-band,	DAVIS, T. J. Development and flight test of a helicopter, X-band,
Flight testing and development of the F/A-18A digital	portable precision landing system concept	portable precision landing system concept
flight control system p 590 N85-26743	[NASA-TM-86710] p 586 N85-26721	[NASA-TM-86710] p 586 N85-26721

DAVIS, W. J.	DUPEYRAT, G.	FLECK, T.
Demonstration of relaxed stability on a commercial	Design and testing of axisymmetric nozzles for	Flight test support aircraft Advanced Technologies
transport p 590 N85-26745 DAWES, W. N.	ion-molecule reaction studies between 20 K and 160 K p 596 A85-33537	Testing Aircraft System (ATTAS) for the DFVLR [MBB-FE-732/S/PUB/154] p 578 N85-27730
Comparison of inviscid and viscous computations with	DUSSOULIER, A.	FLEETER, S.
an interferometrically measured transonic flow	Nondestructive tests of ceramic components for aircraft	Aerodynamic detuning analysis of an unstalled
p 545 A85-35129 DEAN, J. A.	turbines p 583 N85-26718 DYER, R.	supersonic turbofan cascade NASA-TM-87001 p 560 N85-26670
Manufacture and operating cost appraisals for modern	Investigation to optimize the passive shock	FORD, R. L.
airships p 571 A85-34260 DEBENTZMANN, F.	wave/boundary layer control for supercritical airfoil drag reduction	Random air traffic generation for computer models
Characterization of solderless miniwrapping	NASA-CR-175788 p 559 N85-26665	p 567 A85-36509
connections	,	FORD, T. Flight instrumentation p 578 A85-34585
[CNES-NT-112] p 608 N85-27238 DEJONG, H. F.	E	FORTNA, H. C.
Investigation of the influence of some paint systems	FRWARRO I W	Avionics integrity issues presented during NAECON
and water displacing corrosion inhibitors on anodic	EDWARDS, J. W. Experience with transonic unsteady aerodynamic	(National Aerospace and Electronics Convention) 1984 [AD-A151923] p 579 N85-26707
undermining corrosion of aluminum 2024 clad alloy [VTH-LR-443] p 598 N85-27009	calculations p 554 N85-25176	FOSS, J. F.
DEMEIS, R.	EDWARDS, P. R. A description of Helix and Felix, standard fatigue loading	Development of a temperature measurement system
Designing a V/STOL fighter - McDonnell's AV-8B Harrier II p 570 A85-33437	sequences for helicopters, and of related fatigue tests used	with application to a jet in a cross flow experiment [NASA-CR-174896] p 581 N85-25262
Taming the deadly spin p 584 A85-36148	to assess them p 570 A85-33470	FRANCIS, W. H.
DENBOER, R. C.	EGERER, T. Modification of titanium powder metallurgy alloy	Design of a radar guidance mechanism using MECSYN
Analysis of transonic aerodynamic characteristics for a supercritical airfoil oscillating in heave, pitch and with	microstructures by strain energizing and rapid	ANIMEC [ASME PAPER 84-DET-139] p 566 A85-33774
oscillating flap p 554 N85-25175	omni-directional compaction p 596 A85-35524	FRANCK, B.
DENG, X.	ELZOGHBI, G. B. Study of acceptance criteria for joint densities in	MLS exists - We have tested it p 567 A85-36430
An experimental study of the behavior of 3D-turbulent boundary layer in and out of the separation region at	bituminous airport pavements	FRIEDLANDER, S. K. Size distributions of elemental carbon in atmospheric
wing-plate junction p 551 A85-35787	[FAA-PM-85-5] p 594 N85-26761 ENDO. H.	aerosois
DERING, R. S. High frequency estimation of 2-dimensional cavity	Computer software for aerodynamic design of aircraft	[PB85-153534] p 609 N85-25963
scattering	developed within the National Aerospace Laboratory	FROES, F. H. Modification of titanium powder metallurgy alloy
[AD-A151697] p 602 N85-25696	p 558 N85-26613 ESLINGER, R. A.	microstructures by strain energizing and rapid
DERVIEUX, A. Triangular finite element methods for the Euler	Multivariable control law design for the AFTI/F-16 with	omni-directional compaction p 596 A85-35524
equations p 601 A85-36414	a failed control surface	FRYXELL, R. E. Effects of surface chemistry on hot corrosion life
DESTUYNDER, R.	[AD-A151908] p 586 N85-25271 ETKIN, B.	[NASA-CR-174915] p 582 N85-26711
Wing buffeting active control testing on a transport aircraft configuration in a large sonic tunnel	Fluid-dynamic model of a downburst	_
p 590 N85-26750	[UTIAS-271] p 609 N85-27441 EVANS, M. R.	G
DICARLO, D. J. Flight investigation of stall, spin and recovery	Automatic flight control modes for the AFTI/F-111	GAD-EL-HAK, M.
characteristics of a low-wing, single-engine, T-tail light	mission adaptive wing aircraft p 591 N85-26756	The discrete vortices from a delta wing
airplane	EVERSMAN, W. Fundamental studies of structure borne noise for	p 546 A85-35150
[NASA-TP-2427] p 574 N85-25248 DIDOMENICO, E. D.	advanced turboprop applications	GAITONDE, U. N. Heat transfer from rectangular plates inclined at different
Study of longitudinal landing flying qualities evaluation	(NASA-CR-175737) p 612 N85-26320 EYLON, D.	angles of attack and yaw to an air stream
using pilot model theory [AD-A152194] p 577 N85-26702	Modification of titanium powder metallurgy alloy	p 600 A85-35593
DIKOVSKAYA, N. D.	microstructures by strain energizing and rapid	GALAJ, J. An approach to adaptive autopilot synthesis, with
Flow around rotating and nonmoving circular cylinder	omni-directional compaction p 596 A85-35524	stabilization of a single-rotor helicopter used as an
near flat screen. Report 1: Aerodynamic forces in cylinder p 562 N85-27059	F	example p 584 A85-36573 GALBRAITH, R. A. MCD.
DIXON, S. C.	Γ	A method for predicting unsteady potential flow about
NASA R and T aerospace plane vehicles: Progress and plans	FAULKNER, A.	an aerofoil p 545 A85-34707 GAO. R.
[NASA-TM-86429] p 595 N85-25368	BK 117 for dual pilot IFR operation	An experimental investigation of flap turbulent heat
DOBYNS, A. L.	[MBB-UD-422-84-OE] p 572 A85-35253 FEATHERSTON, C. D.	transfer and pressure characteristics in hypersonic flow
Design, fabrication and test of composite curved frames for helicopter fuselage structure	Jet fuel property changes and their effect on producibility	p 550 A85-35773 GAO. S .
[NASA-CR-172438] p 574 N85-25247	and cost in the U.S., Canada, and Europe	Numerical calculation of separation flow over severely
DOLLING, D. S. Upstream influence in conically symmetric flow	[NASA-CR-174840] p 598 N85-27012	indented blunt body p 551 A85-35777
p 546 A85-35153	FEAZEL, M. Wind tunnel project demonstrates difficulties of	GARVER, W. R.
DONG, C.	Wind tunnel project demonstrates difficulties of European cooperation p 592 A85-36419	GARVER, W. R. Initial quality of advanced joining concepts [AD-A152241] p 606 N85-27027
DONG, C. An implicit technique for computation of base flowfield	Wind tunnel project demonstrates difficulties of European cooperation p 592 A85-36419 FEISTAUER, M.	GARVER, W. R. Initial quality of advanced joining concepts [AD-4152241] p 606 N85-27027 GAUGETT, R.
DONG, C. An implicit technique for computation of base flowfield p 551 A85-35778 DONG, S.	Wind tunnel project demonstrates difficulties of European cooperation p 592 A85-36419	GARVER, W. R. Initial quality of advanced joining concepts [AD-A152241] p 606 N85-27027 GAUGETT, R. Simulation: A tool for cost-effective systems design and live test reduction p 613 N85-26657
DONG, C. An implicit technique for computation of base flowfield p 551 A85-35778 DONG, S. A mixed finite difference analysis of the internal and	Wind tunnel project demonstrates difficulties of European cooperation p 592 A85-36419 FEISTAUER, M. Finite element solution of non-viscous flows in cascades of blades p 552 A85-36335 FERRELL, K. R.	GARVER, W. R. Initial quality of advanced joining concepts [AD-A152241] p 606 N85-27027 GAUGETT, R. Simulation: A tool for cost-effective systems design and live test reduction p 613 N85-26657 GEGENHUBER, E.
DONG, C. An implicit technique for computation of base flowfield p 551 A85-35778 DONG, S. A mixed finite difference analysis of the internal and external transonic flow fields of inlets with centerbody p 548 A85-35743	Wind tunnel project demonstrates difficulties of European cooperation p 592 A85-36419 FEISTAUER, M. Finite element solution of non-viscous flows in cascades of blades p 552 A85-36335 FERRELL, K. R. US Army Aviation Engineering Flight Activity (USAAEFA)	GARVER, W. R. Initial quality of advanced joining concepts [AD-A152241] p 606 N85-27027 GAUGETT, R. Simulation: A tool for cost-effective systems design and live test reduction p 613 N85-26657
DONG, C. An implicit technique for computation of base flowfield p 551 A85-35778 DONG, S. A mixed finite difference analysis of the internal and external transonic flow fields of inlets with centerbody p 548 A85-35743 DREW, D. A.	Wind tunnel project demonstrates difficulties of European cooperation p 592 A85-36419 FEISTAUER, M. Finite element solution of non-viscous flows in cascades of blades p 552 A85-36335 FERRELL, K. R. US Army Aviation Engineering Flight Activity (USAAEFA) report bibliography update 1983 - 1984 [AD-A151381] p 541 N85-25168	GARVER, W. R. Initial quality of advanced joining concepts [AD-A152241] p 606 N85-27027 GAUGETT, R. Simulation: A tool for cost-effective systems design and live test reduction p 613 N85-26657 GEGENHUBER, E. Airfoil wing with flap [CH-634787-A5] p 574 N85-25243 GILSON, R. L.
DONG, C. An implicit technique for computation of base flowfield p 551 A85-35778 DONG, S. A mixed finite difference analysis of the internal and external transonic flow fields of inlets with centerbody p 548 A85-35743	Wind tunnel project demonstrates difficulties of European cooperation p 592 A85-36419 FEISTAUER, M. Finite element solution of non-viscous flows in cascades of blades p 552 A85-36335 FERRELL, K. R. US Army Aviation Engineering Flight Activity (USAAEFA) report bibliography update 1983 - 1984 [AD-A151381] p 541 N85-25168 FERRIS, D. L.	GARVER, W. R. Initial quality of advanced joining concepts [AD-A152241] p 606 N85-27027 GAUGETT, R. Simulation: A tool for cost-effective systems design and live test reduction p 613 N85-26657 GEGENHUBER, E. Airfoil wing with flap [CH-634787-A5] p 574 N85-25243 GILSON, R. L. A preliminary analysis of C-12 aircraft usage by the Navy
DONG, C. An implicit technique for computation of base flowfield p 551 A85-35778 DONG, S. A mixed finite difference analysis of the internal and external transonic flow fields of inlets with centerbody p 548 A85-35743 DREW, D. A. Transonic small-disturbance theory for dusty gases p 546 A85-35149 DRON, S. B.	Wind tunnel project demonstrates difficulties of European cooperation p 592 A85-36419 FEISTAUER, M. Finite element solution of non-viscous flows in cascades of blades p 552 A85-36335 FERRELL, K. R. US Army Aviation Engineering Flight Activity (USAAEFA) report bibliography update 1983 - 1984 [AD-A151381] p 541 N85-25168	GARVER, W. R. Initial quality of advanced joining concepts [AD-A152241] p 606 N85-27027 GAUGETT, R. Simulation: A tool for cost-effective systems design and live test reduction p 613 N85-26657 GEGENHUBER, E. Airfoil wing with flap [CH-634787-A5] p 574 N85-25243 GILSON, R. L. A preliminary analysis of C-12 aircraft usage by the Navy Air Logistics System [AD-A151921] p 543 N85-26634
DONG, C. An implicit technique for computation of base flowfield p 551 A85-35778 DONG, S. A mixed finite difference analysis of the internal and external transonic flow fields of inlets with centerbody p 548 A85-35743 DREW, D. A. Transonic small-disturbance theory for dusty gases p 546 A85-35149 DRON, S. B. High specific power aircraft turn maneuvers: Tradeoff	Wind tunnel project demonstrates difficulties of European cooperation p 592 A85-36419 FEISTAUER, M. Finite element solution of non-viscous flows in cascades of blades p 552 A85-36335 FERRELL, K. R. US Army Aviation Engineering Flight Activity (USAAEFA) report bibliography update 1983 - 1984 [AD-A151381] p 541 N85-25168 FERRIS, D. L. Helicopter rotor [CH-637890-A5] p 574 N85-25245 FEYOCK, S.	GARVER, W. R. Initial quality of advanced joining concepts [AD-A152241] p 606 N85-27027 GAUGETT, R. Simulation: A tool for cost-effective systems design and live test reduction p 613 N85-26657 GEGENHUBER, E. Airfoil wing with flap [CH-634787-A5] p 574 N85-25243 GILSON, R. L. A preliminary analysis of C-12 aircraft usage by the Navy Air Logistics System [AD-A151921] p 543 N85-26634 GIRODROUX-LAVIGNE, P.
DONG, C. An implicit technique for computation of base flowfield p 551 A85-35778 DONG, S. A mixed finite difference analysis of the internal and external transonic flow fields of inlets with centerbody p 548 A85-35743 DREW, D. A. Transonic small-disturbance theory for dusty gases p 546 A85-35149 DRON, S. B. High specific power aircraft turn maneuvers: Tradeoff of time-to-turn versus change in specific energy [AD-A151701] p 575 N85-25257	Wind tunnel project demonstrates difficulties of European cooperation p 592 A85-36419 FEISTAUER, M. Finite element solution of non-viscous flows in cascades of blades p 552 A85-36335 FERRELL, K. R. US Army Aviation Engineering Flight Activity (USAAEFA) report bibliography update 1983 - 1984 [AD-A151381] p 541 N85-25168 FERRIS, D. L. Helicopter rotor [CH-637890-A5] p 574 N85-25245 FEYOCK, S. Moving target, distributed, real-time simulation using	GARVER, W. R. Initial quality of advanced joining concepts [AD-A152241] p 606 N85-27027 GAUGETT, R. Simulation: A tool for cost-effective systems design and live test reduction p 613 N85-26657 GEGENHUBER, E. Airfoil wing with flap [CH-634787-A5] p 574 N85-25243 GILSON, R. L. A preliminary analysis of C-12 aircraft usage by the Navy Air Logistics System [AD-A151921] p 543 N85-26634
DONG, C. An implicit technique for computation of base flowfield p 551 A85-35778 DONG, S. A mixed finite difference analysis of the internal and external transonic flow fields of inlets with centerbody p 548 A85-35743 DREW, D. A. Transonic small-disturbance theory for dusty gases p 546 A85-35149 DRON, S. B. High specific power aircraft turn maneuvers: Tradeoff of time-to-turn versus change in specific energy [AD-A151701] p 575 N85-25257 DROWLEY, R. D.	Wind tunnel project demonstrates difficulties of European cooperation p 592 A85-36419 FEISTAUER, M. Finite element solution of non-viscous flows in cascades of blades p 552 A85-36335 FERRELL, K. R. US Army Aviation Engineering Flight Activity (USAAEFA) report bibliography update 1983 - 1984 [AD-A151381] p 541 N85-25168 FERRIS, D. L. Helicopter rotor [CH-637890-A5] p 574 N85-25245 FEYOCK, S. Moving target, distributed, real-time simulation using Ada p 609 A85-34131	GARVER, W. R. Initial quality of advanced joining concepts [AD-A152241] p 606 N85-27027 GAUGETT, R. Simulation: A tool for cost-effective systems design and p 613 N85-26657 GEGENHUBER, E. Airfoil wing with flap [CH-634787-A5] p 574 N85-25243 GILSON, R. L. A preliminary analysis of C-12 aircraft usage by the Navy Air Logistics System [AD-A151921] p 543 N85-26634 GIRODROUX-LAVIGNE, P. Calculation of unsteady transonic separated flows by viscous-inviscid interaction p 554 N85-25178 GLADDEN, H. J.
DONG, C. An implicit technique for computation of base flowfield p 551 A85-35778 DONG, S. A mixed finite difference analysis of the internal and external transonic flow fields of inlets with centerbody p 548 A85-35743 DREW, D. A. Transonic small-disturbance theory for dusty gases p 546 A85-35149 DRON, S. B. High specific power aircraft turn maneuvers: Tradeoff of time-to-turn versus change in specific energy [AD-A151701] p 575 N85-25257	Wind tunnel project demonstrates difficulties of European cooperation p 592 A85-36419 FEISTAUER, M. Finite element solution of non-viscous flows in cascades of blades p 552 A85-36335 FERRELL, K. R. US Army Aviation Engineering Flight Activity (USAAEFA) report bibliography update 1983 - 1984 [AD-A151381] p 541 N85-25168 FERRIS, D. L. Helicopter rotor [CH-637890-A5] p 574 N85-25245 FEYOCK, S. Moving target, distributed, real-time simulation using Ada p 609 A85-34131 FICKLIN, R. Evaluation of experimental epoxy monomers	GARVER, W. R. Initial quality of advanced joining concepts [AD-A152241] p 606 N85-27027 GAUGETT, R. Simulation: A tool for cost-effective systems design and live test reduction p 613 N85-26657 GEGENHUBER, E. Airfoil wing with flap [CH-634787-A5] p 574 N85-25243 GILSON, R. L. A preliminary analysis of C-12 aircraft usage by the Navy Air Logistics System [AD-A151921] p 543 N85-26634 GIRODROUX-LAVIGNE, P. Calculation of unsteady transonic separated flows by viscous-inviscid interaction p 554 N85-25178 GLADDEN, H. J. Transient technique for measuring heat transfer
DONG, C. An implicit technique for computation of base flowfield p 551 A85-35778 DONG, S. A mixed finite difference analysis of the internal and external transonic flow fields of inlets with centerbody p 548 A85-35743 DREW, D. A. Transonic small-disturbance theory for dusty gases p 546 A85-35149 DRON, S. B. High specific power aircraft turn maneuvers: Tradeoff of time-to-turn versus change in specific energy [AD-A151701] p 575 N85-25257 DROWLEY, R. D. Computer assisted flight schedule optimization [AD-A151689] p 611 N85-27623 DU, D.	Wind tunnel project demonstrates difficulties of European cooperation p 592 A85-36419 FEISTAUER, M. Finite element solution of non-viscous flows in cascades of blades p 552 A85-36335 FERRELL, K. R. US Army Aviation Engineering Flight Activity (USAAEFA) report bibliography update 1983 - 1984 [AD-A151381] p 541 N85-25168 FERRIS, D. L. Helicopter rotor [CH-637890-A5] p 574 N85-25245 FEYOCK, S. Moving target, distributed, real-time simulation using Ada p 609 A85-34131 FICKLIN, R. Evaluation of experimental epoxy monomers [NASA-TM-87476] p 597 N85-26996	GARVER, W. R. Initial quality of advanced joining concepts [AD-A152241] p 606 N85-27027 GAUGETT, R. Simulation: A tool for cost-effective systems design and live test reduction p 613 N85-26657 GEGENHUBER, E. Airfoil wing with flap [CH-634787-A5] p 574 N85-25243 GILSON, R. L. A preliminary analysis of C-12 aircraft usage by the Navy Air Logistics System [AD-A151921] p 543 N85-26634 GIRODROUX-LAVIGNE, P. Calculation of unsteady transonic separated flows by viscous-inviscid interaction p 554 N85-25178 GLADDEN, H. J. Transient technique for measuring heat transfer coefficients on stator airfoils in a jet engine environment [NASA-TM-87005] p 604 N85-25794
DONG, C. An implicit technique for computation of base flowfield p 551 A85-35778 DONG, S. A mixed finite difference analysis of the internal and external transonic flow fields of inlets with centerbody p 548 A85-35743 DREW, D. A. Transonic small-disturbance theory for dusty gases p 546 A85-35149 DRON, S. B. High specific power aircraft turn maneuvers: Tradeoff of time-to-turn versus change in specific energy [AD-A151701] p 575 N85-25257 DROWLEY, R. D. Computer assisted flight schedule optimization [AD-A151689] p 611 N85-27623 DU, D. A numerical study of the separation flow by	Wind tunnel project demonstrates difficulties of European cooperation p 592 A85-36419 FEISTAUER, M. Finite element solution of non-viscous flows in cascades of blades p 552 A85-36335 FERRELL, K. R. US Army Aviation Engineering Flight Activity (USAAEFA) report bibliography update 1983 - 1984 [AD-A151381] p 541 N85-25168 FERRIS, D. L. Helicopter rotor [CH-637890-A5] p 574 N85-25245 FEYOCK, S. Moving target, distributed, real-time simulation using Ada p 609 A85-34131 FICKLIN, R. Evaluation of experimental epoxy monomers	GARVER, W. R. Initial quality of advanced joining concepts [AD-A152241] p 606 N85-27027 GAUGETT, R. Simulation: A tool for cost-effective systems design and live test reduction p 613 N85-26657 GEGENHUBER, E. Airfoil wing with flap [CH-634787-A5] p 574 N85-25243 GILSON, R. L. A preliminary analysis of C-12 aircraft usage by the Navy Air Logistics System [AD-A151921] p 543 N85-26634 GIRODROUX-LAVIGNE, P. Calculation of unsteady transonic separated flows by viscous-inviscid interaction GLADDEN, H. J. Transient technique for measuring heat transfer coefficients on stator airfoils in a jet engine environment [NASA-TM-87005] GLEZER, A.
DONG, C. An implicit technique for computation of base flowfield p 551 A85-35778 DONG, S. A mixed finite difference analysis of the internal and external transonic flow fields of inlets with centerbody p 548 A85-35743 DREW, D. A. Transonic small-disturbance theory for dusty gases p 546 A85-35149 DRON, S. B. High specific power aircraft turn maneuvers: Tradeoff of time-to-turn versus change in specific energy [AD-A151701] p 575 N85-25257 DROWLEY, R. D. Computer assisted flight schedule optimization [AD-A151689] p 611 N85-27623 DU, D. A numerical study of the separation flow by Navier-Stokes equation past a circular cylinder and sphere p 551 A85-35782	Wind tunnel project demonstrates difficulties of European cooperation p 592 A85-36419 FEISTAUER, M. Finite element solution of non-viscous flows in cascades of blades p 552 A85-36335 FERRELL, K. R. US Army Aviation Engineering Flight Activity (USAAEFA) report bibliography update 1983 - 1984 [AD-A151381] p 541 N85-25168 FERRIS, D. L. Helicopter rotor [CH-637890-A5] p 574 N85-25245 FEYOCK, S. Moving target, distributed, real-time simulation using Ada p 609 A85-34131 FICKLIN, R. Evaluation of experimental epoxy monomers [NASA-TM-87476] p 597 N85-26996 FIDDES, S. P. Investigations into the effects of scale and compressibility on lift and drag in the RAE 5m pressurised	GARVER, W. R. Initial quality of advanced joining concepts [AD-A152241] p 606 N85-27027 GAUGETT, R. Simulation: A tool for cost-effective systems design and live test reduction p 613 N85-26657 GEGENHUBER, E. Airfoil wing with flap [CH-634787-A5] p 574 N85-25243 GILSON, R. L. A preliminary analysis of C-12 aircraft usage by the Navy Air Logistics System [AD-A151921] p 543 N85-26634 GIRODROUX-LAVIGNE, P. Calculation of unsteady transonic separated flows by viscous-inviscid interaction p 554 N85-25178 GLADDEN, H. J. Transient technique for measuring heat transfer coefficients on stator airfoils in a jet engine environment [NASA-TM-87005] p 604 N85-25794
DONG, C. An implicit technique for computation of base flowfield p 551 A85-35778 DONG, S. A mixed finite difference analysis of the internal and external transonic flow fields of inlets with centerbody p 548 A85-35743 DREW, D. A. Transonic small-disturbance theory for dusty gases p 546 A85-35149 DRON, S. B. High specific power aircraft turn maneuvers: Tradeoff of time-to-turn versus change in specific energy [AD-A151701] p 575 N85-25257 DROWLEY, R. D. Computer assisted flight schedule optimization [AD-A151689] p 611 N85-27623 DU, D. A numerical study of the separation flow by Navier-Stokes equation past a circular cylinder and sphere p 551 A85-35782 DUNAND, F.	Wind tunnel project demonstrates difficulties of European cooperation p 592 A85-36419 FEISTAUER, M. Finite element solution of non-viscous flows in cascades of blades p 552 A85-36335 FERRELL, K. R. US Army Aviation Engineering Flight Activity (USAAEFA) report bibliography update 1983 - 1984 [AD-A151381] p 541 N85-25168 FERRIS, D. L. Helicopter rotor [CH-637890-A5] p 574 N85-25245 FEYOCK, S. Moving target, distributed, real-time simulation using Ada p 609 A85-34131 FICKLIN, R. Evaluation of experimental epoxy monomers [NASA-TM-87476] p 597 N85-26996 FIDDES, S. P. Investigations into the effects of scale and compressibility on lift and drag in the RAE 5m pressurised low-speed wind tunnel p 592 A85-34999	GARVER, W. R. Initial quality of advanced joining concepts [AD-A152241] p 606 N85-27027 GAUGETT, R. Simulation: A tool for cost-effective systems design and live test reduction p 613 N85-26657 GEGENHUBER, E. Airfoil wing with flap [CH-634787-A5] p 574 N85-25243 GILSON, R. L. A preliminary analysis of C-12 aircraft usage by the Navy Air Logistics System [AD-A151921] p 543 N85-26634 GIRODROUX-LAVIGNE, P. Calculation of unsteady transonic separated flows by viscous-inviscid interaction p 554 N85-25178 GLADDEN, H. J. Transient technique for measuring heat transfer coefficients on stator airfoils in a jet engine environment [NASA-TM-87005] p 604 N85-25794 GLEZER, A. Thrust reverser effects on fighter aircraft aerodynamics p 547 A85-35577 GLIEBE, P. R.
DONG, C. An implicit technique for computation of base flowfield p 551 A85-35778 DONG, S. A mixed finite difference analysis of the internal and external transonic flow fields of inlets with centerbody p 548 A85-35743 DREW, D. A. Transonic small-disturbance theory for dusty gases p 546 A85-35149 DRON, S. B. High specific power aircraft turn maneuvers: Tradeoff of time-to-turn versus change in specific energy [AD-A151701] p 575 N85-25257 DROWLEY, R. D. Computer assisted flight schedule optimization [AD-A151689] p 611 N85-27623 DU, D. A numerical study of the separation flow by Navier-Stokes equation past a circular cylinder and sphere p 551 A85-35782	Wind tunnel project demonstrates difficulties of European cooperation p 592 A85-36419 FEISTAUER, M. Finite element solution of non-viscous flows in cascades of blades p 552 A85-36335 FERRELL, K. R. US Army Aviation Engineering Flight Activity (USAAEFA) report bibliography update 1983 - 1984 [AD-A151381] p 541 N85-25168 FERRIS, D. L. Helicopter rotor [CH-637890-A5] p 574 N85-25245 FEYOCK, S. Moving target, distributed, real-time simulation using Ada p 609 A85-34131 FICKLIN, R. Evaluation of experimental epoxy monomers [NASA-TM-87476] p 597 N85-26996 FIDDES, S. P. Investigations into the effects of scale and compressibility on lift and drag in the RAE 5m pressurised low-speed wind tunnel p 592 A85-34999 FINK, D. E. V-22 Osprey development contract tests new	GARVER, W. R. Initial quality of advanced joining concepts [AD-A152241] p 606 N85-27027 GAUGETT, R. Simulation: A tool for cost-effective systems design and live test reduction p 613 N85-26657 GEGENHUBER, E. Airfoil wing with flap [CH-634787-A5] p 574 N85-25243 GILSON, R. L. A preliminary analysis of C-12 aircraft usage by the Navy Air Logistics System [AD-A151921] p 543 N85-26634 GIRODROUX-LAVIGNE, P. Calculation of unsteady transonic separated flows by viscous-inviscid interaction p 554 N85-25178 GLADDEN, H. J. Transient technique for measuring heat transfer coefficients on stator airfoils in a jet engine environment [NASA-TM-87005] p 604 N85-25794 GLEZER, A. Thrust reverser effects on fighter aircraft aerodynamics p 547 A85-35577
DONG, C. An implicit technique for computation of base flowfield p 551 A85-35778 DONG, S. A mixed finite difference analysis of the internal and external transonic flow fields of inlets with centerbody p 548 A85-35743 DREW, D. A. Transonic small-disturbance theory for dusty gases p 546 A85-35149 DRON, S. B. High specific power aircraft turn maneuvers: Tradeoff of time-to-turn versus change in specific energy [AD-A151701] p 575 N85-25257 DROWLEY, R. D. Computer assisted flight schedule optimization [AD-A151689] p 611 N85-27623 DU, D. A numerical study of the separation flow by Navier-Stokes equation past a circular cylinder and sphere p 551 A85-35782 DUNAND, F. Lightning strikes on aircraft. The TRIP 82 experiment and 3-dimensional electromagnetic interferometry [ONERA-RF-88/7154-PY] p 565 N85-26690	Wind tunnel project demonstrates difficulties of European cooperation p 592 A85-36419 FEISTAUER, M. Finite element solution of non-viscous flows in cascades of blades p 552 A85-36335 FERRELL, K. R. US Army Aviation Engineering Flight Activity (USAAEFA) report bibliography update 1983 - 1984 [AD-A151381] p 541 N85-25168 FERRIS, D. L. Helicopter rotor [CH-637890-A5] p 574 N85-25245 FEYOCK, S. Moving target, distributed, real-time simulation using Ada p 609 A85-34131 FICKLIN, R. Evaluation of experimental epoxy monomers [NASA-TM-87476] p 597 N85-26996 FIDDES, S. P. Investigations into the effects of scale and compressibility on lift and drag in the RAE 5m pressurised low-speed wind tunnel p 592 A85-34999 FINK, D. E. V-22 Osprey development contract tests new procurement policy p 541 A85-36421	GARVER, W. R. Initial quality of advanced joining concepts [AD-A152241] p 606 N85-27027 GAUGETT, R. Simulation: A tool for cost-effective systems design and live test reduction p 613 N85-26657 GEGENHUBER, E. Airfoil wing with flap [CH-634787-A5] p 574 N85-25243 GILSON, R. L. A preliminary analysis of C-12 aircraft usage by the Navy Air Logistics System [AD-A151921] p 543 N85-26634 GIRODROUX-LAVIGNE, P. Calculation of unsteady transonic separated flows by viscous-inviscid interaction p 554 N85-25178 GLADDEN, H. J. Transient technique for measuring heat transfer coefficients on stator airfoils in a jet engine environment [NASA-TM-87005] p 604 N85-25794 GLEZER, A. Thrust reverser effects on fighter aircraft aerodynamics p 547 A85-35577 GLIEBE, P. R. Development of a rotor wake-vortex model, volume 1 [NASA-CR-174849] p 560 N85-26668 GLOWINSKI, R.
DONG, C. An implicit technique for computation of base flowfield p 551 A85-35778 DONG, S. A mixed finite difference analysis of the internal and external transonic flow fields of inlets with centerbody p 548 A85-35743 DREW, D. A. Transonic small-disturbance theory for dusty gases p 546 A85-35149 DRON, S. B. High specific power aircraft turn maneuvers: Tradeoff of time-to-turn versus change in specific energy [AD-A151701] p 575 N85-25257 DROWLEY, R. D. Computer assisted flight schedule optimization [AD-A151689] p 611 N85-27623 DU, D. A numerical study of the separation flow by Navier-Stokes equation past a circular cylinder and sphere p 551 A85-35782 DUNAND, F. Lightning strikes on aircraft. The TRIP 82 experiment and 3-dimensional electromagnetic interferometry	Wind tunnel project demonstrates difficulties of European cooperation p 592 A85-36419 FEISTAUER, M. Finite element solution of non-viscous flows in cascades of blades p 552 A85-36335 FERRELL, K. R. US Army Aviation Engineering Flight Activity (USAAEFA) report bibliography update 1983 - 1984 [AD-A151381] p 541 N85-25168 FERRIS, D. L. Helicopter rotor [CH-637890-A5] p 574 N85-25245 FEYOCK, S. Moving target, distributed, real-time simulation using Ada p 609 A85-34131 FICKLIN, R. Evaluation of experimental epoxy monomers [NASA-TM-87476] p 597 N85-26996 FIDDES, S. P. Investigations into the effects of scale and compressibility on lift and drag in the RAE 5m pressurised low-speed wind tunnel p 592 A85-34999 FINK, D. E. V-22 Osprey development contract tests new procurement policy p 541 A85-36421 FLECHNER, S. G.	GARVER, W. R. Initial quality of advanced joining concepts [AD-A152241] p 606 N85-27027 GAUGETT, R. Simulation: A tool for cost-effective systems design and live test reduction p 613 N85-26657 GEGENHUBER, E. Airfoil wing with flap [CH-634787-A5] p 574 N85-25243 GILSON, R. L. A preliminary analysis of C-12 aircraft usage by the Navy Air Logistics System [AD-A151921] p 543 N85-26634 GIRODROUX-LAVIGNE, P. Calculation of unsteady transonic separated flows by viscous-inviscid interaction p 554 N85-25178 GLADDEN, H. J. Transient technique for measuring heat transfer coefficients on stator airfoils in a jet engine environment [NASA-TM-87005] p 604 N85-25794 GLEZER, A. Thrust reverser effects on fighter aircraft aerodynamics p 547 A85-35577 GLIEBE, P. R. Development of a rotor wake-vortex model, volume 1 [NASA-CR-174849] p 560 N85-26668 GLOWINSKI, R. Numerical methods for the time dependent compressible
DONG, C. An implicit technique for computation of base flowfield p 551 A85-35778 DONG, S. A mixed finite difference analysis of the internal and external transonic flow fields of inlets with centerbody p 548 A85-35743 DREW, D. A. Transonic small-disturbance theory for dusty gases p 546 A85-35149 DRON, S. B. High specific power aircraft turn maneuvers: Tradeoff of time-to-turn versus change in specific energy [AD-A151701] p 575 N85-25257 DROWLEY, R. D. Computer assisted flight schedule optimization [AD-A151689] p 611 N85-27623 DU, D. A numerical study of the separation flow by Navier-Stokes equation past a circular cylinder and sphere p 551 A85-35782 DUNAND, F. Lightning strikes on aircraft. The TRIP 82 experiment and 3-dimensional electromagnetic interferometry [ONERA-RF-88/7154-PY] p 565 N85-26690 DUNHAM, R. E., JR. Comparison of wind velocity in thunderstorms determined from measurements by a ground-based	Wind tunnel project demonstrates difficulties of European cooperation p 592 A85-36419 FEISTAUER, M. Finite element solution of non-viscous flows in cascades of blades p 552 A85-36335 FERRELL, K. R. US Army Aviation Engineering Flight Activity (USAAEFA) report bibliography update 1983 - 1984 [AD-A151381] p 541 N85-25168 FERRIS, D. L. Helicopter rotor [CH-637890-A5] p 574 N85-25245 FEYOCK, S. Moving target, distributed, real-time simulation using Ada p 609 A85-34131 FICKLIN, R. Evaluation of experimental epoxy monomers [NASA-TM-87476] p 597 N85-26996 FIDDES, S. P. Investigations into the effects of scale and compressibility on lift and drag in the RAE 5m pressurised low-speed wind tunnel p 592 A85-34999 FINK, D. E. V-22 Osprey development contract tests new procurement policy p 541 A85-36421 FLECHNER, S. G. Exploratory wind-tunnel investigation of a wingtip-mounted vortex turbine for vortex energy	GARVER, W. R. Initial quality of advanced joining concepts [AD-A152241] p 606 N85-27027 GAUGETT, R. Simulation: A tool for cost-effective systems design and live test reduction p 613 N85-26657 GEGENHUBER, E. Airfoil wing with flap [CH-634787-A5] p 574 N85-25243 GILSON, R. L. A preliminary analysis of C-12 aircraft usage by the Navy Air Logistics System [AD-A151921] p 543 N85-26634 GIRODROUX-LAVIGNE, P. Calculation of unsteady transonic separated flows by viscous-inviscid interaction p 554 N85-25178 GLADDEN, H. J. Transient technique for measuring heat transfer coefficients on stator airfoils in a jet engine environment INASA-TM-87005] p 604 N85-25794 GLEZER, A. Thrust reverser effects on fighter aircraft aerodynamics p 547 A85-35577 GLIEBE, P. R. Development of a rotor wake-vortex model, volume 1 NASA-CR-174849] p 560 N85-26668 GLOWINSKI, R. Numerical methods for the time dependent compressible Navier-Stokes equations p 553 A85-36415
DONG, C. An implicit technique for computation of base flowfield p 551 A85-35778 DONG, S. A mixed finite difference analysis of the internal and external transonic flow fields of inlets with centerbody p 548 A85-35743 DREW, D. A. Transonic small-disturbance theory for dusty gases p 546 A85-35149 DRON, S. B. High specific power aircraft turn maneuvers: Tradeoff of time-to-turn versus change in specific energy [AD-A151701] p 575 N85-25257 DROWLEY, R. D. Computer assisted flight schedule optimization [AD-A151689] p 611 N85-27623 DU, D. A numerical study of the separation flow by Navier-Stokes equation past a circular cylinder and sphere p 551 A85-35782 DUNAND, F. Lightning strikes on aircraft. The TRIP 82 experiment and 3-dimensional electromagnetic interferometry [ONERA-RF-88/7154-PY] p 565 N85-26690 DUNHAM, R. E., JR. Comparison of wind velocity in thunderstorms	Wind tunnel project demonstrates difficulties of European cooperation p 592 A85-36419 FEISTAUER, M. Finite element solution of non-viscous flows in cascades of blades p 552 A85-36335 FERRELL, K. R. US Army Aviation Engineering Flight Activity (USAAEFA) report bibliography update 1983 - 1984 [AD-A151381] p 541 N85-25168 FERRIS, D. L. Helicopter rotor [CH-637890-A5] p 574 N85-25245 FEYOCK, S. Moving target, distributed, real-time simulation using Ada p 609 A85-34131 FICKLIN, R. Evaluation of experimental epoxy monomers [NASA-TM-87476] p 597 N85-26996 FIDDES, S. P. Investigations into the effects of scale and compressibility on lift and drag in the RAE 5m pressurised low-speed wind tunnel p 592 A85-34999 FINK, D. E. V-22 Osprey development contract tests new procurement policy p 541 A85-36421 FLECHNER, S. G. Exploratory wind-tunnel investigation of a	GARVER, W. R. Initial quality of advanced joining concepts [AD-A152241] p 606 N85-27027 GAUGETT, R. Simulation: A tool for cost-effective systems design and live test reduction p 613 N85-26657 GEGENHUBER, E. Airfoil wing with flap [CH-634787-A5] p 574 N85-25243 GILSON, R. L. A preliminary analysis of C-12 aircraft usage by the Navy Air Logistics System [AD-A151921] p 543 N85-26634 GIRODROUX-LAVIGNE, P. Calculation of unsteady transonic separated flows by viscous-inviscid interaction p 554 N85-25178 GLADDEN, H. J. Transient technique for measuring heat transfer coefficients on stator airfoils in a jet engine environment [NASA-TM-87005] p 604 N85-25794 GLEZER, A. Thrust reverser effects on fighter aircraft aerodynamics p 547 A85-35577 GLIEBE, P. R. Development of a rotor wake-vortex model, volume 1 [NASA-CR-174849] p 560 N85-26668 GLOWINSKI, R. Numerical methods for the time dependent compressible Navier-Stokes equations p 553 A85-36415

•	GOETTLICH,	
(GOETTLICH, H. Procedure for axial, respective machines, takin adjustable guide GOLUBINSKIY, A Hypersonic n wing GOLUBKIN, V. N. A numerical o wing in the appr	
(Hypersonic new yord of the compared bodie of GOODFELLOW, No. Test flying the GOODMAN, W. L. Axisymmetrica geometrical more GOODWIN, F. R. The NAVTAG modification to i [AD-A152004] GOODWIN, J. L. Random air tr	n s // d
	An explorator wave/turbulent is strengths [AD-A151571] GOORJIAN, P. M. Unsteady tra- calculations abo	
•	Transonic aer of a variable sw NASA-TM-8667 GORDON, R. Calculation of wings with thick	
(GORGOL, J. F. Jet fuel proper And cost in the {NASA-CR-1748 GOSMAN, A. D. Error reductio (NASA-CR-1747 GOUDON, J. C. The use of a economical nav	1
,	GRAEBER, U. P. Realisation of transport GRAF, A. J. Jet fuel proper and cost in the (NASA-CR-1746 GRAVELLE, A. Preliminary won the unsteady (ONERA-RT-12 GREELEY, B. M., Naval Cente	113
	simulator	

GRITTE, B. R. Design of apparatus for the determination of the calculation of the characteristics of ly radial, one or multistage thermal flow aerodynamic drag coefficients of automobiles into consideration also the effect of IAD-A1518421 p 558 N85-25219 p 598 A85-33402 GROB. B. ı. Airfoil wing with flap onequilibrium gas flow past zero-aspect ICH-634787-A51 p 574 N85-25243 p 562 N85-27063 GU, G. Numerical calculation of separation flow over severely alculation of nonequilibrium flow past a indented blunt body p 551 A85-35777 oximation of a thin shock layer p 544 A85-33593 Observation of wave diagrams for shock tube with the onequilibrium gas flow past zero-aspect divergent nozzle at diaphragm section p 562 N85-27063 p 592 A85-35761 GURUSWAMY, G. P. hysteresis in stationary separated flow past Unsteady transonic aerodynamic and aeroelastic p 552 A85-35881 calculations about airfoils and wings p 555 N85-25185 146 p 571 A85-34581 Transonic aerodynamic and aeroelastic characteristics of a variable sweep wing bluff-body drag reduction through INASA-TM-866771 p 556 N85-25203 p 548 A85-35587 GUSTIN, T. W. Preliminary design of a limb restraint evaluator (Naval Tactical Game) system and its p 564 N85-25226 nclude the SH-60B heliconter p 611 N85-27624 н affic generation for computer models p 567 A85-36509 performance Predicted turbine stage investigation of sharp fin-induced shock quasi-three-dimensional and boundary-layer analyses oundary layer interactions at high shock p 580 A85-34013 HABAYEB, A. R. p 602 N85-25772 Design adequacy: An effectiveness factor p 606 N85-26642 nsonic aerodynamic and aeroelastic HAERTIG, J. ut airfoils and wings Analyses of orderly structures in jets and the relationship p 555 N85-25185 with emitted noise odynamic and aeroelastic characteristics [ISL-R-117/83] p 612 N85-27646 ep wing HAGEMAIER D.J. p 556 N85-25203 Aircraft corrosion and detection methods p 541 A85-36143 of nonlinear subsonic characteristics of HALLAUER, W. L., JR. ness and camber at high incidence Development and application of optimum sensitivity p 545 A85-35126 analysis of structures NASA-CR-175857 p 608 N85-27257 ty changes and their effect on producibility HAMILIN D.J. J.S., Canada, and Europe Navigation: Accounting for copy p 568 N85-26641 p 598 N85-27012 401 HAN. A. A mixed finite difference analysis of the internal and n program external transonic flow fields of inlets with centerbody p 610 N85-27584 p.548 A85-35743 HAN, Q. self-compensated magnetometer in an A study for calculating rotor loads using free vortex gation system for the helicopter concept p 600 A85-35746 p 568 N85-26650 HANSEN, R. S. Flight testing and development of the F/A-18A digital relaxed static stability on a commerc flight control system p 590 N85-26743 p 590 N85-26746 HANSMAN, R. J., JR. Droplet size distribution effects on aircraft ty changes and their effect on producibility p 563 A85-35585 accretion J.S., Canada, and Europe Measurement of ice accretion using ultrasonic ulse-echo techniques p 600 A85-35589 p 598 N85-27012 pulse-echo techniques HARTWICH, P.-M. nd tunnel study of the influence of a jet Determination of forward edge eddies in delta wings aerodynamics of a turbojet engine p 547 A85-35260 (5115-RY-230-R-) p 561 N85-26679 HASTINGS, E. C., JR. .IR Scale-model tests of airfoils in simulated heavy rain r seeks new uses for centrifuge-based p 548 A85-35590 p 591 A85-33800 HAYKIN, S. GREEN, M. J. Radar signal processing p 599 A85-34443 A semi-empirical unsteady transonic method with supersonic free stream HAYWARD, J. L. p 555 N85-25179 GREENWOOD, N. Evaluation of interior noise control treatments for advanced turboprop aircraft The acquisition and operating cost of an advertising p 573 A85-35588 HELLER, M. airship p 562 A85-34261 Calibration loading of a strain-gauged diverless GREGORY, T. Oblique wing ready for research aircraft helicopter weapon recovery system [AD-A151486] p 573 A85-36149 n 575 N85-25253 HENDRICKS, J. B. GRIFFIN, K. E. Superconducting gyroscope research Active control of forward swept wings with divergence [NASA-CR-171406] p 604 N85-25795 and flutter aeroelastic instabilities HENKEL, C. L. [AD-A151837] Crack closure characteristics considering center cracked GRIFFIS, H. and compact tension specimens Automatic Dynamic Aircraft Modeler (ADAM), volume p 605 N85-25907 AD-A151702 HENTON, L. M. [AD-A151410] p 575 N85-25252 Aviation turbine fuels from tar sands bitumen and heavy Automatic Dynamic Aircraft Modeler (ADAM) for the oils. Part 1: Process analysis computer program NASTRAN p 604 N85-25875 [AD-A151319] p 597 N85-25539 GRIFFITHS, P. J. HILL, R. D.

program for the A-7E aircraft

p 576 N85-25258

[AD-A151717]

HIROSE, H. analysis programs HIRSCHEL, E. H. | MBB-FE-122/S/PUB/133 | HIRST, M. Soviet aero engines HODGES, W. T. INASA-TM-87476 HOFFLER, K. D. [NASA-CR-172586] HÖFMANN, O. Photogrammetry imagery [MBB-UA-753/83-O] HOLDEMAN, J. D. and non-circular orifices [NASA-TM-86996] HOLDRIDGE, R. D. to the CH-47 helicopter AD-A151946 HOLLY, H. C. on aircraft [SAE PAPER 840940] HOLT, D. J. HORNER, R. M. HORNUNG, H. Separated flows HOUNJET, H. H. L. HOUWINK, R. oscillating flap HOWARD, F. G. geometrical modification HOYNIAK, D. supersonic turbofan cascade [NASA-TM-87001] HUANG, G. HUBER, H. HÜESCHEN, R. M. HUGHES, R. V. aerodynamics HUNG. C. M. HUNT, B. L. HYNES, R. J. mission adaptive wing aircraft of a variable sweep wing (NASA-TM-866771 The development of a performance and mission planning IMAL F.

Comparison of computational results of a few representative three-dimensional transonic potential flow p 559 N85-26628 New flow physical aspects in aerodynamics p 562 N85-27725 p 580 A85-33849 Evaluation of experimental epoxy monomers p 597 N85-26996 An investigation of the tabbed vortex flap p 547 A85-35583 Investigation of the Vortex Tab p 557 N85-25209 Investigations of the accuracy of the Digital System (DPS), three-dimensional compilation process for pushbroom p 609 N85-27734 Experiments in dilution jet mixing effects of multiple rows p 582 N85-25266 A modern control design methodology with application p 587 N85-26723 The closed-loop air-cycle option for equipment cooling p 570 A85-33752 Invincible aircraft may be a step closer to reality p 585 A85-36723 ACT flight research experience p 589 N85-26741 p 600 A85-36302 Application of time-linearized methods to oscillating wings in transonic flow and flutter p 585 N85-25182 Optical interferometry in fluid dynamics research p 599 A85-35203 Analysis of transonic aerodynamic characteristics for a supercritical airfoil oscillating in heave, pitch and with p 554 N85-25175 Axisymmetric bluff-body drag reduction through p 548 A85-35587 Aerodynamic detuning analysis of an unstalled p 560 N85-26670 Experimental investigation of heat transfer to bluff cylinders and cones in hypersonic rarefied gas flow p 548 A85-35747 A method for the estimation of jet interferences p 549 A85-35751 Advanced flight simulation for helicopter development [MBB-UD-416/84-O] p 594 N85-27731 The design, development, and flight testing of a modern-control-designed autoland system p 584 A85-35981 Thrust reverser effects on fighter aircraft p 547 A85-35577 Experimental and numerical investigation of a shock impingement on a cylinder p 545 A85-35130 Thrust reverser effects on fiahter aircraft p 547 A85-35577 Automatic flight control modes for the AFTI/F-111 p 591 N85-26756 Transonic aerodynamic and aeroelastic characteristics p 556 N85-25203 Identification of power analysis models for ETS-III p 595 A85-34426

A study of the methods for evaluating the noise impact

p 609 N85-25957

of a proposed airport on a community

INGER,	G.	R
--------	----	---

Transonic shock interaction with a tangentially injected p 548 A85-35584 turbulent boundary layer

INGI SPERGER A

Advanced flight simulation for helicopter development [MBB-UD-416/84-O] p 594 N85-27731

ISHIGURO, T.

Three-dimensinal wing boundary layer analysis program p 559 N85-26632 BLAY and its application ISOGAI, K.

The development of unsteady transonic 3-D full potential code and its aeroelastic applications

p 555 N85-25187

Numerical simulation of transpric flutter of a high-aspect ratio transport wing p 586 N85-26630

Identification of power analysis models for ETS-III p 595 A85-34426 operation

JENSEN, G. A.

Radioluminescent lighting for rural Alaskan runway lighting and marking

I DE85-0070221

p 594 N85-26764 Acceptability testing of radioluminescent lights for

VFR-night air taxi operations

[DE85-007303] p 594 N85-26765

JI. M.

A mixed finite difference analysis of the internal and external transonic flow fields of inlets with centerbody p 548 A85-35743

JIANG, Q.

Numerical computation of extended Kalman filter and its application to aerodynamic parameter identification of p 610 A85-35796 reentry satellite

JOHNSON, C. A.

Aviation turbine fuels from tar sands bitumen and heavy oils. Part 1: Process analysis

p 597 N85-25539 (AD-A1513191

JOHNSON, K. P.

Design and performance evaluation of a two-position variable geometry turbofan combustor

p 580 A85-34005

JOHNSTON, D. E.

A perspective on superaugmented flight control advantages and problems p 588 N85-26733 JORDAN, H.

Flying objects

[CH-634516-A5] JUDGE, J. F.

p 573 N85-25242

Versatile F/A-18 Hornet performs fighter and attack p 571 A85-34199 JYONOUCHI, T.

The role of computational fluid dynamics in aeronautical p 605 N85-26629 engineering

K

KAERNAE, T.

Dynamic and aeroelastic action of guy cables

p 608 N85-27276 IVTT-181

KANAVOS, J. N.

The effects of atmospheric turbulence on an air-to-air

optical communication link [AD-A151840] p 602 N85-25700

p 564 N85-26602 Aircraft safety improvement

KAPLAN, G.

The X-29 - Is it coming or going? p 572 A85-34699

KARR, G. R.

Superconducting gyroscope research

[NASA-CR-171406] p 604 N85-25795

KATSANIS, T.

turbine Predicted stage performance using quasi-three-dimensional and boundary-layer analyses p 580 A85-34013

Application of CFD techniques toward the validation of nonlinear aerodynamic models

INASA-TM-867151 p 560 N85-26671

The flight control system for the Experimental Aircraft Programme (EAP) demonstrator aircraft

p 591 N85-26755

KAVETSKY, R. A.

Mach-10 high Reynolds number development in the NSWC (Naval Surface Weapons Center) hypervelocity facility

AD-A151241 p 593 N85-25274

KAZANSKIY, I.

Roundtable on effective use of flight simulators

o 593 N85-25190

KELL M. J.

Design of a radar guidance mechanism using MECSYN ANIMEC

ASME PAPER 84-DET-139 n 566 A85-33774

KELLEY, H. J.

Energy-modelled climb and climb-dash - The Kaiser echnique p 572 A85-35350 KELTO, C. A.

Modification of titanium powder metallurgy alloy microstructures by strain energizing and rapid omni-directional compaction p 596 A85-35524

KERLICK, G. D. Perturbations of a transonic flow with vanishing shock p 546 A85-35152

wavee KEOURY E P

Aircraft ICH-642598-A51

p 574 N85-25246

KHALATOV, A. A.

An experimental investigation of the aerodynamics of nozzle flow in a rectangular passage

p 547 A85-35500

KHRABROV, A. N.

Aerodynamic hysteresis in stationary separated flow past p 552 A85-35881 elongated bodies

KIM. H.

Controlled suppression or amplification of turbulent jet p 611 A85-35128 noise

KING. L. A.

Moving target, distributed, real-time simulation using Ada p 609 A85-34131

KIRBY, D. A.

Investigations into the effects of scale and compressibility on lift and drag in the RAE 5m pressurised p 592 A85-34999 low-speed wind tunnel

KIRBY, M. S.

Measurement of ice accretion using ultrasonic p 600 A85-35589 pulse-echo techniques

KIREEV. V. I.

Configuration of a shock wave interacting with a centered p 544 A85-34379 compression fan

KISEL, G. A.

Flow around rotating and nonmoving circular cylinder near flat screen. Report 1: Aerodynamic forces in p 562 N85-27059 cylinder

KLASS P.I.

Enhanced collision avoidance system cuts unneeded alerts p 578 A85-35450

KLEIN, V.

On the identification of a highly augmented airplane p 584 A85-35979

KLEMENS, W.

Finger materials for air cushion vehicles. Volume 1: Flexible coatings for finger materials p 601 N85-25545 [AD-A151438]

KLIACHKO, M. D.

Aircraft flight stability testing: Dynamic loading p 573 A85-35818

KLOEPPEL, V.

Aspects of a see-saw tail rotor balancing p 572 A85-35251 [MBB-UD-423-84-OE] KNAPP, M. I.

Cost-estimating relationships for tactical combat aircraft

[AD-A151575] p 575 N85-25255

KNEELAND, B. T.

Flight testing and development of the F/A-18A digital flight control system p 590 N85-26743 KNIGHT, D. D.

Theoretical investigation of three-dimensional shock wave turbulent boundary layer interactions. Part 3 [AD-A152251] p 607 N85-27177 [AD-A152251]

KNOX C F

Planning fuel-conservative descents in an airline environmental using a small programmable calculator: Algorithm development and flight test results p 579 N85-26705 INASA-TP-23931

KOBAYASHI, H.

An experimental study of aerodynamic damping characteristics of a compressor annular cascade in high speed flow and the visualization of annular cascade flow [NAL-TR-838] p 602 N85-25759

KOENIG, H.

BK 117 for dual pilot IFR operation p 572 A85-35253

[MBB-UD-422-84-OE] KOEPSEL, K. M.

Initial quality of advanced joining concepts p 606 N85-27027 IAD-A1522411

KOLESNIKOV. A.

Administration chief on air traffic control improvements p 567 N85-25193

KONO, M. A

Computational aerodynamics in designing aircraft p 576 N85-26622

KOREN R

Numerical solution of transonic normal shock wave-boundary layer interaction using the Bohning-Zierop model

IVTH-LR-4161 p 562 N85-26683

KORTE, U.

Some flight test results with redundant digital flight control systems p 589 N85-26739

KOVAL, L. R.

Fundamental studies of structure borne noise for advanced turboprop applications [NASA-CR-175737] p 612 N85-26320

KOVALENKO, V. M.

Flow around rotating and nonmoving circular cylinder near flat screen. Report 1: Aerodynamic forces in p 562 N85-27059 cylinder

KRAG, B.

OLGA: An open loop gust alleviation

p 590 N85-26744

p 574 N85-25247

p 605 N85-26616

p 572 A85-35352

KRAMER, T. J.

Development and testing of forced-air cooled enclosures for high density electronic equipment ISAE PAPER 840952] p 566 A85-33763

KREBS. N. E.

Design, fabrication and test of composite curved frames for helicopter fuselage structure

INASA-CR-1724381

KUHN P. M. Application of infrared radiometers for airborne detection

of clear air turbulence and low level wind shear, airborne infrared low level wind shear detection test [NASA-CR-175725] p 609 N85-25985

KUMAR, S. S.

Effect of counterpoise on VOR antenna radiation p 566 A85-33999 natterns

KUSSOY, M. I.

Experimental and numerical investigation of a shock p 545 A85-35130 wave impingement on a cylinder

Status and prospects of computational fluid dynamics for unsteady transonic flow p 555 N85-25180

KUWAHARA, K. Some numerical analyses of flows with separation

KUWAJIMA, S. Identification of power analysis models for ETS-III p 595 A85-34426

operation KUŻNETSOVA, T.

Designer O. K. Antonov on new AN-74 arctic transport p 564 N85-25230

L

LABAUNE, G.

Lightning strikes on aircraft. The TRIP 82 experiment and 3-dimensional electromagnetic interferometry p 565 N85-26690 [ONERA-RF-88/7154-PY]

LAINE, S. An inverse boundary element method for single component airfoil design p 548 A85-35591

LAMBERT, D.

A semi-empirical unsteady transonic method with supersonic free stream p 555 N85-25179 LAMBERT, M. LHX - Not just another helicopter p 572 A85-35351

X-Wing Harrier speed and helicopter hovering

LANGENBECK, S. L. Application of laboratory test data to engineering p 599 A85-33630

design LARIGALDIE, S.

Lightning strikes on aircraft. The TRIP 82 experiment and 3-dimensional electromagnetic interferometry [ONERA-RF-88/7154-PY] p 565 N85-26690

LAROCHE, P. Lightning strikes on aircraft. The TRIP 82 experiment

and 3-dimensional electromagnetic interferometry p 565 N85-26690 [ONERA-RF-88/7154-PY] LARSON, L. E.

An analog CMOS autopilot p 583 A85-34096 LAUB. G. H. Airloads on bluff bodies, with application to the

rotor-induced downloads on tilt-rotor aircraft p 544 A85-33469

I AURENT, A. Calculation of unsteady transonic flow around a high p 555 N85-25184

swept wing LAVOIPIERRE, G.

Combinatorial performance/cost analysis of an autonomous navigation system for aircraft p 568 N85-26640

LEBALLEUR, J. C.

Calculation of unsteady transonic separated flows by p 554 N85-25178 viscous-inviscid interaction

p 588 N85-26733

advantages and problems

p 544 A85-33469

LECHNER, W. LIU. S. C. MAJJIGI, R. K. Wind modelling for increased aircraft operational Diffraction of a baffled dipole - Frequency dependence Development of a rotor wake-vortex model, volume 1 p 559 N85-26652 [NASA-CR-174849] p 611 A85-33915 p 560 N85-26668 LEE, B. H. K. MAKI, L. R. A study of transonic flutter of a two-dimensional airfoil Design and specification of a local area network On relaxation of transonic flows around zero-lift airfoil using the U-g and p-k methods architecture for use in real-time flight simulation and convergence of self-correcting wind tunnels IAD-A1522421 p 594 N85-26762 LAD-A151463 L p. 585 N85-25268 p 549 A85-35757 MALONE, J. B. LEE, D. J. Analysis of selected problems involving vortical flows Computation of unsteady transonic flows about Generation of flight paths using heuristic search p 557 N85-25212 INASA-CR-1773471 two-dimensional and three-dimensional AGARD standard [AD-A151949] p 569 N85-26694 configurations Interaction of a turbulent vortex with a lifting surface p 555 N85-25183 LLORET, P. p 557 N85-25214 MANN, J. Y. Combinatorial performance/cost analysis of an Tensile and fracture toughness properties of Mirage III LEE D.Y. autonomous navigation system for aircraft Initial quality of advanced joining concepts spars p 568 N85-26640 p 606 N85-27027 AR-003-0191 AD-A1522411 p 605 N85-25899 LOBAS, L. G. LEF J.T. MANTEL. B. The effect of the force structure on motion stability Comparison of wind velocity in thunderstorms Numerical methods for the time dependent compressible p 611 A85-35870 determined from measurements by a ground-based Navier-Stokes equations p 553 A85-36415 LOBITZ, D. W Doppler radar and an F-106B airplane MANUEL, G. S. NASTRAN-based software for the structural dynamic [NASA-TM-86348] p 565 N85-26687 Scale-model tests of airfoils in simulated heavy rain analysis of vertical and horizontal axis wind turbines p 548 A85-35590 LEE, M. G. IDE85-0017121 p 605 N85-25911 Navigation and flight director guidance for the NASA/FAA helicopter MLS curved approach flight test MARCAULT, J. LOMOV, O. P. Lightning strikes on aircraft. The TRIP 82 experiment Hygienic evaluation of noise in living guarters near an program and 3-dimensional electromagnetic interferometry p 608 A85-33579 INASA-CR-1773501 airport p 565 N85-26690 p 569 N85-26691 [ONERA-RF-88/7154-PY] LEESE, G. E. LONG, D. F. MARQUETTE, J. B. Multiaxial and thermomechanical fatigue considerations Controlled suppression or amplification of turbulent jet Design and testing of axisymmetric nozzles for in damage tolerant design noise p 611 A85-35128 ion-molecule reaction studies between 20 K and 160 K INASA-TM-870221 p 597 N85-26964 LONG, L. N. p 596 A85-33537 LEFEBVRE, A. H. An aerodynamic theory based on time-domain MARSCH, G. aeroacoustics Influence of fuel properties on gas turbine combustion p 546 A85-35135 Aspects of a see-saw tail rotor balancing performance LORCH, D. p 572 A85-35251 [MBB-UD-423-84-OE] AD-A151464 J p 596 N85-25448 Improving inflight negative Gz restraint for aircrewmen MARSTERS, G. F. LEMACON, J. [AD-A151909] p 565 N85-26688 Mean velocity and static pressure distributions in a Aircraft structure for application to training aircraft LORCH, D. L. three-dimensional turbulent free jet p 546 A85-35155 p 574 N85-25244 [CH-635286-A5] Torso restraint system MARTINDALE, W. R. LEONARD, L. E. [AD-D011609] p 564 N85-26684 Study on needs for a magnetic suspension system Radioluminescent lighting for rural Alaskan runway LOWRY, D. W. perating with a transonic wind tunnel lighting and marking Design, fabrication and test of composite curved frames [NASA-CR-3900] p 593 N85-26759 IDE85-0070221 p 594 N85-26764 for helicopter fuselage structure LERNER, E. J. MARYNIAK, J. [NASA-CR-172438] p 574 N85-25247 A simplified analysis of aircraft steady spin Stall warning - Catching it early p 578 A85-36144 LÚ. G. p 584 A85-36483 Designing aircraft on small computers The perfection and application of the flutter subcritical p 573 A85-36147 Equilibrium conditions for aircraft steady spin response analytical method p 573 A85-35748 p 584 A85-36484 LEVY. M. E. LU. P. J. An analog CMOS autopilot p 583 A85-34096 Wind tunnel wall interference LEWICKI, D. G. Airloads on bluff bodies, with application to the [AD-A151212] p 593 N85-25273 rotor-induced downloads on tilt-rotor aircraft Fatigue life analysis of a turboprop reduction gearbox LU, Q. [NASA-TM-87014] p 608 N85-27228 p 544 A85-33469 The perfection and application of the flutter subcritical LEWIS, M. S. p 573 A85-35748 MASKEY, B. response analytical method Piloted simulation of one-on-one helicopter air combat Unsteady analysis of rotor blade tip flow LU. Z. at NOE flight levels [NASA-CR-3868] p 556 N85-25202 LDA measurements for leading edge vortex core of a INASA-TM-866861 p 586 N85-26720 strake-wing p 550 A85-35774 MASKOW, J. LI. J. LUNAN. D. Utilization of an automated riveting system in aircraft Wall lift interference corrections in ground effect Waveriders p 595 A85-34193 construction p 592 A85-35781 testing LUO, S. [MBB-UT-11/84-O] p 578 N85-27736 A numerical study of the separation flow by A mixed finite difference analysis of the internal and MATSUNO, K. Navier-Stokes equation past a circular cylinder and external transonic flow fields of inlets with centerbody Three-dimensinal wing boundary layer analysis program p 551 A85-35782 sphere p 548 A85-35743 BLAY and its application p 559 N85-26632 LI, R. On relaxation of transonic flows around zero-lift airfoil MCADAM, R. J. W. A study for calculating rotor loads using free vortex and convergence of self-correcting wind tunnels The effect of freestream turbulence on pressure p 600 A85-35746 concept p 549 A85-35757 fluctuations in transonic flow p 545 A85-34998 LI, X. LUPSON, W. F. An iteration panel method for predicting three MCCLELLAN, G. W. Tensile and fracture toughness properties of Mirage III The structural finite element model of the C-5A dimensional surface pressure distribution of a wing with p 604 N85-25885 thickness in the subcritical steady transonic flow LAR-003-0191 p 605 N85-25899 MCCROSKEY, W. J. A locally linearized panel method for transubsonic flow Airloads on bluff bodies, with application to the past an oscillating wing p 549 A85-35755 rotor-induced downloads on tilt-rotor aircraft LI, Z. p 544 A85-33469 Observation of wave diagrams for shock tube with the Status and prospects of computational fluid dynamics divergent nozzle at diaphragm section for unsteady transonic flow Nonlinear waves theories in vortex flow p 555 N85-25180 p 592 A85-35761 p 550 A85-35767 MCGEHEE, J. R. LIEBERMAN, M. Active control landing gear for ground loads alleviation Jet fuel property changes and their effect on producibility Load sharing in a planetary gear stage in the presence p 590 N85-26749 and cost in the U.S., Canada, and Europe of gear errors and misalignment [ASME PAPER 84-DET-54] MCINERNY, S. A. INASA-CR-1748401 p 598 N85-27012 p 580 A85-33768 Diffraction of a baffled dipole - Frequency dependence LIÈPINS, G. E. p 611 A85-33915 Generalized escape system simulation: Its purpose, Numerical analysis of a 3-D separated flow MCMANUS, T. J. recent modifications and potential p 552 A85-35792 Rotorcraft digital advanced avionics system (RODAAS) [DE85-005571] p 565 N85-26689 MACCORMACK, R. W. functional description LIN, B. Flow over a biconic configuration with an afterbody p 568 N85-25237 [NASA-CR-166611] The study on the wing leading edge vortex breakdown compression flap MCMINN, W. B., JR. p 551 A85-35791 IAD-A1518821 p 603 N85-25778 Survey of narrow band vocoder technology

N-A1519191 p 606 N85-27114 LIN, C. MACDONALD S.I. [AD-A151919] Wall-interference calculation of wind tunnel with Development and flight test of a helicopter, X-band, octagonal sections using conformal mapping method portable precision landing system concept [NASA-TM-86710] p 58 MCMONAGLE, D. R. Application of AFTI/F-16 task-tailored control modes in p 592 A85-35750 p 586 N85-26721 advanced multirole fighters LIN. J. p 589 N85-26735 MAHAJAN, Y. R. Observation of wave diagrams for shock tube with the Modification of titanium powder metallurgy alloy MCREYNOLDS, M. C. divergent nozzle at diaphragm section Probabilistic computer model of optimal runway energizing and rapid p 596 A85-35524 microstructures by strain p 592 A85-35761 omni-directional compaction turnoffs [NASA-CR-172549] LING. G. MAISEL, M. D. p 594 N85-26760 Some problems in discrete vortex numerical modelling Airloads on bluff bodies, with application to the MCRUER, D. on vortex motion behind a circular cylinder rotor-induced downloads on tilt-rotor aircraft A perspective on superaugmented flight control p 550 A85-35766

p 574 N85-25244

p 560 N85-26667

[CH-635286-A5]

[NASA-TP-2468]

p 574 N85-25245

Automatic flight control modes for the AFTI/F-111 nission adaptive wing aircraft p 591 N85-26756

PATTERSON, J. C., JR.

Exploratory wind-tunnel investigation of a wingtip-mounted vortex turbine for vortex energy

MEDWELL, J. O.	Flow past a flat plat with a vortex/sink combination	NOVOZHILOV, G.
A method for the prediction of Coriolis induced	[JIAA-TR-58] p 558 N85-25215	Ilyushin bureau designer on fuel conservation research
secondary flows and their influence on heat transfer in rotating ducts p 601 A85-36672	MUELLER, B. Viscous influence in axisymmetric laminar supersonic	p 564 N85-25231 NOWAK. Z.
	flow over blunt bodies p 552 A85-36339	Multigrid acceleration of an iterative method with
MEECHAM, W. C. Diffraction of a baffled dipole - Frequency dependence	MUELLER, T. J.	application to transonic potential flow
p 611 A85-33915	Low Reynolds number vehicles	p 553 A85-36404
MEIJER, J. J.	[AGARD-AG-288] p 560 N85-26666	F
Application of time-linearized methods to oscillating	MUHAMMAD, H.	^
wings in transonic flow and flutter p 585 N85-25182	Static longitudinal stability and control characteristics	U
MERRITT, S. R.	of the Fokker F27 Friendship calculated by simple	
Energy-modelled climb and climb-dash - The Kaiser	handbook methods [VTH-LR-394] p 588 N85-26728	OATES, G. C.
technique p 572 A85-35350	MULAK, P.	Performance estimation for turbofans with and without
MEYER, E. J. A user's manual for AMEER flight path trajectory	Improvement and extension of a numerical procedure	mixers p 580 A85-34014
simulation code	for the three dimensional unsteady transonic flows	OBRIEN, W. F., JR.
DE85-006580 p 576 N85-25260	p 555 N85-25181	Experimental and analytical investigation of fan flow interaction with downstream struts
MEYERS, G. D.	MUSZYNSKI, F.	[NASA-CR-175756] p 556 N85-25201
Experiments in dilution jet mixing effects of multiple rows	Flight systems of future commercial aircraft	OERTEL, H.
and non-circular orifices	p 567 A85-36426	Analyses of orderly structures in jets and the relationship
[NASA-TM-86996] p 582 N85-25266	MYERS, T. T.	with emitted noise
MICHEL, R.	A perspective on superaugmented flight control advantages and problems p 588 N85-26733	[ISL-R-117/83] p 612 N85-27646
Three-dimensional boundary layers and shear flows	MYKLEBUST, A.	OGLE, P. C.
activities at ONERA/CERT p 597 N85-25785	Design of a radar guidance mechanism using MECSYN	Helicopter rotor
MIGUEL, A. H. Size distributions of elemental carbon in atmospheric	ANIMEC	[CH-637890-A5] p 574 N85-25245
aerosois	[ASME PAPER 84 DET-139] p 566 A85-33774	OHR, S. Y.
[PB85-153534] p 609 N85-25963		Generalized escape system simulation: Its purpose,
MILES, G. A.	N	recent modifications and potential
Analytical fuel property effectssmall combustors	IV.	[DE85-005571] p 565 N85-26689
[NASA-CR-174738] p 582 N85-26709	NAGAMATSU, H. T.	OJHA, S. K.
MILLER, D. S.	Investigation to optimize the passive shock	Exact solution for wind tunnel interference using the panel method p 591 A85-34734
Assessment of preliminary prediction techniques for	wave/boundary layer control for supercritical airfoil drag	OKUMURA, J.
wing leading-edge vortex flows at supersonic speeds	reduction	The role of computational fluid dynamics in aeronautical
p 547 A85-35580 Fundamental aerodynamic characteristics of delta wings	[NASA-CR-175788] p 559 N85-26665	engineering p 605 N85-26629
with leading-edge vortex flows p 547 A85-35581	NAGANO, H.	OLIVER, G. A.
MILLER, G.	Identification of power analysis models for ETS-III	Jet fuel property changes and their effect on producibility
Transonic aerodynamic and aeroelastic characteristics	operation p 595 A85-34426	and cost in the U.S., Canada, and Europe
of a variable sweep wing	NAGANO, S.	[NASA-CR-174840] p 598 N85-27012
[NASA-TM-86677] p 556 N85-25203	Numerical analyses in aerodynamic design of	OLSEN, T. L.
MILLER, R. E., JR.	aero-engine fan p 582 N85-26618	Experimental and analytical investigation of fan flow
IPAD: Integrated Programs for Aerospace-vehicle	NAGAOKA, S.	interaction with downstream struts
Design [NASA-CR-3890] p 610 N85-26221	Effects of measurement errors in estimating the probability of vertical overlap p 567 A85-36510	[NASA-CR-175756] p 556 N85-25201
[NASA-CR-3890] p 610 N85-26221 MINGKE, H.	NAKAMURA, M.	ONKEN, R.
A fast algorithm of the finite difference method for	Numerical example of three-dimensional flying object	Wind modelling for increased aircraft operational
computation of the transonic flow past an arbitrary airfoil	in shockless transonic flow p 558 N85-26623	efficiency p 559 N85-26652
with the conservative full-potential equation	NASTASE, A.	ORLOV, B. Roundtable on effective use of flight simulators
p 548 A85-35742	Theoretical determination of pressure coefficient Cp on	p 593 N85-25190
MOE, G. P.	double wedged delta wing and its agreement with	ORLOWSKI, P.
Influence of surface roughness on compressor blades	experimental results p 552 A85-36340	Commission stacker - Incorporation in a total logistic
at high reynolds number in a two-dimensional cascade	Validity of solution of three-dimensional linearised	concept
[AD-A151855] p 603 N85-25777 MOONEN, W. A. J.	boundary value problem for axial disturbance velocity u,	[MBB-UT-36-84-OE] p 541 A85-35073
Protective coatings for aircraft structures: A review	in transonic-supersonic flow p 553 A85-36341	ORNELAS, D.
[VTH-LR-413] p 577 N85-26704	NEBBELING, C.	YAV-8B Harrier p 576 N85-26605
Investigation of the influence of some paint systems	A curved test section for research on transonic shock	OSTROFF, A. J.
and water displacing corrosion inhibitors on anodic	wave-boundary layer interaction IVTH-LR-414) p 561 N85-26682	Techniques for accommodating control effector failures
undermining corrosion of aluminum 2024 clad alloy	• •	on a mildly statically unstable airplane
[VTH-LR-443] p 598 N85-27009	NEGODA, V. V. A numerical calculation of nonequilibrium flow past a	p 584 A85-35982
MOORE, H. F.	wing in the approximation of a thin shock layer	
Aviation turbine fuels from tar sands bitumen and heavy	p 544 A85-33593	Р
oils. Part 1: Process analysis [AD-A151319] p 597 N85-25539	NELSEN, R. E.	-
MOORE, P.	Graphic simulation of a machine-repairman model	PADFIELD, G. D.
The effect of aerodynamic lift on near circular satellite	[AD-A151761] p 543 N85-26633	The evaluation of ACS for helicopters: Conceptual
orbits p 595 A85-34859	NELSON, B. A.	simulation studies to preliminary design
MOORHOUSE, D. J.	Probabilistic computer model of optimal runway	p 589 N85-26737
The STOL and maneuver technology program integrated	turnoffs	PAISLEY, D. J.
control system p 591 N85-26757	[NASA-CR-172549] p 594 N85-26760	On the effect of wing taper and sweep direction on
MORAN, W. A. Operational and developmental experience with the	NEUMANN, H. E. Performance and surge limits of a TF30-P-3 turbofan	leading edge transition p 545 A85-35000
F/A-18A digital flight control system	engine/axisymmetric mixed-compression inlet propulsion	PAN, R.
p 589 N85-26742	system at Mach 2.5	A cryogenic high-Reynolds number transonic wind tunnel with pre-cooled and restricted flow p 592 A85-35752
MOREA, S. F.	[NASA-TP-2461] p 581 N85-25261	
Advanced High Pressure O2/H2 Technology	NG, W. F.	PANDOLFI, M. Computation of steady supersonic flows by a
[NASA-CP-2372] p 595 N85-26862	Experimental and analytical investigation of fan flow	flux-difference/splitting method p 545 A85-34735
MORELL, L. J.	interaction with downstream struts	PANOV, B. F.
Moving target, distributed, real-time simulation using	[NASA-CR-175756] p 556 N85-25201	Study of stresses on surface of flat barrier immersed
Ada p 609 A85-34131 MOTWANI, D. G.	NGO, T. V.	in under expanded jet of rarefied gas
Heat transfer from rectangular plates inclined at different	Diffraction of a baffled dipole - Frequency dependence	p 562 N85-27061
angles of attack and yaw to an air stream	p 611 A85-33915	PAO, P. S.
p 600 A85-35593	NIEDERDRENK, P.	Mechanisms of corrosion fatigue in high strength I/M
MOTYCKA, D. L.	Design of a transonic flow with compression shock p 553 A85-36344	(Ingot Metallurgy) and P/M (Powder Metallurgy) aluminum
Reynolds number and fan/inlet coupling effects on	NIXON, D.	alloys [AD-A151177] p 597 N85-25478
subsonic transport inlet distortion p 544 A85-34011	Perturbations of a transonic flow with vanishing shock	
MOUBY, C. C. Effect of counterpoise on VOR antenna radiation	waves p 546 A85-35152	PARMENTIER, J. R. Aircraft structure for application to training aircraft
Lingui or courrespoise on von antenna ladiation	· · · · · · · · · · · · · · · · · · ·	more and a second of the secon

NOEHREN, W. L.

Helicopter rotor

mission adaptive wing aircraft

[CH-637890-A5]

p 566 A85-33999

p 552 A85-35810

patterns

MOULDEN, T. H.

MOURTOS, N. J.

Fundamentals of transonic flow

Analysis of selected problems involving vortical flows [NASA-CR-177347] p 557 N85-25212

B-7

PATTON, J. M., JR.

POWERS, B. G. REID, L. D. Flight investigation of stall, spin and recovery Active control technology experience with the Space Technical evaluation report on the Flight Mechanics Shuttle in the landing regime p 590 N85-26747 characteristics of a low-wing, single-engine, T-tail light Symposium on Active Control Systems: Review. airplane PRARHU R K Evaluation and Projections AGARD-AR-220 n 574 N85-25248 Studies on the interference of wings and propeller p 588 N85-26730 PECKHAM, D. H. slinstreams REINHOLTZ, C. F. into the effects Investigations of scale and INASA-CR-1757531 p 557 N85-25210 Design of a radar guidance mechanism using MECSYN compressibility on lift and drag in the RAE 5m pressurised PRADHAN, D. C. ANIMEC I ASME PAPER 84-DET-139 low-speed wind tunnel Performance assessment of exothermic compounds for p.566 A85-33774 RESHOTKO, E. directional solidification p 596 A85-34201 Application of laboratory test data to engineering Low Reynolds number vehicles PRATT. J. R. [AGARD-AG-288] p 560 N85-26666 Evaluation of experimental epoxy monomers DENNEY C M NASA-TM-87476 REVELL, J. D. p 597 N85-26996 Advanced smoke meter development survey and PRESTON, O. W. Evaluation of interior noise control treatments for analysis | NASA-CR-168287 | advanced turboprop aircraft p 573 A85-35588 Probabilistic computer model of optimal runway n 604 N85-25792 turnoffs PEREZ. D. R. Conical stagnation points in the flow around an external INASA-CR-1725491 p 594 N85-26760 Gasdynamic evaluation of choking cascade turns PRICE. D. IVTH-LR-3961 LAD-A1518541 p 603 N85-25776 p 561 N85-26680 The impact of VLSI on guidance and control system PERIAUX. J. RICHARD, P. design p 595 N85-26654 Triangular finite element methods for the Euler p 601 A85-36414 Lightning strikes on aircraft. The TRIP 82 experiment PRICE. L. L. and 3-dimensional electromagnetic interferometry equations Numerical methods for the time dependent compressible Effect of ambient pressure on nozzle centerline flow IONERA-RF-88/7154-PY] p 565 N85-26690 p 553 A85-36415 properties p 546 A85-35146 Navier-Stokes equations RICHARDS, W. R. PRIESTLEY, R. N. PERRIER, P. ACT applied to helicopter flight control Numerical methods for the time dependent compressible Low cost two gimbal inertial platform and its system p 589 N85-26738 RICHOUX, R. p 569 N85-26661 Navier-Stokes equations p 553 A85-36415 integration PERSIANI, F. PROCTOR, M. P. Aircraft structure for application to training aircraft [CH-635286-A5] Experiments in superplastic forming of helicopter p 574 N85-25244 Transient technique for measuring heat transfer p 598 A85-33474 PIFREEK, H. componente coefficients on stator airfoils in a jet engine environment PETERSON E M NASA-TM-87005 Traiectory measurements for take-off and landing tests p 604 N85-25794 Rotorcraft digital advanced avionics system (RODAAS) and other short-range applications, volume 16 PRYDZ R A p 604 N85-25801 functional description [AGARD-AG-160-VOL-16] Evaluation of interior noise control treatments for [NASA-CR-166611] p 568 N85-25237 RIEMER, J. R. advanced turboprop aircraft PETERSON, V. L. The effect of load factor on aircraft handling qualities [AD-A152118] Trends in computational capabilities for fluid dynamics p 587 N85-26724 Large CYBER 205 model of the Euler equations for p 601 N85-25172 RILEY, D. R. vortex-stretched turbulent flow around delta wings PETRICKA, R. S. Simulator study of the stall departure characteristics of p 553 A85-36675 Determination of quantitative relationships between a light general aviation airplane with and without a elected critical helicopter design parameters wing-leading-edge modification LAD-A1520341 p 577 N85-26700 [NASA-TM-86309] p 574 N85-25250 PHATAK, A. V. RISING, J. J. Navigation and flight director guidance for the Demonstration of relaxed stability on a commercial QI. M. NASA/FAA helicopter MLS curved approach flight test transport p 590 N85-26745 Wall lift interference corrections in ground effect program RIZK. M. H. testing p 592 A85-35781 NASA-CR-177350) p 569 N85-26691 Application of the single-cycle optimization approach to QIU. O. PHILLIPS, J. D. aerodynamic design p 548 A85-35586 Application of linear optimal control theory to the design Approximate neutral point of a subsonic canard RIZZI. Á. of the elevator control system of the DHC-2 Beaver aircraft Large CYBER 205 model of the Euler equations for [NASA-TM-86694] experimental aircraft vortex-stretched turbulent flow around delta wings p 557 N85-25205 [VTH-LR-411] p 588 N85-26729 p 553 A85-36675 QUINLIVAN, R. Accelerated convergence of Jameson's finite-volume The state-of-the-art and future of flight control Euler scheme using van der Houwen integrators Analysis of selected problems involving vortical flows p 610 A85-35175 systems p 588 N85-26732 [NASA-CR-177347] p 557 N85-25212 PIPES, J. G. QUINN, W. R. On the structure of the turbulent vortex Effect of ambient pressure on nozzle centerline flow Mean velocity and static pressure distributions in a p 557 N85-25213 p 546 A85-35146 three-dimensional turbulent free jet p 546 A85-35155 Interaction of a turbulent vortex with a lifting surface PITZ, R. W. p 557 N85-25214 Advanced smoke meter development survey and ROBINSON, C. P. R analysis A comparison of pictorial and speech warning messages [NASA-CR-168287] p 604 N85-25792 in the modern cockpit PLETSCHACHER, P. RARIN II H (AD-A151917) p 579 N85-26706 Porsche's new light-aircraft engine RÒBINSON, D. N. Flight testing and development of the F/A-18A digital p 581 A85-35354 On thermomechanical testing in support of constitutive flight control system p 590 N85-26743 POLL, D. I. A. equation development for high temperature alloys RAE, W. H., JR. On the effect of wing taper and sweep direction on INASA-CR-1748791 p 605 N85-25894 Low-speed wind tunnel testing /2nd edition/ leading edge transition p 545 A85-35000 ROCH, J. L. p 592 A85-35804 POLLARD, A. RAGHUNATHAN, S. The use of a self-compensated magnetometer in an Mean velocity and static pressure distributions in a The effect of freestream turbulence on pressure economical navigation system for the helicopter three-dimensional turbulent free jet p 546 A85-35155 p 568 N85-26650 fluctuations in transonic flow p 545 A85-34998 PONOMAREV. A. N. RAMSEY, J. E., JR.
Diagnosis: Using automatic test equipment and an Aviation of the present and future p 541 A85-33396 Accelerated convergence of Jameson's finite-volume POOL, A. artificial intelligence expert system Euler scheme using van der Houwen integrators Trajectory measurements for take-off and landing tests (AD-A151918) p 610 A85-35175 and other short-range applications, volume 16 p 610 N85-27576 ROESNICK, M. [AGARD-AG-160-VOL-16] p 604 N85-25801 RANCE, J. A method for the prediction of Coriolis induced System-theoretical solution of the failure diagnosis POOL, L. A. Knudsen layer characteristics for a highly cooled blunt secondary flows and their influence on heat transfer in problem using the example of a flight engine p 601 A85-36672 body in hypersonic rarefied flow p 545 A85-35127 rotating ducts ROHRS, R. J. POPE, A. RAND, O. Low-speed wind tunnel testing /2nd edition/ A general model of helicopter blade dynamics An empirical self-protection chaff model [AD-A151928] p 607 N85-27115 p 592 A85-35804 p 570 A85-33471 POPPITZ, R. ROM. J. RAO, B. M. Calculation of nonlinear subsonic characteristics of Fiber optics applications for MIL-STD-1760 Unsteady analysis of rotor blade tip flow [AD-A151113] p 575 N85-25251 [NASA-CR-3868] wings with thickness and camber at high incidence p 556 N85-25202 p 545 A85-35126 PORTNOY, H. The position of laminar separation lines on smooth ROPELEWSKI, R. R. Effect of counterpoise on VOR antenna radiation inclined bodies p 546 A85-35148 USAF negotiating contracts for F100, F110 p 566 A85-33999 patterns POWELL, A. G. improvements p 581 A85-35448 Low-speed aerodynamic test of an axisymmetric An investigation of the tabbed vortex flap ROSEN, A. supersonic inlet with variable cowl slot A general model of helicopter blade dynamics p 547 A85-35583 I NASA-TM-87039 I p 582 N85-26710 REDDAN, M. p 570 A85-33471 The history and evolution of aeronautical meteorology NASA Ames Summer High School Apprenticeship p 608 A85-35957 Prediction of vortex-induced loads on wind-tunnel turning Research Program REID, I. [NASA-TM-86006] p 613 N85-26590 Mooring airships p 562 A85-34259 [NASA-TM-86678] p 556 N85-25204

PERSONAL AUTHOR INDEX		
ROUSSEAU, J. Parachute extraction device for ult [CH-643499-A5]	ralight g p 559	
ROWE, B. R. Design and testing of axisym ion-molecule reaction studies between	en 20 K	nozzles for and 160 K A85-33537
RUAN, T. A study for calculating rotor load concept RUBIN, P. J.		free vortex A85-35746
Japanese aerospace advances trainer RUIJGROK, G. J. J.	s with) p 571	CT-4 military A85-33871
Prediction of free-field noise levels measurements	from ai	rcraft flyover
VTH-LR-427 RULF, B.	p 612	N85-27647
Problems of radome design for mo	p 599	
RUO, S. Y. Computation of unsteady trantwo-dimensional and three-dimensior configurations	nal AGA	
S		
SADLER, K. A. Satellite communication performan for aircraft systems SAIN, M. K.		uation model A85-34490
Alternatives for jet engine control [NASA-CR-175831]	p 583	N85-26713
Alternatives for jet engine control NASA-CR-175832	р 583	N85-26714
Alternatives for jet engine control [NASA-CR-175833]	p 583	N85-26715
SAINNE, E. An inverse boundary element	method	l for single
component airfoil design SALMOND, D. J.	p 548	A85-35591
Calculation of harmonic aerodynam and wings from the Euler equations SANBORN, J. W.		
Design and performance evaluation variable geometry turbofan combusto		two-position
SANKAR, N. L.	p 580	A85-34005
Computation of unsteady tran two-dimensional and three-dimension		
configurations SATOFUKA, N.		N85-25183
Recent progress in computational		namics N85-26626
SAVAGE, M. Fatigue life analysis of a turbopro [NASA-TM-87014]	p reduc	ction gearbox N85-27228
SAWADA, K. The role of computational fluid dynamics.		
engineering SCHEIHING, P. E.		N85-26629
Design and performance evaluati variable geometry turbofan combusti		two-position
SCHIFF, L. B.	p 580	A85-34005
Application of CFD techniques tow nonlinear aerodynamic models	vard the	validation of
[NASA-TM-86715] SCHNEIDER, G. L.	p 560	N85-26671
Minimum time turns using vectored [AD-A151693] SCHNEIDER, H.		N85-25256
Thermal test and analysis of SEM rack and application to SEM Format		B integrated
SAE PAPER 840944 SCHNERR, G.	р 566	A85-33755
Near-sonic subsonic flow around a the foot-point structure of a shock theorem SCHOEN, M. L.		flow-reverse
Probabilistic computer model turnoffs	of opti	mal runway
NASA-CR-1725491	p 594	N85-26760

SCHREINER, B.

SCHWEGLER, H. F.

SCHWEIKHARD, W. G.

approach to flight testing

Terrain following without use of forward looking

Terrain following without use of forward looking

Flight test planning from the bottom up - An alternate

p 569 N85-26659

p 569 N85-26659

p 571 A85-34262

The STOL and maneuver technology program integrated control system p 591 N85-26757 The flight control system for the Experimental Aircraft Programme (EAP) demonstrator aircraft p 591 N85-26755 SEVESTRE, C. La Recherche Aerospatiale Bimonthly Bulletin Number 1984-3, 220/May-June [ESA-TT-882] p 543 N85-26636 La Recherche Aerospatiale Bimonthly Bulletin, Number 1984-4, 221/July-August IESA-TT-884) p 543 N85-26637 SHAFFERNOCKER, W. M. Advanced smoke meter development survey and analysis INASA-CR-168287] p 604 N85-25792 SHAN, X. The split-coefficient matrix method for supersonic three dimensional flow p 550 A85-35771 SHANG, J. S. Flow over a biconic configuration with an afterbody compression flap p 603 N85-25778 SHAPIRO, A. J. Design-To-Cost (DTC) methodology to achieve affordable avionics p 578 N85-26645 SHAW. R. J. Performance and surge limits of a TF30-P-3 turbofan engine/axisymmetric mixed-compression inlet propulsion system at Mach 25 [NASA-TP-2461] p 581 N85-25261 A mixed finite difference analysis of the internal and external transonic flow fields of inlets with centerbody p 548 A85-35743 Transonic pressure distribution computations of a flexible wing p 549 A85-35756 SHEN, X. A study for calculating rotor loads using free vortex p 600 A85-35746 SHERSTNEV, A. Chronic fuel shortages in Volga civil aviation p 596 N85-25198 administration SHEVARE, G. R. Exact solution for wind tunnel interference using the nanel method p 591 A85-34734 SHIAH T N R Rotor blade flap-lag stability and response in forward p 577 N85-26698 flight in turbulent flows SHINODA, P. Rotor/body aerodynamic interactions p 544 A85-33473 SHMILOVICH, A. Grid generation for wing-tail-fuselage configurations p 547 A85-35579 SIMENZ, R. F. Application of laboratory test data to engineering design SIMMON, D. A. Planning fuel-conservative descents in an airline environmental using a small programmable calculator: Algorithm development and flight test results p 579 N85-26705 INASA-TP-23931 SIMPSON, W. E. Investigation of technology needs for avoiding helicopter pilot error related accidents NASA-CR-38951 p 563 N85-25220 SKUDRIDAKIS, J. OLGA: An open loop gust alleviation p 590 N85-26744 SMEDFJELD, J. B. ESP (External-Stores Program): A pilot computer program for determining flutter-critical external-store configurations. Volume 1: User's manual p 587 N85-26725 IAD-A1522681 ESP (External-Stores Program): A pilot computer program for determining flutter-critical external-store configurations. Volume 2: Final report on program enhancement and delivery p 587 N85-26726 ESP (External-Stores Program): A pilot computer program for determining flutter-critical external-store configurations. Volume 3, part 1: Program compilation | AD-A152270 | p 588 N85-26727

SEAFORD, C. M.

SEIDEL. D. A.

calculations

SELEGAN, D. R.

A new implicit plus minus splitting method for the solution

Experience with transonic unsteady aerodynamic

p 556 N85-25200

of the Euler equations in the transonic flow regime

SURENDER, S. SMITH, B. A. Widespread civil uses envisioned for satellite navigation p 566 A85-34217 cyctom SMITH C A Rotor/body aerodynamic interactions p 544 A85-33473 SMITH, R. N. L. Stress intensity factors for an arc crack in a rotating disc p 599 A85-34974 SNELL, I. C. Finger materials for air cushion vehicles. Volume 1: Flexible coatings for finger materials IAD-A1514381 p 601 N85-25545 SNELL, R. J. V. A method of estimating aircraft attitude from fly by wire flight control system data p 586 N85-26653 SOLR M.C. Behavior of turbulent gas jets in an axisymmetric confinement [NASA-CB-1748291 p 581 N85-25265 SOBIECZKY, H. Design of a transonic flow with compression shock p 553 A85-36344 SOKOLOV. S. Roundtable on effective use of flight simulators p 593 N85-25190 SPALART, P. R. Simulation of rotating stall by the vortex method p 544 A85-34012 SPALART, PH. Airloads on bluff bodies, with application to the rotor-induced downloads on tilt-rotor aircraft p 544 A85-33469 SPEER. T. E. Unsteady Navier-Stokes calculations in an accelerated reference frame p 602 N85-25774 (AD-A151751 L SRINIVASAN R Experiments in dilution jet mixing effects of multiple rows and non-circular orifices [NASA-TM-86996] p 582 N85-25266 SRINIVASAN, R. S. Flutter analysis of cantilevered quadrilateral plates p 600 A85-35296 ST.CLAIR, T. L. Evaluation of experimental epoxy monomers [NASA-TM-87476] p 597 N85-26996 STAHL, J. W. Cost-estimating relationships for tactical combat aircraft [AD-A151575] p 575 N85-25255 STANFORTH, C. M. Advanced smoke meter development survey and analysis [NASA-CR-168287] STANSBY P K A generalized discrete-vortex method for sharp-edged p 546 A85-35132 STARR, R. F. Study on needs for a magnetic suspension system operating with a transonic wind tunnel [NASA-CR-3900] p 593 N85-26759 STICH, P. B. Mathematical modeling of the AEDC (Arnold Engineering Development Center) propulsion wind tunnel (16T) p 593 N85-25275 STOCKTON, D. B. Evaluating syntactic constraints to speech recognition in a fighter aircraft environment [AD-A152117] p 607 N85-27119 STOUGH, H. P., III Flight investigation of stall, spin and recovery characteristics of a low-wing, single-engine, T-tail light airplane NASA-TP-24271 p 574 N85-25248 STOW, P. A compatible mixed design and analysis finite element method for the design of turbornachinery blades p 599 A85-34706 SUCHENTRUNK, R. Electroforming of complex parts and heat exchanger systems [MBB-Z-42-85-OE] p 599 A85-35256 SUKHATME, S. P. Heat transfer from rectangular plates inclined at different angles of attack and vaw to an air stream p 600 A85-35593 SUMMERS, L. G. Probabilistic computer model of optimal runway turnoffs [NASA-CR-172549] p 594 N85-26760 SURENDER, S. Effect of counterpoise on VOR antenna radiation p 566 A85-33999 patterns

The evaluation of ACS for memory constraints simulation studies to preliminary design p 589 N85-26737

SUTTON, R. D.	TRUNOV, O. K.	WALKER, D. J.
Analytical fuel property effects-small combustors	Effects of lightning on aircraft studied at	ACT flight research experience p 589 N85-26741
[NASA-CR-174738] p 582 N85-26709 SUTTON, W. A.	Sheremetyevo p 563 N85-25199	WALKER, M. J. The flight control curtage for the Euperimental Aircraft
Aviation turbine fuels from tar sands bitumen and heavy	TSESARKIN, L. Effects of lightning on aircraft studied at	The flight control system for the Experimental Aircraft Programme (EAP) demonstrator aircraft
oils. Part 1: Process analysis	Sheremetyevo p 563 N85-25199	p 591 N85-26755
[AD-A151319] p 597 N85-25539	TSVIKLIS, V. S.	WANG, J.
SWIERSTRA, S.	An experimental investigation of the aerodynamics of	An experiment research of boundary layer control
A cost-efficient control procedure for the benefit of all airspace users p 613 N85-26651	nozzle flow in a rectangular passage	technique for multi-component airfoils p 550 A85-35775
SYED, S. A.	p 547 A85-35500	WANG. Z.
Error reduction program	TUNG, C. Finite-difference computations of rotor loads	The effect of winglet on the spatial vortex of slender
[NASA-CR-174776] p 610 N85-27584	NASA-TM-86682 p 560 N85-26669	body at high angle of attack p 551 A85-35788
_	TURK, P.	WANSTALL, B. Harrier GR5, second-generation jump jet - Easier ride,
T	C-17 cleared for take-off p 572 A85-35353	greater punch p 571 A85-33870
	TYLER, M. C.	WARD, D. T.
TAIRA, B. Rotorcraft digital advanced avionics system (Rodaas)	Preliminary design of a limb restraint evaluator [AD-A151749] p 564 N85-25226	Design parameters for flow energizers
p 576 N85-26608	[AD-A151749] p 564 1465-25226	p 547 A85-35582
TAKANASHI, S.	11	WARK, C. Development of a temperature measurement system
A numerical design method for three-dimensional	U	with application to a jet in a cross flow experiment
transonic wings p 577 N85-26631		[NASA-CR-174896] p 581 N85-25262
TANAKA, K.	UNDERWOOD, D. L. Preliminary airworthiness evaluation of a National	WASSERBAUER, J. F.
Comparison of computational results of a few representative three-dimensional transonic potential flow	Aeronautics and Space Administration automated stall	Performance and surge limits of a TF30-P-3 turbofan
analysis programs p 559 N85-26628	warning system for an OV-1 aircraft	engine/axisymmetric mixed-compression inlet propulsion system at Mach 2.5
TANIOKA, T.	[AD-A152010] p 579 N85-26708	[NASA-TP-2461] p 581 N85-25261
Computational aerodynamics for aircraft wing design	USRY, J. W.	WEI, R. P.
p 576 N85-26627	Comparison of wind velocity in thunderstorms determined from measurements by a ground-based	Mechanisms of corrosion fatigue in high strength I/M
TATARINOVA, E. V. Hygienic evaluation of noise in living quarters near an	Doppler radar and an F-106B airplane	(Ingot Metallurgy) and P/M (Powder Metallurgy) aluminum
airport p 608 A85-33579	[NASA-TM-86348] p 565 N85-26687	alloys [AD-A151177] p 597 N85-25478
TAYLOR, C.	· · · · · · · · · · · · · · · · · · ·	WEINSTOCK, G. L.
A method for the prediction of Coriolis induced	V	Fiber optics applications for MIL-STD-1760
secondary flows and their influence on heat transfer in	•	[AD-A151113] p 575 N85-25251
rotating ducts p 601 A85-36672 TAYLOR, F. R.	VANDENBERG, B.	WEISS, W.
Helicopter user survey: Traffic alert and collision	Three-dimensional boundary layer research at NLR	Properties of glass and carbon fiber fabrics used in helicopter rotors
avoidance system (TCAS)	p 603 N85-25787	[MBB-UD-424-84-OE] p 541 A85-35254
[FAA-PM-85-6] p 567 N85-25236	VANDERLINDEN, L. Probabilistic computer model of optimal runway	WELGE, H. R.
TEWARI, S. N.	turnoffs	Low-speed aerodynamic test of an axisymmetric
Performance assessment of exothermic compounds for directional solidification p 596 A85-34201	[NASA-CR-172549] p 594 N85-26760	supersonic inlet with variable cowl slot
THOMASSON, R. E.	VANDERVAART, J. C.	[NASA-TM-87039] p 582 N85-26710
Automatic flight control modes for the AFTI/F-111	Static longitudinal stability and control characteristics	WELLEN, H.
mission adaptive wing aircraft p 591 N85-26756	of the Fokker F27 Friendship calculated by simple	The application of computer aided structural optimization to the design of aircraft components
TICHTINSKY, H.	handbook methods [VTH-LR-394] p 588 N85-26728	[MBB-UT-21/84-O] p 578 N85-27728
Study of the primary zone of gas turbine hearths (ONERA-RTS-22/3256-EY) p 583 N85-26719	VANGOOL, M. P. C.	WENDELBO, A. H., JR.
TIEBSTEIN, H.	How to handle failures in advanced flight control systems	Aircraft corrosion and detection methods
Transonic pressure distributions on a two-dimensional	of future transport aircraft p 591 N85-26752	p 541 A85-36143
0012 and supercritical MBB-A3 profile oscillating in heave	VARGA, G. M., JR. Jet fuel property changes and their effect on producibility	WESSELING, P.
and pitch p 554 N85-25173	and cost in the U.S., Canada, and Europe	Multigrid acceleration of an iterative method with application to transonic potential flow
TILLEY, J. N. Low-resolution target classification from a staring	[NASA-CR-174840] p 598 N85-27012	p 553 A85-36404
infrared sensor	VELICHKO, V. N.	WHITAKER, A. B.
[AD-A151690] p 612 N85-26358	An experimental investigation of the aerodynamics of	X-29A digital flight control system design
TIWARI, S. N.	nozzle flow in a rectangular passage p 547 A85-35500	p 589 N85-26736
Studies on the interference of wings and propeller slipstreams	VERMEULEN, C.	WHITE, C. D.
[NASA-CR-175753] p 557 N85-25210	A computer program for the drag prediction of subsonic,	Experiments in dilution jet mixing effects of multiple rows and non-circular orifices
TOBAK, M.	turbine powered aircraft in the en-route configuration	[NASA-TM-86996] p 582 N85-25266
Nonlinear problems in flight dynamics involving	[VTH-LR-412] p 561 N85-26681	WHITE, G.
aerodynamic bifurcations	VESS, R. J. An exploratory study of apex fence flaps on a 74 deg	A 2400 kW lightweight helicopter transmission with
[NASA-TM-86706] p 557 N85-25206 Observations, theoretical ideas and modeling of	delta wing	split-torque gear trains
turbulent flows: Past, present and future	[NASA-CR-172463] p 557 N85-25208	[ASME PAPER 84-DET-91] p 580 A85-33773
[NASA-TM-86679] p 607 N85-27167	VEZZA, M.	WHITE, R. P., JR. Preliminary design of a limb restraint evaluator
TOLES, R. D.	A method for predicting unsteady potential flow about	[AD-A151749] p 564 N85-25226
Application of AFTI/F-16 task-tailored control modes in	an aerofoil p 545 A85-34707 VICROY, D. D.	WHITMORE, S. A.
advanced multirole fighters p 589 N85-26735 TONG, B.	Planning fuel-conservative descents in an airline	Formulation and implementation of nonstationary
An iteration panel method for predicting three	environmental using a small programmable calculator:	adaptive estimation algorithm with applications to air-data
dimensional surface pressure distribution of a wing with	Algorithm development and flight test results	reconstruction
thickness in the subcritical steady transonic flow	[NASA-TP-2393] p 579 N85-26705	[NASA-TM-86727] p 577 N85-26699 WIBORG, K .
p 549 A85-35749	VIJAYASUNDARAM, G. Triangular finite element methods for the Euler	MBB cost-reduction plan for Airbus construction
A locally linearized panel method for transubsonic flow past an oscillating wing p 549 A85-35755	equations p 601 A85-36414	described p 542 N85-25616
TORENBEEK, E.	VOINOVSKII, A. S.	WILHELM, K.
A computer program for the drag prediction of subsonic,	Configuration of a shock wave interacting with a centered	Aspects of application of ACT systems for pilot workload
turbine powered aircraft in the en-route configuration	compression fan p 544 A85-34379 VOSS, R.	alleviation p 588 N85-26734
[VTH-LR-412] p 561 N85-26681 TOWLER, J. B.	Transonic pressure distributions on a two-dimensional	WILLEY, C. S. Demonstration of relaxed stability on a commercial
Low cost two gimbal inertial platform and its system	0012 and supercritical MBB-A3 profile oscillating in heave	transport p 590 N85-26745
integration p 569 N85-26661	and pitch p 554 N85-25173	WILLIAMS, R. S.
TREFNY, C. J.		Special course on V/STOL aerodynamics: An
Low-speed aerodynamic test of an axisymmetric	W	assessment of European jet lift aircraft
supersonic inlet with variable cowl slot		[AGARD-R-710-ADDENDUM] p 542 N85-25188
[NASA-TM-87039] p 582 N85-26710 TRIPPODO, R.	WAHL, G.	WINTER, J.
Experiments in superplastic forming of helicopter	Coating composition and the formation of protective	Adaptive control of an elastic rotor with a magnetic bearing p 600 A85-36321
components p 598 A85-33474	oxide layers at high temperatures p 596 A85-36234 WAHLS, R. A.	WINTER, J. S.
TROTH, D. L.	An exploratory study of apex fence flaps on a 74 deg	The evaluation of ACS for helicopters: Conceptual
		the state of the s

An exploratory study of apex fence flaps on a 74 deg delta wing | NASA-CR-172463 | p 557 N85-25208

Analytical fuel property effects--small combustors
|NASA-CR-174738| p 582 N85-26709

WOOD, R. M.

Assessment of preliminary prediction techniques for wing leading-edge vortex flows at supersonic speeds p 547 A85-35580

Fundamental aerodynamic characteristics of delta wings with leading-edge vortex flows p 547 A85-35581

WOODWARD, D. S. Investigations into the effects of scale and

compressibility on lift and drag in the RAE 5m pressurised low-speed wind tunnel p 592 A85-34999

WU. G. The effect of winglet on the spatial vortex of slender p 551 A85-35788 body at high angle of attack

WU, J. M. A method computing viscous/inviscid interaction with p 552 A85-35795

laminar separation WU, S. T.

Advanced High Pressure O2/H2 Technology p 595 N85-26862 INASA-CP-2372| WYATT, G. C. F.

The evolution of active control technology systems for p 591 N85-26758 the 1990's helicopter

X

Wall-interference calculation of wind tunnel with octagonal sections using conformal mapping method p 592 A85-35750

An experimental study of the behavior of 3D-turbulent

boundary layer in and out of the separation region at p 551 A85-35787 wing-plate junction

A mixed finite difference analysis of the internal and external transonic flow fields of inlets with centerbody p 548 A85-35743

XIONG, S.

A calculation of slender delta wing with leading-edge separation by Quasi-Vortex-Lattice method

p 550 A85-35768

Y

YAMAMOTO, Y.

Navier-Stokes solution of hypersonic blunt-nosed body flowfields p 558 N85-26624

Analysis of unsteady inviscid diffuser flow with a shock vave p 580 A85-34010 wave

The alleviation and control of the asymmetry load at p 583 A85-35797 high angle-of-attack

YOUNG, A. D. Missions and vehicle concepts for modern, propelled, lighter-than-air vehicles

[NASA-TM-87461] p 542 N85-25170 Brief review of current work in the UK on three dimensional boundary layers p 603 N85-25788 p 590 N85-26748 The aerodynamics of controls

Observation of wave diagrams for shock tube with the divergent nozzle at diaphragm section

p 592 A85-35761

Z

ZAITSEV, E. K.

YU. H.

Determination of the discrepancy vector components using nonlinear functions in solving certain boundary value elasticity problems p 600 A85-35900

ZAKHAROV, S. B.

Aerodynamic hysteresis in stationary separated flow past elongated bodies p 552 A85-35881 ZEIGLER, F. J.

Transonic small-disturbance theory for dusty gases p 546 A85-35149

The perfection and application of the flutter subcritical response analytical method p 573 A85-35748 ZENTNER, R. C.

Development and testing of forced-air cooled enclosures for high density electronic equipment

| SAE PAPER 840952 | p 566 A85-33763 ZHANG, B.

The aerodynamical calculation of the wing section with separation p 551 A85-35784 ZHANG, H.

Advances in the study of separated flows

p 550 A85-35765 The separation criteria and flow behavior for three-dimensional steady separated flow

p 551 A85-35783

ZHANG, L.

The split-coefficient matrix method for supersonic three dimensional flow p 550 A85-35771 ZHANG, N.

Finite difference computation of the flow around airfoils

in two-dimensional transonic slotted wall wind tunnel p 549 A85-35764 ZHANG X

Transonic pressure distribution computations of a flexible wing p 549 A85-35756 ZHENG. Z.

On detached shock wave of sphere moving with transonic velocities p 549 A85-35763

Calculation of the flow around thick wings with separation p 550 A85-35769 vortices ZHU. S.

Fluid-dynamic model of a downburst

1UTIAS-2711 p 609 N85-27441 ZHU. Z.

The aerodynamical calculation of the wing section with p 551 A85-35784 separation

ZHUANG, F.

Advances in the study of separated flows

p 550 A85-35765 ZHUANG, L.

An iteration panel method for predicting three dimensional surface pressure distribution of a wing with thickness in the subcritical steady transonic flow

p 549 A85-35749 A locally linearized panel method for transubsonic flow past an oscillating wing p 549 A85-35755 ZIEREP, J.

Near-sonic subsonic flow around a profile - In particular: the foot-point structure of a shock and the flow-reverse p 553 A85-36342

ZIMMERMANN, H.

The application of transonic unsteady methods for calculation of flutter airloads p 585 N85-25186 ZINEVICH A

Civil air code international flights section explained

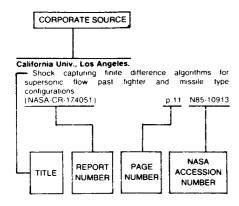
7UYEV. A.

Aviation workers plenum reviews fuel conservation

p 542 N85-25197

SEPTEMBER 1985

Typical Corporate Source Index Listing



Listings in this index are arranged alphabetically by corporate source. The title of the document is used to provide a brief description of the subject matter. The page number and the accession number are included in each entry to assist the user in locating the abstract in the abstract section. If applicable, a report number is also included as an aid in identifying the document.

Advisory Group for Aerospace Research and Development, Neuilly-Sur-Seine (France).

Transonic Unsteady Aerodynamics and its Aeroelastic Applications

[AGARD-CP-374] p 542 N85-25171 Three-Dimensional Boundary Layers

p 603 N85-25784 [AGARD-R-719] Trajectory measurements for take-off and landing tests

and other short-range applications, volume 16 [AGARD-AG-160-VOL-16] p 604 N85-25801 Cost Effective and Affordable Guidance and Control

[AGARD-CP-360] p 543 N85-26638

Low Reynolds number vehicles [AGARD-AG-288] p 560 N85-26666 Technical evaluation report on the Flight Mechanics

Symposium on Active Control Systems: Review Evaluation and Projections [AGARD-AR-220] p 588 N85-26730

Advisory Group for Aerospace Research and Development, Paris (France).

Special course on V/STOL aerodynamics: assessment of European jet lift aircraft [AGARD-R-710-ADDENDUM] p 542 N85-25188

Aerazur C.A., Issy-les-Molineaux (France).

Parachute extraction device for ultralight gliders [CH-643499-A5] p 559 N85-26663

Aerometrics, Inc., Mountain View, Calif.

Optical interferometry in fluid dynamics research

p 599 A85-35203

Aeronautical Research Inst. of Sweden, Stockholm. Description of a computer program treating transonic

steady state aeroelastic effects for a canard or tail

[FFA-TN-1983-23] p 561 N85-26674 Measurements of the symmetric aerodynamic coefficients for flat faced cylinders in the angle of attack regime 0 to 90 deg for transonic and supersonic speeds [FFA-TN-1984-04] p 561 N85-26675

Aeronautical Research Labs., Melbourne (Australia). Calibration loading of a strain-gauged diverless

helicopter weapon recovery system [AD-A151486] p 575 N85-25253

Tensile and fracture toughness properties of Mirage III LAR-003-0191 p 605 N85-25899

Aeronautical Systems Div., Wright-Patterson AFB,

Automatic Dynamic Aircraft Modeler (ADAM), volume

[AD-A151410] p 575 N85-25252 Automatic Dynamic Aircraft Modeler (ADAM) for the computer program NASTRAN p 604 N85-25875 Avionics integrity issues presented during NAECON

(National Aerospace and Electronics Convention) 1984 [AD-A151923] p 579 N85-26707 Air Force Inst. of Tech., Wright-Patterson AFB, Ohio.

Minimum time turns using vectored thrust p 575 N85-25256 IAD-A1516931

High specific power aircraft turn maneuvers: Tradeoff of time-to-turn versus change in specific energy [AD-A151701] p 575 N85-25257

Multivariable control law design for the X-29 aircraft p 576 N85-25259 LAD-A1518281

Active control of forward swept wings with divergence and flutter aeroelastic instabilities [AD-A151837] p 585 N85-25270

Multivariable control law design for the AFTI/F-16 with a failed control surface

IAD-A1519081 p.586 N85-25271 High frequency estimation of 2 dimensional cavity

IAD-A1516971 p 602 N85-25696 The effects of atmospheric turbulence on an air-to-air

optical communication link p 602 N85-25700

An exploratory investigation of sharp fin-induced shock wave/turbulent boundary layer interactions at high shock strengths

p 602 N85-25772 [AD-A151571] Investigation of potential and viscous flow effects contributing to dynamic stall

[AD-A151696] p 602 N85-25773 Unsteady Navier-Stokes calculations in an accelerated reference frame

p 602 N85-25774 IAD-A1517511 Gasdynamic evaluation of choking cascade turns p 603 N85-25776

Influence of surface roughness on compressor blades at high revnolds number in a two-dimensional cascade (AD-A151855) p 603 N85-25777

Crack closure characteristics considering center cracked and compact tension specimens [AD-A151702] p 605 N85-25907

Low-resolution target classification from a staring infrared sensor

[AD-A151690] p 612 N85-26358 Autofocus motion compensation for synthetic aperture radar and its compatibility with strapdown inertial navigation

sensors on highly maneuverable aircraft IAD-A151940] p 569 N85-26693

Generation of flight paths using heuristic search IAD-A1519491 p 569 N85-26694

Study of longitudinal landing flying qualities evaluation using pilot model theory IAD-A1521941 p 577 N85-26702

A comparison of pictorial and speech warning messages in the modern cockpit [AD-A151917] p 579 N85-26706

Flight control system reconfiguration design using quantitative feedback theory

[AD-A151771] p 587 N85-26722 A modern control design methodology with application to the CH-47 helicopter

[AD-A151946] p 587 N85-26723 The effect of load factor on aircraft handling qualities p 587 N85-26724

Design and specification of a local area network architecture for use in real-time flight simulation [AD-A152242] p 594 N85-26762

Survey of narrow band vocoder technology [AD-A151919] N85-27114 p 606 An empirical self-protection chaff model

p 607 N85-27115 LAD-A1519281 Evaluating syntactic constraints to speech recognition

a fighter aircraft environment p 607 N85-27119 [AD-A152117]

Diagnosis: Using automatic test equipment and an rtificial intelligence expert system LAD-A1519181 p 610 N85-27576

Adaptive grid generation for numerical solution of Burger's equation IAD-A1522171

Air Force Wright Aeronautical Labs., Wright-Patterson AFB. Ohio.

Flow over a biconic configuration with an afterbody compression flap

p 603 N85-25778 IAD-A1518821 The STOL and maneuver technology program integrated control system p 591 N85-26757

Akron Univ., Ohio

CORPORATE SOURCE INDEX

On thermomechanical testing in support of constitutive equation development for high temperature alloys [NASA-CR-174879] p 605 N85-25894 INASA-CR-1748791

Alabama Univ., Huntsville.

Superconducting gyroscope research INASA-CR-1714061 p 604 N85-25795

Ametek, Santa Barbara, Calif.

Aircraft skin penetrator and agent applicator. Volume

Test and evaluation [AD-A151609] p 564 N85-25225

Amtec Engineering, Inc., Bellevue, Wash.

A method for simulating 3-D aircraft flow fields with jet plume effects

p 559 N85-26664 [NASA-CB-175802]

Analytical Mechanics Associates, Inc., Mountain View,

Navigation and flight director guidance for the NASA/FAA helicopter MLS curved approach flight test program [NASA-CR-177350]

p 569 N85-26691

Analytical Methods, Inc., Bellevue, Wash.

Airloads on bluff bodies, with application to the rotor-induced downloads on tilt-rotor aircraft p 544 A85-33469

Analytical Methods, Inc., Redmond, Wash.

Unsteady analysis of rotor blade tip flow [NASA-CR-3868] p 55 p 556 N85-25202

Arizona State Univ., Tempe.

Behavior of turbulent gas jets in an axisymmetric confinement

[NASA-CR-174829] p 581 N85-25265

Army Aviation Engineering Flight Activity, Edwards US Army Aviation Engineering Flight Activity (USAAEFA)

report bibliography update 1983 - 1984 [AD-A151381] p 541 N85-25168

Preliminary airworthiness evaluation of a National Aeronautics and Space Administration automated stall warning system for an OV-1 aircraft

[AD-A152010] p 579 N85-26708

Army Command and General Staff Coll., Fort Leavenworth, Kansas

Computer assisted flight schedule optimization [AD-A151689] p 611 N85-27623

Army Research and Technology Labs., Cleveland, Predicted turbine stage performance

quasi-three-dimensional and boundary-layer analyses p 580 A85-34013

Multiaxial and thermomechanical fatigue considerations in damage tolerant design

[NASA-TM-870221 p 597 N85-26964

Army Research and Technology Labs., Moffett Field, Airloads on bluff bodies, with application to the

rotor-induced downloads on tilt-rotor aircraft p 544 A85-33469

Rotor/body aerodynamic interactions p 544 A85-33473

Effects of side-stick controllers on rotorcraft handling	Deutsche Forschungs- und Versuchsanstalt fuer Luft-	Н
qualities for terrain flight NASA-TM-86688 p 585 N85-25267	und Raumfahrt, Goettingen (West Germany). Transonic pressure distributions on a two-dimensional	None of the first terms
Finite-difference computations of rotor loads	0012 and supercritical MBB-A3 profile oscillating in heave	Honeywell, Inc., St. Louis Park, Minn. Rotorcraft digital advanced avionics system (RODAAS)
[NASA-TM-86682] p 560 N85-26669	and pitch p 554 N85-25173	functional description
Piloted simulation of one-on-one helicopter air combat	Dornier-Werke G.m.b.H., Munich (West Germany).	[NASA-CR-166611] p 568 N85-25237
at NOE flight levels [NASA-TM-86686] p 586 N85-26720	OLGA: An open loop gust alleviation p 590 N85-26744	
Ashland Petroleum Co., Ky.	Douglas Aircraft Co., Inc., Long Beach, Calif.	[
Aviation turbine fuels from tar sands bitumen and heavy	Probabilistic computer model of optimal runway	
oils. Part 1: Process analysis [AD-A151319] p 597 N85-25539	turnoffs [NASA-CR-172549] p 594 N85-26760	Illinois Univ., Urbana-Champaign.
Avions Marcel Dassault-Breguet Aviation, Saint-Cloud	[MASA-011 172040] p 304 1400-20700	Rotor blade flap-lag stability and response in forward flight in turbulent flows p 577 N85-26698
(France).	E	Institut Franco-Allemand de Recherches, St. Louis
Interactive design of specifications for airborne software set (GISELE) p 610 N85-26753	_	(France).
set (discee) p 610 (465-26753	Eidgenoessische Technische Hochschule,	Analyses of orderly structures in jets and the relationship with emitted noise
В	Grosshesselohe (West Germany).	[ISL-R-117/83] p 612 N85-27646
	Airfoil wing with flap [CH-634787-A5] p 574 N85-25243	Institute for Defense Analyses, Alexandria, Va.
Bodenseewerk Geraetetechnik G.m.b.H., Ueberlingen	European Organisation for the Safety of Air	Cost-estimating relationships for tactical combat aircraft
(West Germany).	Navigation, Brussells (Belgium).	[AD-A151575] p 575 N85-25255
Simulation: A tool for cost-effective systems design and live test reduction p 613 N85-26657	A cost-efficient control procedure for the benefit of all airspace users p 613 N85-26651	Ishikawajima-Harima Heavy Industries Co. Ltd., Tokyo
Boeing Aerospace Co., Seattle, Wash.	European Space Agency, Paris (France).	(Japan). Numerical analyses in aerodynamic design of
Automatic flight control modes for the AFTI/F-111	The ONERA establishment at Cannes in the service of	aero-engine fan p 582 N85-26618
mission adaptive wing aircraft p 591 N85-26756 Boeing Commercial Airplane Co., Seattle, Wash.	aeronautical research [ESA-TT-875] p 593 N85-25276	,
IPAD: Integrated Programs for Aerospace-vehicle	Exxon Research and Engineering Co., Linden, N.J.	J
Design	Jet fuel property changes and their effect on producibility	
NASA-CR-3890 p 610 N85-26221 British Aerospace Aircraft Group, Preston (England).	and cost in the U.S., Canada, and Europe [NASA-CR-174840] p 598 N85-27012	Joint Publications Research Service, Arlington, Va.
An update on experience on the fly by wire Jaquar	[NASA-CR-174840] p 598 N85-27012	USSR report: Transportation [JPRS-UTR-85-008] p 542 N85-25189
equipped with a full-time digital flight control system	F	Roundtable on effective use of flight simulators
p 589 N85-26740	•	p 593 N85-25190
British Aerospace Aircraft Group, Woodford (England). A semi-empirical unsteady transonic method with	Federal Aviation Administration, Washington, D.C.	Official on Soviet research in deicing techniques p 563 N85-25191
supersonic free stream p 555 N85-25179	National airspace review. Implementation plan.	USSR report: Transportation
British Aerospace Public Ltd. Co., Brough (England).	Revised [AD-A151412] p 568 N85-25238	[JPRS-UTR-84-015] p 542 N85-25192
ACT flight research experience p 589 N85-26741 British Aerospace Public Ltd. Co., Preston (England).	National Airspace System Plan: Facilities, equipment	Administration chief on air traffic control improvements
A method of estimating aircraft attitude from fly by wire	and associated development p 569 N85-26692	p 567 N85-25193 Civil air code international flights section explained
flight control system data p 586 N85-26653	Ferranti Defence Systems Ltd., Edinburgh (Scotland). Low cost two gimbal inertial platform and its system	p 563 N85-25194
	integration p 569 N85-26661	USSR report: Transportation
C	Fuji Heavy Industries Ltd., Utsunomiya (Japan).	[JPRS-UTR-84-017] p 542 N85-25196 Aviation workers plenum reviews fuel conservation
California Univ., Los Angeles.	Comparison of computational results of a few	progress p 542 N85-25197
Diffraction of a baffled dipole - Frequency dependence	representative three-dimensional transonic potential flow analysis programs p 559 N85-26628	Chronic fuel shortages in Volga civil aviation
p 611 A85-33915	analysis p. 193 and	administration p 596 N85-25198 Effects of lightning on aircraft studied at
Size distributions of elemental carbon in atmospheric aerosols	G	Sheremetyevo p 563 N85-25199
[PB85-153534] p 609 N85-25963	-	USSR report: Transportation
Calspan Field Services, Inc., Arnold AFS, Tenn.	Gates Learjet Corp., Wichita, Kans.	[JPRS-UTR-84-014] p 564 N85-25229 Designer O. K. Antonov on new AN-74 arctic transport
Mathematical modeling of the AEDC (Arnold Engineering Development Center) propulsion wind tunnel (16T)	Learjet Model 55 wing analysis with landing loads p 604 N85-25883	p 564 N85-25230
[AD-A151293] p 593 N85-25275	General Dynamics Corp., Fort Worth, Tex.	Ilyushin bureau designer on fuel conservation research
Centre d'Essais Aeronautique Toulouse (France).	Application of AFTI/F-16 task-tailored control modes in	p 564 N85-25231 West Europe report: Science and technology
Guide for the execution of reliability tests in the	advanced multirole fighters p 589 N85-26735 General Dynamics/Fort Worth, Tex.	[JPRS-WST-84-012] p 601 N85-25552
laboratory p 608 N85-27237 Centre d'Etudes et de Recherches, Toulouse (France).	Initial quality of advanced joining concepts	MBB uses new CFC form tool for titanium alloy air
Three-dimensional boundary layers and shear flows	[AD-A152241] p 606 N85-27027	intake p 601 N85-25553
activities at ONERA/CERT p 597 N85-25785	General Electric Co., Binghamton, N.Y.	MBB cost-reduction plan for Airbus construction described p 542 N85-25616
Centre National d'Etudes Spatiales, Toulouse (France). Characterization of solderless miniwrapping	The state-of-the-art and future of flight control systems p 588 N85-26732	FRG journal analyzes state, prospects of airbus
connections	General Electric Co., Cincinnati, Ohio.	programs: General analysis p 542 N85-25638
[CNES-NT-112] p 608 N85-27238	Development of a rotor wake-vortex model, volume 1	Flow around rotating and nonmoving circular cylinder near flat screen. Report 1: Aerodynamic forces in
Clemson Univ., S.C. Study of acceptance criteria for joint densities in	[NASA-CR-174849] p 560 N85-26668 Effects of surface chemistry on hot corrosion life	cylinder p 562 N85-27059
bituminous airport pavements	[NASA-CR-174915] p 582 N85-26711	Study of stresses on surface of flat barrier immersed
[FAA-PM-85-5] p 594 N85-26761	General Electric Co., Schenectady, N. Y.	in under expanded jet of rarefied gas p 562 N85-27061
College of William and Mary, Williamsburg, Va.	Advanced smoke meter development survey and analysis	Aerodynamic forces developing in channels between
Moving target, distributed, real-time simulation using Ada p 609 A85-34131	[NASA-CR-168287] p 604 N85-25792	vases in turbine drive wheels p 606 N85-27062
Committee on Public Works and Transportation (U. S.	George Washington Univ., Hampton, Va.	Hypersonic nonequilibrium gas flow past zero-aspect
House).	On the identification of a highly augmented airplane	wing p 562 N85-27063
The impact of weather on aviation safety [GPO-35-520] p 565 N85-26685	p 584 A85-35979 Groupement d'Etudes et de Promotion pour Avions	K
p 000 1100-20003	Legers, Paris (France).	11
D	Aircraft structure for application to training aircraft	Kawasaki Heavy Industries, Ltd., Akashi (Japan).
	[CH-635286-A5] p 574 N85-25244 Grumman Aerospace Corp., Bethpage, N.Y.	The role of computational fluid dynamics in aeronautica
Dassault-Breguet Aviation, St. Cloud (France).	ESP (External-Stores Program): A pilot computer	engineering p 605 N85-26629 Kfoury (Elie Philippe), Cairo (Egypt).
Calculation of unsteady transonic flow around a high swept wing p 555 N85-25184	program for determining flutter-critical external-store	Aircraft
swept wing p 555 N85-25184 Department of the Navy, Washington, D. C.	configurations. Volume 1: User's manual (AD-A152268) p 587 N85-26725	[CH-642598-A5] p 574 N85-25246
Torso restraint system	ESP (External-Stores Program): A pilot computer	Kyoto Technical Univ. (Japan). Recent progress in computational aerodynamics
[AD-D011609] p 564 N85-26684	program for determining flutter-critical external-store	p 558 N85-26626
Detroit Diesel Allison, Indianapolis, Ind. Analytical fuel property effectssmall combustors	configurations. Volume 2: Final report on program	F 20020
[NASA-CR-174738] p 582 N85-26709	enhancement and delivery [AD-A152269] p 587 N85-26726	L
Deutsche Forschungs- und Versuchsanstalt fuer Luft-	ESP (External-Stores Program): A pilot computer	_
und Raumfahrt, Brunswick (West Germany).	program for determining flutter-critical external-store	Lehigh Univ., Bethlehem, Pa.

configurations. Volume 3, part 1: Program compilation [AD-A152270] p.588 N85-26727

X-29A digital flight control system design

p 588 N85-26727

p 589 N85-26736

Lehigh Univ., Bethlehem, Pa. Mechanisms of corrosion fatigue in high strength I/M (Ingot Metallurgy) and P/M (Powder Metallurgy) aluminum alloys [AD-A151177] p 597 N85-25478

efficiency

alleviation

Wind modelling for increased aircraft operational

Aspects of application of ACT systems for pilot workload illeviation p 588 N85-26734

p 559 N85-26652

CORPORATE SOURCE		
Lockheed-California Co., Burbank.		
An aerodynamic theory based aeroacoustics	on t	ime-domain A85-35135
Demonstration of relaxed stabilit transport	y on a	commercial N85-26745
Lockheed-Georgia Co., Marietta.		
Computation of unsteady trans two-dimensional and three-dimensional	ionic fl al AGAF	ows about 3D standard
configurations	p 555	N85-25183
The structural finite element model		C-5 A N85-25885
London Univ. (England).	AN - 111	/ Ab
Brief review of current work in dimensional boundary layers		N85-25788
The aerodynamics of controls		N85-26748
M		
Marconi Avionics Ltd., Rochester (En		
Navigation: Accounting for copy		
The impact of VLSI on guidance design		N85-26654
Massachusetts Inst. of Tech., Cambri	dge.	
Droplet size distribution effects accretion		aircraft ice A85-35585
Measurement of ice accretion		
pulse-echo techniques		A85-35589
McDonnell Aircraft Co., St. Louis, Mo Fiber optics applications for MIL-S1		ı
[AD-A151113]	p 575	N85-25251
Operational and developmental ex F/A-18A digital flight control system	perien	ce with the
	p 589	
Messerschmitt-Boelkow-Blohm G.m.t (West Germany).	o.H., Bro	emen
The application of transonic un		
calculation of flutter airloads		N85-25186
The application of computer aided st to the design of aircraft components	ructurai	optimization
[MBB-UT-21/84-O]	-	N85-27728
Messerschmitt-Boelkow-Blohm G.m.t (West Germany).	э.н., на	mburg
Realisation of relaxed static stabili		
transport Utilization of an automated rivetin	p 590 n. svstei	N65-26746 m. in. aircraft
construction		
[MBB-UT-11/84-O] Messerschmitt-Boelkow-Blohm G.m.i		N85-27736
Germany).	J.M., MIU	illicii (west
Some aspects of how to design		
control systems Terrain following without use of	•	N85-26639 ard looking
sensors	p 569	N85-26659
The flight control system for the E Programme (EAP) demonstrator aircr		ental Aircraft
	p 591	N85-26755
New flow physical aspects in aeroc [MBB-FE-122/S/PUB/133]	dynamic p 562	s N85-27725
Some aspects of how to design	cost-ef	fective flight
control systems		
[MBB-LKE-32/S/PUB/143] Flight test support aircraft Advan	p 591 iced Te	N85-27729 chnologies
Testing Aircraft System (ATTAS) for	the DFV	'LR
[MBB-FE-732/S/PUB/154]		N85-27730
Advanced flight simulation for hel [MBB-UD-416/84-O]	p 594	
Investigations of the accurac		the Digita
Photogrammetry System (DPS three-dimensional compilation pro-		
imagery		
[MBB-UA-753/83-O] Messerschmitt-Boelkow-Blohm G.m.	р 609 ьн О т	N85-27734
(West Germany).		
Some flight test results with redu control systems	ındant ı p 589	
Research and development. Tec		
reports 1984	p 613	N85-2772
Michigan State Univ., East Lansing.		

INASA-CR-1748961

INASA-CR-1757371

advanced turboprop applications

Missouri Univ., Rolla.

Development of a temperature measurement system with application to a jet in a cross flow experiment p 581 N85-25262 Fundamental studies of structure borne noise for p 612 N85-26320 Mitsubishi Heavy-Industries Ltd., Nagoya (Japan). Computational aerodynamics for aircraft wing design p 576 N85-26627 Mitsubishi Heavy-Industries Ltd., Tokyo (Japan). Computational aerodynamics in designing aircraft p 576 N85-26622

Board [NASA-TM-86679] National Aeronautics and Space Administration, Hugh L. Dryden Flight Research Center, Edwards, Calif. Active control technology experience with the Space Shuttle in the landing regime National Aeronautics and Space Administration. Langley Research Center, Hampton, Va.

N Axisymmetric bluff-body drag reduction through geometrical modification National Academy of Sciences - National Research Council, Washington, D. C. Activities of the Aeronautics and Space Engineering [NASA-CR-175825] p 543 N85-26610 National Aero- and Astronautical Research Inst., Amsterdam (Netherlands). How to handle failures in advanced flight control systems of future transport aircraft p 591 N85-26752 National Aeronautical Establishment, Ottawa (Ontario). A study of transonic flutter of a two-dimensional airfoil using the U-g and p-k methods IAD-A1514631 p 585 N85-25268 National Aeronautics and Space Administration, Washington, D. C. The 1985 long-range program plan [NASA-TM-87464] INASA-TP-24271 p 612 N85-26440 National Aeronautics and Space Administration. Ames Research Center, Moffett Field, Calif. wing-leading-edge modification [NASA-TM-86309] Airloads on bluff bodies, with application to the rotor-induced downloads on tilt-rotor aircraft p 544 A85-33469 and plans Rotor/body aerodynamic interactions p 544 A85-33473 Simulation of rotating stall by the vortex method D 544 A85-34012 Experimental and numerical investigation of a shock [NASA-TM-86417] p 545 A85-35130 wave impingement on a cylinder Oblique wing ready for research aircraft p 573 A85-36149 Missions and vehicle concepts for modern, propelled, [NASA-TP-2468] lighter-than-air vehicles [NASA-TM-87461] p 542 N85-25170 Trends in computational capabilities for fluid dynamics Mach 2.7 [NASA-TM-85729] p 601 N85-25172 Numerical studies of unsteady transonic flow over p 554 N85-25174 oscillating airfoil Status and prospects of computational fluid dynamics for unsteady transonic flow [NASA-TM-86348] p 555 N85-25180 Unsteady transonic aerodynamic and aeroelastic calculations about airfoils and wings p 555 N85-25185 [NASA-TP-2393] Transonic aerodynamic and aeroelastic characteristics of a variable sweep wing [NASA-TM-86677] p 556 N85-25203 Prediction of vortex-induced loads on wind-tunnel turning [NASA-TM-86678] p 556 N85-25204 INASA-RP-11421 Approximate neutral point of a subsonic canard [NASA-TM-866941 p 557 N85-25205 [NASA-TM-87476] Nonlinear problems in flight dynamics involving erodynamic bifurcations [NASA-TM-86706] p 557 N85-25206 Predicted turbine stage Effects of side-stick controllers on rotorcraft handling qualities for terrain flight [NASA-TM-866881 p 585 N85-25267 NASA Ames Summer High School Apprenticeship esearch Program system at Mach 2.5 p 613 N85-26590 [NASA-TM-86006] [NASA-TP-2461] p 576 N85-26595 Harrier Aircraft safety improvement p 564 N85-26602 reduced numerical diffusion YAV-8R Harrier p 576 N85-26605 [NASA-TM-87003] Rotorcraft digital advanced avionics system (Rodaas) p 576 N85-26608 and non-circular orifices Finite-difference computations of rotor loads [NASA-TM-86996] [NASA-TM-86682] p 560 N85-26669 Application of CFD techniques toward the validation of nonlinear aerodynamic models [NASA-TM-87005] INASA-TM-867151 p 560 N85-26671 Formulation and implementation of nonstationary Aerodynamic detuning analysis of an unstalled adaptive estimation algorithm with applications to air-data supersonic turbofan cascade [NASA-TM-87001] reconstruction [NASA-TM-86727] p 577 N85-26699 Low-speed aerodynamic test of an axisymmetric Piloted simulation of one-on-one helicopter air combat supersonic inlet with variable cowl slot at NOE flight levels [NASA-TM-87039] [NASA-TM-86686] p 586 N85-26720 Multiaxial and thermomechanical fatigue considerations Development and flight test of a helicopter, X-band, in damage tolerant design portable precision landing system concept [NASA-TM-87022] p 586 N85-26721 [NASA-TM-86710] Fatigue life analysis of a turboprop reduction gearbox Observations, theoretical ideas and modeling of turbulent flows: Past, present and future [NASA-TM-87014] p 607 N85-27167

p 590 N85-26747

p 547 A85-35580

p 547 A85-35581

Assessment of preliminary prediction techniques for

Fundamental aerodynamic characteristics of delta wings

wing leading-edge vortex flows at supersonic speeds

with leading-edge vortex flows

p 548 A85-35587 Scale-model tests of airfoils in simulated heavy rain p 548 A85-35590 On the identification of a highly augmented airplane p 584 A85-35979 The design, development, and flight testing of a modern-control-designed autoland system p 584 A85-35981 Techniques for accommodating control effector failures on a mildly statically unstable airplane p 584 A85-35982 Experience with transonic unsteady aerodynamic p 554 N85-25176 Flight investigation of stall, spin and recovery characteristics of a low-wing, single-engine, T-tail light p 574 N85-25248 Simulator study of the stall departure characteristics of a light general aviation airplane with and without a p 574 N85-25250 NASA R and T aerospace plane vehicles: Progress p 595 N85-25368 Structures and Dynamics Division research and technology plans for FY 1985 and accomplishments for p 605 N85-25895 Exploratory wind-tunnel investigation of a wingtip-mounted vortex turbine for vortex energy p 560 N85-26667 An experimental and analytical study of the aerodynamic interference effects between two Sears-Haack bodies at p 560 N85-26673 Comparison of wind velocity in thunderstorms determined from measurements by a ground-based Doppler radar and an F-106B airplane p 565 N85-26687 Planning fuel-conservative descents in an airline environmental using a small programmable calculator: Algorithm development and flight test results p 579 N85-26705 Active control landing gear for ground loads alleviation p 590 N85-26749 NASA/aircraft industry standard specification for graphite fiber toughened thermoset resin composite p 597 N85-26923 Evaluation of experimental epoxy monomers NASA-TM-87476] p 597 N85-26996 National Aeronautics and Space Administration, Lewis Research Center, Cleveland, Ohio. performance quasi-three-dimensional and boundary-layer analyses p 580 A85-34013 Performance and surge limits of a TF30-P-3 turbofan engine/axisymmetric mixed-compression inlet propulsion p 581 N85-25261 Numerical calculation of subsonic jets in crossflow with p 581 N85-25263 Experiments in dilution jet mixing effects of multiple rows p 582 N85-25266 Transient technique for measuring heat transfer coefficients on stator airfoils in a jet engine environment p 604 N85-25794

p 595 N85-26862 [NASA-CP-2372] National Aerospace Lab., Amsterdam (Netherlands). Analysis of transonic aerodynamic characteristics for a

supercritical airfoil oscillating in heave, pitch and with p 554 N85-25175 oscillating flap Application of time-linearized methods to oscillating p 585 N85-25182 wings in transonic flow and flutter Three-dimensional boundary layer research at NLR p 603 N85-25787

p 560 N85-26670

p 582 N85-26710

p 597 N85-26964

National Aerospace Lab., Tokyo (Japan).

The development of unsteady transonic 3-D full potential code and its aeroelastic applications

p 555 N85-25187 An experimental study of aerodynamic damping characteristics of a compressor annular cascade in high speed flow and the visualization of annular cascade flow

p 602 N85-25759 [NAL-TR-838] Proceedings of the NAL Symposium on Aircraft Computational Aerodynamics

(NAL-SP-11 o 543 N85-26611 Computer software for aerodynamic design of aircraft developed within the National Aerospace Laboratory

p 558 N85-26613

Numerical example of three-dimensional flying object in shockless transonic flow p 558 N85-26623 Navier-Stokes solution of hypersonic blunt-nosed body

p 558 N85-26624 Numerical simulation of transonic flutter of a high-aspect p 586 N85-26630 ratio transport wing A numerical design method for three-dimensional

transonic wings p 577 N85-26631 Three-dimensinal wing boundary layer analysis program p 559 N85-26632 BLAY and its application

National Transportation Safety Board, Washington, D. C.

Safety recommendation(s), A-84-128 through -133 p 563 N85-25221 [REPT-3996C/41]

Safety recommendation(s), A-84-123 and -124 (REPT-3894B/93) p 563 N85-25222 Safety recommendation(s), A-84-96

[REPT-3983A/217] p 563 N85-25223 Safety recommendation(s), A-84-76 through -78

IREPT-3751E L p 564 N85-25224 Aircraft accident report: United Airlines Flight 663, Boeing 727-222, N7647U, Denver, Colorado, May 31,

p 565 N85-26686 IPB85-9104051 Naval Air Development Center, Warminster, Pa.

Improving inflight negative Gz restraint for aircrewmen p 565 N85-26688 [AD-A151909]

Naval Air Systems Command, Washington, D. C.

Design adequacy: An effectiveness factor p 606 N85-26642

Naval Air Test Center, Patuxent River, Md.

Flight testing and development of the F/A-18A digital flight control system p 590 N85-26743

Naval Postgraduate School, Monterey, Calif.

Design of apparatus for the determ aerodynamic drag coefficients of automobiles

p 558 N85-25219 Preliminary helicopter design decision making based on flight performance factors

1AD-A1514881 p 575 N85-25254

The development of a performance and mission planning rogram for the A-7E aircraft

AD-A151717 p 576 N85-25258 Development of a field repair technique for

mini-sandwich Kevlar/epoxy aircraft skin p 596 N85-25439 [AD-A151369] Graphic simulation of a machine-repairman model

[AD-A151761] p 543 N85-26633 A preliminary analysis of C-12 aircraft usage by the Navy Air Logistics System

[AD-A151921] p 543 N85-26634

Determination of quantitative relationships between selected critical helicopter design parameters

[AD-A152034] p 577 N85-26700 Pulsewidth modulated speed control of brushless dc

motors [AD-A151966] p 607 N85-27148

The NAVTAG (Naval Tactical Game) system and its modification to include the SH-60B helicopter

[AD-A152004] p 611 N85-27624

Naval Surface Weapons Center, White Oak, Md.

Mach-10 high Reynolds number development in the NSWC (Naval Surface Weapons Center) hypervelocity facility

IAD-Á151241 I p 593 N85-25274

New South Wales Univ., Kensington (Australia).

A study of the methods for evaluating the noise impact of a proposed airport on a community p 609 N85-25957

North Carolina State Univ., Raleigh.

A new implicit plus minus splitting method for the solution of the Euler equations in the transonic flow regime

p 556 N85-25200 An exploratory study of apex fence flaps on a 74 deg

delta wing |NASA-CR-172463| p 557 N85-25208 Investigation of the Vortex Tab [NASA-CR-172586] p 557 N85-25209

Northrop Corp., Los Angeles, Calif.

Application of infrared radiometers for airborne detection of clear air turbulence and low level wind shear, airborne infrared low level wind shear detection test p 609 N85-25985

Notre Dame Univ., Ind.

Alternatives for jet engine control NASA-CR-175831 | p 583 N85-26713 Alternatives for jet engine control

NASA-CR-175832] p 583 N85-26714 Alternatives for jet engine control NASA-CR-175833 | p 583 N85-26715

0

Oak Ridge National Lab., Tenn.

Generalized escape system simulation: Its purpose, recent modifications and potential LDE85-0055711 p 565 N85-26689

Office National d'Etudes et de Recherches

Aerospatiales, Leclerc (France). Calculation of unsteady transonic separated flows by

scous-inviscid interaction p 554 N85-25178 Office National d'Etudes et de Recherches Aerospatiales, Paris (France).

Improvement and extension of a numerical procedure for the three dimensional unsteady transonic flows

p 555 N85-25181 La Recherche Aerospatiale Bimonthly Bulletin Number 1984-3, 220/May-June

[ESA-TT-882] p 543 N85-26636 La Recherche Aerospatiale Bimonthly Bulletin, Number 1984-4, 221/July-August

1ESA-TT-8841 p 543 N85-26637 Synthesis study: Validation of a gust generator in the presence of a model in a wind tunnel

ONERA-RT-16/5108-RY-051| p 561 N85-26678 Preliminary wind tunnel study of the influence of a jet on the unsteady aerodynamics of a turbojet engine [ONERA-RT-12/5115-RY-230-R-]

Lightning strikes on aircraft. The TRIP 82 experiment and 3-dimensional electromagnetic interferometry p 565 N85-26690 ONERA-RF-88/7154-PY

Study of the primary zone of gas turbine hearths [ONERA-RTS-22/3256-EY] p 583 N85-26719 Wing buffeting active control testing on a transport aircraft configuration in a large sonic tunnel

p 590 N85-26750

Old Dominion Univ., Norfolk, Va.
Studies on the interference of wings and propeller slipstreams (NASA-CR-175753)

p 557 N85-25210 Operations Research, Inc., Rockville, Md.

Investigation of technology needs for avoiding helicopter pilot error related accidents NASA-CR-3895] p 563 N85-25220

Pacific Northwest Lab., Richland, Wash

Radioluminescent lighting for rural Alaskan runway lighting and marking

IDE85-0070221 p 594 N85-26764 Acceptability testing of radioluminescent lights for VFR-night air taxi operations I DE85-0073031 p 594 N85-26765

Pennsylvania State Univ., University Park.

An experimental study of the noise generated by vaporous cavitation in turbulent shear flows produced by confined orifice plates p 611 N85-26316

Pratt and Whitney Aircraft, East Hartford, Conn.

Error reduction program [NASA-CR-174776] p 610 N85-27584

Princeton Univ., N. J. Wind tunnel wall interference [AD-A1512121 p 593 N85-25273

Purdue Univ., Lafayette, Ind. Influence of fuel properties on gas turbine combustion

IAD-A1514641 p 596 N85-25448

RAND Corp., Santa Monica, Calif.

Managing recoverable aircraft components in the PPB (Planning, Programming and Budgeting) and related processes. Technical volume AD-A1520141 p 542 N85-25169

Rensselaer Polytechnic Inst., Troy, N. Y.

Investigation to optimize the passive shock wave/boundary layer control for supercritical airfoil drag reduction

[NASA-CR-175788] n 559 NR5-26665

Royal Aircraft Establishment, Farnborough (England).

Calculation of harmonic aerodynamic forces of aerofoils and wings from the Euler equations p 554 N85-25177 The evaluation of ACS for helicopters: Conceptual simulation studies to preliminary design

p 589 N85-26737

Royal Signals and Radar Establishment, Malvern (England).

Calculation and display of stack departure times for aircraft inbound to Heathrow Airport IAD-A151991 I p 568 N85-25241

Rutgers - The State Univ., New Brunswick, N. J.

Theoretical investigation of three-dimensional shock wave turbulent boundary layer interactions. Part 3
[AD-A152251] p 607 N85-27177

Sandia Labs., Albuquerque, N. Mex.

A user's manual for AMEER flight path trajectory simulation code p 576 N85-25260 IDE85-006580 I

NASTRAN-based software for the structural dynamic analysis of vertical and horizontal axis wind turbines p 605 N85-25911

Sikorsky Aircraft, Stratford, Conn.

Design, fabrication and test of composite curved frames for helicopter fuselage structure

[NASA-CR-172438] p 574 N85-25247

Singer Co., Wayne, N. J

Design-To-Cost (DTC) methodology to achieve fordable avionics p 578 N85-26645 affordable avionics

Smiths Industries Ltd., London (England).

ACT applied to helicopter flight control

p 589 N85-26738

Societe Crouzet, Valence (France).

The use of a self-compensated magnetometer in an economical navigation system for the helicopter p 568 N85-26650

Societe d'Applications Generales d'Electricite et de

Mecanique, Paris (France). Combinatorial performance/cost analysis of an

autonomous navigation system for aircraft

p 568 N85-26640

Stanford Univ., Calif.

Analysis of selected problems involving vortical flows [NASA-CR-177347] p 557 N85-25212 p 557 N85-25212

On the structure of the turbulent vortex

p 557 N85-25213 Interaction of a turbulent vortex with a lifting surface p 557 N85-25214

Flow past a flat plat with a vortex/sink combination [JIAA-TR-58] p 558 N85-25215

Unsteady gas dynamics problems related to flight (AD-A151187)

p 558 N85-25218 Sverdrup Technology, Inc., Arnold Air Force Station,

Tenn. Study on needs for a magnetic suspension system

operating with a transonic wind tunnel [NASA-CR-3900] p 593 N85-26759

Systems Control Technology, Inc., West Palm Beach, Helicopter user survey: Traffic alert and collision

avoidance system (TCAS) FAA-PM-85-61 p 567 N85-25236

Systems Research Labs., Inc., Dayton, Ohio. Preliminary design of a limb restraint evaluator

[AD-A151749] p 564 N85-25226

Systems Technology, Inc., Hawthorne, Calif.

A perspective on superaugmented flight control advantages and problems p 588 N85-26733

Technical Research Centre of Finland, Espoo.

Dynamic and aeroelastic action of guy cables
[VTT-18] p 608 N p 608 N85-27276

Technische Geraete und Entwicklungsgesellschaft m.b.H., Klagenfurt (Austria).

Flying objects [CH-634516-A5]

Technische Hogeschool, Delft (Netherlands). Conical stagnation points in the flow around an external

p 573 N85-25242

[VTH-LR-396] n 561 N85-26680 A computer program for the drag prediction of subsonic, turbine powered aircraft in the en-route configuration (VTH-LR-412) p 561 N85-26681

A curved test section for research on transonic shock wave-boundary layer interaction

Numerical solution of transonic normal shock wave-boundary layer interaction using the Bohning-Zierop

VTH-LR-4161 p 562 N85-26683 Protective coatings for aircraft structures: A review [VTH-LR-413] p 577 N85-26704

Static longitudinal stability and control characteristics of the Fokker F27 Friendship calculated by simple handbook methods

(VTH-LR-394) p 588 N85-26728 Application of linear optimal control theory to the design of the elevator control system of the DHC-2 Beaver experimental aircraft

[VTH-LR-411] p 588 N85-26729 Investigation of the influence of some paint systems and water displacing corrosion inhibitors on anodic undermining corrosion of aluminum 2024 clad alloy

[VTH-LR-443] p 598 N85-27009 Prediction of free-field noise levels from aircraft flyover measurements

p 612 N85-27647 [VTH-LR-427]

Technische Univ., Brunswick (West Germany).

The use of pressure sensing taps on the aircraft wing as sensor for flight control systems p 606 N85-26660 Texas A&M Univ., College Station.

Design parameters for flow energizers

p 547 A85-35582 Textron Bell Aerospace Co., Buffalo, N. Y.

Finger materials for air cushion vehicles. Volume 1: Flexible coatings for finger materials [AD-A151438] p 601 N85-25545

Tokyo Univ. (Japan).

Some numerical analyses of flows with separation

p 605 N85-26616

Toronto Univ., Downsview (Ontario).

Fluid-dynamic model of a downburst p 609 N85-27441

Turbomeca S. A. - Brevets Szydlowski, Bordes (France).

Nondestructive tests of ceramic components for aircraft turbines p 583 N85-26718

United Technologies Corp., East Hartford, Conn.

Helicopter rotor

ICH-637890-A51 p 574 N85-25245

Vigyan Research Associates, Inc., Hampton, Va.

An investigation of the tabbed vortex flap
p 547 A85-35583
Virginia Polytechnic Inst. and State Univ., Blacksburg.

Energy-modelled climb and climb-dash - The Kaiser echnique p 572 A85-35350 technique

Experimental and analytical investigation of fan flow interaction with downstream struts [NASA-CR-175756]

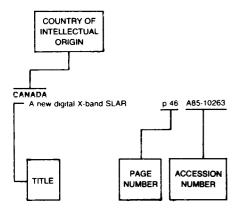
p 556 N85-25201 An analytical investigation of dynamic coupling in p 607 N85-27218 nonlinear, geared rotor systems Development and application of optimum sensitivity

analysis of structures INASA-CR-1758571 p 608 N85-27257

Westland Helicopters Ltd., Yeovil (England).

The evolution of active control technology systems for the 1990's helicopter p 591 N85-26758

Typical Foreign Technology Index Listing



Listings in this index are arranged alphabetically by country of intellectual origin. The title of the document is used to provide a brief description of the subject matter. The page number and the accession number are included in each entry to assist the user in locating the citation in the abstract section.

AUSTRALIA

Calibration loading of a strain-gauged diverless helicopter weapon recovery system p 575 N85-25253 [AD-A151486]

Tensile and fracture toughness properties of Mirage III spars

p 605 N85-25899 IAR-003-0191 A study of the methods for evaluating the noise impact of a proposed airport on a community

p 609 N85-25957

AUSTRIA

Flying objects [CH-634516-A5]

p 573 N85-25242

В

BELGIUM

A cost-efficient control procedure for the benefit of all airspace users p 613 N85-26651

C

Load sharing in a planetary gear stage in the presence of gear errors and misalignment

[ASME PAPER 84-DET-54] p 580 A85-33768 Radar signal processing p 599 A85-34443

Mean velocity and static pressure distributions in a three-dimensional turbulent free jet p 546 A85-35155

A study of transonic flutter of a two-dimensional airfoi using the U-g and p-k methods

p 585 N85-25268 [AD-A151463] Fluid-dynamic model of a downburst

IUTIAS-271] p 609 N85-27441

CHINA, PEOPLE'S REPUBLIC OF

A fast algorithm of the finite difference method for computation of the transonic flow past an arbitrary airfoil with the conservative full-potential equation

p 548 A85-35742

A mixed finite difference analysis of the internal and external transonic flow fields of inlets with centerbody p 548 A85-35743

A study for calculating rotor loads using free vortex p 600 A85-35746 concept

Experimental investigation of heat transfer to bluff cylinders and cones in hypersonic rarefied gas flow

p 548 A85-35747 The perfection and application of the flutter subcritical p 573 A85-35748 response analytical method

iteration panel method for predicting three dimensional surface pressure distribution of a wing with thickness in the subcritical steady transonic flow

A85-35749 p 549 Wall-interference calculation of wind tunnel with octagonal sections using conformal mapping method

p 592 A85-35750 A method for the estimation of jet interferences

p 549 A85-35751 A cryogenic high-Reynolds number transonic wind tunnel with pre-cooled and restricted flow p 592 A85-35752 A locally linearized panel method for transubsonic flow past an oscillating wing p 549 A85-35755

Transonic pressure distribution computations of a p 549 A85-35756 flexible wing On relaxation of transonic flows around zero-lift airfoil

and convergence of self-correcting wind tunnels p 549

Observation of wave diagrams for shock tube with the divergent nozzle at diaphragm section

p 592 A85-35761 A calculation method of ground effects for the aircraft p 549 A85-35762

On detached shock wave of sphere moving with p 549 A85-35763 transonic velocities

Finite difference computation of the flow around airfoils in two-dimensional transonic slotted wall wind tunnel

p 549 A85-35764 Advances in the study of separated flows p 550 A85-35765

Some problems in discrete vortex numerical modelling on vortex motion behind a circular cylinder

p 550 A85-35766 Nonlinear waves theories in vortex flow A85-35767

p 550 A calculation of slender delta wing with leading-edge separation by Quasi-Vortex-Lattice method

p 550 A85-35768 Calculation of the flow around thick wings with separation vortices p 550 A85-35769

The split-coefficient matrix method for supersonic three p 550 A85-35771 dimensional flow

An experimental investigation of flap turbulent heat transfer and pressure characteristics in hypersonic flow p 550 A85-35773

LDA measurements for leading edge vortex core of a p 550 A85-35774 strake-wing An experiment research of boundary layer control

technique for multi-component airfoils

p 550 A85-35775 Numerical calculation of separation flow over severely indented blunt body p 551 A85-35777 An implicit technique for computation of base flowfield

p 551 A85-35778 Wall lift interference corrections in ground effect p 592 A85-35781 testing

numerical study of the separation flow by Navier-Stokes equation past a circular cylinder and p 551 separation criteria and flow behavior for

three-dimensional steady separated flow p 551 The aerodynamical calculation of the wing section with

p 551 A85-35784 separation An experimental study of the behavior of 3D-turbulent boundary layer in and out of the separation region at wing-plate junction p 551 A85-35787

The study on the wing leading edge vortex breakdown p 551 A85-35791

Numerical analysis of a 3-D separated flow

p 552 A85-35792 Numerical computation of extended Kalman filter and its application to aerodynamic parameter identification of reentry satellite p 610 A85-35796

The alleviation and control of the asymmetry load at p 583 A85-35797 high angle-of-attack

CZECHOSLOVAKIA

FOREIGN TECHNOLOGY INDEX

Finite element solution of non-viscous flows in cascades p 552 A85-36335 of blades

FINLAND

Dynamic and aeroelastic action of guy cables [VTT-18] p 608 N p 608 N85-27276

FRANCE

Design and testing of axisymmetric ion-molecule reaction studies between 20 K and 160 K

A85-33537 p 596 The history and evolution of aeronautical meteorology

p 608 A85-35957 Triangular finite element methods for the Euler p 601 A85-36414 equations

Numerical methods for the time dependent compressible Navier-Stokes equations p 553 A85-36415

Flight systems of future commercial aircraft A85-36426 p 567

p 567 A85-36429 Errare humanum est MLS exists - We have tested it p 567 A85-36430 Missions and vehicle concepts for modern, propelled,

lighter-than-air vehicles p 542 N85-25170 [NASA-TM-87461]

Transonic Unsteady Aerodynamics and its Aeroelastic Applications

p 542 N85-25171 [AGARD-CP-374] Calculation of unsteady transonic separated flows by

viscous-inviscid interaction p 554 N85-25178 Improvement and extension of a numerical procedure

for the three dimensional unsteady transonic flows p 555 N85-25181

Calculation of unsteady transonic flow around a high swept wing p 555 N85-25184 Special course on V/STOL aerodynamics:

assessment of European jet lift aircraft [AGARD-R-710-ADDENDUM] p 542 N85-25188 Aircraft structure for application to training aircraft

[CH-635286-A5] p 574 N85-25244 The ONERA establishment at Cannes in the service of

aeronautical research 1ESA-TT-8751 p 593 N85-25276

Three-Dimensional Boundary Layers p 603 N85-25784 [AGARD-R-719]

Three-dimensional boundary layers and shear flows p 597 N85-25785 activities at ONERA/CERT

Trajectory measurements for take-off and landing tests and other short-range applications, volume 16 p 604 N85-25801 [AGARD-AG-160-VOL-16]

La Recherche Aerospatiale Bimonthly Bulletin Number 1984-3, 220/May-June [FSA-TT-882] n 543 N85-26636

La Recherche Aerospatiale Bimonthly Bulletin, Number 1984-4, 221/July-August

p 543 N85-26637 [ESA-TT-884] Cost Effective and Affordable Guidance and Control

(AGARD-CP-360) p 543 N85-26638

Combinatorial performance/cost analysis of an autonomous navigation system for aircraft

p 568 N85-26640 The use of a self-compensated magnetometer in an

economical navigation system for the helicopter p 568 N85-26650

Parachute extraction device for ultralight gliders [CH-643499-A5] p 559 N85-26663

Low Reynolds number vehicles | AGARD-AG-288 | p 560 N85-26666 GERMANY, FEDERAL REPUBLIC OF Synthesis study: Validation of a gust generator in the presence of a model in a wind tunnel ONERA-RT-16/5108-RY-051 p 561 N85-26678 Preliminary wind tunnel study of the influence of a jet on the unsteady aerodynamics of a turbolet engine |ONERA-RT-12/5115-RY-230-R-| p 561 Lightning strikes on aircraft. The TRIP 82 experiment and 3-dimensional electromagnetic interferometry IONERA-RF-88/7154-PY | p 565 N85-26690 Nondestructive tests of ceramic components for aircraft p 583 N85-26718 turbines Study of the primary zone of gas turbine hearths IONERA-RTS-22/3256-EYI p 583 N85-26719 Technical evaluation report on the Flight Mechanics Symposium on Active Control Systems: Evaluation and Projections [AGARD-AR-220] p 588 N85-26730 Wing buffeting active control testing on a transport aircraft configuration in a large sonic tunnel p 590 N85-26750 Interactive design of specifications for airborne software set (GISELE) p 610 N85-26753 Guide for the execution of reliability tests in the p 608 N85-27237 laboratory Characterization of solderless miniwrapping connections p 608 N85-27238 [CNES-NT-112] Analyses of orderly structures in jets and the relationship with emitted noise p 612 N85-27646 HSL-R-117/831 G **GERMANY, FEDERAL REPUBLIC OF** Procedure for the calculation of the characteristics of axial, respectively radial, one or multistage thermal flow machines, taking into consideration also the effect of p 598 A85-33402 adjustable quide devices System-theoretical solution of the failure diagnosis problem using the example of a flight engine p 580 A85-33404 Commission stacker - Incorporation in a total logistic IMBB-UT-36-84-OF1 p 541 A85-35073 Aspects of a see-saw tail rotor balancing p 572 A85-35251 [MBB-UD-423-84-OE] BK 117 for dual pilot IFR operation [MBB-UD-422-84-OE] p 572 A85-35253 Properties of glass and carbon fiber fabrics used in helicopter rotors IMBB-UD-424-84-OE1 p 541 A85-35254 Electroforming of complex parts and heat exchanger systems MBB-Z-42-85-OE1 p 599 A85-35256 Determination of forward edge eddies in delta wings p 547 A85-35260 Coating composition and the formation of protective oxide layers at high temperatures p 596 A85-36234 Separated flows p 600 A85-36302 Adaptive control of an elastic rotor with a magnetic p 600 A85-36321 bearing Viscous influence in axisymmetric laminar supersonic p 552 flow over blunt bodies A85-36339 Theoretical determination of pressure coefficient Cp on double wedged delta wing and its agreement with p 552 A85-36340 experimental results Validity of solution of three-dimensional linearised boundary value problem for axial disturbance velocity u. in transonic-supersonic flow p 553 A85-36341 Near-sonic subsonic flow around a profile - In particular: the foot-point structure of a shock and the flow-reverse p 553 A85-36342 Design of a transonic flow with compression shock p 553 A85-36344 Transonic pressure distributions on a two-dimensional 0012 and supercritical MBB-A3 profile oscillating in heave p 554 N85-25173 The application of transonic unsteady methods for calculation of flutter airloads p 585 N85-25186 Airfoil wing with flap [CH-634787-A5] p 574 N85-25243 West Europe report: Science and technology IPRS-WST-84-012| p 601 N85-25552 [JPRS-WST-84-012] MBB uses new CFC form tool for titanium alloy air intake

p 601 N85-25553 MBB cost-reduction plan for Airbus construction p 542 N85-25616 FRG journal analyzes state, prospects of airbus N85-25638 p 542 Some aspects of how to design cost-effective flight p 586 N85-26639 Wind modelling for increased aircraft operational p 559 N85-26652 Simulation: A tool for cost-effective systems design and

Terrain following without use of forward looking sensors p 569 N85-26659 The use of pressure sensing taps on the aircraft wing as sensor for flight control systems p 606 N85-26660 Aspects of application of ACT systems for pilot workload p 588 N85-26734 alleviation Some flight test results with redundant digital flight control systems p 589 N85-26739 OLGA: An open loop gust alleviation p 590 N85-26744 Realisation of relaxed static stability on a commercial p 590 N85-26746 transport Active control technology experience with the Space p 590 N85-26747 Shuttle in the landing regime The flight control system for the Experimental Aircraft Programme (EAP) demonstrator aircraft p 591 N85-26755 Research and development. Technical and scientific p 613 N85-27724 reports 1984 New flow physical aspects in aerodynamics IMBB-FE-122/S/PUB/133] p 562 N85-27725 The application of computer aided structural optimization to the design of aircraft components p 578 N85-27728 IMBB-UT-21/84-O1

Some aspects of how to design cost-effective flight control systems p 591 N85-27729 [MBB-LKE-32/S/PUB/143] Flight test support aircraft Advanced Technologies Testing Aircraft System (ATTAS) for the DFVLR

p 578 N85-27730 [MBB-FE-732/S/PUB/154] Advanced flight simulation for helicopter development [MBB-UD-416/84-O] p 594 N85-27731 Investigations of the accuracy of the Digital Photogrammetry System (DPS), rigorous three-dimensional compilation process for pushbroom

[MBB-UA-753/83-O] p 609 N85-27734 Utilization of an automated riveting system in aircraft construction

[MBB-UT-11/84-O] p 578 N85-27736

ı

INDIA

Effect of counterpoise on VOR antenna radiation patterns p 566 A85-33999 Performance assessment of exothermic compounds for directional solidification p 596 A85-34201 Exact solution for wind tunnel interference using the panel method p 591 A85-34734 Flutter analysis of cantilevered quadrilateral plates

p 600 A85-35296 Heat transfer from rectangular plates inclined at different angles of attack and yaw to an air stream

p 600 A85-35593

ISRAEL

A general model of helicopter blade dynamics

p 570 A85-33471 Calculation of nonlinear subsonic characteristics of wings with thickness and camber at high incidence

p 545 A85-35126

Experiments in superplastic forming of helicopter p 598 A85-33474 components Computation of steady supersonic flows by a p 545 A85-34735 flux-difference/splitting method

Identification of power analysis models for ETS-III p 595 A85-34426 operation Effects of measurement errors in estimating the probability of vertical overlap p 567 A85-36510

The development of unsteady transonic 3-D full potential code and its aeroelastic applications

p 555 N85-25187

An experimental study of aerodynamic damping characteristics of a compressor annular cascade in high speed flow and the visualization of annular cascade flow p 602 N85-25759 INAL-TR-8381

Proceedings of the NAL Symposium on Aircraft Computational Aerodynamics

p 543 N85-26611 Computer software for aerodynamic design of aircraft developed within the National Aerospace Laboratory

p 558 N85-26613 Some numerical analyses of flows with separation

p 605 N85-26616 Numerical analyses in aerodynamic design of

p 582 N85-26618 aero-engine fan Computational aerodynamics in de signing aircraft p 576 N85-26622

Numerical example of three-dimensional flying object p 558 N85-26623 in shockless transonic flow Navier-Stokes solution of hypersonic blunt-nosed body

p 558 N85-26624 Recent progress in computational aerodynamics

p 558 N85-26626

Computational aerodynamics for aircraft wing design p 576 N85-26627

Comparison of computational results of a few representative three-dimensional transonic potential flow analysis programs p 559 N85-26628

The role of computational fluid dynamics in aeronautical enaineering p 605 N85-26629 Numerical simulation of transonic flutter of a high-aspect

ratio transport wing p 586 N85-26630 A numerical design method for three-dimensional transonic wings p 577 N85-26631

Three-dimensinal wing boundary layer analysis program p 559 N85-26632 BLAY and its application

N

NETHERLANDS

Navigation and sensor orientation systems in aerial photography p 566 A85-36284

Analysis of transonic aerodynamic characteristics for a supercritical airfoil oscillating in heave, pitch and with p 554 N85-25175 oscillating flap

Application of time-linearized methods to oscillating wings in transonic flow and flutter p 585 N85-25182

Three-dimensional boundary layer research at NLR p 603 N85-25787

Conical stagnation points in the flow around an external

[VTH-LR-396] p 561 N85-26680

A computer program for the drag prediction of subsonic, turbine powered aircraft in the en-route configuration [VTH-LR-412] p 561 N85-26681

A curved test section for research on transonic shock wave-boundary layer interaction [VTH-LR-414] p 561 N85-26682

Numerical solution of transonic normal shock wave-boundary layer interaction using the Bohning-Zierop

model (VTH-LR-416) p 562 N85-26683

Protective coatings for aircraft structures: A review [VTH-LR-413] p 577 N85-26704

Static longitudinal stability and control characteristics of the Fokker F27 Friendship calculated by simple handbook methods

[VTH-LR-394] p 588 N85-26728 Application of linear optimal control theory to the design

of the elevator control system of the DHC-2 Beaver experimental aircraft [VTH-LR-411] p 588 N85-26729

How to handle failures in advanced flight control systems of future transport aircraft p 591 N85-26752 Investigation of the influence of some paint systems and water displacing corrosion inhibitors on anodic undermining corrosion of aluminum 2024 clad alloy

[VTH-LR-443] p 598 N85-27009 Prediction of free-field noise levels from aircraft flyover neasurements [VTH-LR-427] p 612 N85-27647

P

POLAND

Multigrid acceleration of an iterative method with application to transonic potential flow

p.553 A85-36404 A simplified analysis of aircraft steady spin

p 584 A85-36483 Equilibrium conditions for aircraft steady spin

p 584 A85-36484

An approach to adaptive autopilot synthesis, with stabilization of a single-rotor helicopter used as an p 584 A85-36573

S

SWEDEN

An inverse boundary element method for single p 548 A85-35591 component airfoil design Large CYBER 205 model of the Euler equations for vortex-stretched turbulent flow around delta wings p 553 A85-36675

Description of a computer program treating transonic steady state aeroelastic effects for a canard or tail airolane

described

control systems

live test reduction

programs: General analysis

FOREIGN TECHNOLOGY INDEX Measurements of the symmetric aerodynamic coefficients for flat faced cylinders in the angle of attack regime 0 to 90 deg for transonic and supersonic speeds | FFA-TN-1984-04 | p 561 N85-26675 SWITZERI AND Systems for the Airbus A320 - Innovation in all p 571 A85-33869 directions Harrier GR5, second-generation jump jet - Easier ride, p 571 A85-33870 greater punch Japanese aerospace advances with XT-4 military p 571 A85-33871 trainer LHX - Not just another helicopter p 572 A85-35351 X-Wing Harrier speed and helicopter hovering p 572 A85-35352 p 572 C-17 cleared for take-off A85-35353 Porsche's new light-aircraft engine p 581 A85-35354 T TAIWAN The effect of winglet on the spatial vortex of slender p 551 A85-35788 body at high angle of attack USSR Aviation of the present and future p 541 A85-33396 Hygienic evaluation of noise in living quarters near an airport irport p 608 A85-33579 A numerical calculation of nonequilibrium flow past a wing in the approximation of a thin shock layer p 544 A85-33593 Nonlinear conical flow p 544 A85-34273 Configuration of a shock wave interacting with a centered D 544 A85-34379 compression fan An experimental investigation of the aerodynamics of nozzle flow in a rectangular passage p 547 A85-35500 International air transport - Economic aspects p 612 A85-35817 Aircraft flight stability testing: Dynamic loading p 573 A85-35818 The selection of the desired transfer coefficients for p 610 A85-35853 analog computers The effect of the force structure on motion stability p 611 A85-35870 Aerodynamic hysteresis in stationary separated flow past p 552 A85-35881 elongated bodies Determination of the discrepancy vector components using nonlinear functions in solving certain boundary value elasticity problems p 600 A85-35900 A method for controlling the motion of a flight vehicle relative to its center of mass p 585 A85-36581 USSR report: Transportation [JPRS-UTR-85-008] p 542 N85-25189 Roundtable on effective use of flight simulators

p 593 N85-25190 Official on Soviet research in deicing techniques p 563 N85-25191

USSR report: Transportation [JPRS-UTR-84-015] p 542 N85-25192 Administration chief on air traffic control improvements p 567 N85-25193 Civil air code international flights section explained

p 563 N85-25194 USSR report: Transportation IJPRS-UTR-84-0171

p 542 N85-25196

Aviation workers plenum reviews fuel conservation progress p 542 N85-25197 Chronic fuel shortages in Volga civil aviation administration p 596 N85-25198 Effects of lightning on aircraft studied at Sheremetvevo p 563 N85-25199 USSR report: Transportation [JPRS-UTR-84-014] p 564 N85-25229 Designer O. K. Antonov on new AN-74 arctic transport p 564 N85-25230 Ilyushin bureau designer on fuel conservation research p 564 N85-25231

Flow around rotating and nonmoving circular cylinder near flat screen. Report 1: Aerodynamic forces in p 562 N85-27059

Study of stresses on surface of flat barrier immersed in under expanded jet of rarefied gas

p 562 N85-27061 Aerodynamic forces developing in channels between vases in turbine drive wheels p 606 N85-27062 Hypersonic nonequilibrium gas flow past zero-aspect p 562 N85-27063 wing

UNITED ARAB REPUBLIC

Aircraft

[CH-642598-A5] p 574 N85-25246

UNITED KINGDOM Unstable Jaguar proves active controls for EFA p 583 A85-33426 A description of Helix and Felix, standard fatigue loading sequences for helicopters, and of related fatigue tests used to assess them p 570 A85-33470 A85-33848 Boeing's grown-up baby p 570 p 580 Soviet aero engines A85-33849 C-17 will fill long-haul airlift gap p 570 A85-33850 Waveriders p 595 A85-34193 p 562 Mooring airships A85-34259 Manufacture and operating cost appraisals for modern p 571 A85-34260 The acquisition and operating cost of an advertising airship p 562 A85-34261 Test flying the 146 p 571 A85-34581 p 578 A85-34585 Flight instrumentation A compatible mixed design and analysis finite element method for the design of turbomachinery blades p 599 A85-34706 A method for predicting unsteady potential flow about an aerotoil p 545 A85-34707 The effect of aerodynamic lift on near circular satellite p 595 A85-34859 Stress intensity factors for an arc crack in a rotating disc p 599 A85-34974 The effect of freestream turbulence on pressure fluctuations in transonic flow p 545 A85-34998 Investigations into the effects of scale and compressibility on lift and drag in the RAE 5m pressurised low-speed wind tunnel p 592 A85-34999 On the effect of wing taper and sweep direction on leading edge transition p 545 A85-35000 Comparison of inviscid and viscous computations with an interferometrically measured transonic flow

p 545 A85-35129 A generalized discrete-vortex method for sharp-edged p 546 A85-35132 Accelerated convergence of Jameson's finite-volume Euler scheme using van der Houwen integrators

p 610 A85-35175 Computation of forced laminar convection in rotating

p 600 A85-35592 Random air traffic generation for computer models

p 567 A85-36509 A method for the prediction of Coriolis induced secondary flows and their influence on heat transfer in rotating ducts p 601 A85-36672

Calculation of harmonic aerodynamic forces of aerofoils and wings from the Euler equations p 554 N85-25177

A semi-empirical unsteady transonic method with supersonic free stream p 555 N85-25179 Calculation and display of stack departure times for aircraft inbound to Heathrow Airport

[AD-A151991] p 568 N85-25241 Brief review of current work in the UK on three dimensional boundary layers
Navigation: Accounting for copy p 603 N85-25788 p 568 N85-26641 A method of estimating aircraft attitude from fly by wire flight control system data p 586 N85-26653 The impact of VLSI on guidance and control system

p 595 N85-26654 Low cost two gimbal inertial platform and its system p 569 N85-26661 integration

The evaluation of ACS for helicopters: Conceptual simulation studies to preliminary design

p 589 N85-26737 ACT applied to helicopter flight control

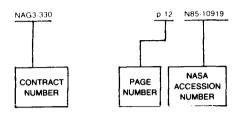
p 589 N85-26738 An update on experience on the fly by wire Jaguar

equipped with a full-time digital flight control system p 589 N85-26740 N85-26741 ACT flight research experience p 589

p 590 The aerodynamics of controls N85-26748 The evolution of active control technology systems for the 1990's helicopter p 591 N85-26758

CONTRACT

Typical Contract Number Index Listing

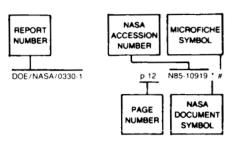


Listings in this index are arranged alphanumerically by contract number. Under each contract number, the accession numbers denoting documents that have been produced as a result of research done under that contract are arranged in ascending order with the AIAA accession numbers appearing first. The accession number denotes the number by which the citation is identified in the abstract section. Preceding the accession number is the page number on which the citation may be found.

AF PROJ. AFSD	p 575	N85-25252
AF PROJ. D216	p 593	N85-25275
AF-AFOSR-0040-82	p 607	N85-2/177
AF-AFOSR-0061-79	p 558	N85-25218
AF-AFOSR-0158-82	p 593	N85-25273
	p 545	A85-35126
AF-AFOSR-80-0064	p 580	A85-34010
DA PROJ. EN1-Y	p 579	N85-26708
DA-ERO-78-G-119	p 545	A85-35126
DAAG29-80-C-0041	p 546	A85-35149
DE-AC04-76DP-00789	p 576	N85-25260
DE-AC05-84CR-21400	p 565	N85-26689
DE-AC06-76RL-01830	p 594	N85-26764
DE-A000-7011E-01000	p 594	N85-26765
DFG-SFB-25	p 547	A85-35260
DRET-80-321	p 553	A85-36415
DRET-80/078	p 612	N85-27646
DRET-83-1080	p 583	N85-26718
DRET-83-34-134	p 583	N85-26719
DRET-83/34.123	p 565	N85-26690
DTFA-01-81-C-10057	p 594	N85-26761
DTFA-80-C-10080	p 567	N85-25236
EPA-R-801455	p 609	N85-25963
FMV-F:INK-82223-80-001-21-001	p 561	N85-26674
FMV-FLYGFL-82223-80-001-21-001 .	p 561	N85-26675
F08635-82-C-0472	p 564	N85-25225
F33615-80-C-3226	p 606	N85-27027
F33615-81-C-0500	p 564	N85-25226
F33615-81-C-2067	p 596	N85-25448
F33615-82-C-5078	p 596	A85-35524
F33615-83-C-1004	p 575	N85-25251
F33615-83-C-2301	p 597	N85-25539
F49620-79-C-0054	p 546	A85-35152
F49620-80-C-0053	p 611	A85-35128
F49620-81-K-0004	p 597	N85-25478
F49620-81-K-0018	p 546	A85-35153
F49620-82-C-0020	p 546	A85-35150
F61-541	p 601	N85-25545
MDA903-81-C-0381	p 542	N85-25169
MDA903-84-C-0031	p 575	N85-25255
NAGW-218	p 560	N85-26671
NAG1-100		A85-35585
	p 600	A85-35589
NAG1-145		N85-27257
NAG1-203		A85-35350
NAG1-330		
NAG1-344		A85-35582
NAG1-394		
NAG1-486		
NAG3-232 NAG3-245		A85-34131 N85-25262
NAG3-245	. p 581	1402-5252

NAG3-260 .		n	581	N85-25265
			605	N85-25894
NASW-3455			543	N85-26610
NASW-3554		р	563	N85-25220
NASW-4003			543	N85-26610
NAS1-14700			610	N85-26221
NAS1-15472			556	N85-25202
NAS1-16147		р	582	N85-26710
NAS1-16202	>	o	594	N85-26760
NAS1-16826		'n	574	N85-25247
NAS1-17423			593	N85-26759
NAS2-10592			609	N85-25985
NAS2-10850)	Р	569	N85-26691
NAS2-11695	5	р	568	N85-25237
NAS2-11711			559	N85-26664
NAS3-22769			598	N85-27012
NAS3-23165			582	N85-26709
NAS3-23532	2	р	604	N85-25792
NAS3-23681	l	p	560	N85-26668
NAS3-23686			610	N85-27584
NAS3-23926			582	N85-26711
NAS8-29316	3		604	N85-25795
NCC1-14		р	546	A85-35135
			557	N85-25208
				N85-25209
11004			557	
			557	N85-25210
NCC2-149 .		p	557	N85-25212
	-640		563	A85-35585
1100 22 000	• • • • • • • • • • • • • • • • • • • •		600	A85-35589
ND 550 (5)	OT 004 074			
	CT 061-274		548	A85-35584
NSERC-A-4	310	р	546	A85-35155
NSG-3048		D	583	N85-26713
			583	N85-26714
			583	N85-26715
N00014-77-		₽	547	A85-35579
N00014-83-	K-0145	р	611	A85-35128
N00019-81-	C-0395	p	587	N85-26725
			587	N85-26726
		P	588	N85-26727
N00019-84-	·C-0123		587	N85-26725
N00019-84-	C-0123			N85-26725 N85-26726
N00019-84-	.C-0123	p	587	N85-26726
		p	587 588	N85-26726 N85-26727
N00600-78-	-C-0250	p	587 588 601	N85-26726 N85-26727 N85-25545
N00600-78- N60921-80-	-C-0250	b b	587 588 601 546	N85-26726 N85-26727 N85-25545 A85-35148
N00600-78-	-C-0250	b b	587 588 601	N85-26726 N85-26727 N85-25545 A85-35148 A85-34707
N00600-78- N60921-80-	-C-0250 -C-0154	0 0 0	587 588 601 546	N85-26726 N85-26727 N85-25545 A85-35148
N00600-78- N60921-80- SERC-8280 STPA-83/9	C-0250	0000	587 588 601 546 545 561	N85-26726 N85-26727 N85-25545 A85-35148 A85-34707 N85-26678
N00600-78- N60921-80- SERC-8280 STPA-83/9 STPA-83/9	C-0250	000000	587 588 601 546 545 561 561	N85-26726 N85-26727 N85-25545 A85-35148 A85-34707 N85-26678 N85-26679
N00600-78- N60921-80- SERC-8280 STPA-83/9 STPA-83/9 010-01-03	C-0250 C-0154 11965 5013 5030		587 588 601 546 545 561 561 613	N85-26726 N85-26727 N85-25545 A85-35148 A85-34707 N85-26678 N85-26679 N85-26590
N00600-78- N60921-80- SERC-8280 STPA-83/9 STPA-83/9	C-0250		587 588 601 546 546 561 561 613	N85-26726 N85-26727 N85-25545 A85-35148 A85-34707 N85-26678 N85-26679 N85-26590 N85-26671
N00600-78- N60921-80- SERC-8280 STPA-83/9 STPA-83/9 010-01-03	C-0250		587 588 601 546 545 561 561 613	N85-26726 N85-26727 N85-25545 A85-35148 A85-34707 N85-26678 N85-26679 N85-26590
N00600-78- N60921-80- SERC-8280 STPA-83/9 STPA-83/9 010-01-03 503-43-11	C-0250 C-0154 11965 5013 5030		587 588 601 546 546 561 561 613	N85-26726 N85-26727 N85-25545 A85-35148 A85-34707 N85-26678 N85-26679 N85-26590 N85-26671
N00600-78- N60921-80- SERC-8280 STPA-83/9 STPA-83/9 010-01-03 503-43-11	C-0250		587 588 601 546 545 561 613 560 556 557	N85-26726 N85-26727 N85-25545 A85-35148 A85-34707 N85-26678 N85-26679 N85-26671 N85-25203 N85-25203
N00600-78- N60921-80- SERC-8280 STPA-83/9 STPA-83/9 010-01-03 503-43-11 505-31-01	C-0250		587 588 601 546 545 561 561 560 556 557 607	N85-26726 N85-26727 N85-25545 A85-35148 A85-34707 N85-26678 N85-26679 N85-26590 N85-26671 N85-25203 N85-25200 N85-27167
N00600-78- N60921-80- SERC-8280 STPA-83/9 STPA-83/9 010-01-03 503-43-11	C-0250		587 588 601 546 545 561 561 560 556 557 607 581	N85-26726 N85-25727 N85-25545 A85-35148 A85-34707 N85-26678 N85-26679 N85-26590 N85-25203 N85-25206 N85-25206 N85-25206
N00600-78- N60921-80- SERC-8280 STPA-83/9 STPA-83/9 010-01-03 503-43-11 505-31-01	C-0250		587 588 601 546 545 561 561 556 557 607 581 581	N85-26726 N85-26727 N85-25545 A85-35148 A85-34707 N85-26679 N85-26679 N85-26670 N85-26671 N85-25203 N85-25206 N85-25206 N85-25206 N85-25265
N00600-78- N60921-80- SERC-8280 STPA-83/9 STPA-83/9 010-01-03 503-43-11 505-31-01	C-0250		587 588 601 546 545 561 561 560 556 557 607 581 581	N85-26726 N85-25545 A85-35148 A85-34707 N85-26678 N85-26679 N85-26671 N85-25203 N85-25203 N85-25206 N85-25265 N85-25265 N85-25265 N85-25265
N00600-78- N60921-80- SERC-8280 STPA-83/9 010-01-03 503-43-11 505-31-01	C-0250		587 588 601 546 545 561 561 556 557 607 581 581	N85-26726 N85-26727 N85-25545 A85-35148 A85-34707 N85-26679 N85-26679 N85-26670 N85-26671 N85-25203 N85-25206 N85-25206 N85-25206 N85-25265
N00600-78- N60921-80- SERC-8280 STPA-83/9 STPA-83/9 010-01-03 503-43-11 505-31-01	C-0250 C-0154 11965 5013 5030		587 588 601 546 545 561 561 560 556 557 581 581 564 556	N85-26726 N85-26727 N85-25545 A85-35148 A85-34707 N85-26679 N85-26671 N85-26590 N85-25203 N85-25206 N85-25206 N85-25265 N85-25265 N85-25265 N85-25265 N85-25265
N00600-78- N60921-80- SERC-8280 STPA-83/9 STPA-83/9 010-01-03 503-43-11 505-31-04 505-31-04	C-0250		587 588 601 546 545 561 561 560 556 557 607 581 581 564 556 557	N85-26726 N85-25727 N85-25545 A85-34707 N85-26678 N85-26679 N85-26671 N85-25203 N85-25203 N85-25203 N85-25265 N85-25265 N85-25264 N85-25264 N85-25204 N85-25204 N85-25204
N00600-78- N60921-80- SERC-8280 STPA-83/9 010-01-03 503-43-11 505-31-01 505-31-04	C-0250 C-0154 11965 5013 5030		587 588 601 5546 5561 5561 5567 607 5581 5581 5581 5581 5581 5582 5582 5583 5583 5583 5584 5583 5583 5583 5583	N85-26726 N85-25727 N85-25545 A85-35148 A85-34707 N85-26679 N85-26679 N85-26679 N85-25203 N85-25203 N85-25206 N85-25265 N85-25265 N85-25269 N85-25209 N85-25209 N85-25209
N00600-78- N60921-80- SERC-8280 STPA-83/9 010-01-03 503-43-11 505-31-01 505-31-04 505-31-21 505-31-22 505-31-22 505-31-25	C-0250 C-0154 11965 5013 5030		587 588 601 546 556 5561 5560 557 557 5581 5581 5581 5581 5581 5581 5	N85-26726 N85-26727 N85-25545 A85-35148 A85-34707 N85-26679 N85-26671 N85-25203 N85-25203 N85-25206 N85-25205 N85-25205 N85-25205 N85-25204 N85-25204 N85-25204 N85-25204 N85-25204 N85-257012
N00600-78- N60921-80- SERC-8280 STPA-83/9 010-01-03 503-43-11 505-31-01 505-31-04 505-31-21 505-31-22 505-31-22 505-31-25	C-0250 C-0154 11965 5013 5030		587 588 601 546 556 556 557 557 558 558 558 558 558 558 558 558	N85-26726 N85-25727 N85-25545 A85-35148 A85-34707 N85-26679 N85-26679 N85-26679 N85-25203 N85-25203 N85-25206 N85-25265 N85-25265 N85-25269 N85-25209 N85-25209 N85-25209
N00600-78- N60921-80- SERC-8280 STPA-83/9 STPA-83/9 010-01-03 503-43-11 505-31-04 505-31-04 505-31-04 505-31-23 505-31-25 505-31-52- 505-31-52-	C-0250		587 588 601 546 556 5561 5560 557 557 5581 5581 5581 5581 5581 5581 5	N85-26726 N85-26727 N85-25545 A85-35148 A85-34707 N85-26679 N85-26671 N85-25203 N85-25203 N85-25206 N85-25205 N85-25205 N85-25205 N85-25204 N85-25204 N85-25204 N85-25204 N85-25204 N85-257012
N00600-78. N60921-80. SERC-8280 STPA-83/9 010-01-03 503-43-11 505-31-04 505-31-04 505-31-21 505-31-22 505-31-52 505-31-53 505-33-33	C-0250 C-0154 11965 5013 5030		587 588 601 546 556 561 560 556 557 558 560 557 558 560 557 558 560 557 558 560 557 558 560 558 560 558 560 560 560 560 560 560 560 560	N85-26726 N85-25727 N85-25545 A85-35148 A85-34707 N85-26679 N85-26679 N85-26679 N85-25203 N85-25206 N85-25208 N85-25265 N85-25209 N85-25209 N85-25209 N85-25208 N85-25208 N85-25208 N85-25208 N85-25208 N85-25208 N85-25208
N00600-78-N60921-80-SERC-8280 STPA-83/9 STPA-83/9 010-01-03 503-43-11 505-31-01 505-31-21 505-31-22 505-31-25 505-31-33 505-31-33 505-33-33 505-42-11	C-0250 C-0154 11965 5013 5030		587 588 601 546 556 561 561 563 560 556 557 581 560 557 581 560 557 560 560 560 560 560 560 560 560	N85-26726 N85-26727 N85-25545 A85-35148 A85-34707 N85-26679 N85-26671 N85-25203 N85-25203 N85-25205 N85-25205 N85-25205 N85-25205 N85-25204 N85-25204 N85-25204 N85-25208 N85-25208 N85-25208 N85-25208 N85-25208 N85-25208
N00600-78-N60921-80-SERC-8286 STPA-83/9 STPA-83/9 010-01-03 503-43-11 505-31-04 505-31-04 505-31-23 505-31-42 505-31-52 505-31-53 505-42-11 505-42-41	C-0250 C-0154 11965 5013 5030		587 588 601 546 551 561 561 555 607 557 607 558 558 558 558 558 558 558 55	N85-26726 N85-25545 A85-35148 A85-34707 N85-26678 N85-26679 N85-26590 N85-25203 N85-25206 N85-25206 N85-25206 N85-25204 N85-25208 N85-25209 N85-25209 N85-25209 N85-25208 N85-25212 N85-25212 N85-25212 N85-25212 N85-25212 N85-26691
N00600-78-N60921-80-SERC-8280 STPA-83/9 STPA-83/9 010-01-03 503-43-11 505-31-01 505-31-21 505-31-22 505-31-25 505-31-33 505-31-33 505-33-33 505-42-11	C-0250 C-0154 11965 5013 5030		587 588 601 546 556 5561 561 5560 557 604 5581 5581 5581 5598 604 5598 604 5598 604 5598 605 5598 605 5598 605 605 605 605 605 605 605 605	N85-26726 N85-25727 N85-25545 A85-34707 N85-26678 N85-26679 N85-26679 N85-26590 N85-25203 N85-25206 N85-25206 N85-25208 N85-25208 N85-25209 N85-25209 N85-25208 N85-25208 N85-25208 N85-25208 N85-25208 N85-25208 N85-25208 N85-25208 N85-25208 N85-25208 N85-25208 N85-25208 N85-25208 N85-25208 N85-25208
N00600-78-N60921-80-SERC-8286 STPA-83/9 STPA-83/9 010-01-03 503-43-11 505-31-04 505-31-04 505-31-23 505-31-42 505-31-52 505-31-53 505-42-11 505-42-41	C-0250 C-0154 11965 5013 5030		587 588 601 546 551 561 561 555 607 557 607 558 558 558 558 558 558 558 55	N85-26726 N85-25727 N85-25545 A85-34707 N85-26678 N85-26679 N85-26679 N85-26590 N85-25203 N85-25206 N85-25206 N85-25208 N85-25208 N85-25209 N85-25209 N85-25208 N85-25208 N85-25208 N85-25208 N85-25208 N85-25208 N85-25208 N85-25208 N85-25208 N85-25208 N85-25208 N85-25208 N85-25208 N85-25208 N85-25208
N00600-78-N60921-80-SERC-8280 STPA-83/9 STPA-83/9 010-01-03 503-43-11 505-31-01 505-31-01 505-31-21 505-31-25 505-31-52 505-31-52 505-31-53 305-42-11 505-42-41 505-43-52	C-0250 C-0154 11965 5013 5030		587 588 601 546 5561 561 561 5560 5557 607 5581 5	N85-26726 N85-26727 N85-25545 A85-35148 A85-34707 N85-26679 N85-26671 N85-25203 N85-25203 N85-25204 N85-25205 N85-25204 N85-25204 N85-25204 N85-25204 N85-25204 N85-25204 N85-25208 N85-25208 N85-25208 N85-25208 N85-25208 N85-25208 N85-25208 N85-25208 N85-25212 N85-25212 N85-25212 N85-25212 N85-25212 N85-25211 N85-25211 N85-25211 N85-25211 N85-25211 N85-252710
N00600-78 N60921-80 SERC-8280 STPA-83/9 STPA-83/9 010-01-03 503-43-11 505-31-01 505-31-04 505-31-23 505-31-25 505-31-52 505-31-52 505-31-53 505-33-33 505-42-11 505-42-41	C-0250		587 588 601 546 556 561 613 560 557 560 5581 560 557 560 5581 560 557 560 5581 560 5560 5560 5581 560 560 560 560 560 560 560 560	N85-26726 N85-25727 N85-25545 A85-34707 N85-26679 N85-26679 N85-26671 N85-25203 N85-25206 N85-25206 N85-25204 N85-25204 N85-25204 N85-25209 N85-25208 N85-25202 N85-25202 N85-25202 N85-25202 N85-25792 N85-25208 N85-2621 N85-25208 N85-2621 N85-25208 N85-2621 N85-25208 N85-2621 N85-2621 N85-2621 N85-252691 N85-25261
N00600-78-N60921-80-SERC-8280 STPA-83/9 O10-01-03 503-43-11 505-31-04 505-31-21 505-31-22 505-31-53-505-33-33 505-42-11 505-42-41 505-43-52 505-45-13-505-45-23	C-0250		587 588 601 545 561 561 561 561 561 556 558 560 558 560 558 560 558 560 558 560 558 560 558 560 558 560 560 560 560 560 560 560 560	N85-26726 N85-25545 N85-25545 A85-34707 N85-26678 N85-26679 N85-26679 N85-26590 N85-26590 N85-25203 N85-25206 N85-25265 N85-25204 N85-25209 N85-25209 N85-25208 N85-25208 N85-25208 N85-25208 N85-25208 N85-25208 N85-25208 N85-25218 N85-25218 N85-25218 N85-25218 N85-25218 N85-25218 N85-25218 N85-25218 N85-25218 N85-25218
N00600-78-N60921-80-SERC-8280 STPA-83/9 O10-01-03 503-43-11 505-31-04 505-31-21 505-31-22 505-31-53-505-33-33 505-42-11 505-42-41 505-43-52 505-45-13-505-45-23	C-0250		587 588 601 546 556 561 561 560 557 607 558 560 557 560 557 560 557 560 557 560 557 560 557 560 560 560 560 560 560 560 560	N85-26726 N85-26727 N85-25545 A85-35148 A85-34707 N85-26679 N85-26671 N85-25203 N85-25203 N85-25204 N85-25204 N85-25204 N85-25204 N85-25204 N85-25204 N85-25204 N85-25204 N85-25208 N85-26221 N85-25208 N85-26221 N85-25208 N85-26221 N85-25212 N85-25218 N85-26221 N85-25218 N85-26211 N85-25218 N85-26211 N85-25218 N85-26687 N85-25218 N85-265211 N85-25218 N85-265211 N85-25218 N85-265211 N85-25218 N85-265211 N85-25248 N85-26710
N00600-78 N60921-80 SERC-8280 STPA-83/9 STPA-83/9 010-01-03 503-43-11 505-31-01 505-31-04 505-31-23 505-31-32 505-31-52 505-31-52 505-31-52 505-33-33 505-42-11 505-42-41 505-43-52 505-45-13-505-45-23	C-0250		587 588 601 546 556 561 561 561 560 557 560 557 560 557 560 557 560 557 560 557 560 557 560 557 560 557 560 557 560 560 560 560 560 560 560 560	N85-26726 N85-25545 A85-35148 A85-34707 N85-26679 N85-26679 N85-26671 N85-25203 N85-25203 N85-25204 N85-25204 N85-25204 N85-25794 N85-25208 N85-25794 N85-25208 N85-25208 N85-25211 N85-25211 N85-25211 N85-25211 N85-25211 N85-25211 N85-25218 N85-25218 N85-25218 N85-25218 N85-25218 N85-25218 N85-25218 N85-25218 N85-25218 N85-26705 N85-26760
N00600-78 N60921-80 SERC-8280 STPA-83/9 STPA-83/9 010-01-03 503-43-11 505-31-01 505-31-04 505-31-23 505-31-32 505-31-52 505-31-52 505-31-52 505-33-33 505-42-11 505-42-41 505-43-52 505-45-13-505-45-23	C-0250		587 588 601 546 556 561 561 561 560 557 560 557 560 557 560 557 560 557 560 557 560 557 560 557 560 557 560 557 560 560 560 560 560 560 560 560	N85-26726 N85-25545 N85-25545 A85-34707 N85-26679 N85-26679 N85-26690 N85-26590 N85-25203 N85-25206 N85-25265 N85-25265 N85-25209 N85-25209 N85-25209 N85-25208 N85-266697 N85-266697 N85-266697 N85-266697 N85-266697
N00600-78. N60921-80. SERC-8280 STPA-83/9 STPA-83/9 010-01-03 503-43-11 505-31-04 505-31-04 505-31-21 505-31-22 505-31-52 505-31-52 505-31-52 505-31-52 505-31-52 505-31-52 505-31-52 505-31-52 505-31-52 505-31-52 505-31-53	C-0250		587 588 546 556 556 556 556 556 556 556	N85-26726 N85-25545 N85-25545 A85-34707 N85-26679 N85-26679 N85-26691 N85-25203 N85-25203 N85-25206 N85-25265 N85-25265 N85-25204 N85-25209 N85-25208 N85-266691 N85-26687 N85-26760 N85-26760
N00600-78-N60921-80-SERC-8286 STPA-83/9 STPA-83/9 010-01-03 503-43-11 505-31-01 505-31-01 505-31-21 505-31-25 505-31-52 505-31-52 505-31-52 505-42-11 505-42-41 505-45-33 505-45-33 505-45-33 505-45-33 505-45-33 505-45-43	C-0250 C-0154 11965 5013 5030 08		587 588 588 601 546 601 556 556 557 568 558 558 558 558 558 558 558	N85-26726 N85-26727 N85-25545 A85-35148 A85-34707 N85-26679 N85-26671 N85-25203 N85-25203 N85-25204 N85-25204 N85-25204 N85-25204 N85-25204 N85-25204 N85-25204 N85-25204 N85-25208 N85-26221 N85-25208 N85-26221 N85-25208 N85-26221 N85-25208 N85-26221 N85-25208 N85-26621 N85-26621 N85-26621 N85-26621 N85-26621 N85-26601 N85-26601 N85-26601 N85-26601 N85-26705 N85-26705 N85-26705 N85-26705 N85-26705 N85-26705 N85-26705 N85-26705 N85-26705 N85-26601 N85-26601 N85-26705 N85-26705 N85-26705 N85-26705 N85-26680
N00600-78. N60921-80. SERC-8280 STPA-83/9 STPA-83/9 010-01-03 503-43-11 505-31-01 505-31-04 505-31-23 505-31-32 505-31-52 505-31-52 505-31-52 505-31-52 505-31-52 505-45-33 505-45-33 505-45-33 505-45-33	C-0250		587 588 601 546 601 556 556 557 568 569 557 569 569 569 569 569 569 569 569	N85-26726 N85-25545 A85-35148 A85-34707 N85-26678 N85-26679 N85-26671 N85-25203 N85-25203 N85-25204 N85-25204 N85-25204 N85-25794 N85-25204 N85-25208 N85-25792 N85-25208 N85-25212 N85-25212 N85-25211 N85-25211 N85-25211 N85-26211 N85-26691 N85-26691 N85-26705 N85-26705 N85-26705 N85-26705 N85-26705 N85-26705 N85-26705 N85-26705 N85-26705 N85-26705 N85-26705 N85-25280 N85-25280 N85-25280 N85-25290 N85-25290 N85-25290 N85-25290 N85-25290 N85-25290 N85-25290 N85-25290 N85-25290 N85-25290 N85-25290 N85-25250 N85-25250
N00600-78-N60921-80-SERC-8280 STPA-83/9 STPA-83/9 O10-01-03 503-43-11 505-31-04 505-31-04 505-31-50-505-31-50-505-31-50-505-31-50-505-31-50-505-31-505-42-11 505-42-41 505-45-33 505-45-33 505-45-33 505-45-33 506-53-33 506-53-43	C-0250		587 588 601 5546 5561 561 561 561 560 5566 557 560 557 560 557 560 557 560 557 560 560 560 560 560 560 560 560	N85-26726 N85-26727 N85-25545 A85-35148 A85-34707 N85-26679 N85-26679 N85-26671 N85-25203 N85-25203 N85-25204 N85-25204 N85-25204 N85-25204 N85-25204 N85-25204 N85-25204 N85-25205 N85-25208 N85-25208 N85-26697 N85-25208 N85-26697 N85-26697 N85-26697 N85-26697 N85-25286 N85-26705 N85-26705 N85-25286 N85-25286 N85-25286 N85-25286 N85-25280 N85-25280 N85-25280 N85-25280 N85-25280 N85-25280 N85-25280 N85-25280 N85-25280 N85-25280 N85-25280 N85-25895
N00600-78-N60921-80-SERC-8286 STPA-83/9 STPA-83/9 STPA-83/9 O10-01-03 503-43-11 505-31-01 505-31-21 505-31-22 505-31-52 505-31-52 505-42-11 505-42-41 505-43-52 505-45-33 505-45-33 505-45-33 505-45-33 506-53-43 506-53	C-0250 C-0154 11965 5013 5030 08		587 588 681 5546 5561 5613 5560 557 5607 581 5607 581 5607 581 5607 581 5607 581 5607 560	N85-26726 N85-26727 N85-25545 A85-35148 A85-34707 N85-26679 N85-26671 N85-25203 N85-25203 N85-25204 N85-25204 N85-25204 N85-25204 N85-25204 N85-25204 N85-25204 N85-25205 N85-25206 N85-26667 N85-25206 N85-26667 N85-26667 N85-25208 N85-25250 N85-25250 N85-25250 N85-25250 N85-25386 N85-25288
N00600-78-N60921-80-SERC-8280 STPA-83/9 STPA-83/9 O10-01-03 503-43-11 505-31-04 505-31-04 505-31-50-505-31-50-505-31-50-505-31-50-505-31-50-505-31-505-42-11 505-42-41 505-45-33 505-45-33 505-45-33 505-45-33 506-53-33 506-53-43	C-0250 C-0154 11965 5013 5030 08		587 588 681 5546 5561 5613 5560 557 5607 581 5607 581 5607 581 5607 581 5607 581 5607 560	N85-26726 N85-26727 N85-25545 A85-35148 A85-34707 N85-26679 N85-26671 N85-25203 N85-25203 N85-25204 N85-25204 N85-25204 N85-25204 N85-25204 N85-25204 N85-25204 N85-25205 N85-25206 N85-26667 N85-25206 N85-26667 N85-26667 N85-25208 N85-25250 N85-25250 N85-25250 N85-25250 N85-25386 N85-25288
N00600-78-N60921-80-SERC-8280 STPA-83/9 STPA-83/9 STPA-83/9 010-01-03 503-43-11 505-31-01 505-31-04 505-31-23 505-31-52 505-31-52 505-31-52 505-31-53 505-45-33 505-45-33 505-45-33 506-53-53 506-53-53 506-53-53 506-53-53 506-53-53 506-53-53 506-53-53 506-53-53 506-53-55 506-53 506-53 506-53 506-53 506-53 506-53 506-55 506-55 506-55 506-55 506-55 506-55 506-55 506-5	C-0250		587 588 681 5546 5561 5613 5560 557 5607 581 5607 581 5607 581 5607 581 5607 581 5607 560	N85-26726 N85-26727 N85-25545 A85-34707 N85-26678 N85-26679 N85-26671 N85-25203 N85-25206 N85-25206 N85-25206 N85-25206 N85-25206 N85-25208 N85-25208 N85-25208 N85-25208 N85-25208 N85-25208 N85-26201 N85-25208 N85-26201 N85-26201 N85-26201 N85-26201 N85-25208 N85-25258 N85-25258
N00600-78-N60921-80-SERC-8280 STPA-83/9 STPA-83/9 STPA-83/9 010-01-03 503-43-11 505-31-01 505-31-04 505-31-23 505-31-52 505-31-52 505-31-52 505-31-53 505-45-33 505-45-33 505-45-33 506-53-53 506-53-53 506-53-53 506-53-53 506-53-53 506-53-53 506-53-53 506-53-53 506-53-55 506-53 506-53 506-53 506-53 506-53 506-53 506-55 506-55 506-55 506-55 506-55 506-55 506-55 506-5	C-0250 C-0154 11965 5013 5030 08		587 588 586 546 556 561 561 561 561 561 561 56	N85-26726 N85-25545 A85-35148 A85-34707 N85-26679 N85-26679 N85-26671 N85-25203 N85-25206 N85-25206 N85-25206 N85-25208 N85-25208 N85-25209 N85-25208
N00600-78-N60921-80-SERC-8286 STPA-83/9 STPA-83/9 STPA-83/9 O10-01-03 503-43-11 505-31-01 505-31-21 505-31-22 505-31-52 505-31-52 505-31-52 505-42-11 505-42-41 505-45-33 505-45-33 505-45-33 505-45-33 506-53-43 506-53	C-0250 C-0154 11965 5013 5030 08		587 588 560 546 556 561 561 563 565 565 565 565 565 565 565	N85-26726 N85-26727 N85-25545 A85-33148 A85-34707 N85-26679 N85-26671 N85-25203 N85-25203 N85-25204 N85-25204 N85-25204 N85-25204 N85-25204 N85-25204 N85-25204 N85-25204 N85-25205 N85-25206 N85-25207 N85-25206 N85-25207 N85-25208 N85-25206 N85-25207 N85-25208 N85-25207 N85-25208
N00600-78-N60921-80-SERC-8280 STPA-83/9 STPA-83/9 STPA-83/9 010-01-03 503-43-11 505-31-01 505-31-01 505-31-21 505-31-52 505-31-52 505-31-52 505-31-53 505-45-23 505-45-33 505-45-33 506-53-43 506-53-33 506-53-43 532-01-11 533-04-14 533-04-12 534-06-13	C-0250		587 588 586 546 556 556 556 557 567 557 567 56	N85-26726 N85-26727 N85-25545 A85-34707 N85-26679 N85-26679 N85-26671 N85-25203 N85-25203 N85-25206 N85-25206 N85-25206 N85-25206 N85-25208 N85-25208 N85-25208 N85-25208 N85-25208 N85-26201 N85-26201 N85-26201 N85-26201 N85-26201 N85-26201 N85-26201 N85-26201 N85-25208
N00600-78-N60921-80-SERC-8286 STPA-83/9 STPA-83/9 STPA-83/9 O10-01-03 503-43-11 505-31-01 505-31-21 505-31-22 505-31-52 505-31-52 505-31-52 505-42-11 505-42-41 505-45-33 505-45-33 505-45-33 505-45-33 506-53-43 506-53	C-0250		587 588 560 546 556 561 561 563 565 565 565 565 565 565 565	N85-26726 N85-26727 N85-25545 A85-34707 N85-26679 N85-26679 N85-26671 N85-25203 N85-25203 N85-25206 N85-25206 N85-25206 N85-25206 N85-25208 N85-25208 N85-25208 N85-25208 N85-25208 N85-26201 N85-26201 N85-26201 N85-26201 N85-26201 N85-26201 N85-26201 N85-26201 N85-25208

Typical Report Number Index Listing



Listings in this index are arranged alphanumerically by report number. The page number indicates the page on which the citation is located. The accession number denotes the number by which the citation is identified. An asterisk (*) indicates that the item is a NASA report. A pound sign (#) indicates that the item is available on microfiche.

A-85119		p 556	N85-25203	* #
A-85123		p 556	N85-25204	* #
A-85141		p 585	N85-25267	* #
A-85151		p 557	N85-25205	* #
A-85179		p 557	N85-25206	* #
A-9852		p 613	N85-26590	• #
AD-A151113		p 575	N85-25251	#
AD-A151177		p 597	N85-25478	#
AD-A151187		p 558	N85-25218	#
AD-A151212		p 593 p 593	N85-25273 N85-25274	#
AD-A151241 AD-A151293		p 593	N85-25274	#
AD-A151293		p 597	N85-25539	#
AD-A151319		p 596	N85-25439	#
AD-A151381	•	p 541	N85-25168	#
AD-A151410		p 575		#
AD-A151412		p 568		#
AD-A151412		p 601	N85-25545	#
AD-A151463		p 585		#
AD-A151464		p 596		#
AD-A151486		p 575		#
AD-A151488		p 575		#
AD-A151571		p 602		#
AD-A151575		p 575		#
AD-A151609		p 564		#
AD-A151689		p 611		#
AD-A151690		p 612		#
AD-A151693		p 575		#
AD-A151696		p 602		#
AD-A151697		p 602		#
AD-A151701		p 575		#
AD-A151702		p 605		#
AD-A151717		p 576		#
AD-A151749		p 564		#
AD-A151751		p 602		#
AD-A151761		p 543	N85-26633	#
AD-A151771		p 587		#
AD-A151828		p 576	N85-25259	#
AD-A151837		p 585	N85-25270	#
AD-A151840		p 602	N85-25700	#
AD-A151842		p 558	N85-25219	#
AD-A151854		p 603	N85-25776	#
AD-A151855		p 603		#
AD-A151882		p 603		#
AD-A151908		p 586	N85-25271	#
AD-A151909				#
AD-A151917		p 579		
AD-A151918		p 610		
AD-A151919				#
AD-A151921		p 543		#
AD-A151923		p 579	N85-26707	#
AD-A151928		p 60	7 N85-27115	#
AD-A151940				#
15 115 15 15				"

AD-A151946 p 587 N85-26723 #

AD-A151949		p 569	N85-26694	#
AD-A151966	***************************************	p 607	N85-27148	#
AD-A151991		p 568	N85-25241	#
AD-A152004		p 611	N85-27624	#
AD-A152010		p 579	N85-26708	#
AD-A152014		p 542	N85-25169	#
AD-A152034 AD-A152117		p 607	N85-26700 N85-27119	# #
AD-A152118		p 587	N85-26724	#
AD-A152194			N85-26702	#
AD-A152217		p 611	N85-27606	#
AD-A152241 AD-A152242		p 606 p 594	N85-27027 N85-26762	# #
AD-A152251		p 607	N85-27177	#
AD-A152268		p 587	N85-26725	#
AD-A152269			N85-26726	#
AD-A152270 AD-A153278		p 588 p 542	N85-26727 N85-25170	# • #
AD-A153279		p 603	N85-25784	#
		-		
AD-D011609		p 564	N85-26684	#
AD-E401303		p 587	N85-26724	#
AD-E401303 AD-E500700		p 607 p 575	N85-27119 N85-25255	# #
AD-E500700			N85-25772	#
AD-E750969		p 611	N85-27623	#
AD-E751114			N85-26693	#
AD-E801100 AD-E801100			N85-26725	#
AD-E801100		p 587 p 588	N85-26726 N85-26727	# #
	OL-1		N85-26725	#
	OL-2 OL-3-PT-1		N85-26726 N85-26727	# #
	-32		N85-25275	#
	-84-042			#
	TR-84-12-VOL-2			#
AEIT/CI/NID	05 17 T	~ F60	NOE OCCOA	ш
AFIT/CI/NR- AFIT/CI/NR-		p 569 p 579	N85-26694 N85-26706	# #
AFIT/CI/NR-			N85-27114	#
AFIT/CI/NR-	85-27T	p 602	N85-25772	#
AFIT/CI/NR-	85-33D	p 587	N85-26723	#
AFIT/DS/AA	-84-1	p 585	N85-25270	#
AFIT/GA/EN	IG/84D-1	p 569	N85-26693	#
AFIT/GAE/A	A/78D-5	p 575	N85-25257	#
AFIT/GAE/A			N85-25777	#
AFIT/GAE/A			N85-25776	#
AFIT/GAE/A		p 611	N85-25256 N85-27606	#
AFIT/GAE/A			N85-25907	#
AFIT/GAE/A		p 587	N85-26724	#
AFIT/GAE/A	A/84S-1	p 602	N85-25773	#
AFIT/GAE/E	NY/84D-26	p 602	N85-25774	#
AFIT/GCS/E	NG/84S-3	p 594	N85-26762	#
	IG/84D-14		N85-26702	#
	IG/84D-15		N85-26722	#
AFIT/GE/EN	IG/84D-21IG/84D-24		N85-25259 N85-25696	#
AFIT/GE/EN			N85-25271	#
AFIT/GE/EN	IG/84D-38	p 602	N85-25700	#
	NG/84D-53		N85-27576	#
AFIT/GE/EN AFIT/GE/EN	NG/84D-64 NG/84D-67		N85-27119 N85-26358	# #
	163TR		N85-25478 N85-25218	#
	167TR		N85-25218	# #
	280TR-PT-3		N85-27177	#
	84-1162		N85-25251	#
AFWAL-TR-	84-2070-PT-1	p 597	N85-25539	#
AFWAL-TR-	84-2104	p 596	N85-25448	#

#	AFWAL-TR-84-3059			#
	AGARD-AG-160-VOL-16		N85-25801 N85-26666	#
# #	AGARD-AR-220	p 588	N85-26730	#
	AGARD-CP-360		N85-26638 N85-25171	#
#	AGARD-R-710-ADDENDUM AGARD-R-719 AGARD-R-724	p 603	N85-25188 N85-25784 N85-25170	# #
# # #	AGARDOGRAPH-160	p 604	N85-25801	
#	AMI-8412	p 556	N85-25202	• #
#	AR-003-019	p 605	N85-25899	#
Ħ	AR-2		N85-26711	* #
# #	ARL-STRUC-TM-376ARL-STRUC-TM-386		N85-25899 N85-25253	Ħ
# #	ASD-TR-84-5030 ASD-TR-84-5032-VOL-1	p 579 p 575	N85-26707 N85-25252	Ħ
# #		•		
#	ASME PAPER 84-DET-139		A85-33774 A85-33768	#
#	ASME PAPER 84-DET-91		A85-33773	#
#	AVSCOM-TR-84-C-14	p 582	N85-26709	• #
# # #	BR94334	p 568	N85-25241	#
#	CH-634516-A5		N85-25242	#
π	CH-634787-A5		N85-25243	#
#	CH-635286-A5CH-637890-A5		N85-25244 N85-25245	ŧ
	CH-642598-A5		N85-25246	7
#	CH-643499-A5		N85-26663	,
# #	CN-ISSN-0082-5255	p 609	N85-27441	1
# #	CNES-NT-112	p 608	N85-27238	7
#	CONF-841071-1	p 605	N85-25911	7
#	CONF-8411127-2		N85-26764	1
	CONF-64 1257-1	p 303	N85-26689	1
#	CR-R-84041		N85-25265	• ;
#	DE85-001712 DE85-005571		N85-25911 N85-26689	1
#	DE85-006580		N85-25260	1
#	DE85-007022		N85-26764	,
# #	DE85-007303		N85-26765	3
# # #	DGLR-84-087	p 578	N85-27736	i
#	DOUGLAS-PAPER-7551	p 582	N85-26710	٠,
#	DTNSRDC-85/003-VOL-1	p 601	N85-25545	j
#	E-2412		N85-25261	
#	E-2501		N85-25794	
#	E-2514 E-2542		N85-26964 N85-25266	
#	E-2546		N85-25266 N85-26670	
#	E-2548		N85-25263	
#	E-2559		N85-27228	•
# #	E-2595	p 582	N85-26710	
#	EDR-11683	p 582	N85-26709	•
# #	EPA-600/D-85-003	р 609	N85-25963	
#	ESA-TT-875	p 593	N85-25276	
#	ESA-TT-882			
#	ESA-TT-884			
#				

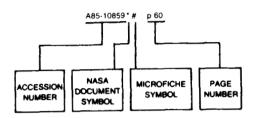
FAA-PM-85-5 p 594 N85-26761

5.4.5.4.5.4	507	NOT 05000	ш	NAC 4 45:00070	- 550	NOC 05004 # #	NACA THEOREM			
FAA-PM-85-6	p 567	N85-25236	#	NAS 1.15:86678			NASA-TM-85729p			
				NAS 1.15:86679			NASA-TM-86006p	613	N85-26590 * #	
FFA-TN-1983-23	p 561	N85-26674	#	NAS 1.15:86682	p 560	N85-26669 * #	NASA-TM-86309p	574	N85-25250 * #	
FFA-TN-1984-04	p 561	N85-26675	#	NAS 1.15:86686	p 586	N85-26720 * #	NASA-TM-86348p		N85-26687 * #	
				NAS 1.15:86688	p 585	N85-25267 * #	NASA-TM-86417p			
FSFL-R-85-002	n 581	NR5-25262 1	#	NAS 1.15:86694			NASA-TM-86429			
FSFL-H-03-002	p 561	1403-23202	π	NAS 1.15:86706						
							NASA-TM-86677		N85-25203 * #	
GPO-35-520	p 565	N85-26685	#	NAS 1.15:86710			NASA-TM-86678		N85-25204 * #	
				NAS 1.15:86715	p 560	N85-26671 * #	NASA-TM-86679	607	N85-27167 * #	
H-1285	p 577	N85-26699 1	' #	NAS 1.15:86727	p 577	N85-26699 * #	NASA-TM-86682 p		N85-26669 * #	
				NAS 1.15:86996	p 582	N85-25266 * #	NASA-TM-86686			
IDA-M-14	n E7E	NIDE DEDEE	44	NAS 1.15:87001			NASA-TM-86688			
IDA-M-14	p 5/3	1403-23233	#	NAS 1.15:87003					N85-25267 * #	
							NASA-TM-86694		N85-25205 * #	
IDA/HQ-84-28793	р 575	N85-25255	#	NAS 1.15:87005			NASA-TM-86706p		N85-25206 * #	
				NAS 1.15:87014		N85-27228 * #	NASA-TM-86710p	586	N85-26721 * #	
IFSM-85-133	р 597	N85-25478	#	NAS 1.15:87022	р 597	N85-26964 * #	NASA-TM-86715	560	N85-26671 * #	
				NAS 1.15:87039	p 582	N85-26710 * #	NASA-TM-86727		N85-26699 * #	
INTL CL BOAC 4 (00	- 574	NIGE 05044	ш	NAS 1.15:87461						
INTL-CL.B64C-1/00			#				NASA-TM-86996			
INTL-CL.B64C-27/35	р 574	N85-25245	#	NAS 1.15:87464			NASA-TM-87001		N85-26670 * #	
INTL-CL.B64C-29/00	p 574	N85-25246	#	NAS 1.15:87476	р 597	N85-26996 * #	NASA-TM-87003	581	N85-25263 * #	
INTL-CL.B64C-3/14			#	NAS 1.26:166611	р 568	N85-25237 * #	NASA-TM-87005		N85-25794 * #	
			"	NAS 1.26:168287						
INTL-CL.B64C-3/50			#				NASA-TM-87014		N85-27228 * #	
INTL-CL.B64C-39/06	р 573	N85-25242	#	NAS 1.26:171406			NASA-TM-87022		N85-26964 * #	
				NAS 1.26:172438	р 574	N85-25247 * #	NASA-TM-87039	582	N85-26710 * #	
INTL-CL-A63H-27/02	n 573	N85-25242	#	NAS 1.26:172463	р 557	N85-25208 * #	NASA-TM-87461			
11412-02-70011-27702	p 5/ 0	1100 20242	"	NAS 1.26:172549			NASA-TM-87464			
INTL-CL-B64D-17/64	р 559	N85-26663	#	NAS 1.26:172586		N85-25209 * #	NASA-TM-87476	597	N85-26996 * #	
				NAS 1.26:174738						
IR-1	p 556	N85-25201	• #	NAS 1.26:174776	p 610	N85-27584 * #	NASA-TP-2393	579	N85-26705 * #	
	, 550	25201		NAS 1.26:174829		N85-25265 * #	NASA-TP-2427			
10011 00 005 057: 0		NOT 05 . 5 .	,,							
ISBN-92-835-0371-6			#	NAS 1.26:174840			NASA-TP-2461			
ISBN-92-835-0373-2	р 543	N85-26638	#	NAS 1.26:174849		N85-26668 * #	NASA-TP-2468	p 560	N85-26667 * #	
ISBN-92-835-1486-6	n 560	N85-26666	#	NAS 1.26:174879		N85-25894 * #			••	
				NAS 1.26:174896		N85-25262 * #	NDC 22050	- 505	NOE DEDGO #	
ISBN-92-835-1487-4			#				NRC-23959	p 385	1400-5250 #	
ISBN-92-835-1491-2	р 603	N85-25784	#	NAS 1.26:174915		N85-26711 * #				
ISBN-92-835-1492-0		N85-25170	* #	NAS 1.26:175725	p 609	N85-25985 * #	NSWC/TR-83-526	p 593	N85-25274 #	
ISBN-92-835-1493-9		N85-26730	#	NAS 1.26:175737		N85-26320 * #		, ,,,,		
							NECO (AAD OF (OF		NOT 00000 #	
ISBN-951-38-2005-X	р 608	N85-27276	#	NAS 1.26:175753			NTSB/AAR-85/05	p 565	N85-26686 #	
				NAS 1.26:175756		N85-25201 * #				
ISL-R-117/83	p 612	N85-27646	#	NAS 1.26:175788	p 559	N85-26665 * #	ONERA-P-1983-2	p 593	N85-25276 #	
102 11 1177 00	р о т.	1100 210 10	"	NAS 1.26:175802	n 559	N85-26664 * #		p 000	.,,,,,,,,,,,,,,,,,,,,,,,,,,,,,,,,,,,,,,	
10011 0001							ONEDA DE COLETE DIA			
ISSN-0289-260X			#	NAS 1.26:175825			ONERA-RF-88/7154-PY	p 565	N85-26690 #	
ISSN-0358-5069	р 608	N85-27276	#	NAS 1.26:175831	p 583	N85-26713 * #				
ISSN-0389-4010	n 602	N85-25759	#	NAS 1.26:175832	p 583	N85-26714 * #	ONERA-RT-12/5115-RY-230-R-231			
10014-0000-4010	p 00L	1100 20100	"	NAS 1.26:175833				- 501	NOS 20070 #	
							G			
JIAA-TR-58	p 558	N85-25215	*#	NAS 1.26:175857			ONERA-RT-16/5108-RY-051	p 561	N85-26678 #	
				NAS 1.26:177347	p 557	N85-25212 * #	ONERA-RT-16/5108-RY-053	p 561	N85-26678 #	
JPRS-UTR-84-014	n 564	N85-25229	#	NAS 1.26:177350	p 569	N85-26691 * #				
JPRS-UTR-84-015			#	NAS 1.26:3868			ONEDA DES 22/22ES EV	- E00	NOE 26710 #	
							ONERA-RTS-22/3256-EY	p 203	1105-20/19 #	
JPRS-UTR-84-017			#	NAS 1.26:3890						
JPRS-UTR-85-008	p 542	N85-25189	#	NAS 1.26:3895	р 563	N85-25220 * #	ORI-TR-2384	p 563	N85-25220 * #	
	·			NAS 1.26:3900	p 593	N85-26759 * #	•	•	-	
IDDC WCT 04 040	- 601	NOE OFFE		NAS 1.55:2372			DD05 450504	- 000	NOT OFFICE #	
JPRS-WST-84-012	р 60 1	N85-25552	#				PB85-153534			
				NAS 1.60:2393			PB85-910405	p 565	N85-26686 #	
L-15792	р 574	N85-25250	* #	NAS 1.60:2427	р 574	N85-25248 * #				
L-15795		N85-26667		NAS 1.60:2461	p 581	N85-25261 * #	PNL-SA-12723	n 594	N85-26764 #	
				NAS 1.60:2468			1 NE-0A-12720	p 334	1103-20704 #	
L-15844		N85-26705								
L-15868	р 574	N85-25248	* #	NAS 1.61:1142	p 597	N85-26923 * #	PNL-5347	p 594	N85-26765 #	
L-15875	p 565	N85-26687	* #							
L-15946		N85-26923		NASA-CP-2372	. p 595	N85-26862 * #	PWA-5928-25	n 610	NR5 27584 * #	
E-15540	p 39/	1103-20923	π		2 303	20002 11	1 141-0360-EJ	010 م	1105-27304 #	
				NACA OD 100011		NOC 05007 1 "				
MBB-FE-122/S/PUB/133			#	NASA-CR-166611			RAND/R-3094-MIL	p 542	N85-25169 #	
MBB-FE-732/S/PUB/154	p 578	N85-27730		NASA-CR-168287						
	٠,٠,٥	50		NASA-CR-171406			REPT-2514/80	n 574	N85-25244 #	
MDB LKE 88/8/8/8/10		NOT 0777	ji.							
MBB-LKE-32/S/PUB/143	p 591	เหช5-27729	#	NASA-CR-172438			REPT-3017/81			
				NASA-CR-172463			REPT-3751E	p 564	N85-25224 #	
MBB-UA-753/83-O	р 609	N85-27734	#	NASA-CR-172549	p 594	N85-26760 * #	REPT-3894B/93		N85-25222 #	
	F 200			NASA-CR-172586			REPT-3983A/217			
MDD UD 446/04 O	_ == .	NOC 0770 :								
MBB-UD-416/84-O				NASA-CR-174738			REPT-3996C/41	p 563	N85-25221 #	
MBB-UD-422-84-OE	p 572	A85-35253	#	NASA-CR-174776			REPT-7467-927048-VOL-1	p 601	N85-25545 #	
MBB-UD-423-84-OE			#	NASA-CR-174829	p 581	N85-25265 * #	REPT-85072			
				NASA-CR-174840						
MBB-UD-424-84-OE	p 541	A85-35254	#				REPT-85132		N85-26669 * #	
				NASA-CR-174849			REPT-85212	p 560	N85-26671 * #	
MBB-UT-11/84-O	p 578	N85-27736	#	NASA-CR-174879	р 605	N85-25894 * #			***	
MBB-UT-21/84-O				NASA-CR-174896	p 581		RL-1PD-85	n 502	N85-27012 * #	
				NASA-CR-174915			(IE-1) D-00	ს ეგც	1405-21012 #	
MBB-UT-36-84-OE	p 541	A05-350/3	#							
				NASA-CR-175725			RSRE-MEMO-3750	p 568	N85-25241 #	
MBB-Z-42-85-OE	p 599	A85-35256	#	NASA-CR-175737	г 612	N85-26320 * #				
· · · · · · · · · · · · · · · ·	,			NASA-CR-175753			RU-TR-162-MIAE-F-PT-3	n 607	NR5-27177 #	
MTDD 15		NOT DOOR	• "				NO-10-102-WIAE-F-F1-3	p 00/	1100-2/1// #	
MTPR-15	p 559	N85-26664	1 #	NASA-CR-175756	•					
				NASA-CR-175788	p 559	N85-26665 * #	R85AEB307	p 582	N85-26711 * #	
NADC-84114-60	n 565	N85-26689	#	NASA-CR-175802				, ,,,,	1/	
.4/100-04114-00	p 505	1100-20088	#				OAE DAREE ACCOUNT	_ =	105 6075	
				NASA-CR-175825			SAE PAPER A840942	p 570	A85-33753 #	
NAE-LR-615	p 585	N85-25268	#	NASA-CR-175831	p 583	N85-26713 * #				
				NASA-CR-175832			SAE PAPER 840940	p 570	A85-33752 #	
NAL-SP-1							SAE PAPER 840944			
INAL-3P-1	n E 40	NIGE OCC44	u	NIASA-CD-176000			SAL DADEH KANGAA		A85-33755 #	
	р 543	N85-26611	#	NASA-CR-175833						
				NASA-CR-175857	p 608	N85-27257 * #	SAE PAPER 840952			
NAL-TR-838				NASA-CR-175857	p 608	N85-27257 * #				
NAL-TR-838				NASA-CR-175857 NASA-CR-177347	p 608 p 557	N85-27257 * # N85-25212 * #	SAE PAPER 840952	p 566	A85-33763 #	
	p 602	N85-25759	#	NASA-CR-175857	p 608 p 557	N85-27257 * # N85-25212 * #	SAE PAPER 840952SAND-80-2056-REV	p 566 p 576	A85-33763 # N85-25260 #	
NAS 1.15:85729	p 602	N85-25759 N85-26673	#	NASA-CR-175857 NASA-CR-177347 NASA-CR-177350	p 608 p 557 p 569	N85-27257 * # N85-25212 * # N85-26691 * #	SAE PAPER 840952	p 566 p 576	A85-33763 # N85-25260 #	
NAS 1.15:85729	p 602	N85-25759 N85-26673	#	NASA-CR-175857 NASA-CR-177347 NASA-CR-177350 NASA-CR-3868	p 608 p 557 p 569 p 556	N85-27257 * # N85-25212 * # N85-26691 * # N85-25202 * #	SAE PAPER 840952SAND-80-2056-REV	p 566 p 576	A85-33763 # N85-25260 #	
NAS 1.15:85729 NAS 1.15:86006	p 602 p 560 p 613	N85-25759 N85-26673 N85-26590	# • #	NASA-CR-175857 NASA-CR-177347 NASA-CR-177350	p 608 p 557 p 569 p 556	N85-27257 * # N85-25212 * # N85-26691 * # N85-25202 * #	SAE PAPER 840952	p 566 p 576 p 605	A85-33763 # N85-25260 # N85-25911 #	
NAS 1.15:85729 NAS 1.15:86006 NAS 1.15:86309	p 602 p 560 p 613	N85-25759 N85-26673 N85-26590 N85-25250	* #	NASA-CR-175857 NASA-CR-177347 NASA-CR-177350 NASA-CR-3868 NASA-CR-3890	p 608 p 557 p 569 p 556	N85-27257 * # N85-25212 * # N85-26691 * # N85-25202 * # N85-26221 * #	SAE PAPER 840952SAND-80-2056-REV	p 566 p 576 p 605	A85-33763 # N85-25260 # N85-25911 #	
NAS 1.15:85729 NAS 1.15:86006 NAS 1.15:86309 NAS 1.15:86348	p 602 p 560 p 613 p 574 p 565	N85-25759 N85-26673 N85-26590 N85-25250 N85-26687	#	NASA-CR-175857 NASA-CR-177347 NASA-CR-177350 NASA-CR-3868 NASA-CR-3890 NASA-CR-3895	p 608 p 557 p 569 p 556 p 610 p 563	N85-27257 * # N85-25212 * # N85-26691 * # N85-25202 * # N85-26221 * # N85-25220 * #	SAE PAPER 840952 SAND-80-2056-REV SAND-84-0547C SER-510145	p 566 p 576 p 605 p 574	A85-33763 # N85-25260 # N85-25911 # N85-25247 * #	
NAS 1.15:85729 NAS 1.15:86006 NAS 1.15:86309	p 602 p 560 p 613 p 574 p 565	N85-25759 N85-26673 N85-26590 N85-25250 N85-26687	#	NASA-CR-175857 NASA-CR-177347 NASA-CR-177350 NASA-CR-3868 NASA-CR-3890	p 608 p 557 p 569 p 556 p 610 p 563	N85-27257 * # N85-25212 * # N85-26691 * # N85-25202 * # N85-26221 * # N85-25220 * #	SAE PAPER 840952	p 566 p 576 p 605 p 574	A85-33763 # N85-25260 # N85-25911 # N85-25247 * #	
NAS 1.15:85729 NAS 1.15:86006 NAS 1.15:86309 NAS 1.15:86348 NAS 1.15:86417	p 602 p 560 p 613 p 574 p 565	N85-25759 N85-26673 N85-26590 N85-25250 N85-26687 N85-25895	# # # # # # # # # # # # # # # # # # # #	NASA-CR-175857 NASA-CR-177347 NASA-CR-177350 NASA-CR-3868 NASA-CR-3890 NASA-CR-3895	p 608 p 557 p 569 p 556 p 610 p 563	N85-27257 * # N85-25212 * # N85-26691 * # N85-25202 * # N85-26221 * # N85-25220 * #	SAE PAPER 840952 SAND-80-2056-REV SAND-84-0547C SER-510145	p 566 p 576 p 605 p 574	A85-33763 # N85-25260 # N85-25911 # N85-25247 * #	
NAS 1.15:85729 NAS 1.15:86006 NAS 1.15:86309 NAS 1.15:86348 NAS 1.15:86417 NAS 1.15:86429	p 602 p 560 p 613 p 574 p 565 p 605	N85-25759 N85-26673 N85-26590 N85-25250 N85-26687 N85-25368	# # # # # # # #	NASA-CR-175857 NASA-CR-177347 NASA-CR-177350 NASA-CR-3868 NASA-CR-3890 NASA-CR-3895 NASA-CR-3990	p 608 p 557 p 569 p 569 p 560 p 560 p 560 p 560 p 560	N85-27257 * # N85-25212 * # N85-25212 * # N85-26691 * # N85-2520 * # N85-26221 * # N85-26220 * # N85-2520 * #	SAE PAPER 840952	p 566 p 576 p 605 p 574 p 564	A85-33763 # N85-25260 # N85-25911 # N85-25247 * #	
NAS 1.15:85729 NAS 1.15:86006 NAS 1.15:86309 NAS 1.15:86348 NAS 1.15:86417	p 602 p 560 p 613 p 574 p 565 p 605	N85-25759 N85-26673 N85-26590 N85-25250 N85-26687 N85-25368	# # # # # # # # #	NASA-CR-175857 NASA-CR-177347 NASA-CR-177350 NASA-CR-3868 NASA-CR-3890 NASA-CR-3895	p 608 p 557 p 569 p 569 p 569 p 563	N85-27257 * # N85-25212 * # N85-25212 * # N85-26691 * # N85-2520 * # N85-26221 * # N85-26220 * # N85-2520 * #	SAE PAPER 840952 SAND-80-2056-REV SAND-84-0547C SER-510145	p 566 p 576 p 605 p 574 p 564	A85-33763 # N85-25260 # N85-25911 # N85-25247 * #	

US-PATENT-4,488,691	p 564	N85-26684	#
USAAEFA-81-06-1	p 579	N85-26708	#
USAAEFA-84-90	p 541	N85-25168	#
USAAVSCOM-TR-84-C-4	p 608	N85-27228 *	#
USAAVSCOM-TR-85-A-2	p 586	N85-26720 *	#
USAAVSCOM-TR-85-A-3	p 560	N85-26669 *	#
USAAVSCOM-TR-85-C-5	p 597	N85-26964 *	#
USAAVSCOMTM-85-A-1	p 585	N85-25267 *	#
UTIAS-271	p 609	N85-27441	#
VTH-LR-394	p 588	N85-26728	#
VTH-LR-396	p 561	N85-26680	#
VTH-LR-411	p 588	N85-26729	#
VTH-LR-412	p 561	N85-26681	#
VTH-LR-413	p 577	N85-26704	#
VTH-LR-414	p 561	N85-26682	#
VTH-LR-416	p 562	N85-26683	#
VTH-LR-427	p 612	N85-27647	#
VTH-LR-443	p 598	N85-27009	#
VTT-18	p 608	N85-27276	#

SEPTEMBER 1985

Typical Accession Number Index Listing



Listings in this index are arranged alphanumerically by accession number. The page number listed to the right indicates the page on which the citation is located. An asterisk (*) indicates that the item is a NASA report. A pound sign (#) indicates that the item is available on microfiche.

A85-33396 #	p 541	A85-34699 #	p 572
A85-33402 #	p 598	A85-34706 #	p 599
A85-33404 #	p 580	A85-34707 #	p 545
A85-33426 #	p 583	A85-34734 #	p 591
A85-33437 #	p 570	A85-34735 #	p 545
A85-33469 * #	p 544	A85-34859 #	p 595
A85-33470 #	p 570		p 599
A85-33471 #	p 570	A85-34974 # A85-34998 #	p 545
A85-33473 * #	p 544		p 592
A85-33474 #	p 598	A85-34999 # A85-35000 #	p 545
A85-33537 #	p 596	A85-35000 # A85-35073 #	p 543
A85-33579 #	p 608	A85-35126 #	p 545
A85-33593 #	p 544	A85-35126 # A85-35127 #	p 545
A85-33630 #	p 599	A85-35127 #	p 611
A85-33752 #	p 570	A85-35129 #	p 545
A85-33753 #	p 570	A85-35129 # A85-35130 *#	p 545
A85-33755 #	p 566	A85-35130 # A85-35132 #	p 546
A85-33763 #	p 566	A85-35135 *#	p 546
A85-33768 #	p 580	A85-35146 #	p 546
A85-33773 #	p 580	A85-35148 #	p 546
A85-33774 #	p 566	A85-35149 #	p 546
A85-33800 #	p 591	A85-35150 #	p 546
A85-33848 #	p 570	A85-35152 #	p 546
A85-33849 #	p 580	A85-35153 #	p 546
A85-33850 #	p 570	A85-35155 #	p 546
A85-33869 #	p 571	A85-35175 #	p 610
A85-33870 #	p 571	A85-35202 #	p 546
A85-33871 #	p 571	A85-35203 *#	p 599
A85-33915 *#	p 611	A85-35251 #	p 572
A85-33999 #	p 566	A85-35253 #	p 572
A85-34005 #	р 580 р 580	A85-35254 #	p 541
A85-34010 #	p 544	A85-35256 #	p 599
A85-34011 #	p 544	A85-35260 #	p 547
A85-34012 * # A85-34013 * #	p 580	A85-35296 #	p 600
A85-34013 #	p 580	A85-35350 * #	p 572
A85-34096 #	p 583	A85-35351 #	p 572
A85-34131 * #	p 609	A85-35352 #	p 572
A85-34193 #		A85-35353 #	p 572
A85-34199 #		A85-35354 #	p 581
A85-34201 #		A85-35448 #	p 581
A85-34217 #		A85-35450 #	p 578
A85-34259 #		A85-35500 #	p 547
A85-34260 #		A85-35524 #	p 596
A85-34261 #		A85-35577 #	p 547
A85-34262 #		A85-35579 #	p 547
A85-34263 #		A85-35580 *#	p 547
A85-34273 #	•	A85-35581 *#	p 547
A85-34379 #		A85-35582 * #	p 547
A85-34426 #	•	A85-35583 * #	p 547
	p 599	A85-35584 #	p 548
	p 566	A85-35585 * #	p 563
	p 571	A85-35586 #	р 548 р 548
A05-34501 1		A85-35587 * #	p 546

A85-34585 #

A85-34661 #

p 578

p 599

A85-35588 # A85-35589 * #

p 573 p 600

A85-35590 * # p 548 A85-35591 # p 548	
A85-35591 # p 548 A85-35592 # p 600	
A85-35593 # p 600	
A85-35742 # p 548 A85-35743 # p 548	
A85-35743 # p 548 A85-35746 # p 600	
A85-35747 # p 548	
A85-35748 # p 573 A85-35749 # p 549	
A85-35749 # p 549 A85-35750 # p 592	
A85-35751 # p 549	
A85-35752 # p 592 A85-35755 # p 549	
A85-35756 # p 549	
A85-35757 # p 549	
A85-35761 # p 592 A85-35762 # p 549	
A85-35763 # p 549	
A85-35764 # p 549	
A85-35765 # p 550 A85-35766 # p 550	
A85-35767 # p 550	
A85-35768 # p 550 A85-35769 # p 550	
A85-35769 # p 550 A85-35771 # p 550	
A85-35773 # p 550	
A85-35774 # p 550 A85-35775 # p 550	
A85-35777 # p 551	
A85-35778 # p 551	
A85-35781 # p 592 A85-35782 # p 551	
A85-35783 # p 551	
A85-35784 # p 551 A85-35787 # p 551	
A85-35787 # p 551 A85-35788 # p 551	
A85-35791 # p 551	
A85-35792 # p 552 A85-35795 # p 552	
A85-35796 # p 610	
A85-35797 # p 583	
A85-35804 # p 592 A85-35810 # p 552	
A85-35817 # p 612	
A85-35818 # p 573 A85-35853 # p 610	
A85-35870 # p 611	
A85-35881 # p 552	
A85-35900 # p 600 A85-35957 # p 608	
A85-35979 * # p 584	
A85-35981 * # p 584 A85-35982 * # p 584	
A85-36143 # p 541	
A85-36144 # p 578	
A85-36147 # p 573 A85-36148 # p 584	
A85-36149 * # p 573	
A85-36150 # p 573 A85-36234 # p 596	
A85-36284 # p 566	
A85-36302 # p 600	
A85-36321 # p 600 A85-36335 # p 552	
A85-36339 # p 552	
A85-36340 # p 552 A85-36341 # p 553	
A85-36342 # p 553	
. A85-36344 # p 553	
A85-36404 # p 553 A85-36414 # p 601	
A85-36415 # p 553	
A85-36419 # p 592	
A85-36421 # p 541 A85-36426 # p 567	
A85-36429 # p 567	
A85-36430 # p 567 A85-36483 # p 584	
A85-36484 # p 584	
A85-36509 # p 567	
A85-36510 # p 567	
AOC 00570 # 0 504	

A85-36573 # p 584

	585 601	1
	553	
	585	
	573	
N85-25168 # I	541	
N85-25169 # F	542	
	o 542 o 542	
	601	
N85-25173 #	p 554	
	p 554 p 554	
N85-25176 * #	p 554	
	p 554	
	p 554 p 555	
N85-25180 #	p 555	
	p 555 p 585	
	p 555	
N85-25184 #	p 555	
N85-25185 * # N85-25186 #	p 555 p 585	
	p 555	
N85-25188 #	p 542	
N85-25189 # N85-25190 #	p 542 p 593	
N85-25191 #	p 563	
N85-25192 #	p 542	
N85-25193 # N85-25194 #	p 567 p 563	
N85-25196 #	p 542	
N85-25197 # N85-25198 #	p 542 p 596	
N85-25199 #	p 563	
N85-25200 #	p 556	
N85-25201 * # N85-25202 * #	p 556 p 556	
N85-25203 * #	p 556	
N85-25204 * # N85-25205 * #	p 556 p 557	
N85-25206 * #	p 557	
N85-25208 * #	p 557	
N85-25209 * # N85-25210 * #	p 557 p 557	
N85-25212 *#	p 557	
N85-25213 * # N85-25214 * #	p 557 p 557	
N85-25214 * # N85-25215 * #	p 557 p 558	
N85-25218 #	p 558	
N85-25219 # N85-25220 * #	p 558 p 563	
N85-25221 #	p 563	
N85-25222 #	p 563	
N85-25223 # N85-25224 #	р 563 р 564	
N85-25225 #	p 564	
N85-25226 # N85-25229 #	p 564 p 564	
N85-25230 #	p 564	
N85-25231 #	p 564	
N85-25236 # N85-25237 * #	p 567 p 568	
N85-25238 #	p 568	
N85-25241 # N85-25242 #	p 568 p 573	
N85-25242 #	p 574	
N85-25244 #	p 574	
N85-25245 # N85-25246 #	p 574 p 574	
N85-25247 * #	p 574	
N85-25248 * #	p 574 p 574	
N85-25250 * # N85-25251 #	p 574 p 575	
N85-25252 #	p 575	
N85-25253 # N85-25254 #	p 575 p 575	
N85-25255 #	p 575	
N85-25256 #	p 575	
N85-25257 # N85-25258 #		
1100-20200 #	P 0.0	

NOT 05050 # -	. 576
	576 576
	581
N85-25262 * #	581
	581
	p 581 p 582
1403-23200 #	p 582 p 585
N85-25268 #	p 585
	p 585
	p 586
	p 593 p 593
N85-25275 #	p 593
	p 593
	p 595 p 596
N85-25439 # N85-25448 #	p 596 p 596
N85-25478 #	p 597
N85-25539 #	p 597
N85-25545 # N85-25552 #	p 601 p 601
N85-25553 #	p 601
N85-25616 #	p 542
N85-25638 #	p 542
N85-25696 #	p 602 p 602
N85-25700 # N85-25759 #	p 602
N85-25772 #	p 602
N85-25773 #	p 602
N85-25774 #	p 602
N85-25776 # N85-25777 #	p 603 p 603
N85-25778 #	p 603
N85-25784 #	p 603
N85-25785 #	p 597
N85-25787 # N85-25788 #	p 603 p 603
N85-25792 * #	p 604
N85-25794 * #	p 604
N85-25795 * #	p 604
N85-25801 # N85-25875 * #	р 604 р 604
N85-25883 * #	p 604
N85-25885 * #	p 604
N85-25894 * #	p 605
N85-25895 * # N85-25899 #	p 605 p 605
N85-25907 #	p 605
N85-25911 #	p 605
N85-25957 #	p 609
N85-25963 # N85-25985 * #	р 609 р 609
N85-26221 * #	p 610
N85-26316 #	p 611
N85-26320 * #	p 612
N85-26358 # N85-26440 * #	p 612 p 612
N85-26590 * #	p 613
N85-26595 * #	p 576
N85-26602 * #	p 564
N85-26605 * # N85-26608 * #	р 576 р 576
N85-26610 * #	p 543
N85-26611 #	p 543
N85-26613 #	p 558
N85-26616 # N85-26618 #	p 605 p 582
N85-26622 #	p 576
N85-26623 #	p 558
N85-26624 #	p 558
N85-26626 # N85-26627 #	р 558 р 576
N85-26628 #	
N85-26629 #	
N85-26630 #	p 586
N85-26631 #	
N85-26632 # N85-26633 #	
N85-26634 #	
N85-26636 #	•
N85-26637 #	

p 543

N85-26637

N85-26638

N85-26639

4...

N85-26759 * # p 593
N85-26760 * # p 594
N85-26761 # p 594
N85-26762 # p 594
N85-26764 # p 594
N85-26764 # p 594
N85-26765 # p 595
N85-26964 * # p 597
N85-26993 * # p 597
N85-26996 * # p 597
N85-27009 # p 598
N85-27012 * # p 598
N85-27012 * # p 598
N85-27012 * # p 598
N85-27019 * # p 596
N85-27061 # p 562
N85-27061 # p 562
N85-27062 # p 606
N85-27062 # p 606
N85-27063 # p 562
N85-27114 # p 606
N85-27119 # p 607
N85-27119 # p 607
N85-27119 # p 607
N85-27118 # p 607
N85-2718 # p 607
N85-27218 # p 607
N85-2728 * # p 608
N85-27237 # p 608
N85-27238 # p 608
N85-27237 # p 608
N85-27238 # p 608
N85-27264 # p 611
N85-27666 # p 611
N85-27664 # p 611
N85-277664 # p 611
N85-27766 # p 611
N85-277664 # p 611
N85-277664 # p 611
N85-277664 # p 612
N85-27726 # p 613
N85-27726 # p 578
N85-27731 # p 594
N85-27731 # p 594
N85-27731 # p 594
N85-27731 # p 594
N85-27731 # p 597
N85-27731 # p 597

1. Report No. NASA SP-7037(191)	2. Government Accessi	on No.	3. Recipient's Catalog	No.
4. Title and Subtitle			5. Report Date September 19	o E
Aeronautical Engineering A Continuing Bibliograph	y (Supplement 19	1)	6. Performing Organiz	
7. Author(s)			8. Performing Organiza	stion Report No.
			10. Work Unit No.	
9. Performing Organization Name and Address	Conna Adultitation			
National Aeronautics and Washington, D.C. 20546	Space Administr		11. Contract or Grant	
12. Sponsoring Agency Name and Address			13. Type of Report an	d Period Covered
3 3 3 3		<u> </u> -	14. Sponsoring Agency	Code
			oponsog , rgency	
15. Supplementary Notes		· · · · · · · · · · · · · · · · · · ·		
16. Abstract				
This bibliography lists into the NASA scientific	499 reports, art and technical i	icles and other donformation system	ocuments introd in August 1985	uced •
17. Key Words (Suggested by Author(s))		18. Distribution Statement		
Aeronautical Engineering Aeronautics Bibliographies		Unclassified - !	Unlimited	
19. Security Classif, (of this report)	20. Security Classif. (o	f this page)	21. No. of Pages	22. Price*
Unclassified	Unclassifie	d	146	\$6.00 HC