

NAG 2-350

1N-61-CR

51750

137P.

STAR
Not TTS

**TOWARD REAL-TIME
PERFORMANCE BENCHMARKS
FOR ADA**

Russell M. Clapp

Louis Duchesneau

Richard A. Volz

Trevor N. Mudge

Timothy Schultze

July 1986

(NASA-CR-180125) TOWARD REAL-TIME
PERFORMANCE BENCHMARKS FOR ADA (Michigan
Univ.) 137 p CSCL 09B

N87-16529

Unclas
G3/61 43381

Robot Systems Division

**Center for Research
on Integrated Manufacturing**

College of Engineering
The University of Michigan
Ann Arbor, Michigan 48109 USA



**TOWARD REAL-TIME
PERFORMANCE BENCHMARKS
FOR ADA^{1,2}**

(Second Edition)

**Russell M. Clapp
Louis Duchesneau
Richard A. Volz
Trevor N. Mudge
Timothy Schultze**

**Department of Electrical Engineering and Computer Science
The University of Michigan
Ann Arbor, Michigan 48109**

July 1986

CENTER FOR RESEARCH ON INTEGRATED MANUFACTURING

Robot Systems Division

COLLEGE OF ENGINEERING

THE UNIVERSITY OF MICHIGAN

¹Ada is a registered trademark of the Department of Defense.

²This work was partially sponsored by Land System Division of General Dynamics and NASA.

TABLE OF CONTENTS

1. Introduction	1
2. Review of Ada Time Units	3
3. Measurement Techniques	4
3.1 Isolation of Features	4
3.2 Basic Measurement Accuracy	5
3.3 Operating System Interference	9
3.4 Resolution of Measurements	12
4. Features to be Measured	13
4.1 Subprogram Overhead	13
4.2 Dynamic Allocation of Objects	14
4.3 Exceptions	15
4.4 Task Elaboration, Activation, and Termination	15
4.5 Task Synchronization	16
4.6 Clock Function Overhead	16
4.7 Arithmetic for types TIME and DURATION	17
4.8 Scheduling Considerations	17
4.8.1 Delay and Scheduling Measurements	19
4.8.1.1 Minimum Delay Overhead	19
4.8.1.2 Fixed Interval vs Preemptive Delay Scheduling	20
4.8.1.3 Compensation for Minimum Delay Overhead	20

4.9 Memory Deallocation and Garbage Collection	21
4.10 Interrupt Response Time	22
5. Results	23
5.1 Subprogram Overhead	24
5.2 Dynamic Allocation of Objects	25
5.3 Exceptions	26
5.4 Task Elaboration, Activation, and Termination	26
5.5 Task Synchronization	26
5.6 Clock Function Overhead and Resolution	27
5.7 Arithmetic for types TIME and DURATION	27
5.8 Delay and Scheduling Measurements	27
5.9 Storage Deallocation and Garbage Collection	28
6. Summary and Conclusion	28
7. Acknowledgements	29
8. References	30
FIGURES	31
APPENDIX A	33
APPENDIX B	37
APPENDIX C	55
APPENDIX D	72

TOWARD REAL-TIME PERFORMANCE BENCHMARKS FOR ADA^{1,2}

by

Russell M. Clapp
Louis Duchesneau
Richard A. Volz
Trevor N. Mudge
Timothy Schultze

The Robotics Research Laboratory
The College of Engineering
The University of Michigan
Ann Arbor, Michigan 48109

Abstract

This paper addresses the issue of real-time performance measurements for the Ada programming language through the use of benchmarks. First, the Ada notion of time is examined and a set of basic measurement techniques are developed. Then a set of Ada language features believed to be important for real-time performance are presented and specific measurement methods discussed. In addition, other important time related features which are not explicitly part of the language but are part of the run-time system are also identified and measurement techniques developed. The measurement techniques are applied to the language and run-time system features and the results are presented.

1. Introduction

"Ada is the result of a collective effort to design a common language for programming large scale and real-time systems." So states the foreword to the Ada Language Reference Manual [1]. Examples of real-time systems include the avionic system in an airplane, the system that controls and commands a robot, and even the controller for a video game. The common denominator among these applications is the need to meet a variety of real-time constraints. While Ada was intended for such applications, there is nothing in the Language Reference Manual (LRM) which ensures that Ada programs, regardless of processor speed, will have the performance to accommodate the real-time constraints of particular applications. The Ada Compiler Validation Capability (ACVC) suite of programs was established to validate the form and meaning of programs written in Ada, but was not intended to specify the size or the speed of their object code, or the precise nature of their task scheduling mechanisms, all of which are critical to real-time performance. The language contains mechanisms intended for real-time applications but

¹Ada is a registered trademark of the Department of Defense.

²This work was partially sponsored by Land System Division of General Dynamics and NASA.

leaves performance issues to supplemental measurement. This paper addresses the issue of real-time performance measurement, particularly the issues of time measurement and scheduling for which adequate requirements for real-time applications are *not* explicitly stated in the LRM.

Benchmarks provide a direct way to measure performance. This paper will explore the design and use of a set of benchmarks suitable for measuring the real-time performance of the code produced by an Ada compiler. Benchmarking can be approached in two ways:

- develop a composite benchmark, such as the Whetstone or the Dhrystone [2, 3], or,
- develop a set of benchmarks, each measuring the performance of a specific feature of the implementation, [4].

The former is easier to apply, but no single composite can capture all of the information required for even a modest spectrum of real-time applications. Moreover, detailed knowledge of the performance of individual features is often required for applications planning. In addition, such knowledge will be useful in understanding the relation between real-time performance, language constructs, and compiler implementation. Therefore, our approach will concentrate on techniques for measuring the performance of individual language features.

The development of benchmarks to measure the performance of individual language features involves a number of complex operations, including:

- isolation of the feature to be measured;
- achieving measurement accuracy;
- achieving measurement repeatability;
- elimination of underlying operating system interference from
 - time slicing,
 - daemons,
 - paging.

Each of these operations is considered in this paper. In addition to the performance of individual language features there are other real-time performance measurements that are associated with the run-time system. These include measurements of the scheduling and storage management algorithms.

This paper focuses on features from the language and run-time system believed to be important for real-time performance, concentrating not only on the benchmarks, but on the basic measurement techniques used. A comprehensive effort to acquire benchmark programs and provide an extensive database of comparative results on all major Ada compilers is being conducted under the auspices of the ACM Special Interest Group in Ada [5]. Most of the benchmark tests presented in this paper were contributed to that effort during the summer of 1985. The remainder of the tests, those developed during Fall of 1985, were contributed in Winter of 1986.

The development and interpretation of measurement techniques for real-time programming is based upon the Ada notion of time. Section 2 reviews this notion. Section 3 presents techniques for achieving basic measurement accuracy, isolating the features to be measured, and determining the interference of operating system functions. Section 4

presents the set of features believed to be important for real-time performance, discusses why they are considered to be important, and describes the measurements to be made by the benchmark. Particular focus is given to scheduling operations and time measurements. Section 5 then presents the results of the benchmark tests for several compilers: Verdex Versions 4.06, 5.1 and 5.2, running with Unix 4.2 bsd on a VAX 11/780, DEC VAX Ada Version 1.1 running with Micro VMS 4.1 on a Microvax II, DEC VAX Ada Version 1.3 running with VMS 4.4 on a VAX 11/780, and Alslys Version 1.0 running with Aegis Version 9.2 on an Apollo DN 660. It should be noted that these versions of the compilers are intended for time-shared use, *not* for real-time applications. Therefore the results should not be interpreted with real-time performance in mind. At the time of this writing, however, these were the principal Ada compilers available to the authors and the results do help illustrate the methods presented. The parameters obtained also give an indication of the areas in which users should look for improvements in cross-compilers intended for real-time applications.

2. Review of Ada Time Units

The Ada LRM defines several entities that relate to time, its representation within Ada programs, and the execution of Ada programs. These include:

- (1) The data type `TIME`, objects of which type are used to hold an internal representation of an absolute point in time.
- (2) The data type `DURATION`, objects of which type are used to hold values for intervals of time.
- (3) A predefined package, `CALENDAR`, which provides functions to perform arithmetic on objects of type `TIME` or `DURATION`.
- (4) A predefined function, `CLOCK`, which returns a value of type `TIME` corresponding to the current time.
- (5) `DURATION'SMALL`, which gives an indication of the smallest interval of time which can be represented in a program. It is required to be less than or equal to 20 milliseconds, with a recommendation that it be as small as 50 microseconds.
- (6) The value `SYSTEM.TICK`, which is defined as the basic system unit of time.
- (7) The operation `delay` which allows a task to suspend itself for a period of time.

The semantics associated with the first three of these entities are clear. Those of the last four warrant some discussion.

Values of type `DURATION` are fixed point numbers, and thus are integer multiples of the constant `DURATION'SMALL`. `DURATION` objects are only *data representations* of time. They do not imply in any way actual performance of a system for time measurements or scheduling. There is no required relation between the clock resolution time and `DURATION'SMALL`. For example on the Verdex and Telesoft compilers for a VAX Unix system, `DURATION'SMALL` is 61 microseconds, while the timer resolutions are 10 milliseconds and 1 second respectively.

The `CLOCK` function generally presumes an underlying clock or timer which is periodically updated at some rate undefined by the LRM. We call this period the *resolution* time of the system. `CLOCK` simply returns the value of time associated with the current value of the underlying timer. If the execution time of `CLOCK` is less than the time resolution, successive evaluations of `CLOCK` may return the same value.

The term "basic system unit of time" is not very specific. One might think that it means the basic CPU clock cycle. However, the constant `SYSTEM.TICK` is used by several compiler vendors to hold the value of the resolution of time measurements available from the `CLOCK` function.

In addition to the above, an implementation may have other important time related parameters which are not identified in the LRM. For example, some validated Ada implementations frequently insert sizable delays in conjunction with the `delay` statement which are neither directly specified by the programmer, nor caused by system load, but are present simply for convenience in the implementation of the compiler and run-time system. Parameters in this category will be identified in the discussion that follows and techniques for measuring them will be presented.

3. Measurement Techniques

There are two basic techniques for measuring the time to perform an operation. The first is to isolate the operation and make time measurements before and after performing it. For this to be adequate, the time resolution of an individual measurement must be considerably less than the time required by the operation to be measured. Unfortunately, this is typically not the case and an alternative method must be used. The second technique, and the one used here, is to execute the operation a large number of times, taking time readings only at the beginning and the end, and obtaining the desired time by averaging.

While this sounds simple and straightforward, there are a number of complications which must be handled carefully if the results obtained are to be meaningful:

- isolation of the feature to be measured and avoidance of compiler optimizations which would invalidate the measurement;
- obtaining sufficient accuracy in the measurement;
- avoidance of operating system distortions;
- obtaining repeatable results.

These issues are dealt with in the subsections below.

3.1. Isolation of Features

The basic technique for isolating a specific feature to be measured from other features of the language is to use two execution frames, a control loop and a test loop which differ only by the feature whose execution time is to be measured. Thus, a difference of execution times between the control loop and the test loop theoretically yields the time of the function being measured. Code optimization, however, can distort benchmark results by removing code from test loops, eliminating procedure calls or performing folding. The benchmark programs, therefore, must utilize techniques to thwart code optimizers.

The key to avoiding these problems is to not let the compiler see constants or expressions in the loops whose times are being measured. For example, instead of using a `for` loop with a constant iteration limit, a `while` loop is used with the termination condition being the equality of the index variable to an iteration variable. The index variable is incremented by a procedure, the body of which is defined in the body of a separate package. The iteration variables are declared and initialized in the specification of a library package. Since the iteration values are kept in variables (not

constants), and the body of the increment procedure is hidden in the body of the package, there is no way the benchmark loops can be removed by optimization as long as the package specification and body are compiled separately with the body being compiled after the benchmarking unit.

Similarly, the compiler must be prevented from removing the execution of the feature being tested from the loop or eliminating the loop entirely from the control loop which does not contain the feature. To ensure that these problems do not happen, control functions are inserted into both loops and the feature being measured is placed in a subprogram called from a library unit [6]. Again, if the bodies of these subprograms are compiled separately, and after the benchmark itself, there is no way for a compiler to determine enough information to perform optimization and remove anything from either the control or test loops. These techniques will be evident in the benchmarks described below.

The loops must each be executed N times, as discussed in the next section, to produce the desired accuracy. The form of the test loop is

```

T1 := CLOCK;
while I < N loop
  control functions;
  DO_SEPARATE_PROC_F ; -- the function F whose time is being measured
  INCREMENT(I);          (L1)
end loop;
T2 := CLOCK;
Tm := T2 - T1;

```

The control functions and subprogram call to increment I are included to thwart code optimizers. The control frame would be identical to this except that a separately compiled function DO_SEPARATE_PROC_NULL would replace DO_SEPARATE_PROC_F.

3.2. Basic Measurement Accuracy

Knowledge of both the resolution of a time measurement and the variability of the time needed to make a time measurement are required to determine the number of iterations needed to obtain a parameter measurement within a given tolerance. Let τ be the basic time resolution unit in terms of which all time measurements are made. Then, the value returned by the CLOCK function at time t is

$$\left\lfloor \frac{t + \tau_c \pm \tau_r}{\tau} \right\rfloor \cdot \tau, \quad (1)$$

where $\lfloor x \rfloor$ is the "floor" function (the largest integer less than or equal to x), τ_c is the nominal time required to perform the CLOCK function, and τ_r is a variable indicating a (hopefully) small random variation in the time required to perform the CLOCK function. Since a difference of CLOCK measurements will be used, τ_c will subtract out of the equations to be developed and can be ignored. It is assumed in all of the equations that follow that τ_r is small in comparison to τ and can also be ignored. In any application, however, this assumption must be verified. One of the tests described in the Sec. 4 can be used for this verification.

If the time required to execute the loop excluding F is T_0 , and the time required to perform function F is T_F , i.e., T_F is the time we are trying to ascertain, then the difference between the values returned by the two calls to the CLOCK function above will be

$$T^m = N \cdot (T_0 + T_F) \pm \delta \cdot \tau, \quad (2)$$

where

$$0 \leq \delta < 1.$$

Then T_F is given by

$$T_F = \frac{T^m}{N} - T_0 \pm \frac{\delta \cdot \tau}{N}. \quad (3)$$

Thus, the accuracy of the measurement is determined by

$$\frac{\delta \cdot \tau}{N} < \frac{\tau}{N}. \quad (4)$$

Once the time resolution unit, τ , is determined, the number of iterations can be chosen to provide the accuracy desired. However, one must be aware of cumulative error buildup, and if T_0 is obtained by a similar type of measurement, one must increase N for both measurements.

In order to measure τ , a call to the CLOCK function is placed in a loop which is executed a large number of times. Each value of time obtained is placed in an array. We will now show that the second difference of the values obtained will evaluate either to zero or to the time resolution unit.

Let the time to complete one execution of the loop be

$$T_{loop}(1) = n \cdot \tau + \delta \cdot \tau \text{ where } n \text{ is an integer and } 0 \leq \delta < 1. \quad (5)$$

Without loss of generality consider that the first execution of the loop begins at time zero. Then the time at the end of the k th iteration will be

$$T_{loop}(k) = k \cdot n \cdot \tau + k \cdot \delta \cdot \tau \quad (6)$$

and the measured time will be

$$T^m(k) = k \cdot n \cdot \tau + [k \cdot \delta] \cdot \tau \quad (7)$$

since the times returned are a multiple of the CLOCK resolution, τ . The first difference of the measured times can be written,

$$\Delta T^m(k) = T^m(k+1) - T^m(k) = n \cdot \tau + \{[(k+1) \cdot \delta] - [k \cdot \delta]\} \cdot \tau. \quad (8)$$

We note that since k is an integer and δ lies in $[0,1)$ we have,

$$[(k+1) \cdot \delta] - [k \cdot \delta] = 0 \text{ or } 1. \quad (9)$$

In the second difference of the times measured by the CLOCK function the $n \cdot \tau$ in (8) will subtract out to yield,

$$H(\delta, k) = \Delta T^m(k) - \Delta T^m(k-1) = \{[(k+1) \cdot \delta] - 2 \cdot [k \cdot \delta] + [(k-1) \cdot \delta]\} \cdot \tau \quad (10)$$

Now, if $H(\delta, k)$ is plotted as a continuous function of k with δ as some fixed constant in the interval $[0,1)$, the periodic waveform of Fig. 1 is obtained with $1/\delta$ as the period.

The value x in Fig. 1 is the interval of k for each period where $H(\delta, k)$ is equal to τ or $-\tau$. The function is equal to zero when it is not τ or $-\tau$, so for each period, this interval of k is $y = 1/\delta - 2 \cdot x$. The value of y for $H(\delta, k)$ is dependent on the value of δ . To determine y consider the three floor function terms that comprise $H(\delta, k)$. Observe that, because of the coefficient of -2 on the second term, the function is equal to zero only when all three terms evaluate to the same value or three consecutive integers. This implies that $H(\delta, k)$ is equal to τ or $-\tau$ only when two of the terms are equal and the third term is one greater or one less. Rewriting the three terms in $H(\delta, k)$ as follows:

$$\lfloor k \cdot \delta + \delta \rfloor, \quad \lfloor k \cdot \delta \rfloor, \quad \lfloor k \cdot \delta - \delta \rfloor, \quad (10.1)$$

it is easy to see that for all three terms to be equal, it is necessary that $\delta < 1/2$. Also, it can be observed that for all three terms to have different values it is necessary that $\delta > 1/2$. If $\delta = 1/2$, neither case applies, and two of the three terms are always equal. Therefore, there are three cases to consider when determining the value of y . The simple case is when $\delta = 1/2$. Since $H(\delta, k)$ is never equal to zero in this case, $y = 1/\delta - 2 \cdot x = 0$, implying that $x = 1/2 \cdot \delta = 1$.

The second case to consider is when $\delta < 1/2$. To find the interval of k for which all three terms in (10.1) are equal, let $k \cdot \delta - \delta$ equal some integer m . Then, since $\delta < 1/2$, $\lfloor k \cdot \delta + \delta \rfloor = m$ and $\lfloor k \cdot \delta \rfloor = m$. To find y let $(k + y) \cdot \delta + \delta = m + 1$ i.e. the point where the function steps up by τ . When this is true, $\lfloor (k + y) \cdot \delta - \delta \rfloor = m$ and $\lfloor (k + y) \cdot \delta \rfloor = m$ and $H(\delta, k)$ is no longer equal to zero. So,

$$(k + y) \cdot \delta + \delta = m + 1 \quad (10.2)$$

$$\therefore (k \cdot \delta - \delta) + y \cdot \delta = m + 1 - 2 \cdot \delta \quad (10.3)$$

$$\text{i.e., } m + y \cdot \delta = m + 1 - 2 \cdot \delta \quad (10.4)$$

$$\therefore y = 1/\delta - 2 \quad (10.5)$$

and then $y = 1/\delta - 2 \cdot x = 1/\delta - 2$ implying that $x = 1$.

A similar analysis is performed for the third case when $\delta > 1/2$. In this case $H(\delta, k)$ is zero when the terms of (10.1) evaluate to three consecutive integers. Let $k \cdot \delta + \delta = m$ so that $\lfloor k \cdot \delta \rfloor = m - 1$ and $\lfloor k \cdot \delta - \delta \rfloor = m - 2$. Again, let $y = 1/\delta - 2 \cdot x$ and then let $(k + y) \cdot \delta - \delta = m - 1$. When this is true, $\lfloor (k + y) \cdot \delta \rfloor = m - 1$ and $\lfloor (k + y) \cdot \delta + \delta \rfloor = m$ and the function is no longer equal to zero. So

$$(k + y) \cdot \delta - \delta = m - 1 \quad (10.6)$$

$$\therefore (k \cdot \delta + \delta) + y \cdot \delta = m - 1 + 2 \cdot \delta \quad (10.7)$$

$$\text{i.e., } m + y \cdot \delta = m - 1 + 2 \cdot \delta \quad (10.8)$$

$$\therefore y = 2 - 1/\delta \quad (10.9)$$

and then $y = 1/\delta - 2 \cdot x = 2 - 1/\delta$ implying that $x = 1/\delta - 1$. This completes the analysis of $H(\delta, k)$ when k is a continuous variable. However, the function in (10) is not continuous, but discrete for integer values of k . The second difference then, is a sampling of the waveform in Fig. 1. This sampling yields one of the following sequences,

$$\dots, 0, \tau, -\tau, 0, \dots, 0, \tau, -\tau, 0, \dots, 0, \tau, -\tau, 0, \dots \quad (11a)$$

when $\delta < 1/2$, or

$$\dots, 0, -\tau, \tau, 0, \dots, 0, -\tau, \tau, 0, \dots, 0, -\tau, \tau, 0, \dots \quad (11b)$$

when $\delta > 1/2$. When $\delta = 1/2$, there are no zeros in the sequence. Also the number of zeros between any two $(\tau, -\tau)$ pairs can vary by 1.

To see how the sequences of (11) are obtained, consider the period of the waveform in Fig. 1 and the values of x and y . Since $\delta < 1$, the period of the waveform, $1/\delta$, is greater than 1. In the case where $\delta < 1/2$, $x = 1$ and it is easy to see how sampling the waveform for integer values of k produces the sequence of (11a).

To demonstrate that the sequence of (11b) is obtained when $\delta > 1/2$, it will be shown that a sample value of 0 can never follow a sample value of $-\tau$. Also, it is not possible to sample two consecutive values of $-\tau$ or two of τ .

Consider the values associated with the waveform in Fig. 1 as discussed above. Since, $1/2 < \delta < 1$, the period is bounded by $1 < 1/\delta < 2$. The value of x is $1/\delta - 1$, and y is $2 - 1/\delta$. Recall that y is the length of the period where the function is zero. Also, note that $x + y = 1$. This ensures that, if a value of τ is sampled at some point on the curve, the next point where the curve is equal to τ is a distance greater than $x + y$ away or a distance less than x away. Since $x < 1$, $x + y = 1$, and the curve is sampled at integer points, a sample of τ may not immediately follow a sample of τ . The same is true for samples of $-\tau$. Similar reasoning also shows that a sample of 0 may not follow a sample of $-\tau$. Because the sample interval is 1 and $x + y = 1$, a sample of $-\tau$ is always followed by a sample of τ . However, a sample of 0 or $-\tau$ may follow a sample of τ depending on the relative values of x and y .

The approximate number of zeros between the $(\tau, -\tau)$ pairs in (11) can also be determined. In the case where $\delta \leq 1/2$, the number of zeros is

$$L_0 = 1/\delta - 2 \quad (12a)$$

This follows because $1/\delta > 2$ and L_0 is the number of samples in one period, less the two samples for τ and $-\tau$.

For the $\delta > 1/2$ case, we show that $H(\delta, k) = -H(1 - \delta, k)$. First note that if j is an integer and $\epsilon > 0$, $\lfloor j - \epsilon \rfloor = j - 1 - \lfloor \epsilon \rfloor$. Now let $\gamma = 1 - \delta$ implying that $\delta = 1 - \gamma$. For the $\delta > 1/2$ case then, $\gamma < 1/2$. Substituting for δ in each of the three terms in (10.1) yields

$$\alpha_{+1} = \lfloor (k + 1) \cdot \delta \rfloor = \lfloor (k + 1) \cdot (1 - \gamma) \rfloor \quad (12.1)$$

$$= \lfloor (k + 1) - (k + 1) \cdot \gamma \rfloor \quad (12.2)$$

$$= k + 1 - 1 - \lfloor (k + 1) \cdot \gamma \rfloor, \quad (12.3)$$

and

$$\alpha_0 = \lfloor k \cdot \delta \rfloor = \lfloor k \cdot (1 - \gamma) \rfloor \quad (12.4)$$

$$= \lfloor k - k \cdot \gamma \rfloor \quad (12.5)$$

$$= k - 1 - \lfloor k \cdot \gamma \rfloor, \quad (12.6)$$

and

$$\alpha_{-1} = \lfloor (k-1) \cdot \gamma \rfloor = \lfloor (k-1) \cdot (1-\gamma) \rfloor \quad (12.7)$$

$$= \lfloor (k-1) - (k-1) \cdot \gamma \rfloor \quad (12.8)$$

$$= k-1-1-\lfloor (k+1) \cdot \gamma \rfloor \quad (12.9)$$

Combining (12.3), (12.6) and (12.9) we get

$$H(\delta, k) = \alpha_{+1} - 2\alpha_0 + \alpha_{-1} \quad (12.10)$$

$$= k - \lfloor (k+1) \cdot \gamma \rfloor - 2 \cdot k + 2 + 2 \cdot \lfloor k \cdot \gamma \rfloor + k - 2 - \lfloor (k-1) \cdot \gamma \rfloor \quad (12.11)$$

$$= -\lfloor (k+1) \cdot \gamma \rfloor + 2\lfloor k \cdot \gamma \rfloor - \lfloor (k-1) \cdot \gamma \rfloor \quad (12.12)$$

$$= -H(1-\delta, k) \quad (12.13)$$

Thus, from (12a), the number of zeros in this case is simply

$$L_0 = \frac{1}{1-\delta} - 2 \quad (12b)$$

The above result also explains why the sequence of (11a) is the negative of the sequence of (11b).

L_0 , then, can be controlled empirically by adding instructions to the loop calling the CLOCK function. This procedure adjusts the value of δ .

We note that if n in the above equations is zero, then a first difference measurement will suffice, yielding a string of zeros with r appearing occasionally. The only purpose of taking the second difference was to eliminate n .

This second differencing procedure gives a reliable technique for measuring the resolution time of the CLOCK function. As will be seen below, this technique is also useful for measuring a number of other parameters associated with the real-time performance of a system.

3.3. Operating System Interference

The isolation of the feature to be measured from other language features and code optimization is not the only isolation which must be achieved. The timing of the feature to be measured must also be isolated from times of other user processes or of the operating system itself. Since the CLOCK function measures absolute time, any other processes executing during the test, e.g., in a time shared mode, would contribute to the measured time and thus distort the results. Some operating systems, e.g., Unix, provide a timing function which nominally measures only the time of the processes being tested, excluding the times of the operating systems or other user processes. Not all operating systems can be expected to have this function, however, and even for those that do, there is a question of how precisely this calculation is made. Therefore, benchmark tests should be run on a system with no other user processes in concurrent execution and with all daemon processes disabled. A consequence of this requirement is that no output should be generated by a benchmark until all timing is completed because a request for output could create an independent process that runs concurrently with the benchmark.

Even with this disabling of daemon processes and running on a single user system, there are still timing anomalies to be detected and measured, most notably time sharing activities of the operating system. The operating system can still be expected to interrupt the benchmark periodically, check the queue for other processes waiting to run, and return control to the benchmark process. Also, for sufficiently high use of memory,

operating system paging functions may be invoked. However, except for memory allocation/deallocation tests, benchmarks can usually be designed to use less memory than the size which will cause paging activity. The frequency and duration of these operating system actions must be determined and taken into account in the timing calculations.

We begin by analyzing the effect of a function F_{os} which periodically intrudes on the operation of the benchmark. Let the function F_{os} require a constant T_{os} seconds and occur with period T_p . Make the following definitions:

$$\begin{aligned} T_c &= \text{actual time required to execute the control loop } N \text{ times,} \\ T_{cf} &= \text{actual time required to execute the control loop and } F, N \\ &\quad \text{times,} \\ n_c &= \text{number of times } F_{os} \text{ is executed during } T_c, \\ n_{cf} &= \text{number of times } F_{os} \text{ is executed during } T_{cf}, \\ T_c^m &= \text{measured time for } T_c, \\ T_{cf}^m &= \text{measured time for } T_{cf}, \end{aligned}$$

It then follows that

$$T_c = N \cdot T_0 + n_c \cdot T_{os} \quad (13)$$

$$T_{cf} = N \cdot (T_0 + T_F) + n_{cf} \cdot T_{os} \quad (14)$$

Since the measured times must be multiples of the time resolution τ , we have

$$T_c^m = T_c + \delta_c \cdot \tau \quad (15)$$

$$T_{cf}^m = T_{cf} + \delta_{cf} \cdot \tau \quad (16)$$

where $-1 < \delta_c, \delta_{cf} < 1$. Then, letting the calculated time difference be $T_d = T_{cf}^m - T_c^m$, it is straightforward to obtain

$$T_F = \frac{T_d}{N} - \frac{(n_{cf} - n_c)}{N} \cdot T_{os} - (\delta_{cf} - \delta_c) \cdot \frac{\tau}{N} \quad (17)$$

Next, we observe that n_c and n_{cf} must be integers and hence that

$$n_c = \frac{T_c}{T_p} + \epsilon_c \quad (18)$$

$$n_{cf} = \frac{T_{cf}}{T_p} + \epsilon_{cf} \quad (19)$$

for some $-1 < \epsilon_c, \epsilon_{cf} < 1$. And then

$$n_{cf} - n_c = \frac{1}{T_p} \cdot \left[N \cdot T_F + (n_{cf} - n_c) \cdot T_{os} \right] + \epsilon_{cf} - \epsilon_c \quad (19.1)$$

Let $\beta = \frac{T_{os}}{T_p}$, and simplify to get

$$n_{cf} - n_c = \frac{N \cdot T_F}{T_p} + (n_{cf} - n_c) \cdot \beta + \epsilon_{cf} - \epsilon_c \quad (19.2)$$

Solving for $n_{cf} - n_c$ yields

$$(n_{cf} - n_c) = \frac{N \cdot T_F}{T_p \cdot (1 - \beta)} + \frac{1}{1 - \beta} \cdot (\epsilon_{cf} - \epsilon_c) \quad (19.3)$$

Combine with (17) to get

$$T_F = \frac{T_d}{N} - T_F \cdot \frac{T_{os}}{T_p \cdot (1 - \beta)} - \frac{T_{os} \cdot (\epsilon_{cf} - \epsilon_c)}{N \cdot (1 - \beta)} - (\delta_{cf} - \delta_c) \cdot \frac{\tau}{N} \quad (19.4)$$

which can be simplified to

$$\left(1 + \frac{\beta}{1 - \beta}\right) \cdot T_F = \frac{T_d}{N} - \frac{T_{os} \cdot (\epsilon_{cf} - \epsilon_c)}{N \cdot (1 - \beta)} - (\delta_{cf} - \delta_c) \cdot \frac{\tau}{N} \quad (19.5)$$

Since $1 + \frac{\beta}{1 - \beta} = \frac{1}{1 - \beta}$, multiply both sides by $1 - \beta$ to get

$$T_F = \frac{T_d}{N} \cdot (1 - \beta) + 2 \cdot \epsilon \cdot \frac{T_{os}}{N} + 2 \cdot \delta \cdot (1 - \beta) \cdot \frac{\tau}{N} \quad (20)$$

for some $-1 < \delta, \epsilon < 1$ where

$$\beta = \frac{T_{os}}{T_p} < 1$$

The two right most terms in (20) can be made arbitrary small by choosing N sufficiently large. The effect of β shows that the results previously obtained in (3) are pessimistic and that a correction can be applied if T_p and T_{os} can be determined.

Estimates of T_p and T_{os} can be obtained by the same second differencing technique described above for obtaining the resolution time of the CLOCK function. Assume, for the moment, that T_{os} satisfies the relation $T_{os} \gg \tau$, and that $T_p = m \cdot \tau$ for $m \gg 1$, and that δ in (5) is zero. The latter assumption means that the contribution to the second difference from the resolution time, τ , itself is also zero, and the following analysis will reflect only the effects of T_{os} . From a filtering point of view, the time measurements are simply a staircase input to the simple second difference filter. The output string, then, is just

$$\dots, 0, T_{os}, -T_{os}, 0, \dots, 0, T_{os}, -T_{os}, 0, \dots \quad (21)$$

This directly yields T_{os} , and periodicity of the sequence gives the frequency of the operation, T_p .

If $\delta \neq 0$, then the above sequence will have the sequence of (11) superimposed upon it, which may occasionally distort the value of T_{os} by $\pm \tau$. Further, if T_{os} is not an integral multiple of τ , the values in the sequence will only be within τ of T_{os} . If $T_{os} \gg \tau$, reasonable estimates of the parameters should still be obtainable. Theoretically, it is possible to derive the precise value of T_{os} based upon the number periods in

(21) between fluctuations of size τ in the values. In practice this will be difficult to detect because of the length of sequence required and the distortion from the $(\tau, -\tau)$ occurrence as in (11).

If $T_{00} < \tau$, it is again theoretically possible to obtain the measurements, but a bit more difficult in practice. In this case, we begin by examining the sequence of (11) and determining the length of the string of 0's between every $(\tau, -\tau)$ pair. If $T_c = 0$, then this length may not vary by more than 1. Any deviation by more than 1 indicates an occurrence of F_{00} . For $T_{00} < \tau$, this will be reflected by a shortening of the length of the string of zeros. The amount by which the string is shortened is a measure of T_{00} (measured in multiples of the loop time), and the period with which this is repeated indicates T_p .

Minor extensions of this technique allow multiple periodic operating system functions of differing service times to be detected and evaluated. However, it is generally very difficult to fit the execution time and period of more than a single function to the sequence of (11). Nevertheless, by accumulating the shortening of the strings of zeros and dividing by total time, it is typically possible to get an overall estimate of the operating system overhead involved.

Actual tests with this approach revealed another difficulty. Some implementations of the CLOCK function involve the dynamic allocation of records, which in turn may involve the invocation of a run-time system function. As will be discussed in Sec. 5.2, the time required to perform this operation can vary quite widely. This variation in storage allocation time will give the appearance of operating system overhead. To avoid these problems, the Ada CLOCK function should not be used for tests to determine the operating system overhead. Instead, an implementation dependent subprogram is required which can read the system timer without invoking any variable time system functions such as storage allocation. Such a system dependent subprogram was written and used in our tests. It should be noted, however, that for all of the other tests to be described, the CLOCK function is evaluated only at the beginning and the end of a loop iterated a large number of times, and the effect of the dynamic storage allocation is effectively eliminated, as shown in (20). Thus, except for determining the operating system overhead, the Ada CLOCK function may be safely used.

3.4. Resolution of Measurements

The result of (20) was based upon a periodically occurring function which always took the same time to execute. In practice this assumption may not be entirely true. Repeated executions of the benchmark can provide both a test of the validity of the assumptions and improve the accuracy of the results obtained.

The distribution of the estimates can be observed by running a repeated set of trials. One can then average the results obtained from each trial. The variance of the resultant estimate is reduced by N_i if N_i trials of the benchmark are made.

An alternative strategy is to use the minimum of the values obtained. However, in this case, one must be careful to determine the minimum of T_{c_f} and T_c separately and use these values in the computation of T_d . Otherwise, one is likely to use a larger than average value of T_c in combination with a smaller than average value of T_{c_f} and produce a result which is distorted on the side of being too small.

4. Features to be Measured

This section of the paper describes features which are relevant to real-time execution and whose performance should be measured. A motivation is given for each test as well as a precise statement of what is being measured. Where the measurement requires techniques beyond those described in Sec. 3, specific details are given.

The specific features discussed are:

- subprogram calls;
- object allocation;
- exceptions;
- task elaboration, activation, and termination;
- task synchronization;
- CLOCK evaluation;
- TIME and DURATION evaluations;
- DELAY function and scheduling;
- object deallocation and garbage collection;
- interrupt response time.

All but the last three are clearly measurements of features specified in the LRM.

In the areas of tasking, timing and storage management, the compiler implementors have been given a great deal of implementation latitude. Consequently, it is difficult to develop *a priori* a set of benchmarks which completely characterize these areas since the range of implementation techniques which may be used is open ended. Knowledge of the type of disciplines implemented is important before it can be determined what parameters it is relevant to measure. Thus, measurement techniques in these areas are oriented toward determining the general nature of the implementation techniques used.

4.1. Subprogram Overhead

With today's software systems running into sizes that exceed one million lines, modular programming is a necessity. Such a programming style, however, leads to an increase in procedure and function calls. In a recent study, Zeigler and Weicker found that 26.8% of a typical Ada program as implemented in the iMAX 432 system was subprogram calls [7]. Shimasaki, et al., obtained a range of 26.5% to 41.4% for typical Pascal systems [8]. The overhead associated with a subprogram call and return should not deter software producers from using a structured programming style. A possible way to avoid the cost of this increased overhead is to have the compiler generate an in-line expansion of the code of the subprogram where the call to it occurs. There is a trade-off here, however, in that as the call/return overhead is eliminated, the size of the object module is increased. Ada provides for a method of in-line expansion with the `INLINE pragma`, but a compiler is not required to implement this or any other `pragma`. By measuring both subprogram overhead and the time needed (if any) to execute code generated by an in-line expansion, one can determine whether or not the language/computer will encourage real-time systems programmers to use good programming techniques.

Several tests were designed to provide insight to different aspects of subprogram calls. The first test measures the raw overhead involved in entering and exiting a

subprogram with no parameters. Next various numbers of INTEGER and ENUMERATION parameters are passed to determine the overhead associated with simple parameter passing. Composite objects may be passed either by copy or reference. Another test will determine which method is used because, if the parameters are passed by reference, the time required will be independent of the number of components of the object. The final case involving parameters is the one in which the formal parameters of the subprogram are of an unconstrained composite type. The test in this case is designed to measure the additional overhead present in passing constraint information along with the parameter itself. All of the tests include passing the parameters in the modes in, out, and in out.

All of the tests involve two different types of subprogram calls, one to a subprogram that is a part of the same package as the caller, and the other to a subprogram in a package other than the one in which the caller resides. These two sets of tests determine if there is any difference overhead between intra- and inter-package calls. In the case of intra-package calls, all of the tests are repeated with the addition of the `INLINE pragma` to determine if the `INLINE pragma` is supported and, if it is, the amount of overhead involved in executing code generated by an in-line expansion as opposed to executing the same set of statements originally coded without a subprogram call.

The final aspect of the tests involves the use of package instantiations of generic code. All of the tests for both inter-package and intra-package calls are repeated with the subprograms being part of a generic unit. This test is designed to determine the additional overhead involved in executing generic instantiations of the code.

4.2. Dynamic Allocation of Objects

Writing software without distinct bounds on the size of arrays and records, or the number of tasks or variables offers the advantage of portability and ease of support for the software as the application changes. Moreover, the ability to dynamically allocate objects is important to the development of some algorithms. However, in the case of embedded real-time systems, the time required to dynamically allocate storage may make it an undesirable feature. In order to determine if dynamic allocation of objects is feasible in a real-time application, the associated overhead must be measured.

Three types of allocation are considered. The first case is that of allocating a fixed amount of storage by either entering a subprogram or a declare block with the objects declared locally. Although the amount of storage needed is known at compile time, it is allocated at run time. The second case is the allocation of a variable amount of storage not known at compile time by entering either a subprogram or declare block. An example of such an object would be an array with variable bounds. The third case of dynamic allocation is that done explicitly with the `new` allocator. This allocator can be used to allocate a single object of a particular type.

The tests presented measure the overhead associated with each type of dynamic allocation. In the case of fixed length allocation, the times to allocate various numbers of objects of types INTEGER and ENUMERATION are measured as well as the times to allocate various sizes of arrays, records, and STRINGS. The objective is to determine the allocation overhead involved, and if there is any difference in the overhead based on the type of object allocated. In the variable length case, arrays of various dimensions bounded by variables are allocated. This test is designed to determine if allocation time is dependent on size of the object. In particular, it is expected that many compilers will

allocate small objects on the stack assigned to the task, and larger objects off the heap (which will typically take a much longer time). Finally, in the case of the new allocator, allocation time of objects of type INTEGER and ENUMERATION as well as composite type objects of various sizes are measured. This test will again show if allocation time is dependent on size (in the composite type object case). Also, these measurements will give an idea as to the relative efficiency of this method of allocation as opposed to the fixed length case.

4.3. Exceptions

Embedded real-time systems require extensive error-handling and recovery so that errors may be isolated and reported without bringing the whole system down. Also, modular programming encourages the abstraction of abnormal error reporting. Since many real-time systems must function in the absence of human intervention (space ships, satellites, etc.), the ability to provide extensive exception handling is of great importance. In order for these real-time systems to operate properly, efficient exception handling must be available.

Four types of exception handling routines are interesting since they represent different ways in which exceptions are raised: NUMERIC_ERROR, CONSTRAINT_ERROR, TASKING_ERROR, and user-defined exceptions. The NUMERIC_ERROR exception is first discovered by the hardware and the exception is propagated back to the run-time system by an interrupt signal from the hardware. The CONSTRAINT_ERROR is raised by the Ada run-time system. The TASKING_ERROR is raised during task elaboration, task activation, or certain conditions of conditional entry calls. And, the user-defined exception is raised by the programmer. Except for the user-defined exception, the method of raising the exceptions can be done both by forcing the relevant abnormal state in the code and by using the raise statement.

In order to gauge the efficiency of exception handling, measurements of time to both respond to and propagate exceptions must be examined. The response time for an exception is the time between the raising of the exception and the start of the execution of the exception handler. When an exception is raised in a unit and no handler is present, the exception is propagated by raising the exception at the point where the unit was invoked. The time between raising an exception in a unit and its subsequent raising at the point where the unit was invoked is the time necessary to propagate the exception. In the tests presented here, both of these times are determined for three of the four types of exceptions mentioned above. Where applicable, the exceptions in the tests are raised both by the raise statement and by forcing the abnormal state to occur in the code.

4.4. Task Elaboration, Activation, and Termination

The tasking function provides the heart of the real-time power and usefulness of Ada. Many algorithms, such as buffering algorithms, involve the creation and execution of tasks, e.g., the reader-writer scheme described in Barnes [9]. Nevertheless, task elaboration, activation and termination are almost always suspect operations in real-time programming and programmers often allocate tasks statically to avoid run-time execution time. It is, therefore, of special interest to explore the efficiencies of task elaboration and activation.

The time measured in this test is the time to elaborate a task's specification, activate the task, and terminate the task. This composite value gives an indication of the overhead involved in the use of the tasking function. Of course, individual values for each component of this metric would provide more detailed information about the efficiency of tasking overhead. However, the coarse resolution of the CLOCK function currently available prevented measurement of the individual values, due to the large number of iterations needed to get a precise measurement. Iterating through a loop a large number of times where tasks are created without being terminated causes the run-time system to thrash and prevents an accurate measurement. When higher resolution clocks are available, the source code of the test can easily be changed to time each individual part of the metric.

Some additional information can be determined about the time for task activation, however. The test for measuring the composite of elaboration, activation, and termination is run for the two possible cases of task activation: 1) entering the non-declarative part of a parent block and 2) by using the new allocator. The first case can be further divided into two categories. The task to be activated can either be declared directly in the declarative part of a block, or it can be an object declared to be of a task type. In the case of task activation using the new allocator, an access type object is allocated that is a pointer to an object of a task type. The difference in the times provided by these three tests gives some insight into the relative efficiency of the two types of task activation.

4.5. Task Synchronization

Important in multi-tasking is the ability of tasks to synchronize. In Ada, synchronization is supported in the rendezvous mechanism. This mechanism allows tasks to pass information to one another at key points during their execution. To start, the rendezvous involves at least two context switches: one to the run-time system and then another to the acceptor if it is ready to accept the rendezvous. The run-time system must check if the acceptor is indeed ready to receive the rendezvous and this adds to the overhead associated with the context switches. If the overhead associated with a rendezvous is too great, then the efficiency of execution in a multi-tasking environment will suffer.

The synchronization test measures the time to complete a rendezvous between a task and a procedure with no additional load present. This method, then, gives a lower bound on rendezvous time because no extraneous units of execution are competing for the CPU. This test is also repeated for rendezvous where various numbers, types and modes of parameters are passed.

4.6. Clock Function Overhead

In a real-time application, the CLOCK function provided in the CALENDAR package may be used extensively. The overhead associated with calling the CLOCK function can be an important contribution to the speed limit with which timed loops can be coded. The benchmark test measures the overhead associated with a call to and a return from the CLOCK function provided in the package CALENDAR. The method used is essentially the same as the one used to measure the overhead associated with a entry and exit of a do-nothing subprogram in a separate package.

4.7. Arithmetic for types TIME and DURATION

Dynamic computation of values of types TIME and DURATION is frequently a necessary component of real-time applications. An example of such a computation is the difference between a call to the CLOCK function and a calculated TIME value which is often used as the value in a delay statement. If the overhead involved in this computation is significant, the actual delay experienced will be somewhat longer than anticipated. This could be critical in the case of small delays.

The objective of the test in this case is to measure the overhead associated with a call to and return from the "+" and "-" functions provided in the package CALENDAR. Times are measured for computations involving just variables and both constants and variables. Although both "+" functions are essentially the same (only the order of parameters reversed), both are tested. This is done because a discrepancy in the time needed to complete the computation will occur if one of the functions is implemented as a call to the other.

4.8. Scheduling Considerations

Two requirements of many real-time programs are the need to schedule tasks to execute at particular points in time and the need to allow execution to switch among tasks. Ada provides the delay statement to allow programmers a mechanism for handling the former. The latter can be achieved through a variety of mechanisms. The scheduler provided by the run-time system is entered at certain synchronization points in a program, at which time other tasks may be placed into execution. Also, the underlying system may implement a time slice mechanism. Great freedom is provided Ada implementors in realizing these mechanisms, however, and as a result the schemes used can have a greater impact on the suitability of a particular implementation for real-time applications than the raw execution speed of many other constructs.

The principal issue involved, from a real-time perspective, is the mechanism by which tasks are placed into execution. The LRM states that the order of scheduling among tasks of equal priority, or among tasks of unstated priority, is undefined. Fair scheduling is presumed. Synchronization points are the beginning and end of task activations and rendezvous. These are the only points at which a user can be sure that the scheduler will be entered in a system which does not implement priorities. The issue that arises is determining when a task becomes eligible for execution after the expiration of a delay. An implementation may elect to only check for expiration of the delay periodically, at synchronization points, or in a variety of other ways.

To illustrate the problem consider an embedded system in which the programmer has control over all nonsystem tasks to be executed, and consider a simple polling loop whose purpose is to receive messages from a network device and post them to a local mailbox. While it would undoubtedly be desirable to have such a function interrupt driven, assume for this example that the underlying system precludes this possibility, hence the need for the polling loop. The basic loop, ignoring the need to allow other tasks to run, might reasonably have the form:

```

loop
    if DEVICE_HAS_MESSAGE then
        RECEIVE(MESSAGE);
-- May be entry or procedure call

```

(L2)

```

        DEPOSIT(MESSAGE);      -- May be entry or procedure call
    end if;
end loop;

```

The problem is how to allow other tasks to occasionally obtain service from the CPU, and still have the polling loop execute frequently enough that messages do not remain pending for long periods of time. The basic loop given above must be modified to ensure that this occurs.

As a first strategy, suppose that a `delay 0.05` statement is inserted before the `if` statement to provide an opportunity for other tasks to execute. One would expect that if all tasks have equal or undefined priority this strategy would allow other tasks to have a chance to run every time the message task runs, and that the message task would have a chance to run in accordance with underlying fair scheduling system. Further, if only the message task is ready to run, one would expect it to run approximately once every 50 milliseconds. However, if, as is the case in some validated compiler systems, the expiration of this delay is only checked periodically, say at 1 second intervals, to see if any delayed tasks are ready to be reactivated, the polling loop may only be executed once a second, in spite of the fact that there are no other tasks ready to run. We call this type of scheduling *fixed interval delay scheduling*. It may be performed quite independently from time slicing or other task scheduling which may be part of the same scheduling system.

If priorities are supported, one might also place a `PRIORITY pragma` before the loop to give the polling loop a higher priority and "ensure" that it will run in preference to other tasks, if ready. Even in this case, however, it is not clear when the implementation will check to determine if the delay has expired. This matter is presently under consideration of the Language Maintenance Committee, and it is thus wise to have a method for testing the scheduling algorithm used.

Even if fixed interval delay scheduling is used, acceptable performance may still be achieved under some circumstances if an implementation checks for tasks to schedule at points in addition to synchronization points. For example, if the loop given above is modified as shown below, other tasks may still obtain CPU service if the scheduler is entered to choose a new task to run each time a `select` is encountered.

```

loop
  select
    when DEVICE_HAS_MESSAGE =>
      accept RECEIVE(MESSAGE) do -- MESSAGE is an out parameter
        DEPOSIT(MESSAGE);      -- procedure call
      end do;
    else
      null;
    end select;
  end loop;

```

(L3)

Given a fair scheduler, some other task would then have an opportunity to execute each

time around the loop. Of course, either the other tasks must relinquish control sufficiently often or the scheduler must time share with sufficient frequency so that the polling loop can regain control often enough. The price for the use of additional scheduling points is extra scheduling overhead.

In order to develop many real-time Ada programs it is thus clearly necessary to have supplemental information about the scheduling strategies used by an implementation. A method for determining the time slice interval was described earlier. In the next subsection, techniques for determining the scheduling discipline related to delay expiration are described.

4.8.1. Delay and Scheduling Measurements

This section proposes a test which allows information regarding preemptive or fixed interval scheduling to be obtained. The test is based upon embedding a simple delay statement inside of a loop executed a large number of times, for example:

```

T1 := CLOCK;
while I < N loop
    delay DEL;
    INCREMENT(I);
end loop;
T2 := CLOCK;

```

(L4)

The interpretations desired will require running this test for several different ranges of values of DEL. Typically, the proper value ranges will not be known *a priori*, and might range over five orders of magnitude. The correct set of ranges must be determined empirically for each implementation. It will generally also be necessary to execute the test as the only process running on the CPU. Based upon this test several useful interpretations can be obtained by plotting $d(\text{DEL})$ vs. DEL where

$$d(\text{DEL}) = (T_2 - T_1) / N - T_L,$$

and T_L is the loop overhead time. That is, $d(\text{DEL})$ is the actual delay time achieved. Ideally, the points of this plot should lie on a straight line, with slope one, as shown in Fig. 2. The deviation of the plot from this ideal provides useful information about the scheduler.

4.8.1.1. Minimum Delay Overhead

First, it is necessary to determine some information about the behavior of the scheduler for small values of DEL. Some implementations are smart enough to recognize situations in which the requested DEL is smaller than the overhead required by the delay function, and simply do a return to the calling unit immediately. To study this, let T_δ be the time required to perform the delay operation exclusive of any time the task is on a delay queue and the processor is performing work for another task, i.e., it is the overhead associated with delays. Typically, T_δ will depend upon DEL. For example, the overhead associated with returning to the calling program if DEL is below some threshold would be different from the overhead associated with placing the task in a delay queue.

Beginning with $DEL = DURATION'SMALL$ make a series of runs of (L4) for increasing values of DEL , and generate the plot described above. Suppose $d(DEL)$ remains constant for small values of DEL as shown in Fig. 3. This suggests that for DEL less than some components of T_δ , the system does an immediate return to the calling program (or immediate rescheduling of the calling program). The threshold used can be obtained by increasing DEL until the curve ceases to be a straight line of slope zero. Care must be taken in choosing the values of DEL since the range of values required may well exceed an order of magnitude.

If, on the other hand, $d(DEL)$ shows a slope of 1, even for small values of DEL , then it is likely that the system always puts the calling task on a delay queue for the specified duration. In this case, a straight line passed through the sample points will intercept the ordinate at the value of T_δ for small values of DEL . Unfortunately, this latter effect may be difficult to observe if scheduling is nonpreemptive.

4.8.1.2. Fixed Interval vs Preemptive Delay Scheduling

Next, we try to determine if fixed interval delay scheduling or true preemptive scheduling based upon interrupts from a programmable clock are used. If for $DEL > T_\delta$ the points of the plot lie on a straight line of slope 1, preemptive scheduling is indicated.

If the straight line with a slope of one is not achieved, it is suggestive that true preemptive scheduling is not being used. The plot is then likely to be a staircase function if fixed interval delay scheduling is being used. To see this consider that only this task is executing and that after the first iteration of the loop, the **delay** statement will be encountered very shortly after the expiration of one of the fixed scheduling intervals. If the DEL specified does not exactly reach the end of the next scheduling interval, sufficient extra delay will be inserted implicitly to reach the end of the scheduling interval. Thus, after the first loop, the actual delay will be approximately some multiple of the scheduling interval. If the scheduling interval is large compared to TL , then the size of the step in the plot will be approximately the interval of the scheduler as illustrated in Fig. 4. Again, obtaining a sufficient set of values for $d(DEL)$ is not entirely straightforward. Some compilers are known to have a scheduling interval more than five orders of magnitude larger than $DURATION'SMALL$. Therefore, some cleverness is required in selecting the values of DEL to use, e.g., a coarse to fine search strategy.

There is one additional characteristic to a scheduling strategy which might complicate the interpretation somewhat. If the implementation does do preemptive scheduling but with a time resolution element larger than $DURATION'SMALL$, a staircase plot will also result. Distinguishing between these cases can be difficult. If the measurement clock resolution, τ , is relatively small compared to $T_1 - T_2$ for $N=1$, the two cases can be distinguished by rerunning the experiment for a fixed DEL with randomized starting times. In the case of true preemptive scheduling, $T_2 - T_1$ should remain relatively fixed while for fixed interval delay scheduling, $T_2 - T_1$ will vary randomly with the range of variation corresponding to the size of the interval of the scheduler.

4.8.1.3. Compensation for Minimum Delay Overhead

Finally, if preemptive scheduling has been used and $DURATION'SMALL$ is significantly less than T_δ , further information can be obtained. Theoretically, $d(DEL)$ will be a straight line having slope 1 and passing through the origin. It will actually do so only if the system has compensated the delay time by T_δ . An offset of the line so that it

does not pass through the origin is indicative of either no compensation for T_δ or incorrect compensation. More generally, due to the dependence of T_δ upon DEL, the plot might be composed of several line segments, and one could examine each line segment as described above. If a fixed interval delay scheduler has been used this effect will be dominated by the extra delays introduced by the scheduler, and will not be visible.

While the data obtained in the test described above must be analyzed in several different ways, this test does provide information which allows a great deal of useful information to be determined about an implementation.

4.9. Memory Deallocation and Garbage Collection

Memory allocation and dellocation processes are often critical to the operation of real time systems. Systems can fail because there is insufficient (virtual) memory available, because the allocation or deallocation times are too large, or because a deallocation process (garbage collector) is implicitly called at times not under control of the applications program. (The authors are painfully aware of the latter possibility through personal experience.)

There are two reasons why insufficient memory failures might occur. First, there might just intrinsically be too little space available in the pool of storage from which allocations are made. For most systems, this problem will probably not occur. More importantly for real-time systems, however, is the fact that the LRM does not require an immediate return to the storage pool of the deallocated storage, and a validated compiler has been found which does not return storage to the pool even if `UNCHECKED_DEALLOCATION` is called. Embedded systems are often expected to run for long periods of time, and while the total amount of storage in use at any one time may not be large, if deallocation does not take place, the system will eventually run out of storage unless the applications program takes over storage allocation responsibility. Further, storage deallocation for real-time systems should be under explicit control of the applications program. Some systems implicitly call a garbage collector, either periodically, or when the amount of allocated or unallocated storage reaches some threshold level. Garbage collection can then take a substantial length of time, and unless it is run at the lowest possible priority (and priorities need not be supported), it can disrupt the operation of the system. For example, imagine a tight 1 millisecond control loop on an aircraft suddenly put into abeyance for a couple of seconds.

There are also interesting run-time system or operating system effects which one might wish to observe. For any virtual memory system, the amount of memory allocated can eventually reach the point where paging takes place. Both the amount of memory for which this occurs and the paging times required may be of interest. For example, it has been found that in a Unix system, when the allocation storage approaches the virtual storage limit, overhead times of several seconds occur. (This is probably not a problem, however, since the virtual size limit is so large that rarely, if ever, would one run into this problem.)

The basic idea in building tests to measure the effects mentioned above is to use the new allocator in a loop with various controls on whether it is or is not possible for deallocation to take place. The second differencing techniques described in Sec. 3.2 can be used to measure the relevant times which occur.

For one test, a large array of pointers to a sizable array of data is declared. Then each time through the loop, a pointer to a newly allocated data array is placed in the pointer array, as shown below.

```

type INT_ARRAY is array(1..10,1..10) of INTEGER;
type ARRAY_PTR is access INT_ARRAY;
PTR_ARRAY: array(1..MAX) of ARRAY_PTR;
TIME_ARRAY: array(1..MAX) of TIME;
begin
  for I in 1..MAX loop
    PTR_ARRAY(I) := new INT_ARRAY;
    TIME_ARRAY(I) := CLOCK;
  end loop;
  .
  .
  .

```

(L5)

This forces the storage acquired to be kept and not deallocated since the pointer to it remains throughout the run. By making the loop counter sufficiently high, more storage will eventually be requested than is available in the system, and the exception `STORAGE_ERROR` will be raised. A second difference analysis on the time array will yield the results on the storage allocation and paging times.

A second test uses the same loop structure, but only two access variables. Each time around the loop, the content of one access variable is shifted to the second, and the newly acquired data is assigned to the first access variable, thus implicitly freeing the storage allocated two iterations previous to the current one. (This shifting structure is used to break up the possibility of an optimizer avoiding the actual allocation of storage.) If the exception `STORAGE_ERROR` is also raised on this loop, lack of any implicit deallocation is indicated. If a garbage collector is implicitly called, this will be detected by the second difference analysis on the array of clock times.

The third test is similar to the second except that a call to `UNCHECKED_DEALLOCATION` is added to the loop to try to force deallocation. If the exception `STORAGE_ERROR` is still raised, either `UNCHECKED_DEALLOCATION` does not function properly or there is some global limit on the amount of storage which can be allocated which is independent of the availability of storage to be allocated (a strange and unlikely occurrence).

These tests provide basic information on the storage allocation and deallocation mechanisms used by an Ada system.

4.10. Interrupt Response Time

Interrupt response time is clearly critical for many real-time embedded systems. Techniques for measuring it, however, are difficult to develop since, in general, hardware external to the CPU must be involved, i.e., the test cannot be based only on programming. Second, the times which must be measured will be at substantively different points in the test program and the use of iteration to improve accuracy of measurement, as shown in (4), can not be expected to work in this situation.

The first problem to be faced is the generation of the interrupt signal in a controlled and time measurable fashion. This can be accomplished by adding a parallel interface to the system to be tested and writing a special driver for the interface which must be directly accessible from the benchmark program. The output from the parallel interface is treated as a logic signal to cause an interrupt to the processor. The procedure for outputting a signal through this interface must be written to be directly callable, and hence time measurable, from the benchmark program. The procedure must not have to go through the underlying run-time or operating system. Then, using techniques described earlier it will be possible to obtain an accurate measure of the time required to output a signal to the interface.

Two program segments are required for the benchmark. The first is a loop which repeatedly records the clock and outputs a signal to the parallel interface.

```

TIME_ARRAY: array(1..MAX) of TIME;
begin
  for I in 1..MAX loop
    TIME_ARRAY(I) := CLOCK;
    SEND_SIGNAL;          - to parallel interface & create interrupt
  end loop;

```

(L6)

The second program segment is an interrupt handler which simply records the time at which it is invoked and returns from the interrupt. If possible, the interrupt handler should be set at a higher priority than the main loop.

The output procedure call and clock recording overhead can be calculated by the techniques described above. Let T_{ov} be this time. Next calculate the average time difference between the times recorded in the main loop and the corresponding times recorded in the interrupt handler. Denote this average by T_{ave} . Then, one can calculate the interrupt response time as $T_{ave} - T_{ov}$.

5. Results

In this section we illustrate the application of the benchmarks by their use with several compilers: Verdix Versions 4.06, 5.1 and 5.2, running with Unix 4.2 bsd on a VAX 11/780, DEC VAX Ada Version 1.1 running with Micro VMS 4.1 on a Microvax II, DEC VAX Ada Version 1.3 running with VMS 4.4 on a VAX 11/780, and Alslys Version 1.0 running with Aegis Version 9.2 on an Apollo DN 660. All user and daemon processes were disabled (except for the swapper and page daemon, which can never be disabled). The tests described in Sec. 3 were run to determine the operating system overhead injected into the measurements for Unix on the VAX. The components to overhead individually required significantly less than the resolution of the time measurement, τ . Thus, as indicated in Sec. 3.3, it was difficult to get an accurate value for the overhead. Nevertheless, by examining the amount by which the string of zeros is shortened we were able to obtain a crude estimate of the overhead. With this approach, we estimated the overhead to be 5%. Due to the coarseness of this estimate, we present the rest of the results without modifying them to reflect the operating system overhead for time slicing.

The number of iterations used in the test and control loops was chosen to produce results theoretically accurate to the nearest tenth of a microsecond or tenth of a millisecond (except where noted) depending on the size of the quantity being measured. The results were very repeatable. Raw control and test results were usually repeatable within 0.1 or 0.2 microseconds (per iteration) for tests with similar target accuracies. This allowed us to see the effects of single instruction differences between two different situations and exposed a number of interesting implementation variations.

We found that similar, but not absolutely identical, situations, e.g., passing one parameter versus passing several parameters, resulted in slightly different code sequences for some compilers. We even found positional dependencies in which the timing varied among identical functions on the basis of the relative position of units within a package or their position relative to double word boundaries in memory (related to the number of memory fetches required). With the assistance of some of the compiler vendors, we tracked down exactly what was happening in a number of such cases just to be sure that our benchmarks were correct. We will describe some of these below as illustrations of the differences which can occur.

A consequence of such minor variations is that it is difficult to place meaning on results any closer than a couple of microseconds, even though theoretically more accurate results have been obtained. There are two reasons for this. First, the number of special cases to track down is sufficiently large as to require a very large effort to be complete. Second, even if one did track down each situation completely, there would be so many separate cases to report that one could not reasonably try to use all of the data anyway.

A summary of the test results is presented in the tables in Appendix A. Highlights are discussed here; a complete list is given in Appendices B thru G.

5.1. Subprogram Overhead

A summary of the results of making procedure calls of various kinds is given in Table A.1. There are several surprises in this table. First, it is evident that simply checking one kind of procedure call is inadequate. For some compilers, the differences among different kinds of calls (generic, non-generic, intra or interpackage) can be as much as two to one. Detailed investigation of DEC VAX compiler outputs showed that there were differences in certain elaboration and stack checks between the generic and non-generic versions of the code.

A second characteristic, not obvious from the table, is the effect of code optimization. The DEC compiler, in particular, will in-line procedures for small procedure sizes automatically as a time optimization even if `INLINE` is not used. While this improves performance substantially, it makes it difficult to test procedure calling time, and raises a question of interpretation of the results. The numbers not available for procedure calls in Table A.1 indicate circumstances in which the compiler `INLINED` the test procedure, reducing the time to near zero.

As a second illustration of minor code differences, consider the procedure call times with 1 or 10 integer arguments (not shown in detail due to size of data). For a single integer argument, the calling time was less for in mode parameters than for out mode parameters. This relative timing was reversed when 10 parameters were passed. The reason was that the DEC peep-hole optimizer could see that a single in out formal did not receive an assignment (in our benchmark) and therefore optimized the exiting

assignment out of the code, while for 10 parameters in the parameter list, the window was too small for that observation to be made and the exiting assignment was done for all parameters. That optimization was not performed for the out mode case.

The per argument times associated with procedure calls were checked for lists of 1, 10 and 100 arguments of INTEGER and ENUMERATION types, except for the Alsys and VAX Version 1.3 compilers, which would not handle argument lists of length 100. The differences in times among the modes seem to indicate copying associated with pass by value and initialization of variables. Variations also occurred in the number of registers used, and therefore saved and restored, as a function of the number of parameters passed. The "+" in the per argument table indicates that a fraction of a microsecond was added to each argument passed, depending upon the number of registers used.

Although we did obtain repeatable results with the Alsys compiler, the results did not fit a linear formula well, and are thus not reported that way. The values were in the range of 4-7 microseconds per argument.

5.2. Dynamic Allocation of Objects

The memory allocation tests, shown in Table A.2, are divided into two categories, allocations performed in a declarative region on entering a procedure, and allocations performed via the new allocator.

The time required for fixed size storage allocation in a declarative region was small (a few microseconds) and roughly constant for each of the compilers. Thus, this was not shown in the table. The time required for dynamically bounded arrays varied approximately as a linear function of the number of dimensions, which had been expected (considering the formulas typically used for computing array dope-vectors). The times were in the 10-20 microsecond per dimension range for all compilers except the Verdix 5.1 and Alsys compilers, which were appreciably larger. All of the ranges used in these tests were kept small in order to avoid other storage effects, such as allocating from the heap for objects above some size threshold.

Two significant effects were discovered that had to be taken into account in order to obtain useful results in dynamic allocation via the new operator. First, for the Verdix 4.06 compiler, problems arose with the underlying memory management mechanism. This version never deallocated storage. Thus, as the amount of storage allocated across a large number of iterations began to grow, the operating system began to swap memory pages onto disk. This paging time was sufficient to distort the test results. To eliminate this difficulty, a sequence of pretests were run to determine the number of iterations that could be included in the test before paging became a significant problem. The tests were then run with this number of iterations. This reduced the precision somewhat, but useful results were still obtained. Versions 5.1 and higher did deallocate storage, which, while they eliminated the paging problem, did increase slightly the storage times recorded.

Second, most of the compilers used a multi-level storage allocation scheme. Small objects were allocated from some locally held storage pool, while for larger objects, calls were made to the underlying system for more storage. The latter were quite evident since they typically required near an order of magnitude larger time than objects allocated from the local pool. To make these results evident, the dynamic storage requests via new were run several times with some object sizes from 4 to 4,000 bytes. The wide range of times shown in table A.2 simply reflects the fact that small objects were

allocated locally while large objects required a system call.

The multilevel nature of dynamic storage allocation was also found (though it was not easy to detect) in the CLOCK function. The Verdex CLOCK function dynamically allocates a record each time it is called. The time to allocate this record from the local pool is only a few 10's of microseconds. However, every once in a while the local pool becomes exhausted, and a system call must be made to obtain more storage. The time to obtain a new chunk of storage is on the order of 3 milliseconds. Thus, the time to allocate any one object can be quite variable. The possibility of a CLOCK call occasionally taking a long time due to the need to acquire more storage can have a devastating effect on real-time programs, as CLOCK will be used in many, if not most, real-time scheduling loops. Since the system call for more storage doesn't happen very often, it will be difficult to isolate the problem. Consequently, it is important to identify all implementation supplied procedures or functions which allocate storage.

5.3. Exceptions

The exception handling tests are divided into two sets. In the first set an exception is raised within a declare block, and the exception handled by a handler at the end of the block. In the second set an exception is raised from within a procedure which does not have an explicit handler. The exception is then propagated to the calling block, which handles the exception at the end of the block from which the procedure was called. Exceptions were raised by three methods, explicitly with the **raise** statement, violation of a subtype range, and INTEGER overflow.

The results of the exceptions tests are shown in Table A.3. In general, the compilers all take little or no time for exceptions that are not raised, which is an important characteristic for real-time applications. However, all of the exception handling times are significantly longer than would be required for condition testing and subprogram calls. When very fast response is required, users may find it necessary to explicitly handle exceptional situations in the body of their program rather than relying upon the Ada exception mechanism. The much larger times associated with implicitly raising **NUMERIC_ERROR** are associated with the fact that this kind of error is first trapped by the operating system, which then passes control back to the exception handler. In an embedded system with a dedicated real-time operating system, this time could be significantly less than occurred in our test results on a time-shared system.

5.4. Task Elaboration, Activation, and Termination

This test was run for the three different types of task elaboration and activation explained in Sec. 4.4. Table A.4 shows the task elaboration, activation and termination times for the compilers tested. For each individual compiler the differences between elaboration and activation in a declarative region or via the **new** operator did not differ by more than 15% and thus are not reported separately. The table shows that efficient techniques for task elaboration, activation, and termination are possible.

5.5. Task Synchronization

The test here was rather straightforward. The test involved entering a block where a task was activated and a subprogram called that executed a rendezvous with that task repeatedly in a loop. The control for this test is of the same structure, except that the loop is iterated with no rendezvous. The results are also shown in Table A.4. The rendezvous times varied significantly, again indicating that as development continues on

successive versions of compilers, the rendezvous times can be decreased. Entry calls with parameters showed that the additional time to pass parameters was negligible.

5.6. Clock Function Overhead and Resolution

Table A.5 shows the overhead associated with the CLOCK function. The numbers reported are averages obtained over several test runs. There is a large variation in the length of time required by the different compilers. The large increase in overhead required by the Verdix 5.1 and 5.2 compilers is due to a change in the data structure for objects of type TIME and an increase in the number of procedure and function calls within the CLOCK function. Unix system routines are called by CLOCK to get the time and compensate for the time zone. Daylight savings time is also taken into account and the time is normalized with respect to Greenwich Meridian Time. Since TIME objects are represented as Julian days and seconds, an Ada function in the CALENDAR package is also called to compute the Julian day. We were able to determine this information about the CLOCK function by examining the source code of the body of the CALENDAR package. While useful for some applications, these extensive computations are too time-expensive for many real-time applications, and some additional clock like function will be required for real-time applications. A CLOCK resolution of 10 milliseconds is marginal for many real-time applications.

5.7. Arithmetic for types TIME and DURATION

The TIME math tests measure overhead involved in addition and subtraction operations involving the types TIME and DURATION. All possible combinations involving variables and constants of each type are tested. Table A.6 shows the results. It appears that constant expressions are evaluated at compile time in all of the compilers. The difference of more than an order of magnitude between operations on the type TIME and the type DURATION is probably due to the representation of TIME as a record, while DURATION is fixed point. The variation in the results between the versions of the Verdix compiler for expressions involving type TIME is due to a change in the record used to represent TIME.

5.8. Delay and Scheduling Measurements

This test involved the measurement of time elapsed during the execution of a delay statement. The results appear in Table A.5.

For the Verdix 4.06 compiler, a minimum delay value of 1.4 milliseconds was detected. This delay occurred for requested delays between zero and slightly less than 1 millisecond (actually, the upper bound is 16 times DURATION'SMALL, the greatest model number less than 1 millisecond). This value corresponds to the part of the curve before the jump in Fig. 4. For the Verdix 5.2 and DEC compilers the minimum actual delay was 10 milliseconds, and while for the Alsys compiler it was 1 second.

The actual delay values in other cases were more difficult to isolate, due to the nature of the scheduling systems. Verdix Versions 4.06 and 5.1 use fixed interval delay scheduling with a delay value of 1 second. Thus, for a requested delay of 1 millisecond or greater, the actual delay was for the remainder of the one second time slice in which the delay expired. Since it is impossible to see this effect when a large number of iterations are run, the test was run repeatedly with the loop executed only once on each test. A delay generated by executing a statement a random number of times was inserted before the delay statement to vary the value remaining in the time slice. This test confirmed

that requested delays between 1 millisecond and less than 10 milliseconds resulted in actual delays between 10 milliseconds and 1.01 seconds, that is, the value remaining in the 1 second time slice plus 10 milliseconds. As the requested delay was increased, the staircase function of Fig. 4 was obtained, with the step size being 1.01 seconds. The extra 0.01 seconds corresponds to one clock resolution time and appears to be time spent in the scheduler before the basic 1 second time slice is reset.

Both the Verdex Version 5.2 and the DEC compiler used preemptive scheduling with a time resolution of 10 milliseconds. Due to the 1 second time resolution of the Alslys compiler, it was neither practical nor useful to test its scheduling algorithms further.

5.9. Storage Deallocation and Garbage Collection

The storage deallocation tests provided an insight to the type of deallocation facilities provided for objects declared dynamically with the new allocator. The object used for allocation throughout this test was a one dimensional array consisting of 1000 INTEGERS. The size of the virtual memory space available is approximately 32 megabytes, the limit imposed by the operating system. This is the size at which STORAGE_ERROR should be raised by (L5).

By modifying the test loop to use only two access variables, instead of the array of access variables in (L5), we found that the Version 4.06 run-time system does not perform garbage collection, since STORAGE_ERROR was still raised at the same point. Further, by explicitly calling UNCHECKED_DEALLOCATION after every allocation and observing that STORAGE_ERROR was still raised at the same point, we concluded that the UNCHECKED_DEALLOCATION procedure does not reclaim storage in that version of the compiler.

The Version 5.1 and 5.2 compilers also do not perform garbage collection, but UNCHECKED_DEALLOCATION does reclaim storage for scalar types, records, strings and statically bounded array types. Storage is not reclaimed for unconstrained array types. Due to improper setting of system parameters on the Microvax II, the DEC VAX Ada Version 1.1 tests (performed by a third party) were ill behaved for large amounts of storage allocation, and the tests were not performed on this version.

6. Summary and Conclusion

This paper has developed a series of benchmarks to test the real-time performance of an Ada compiler and run-time system together with a set of analysis tools to aid in the interpretation of the test results. In order to obtain accurate results, the tests should be run as the sole application on the machine being used with as many system daemons disabled as possible. To verify the quality of the environment in which the tests are being run, a simple test of repeatedly reading the system clock and analyzing the results to identify the frequency and size of operating system activity should be performed before running the tests.

Although the benchmarks are intended for testing real-time performance, the only Ada systems available to us at the time of development were intended for time-shared, and not real-time, use. Time shared systems often place less emphasis on the real-time performance than on general program development and execution support, and the results of applying our tests bore this out. However, by the same token, the results point to areas in which users should expect significant performance improvements in

systems intended for real-time applications. Among the areas so noted are: improved performance of the task scheduler, the incorporation of `pragma INLINE`, improved storage management facilities, higher speed operations with respect to TIME, and a reduction in tasking and CLOCK overhead.

There are also a small number of real-time relevant tests which we were not able to perform on the systems available to us, i.e., the interrupt response time and the behavior of the system with respect to task scheduling upon I/O requests. A test was proposed for the former, and the time-shared operating system determines the behavior of the latter at a level above the tasking level of the Ada program. Further work is required in these areas when suitable testing facilities are available.

Finally, we make several observations based upon our experience in developing these benchmarks. First, so many implementation dependent variations are validateable that it is not safe, in our opinion, to use an Ada compiler for real-time applications without first checking it with performance evaluation tools. Characteristics such as time management, scheduling and memory mangement can have validated implementations that will devastate a real-time application. Real-time performance evaluation is difficult. Due to the great variety of implementation dependencies allowed, it typically requires interpretation and benchmark changes for each individual compiler tested. And, real-time performance evaluation is really only meaningful for dedicated embedded systems.

7. Acknowledgements

The authors wish to thank Chuck Antonelli for sharing his knowledge of the Unix operating system and his help in obtaining and interpreting direct time readings from Unix, and Ron Theriault, Jarir Chaar, and Sue Hsieh for numerous late nights in helping run the benchmark tests. We are also grateful to Bill Meier of Digital Equipment Corporation for running our benchmarks on a VAX 11/780 and assisting us in deciphering some of the minor anomalies that occurred. We are also appreciative of assistance from Rob Bedichek and Steve Ziegler of Verdix.

8. References

- [1] *Ada programming language (ANSI/MIL-STD-1815A)*. Washington, D.C. 20301: Ada Joint Program Office, Department of Defense, OUSD(R&D), Jan. 1983.
- [2] H. J. Curnow and B. A. Wichmann, "A synthetic benchmark," *The Computer Jour.*, vol. 19, no. 1, pp. 43-49, Feb. 1976.
- [3] R.P. Weicker, "Dhrystone: a synthetic systems programming benchmark," *Communications of the ACM*, vol. 27, no. 10, pp. 1013-1030, October 1984.
- [4] P.J. Jalics, "Comparative performance of cobol vs pl/1 programs," *Computer Performance Evaluation Users Group 16th Meeting*, Oct. 20-23, 1980.
- [5] J. Squire, "Performance issues workshop," *ACM SIGADA Users Committee Performance Issues Working Group*, July 15-16, 1985.
- [6] M.J. Bassman, G.A. Fisher, Jr., and A. Gargaro, "An approach for evaluating the performance efficiency of Ada compliers," *Ada in Use, Proc. of the Ada Int'l Conf.*, May 14-16, 1985.
- [7] S.F. Zeigler and R.P. Weiker, "Ada language statistics for the iMAX 432 operating system," *Ada Letters*, vol. 2, no. 6, pp. 63-67, May 1983.
- [8] M. Shimasaki, S. Fukaya, K. Ikeda, and T. Kiyono, "An analysis of pascal programs in compiler writing," *Software Practice and Experience*, vol. 10, no. 2, pp. 149-157, Feb. 1980.
- [9] J.G.P. Barnes, *Programming in Ada*. London: Addison-Wesley Publishing Co., 1984.

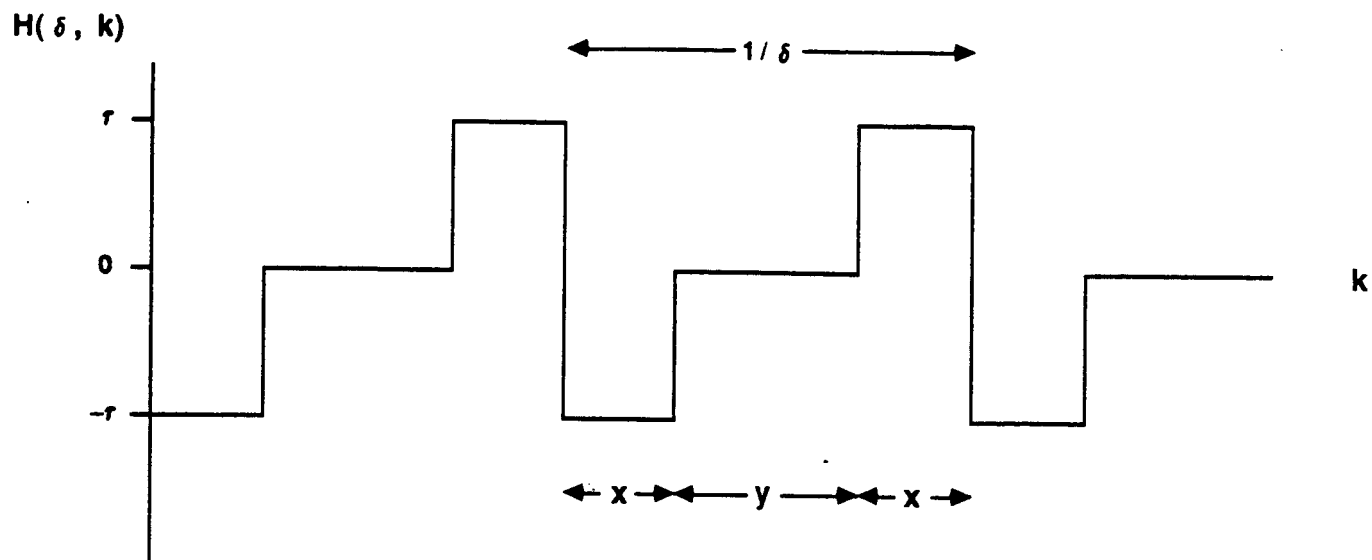
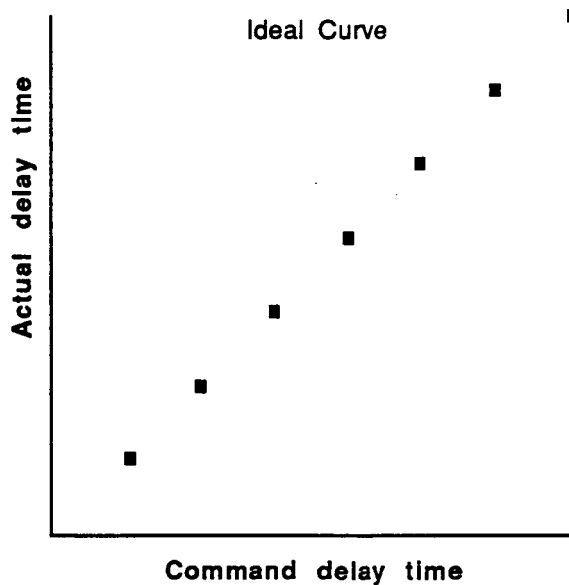
Figure 1. $H(\delta, k)$ v. k 

Figure 2. The Ideal Delay Curve

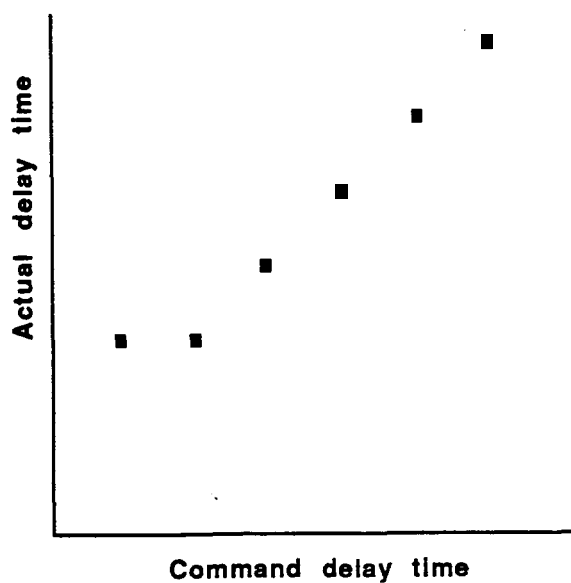


Figure 3. The Delay Curve for Small Values of DEL Showing Minimum Delay Overhead.

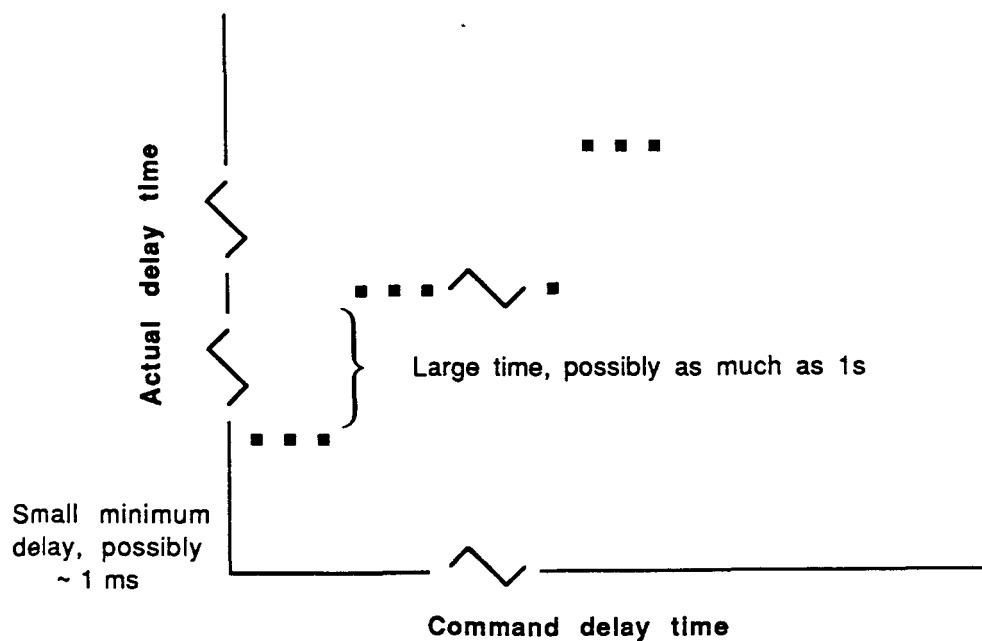


Figure 4. The Delay Curve for Fixed-Interval Scheduling

APPENDIX A

Benchmark Results

The following tables summarize the results of the benchmark tests run. All values are reported in microseconds except where noted. The compiler/hardware combinations tested are:

Compiler	Machine	Operating System
Verdix 4.06	Vax 11/780, 4M real memory	Unix bsd 4.2
Verdix 5.1	Vax 11/780, 4M real memory	Unix bsd 4.2
Verdix 5.2	Vax 11/780, 4M real memory	Unix bsd 4.2
Alsys 1.0	Apollo DN660, 4M real memory	Aegis Version 9.2
DEC VAX Ada, V.1.1	DEC Microvax II, 5M real memory	Micro VMS 4.1
DEC VAX Ada, V.1.3	DEC VAX 11/780	VMS 4.4

Table A.1

Procedure Calls, no arguments

Compiler	Inter-package	Intra-package	Inline	Generic Interpackage	Generic Intrapackage
Verdix 4.06	17.7 μ sec	27.7 μ sec	28.6 μ sec	25.9 μ sec	30.5 μ sec
Verdix 5.1	17.6	16.8	0.4	18.5	17.6
Verdix 5.2	18	17	0.0	18	20
Alsys 1.0	14	12	31	8	27
DEC VAX Ada, V.1.1	46.1	x ¹	3.0	45.9	x ¹
DEC VAX Ada, V.1.3	27.0	x ¹	0	15	x ¹

Additional overhead per integer argument

Compiler	in	out	in out
Verdix 4.06	~1.5 μ sec	~3.0 μ sec	~3.0 μ sec
Verdix 5.1	~1.5	~3.0	~3.0
Verdix 5.2	~1.5	~3.0	~3.0
Alsys 1.0	~4.2	~2.8	~4.7
DEC VAX Ada, V.1.1	~1.3	~3+	~6+
DEC VAX Ada, V.1.3	~1.5	~3+	~6+

¹Compiler INLINED the call reducing value to zero. DEC has supplied a value of 15.1 μ sec for this call.

Table A.2

Dynamic Storage Allocation

Dynamically bounded arrays¹ in Declarative Region

Compiler	1-D Array	2-D Array	3-D Array
Verdix 4.06	31 μ sec	46 μ sec	54 μ sec
Verdix 5.1	143	149	161
Verdix 5.2	19	31 - 32	43 - 46
Alsys 1.0	28 - 41	74 - 84	145 - 168
DEC VAX Ada, V.1.1	9 - 18	22 - 25	37 - 38
DEC VAX Ada, V.1.3	13 - 18	21 - 31	46 - 48

Dynamically bounded arrays² allocated via *new*

Compiler	1-D Array	2-D Array	3-D Array
Verdix 4.06	221 - 284 μ sec	309 - 1200 μ sec	326 - $x^3\mu$ sec
Verdix 5.1	200 - 260	280 - 1140	300 - 3,370
Verdix 5.2	220 - 280	290 - 1300	300 - 3,350
Alsys 1.0	2,249 - 2,185	2,191 - 2,217	2,300 - 2,334
DEC VAX Ada, V.1.1	410 - 450	430 - 870	490 - 4,830
DEC VAX Ada, V.1.3	290 - 300	280 - 300	370

Compiler	Fixed length objects (small, no arrays) located via <i>new</i>
----------	--

Verdix 4.06	133 - 300 μ sec
Verdix 5.1	227 - 270
Verdix 5.2	130 - 239
Alsys 1.0	1,963 - 1,985
DEC VAX Ada, V.1.1	310 - 510
DEC VAX Ada, V.1.3	250

¹Integer arrays with range 1 along each dimension.²Two tests each, integer arrays with ranges 1 and 10 along each dimension.³Storage errors resulted when we attempted to allocate larger amounts of storage.

Table A.3
Exception Handling

Compiler	User Defined, not Raised		Numeric Error, implicitly raised in Procedure	Other Exceptions	
	Block	Procedure		Handled in Block	Propagated to Calling Procedure
Verdix 4.06	0 μ sec	0 μ sec	2.47ms	345 - 402 μ sec	614 - 671 μ sec
Verdix 5.1	0	1	2.55	315 - 372 μ sec	544 - 613 μ sec
Verdix 5.2	0	1	2.72	396 - 448 μ sec	718 - 783 μ sec
Alsys 1.0	0	0	17.95	8.8 - 9.8ms	19 - 20ms
DEC VAX Ada, V.1.1	4	16	0.89	667 - 836 μ sec	736 - 894 μ sec
DEC VAX Ada, V.1.3	3	12	0.60	414 - 541 μ sec	482 - 619 μ sec

Table A.4
Tasking Times

Compiler	Rendervous	Task Elaborate, Activate, Terminate
Verdix 4.06	3.50ms	19.6ms
Verdix 5.1	3.40	20.4
Verdix 5.2	0.82 - 0.89	3.6
Alsys 1.0	9.55	14.2
DEC VAX Ada, V.1.1	1.85	8.2
DEC VAX Ada, V.1.3	1.1	6.6

Table A.5
Timing & Scheduling

Compiler	Clock Call	Clock Resolution	Delay Scheduling Method	Effective Delay Resolution
Verdix 4.06	570 μ sec	10ms	fixed interval	Variable 10ms - 1sec
Verdix 5.1	3,550	10ms	fixed interval	Variable 10ms - 1sec
Verdix 5.2	3,644	10ms	preemptive	10ms
Alsys 1.0	1,500	1sec	?	1sec
DEC VAX Ada V.1.1	95	10ms	preemptive	10ms
DEC VAX Ada. V.1.3	89	10ms	preemptive	10ms

Table A.6
Time

Compiler	TIMEs only	DURATIONs only	DURATION := TIME - TIME;
Verdix 4.06	188 - 241 μ sec	7.2 - 7.6 μ sec	111 μ sec
Verdix 5.1	716 - 812	6.3	50
Verdix 5.2	816 - 889	6.0	75
Alsys 1.0	88 - 105	1 - 2	189
DEC VAX Ada, V.1.1	98 - 109	x ¹	118
DEC VAX Ada, V.1.3	91 - 94	1	94

¹Reliable data unavailable.

APPENDIX B

The following pages contain result tables for all of the tests run. These results are for the Verdex Compiler Version 4.06 running with Unix 4.2 bsd on a Vax 11/780. Some values contain explanatory footnotes.

Compiler Time Related Values:

```
-----  
System Tick=      0.009948730468750  Seconds  
Duration Small=   0.000061035156250  Seconds  
-----
```

Subprogram Overhead (non-generic)
Number of Iterations = 10000 * 10

Time (microsec.)	Direction Passed	# Passed in Call	Type Passed	Size of Passed Var
27.7		0		
30.3	I	1	INTEGER	
31.1	O	1	INTEGER	
31.9	I_O	1	INTEGER	
43.1	I	10	INTEGER	
58.1	O	10	INTEGER	
58.7	I_O	10	INTEGER	
182.1	I	100	INTEGER	
330.8(1)	O	100	INTEGER	
445.7(2)	I_O	100	INTEGER	
29.8	I	1	ENUMERATION	
31.0	O	1	ENUMERATION	
31.9	I_O	1	ENUMERATION	
43.7	I	10	ENUMERATION	
58.2	O	10	ENUMERATION	
58.1	I_O	10	ENUMERATION	
182.8	I	100	ENUMERATION	
353.7(3)	O	100	ENUMERATION	
601.4(4)	I_O	100	ENUMERATION	
30.3	I	1	ARRAY of INTEGER	1
33.0	O	1	ARRAY of INTEGER	1
33.0	I_O	1	ARRAY of INTEGER	1
52.6(5)	I	1	ARRAY of INTEGER	10
31.0	O	1	ARRAY of INTEGER	10
31.2	I_O	1	ARRAY of INTEGER	10
30.5	I	1	ARRAY of INTEGER	100
30.6	O	1	ARRAY of INTEGER	100
30.7	I_O	1	ARRAY of INTEGER	100
31.6	I	1	ARRAY of INTEGER	10000
31.2	O	1	ARRAY of INTEGER	10000
31.4	I_O	1	ARRAY of INTEGER	10000
30.2	I	1	RECORD of INTEGER	1
31.7	O	1	RECORD of INTEGER	1
31.9	I_O	1	RECORD of INTEGER	1
31.1	I	1	RECORD of INTEGER	100
31.1	O	1	RECORD of INTEGER	100
31.1	I_O	1	RECORD of INTEGER	100
32.2	I	1	UNCONSTRAINED ARRAY	1
32.2	O	1	UNCONSTRAINED ARRAY	1
32.1	I_O	1	UNCONSTRAINED ARRAY	1
32.6	I	1	UNCONSTRAINED ARRAY	100
32.4	O	1	UNCONSTRAINED ARRAY	100
32.4	I_O	1	UNCONSTRAINED ARRAY	100
32.3	I	1	UNCONSTRAINED ARRAY	10000
32.3	O	1	UNCONSTRAINED ARRAY	10000
32.2	I_O	1	UNCONSTRAINED ARRAY	10000
30.5	I	1	UNCONSTRAINED RECORD	1
31.8	O	1	UNCONSTRAINED RECORD	1
31.0(6)	I_O	1	UNCONSTRAINED RECORD	1
30.2	I	1	UNCONSTRAINED RECORD	100
31.8	O	1	UNCONSTRAINED RECORD	100
30.9(7)	I_O	1	UNCONSTRAINED RECORD	100

- (1) - Results for this test have ranged from 330 to 390 microseconds.
 (2) - Results for this test have ranged from 336 to 565 microseconds.
 (3) - Results for this test have ranged from 340 to 361 microseconds.
 (4) - Results for this test have ranged from 352 to 601 microseconds.
 (5) - Other runs have indicated that this value is 30.8 microseconds.
 (6) - Other runs have indicated that this value is 31.7 microseconds.
 (7) - Other runs have indicated that this value is 31.8 microseconds.

Subprogram Overhead (inline)
 Number of Iterations = 10000 • 10

Time (microsec.)	Direction Passed	# Passed in Call	Type Passed	Size of Passed Var
28.6		0		
29.9	I	1	INTEGER	
30.9	O	1	INTEGER	
31.7	I_O	1	INTEGER	
43.3	I	10	INTEGER	
63.4(1)	O	10	INTEGER	
58.4	I_O	10	INTEGER	
185.1(2)	I	100	INTEGER	
330.7(3)	O	100	INTEGER	
363.2(4)	I_O	100	INTEGER	
29.9	I	1	ENUMERATION	
31.0	O	1	ENUMERATION	
32.1	I_O	1	ENUMERATION	
42.7	I	10	ENUMERATION	
58.3	O	10	ENUMERATION	
58.1	I_O	10	ENUMERATION	
182.1	I	100	ENUMERATION	
335.9(5)	O	100	ENUMERATION	
347.0(6)	I_O	100	ENUMERATION	
30.2	I	1	ARRAY of INTEGER	1
32.5	O	1	ARRAY of INTEGER	1
32.7	I_O	1	ARRAY of INTEGER	1
30.8	I	1	ARRAY of INTEGER	10
30.8	O	1	ARRAY of INTEGER	10
31.3	I_O	1	ARRAY of INTEGER	10
30.4	I	1	ARRAY of INTEGER	100
30.0	O	1	ARRAY of INTEGER	100
30.5	I_O	1	ARRAY of INTEGER	100
31.4	I	1	ARRAY of INTEGER	10000
31.3	O	1	ARRAY of INTEGER	10000
31.3	I_O	1	ARRAY of INTEGER	10000
30.5	I	1	RECORD of INTEGER	1
32.4	O	1	RECORD of INTEGER	1
34.1(7)	I_O	1	RECORD of INTEGER	1
31.0	I	1	RECORD of INTEGER	100
31.3	O	1	RECORD of INTEGER	100
31.1	I_O	1	RECORD of INTEGER	100
32.1	I	1	UNCONSTRAINED ARRAY	1
32.3	O	1	UNCONSTRAINED ARRAY	1
32.2	I_O	1	UNCONSTRAINED ARRAY	1
32.2	I	1	UNCONSTRAINED ARRAY	100
32.3	O	1	UNCONSTRAINED ARRAY	100
32.3	I_O	1	UNCONSTRAINED ARRAY	100
32.3	I	1	UNCONSTRAINED ARRAY	10000
32.2	O	1	UNCONSTRAINED ARRAY	10000
32.2	I_O	1	UNCONSTRAINED ARRAY	10000
30.5	I	1	UNCONSTRAINED RECORD	1
31.7	O	1	UNCONSTRAINED RECORD	1
31.7	I_O	1	UNCONSTRAINED RECORD	1
30.5	I	1	UNCONSTRAINED RECORD	100
31.7	O	1	UNCONSTRAINED RECORD	100
31.7	I_O	1	UNCONSTRAINED RECORD	100

- (1) - Other runs have indicated that this value is 58.1 microseconds.
 (2) - Results for this test have ranged from 185 to 242 microseconds.
 (3) - Results for this test have ranged from 330 to 348 microseconds.
 (4) - Results for this test have ranged from 363 to 378 microseconds.
 (5) - Results for this test have ranged from 335 to 375 microseconds.
 (6) - Results for this test have ranged from 342 to 405 microseconds.
 (7) - Other runs have indicated that this value is 32.0 microseconds.

Subprogram Overhead (generic)
Number of Iterations = 10000 • 10

Time (microsec.)	Direction Passed	# Passed in Call	Type Passed	Size of Passed Var
30.5		0		
34.6	I	1	INTEGER	
35.7	O	1	INTEGER	
35.8	I_O	1	INTEGER	
48.2	I	10	INTEGER	
63.3	O	10	INTEGER	
63.5	I_O	10	INTEGER	
165.3(1)	I	100	INTEGER	
355.3(2)	O	100	INTEGER	
393.5(3)	I_O	100	INTEGER	
34.3	I	1	ENUMERATION	
35.9	O	1	ENUMERATION	
35.8	I_O	1	ENUMERATION	
48.0	I	10	ENUMERATION	
62.8	O	10	ENUMERATION	
63.4	I_O	10	ENUMERATION	
199.9(4)	I	100	ENUMERATION	
369.3(5)	O	100	ENUMERATION	
350.9(6)	I_O	100	ENUMERATION	
35.0	I	1	ARRAY of INTEGER	1
36.6	O	1	ARRAY of INTEGER	1
36.3	I_O	1	ARRAY of INTEGER	1
35.7	I	1	ARRAY of INTEGER	10
35.4	O	1	ARRAY of INTEGER	10
35.8	I_O	1	ARRAY of INTEGER	10
35.6	I	1	ARRAY of INTEGER	100
35.6	O	1	ARRAY of INTEGER	100
35.6	I_O	1	ARRAY of INTEGER	100
35.3	I	1	ARRAY of INTEGER	10000
35.3	O	1	ARRAY of INTEGER	10000
35.4	I_O	1	ARRAY of INTEGER	10000
35.0	I	1	RECORD of INTEGER	1
36.5	O	1	RECORD of INTEGER	1
36.5	I_O	1	RECORD of INTEGER	1
35.4	I	1	RECORD of INTEGER	100
35.3	O	1	RECORD of INTEGER	100
35.4	I_O	1	RECORD of INTEGER	100

- (1) - Results for this test have ranged from 165 to 190 microseconds.
 (2) - Results for this test have ranged from 355 to 397 microseconds.
 (3) - Results for this test have ranged from 344 to 393 microseconds.
 (4) - Results for this test have ranged from 186 to 200 microseconds.
 (5) - Results for this test have ranged from 321 to 550 microseconds.
 (6) - Results for this test have ranged from 350 to 471 microseconds.

Subprogram Overhead (cross package, non-generic)
 Number of Iterations = 10000 * 10

Time (microsec.)	Direction Passed	# Passed in Call	Type Passed	Size of Passed Var
17.7		0		
19.4	I	1	INTEGER	
21.0	O	1	INTEGER	
21.2	I_O	1	INTEGER	
31.6	I	10	INTEGER	
46.6	O	10	INTEGER	
46.7	I_O	10	INTEGER	
196.4(1)	I	100	INTEGER	
323.6(2)	O	100	INTEGER	
324.5(3)	I_O	100	INTEGER	
19.6	I	1	ENUMERATION	
20.6	O	1	ENUMERATION	
20.6	I_O	1	ENUMERATION	
31.5	I	10	ENUMERATION	
50.9(4)	O	10	ENUMERATION	
46.6	I_O	10	ENUMERATION	
170.1(5)	I	100	ENUMERATION	
322.4(6)	O	100	ENUMERATION	
335.6(7)	I_O	100	ENUMERATION	
19.9	I	1	ARRAY of INTEGER	1
21.1	O	1	ARRAY of INTEGER	1
20.4	I_O	1	ARRAY of INTEGER	1
19.6	I	1	ARRAY of INTEGER	10
19.6	O	1	ARRAY of INTEGER	10
19.6	I_O	1	ARRAY of INTEGER	10
19.2	I	1	ARRAY of INTEGER	100
19.6	O	1	ARRAY of INTEGER	100
19.6	I_O	1	ARRAY of INTEGER	100
19.6	I	1	ARRAY of INTEGER	10000
19.1	O	1	ARRAY of INTEGER	10000
19.1	I_O	1	ARRAY of INTEGER	10000
20.6	I	1	RECORD of INTEGER	1
21.2	O	1	RECORD of INTEGER	1
21.1	I_O	1	RECORD of INTEGER	1
19.8	I	1	RECORD of INTEGER	100
19.6	O	1	RECORD of INTEGER	100
19.6	I_O	1	RECORD of INTEGER	100
23.2	I	1	UNCONSTRAINED ARRAY	1
23.4	O	1	UNCONSTRAINED ARRAY	1
23.3	I_O	1	UNCONSTRAINED ARRAY	1
23.3	I	1	UNCONSTRAINED ARRAY	100
23.3	O	1	UNCONSTRAINED ARRAY	100
23.3	I_O	1	UNCONSTRAINED ARRAY	100
23.2	I	1	UNCONSTRAINED ARRAY	10000
23.3	O	1	UNCONSTRAINED ARRAY	10000
23.3	I_O	1	UNCONSTRAINED ARRAY	10000
20.5	I	1	UNCONSTRAINED RECORD	1
22.4	O	1	UNCONSTRAINED RECORD	1
22.4	I_O	1	UNCONSTRAINED RECORD	1
20.4	I	1	UNCONSTRAINED RECORD	100
22.2	O	1	UNCONSTRAINED RECORD	100
22.3	I_O	1	UNCONSTRAINED RECORD	100

- (1) - Results for this test have ranged from 170 to 196 microseconds.
 (2) - Results for this test have ranged from 323 to 347 microseconds.
 (3) - Results for this test have ranged from 323 to 380 microseconds.
 (4) - Other runs have indicated that this value is 46.6 microseconds.
 (5) - Results for this test have ranged from 170 to 182 microseconds.
 (6) - Results for this test have ranged from 322 to 391 microseconds.
 (7) - Results for this test have ranged from 331 to 360 microseconds.

Subprogram Overhead (generic, cross package)
 Number of Iterations = 10000 * 10

Time (microsec.)	Direction Passed	# Passed in Call	Type Passed	Size of Passed Var
25.9		0		
30.9	I	1	INTEGER	
32.3	O	1	INTEGER	
32.6	I_O	1	INTEGER	
43.8	I	10	INTEGER	
57.6	O	10	INTEGER	
58.3	I_O	10	INTEGER	
185.2	I	100	INTEGER	
335.9	O	100	INTEGER	
360.1(1)	I_O	100	INTEGER	
31.3	I	1	ENUMERATION	
31.8	O	1	ENUMERATION	
32.8	I_O	1	ENUMERATION	
44.3	I	10	ENUMERATION	
58.0	O	10	ENUMERATION	
59.0	I_O	10	ENUMERATION	
183.8	I	100	ENUMERATION	
338.6	O	100	ENUMERATION	
334.7(2)	I_O	100	ENUMERATION	
31.4	I	1	ARRAY of INTEGER	1
33.2	O	1	ARRAY of INTEGER	1
33.2	I_O	1	ARRAY of INTEGER	1
31.2	I	1	ARRAY of INTEGER	10
31.1	O	1	ARRAY of INTEGER	10
31.2	I_O	1	ARRAY of INTEGER	10
31.5	I	1	ARRAY of INTEGER	100
31.5	O	1	ARRAY of INTEGER	100
31.5	I_O	1	ARRAY of INTEGER	100
31.0	I	1	ARRAY of INTEGER	10000
31.0	O	1	ARRAY of INTEGER	10000
31.0	I_O	1	ARRAY of INTEGER	10000
31.4	I	1	RECORD of INTEGER	1
33.3	O	1	RECORD of INTEGER	1
33.3	I_O	1	RECORD of INTEGER	1
31.3	I	1	RECORD of INTEGER	100
31.3	O	1	RECORD of INTEGER	100
31.2	I_O	1	RECORD of INTEGER	100

- (1) - Results for this test have ranged from 335 to 360 microseconds.
 (2) - Results for this test have ranged from 334 to 346 microseconds.

Number of Iterations = 10000 * 10

Dynamic Allocation in a Declarative Region

Time (microsec.)	# Declared	Type Declared	Size of Object
2.3	1	Integer	
7.4	10	Integer	
6.3	100	Integer	
3.9	1	String	1
3.7	1	String	10
4.5	1	String	100
2.2	1	Enumeration	
0.8(1)	10	Enumeration	
18.9(2)	100	Enumeration	
3.6	1	Integer Array	1
5.4	1	Integer Array	10
5.5	1	Integer Array	100
8.2(3)	1	Integer Array	1000
-12.2(4)	1	Integer Array	10000
0.1(5)	1	Integer Array	100000
5.2	1	Integer Array	1000000
30.9	1	1-D Dynamically bounded Array	1
30.7	1	1-D Dynamically bounded Array	10
45.8	1	2-D Dynamically bounded Array	1
45.6	1	2-D Dynamically bounded Array	100
59.2	1	3-D Dynamically bounded Array	1
59.0	1	3-D Dynamically bounded Array	1000
2.1	1	Record of Integer	1
2.7	1	Record of Integer	10
2.6	1	Record of Integer	100

Note: Times reported include any deallocation required upon leaving the scope of the declared variables.

(1) - Other runs have indicated that this value is 1.9 microseconds.

(2) - Other runs have indicated that this value is 1.9 microseconds.

(3) - Other runs have indicated that this value is 6.1 microseconds.

(4)(5) - These tests consistently report low values.

Number of Iterations = 10000

Dynamic Allocation with NEW allocator

Time (microsec.)	# Declared	Type Declared	Size of Object
134	1	Integer	1
133	1	Enumeration	1
140	1	Record of Integer	1
211	1	Record of Integer	5
293	1	Record of Integer	10
435	1	Record of Integer	20
1924(1)	1	Record of Integer	50
4847(2)	1	Record of Integer	100
139	1	String	1
157	1	String	10
393	1	String	100
139	1	Integer Array	1
263	1	Integer Array	10
4948(3)	1	Integer Array	100
221	1	1-D Dynamically Bounded Array	1
284	1	1-D Dynamically Bounded Array	10
309	1	2-D Dynamically Bounded Array	1
4782(4)	1	2-D Dynamically Bounded Array	100
326	1	3-D Dynamically Bounded Array	1

Note: Storage is not reclaimed by calling UNCHECKED_DEALLOCATION, this results in excessive disk paging for the noted cases. Runs with fewer iterations result in more accurate results with less precision.

- (1) - When run with only 100 iterations this test yields 700 microseconds
- (2) - When run with only 100 iterations this test yields 1200 microseconds
- (3) - When run with only 100 iterations this test yields 1100 microseconds
- (4) - When run with only 100 iterations this test yields 1200 microseconds

Number of Iterations = 10000

Exception Handler Tests

Exception raised and handled in a block

0 uSEC.	User Defined, Not Raised
345 uSEC.	User Defined
372 uSEC.	Constraint Error, Implicitly Raised
356 uSEC.	Constraint Error, Explicitly Raised
(1)	Numeric Error, Implicitly Raised
391 uSEC.	Numeric Error, Explicitly Raised
402 uSEC.	Tasking Error, Explicitly Raised

Exception raised in a procedure and handled in the calling unit

0 uSEC.	User Defined, Not Raised
614 uSEC.	User Defined
654 uSEC.	Constraint Error, Implicitly Raised
626 uSEC.	Constraint Error, Explicitly Raised
2469 uSEC.	Numeric Error, Implicitly Raised
670 uSEC.	Numeric Error, Explicitly Raised
671 uSEC.	Tasking Error, Explicitly Raised

(1) - This case is not handled correctly by the compiler.

ORIGINAL PAGE IS
OF POOR QUALITY

Task Elaborate, Activate, and Terminate Time: Declared Object, No Type
Number of Iterations = 100

For test number 1
Task elaborate, activate, terminate time: 19.6 milliseconds.

Task Elaborate, Activate, and Terminate Time: Declared Object, Task Type
Number of Iterations = 100

For test number 1
Task elaborate, activate, terminate time: 19.6 milliseconds.

Task Elaborate, Activate, and Terminate Time: NEW Object, Task Type
Number of Iterations = 100

For test number 1
Task elaborate, activate, terminate time: 17.4 milliseconds.

Rendezvous Time: No Parameters Passed
Number of Iterations = 100

Task Rendezvous Time: 3.5 milliseconds

Number of Iterations = 10000

ORIGINAL PAGE IS
OF POOR QUALITY

Clock function calling overhead :	568	microseconds
Clock function calling overhead :	572	microseconds
Clock function calling overhead :	569	microseconds
Clock function calling overhead :	569	microseconds
Clock function calling overhead :	575	microseconds
Clock function calling overhead :	578	microseconds
Clock function calling overhead :	585	microseconds
Clock function calling overhead :	577	microseconds
Clock function calling overhead :	563	microseconds
Clock function calling overhead :	575	microseconds
Clock function calling overhead :	563	microseconds
Clock function calling overhead :	569	microseconds
Clock function calling overhead :	567	microseconds
Clock function calling overhead :	575	microseconds
Clock function calling overhead :	568	microseconds
Clock function calling overhead :	573	microseconds
Clock function calling overhead :	571	microseconds
Clock function calling overhead :	562	microseconds

Number of Iterations = 10000 * 10

TIME and DURATION math

Microseconds	Operation
188.5	Time := Var_time + Var_duration
231.8	Time := Var_time - Var_duration
226.6	Time := Var_duration + Var_time
241.9	Time := Var_time - Const_duration
111.3	Duration := Var_time - Var_time
7.3	Duration := Var_duration + Var_duration
7.2	Duration := Var_duration - Var_duration
7.6	Duration := Var_duration + Const_duration
7.6	Duration := Var_duration - Const_duration
7.7	Duration := Const_duration + Var_duration
7.7	Duration := Const_duration - Var_duration
1.2	Duration := Const_duration + Const_duration
1.2	Duration := Const_duration - Const_duration

Delay Statement Test - Minimum Delay Value
 Number of Iterations = 10000 * 10

For case number	1
Desired delay time:	0.000061035156250 seconds.
Actual delay time:	0.001403808593750 seconds.
For case number	2
Desired delay time:	0.000122070312500 seconds.
Actual delay time:	0.001403808593750 seconds.
For case number	3
Desired delay time:	0.000183105468750 seconds.
Actual delay time:	0.001403808593750 seconds.
For case number	4
Desired delay time:	0.000244140625000 seconds.
Actual delay time:	0.001403808593750 seconds.
For case number	5
Desired delay time:	0.000305175781250 seconds.
Actual delay time:	0.001403808593750 seconds.
For case number	6
Desired delay time:	0.000366210937500 seconds.
Actual delay time:	0.001403808593750 seconds.
For case number	7
Desired delay time:	0.000427246093750 seconds.
Actual delay time:	0.001403808593750 seconds.
For case number	8
Desired delay time:	0.000488281250000 seconds.
Actual delay time:	0.001403808593750 seconds.
For case number	9
Desired delay time:	0.000549316406250 seconds.
Actual delay time:	0.001403808593750 seconds.
For case number	10
Desired delay time:	0.000610351562500 seconds.
Actual delay time:	0.001403808593750 seconds.
For case number	11
Desired delay time:	0.000671386718750 seconds.
Actual delay time:	0.001403808593750 seconds.
For case number	12
Desired delay time:	0.000732421875000 seconds.
Actual delay time:	0.001403808593750 seconds.
For case number	13
Desired delay time:	0.000793457031250 seconds.
Actual delay time:	0.001403808593750 seconds.
For case number	14
Desired delay time:	0.000854492187500 seconds.
Actual delay time:	0.001403808593750 seconds.
For case number	15
Desired delay time:	0.000915527343750 seconds.
Actual delay time:	0.001403808593750 seconds.
For case number	16
Desired delay time:	0.000976562500000 seconds.
Actual delay time:	0.001403808593750 seconds.

The following results are consistent with the analysis given in the report. Requested delays between 1 millisecond and less than 10 milliseconds resulted in actual delays between 10 milliseconds and 1.01 seconds, that is, the value remaining in the 1 second time slice plus 10 milliseconds. In general, a requested delay of D seconds results in an actual delay between D seconds and D+1 seconds. In all cases the actual delay is always greater than or equal to the requested delay, as required by the LRM.

Delay Statement Test

Number of iterations = 1

For case number	1
Desired delay time:	0.001037597656250 seconds.
Actual delay time:	1.000000000000000 seconds.
For case number	2
Desired delay time:	0.002075195312500 seconds.
Actual delay time:	0.729980468750000 seconds.
For case number	3
Desired delay time:	0.003112792968750 seconds.
Actual delay time:	0.750000000000000 seconds.
For case number	4
Desired delay time:	0.004150390625000 seconds.
Actual delay time:	0.259948730468750 seconds.
For case number	5
Desired delay time:	0.005187988281250 seconds.
Actual delay time:	0.339965820312500 seconds.
For case number	6
Desired delay time:	0.006225585937500 seconds.
Actual delay time:	0.699951171875000 seconds.
For case number	7
Desired delay time:	0.007263183593750 seconds.
Actual delay time:	0.859985351562500 seconds.
For case number	8
Desired delay time:	0.008300781250000 seconds.
Actual delay time:	0.009948730468750 seconds.
For case number	9
Desired delay time:	0.009338378906250 seconds.
Actual delay time:	0.669982910156250 seconds.
For case number	10
Desired delay time:	0.010375976562500 seconds.
Actual delay time:	0.469970703125000 seconds.
For case number	11
Desired delay time:	0.011413574218750 seconds.
Actual delay time:	0.599975585937500 seconds.
For case number	12
Desired delay time:	0.012451171875000 seconds.
Actual delay time:	0.549987792968750 seconds.
For case number	13
Desired delay time:	0.013488769531250 seconds.
Actual delay time:	0.779968261718750 seconds.
For case number	14
Desired delay time:	0.014526367187500 seconds.
Actual delay time:	0.869995117187500 seconds.

ORIGINAL PAGE IS
OF POOR QUALITYDelay Statement Test
Number of Iterations = 1

For case number	1	
Desired delay time:	0.0976562500000000	seconds.
Actual delay time:	1.0000000000000000	seconds.
For case number	2	
Desired delay time:	0.1953125000000000	seconds.
Actual delay time:	0.719970703125000	seconds.
For case number	3	
Desired delay time:	0.2929687500000000	seconds.
Actual delay time:	0.7500000000000000	seconds.
For case number	4	
Desired delay time:	0.3906250000000000	seconds.
Actual delay time:	1.259948730468750	seconds.
For case number	5	
Desired delay time:	0.4882812500000000	seconds.
Actual delay time:	1.339965820312500	seconds.
For case number	6	
Desired delay time:	0.5859375000000000	seconds.
Actual delay time:	0.709960937500000	seconds.
For case number	7	
Desired delay time:	0.6835937500000000	seconds.
Actual delay time:	0.859985351562500	seconds.
For case number	8	
Desired delay time:	0.7812500000000000	seconds.
Actual delay time:	0.949951171875000	seconds.
For case number	9	
Desired delay time:	0.8789062500000000	seconds.
Actual delay time:	1.729980468750000	seconds.
For case number	10	
Desired delay time:	0.9765625000000000	seconds.
Actual delay time:	1.469970703125000	seconds.
For case number	11	
Desired delay time:	1.0742187500000000	seconds.
Actual delay time:	1.599975585937500	seconds.
For case number	12	
Desired delay time:	1.1718750000000000	seconds.
Actual delay time:	1.549987792968750	seconds.
For case number	13	
Desired delay time:	1.2695312500000000	seconds.
Actual delay time:	1.779968261718750	seconds.
For case number	14	
Desired delay time:	1.3671875000000000	seconds.
Actual delay time:	1.869995117187500	seconds.
For case number	15	
Desired delay time:	1.4648437500000000	seconds.
Actual delay time:	1.589965820312500	seconds.
For case number	16	
Desired delay time:	1.5625000000000000	seconds.
Actual delay time:	2.269958496093750	seconds.

Delay Statement Test
Number of iterations = 1

For case number	1	
Desired delay time:	0.213623046875000	seconds.
Actual delay time:	1.000000000000000	seconds.
For case number	2	
Desired delay time:	0.427246093750000	seconds.
Actual delay time:	0.739990234375000	seconds.
For case number	3	
Desired delay time:	0.640869140625000	seconds.
Actual delay time:	0.750000000000000	seconds.
For case number	4	
Desired delay time:	0.854492187500000	seconds.
Actual delay time:	1.269958496093750	seconds.
For case number	5	
Desired delay time:	1.068115234375000	seconds.
Actual delay time:	1.339965820312500	seconds.
For case number	6	
Desired delay time:	1.281738281250000	seconds.
Actual delay time:	1.699951171875000	seconds.
For case number	7	
Desired delay time:	1.495361328125000	seconds.
Actual delay time:	1.859985351562500	seconds.
For case number	8	
Desired delay time:	1.708984375000000	seconds.
Actual delay time:	1.939941406250000	seconds.
For case number	9	
Desired delay time:	1.922607421875000	seconds.
Actual delay time:	2.729980468750000	seconds.
For case number	10	
Desired delay time:	2.136230468750000	seconds.
Actual delay time:	2.469970703125000	seconds.
For case number	11	
Desired delay time:	2.349853515625000	seconds.
Actual delay time:	2.609985351562500	seconds.
For case number	12	
Desired delay time:	2.563476562500000	seconds.
Actual delay time:	3.559997558593750	seconds.
For case number	13	
Desired delay time:	2.777099609375000	seconds.
Actual delay time:	2.779968261718750	seconds.
For case number	14	
Desired delay time:	2.990722656250000	seconds.
Actual delay time:	3.859985351562500	seconds.
For case number	15	
Desired delay time:	3.204345703125000	seconds.
Actual delay time:	3.589965820312500	seconds.
For case number	16	
Desired delay time:	3.417968750000000	seconds.
Actual delay time:	4.269958496093750	seconds.

APPENDIX C

The following pages contain result tables for all of the tests run. These results are for the Verdex Compiler Version 5.1 running with Unix 4.2 bsd on a Vax 11/780. Some values contain explanatory footnotes.

Compiler Time Related Values :

```
.....  
System Tick=      0.009948730468750  Seconds  
Duration Small=   0.000061035156250  Seconds  
.....
```

Subprogram Overhead (non-generic)
 Number of Iterations = 10000 * 10

Time (microsec.)	Direction Passed	# Passed in Call	Type Passed	Size of Passed Var
16.8		0		
16.8	I	1	INTEGER	
20.1	O	1	INTEGER	
19.2	I_O	1	INTEGER	
29.3	I	10	INTEGER	
42.2	O	10	INTEGER	
45.3	I_O	10	INTEGER	
168.4	I	100	INTEGER	
325.1	O	100	INTEGER	
329.3	I_O	100	INTEGER	
16.5	I	1	ENUMERATION	
17.6	O	1	ENUMERATION	
18.5	I_O	1	ENUMERATION	
29.7	I	10	ENUMERATION	
56.9	O	10	ENUMERATION	
59.5	I_O	10	ENUMERATION	
168.3	I	100	ENUMERATION	
320.0	O	100	ENUMERATION	
326.6	I_O	100	ENUMERATION	
16.9	I	1	ARRAY of INTEGER	1
20.2	O	1	ARRAY of INTEGER	1
19.2	I_O	1	ARRAY of INTEGER	1
19.2	I	1	ARRAY of INTEGER	10
17.7	O	1	ARRAY of INTEGER	10
18.9	I_O	1	ARRAY of INTEGER	10
19.6	I	1	ARRAY of INTEGER	100
18.6	O	1	ARRAY of INTEGER	100
18.6	I_O	1	ARRAY of INTEGER	100
19.1	I	1	ARRAY of INTEGER	10000
17.7	O	1	ARRAY of INTEGER	10000
19.4	I_O	1	ARRAY of INTEGER	10000
18.7	I	1	RECORD of INTEGER	1
19.2	O	1	RECORD of INTEGER	1
19.4	I_O	1	RECORD of INTEGER	1
17.4	I	1	RECORD of INTEGER	100
19.8	O	1	RECORD of INTEGER	100
17.8	I_O	1	RECORD of INTEGER	100
21.2	I	1	UNCONSTRAINED ARRAY	1
21.1	O	1	UNCONSTRAINED ARRAY	1
21.2	I_O	1	UNCONSTRAINED ARRAY	1
21.2	I	1	UNCONSTRAINED ARRAY	100
21.1	O	1	UNCONSTRAINED ARRAY	100
21.2	I_O	1	UNCONSTRAINED ARRAY	100
21.1	I	1	UNCONSTRAINED ARRAY	10000
21.1	O	1	UNCONSTRAINED ARRAY	10000
21.1	I_O	1	UNCONSTRAINED ARRAY	10000
19.3	I	1	UNCONSTRAINED RECORD	1
19.2	O	1	UNCONSTRAINED RECORD	1
20.5	I_O	1	UNCONSTRAINED RECORD	1
19.3	I	1	UNCONSTRAINED RECORD	100
19.1	O	1	UNCONSTRAINED RECORD	100
20.4	I_O	1	UNCONSTRAINED RECORD	100

Subprogram Overhead (inline)
 Number of Iterations = 10000 * 10

Time (microsec.)	Direction Passed	# Passed in Call	Type Passed	Size of Passed Var
0.4		0		
1.4	I	1	INTEGER	
2.6	O	1	INTEGER	
2.2	I_O	1	INTEGER	
15.2	I	10	INTEGER	
29.3	O	10	INTEGER	
30.4	I_O	10	INTEGER	
152.8	I	100	INTEGER	
315.0	O	100	INTEGER	
381.4	I_O	100	INTEGER	
1.6	I	1	ENUMERATION	
2.5	O	1	ENUMERATION	
2.5	I_O	1	ENUMERATION	
15.1	I	10	ENUMERATION	
30.0	O	10	ENUMERATION	
30.0	I_O	10	ENUMERATION	
153.2	I	100	ENUMERATION	
311.6	O	100	ENUMERATION	
353.6	I_O	100	ENUMERATION	
-0.1	I	1	ARRAY of INTEGER	1
1.0	O	1	ARRAY of INTEGER	1
0.0	I_O	1	ARRAY of INTEGER	1
0.3	I	1	ARRAY of INTEGER	10
0.5	O	1	ARRAY of INTEGER	10
0.5	I_O	1	ARRAY of INTEGER	10
0.0	I	1	ARRAY of INTEGER	100
0.4	O	1	ARRAY of INTEGER	100
0.4	I_O	1	ARRAY of INTEGER	100
1.1	I	1	ARRAY of INTEGER	10000
0.9	O	1	ARRAY of INTEGER	10000
0.5	I_O	1	ARRAY of INTEGER	10000
0.4	I	1	RECORD of INTEGER	1
0.0	O	1	RECORD of INTEGER	1
0.2	I_O	1	RECORD of INTEGER	1
0.4	I	1	RECORD of INTEGER	100
0.6	O	1	RECORD of INTEGER	100
0.4	I_O	1	RECORD of INTEGER	100
2.5	I	1	UNCONSTRAINED ARRAY	1
2.5	O	1	UNCONSTRAINED ARRAY	1
2.5	I_O	1	UNCONSTRAINED ARRAY	1
2.6	I	1	UNCONSTRAINED ARRAY	100
2.6	O	1	UNCONSTRAINED ARRAY	100
2.5	I_O	1	UNCONSTRAINED ARRAY	100
2.1	I	1	UNCONSTRAINED ARRAY	10000
2.6	O	1	UNCONSTRAINED ARRAY	10000
1.1	I_O	1	UNCONSTRAINED ARRAY	10000
2.7	I	1	UNCONSTRAINED RECORD	1
2.8	O	1	UNCONSTRAINED RECORD	1
2.7	I_O	1	UNCONSTRAINED RECORD	1
2.9	I	1	UNCONSTRAINED RECORD	100
2.7	O	1	UNCONSTRAINED RECORD	100
2.7	I_O	1	UNCONSTRAINED RECORD	100

Subprogram Overhead (generic)
 Number of Iterations = 10000 * 10

ORIGINAL PAGE IS
 OF POOR QUALITY

Time (microsec.)	Direction Passed	# Passed in Call	Type Passed	Size of Passed Var
18.5		0		
21.6	I	1	INTEGER	
23.2	O	1	INTEGER	
24.9	I_O	1	INTEGER	
34.4	I	10	INTEGER	
48.9	O	10	INTEGER	
49.1	I_O	10	INTEGER	
173.4	I	100	INTEGER	
344.6	O	100	INTEGER	
333.5	I_O	100	INTEGER	
21.4	I	1	ENUMERATION	
24.6	O	1	ENUMERATION	
24.6	I_O	1	ENUMERATION	
34.4	I	10	ENUMERATION	
50.0	O	10	ENUMERATION	
51.0	I_O	10	ENUMERATION	
173.1	I	100	ENUMERATION	
374.7	O	100	ENUMERATION	
359.4	I_O	100	ENUMERATION	
23.1	I	1	ARRAY of INTEGER	1
23.3	O	1	ARRAY of INTEGER	1
23.0	I_O	1	ARRAY of INTEGER	1
22.5	I	1	ARRAY of INTEGER	10
21.2	O	1	ARRAY of INTEGER	10
23.9	I_O	1	ARRAY of INTEGER	10
26.3	I	1	ARRAY of INTEGER	100
22.2	O	1	ARRAY of INTEGER	100
21.7	I_O	1	ARRAY of INTEGER	100
23.4	I	1	ARRAY of INTEGER	10000
22.0	O	1	ARRAY of INTEGER	10000
21.5	I_O	1	ARRAY of INTEGER	10000
22.9	I	1	RECORD of INTEGER	1
23.8	O	1	RECORD of INTEGER	1
23.1	I_O	1	RECORD of INTEGER	1
23.0	I	1	RECORD of INTEGER	100
22.3	O	1	RECORD of INTEGER	100
21.7	I_O	1	RECORD of INTEGER	100

Subprogram Overhead (cross package, non-generic)
 Number of Iterations = 10000 * 10

Time (microsec.)	Direction Passed	# Passed in Call	Type Passed	Size of Passed Var
17.6		0		
19.7	I	1	INTEGER	
20.2	O	1	INTEGER	
19.9	I_O	1	INTEGER	
31.9	I	10	INTEGER	
46.3	O	10	INTEGER	
46.1	I_O	10	INTEGER	
170.0	I	100	INTEGER	
321.8	O	100	INTEGER	
322.0	I_O	100	INTEGER	
19.6	I	1	ENUMERATION	
20.4	O	1	ENUMERATION	
20.2	I_O	1	ENUMERATION	
33.4	I	10	ENUMERATION	
46.4	O	10	ENUMERATION	
46.4	I_O	10	ENUMERATION	
169.8	I	100	ENUMERATION	
324.5	O	100	ENUMERATION	
321.1	I_O	100	ENUMERATION	
19.7	I	1	ARRAY of INTEGER	1
20.7	O	1	ARRAY of INTEGER	1
20.7	I_O	1	ARRAY of INTEGER	1
19.6	I	1	ARRAY of INTEGER	10
19.1	O	1	ARRAY of INTEGER	10
19.1	I_O	1	ARRAY of INTEGER	10
19.6	I	1	ARRAY of INTEGER	100
19.1	O	1	ARRAY of INTEGER	100
19.1	I_O	1	ARRAY of INTEGER	100
19.7	I	1	ARRAY of INTEGER	10000
19.1	O	1	ARRAY of INTEGER	10000
19.2	I_O	1	ARRAY of INTEGER	10000
19.9	I	1	RECORD of INTEGER	1
20.5	O	1	RECORD of INTEGER	1
19.9	I_O	1	RECORD of INTEGER	1
19.8	I	1	RECORD of INTEGER	100
19.1	O	1	RECORD of INTEGER	100
18.7	I_O	1	RECORD of INTEGER	100
21.3	I	1	UNCONSTRAINED ARRAY	1
20.7	O	1	UNCONSTRAINED ARRAY	1
20.7	I_O	1	UNCONSTRAINED ARRAY	1
21.2	I	1	UNCONSTRAINED ARRAY	100
20.8	O	1	UNCONSTRAINED ARRAY	100
20.8	I_O	1	UNCONSTRAINED ARRAY	100
21.3	I	1	UNCONSTRAINED ARRAY	10000
20.8	O	1	UNCONSTRAINED ARRAY	10000
20.8	I_O	1	UNCONSTRAINED ARRAY	10000
20.3	I	1	UNCONSTRAINED RECORD	1
22.9	O	1	UNCONSTRAINED RECORD	1
21.0	I_O	1	UNCONSTRAINED RECORD	1
20.3	I	1	UNCONSTRAINED RECORD	100
21.0	O	1	UNCONSTRAINED RECORD	100
21.0	I_O	1	UNCONSTRAINED RECORD	100

Subprogram Overhead (generic, cross package)
 Number of Iterations = 10000 * 10

Time (microsec.)	Direction Passed	# Passed in Call	Type Passed	Size of Passed Var
22.2		0		
27.2	I	1	INTEGER	
27.8	O	1	INTEGER	
27.5	I_O	1	INTEGER	
39.3	I	10	INTEGER	
53.6	O	10	INTEGER	
53.4	I_O	10	INTEGER	
180.1	I	100	INTEGER	
328.6	O	100	INTEGER	
330.3	I_O	100	INTEGER	
26.5	I	1	ENUMERATION	
26.9	O	1	ENUMERATION	
27.0	I_O	1	ENUMERATION	
38.9	I	10	ENUMERATION	
54.3	O	10	ENUMERATION	
53.4	I_O	10	ENUMERATION	
176.1	I	100	ENUMERATION	
331.7	O	100	ENUMERATION	
337.3	I_O	100	ENUMERATION	
26.8	I	1	ARRAY of INTEGER	1
27.7	O	1	ARRAY of INTEGER	1
27.6	I_O	1	ARRAY of INTEGER	1
27.2	I	1	ARRAY of INTEGER	10
26.2	O	1	ARRAY of INTEGER	10
25.8	I_O	1	ARRAY of INTEGER	10
27.1	I	1	ARRAY of INTEGER	100
26.3	O	1	ARRAY of INTEGER	100
26.2	I_O	1	ARRAY of INTEGER	100
31.6	I	1	ARRAY of INTEGER	10000
27.9	O	1	ARRAY of INTEGER	10000
27.9	I_O	1	ARRAY of INTEGER	10000
27.2	I	1	RECORD of INTEGER	1
27.7	O	1	RECORD of INTEGER	1
26.7	I_O	1	RECORD of INTEGER	1
27.2	I	1	RECORD of INTEGER	100
26.2	O	1	RECORD of INTEGER	100
26.2	I_O	1	RECORD of INTEGER	100

Number of Iterations = 10000 * 10

Dynamic Allocation in a Declarative Region

Time (microsec.)	# Declared	Type Declared	Size of Object
0.0	1	Integer	
-1.3	10	Integer	
27.5(1)	100	Integer	
0.0	1	String	1
0.0	1	String	10
0.1	1	String	100
-0.5	1	Enumeration	
-1.8	10	Enumeration	
-1.5	100	Enumeration	
0.1	1	Integer Array	1
1.0	1	Integer Array	10
1.3	1	Integer Array	100
-0.4	1	Integer Array	1000
143.0	1	1-D Dynamically bounded Array	1
779.0	1	1-D Dynamically bounded Array	10
148.9	1	2-D Dynamically bounded Array	1
160.6	1	3-D Dynamically bounded Array	1
-1.0	1	Record of Integer	1
-0.6	1	Record of Integer	10
-0.8	1	Record of Integer	100

Note: Times reported include any deallocation required upon leaving the scope of the declared variables.

(1) - Other runs have indicated that this value is too small to measure.

Number of Iterations = 1000

Dynamic Allocation with NEW allocator

Time (microsec.)	# Declared	Type Declared	Size of Object
230	1	Integer	1
230	1	Enumeration	1
240	1	Record of Integer	1
260	1	Record of Integer	5
270	1	Record of Integer	10
270	1	Record of Integer	20
310	1	Record of Integer	50
340	1	Record of Integer	100
220	1	String	1
230	1	String	10
240	1	String	100
220	1	Integer Array	1
260	1	Integer Array	10
250	1	Integer Array	100
270	1	Integer Array	1000
200	1	1-D Dynamically Bounded Array	1
260	1	1-D Dynamically Bounded Array	10
280	1	2-D Dynamically Bounded Array	1
1140	1	2-D Dynamically Bounded Array	100
300	1	3-D Dynamically Bounded Array	1
3370	1	3-D Dynamically Bounded Array	1000

Note: The times reported include the time required to deallocate objects.
This version of the compiler does deallocate memory when
UNCHECKED_DEALLOCATION is called.

Number of Iterations = 10000

Exception Handler Tests

Exception raised and handled in a block

0 uSEC.	User Defined, Not Raised
315 uSEC.	User Defined
343 uSEC.	Constraint Error, Implicitly Raised
325 uSEC.	Constraint Error, Explicitly Raised
(1)	Numeric Error, Implicitly Raised
361 uSEC.	Numeric Error, Explicitly Raised
372 uSEC.	Tasking Error, Explicitly Raised

Exception raised in a procedure and handled in the calling unit

1 uSEC.	User Defined, Not Raised
544 uSEC.	User Defined
574 uSEC.	Constraint Error, Implicitly Raised
555 uSEC.	Constraint Error, Explicitly Raised
2551 uSEC.	Numeric Error, Implicitly Raised
599 uSEC.	Numeric Error, Explicitly Raised
613 uSEC.	Tasking Error, Explicitly Raised

(1) - This case is not handled correctly by the compiler.

Task Elaborate, Activate, and Terminate Time: Declared Object, No Type
Number of Iterations = 100

For test number 1
Task elaborate, activate, terminate time: 20.4 milliseconds.

Task Elaborate, Activate, and Terminate Time: Declared Object, Task Type
Number of Iterations = 100

For test number 1
Task elaborate, activate, terminate time: 20.5 milliseconds.

Task Elaborate, Activate, and Terminate Time: NEW Object, Task Type
Number of Iterations = 100

For test number 1
Task elaborate, activate, terminate time: 17.5 milliseconds.

Rendezvous Time: No Parameters Passed
Number of Iterations = 100

Task Rendezvous Time: 3.4 milliseconds

Number of Iterations = 10000

Clock function calling overhead :	3486	microseconds
Clock function calling overhead :	3554	microseconds
Clock function calling overhead :	3586	microseconds
Clock function calling overhead :	3599	microseconds
Clock function calling overhead :	3608	microseconds
Clock function calling overhead :	3560	microseconds
Clock function calling overhead :	3565	microseconds
Clock function calling overhead :	3609	microseconds

Number of iterations = 10000 * 10

TIME and DURATION math

Microseconds	Operation
716.0	Time := Var_time + Var_duration
750.9	Time := Var_time - Var_duration
774.0	Time := Var_duration + Var_time
756.1	Time := Var_time + Const_duration
812.5	Time := Var_time - Const_duration
779.3	Time := Const_duration + Var_time
49.6	Duration := Var_time - Var_time
6.3	Duration := Var_duration + Var_duration
9.0	Duration := Var_duration - Var_duration
6.8	Duration := Var_duration + Const_duration
6.3	Duration := Var_duration - Const_duration
6.3	Duration := Const_duration + Var_duration
7.3	Duration := Const_duration - Var_duration
1.1	Duration := Const_duration + Const_duration
1.6	Duration := Const_duration - Const_duration

The following results are consistent with the analysis given in the report. Requested delays between 1 millisecond and less than 10 milliseconds resulted in actual delays between 10 milliseconds and 1.01 seconds, that is, the value remaining in the 1 second time slice plus 10 milliseconds. In general, a requested delay of D seconds results in an actual delay between D seconds and D+1 seconds. In all cases the actual delay is always greater than or equal to the requested delay, as requested by the LRM.

Delay Statement Test

Number of Iterations = 1

```

-----
For case number          1
Desired delay time:      0.001037597656250 seconds.
Actual delay time:       0.939941406250000 seconds.

For case number          2
Desired delay time:      0.002075195312500 seconds.
Actual delay time:       0.659973144531250 seconds.

For case number          3
Desired delay time:      0.003112792968750 seconds.
Actual delay time:       0.679992675781250 seconds.

For case number          4
Desired delay time:      0.004150390625000 seconds.
Actual delay time:       0.059997558593750 seconds.

For case number          5
Desired delay time:      0.005187988281250 seconds.
Actual delay time:       0.559936523437500 seconds.

For case number          6
Desired delay time:      0.006225585937500 seconds.
Actual delay time:       0.639953613281250 seconds.

For case number          7
Desired delay time:      0.007263183593750 seconds.
Actual delay time:       0.779968261718750 seconds.

For case number          8
Desired delay time:      0.008300781250000 seconds.
Actual delay time:       0.869934082031250 seconds.

For case number          9
Desired delay time:      0.009338378906250 seconds.
Actual delay time:       0.659973144531250 seconds.

For case number         10
Desired delay time:      0.010375976562500 seconds.
Actual delay time:       0.409973144531250 seconds.

For case number         11
Desired delay time:      0.011413574218750 seconds.
Actual delay time:       0.539978027343750 seconds.

For case number         12
Desired delay time:      0.012451171875000 seconds.
Actual delay time:       0.489990234375000 seconds.

For case number         13
Desired delay time:      0.013488769531250 seconds.
Actual delay time:       0.709960937500000 seconds.

For case number         14
Desired delay time:      0.014526367187500 seconds.
Actual delay time:       0.789978027343750 seconds.

```

Delay Statement Test
Number of Iterations = 1

For case number	1	
Desired delay time:	0.0976562500000000	seconds.
Actual delay time:	0.940002441406250	seconds.
For case number	2	
Desired delay time:	0.1953125000000000	seconds.
Actual delay time:	0.660095214843750	seconds.
For case number	3	
Desired delay time:	0.2929687500000000	seconds.
Actual delay time:	0.690063476562500	seconds.
For case number	4	
Desired delay time:	0.3906250000000000	seconds.
Actual delay time:	1.210083007812500	seconds.
For case number	5	
Desired delay time:	0.4882812500000000	seconds.
Actual delay time:	1.300048828125000	seconds.
For case number	6	
Desired delay time:	0.5859375000000000	seconds.
Actual delay time:	0.640075683593750	seconds.
For case number	7	
Desired delay time:	0.6835937500000000	seconds.
Actual delay time:	0.790100097656250	seconds.
For case number	8	
Desired delay time:	0.7812500000000000	seconds.
Actual delay time:	0.880004882812500	seconds.
For case number	9	
Desired delay time:	0.8789062500000000	seconds.
Actual delay time:	1.660095214843750	seconds.
For case number	10	
Desired delay time:	0.9765625000000000	seconds.
Actual delay time:	1.420104980468750	seconds.
For case number	11	
Desired delay time:	1.0742187500000000	seconds.
Actual delay time:	1.560058593750000	seconds.
For case number	12	
Desired delay time:	1.1718750000000000	seconds.
Actual delay time:	1.500061035156250	seconds.
For case number	13	
Desired delay time:	1.2695312500000000	seconds.
Actual delay time:	1.720092773437500	seconds.
For case number	14	
Desired delay time:	1.3671875000000000	seconds.
Actual delay time:	1.810058593750000	seconds.
For case number	15	
Desired delay time:	1.4648437500000000	seconds.
Actual delay time:	1.530090332031250	seconds.
For case number	16	
Desired delay time:	1.5625000000000000	seconds.
Actual delay time:	1.610046386718750	seconds.

Delay Statement Test

Number of Iterations = 1

```

-----
For case number      1
Desired delay time:  0.213623046875000 seconds.
Actual delay time:   0.950012207031250 seconds.

For case number      2
Desired delay time:  0.427246093750000 seconds.
Actual delay time:   0.679992675781250 seconds.

For case number      3
Desired delay time:  0.640869140625000 seconds.
Actual delay time:   0.700012207031250 seconds.

For case number      4
Desired delay time:  0.854492187500000 seconds.
Actual delay time:   1.229980468750000 seconds.

For case number      5
Desired delay time:  1.068115234375000 seconds.
Actual delay time:   1.299987792968750 seconds.

For case number      6
Desired delay time:  1.281738281250000 seconds.
Actual delay time:   1.650024414062500 seconds.

For case number      7
Desired delay time:  1.495361328125000 seconds.
Actual delay time:   1.799987792968750 seconds.

For case number      8
Desired delay time:  1.708984375000000 seconds.
Actual delay time:   1.880004882812500 seconds.

For case number      9
Desired delay time:  1.922607421875000 seconds.
Actual delay time:   2.669982910156250 seconds.

For case number     10
Desired delay time:  2.136230468750000 seconds.
Actual delay time:   2.429992675781250 seconds.

For case number     11
Desired delay time:  2.349853515625000 seconds.
Actual delay time:   2.559997558593750 seconds.

For case number     12
Desired delay time:  2.563476562500000 seconds.
Actual delay time:   3.510009765625000 seconds.

For case number     13
Desired delay time:  2.777099609375000 seconds.
Actual delay time:   2.719970703125000 seconds.

For case number     14
Desired delay time:  2.990722656250000 seconds.
Actual delay time:   3.809997558593750 seconds.

For case number     15
Desired delay time:  3.204345703125000 seconds.
Actual delay time:   3.539978027343750 seconds.

For case number     16
Desired delay time:  3.417968750000000 seconds.
Actual delay time:   4.229980468750000 seconds.

```

APPENDIX D

The following pages contain result tables for all of the tests run. These results are for the Verdex Compiler Version 5.2 running with Unix 4.2 bsd on a Vax 11/780.

Compiler Time Related Values:

```
-----  
System Tick=          0.009948730468750  Seconds  
Duration Small=       0.000061035156250  Seconds  
-----
```

Subprogram Overhead (non-generic)
Number of Iterations = 10000

Time (microsec.)	Direction Passed	# Passed in Call	Type Passed	Size of Passed Var
17		0		
18	I	1	INTEGER	
20	O	1	INTEGER	
18	I_O	1	INTEGER	
29	I	10	INTEGER	
42	O	10	INTEGER	
46	I_O	10	INTEGER	
169	I	100	INTEGER	
336	O	100	INTEGER	
461	I_O	100	INTEGER	
16	I	1	ENUMERATION	
18	O	1	ENUMERATION	
19	I_O	1	ENUMERATION	
30	I	10	ENUMERATION	
43	O	10	ENUMERATION	
43	I_O	10	ENUMERATION	
171	I	100	ENUMERATION	
328	O	100	ENUMERATION	
335	I_O	100	ENUMERATION	
16	I	1	ARRAY of INTEGER	1
20	O	1	ARRAY of INTEGER	1
19	I_O	1	ARRAY of INTEGER	1
19	I	1	ARRAY of INTEGER	10
18	O	1	ARRAY of INTEGER	10
19	I_O	1	ARRAY of INTEGER	10
19	I	1	ARRAY of INTEGER	100
18	O	1	ARRAY of INTEGER	100
19	I_O	1	ARRAY of INTEGER	100
18	I	1	ARRAY of INTEGER	10000
18	O	1	ARRAY of INTEGER	10000
19	I_O	1	ARRAY of INTEGER	10000
19	I	1	RECORD of INTEGER	1
19	O	1	RECORD of INTEGER	1
19	I_O	1	RECORD of INTEGER	1
17	I	1	RECORD of INTEGER	100
19	O	1	RECORD of INTEGER	100
18	I_O	1	RECORD of INTEGER	100
21	I	1	UNCONSTRAINED ARRAY	1
22	O	1	UNCONSTRAINED ARRAY	1
21	I_O	1	UNCONSTRAINED ARRAY	1
21	I	1	UNCONSTRAINED ARRAY	100
20	O	1	UNCONSTRAINED ARRAY	100
21	I_O	1	UNCONSTRAINED ARRAY	100
21	I	1	UNCONSTRAINED ARRAY	10000
21	O	1	UNCONSTRAINED ARRAY	10000
22	I_O	1	UNCONSTRAINED ARRAY	10000
19	I	1	UNCONSTRAINED RECORD	1
19	O	1	UNCONSTRAINED RECORD	1
21	I_O	1	UNCONSTRAINED RECORD	1
20	I	1	UNCONSTRAINED RECORD	100
19	O	1	UNCONSTRAINED RECORD	100
20	I_O	1	UNCONSTRAINED RECORD	100

Subprogram Overhead (inline)
Number of Iterations = 10000

Time (microsec.)	Direction Passed	# Passed in Call	Type Passed	Size of Passed Var
0		0		
1	I	1	INTEGER	
3	O	1	INTEGER	
3	I_O	1	INTEGER	
15	I	10	INTEGER	
30	O	10	INTEGER	
30	I_O	10	INTEGER	
159	I	100	INTEGER	
471	O	100	INTEGER	
319	I_O	100	INTEGER	
1	I	1	ENUMERATION	
2	O	1	ENUMERATION	
3	I_O	1	ENUMERATION	
14	I	10	ENUMERATION	
31	O	10	ENUMERATION	
31	I_O	10	ENUMERATION	
153	I	100	ENUMERATION	
316	O	100	ENUMERATION	
311	I_O	100	ENUMERATION	
0	I	1	ARRAY of INTEGER	1
1	O	1	ARRAY of INTEGER	1
0	I_O	1	ARRAY of INTEGER	1
1	I	1	ARRAY of INTEGER	10
1	O	1	ARRAY of INTEGER	10
0	I_O	1	ARRAY of INTEGER	10
1	I	1	ARRAY of INTEGER	100
1	O	1	ARRAY of INTEGER	100
1	I_O	1	ARRAY of INTEGER	100
0	I	1	ARRAY of INTEGER	10000
1	O	1	ARRAY of INTEGER	10000
2	I_O	1	ARRAY of INTEGER	10000
0	I	1	RECORD of INTEGER	1
1	O	1	RECORD of INTEGER	1
0	I_O	1	RECORD of INTEGER	1
0	I	1	RECORD of INTEGER	100
1	O	1	RECORD of INTEGER	100
1	I_O	1	RECORD of INTEGER	100
2	I	1	UNCONSTRAINED ARRAY	1
3	O	1	UNCONSTRAINED ARRAY	1
3	I_O	1	UNCONSTRAINED ARRAY	1
2	I	1	UNCONSTRAINED ARRAY	100
3	O	1	UNCONSTRAINED ARRAY	100
3	I_O	1	UNCONSTRAINED ARRAY	100
2	I	1	UNCONSTRAINED ARRAY	10000
1	O	1	UNCONSTRAINED ARRAY	10000
3	I_O	1	UNCONSTRAINED ARRAY	10000
3	I	1	UNCONSTRAINED RECORD	1
3	O	1	UNCONSTRAINED RECORD	1
3	I_O	1	UNCONSTRAINED RECORD	1
2	I	1	UNCONSTRAINED RECORD	100
3	O	1	UNCONSTRAINED RECORD	100
3	I_O	1	UNCONSTRAINED RECORD	100

Subprogram Overhead (generic)
Number of Iterations = 10000

Time (microsec.)	Direction Passed	# Passed in Call	Type Passed	Size of Passed Var
20		0		
21	I	1	INTEGER	
22	O	1	INTEGER	
24	I_O	1	INTEGER	
35	I	10	INTEGER	
50	O	10	INTEGER	
49	I_O	10	INTEGER	
173	I	100	INTEGER	
347	O	100	INTEGER	
480	I_O	100	INTEGER	
21	I	1	ENUMERATION	
24	O	1	ENUMERATION	
24	I_O	1	ENUMERATION	
35	I	10	ENUMERATION	
49	O	10	ENUMERATION	
52	I_O	10	ENUMERATION	
176	I	100	ENUMERATION	
538	O	100	ENUMERATION	
318	I_O	100	ENUMERATION	
24	I	1	ARRAY of INTEGER	1
23	O	1	ARRAY of INTEGER	1
23	I_O	1	ARRAY of INTEGER	1
22	I	1	ARRAY of INTEGER	10
21	O	1	ARRAY of INTEGER	10
24	I_O	1	ARRAY of INTEGER	10
23	I	1	ARRAY of INTEGER	100
22	O	1	ARRAY of INTEGER	100
22	I_O	1	ARRAY of INTEGER	100
24	I	1	ARRAY of INTEGER	10000
23	O	1	ARRAY of INTEGER	10000
21	I_O	1	ARRAY of INTEGER	10000
23	I	1	RECORD of INTEGER	1
23	O	1	RECORD of INTEGER	1
23	I_O	1	RECORD of INTEGER	1
23	I	1	RECORD of INTEGER	100
23	O	1	RECORD of INTEGER	100
22	I_O	1	RECORD of INTEGER	100

Subprogram Overhead (cross package, non-generic)
 Number of Iterations = 10000

Time (microsec.)	Direction Passed	# Passed in Call	Type Passed	Size of Passed Var
18		0		
20	I	1	INTEGER	
20	O	1	INTEGER	
20	I_O	1	INTEGER	
32	I	10	INTEGER	
47	O	10	INTEGER	
46	I_O	10	INTEGER	
170	I	100	INTEGER	
324	O	100	INTEGER	
323	I_O	100	INTEGER	
20	I	1	ENUMERATION	
21	O	1	ENUMERATION	
20	I_O	1	ENUMERATION	
31	I	10	ENUMERATION	
48	O	10	ENUMERATION	
46	I_O	10	ENUMERATION	
171	I	100	ENUMERATION	
324	O	100	ENUMERATION	
323	I_O	100	ENUMERATION	
20	I	1	ARRAY of INTEGER	1
21	O	1	ARRAY of INTEGER	1
21	I_O	1	ARRAY of INTEGER	1
19	I	1	ARRAY of INTEGER	10
20	O	1	ARRAY of INTEGER	10
19	I_O	1	ARRAY of INTEGER	10
20	I	1	ARRAY of INTEGER	100
20	O	1	ARRAY of INTEGER	100
19	I_O	1	ARRAY of INTEGER	100
19	I	1	ARRAY of INTEGER	10000
18	O	1	ARRAY of INTEGER	10000
18	I_O	1	ARRAY of INTEGER	10000
19	I	1	RECORD of INTEGER	1
21	O	1	RECORD of INTEGER	1
20	I_O	1	RECORD of INTEGER	1
19	I	1	RECORD of INTEGER	100
19	O	1	RECORD of INTEGER	100
19	I_O	1	RECORD of INTEGER	100
22	I	1	UNCONSTRAINED ARRAY	1
21	O	1	UNCONSTRAINED ARRAY	1
21	I_O	1	UNCONSTRAINED ARRAY	1
21	I	1	UNCONSTRAINED ARRAY	100
20	O	1	UNCONSTRAINED ARRAY	100
21	I_O	1	UNCONSTRAINED ARRAY	100
21	I	1	UNCONSTRAINED ARRAY	10000
21	O	1	UNCONSTRAINED ARRAY	10000
21	I_O	1	UNCONSTRAINED ARRAY	10000
20	I	1	UNCONSTRAINED RECORD	1
21	O	1	UNCONSTRAINED RECORD	1
21	I_O	1	UNCONSTRAINED RECORD	1
20	I	1	UNCONSTRAINED RECORD	100
20	O	1	UNCONSTRAINED RECORD	100
20	I_O	1	UNCONSTRAINED RECORD	100

Subprogram Overhead (generic, cross package)
 Number of Iterations = 10000

Time (microsec.)	Direction Passed	# Passed in Call	Type Passed	Size of Passed Var
18		0		
27	I	1	INTEGER	
27	O	1	INTEGER	
27	I_O	1	INTEGER	
39	I	10	INTEGER	
54	O	10	INTEGER	
54	I_O	10	INTEGER	
178	I	100	INTEGER	
332	O	100	INTEGER	
334	I_O	100	INTEGER	
26	I	1	ENUMERATION	
27	O	1	ENUMERATION	
27	I_O	1	ENUMERATION	
38	I	10	ENUMERATION	
54	O	10	ENUMERATION	
53	I_O	10	ENUMERATION	
176	I	100	ENUMERATION	
329	O	100	ENUMERATION	
334	I_O	100	ENUMERATION	
27	I	1	ARRAY of INTEGER	1
27	O	1	ARRAY of INTEGER	1
27	I_O	1	ARRAY of INTEGER	1
27	I	1	ARRAY of INTEGER	10
26	O	1	ARRAY of INTEGER	10
26	I_O	1	ARRAY of INTEGER	10
27	I	1	ARRAY of INTEGER	100
26	O	1	ARRAY of INTEGER	100
26	I_O	1	ARRAY of INTEGER	100
29	I	1	ARRAY of INTEGER	10000
29	O	1	ARRAY of INTEGER	10000
29	I_O	1	ARRAY of INTEGER	10000
28	I	1	RECORD of INTEGER	1
28	O	1	RECORD of INTEGER	1
27	I_O	1	RECORD of INTEGER	1
27	I	1	RECORD of INTEGER	100
26	O	1	RECORD of INTEGER	100
26	I_O	1	RECORD of INTEGER	100

Number of iterations = 10000 * 10

Dynamic Allocation in a Declarative Region

Time (microsec.)	# Declared	Type Declared	Size of Object
0.0	1	Integer	
-1.5	10	Integer	
298.9	100	Integer	
0.0	1	String	1
-0.1	1	String	10
0.0	1	String	100
0.0	1	Enumeration	
-1.6	10	Enumeration	
-0.5	100	Enumeration	
0.0	1	Integer Array	1
1.1	1	Integer Array	10
1.7	1	Integer Array	100
1.6	1	Integer Array	1000
0.8	1	Integer Array	10000
0.9	1	Integer Array	100000
19.5	1	1-D Dynamically bounded Array	1
19.3	1	1-D Dynamically bounded Array	10
31.4	1	2-D Dynamically bounded Array	1
32.5	1	2-D Dynamically bounded Array	100
46.5	1	3-D Dynamically bounded Array	1
43.7	1	3-D Dynamically bounded Array	1000
-1.3	1	Record of Integer	1
-0.4	1	Record of Integer	10
-0.8	1	Record of Integer	100

Note: Times reported include any deallocation required upon leaving the scope of the declared variables.

Number of iterations = 100

Dynamic Allocation with NEW allocator

Time (microsec.)	# Declared	Type Declared	Size of Object
130	1	Integer	1
130	1	Enumeration	1
140	1	Record of Integer	1
160	1	Record of Integer	5
160	1	Record of Integer	10
170	1	Record of Integer	20
200	1	Record of Integer	50
240	1	Record of Integer	100
130	1	String	1
140	1	String	10
150	1	String	100
140	1	Integer Array	1
140	1	Integer Array	10
150	1	Integer Array	100
170	1	Integer Array	1000
220	1	1-D Dynamically Bounded Array	1
280	1	1-D Dynamically Bounded Array	10
290	1	2-D Dynamically Bounded Array	1
1300	1	2-D Dynamically Bounded Array	100
300	1	3-D Dynamically Bounded Array	1
3350	1	3-D Dynamically Bounded Array	1000

Number of Iterations = 10000

Exception Handler Tests

Exception raised and handled in a block

-1	uSEC.	User Defined, Not Raised
396	uSEC.	User Defined
423	uSEC.	Constraint Error, Implicitly Raised
407	uSEC.	Constraint Error, Explicitly Raised
2370	uSEC.	Numeric Error, Implicitly Raised
441	uSEC.	Numeric Error, Explicitly Raised
448	uSEC.	Tasking Error, Explicitly Raised

Exception raised in a procedure and handled in the calling unit

1	uSEC.	User Defined, Not Raised
718	uSEC.	User Defined
737	uSEC.	Constraint Error, Implicitly Raised
730	uSEC.	Constraint Error, Explicitly Raised
2721	uSEC.	Numeric Error, Implicitly Raised
754	uSEC.	Numeric Error, Explicitly Raised
783	uSEC.	Tasking Error, Explicitly Raised

Task Elaborate, Activate, and Terminate Time: Declared Object, No Type
Number of Iterations = 100

For test number 1
Task elaborate, activate, terminate time: 3.6 milliseconds.

Task Elaborate, Activate, and Terminate Time: Declared Object, Task Type
Number of Iterations = 100

For test number 1
Task elaborate, activate, terminate time: 3.7 milliseconds.

Task Elaborate, Activate, and Terminate Time: NEW Object, Task Type
Number of Iterations = 100

For test number 1
Task elaborate, activate, terminate time: 3.1 milliseconds.

Rendezvous Time: No Parameters Passed
Number of Iterations = 10000

Task Rendezvous Time: 838 microseconds.

Number of Iterations = 10000

Clock function calling overhead :	3658	microseconds.
Clock function calling overhead :	3672	microseconds.
Clock function calling overhead :	3644	microseconds.
Clock function calling overhead :	3587	microseconds.
Clock function calling overhead :	3681	microseconds.

Number of iterations = 10000

TIME and DURATION math

Microseconds	Operation
856	Time := Var_time + Var_duration
874	Time := Var_time - Var_duration
889	Time := Var_duration + Var_time
816	Time := Var_time - Const_duration
75	Duration := Var_time - Var_time
6	Duration := Var_duration + Var_duration
6	Duration := Var_duration - Var_duration
6	Duration := Var_duration + Const_duration
6	Duration := Var_duration - Const_duration
6	Duration := Const_duration + Var_duration
6	Duration := Const_duration - Var_duration
1	Duration := Const_duration + Const_duration
2	Duration := Const_duration - Const_duration

Delay Statement Test - Minimum Delay Value
 Number of Iterations = 100

For case number	1	
Desired delay time:	0.000061035156250	seconds.
Actual delay time:	0.010070800781250	seconds.
For case number	2	
Desired delay time:	0.000122070312500	seconds.
Actual delay time:	0.010070800781250	seconds.
For case number	3	
Desired delay time:	0.000183105468750	seconds.
Actual delay time:	0.010070800781250	seconds.
For case number	4	
Desired delay time:	0.000244140625000	seconds.
Actual delay time:	0.010070800781250	seconds.
For case number	5	
Desired delay time:	0.000305175781250	seconds.
Actual delay time:	0.010070800781250	seconds.
For case number	6	
Desired delay time:	0.000366210937500	seconds.
Actual delay time:	0.010070800781250	seconds.
For case number	7	
Desired delay time:	0.000427246093750	seconds.
Actual delay time:	0.010070800781250	seconds.
For case number	8	
Desired delay time:	0.000488281250000	seconds.
Actual delay time:	0.010070800781250	seconds.
For case number	9	
Desired delay time:	0.000549316406250	seconds.
Actual delay time:	0.010070800781250	seconds.
For case number	10	
Desired delay time:	0.000610351562500	seconds.
Actual delay time:	0.010070800781250	seconds.

Delay Statement Test
 Number of iterations = 100

For case number	1	
Desired delay time:	0.006103515625000	seconds.
Actual delay time:	0.010009765625000	seconds.
For case number	2	
Desired delay time:	0.012207031250000	seconds.
Actual delay time:	0.020080566406250	seconds.
For case number	3	
Desired delay time:	0.018310546875000	seconds.
Actual delay time:	0.020080566406250	seconds.
For case number	4	
Desired delay time:	0.024414062500000	seconds.
Actual delay time:	0.030029296875000	seconds.
For case number	5	
Desired delay time:	0.030517578125000	seconds.
Actual delay time:	0.040100097656250	seconds.

Delay Statement Test
Number of Iterations = 1

For case number	1	
Desired delay time:	0.000061035156250	seconds.
Actual delay time:	0.010009765625000	seconds.
For case number	2	
Desired delay time:	0.000122070312500	seconds.
Actual delay time:	0.010009765625000	seconds.
For case number	3	
Desired delay time:	0.000183105468750	seconds.
Actual delay time:	0.010009765625000	seconds.
For case number	4	
Desired delay time:	0.000244140625000	seconds.
Actual delay time:	0.010009765625000	seconds.
For case number	5	
Desired delay time:	0.000305175781250	seconds.
Actual delay time:	0.010009765625000	seconds.
For case number	6	
Desired delay time:	0.000366210937500	seconds.
Actual delay time:	0.009948730468750	seconds.
For case number	7	
Desired delay time:	0.000427246093750	seconds.
Actual delay time:	0.009948730468750	seconds.
For case number	8	
Desired delay time:	0.000488281250000	seconds.
Actual delay time:	0.010009765625000	seconds.
For case number	9	
Desired delay time:	0.000549316406250	seconds.
Actual delay time:	0.009948730468750	seconds.
For case number	10	
Desired delay time:	0.000610351562500	seconds.
Actual delay time:	0.009948730468750	seconds.

Delay Statement Test
Number of Iterations = 1

For case number	1	
Desired delay time:	0.006103515625000	seconds.
Actual delay time:	0.010009765625000	seconds.
For case number	2	
Desired delay time:	0.012207031250000	seconds.
Actual delay time:	0.019958496093750	seconds.
For case number	3	
Desired delay time:	0.018310546875000	seconds.
Actual delay time:	0.019958496093750	seconds.
For case number	4	
Desired delay time:	0.024414062500000	seconds.
Actual delay time:	0.030029296875000	seconds.
For case number	5	
Desired delay time:	0.030517578125000	seconds.
Actual delay time:	0.039978027343750	seconds.
For case number	6	
Desired delay time:	0.036621093750000	seconds.
Actual delay time:	0.039978027343750	seconds.
For case number	7	
Desired delay time:	0.042724609375000	seconds.
Actual delay time:	0.049987792968750	seconds.
For case number	8	
Desired delay time:	0.048828125000000	seconds.
Actual delay time:	0.049987792968750	seconds.
For case number	9	
Desired delay time:	0.054931640625000	seconds.
Actual delay time:	0.059997558593750	seconds.
For case number	10	
Desired delay time:	0.061035156250000	seconds.
Actual delay time:	0.070007324218750	seconds.

APPENDIX E

The following pages contain result tables for all of the tests run. These results are for the Alsys Compiler Version 1.0 running with Aegis Version 9.2 on an Apollo DN660. Because of the coarse resolution of Alsys' CLOCK function, an implementation dependent subprogram was written that provided a CLOCK function with a 4 microsecond resolution. This finer resolution reduced the number of iterations necessary to achieve the desired precision.

Subprogram Overhead (non-generic)
Number of Iterations = 100

Time (microsec.)	Direction Passed	# Passed in Call	Type Passed	Size of Passed Var
12		0		
10	I	1	INTEGER	
29	O	1	INTEGER	
48	I_O	1	INTEGER	
53	I	10	INTEGER	
42	O	10	INTEGER	
103	I_O	10	INTEGER	
10	I	1	ENUMERATION	
29	O	1	ENUMERATION	
48	I_O	1	ENUMERATION	
80	I	10	ENUMERATION	
63	O	10	ENUMERATION	
146	I_O	10	ENUMERATION	
12	I	1	ARRAY of INTEGER	1
32	O	1	ARRAY of INTEGER	1
31	I_O	1	ARRAY of INTEGER	1
15	I	1	ARRAY of INTEGER	10
17	O	1	ARRAY of INTEGER	10
16	I_O	1	ARRAY of INTEGER	10
16	I	1	ARRAY of INTEGER	100
17	O	1	ARRAY of INTEGER	100
16	I_O	1	ARRAY of INTEGER	100
7	I	1	ARRAY of INTEGER	10000
8	O	1	ARRAY of INTEGER	10000
7	I_O	1	ARRAY of INTEGER	10000
13	I	1	RECORD of INTEGER	1
32	O	1	RECORD of INTEGER	1
31	I_O	1	RECORD of INTEGER	1
7	I	1	RECORD of INTEGER	100
7	O	1	RECORD of INTEGER	100
8	I_O	1	RECORD of INTEGER	100
38	I	1	UNCONSTRAINED ARRAY	1
37	O	1	UNCONSTRAINED ARRAY	1
37	I_O	1	UNCONSTRAINED ARRAY	1
21	I	1	UNCONSTRAINED ARRAY	100
19	O	1	UNCONSTRAINED ARRAY	100
19	I_O	1	UNCONSTRAINED ARRAY	100
31	I	1	UNCONSTRAINED ARRAY	10000
31	O	1	UNCONSTRAINED ARRAY	10000
31	I_O	1	UNCONSTRAINED ARRAY	10000
16	I	1	UNCONSTRAINED RECORD	1
16	O	1	UNCONSTRAINED RECORD	1
15	I_O	1	UNCONSTRAINED RECORD	1
7	I	1	UNCONSTRAINED RECORD	100
12	O	1	UNCONSTRAINED RECORD	100
12	I_O	1	UNCONSTRAINED RECORD	100

Subprogram Overhead (inline)
Number of Iterations = 100

Time (microsec.)	Direction Passed	# Passed in Call	Type Passed	Size of Passed Var
31		0		
25	I	1	INTEGER	
31	O	1	INTEGER	
50	I_O	1	INTEGER	
55	I	10	INTEGER	
43	O	10	INTEGER	
105	I_O	10	INTEGER	
25	I	1	ENUMERATION	
32	O	1	ENUMERATION	
50	I_O	1	ENUMERATION	
85	I	10	ENUMERATION	
68	O	10	ENUMERATION	
152	I_O	10	ENUMERATION	
26	I	1	ARRAY of INTEGER	1
33	O	1	ARRAY of INTEGER	1
33	I_O	1	ARRAY of INTEGER	1
33	I	1	ARRAY of INTEGER	10
34	O	1	ARRAY of INTEGER	10
32	I_O	1	ARRAY of INTEGER	10
33	I	1	ARRAY of INTEGER	100
33	O	1	ARRAY of INTEGER	100
23	I_O	1	ARRAY of INTEGER	100
23	I	1	ARRAY of INTEGER	10000
23	O	1	ARRAY of INTEGER	10000
23	I_O	1	ARRAY of INTEGER	10000
28	I	1	RECORD of INTEGER	1
33	O	1	RECORD of INTEGER	1
33	I_O	1	RECORD of INTEGER	1
22	I	1	RECORD of INTEGER	100
22	O	1	RECORD of INTEGER	100
24	I_O	1	RECORD of INTEGER	100
55	I	1	UNCONSTRAINED ARRAY	1
55	O	1	UNCONSTRAINED ARRAY	1
55	I_O	1	UNCONSTRAINED ARRAY	1
33	I	1	UNCONSTRAINED ARRAY	100
33	O	1	UNCONSTRAINED ARRAY	100
32	I_O	1	UNCONSTRAINED ARRAY	100
33	I	1	UNCONSTRAINED ARRAY	10000
32	O	1	UNCONSTRAINED ARRAY	10000
32	I_O	1	UNCONSTRAINED ARRAY	10000
32	I	1	UNCONSTRAINED RECORD	1
31	O	1	UNCONSTRAINED RECORD	1
31	I_O	1	UNCONSTRAINED RECORD	1
22	I	1	UNCONSTRAINED RECORD	100
29	O	1	UNCONSTRAINED RECORD	100
29	I_O	1	UNCONSTRAINED RECORD	100

Subprogram Overhead (generic)
Number of Iterations = 100

Time (microsec.)	Direction Passed	# Passed in Call	Type Passed	Size of Passed Var
27		0		
28	I	1	INTEGER	
17	O	1	INTEGER	
37	I_O	1	INTEGER	
80	I	10	INTEGER	
73	O	10	INTEGER	
154	I_O	10	INTEGER	
24	I	1	ENUMERATION	
14	O	1	ENUMERATION	
36	I_O	1	ENUMERATION	
80	I	10	ENUMERATION	
65	O	10	ENUMERATION	
147	I_O	10	ENUMERATION	
30	I	1	ARRAY of INTEGER	1
39	O	1	ARRAY of INTEGER	1
39	I_O	1	ARRAY of INTEGER	1
22	I	1	ARRAY of INTEGER	10
5	O	1	ARRAY of INTEGER	10
5	I_O	1	ARRAY of INTEGER	10
4	I	1	ARRAY of INTEGER	100
4	O	1	ARRAY of INTEGER	100
4	I_O	1	ARRAY of INTEGER	100
32	I	1	ARRAY of INTEGER	10000
11	O	1	ARRAY of INTEGER	10000
11	I_O	1	ARRAY of INTEGER	10000
30	I	1	RECORD of INTEGER	1
39	O	1	RECORD of INTEGER	1
39	I_O	1	RECORD of INTEGER	1
33	I	1	RECORD of INTEGER	100
12	O	1	RECORD of INTEGER	100
12	I_O	1	RECORD of INTEGER	100

Subprogram Overhead (cross package, non-generic)
Number of iterations = 100

Time (microsec.)	Direction Passed	# Passed in Call	Type Passed	Size of Passed Var
14		0		
19	I	1	INTEGER	
21	O	1	INTEGER	
38	I_O	1	INTEGER	
59	I	10	INTEGER	
46	O	10	INTEGER	
84	I_O	10	INTEGER	
18	I	1	ENUMERATION	
21	O	1	ENUMERATION	
38	I_O	1	ENUMERATION	
80	I	10	ENUMERATION	
59	O	10	ENUMERATION	
108	I_O	10	ENUMERATION	
20	I	1	ARRAY of INTEGER	1
22	O	1	ARRAY of INTEGER	1
22	I_O	1	ARRAY of INTEGER	1
16	I	1	ARRAY of INTEGER	10
18	O	1	ARRAY of INTEGER	10
18	I_O	1	ARRAY of INTEGER	10
18	I	1	ARRAY of INTEGER	100
17	O	1	ARRAY of INTEGER	100
17	I_O	1	ARRAY of INTEGER	100
14	I	1	ARRAY of INTEGER	10000
14	O	1	ARRAY of INTEGER	10000
14	I_O	1	ARRAY of INTEGER	10000
19	I	1	RECORD of INTEGER	1
22	O	1	RECORD of INTEGER	1
22	I_O	1	RECORD of INTEGER	1
13	I	1	RECORD of INTEGER	100
14	O	1	RECORD of INTEGER	100
14	I_O	1	RECORD of INTEGER	100
46	I	1	UNCONSTRAINED ARRAY	1
46	O	1	UNCONSTRAINED ARRAY	1
46	I_O	1	UNCONSTRAINED ARRAY	1
37	I	1	UNCONSTRAINED ARRAY	100
37	O	1	UNCONSTRAINED ARRAY	100
37	I_O	1	UNCONSTRAINED ARRAY	100
38	I	1	UNCONSTRAINED ARRAY	10000
37	O	1	UNCONSTRAINED ARRAY	10000
37	I_O	1	UNCONSTRAINED ARRAY	10000
12	I	1	UNCONSTRAINED RECORD	1
17	O	1	UNCONSTRAINED RECORD	1
19	I_O	1	UNCONSTRAINED RECORD	1
9	I	1	UNCONSTRAINED RECORD	100
9	O	1	UNCONSTRAINED RECORD	100
10	I_O	1	UNCONSTRAINED RECORD	100

Subprogram Overhead (generic, cross package)
Number of Iterations = 100

Time (microsec.)	Direction Passed	# Passed in Call	Type Passed	Size of Passed Var
8		0		
13	I	1	INTEGER	
16	O	1	INTEGER	
22	I_O	1	INTEGER	
59	I	10	INTEGER	
45	O	10	INTEGER	
83	I_O	10	INTEGER	
4	I	1	ENUMERATION	
7	O	1	ENUMERATION	
11	I_O	1	ENUMERATION	
57	I	10	ENUMERATION	
51	O	10	ENUMERATION	
90	I_O	10	ENUMERATION	
17	I	1	ARRAY of INTEGER	1
18	O	1	ARRAY of INTEGER	1
18	I_O	1	ARRAY of INTEGER	1
9	I	1	ARRAY of INTEGER	10
9	O	1	ARRAY of INTEGER	10
9	I_O	1	ARRAY of INTEGER	10
9	I	1	ARRAY of INTEGER	100
9	O	1	ARRAY of INTEGER	100
9	I_O	1	ARRAY of INTEGER	100
12	I	1	ARRAY of INTEGER	10000
13	O	1	ARRAY of INTEGER	10000
13	I_O	1	ARRAY of INTEGER	10000
16	I	1	RECORD of INTEGER	1
18	O	1	RECORD of INTEGER	1
18	I_O	1	RECORD of INTEGER	1
11	I	1	RECORD of INTEGER	100
12	O	1	RECORD of INTEGER	100
11	I_O	1	RECORD of INTEGER	100

Number of Iterations = 100

Dynamic Allocation in a Declarative Region

Time (microsec.)	# Declared	Type Declared	Size of Object
17	1	Integer	
-14	10	Integer	
182	100	Integer	
37	1	String	1
41	1	String	10
-2	1	String	100
17	1	Enumeration	
59	10	Enumeration	
112	100	Enumeration	
12	1	Integer Array	1
3	1	Integer Array	10
1	1	Integer Array	100
6	1	Integer Array	1000
28	1	1-D Dynamically bounded Array	1
41	1	1-D Dynamically bounded Array	10
84	1	2-D Dynamically bounded Array	1
74	1	2-D Dynamically bounded Array	100
145	1	3-D Dynamically bounded Array	1
168	1	3-D Dynamically bounded Array	1000
12	1	Record of Integer	1
27	1	Record of Integer	10
1	1	Record of Integer	100

Note: Times reported include any deallocation required upon leaving the scope of the declared variables.

Number of Iterations = 100

Dynamic Allocation with NEW allocator

Time (microsec.)	# Declared	Type Declared	Size of Object
1985	1	Integer	1
1978	1	Enumeration	1
1963	1	Record of Integer	1
1985	1	Record of Integer	5
1980	1	Record of Integer	10
1989	1	Record of Integer	20
1972	1	Record of Integer	50
1965	1	Record of Integer	100
1959	1	String	1
1975	1	String	10
1999	1	String	100
1964	1	Integer Array	1
1965	1	Integer Array	10
2002	1	Integer Array	100
2129	1	Integer Array	1000
2249	1	1-D Dynamically Bounded Array	1
2185	1	1-D Dynamically Bounded Array	10
2191	1	2-D Dynamically Bounded Array	1
2217	1	2-D Dynamically Bounded Array	100
2300	1	3-D Dynamically Bounded Array	1
2334	1	3-D Dynamically Bounded Array	1000

Number of Iterations = 10000

Exception Handler Tests

Exception raised and handled in a block

0 uSEC.	User Defined, Not Raised
9270 uSEC.	User Defined
8876 uSEC.	Constraint Error, Implicitly Raised
9760 uSEC.	Constraint Error, Explicitly Raised
9350 uSEC.	Numeric Error, Implicitly Raised
9780 uSEC.	Numeric Error, Explicitly Raised
9784 uSEC.	Tasking Error, Explicitly Raised

Exception raised in a procedure and handled in the calling unit

0 uSEC.	User Defined, Not Raised
19481 uSEC.	User Defined
19455 uSEC.	Constraint Error, Implicitly Raised
18982 uSEC.	Constraint Error, Explicitly Raised
17954 uSEC.	Numeric Error, Implicitly Raised
19008 uSEC.	Numeric Error, Explicitly Raised
19975 uSEC.	Tasking Error, Explicitly Raised

ORIGINAL PAGE IS
OF POOR QUALITY

Task Elaborate, Activate, and Terminate Time: Declared Object, No Type
Number of Iterations = 100

For test number 1
Task elaborate, activate, terminate time: 13.71 milliseconds.

Task Elaborate, Activate, and Terminate Time: Declared Object, Task Type
Number of Iterations = 100

For test number 1
Task elaborate, activate, terminate time: 15.06 milliseconds.

Task Elaborate, Activate, and Terminate Time: NEW Object, Task Type
Number of Iterations = 100

For test number 1
Task elaborate, activate, terminate time: 14.19 milliseconds.

Rendezvous Time: No Parameters Passed
Number of Iterations = 100

Task Rendezvous Time: 9.55 milliseconds

Number of iterations = 100

Clock function calling overhead : 1158 microseconds

Number of Iterations = 10000 * 10

TIME and DURATION math

Microseconds	Operation
90	Time := Var_time + Var_duration
88	Time := Var_time - Var_duration
105	Time := Var_duration + Var_time
90	Time := Var_time + Const_duration
89	Time := Var_time - Const_duration
104	Time := Const_duration + Var_time
189	Duration := Var_time - Var_time
2	Duration := Var_duration + Var_duration
2	Duration := Var_duration - Var_duration
2	Duration := Var_duration + Const_duration
2	Duration := Var_duration - Const_duration
2	Duration := Const_duration + Var_duration
1	Duration := Const_duration - Var_duration
0	Duration := Const_duration + Const_duration
0	Duration := Const_duration - Const_duration

APPENDIX F

The following pages contain result tables for all of the tests run. These results are for the DEC VAX Ada Compiler Version V.1.1 running with Micro VMS 4.1 on a Microvax II.

Compiler Time Related Values:

```
-----  
System Tick=      0.000948730468750  Seconds  
Duration Small=   0.000061035156250  Seconds  
-----
```

Subprogram Overhead (non-generic)
 Number of Iterations = 10000 * 10

ORIGINAL PAGE IS
 OF POOR QUALITY

Time (microsec.)	Direction Passed	# Passed in Call	Type Passed	Size of Passed Var
2.9		0		
0.0	I	1	INTEGER	
1.3	O	1	INTEGER	
5.8	I_O	1	INTEGER	
0.0	I	10	INTEGER	
0.2	O	10	INTEGER	
14.0	I_O	10	INTEGER	
-6.2	I	100	INTEGER	
208.1	O	100	INTEGER	
311.7	I_O	100	INTEGER	
0.0	I	1	ENUMERATION	
1.2	O	1	ENUMERATION	
5.7	I_O	1	ENUMERATION	
0.5	I	10	ENUMERATION	
0.7	O	10	ENUMERATION	
13.3	I_O	10	ENUMERATION	
-5.7	I	100	ENUMERATION	
193.0	O	100	ENUMERATION	
301.4	I_O	100	ENUMERATION	
0.0	I	1	ARRAY of INTEGER	1
0.1	O	1	ARRAY of INTEGER	1
-0.9	I_O	1	ARRAY of INTEGER	1
-1.4	I	1	ARRAY of INTEGER	10
1.5	O	1	ARRAY of INTEGER	10
-0.4	I_O	1	ARRAY of INTEGER	10
-1.1	I	1	ARRAY of INTEGER	100
1.1	O	1	ARRAY of INTEGER	100
1.5	I_O	1	ARRAY of INTEGER	100
-0.9	I	1	ARRAY of INTEGER	10000
1.0	O	1	ARRAY of INTEGER	10000
-1.4	I_O	1	ARRAY of INTEGER	10000
-0.1	I	1	RECORD of INTEGER	1
-2.5	O	1	RECORD of INTEGER	1
-0.1	I_O	1	RECORD of INTEGER	1
0.0	I	1	RECORD of INTEGER	100
0.0	O	1	RECORD of INTEGER	100
0.0	I_O	1	RECORD of INTEGER	100
-1.3	I	1	UNCONSTRAINED ARRAY	1
-0.9	O	1	UNCONSTRAINED ARRAY	1
0.2	I_O	1	UNCONSTRAINED ARRAY	1
-1.1	I	1	UNCONSTRAINED ARRAY	100
-1.0	O	1	UNCONSTRAINED ARRAY	100
0.0	I_O	1	UNCONSTRAINED ARRAY	100
-2.0	I	1	UNCONSTRAINED ARRAY	10000
-1.4	O	1	UNCONSTRAINED ARRAY	10000
-0.7	I_O	1	UNCONSTRAINED ARRAY	10000
0.0	I	1	UNCONSTRAINED RECORD	1
0.2	O	1	UNCONSTRAINED RECORD	1
0.0	I_O	1	UNCONSTRAINED RECORD	1
-1.0	I	1	UNCONSTRAINED RECORD	100
0.0	O	1	UNCONSTRAINED RECORD	100
0.0	I_O	1	UNCONSTRAINED RECORD	100

Subprogram Overhead (inline)
 Number of Iterations = 10000 * 10

Time (microsec.)	Direction Passed	# Passed in Call	Type Passed	Size of Passed Var
3.0		0		
0.0	I	1	INTEGER	
1.2	O	1	INTEGER	
5.9	I_O	1	INTEGER	
0.0	I	10	INTEGER	
0.3	O	10	INTEGER	
14.0	I_O	10	INTEGER	
-6.2	I	100	INTEGER	
208.2	O	100	INTEGER	
311.6	I_O	100	INTEGER	
0.0	I	1	ENUMERATION	
1.3	O	1	ENUMERATION	
5.7	I_O	1	ENUMERATION	
0.6	I	10	ENUMERATION	
0.7	O	10	ENUMERATION	
13.2	I_O	10	ENUMERATION	
-5.7	I	100	ENUMERATION	
192.9	O	100	ENUMERATION	
301.5	I_O	100	ENUMERATION	
0.0	I	1	ARRAY of INTEGER	1
0.1	O	1	ARRAY of INTEGER	1
-0.8	I_O	1	ARRAY of INTEGER	1
-1.5	I	1	ARRAY of INTEGER	10
1.5	O	1	ARRAY of INTEGER	10
-0.4	I_O	1	ARRAY of INTEGER	10
-1.0	I	1	ARRAY of INTEGER	100
1.1	O	1	ARRAY of INTEGER	100
1.5	I_O	1	ARRAY of INTEGER	100
-1.1	I	1	ARRAY of INTEGER	10000
1.1	O	1	ARRAY of INTEGER	10000
-1.5	I_O	1	ARRAY of INTEGER	10000
0.0	I	1	RECORD of INTEGER	1
-2.4	O	1	RECORD of INTEGER	1
0.0	I_O	1	RECORD of INTEGER	1
0.1	I	1	RECORD of INTEGER	100
0.0	O	1	RECORD of INTEGER	100
-0.1	I_O	1	RECORD of INTEGER	100
-1.3	I	1	UNCONSTRAINED ARRAY	1
-0.7	O	1	UNCONSTRAINED ARRAY	1
0.3	I_O	1	UNCONSTRAINED ARRAY	1
-1.0	I	1	UNCONSTRAINED ARRAY	100
-1.0	O	1	UNCONSTRAINED ARRAY	100
0.0	I_O	1	UNCONSTRAINED ARRAY	100
-2.1	I	1	UNCONSTRAINED ARRAY	10000
-1.5	O	1	UNCONSTRAINED ARRAY	10000
-0.8	I_O	1	UNCONSTRAINED ARRAY	10000
0.1	I	1	UNCONSTRAINED RECORD	1
0.1	O	1	UNCONSTRAINED RECORD	1
-0.1	I_O	1	UNCONSTRAINED RECORD	1
-0.9	I	1	UNCONSTRAINED RECORD	100
-0.1	O	1	UNCONSTRAINED RECORD	100
0.0	I_O	1	UNCONSTRAINED RECORD	100

Subprogram Overhead (generic)
Number of Iterations = 10000 * 10

Time (microsec.)	Direction Passed	# Passed in Call	Type Passed	Size of Passed Var
0.1		0		
1.4	I	1	INTEGER	
0.5	O	1	INTEGER	
-0.1	I_O	1	INTEGER	
0.1	I	10	INTEGER	
0.0	O	10	INTEGER	
11.7	I_O	10	INTEGER	
-0.1	I	100	INTEGER	
149.1	O	100	INTEGER	
312.0	I_O	100	INTEGER	
1.5	I	1	ENUMERATION	
0.4	O	1	ENUMERATION	
-0.1	I_O	1	ENUMERATION	
0.0	I	10	ENUMERATION	
0.0	O	10	ENUMERATION	
9.1	I_O	10	ENUMERATION	
-2.3	I	100	ENUMERATION	
153.7	O	100	ENUMERATION	
308.3	I_O	100	ENUMERATION	
-2.0	I	1	ARRAY of INTEGER	1
0.0	O	1	ARRAY of INTEGER	1
0.2	I_O	1	ARRAY of INTEGER	1
-2.6	I	1	ARRAY of INTEGER	10
0.2	O	1	ARRAY of INTEGER	10
-0.7	I_O	1	ARRAY of INTEGER	10
-6.4	I	1	ARRAY of INTEGER	100
0.6	O	1	ARRAY of INTEGER	100
0.4	I_O	1	ARRAY of INTEGER	100
-1.3	I	1	ARRAY of INTEGER	10000
0.1	O	1	ARRAY of INTEGER	10000
0.0	I_O	1	ARRAY of INTEGER	10000
0.5	I	1	RECORD of INTEGER	1
-0.2	O	1	RECORD of INTEGER	1
0.1	I_O	1	RECORD of INTEGER	1
-0.4	I	1	RECORD of INTEGER	100
0.2	O	1	RECORD of INTEGER	100
-4.0	I_O	1	RECORD of INTEGER	100

Subprogram Overhead (cross package, non-generic)
 Number of Iterations = 10000 * 10

Time (microsec.)	Direction Passed	# Passed in Call	Type Passed	Size of Passed Var
46.1		0		
52.5	I	1	INTEGER	
54.5	O	1	INTEGER	
49.6	I_O	1	INTEGER	
60.1	I	10	INTEGER	
79.6	O	10	INTEGER	
116.0	I_O	10	INTEGER	
418.8	I	100	INTEGER	
470.0	O	100	INTEGER	
874.5	I_O	100	INTEGER	
52.7	I	1	ENUMERATION	
54.5	O	1	ENUMERATION	
49.3	I_O	1	ENUMERATION	
59.9	I	10	ENUMERATION	
79.6	O	10	ENUMERATION	
115.9	I_O	10	ENUMERATION	
403.7	I	100	ENUMERATION	
453.9	O	100	ENUMERATION	
842.3	I_O	100	ENUMERATION	
52.6	I	1	ARRAY of INTEGER	1
52.5	O	1	ARRAY of INTEGER	1
47.3	I_O	1	ARRAY of INTEGER	1
48.5	I	1	ARRAY of INTEGER	10
50.0	O	1	ARRAY of INTEGER	10
44.7	I_O	1	ARRAY of INTEGER	10
51.5	I	1	ARRAY of INTEGER	100
52.5	O	1	ARRAY of INTEGER	100
48.9	I_O	1	ARRAY of INTEGER	100
51.5	I	1	ARRAY of INTEGER	10000
52.6	O	1	ARRAY of INTEGER	10000
49.2	I_O	1	ARRAY of INTEGER	10000
51.1	I	1	RECORD of INTEGER	1
51.1	O	1	RECORD of INTEGER	1
52.6	I_O	1	RECORD of INTEGER	1
52.6	I	1	RECORD of INTEGER	100
52.6	O	1	RECORD of INTEGER	100
50.4	I_O	1	RECORD of INTEGER	100
85.4	I	1	UNCONSTRAINED ARRAY	1
78.1	O	1	UNCONSTRAINED ARRAY	1
73.8	I_O	1	UNCONSTRAINED ARRAY	1
90.2	I	1	UNCONSTRAINED ARRAY	100
82.6	O	1	UNCONSTRAINED ARRAY	100
78.9	I_O	1	UNCONSTRAINED ARRAY	100
90.2	I	1	UNCONSTRAINED ARRAY	10000
81.1	O	1	UNCONSTRAINED ARRAY	10000
78.1	I_O	1	UNCONSTRAINED ARRAY	10000
52.6	I	1	UNCONSTRAINED RECORD	1
57.9	O	1	UNCONSTRAINED RECORD	1
48.2	I_O	1	UNCONSTRAINED RECORD	1
52.6	I	1	UNCONSTRAINED RECORD	100
57.9	O	1	UNCONSTRAINED RECORD	100
48.2	I_O	1	UNCONSTRAINED RECORD	100

Subprogram Overhead (generic, cross package)
 Number of Iterations = 10000 * 10

Time (microsec.)	Direction Passed	# Passed in Call	Type Passed	Size of Passed Var
45.9		0		
21.9	I	1	INTEGER	
23.1	O	1	INTEGER	
26.3	I_O	1	INTEGER	
77.9	I	10	INTEGER	
81.9	O	10	INTEGER	
104.2	I_O	10	INTEGER	
643.2	I	100	INTEGER	
652.7	O	100	INTEGER	
1164.8	I_O	100	INTEGER	
21.9	I	1	ENUMERATION	
23.0	O	1	ENUMERATION	
26.3	I_O	1	ENUMERATION	
72.4	I	10	ENUMERATION	
74.6	O	10	ENUMERATION	
96.5	I_O	10	ENUMERATION	
602.1	I	100	ENUMERATION	
609.8	O	100	ENUMERATION	
1085.8	I_O	100	ENUMERATION	
20.6	I	1	ARRAY of INTEGER	1
21.0	O	1	ARRAY of INTEGER	1
25.0	I_O	1	ARRAY of INTEGER	1
45.7	I	1	ARRAY of INTEGER	10
45.7	O	1	ARRAY of INTEGER	10
64.7	I_O	1	ARRAY of INTEGER	10
161.1	I	1	ARRAY of INTEGER	100
145.8	O	1	ARRAY of INTEGER	100
262.5	I_O	1	ARRAY of INTEGER	100
12597.8	I	1	ARRAY of INTEGER	10000
10756.0	O	1	ARRAY of INTEGER	10000
21481.0	I_O	1	ARRAY of INTEGER	10000
12.8	I	1	RECORD of INTEGER	1
14.6	O	1	RECORD of INTEGER	1
16.9	I_O	1	RECORD of INTEGER	1
164.0	I	1	RECORD of INTEGER	100
153.6	O	1	RECORD of INTEGER	100
263.2	I_O	1	RECORD of INTEGER	100

Number of Iterations = 10000 * 10

Dynamic Allocation in a Declarative Region

Time (microsec.)	# Declared	Type Declared	Size of Object
-3.3	1	Integer	
-6.5	10	Integer	
-8.9	100	Integer	
3.1	1	String	1
2.9	1	String	10
-0.8	1	String	100
-4.5	1	Enumeration	
-8.0	10	Enumeration	
-19.1	100	Enumeration	
-5.3	1	Integer Array	1
-3.3	1	Integer Array	10
-2.1	1	Integer Array	100
0.1	1	Integer Array	1000
18.6	1	1-D Dynamically bounded Array	1
9.5	1	1-D Dynamically bounded Array	10
25.1	1	2-D Dynamically bounded Array	1
22.4	1	2-D Dynamically bounded Array	100
37.7	1	3-D Dynamically bounded Array	1
38.4	1	3-D Dynamically bounded Array	1000
-3.8	1	Record of Integer	1
-3.7	1	Record of Integer	10
2.8	1	Record of Integer	100

Note: Times reported include any deallocation required upon leaving the scope of the declared variables.

Number of Iterations = 1000

Dynamic Allocation with NEW allocator

Time (microsec.)	# Declared	Type Declared	Size of Object
310	1	Integer	1
310	1	Enumeration	1
310	1	Record of Integer	1
320	1	Record of Integer	5
320	1	Record of Integer	10
340	1	Record of Integer	20
400	1	Record of Integer	50
510	1	Record of Integer	100
310	1	String	1
310	1	String	10
360	1	String	100
310	1	Integer Array	1
330	1	Integer Array	10
510	1	Integer Array	100
2360	1	Integer Array	1000
410	1	1-D Dynamically Bounded Array	1
450	1	1-D Dynamically Bounded Array	10
430	1	2-D Dynamically Bounded Array	1
870	1	2-D Dynamically Bounded Array	100
490	1	3-D Dynamically Bounded Array	1
4830	1	3-D Dynamically Bounded Array	1000

Number of Iterations = 10000

Exception Handler Tests

Exception raised and handled in a block

4 uSEC.	User Defined, Not Raised
667 uSEC.	User Defined
836 uSEC.	Constraint Error, Implicitly Raised
821 uSEC.	Constraint Error, Explicitly Raised
912 uSEC.	Numeric Error, Implicitly Raised
826 uSEC.	Numeric Error, Explicitly Raised
819 uSEC.	Tasking Error, Explicitly Raised

Exception raised in a procedure and handled in the calling unit

16 uSEC.	User Defined, Not Raised
736 uSEC.	User Defined
900 uSEC.	Constraint Error, Implicitly Raised
886 uSEC.	Constraint Error, Explicitly Raised
891 uSEC.	Numeric Error, Implicitly Raised
894 uSEC.	Numeric Error, Explicitly Raised
883 uSEC.	Tasking Error, Explicitly Raised

Task Elaborate, Activate, and Terminate Time: Declared Object, No Type
Number of Iterations = 100

For test number 1
Task elaborate, activate, terminate time: 8.2 milliseconds.

Task Elaborate, Activate, and Terminate Time: Declared Object, Task Type
Number of Iterations = 100

For test number 1
Task elaborate, activate, terminate time: 8.2 milliseconds.

Task Elaborate, Activate, and Terminate Time: NEW Object, Task Type
Number of Iterations = 100

For test number 1
Task elaborate, activate, terminate time: 8.9 milliseconds.

Resendvous Time: No Parameters Passed
Number of Iterations = 100

Task Resendvous Time: 1.8 milliseconds

Number of Iterations = 10000

Clock function calling overhead : 95 microseconds.

Number of Iterations = 20000 * 5

TIME and DURATION math

Microseconds	Operation
101.8	Time := Var_time + Var_duration
99.1	Time := Var_time - Var_duration
99.2	Time := Var_duration + Var_time
108.4	Time := Var_time - Const_duration
108.6	Time := Var_time + Const_duration
108.4	Time := Const_duration + Var_time
118.1	Duration := Var_time - Var_time
0.5	Duration := Var_duration + Var_duration
0.5	Duration := Var_duration - Var_duration
0.6	Duration := Var_duration + Const_duration
0.6	Duration := Var_duration - Const_duration
0.6	Duration := Const_duration + Var_duration
0.9	Duration := Const_duration - Var_duration
0.2	Duration := Const_duration + Const_duration
0.5	Duration := Const_duration - Const_duration

Delay Statement Test - Minimum Delay Value
Number of Iterations = 100

For case number	1	
Desired delay time:	0.000061035156250	seconds.
Actual delay time:	0.019958496093750	seconds.
For case number	2	
Desired delay time:	0.000122070312500	seconds.
Actual delay time:	0.019958496093750	seconds.
For case number	3	
Desired delay time:	0.000183105468750	seconds.
Actual delay time:	0.019958496093750	seconds.
For case number	4	
Desired delay time:	0.000244140625000	seconds.
Actual delay time:	0.019958496093750	seconds.
For case number	5	
Desired delay time:	0.000305175781250	seconds.
Actual delay time:	0.019958496093750	seconds.
For case number	6	
Desired delay time:	0.000366210937500	seconds.
Actual delay time:	0.019958496093750	seconds.
For case number	7	
Desired delay time:	0.000427246093750	seconds.
Actual delay time:	0.019958496093750	seconds.
For case number	8	
Desired delay time:	0.000488281250000	seconds.
Actual delay time:	0.019958496093750	seconds.
For case number	9	
Desired delay time:	0.000549316406250	seconds.
Actual delay time:	0.019958496093750	seconds.
For case number	10	
Desired delay time:	0.000610351562500	seconds.
Actual delay time:	0.019958496093750	seconds.
For case number	11	
Desired delay time:	0.000671386718750	seconds.
Actual delay time:	0.019958496093750	seconds.
For case number	12	
Desired delay time:	0.000732421875000	seconds.
Actual delay time:	0.019958496093750	seconds.
For case number	13	
Desired delay time:	0.000793457031250	seconds.
Actual delay time:	0.019958496093750	seconds.
For case number	14	
Desired delay time:	0.000854492187500	seconds.
Actual delay time:	0.019958496093750	seconds.
For case number	15	
Desired delay time:	0.000915527343750	seconds.
Actual delay time:	0.019958496093750	seconds.
For case number	16	
Desired delay time:	0.000976562500000	seconds.
Actual delay time:	0.019958496093750	seconds.

Delay Statement Test
Number of Iterations = 100

For case number	1	
Desired delay time:	0.003051757812500	seconds.
Actual delay time:	0.019958496093750	seconds.
For case number	2	
Desired delay time:	0.003662109375000	seconds.
Actual delay time:	0.019958496093750	seconds.
For case number	3	
Desired delay time:	0.004272460937500	seconds.
Actual delay time:	0.019958496093750	seconds.
For case number	4	
Desired delay time:	0.004882812500000	seconds.
Actual delay time:	0.019958496093750	seconds.
For case number	5	
Desired delay time:	0.005493164062500	seconds.
Actual delay time:	0.019958496093750	seconds.
For case number	6	
Desired delay time:	0.006103515625000	seconds.
Actual delay time:	0.019958496093750	seconds.
For case number	7	
Desired delay time:	0.006713867187500	seconds.
Actual delay time:	0.019958496093750	seconds.
For case number	8	
Desired delay time:	0.007324218750000	seconds.
Actual delay time:	0.019958496093750	seconds.
For case number	9	
Desired delay time:	0.007934570312500	seconds.
Actual delay time:	0.019958496093750	seconds.
For case number	10	
Desired delay time:	0.008544921875000	seconds.
Actual delay time:	0.019958496093750	seconds.
For case number	11	
Desired delay time:	0.009155273437500	seconds.
Actual delay time:	0.019958496093750	seconds.
For case number	12	
Desired delay time:	0.009765625000000	seconds.
Actual delay time:	0.019958496093750	seconds.
For case number	13	
Desired delay time:	0.010375976562500	seconds.
Actual delay time:	0.029968261718750	seconds.
For case number	14	
Desired delay time:	0.010986328125000	seconds.
Actual delay time:	0.029968261718750	seconds.
For case number	15	
Desired delay time:	0.011596679687500	seconds.
Actual delay time:	0.029968261718750	seconds.
For case number	16	
Desired delay time:	0.012207031250000	seconds.
Actual delay time:	0.029968261718750	seconds.

Delay Statement Test
Number of Iterations = 100

For case number	1	
Desired delay time:	0.030517578125000	seconds.
Actual delay time:	0.049987792968750	seconds.
For case number	2	
Desired delay time:	0.036621093750000	seconds.
Actual delay time:	0.049987792968750	seconds.
For case number	3	
Desired delay time:	0.042724609375000	seconds.
Actual delay time:	0.059997558593750	seconds.
For case number	4	
Desired delay time:	0.048828125000000	seconds.
Actual delay time:	0.059997558593750	seconds.
For case number	5	
Desired delay time:	0.054931640625000	seconds.
Actual delay time:	0.069946289062500	seconds.
For case number	6	
Desired delay time:	0.061035156250000	seconds.
Actual delay time:	0.079956054687500	seconds.
For case number	7	
Desired delay time:	0.067138671875000	seconds.
Actual delay time:	0.079956054687500	seconds.
For case number	8	
Desired delay time:	0.073242187500000	seconds.
Actual delay time:	0.089965820312500	seconds.
For case number	9	
Desired delay time:	0.079345703125000	seconds.
Actual delay time:	0.089965820312500	seconds.
For case number	10	
Desired delay time:	0.085449218750000	seconds.
Actual delay time:	0.099975585937500	seconds.
For case number	11	
Desired delay time:	0.091552734375000	seconds.
Actual delay time:	0.109985351562500	seconds.
For case number	12	
Desired delay time:	0.097656250000000	seconds.
Actual delay time:	0.109985351562500	seconds.
For case number	13	
Desired delay time:	0.103759765625000	seconds.
Actual delay time:	0.119995117187500	seconds.
For case number	14	
Desired delay time:	0.109863281250000	seconds.
Actual delay time:	0.119995117187500	seconds.
For case number	15	
Desired delay time:	0.115966796875000	seconds.
Actual delay time:	0.129943847656250	seconds.
For case number	16	
Desired delay time:	0.122070312500000	seconds.
Actual delay time:	0.139953613281250	seconds.

APPENDIX G

The following pages contain result tables for all of the tests run. These results are for the DEC VAX Ada Compiler Version V.1.3 running with VMS 4.4 on a Vax 11/780. Since the results for the delay test are the same for this compiler as they are for V.1.1, please refer to Appendix F for those results.

Compiler Time Related Values:

```
-----  
System Tick=      0.000048730468750  Seconds  
Duration Small=   0.000061035156250  Seconds  
-----
```

Subprogram Overhead (non-generic)
 Number of Iterations = 10000 * 10

Time (microsec.)	Direction Passed	# Passed in Call	Type Passed	Size of Passed Var
-0.8		0		
0.3	I	1	INTEGER	
-0.6	O	1	INTEGER	
-0.8	I_O	1	INTEGER	
2.8	I	10	INTEGER	
12.8	O	10	INTEGER	
17.9	I_O	10	INTEGER	
0.6	I	1	ENUMERATION	
-0.1	O	1	ENUMERATION	
-0.6	I_O	1	ENUMERATION	
2.3	I	10	ENUMERATION	
-0.1	O	10	ENUMERATION	
17.6	I_O	10	ENUMERATION	
-0.8	I	1	ARRAY of INTEGER	1
-0.2	O	1	ARRAY of INTEGER	1
0.1	I_O	1	ARRAY of INTEGER	1
0.4	I	1	ARRAY of INTEGER	10
-0.1	O	1	ARRAY of INTEGER	10
-0.2	I_O	1	ARRAY of INTEGER	10
-0.2	I	1	ARRAY of INTEGER	100
-0.5	O	1	ARRAY of INTEGER	100
0.6	I_O	1	ARRAY of INTEGER	100
-0.1	I	1	ARRAY of INTEGER	10000
0.0	O	1	ARRAY of INTEGER	10000
0.3	I_O	1	ARRAY of INTEGER	10000
0.1	I	1	RECORD of INTEGER	1
-0.1	O	1	RECORD of INTEGER	1
0.2	I_O	1	RECORD of INTEGER	1
-0.2	I	1	RECORD of INTEGER	100
0.4	O	1	RECORD of INTEGER	100
-0.9	I_O	1	RECORD of INTEGER	100
0.2	I	1	UNCONSTRAINED ARRAY	1
0.1	O	1	UNCONSTRAINED ARRAY	1
0.1	I_O	1	UNCONSTRAINED ARRAY	1
-1.8	I	1	UNCONSTRAINED ARRAY	100
0.2	O	1	UNCONSTRAINED ARRAY	100
-1.4	I_O	1	UNCONSTRAINED ARRAY	100
0.5	I	1	UNCONSTRAINED ARRAY	10000
1.1	O	1	UNCONSTRAINED ARRAY	10000
0.3	I_O	1	UNCONSTRAINED ARRAY	10000
0.5	I	1	UNCONSTRAINED RECORD	1
-0.7	O	1	UNCONSTRAINED RECORD	1
-0.4	I_O	1	UNCONSTRAINED RECORD	1
0.6	I	1	UNCONSTRAINED RECORD	100
-0.6	O	1	UNCONSTRAINED RECORD	100
0.0	I_O	1	UNCONSTRAINED RECORD	100

Subprogram Overhead (inline)
 Number of Iterations = 10000 * 10

Time (microsec.)	Direction Passed	# Passed in Call	Type Passed	Size of Passed Var
-0.4		0		
1.0	I	1	INTEGER	
-0.2	O	1	INTEGER	
-0.1	I_O	1	INTEGER	
2.4	I	10	INTEGER	
10.9	O	10	INTEGER	
16.5	I_O	10	INTEGER	
0.0	I	1	ENUMERATION	
-1.3	O	1	ENUMERATION	
-0.9	I_O	1	ENUMERATION	
2.1	I	10	ENUMERATION	
0.4	O	10	ENUMERATION	
18.9	I_O	10	ENUMERATION	
-0.5	I	1	ARRAY of INTEGER	1
-0.2	O	1	ARRAY of INTEGER	1
0.2	I_O	1	ARRAY of INTEGER	1
0.0	I	1	ARRAY of INTEGER	10
-0.6	O	1	ARRAY of INTEGER	10
0.0	I_O	1	ARRAY of INTEGER	10
-0.5	I	1	ARRAY of INTEGER	100
-0.4	O	1	ARRAY of INTEGER	100
0.4	I_O	1	ARRAY of INTEGER	100
-0.3	I	1	ARRAY of INTEGER	10000
0.2	O	1	ARRAY of INTEGER	10000
0.5	I_O	1	ARRAY of INTEGER	10000
-0.7	I	1	RECORD of INTEGER	1
-0.1	O	1	RECORD of INTEGER	1
0.5	I_O	1	RECORD of INTEGER	1
0.1	I	1	RECORD of INTEGER	100
0.5	O	1	RECORD of INTEGER	100
-1.3	I_O	1	RECORD of INTEGER	100
-0.2	I	1	UNCONSTRAINED ARRAY	1
-1.8	O	1	UNCONSTRAINED ARRAY	1
0.5	I_O	1	UNCONSTRAINED ARRAY	1
-0.9	I	1	UNCONSTRAINED ARRAY	100
-0.4	O	1	UNCONSTRAINED ARRAY	100
-1.0	I_O	1	UNCONSTRAINED ARRAY	100
-1.1	I	1	UNCONSTRAINED ARRAY	10000
0.3	O	1	UNCONSTRAINED ARRAY	10000
0.7	I_O	1	UNCONSTRAINED ARRAY	10000
1.5	I	1	UNCONSTRAINED RECORD	1
0.5	O	1	UNCONSTRAINED RECORD	1
-0.6	I_O	1	UNCONSTRAINED RECORD	1
1.7	I	1	UNCONSTRAINED RECORD	100
-0.1	O	1	UNCONSTRAINED RECORD	100
-1.6	I_O	1	UNCONSTRAINED RECORD	100

Subprogram Overhead (generic)
 Number of Iterations = 10000 * 10

Time (microsec.)	Direction Passed	# Passed in Call	Type Passed	Size of Passed Var
0.9		0		
0.2	I	1	INTEGER	
1.1	O	1	INTEGER	
2.8	I_O	1	INTEGER	
7.3	I	10	INTEGER	
8.5	O	10	INTEGER	
15.7	I_O	10	INTEGER	
-0.1	I	1	ENUMERATION	
0.1	O	1	ENUMERATION	
0.2	I_O	1	ENUMERATION	
7.4	I	10	ENUMERATION	
8.9	O	10	ENUMERATION	
15.9	I_O	10	ENUMERATION	
-0.5	I	1	ARRAY of INTEGER	1
0.0	O	1	ARRAY of INTEGER	1
0.4	I_O	1	ARRAY of INTEGER	1
-1.2	I	1	ARRAY of INTEGER	10
0.1	O	1	ARRAY of INTEGER	10
0.2	I_O	1	ARRAY of INTEGER	10
-0.1	I	1	ARRAY of INTEGER	100
-0.1	O	1	ARRAY of INTEGER	100
-0.1	I_O	1	ARRAY of INTEGER	100
-0.3	I	1	RECORD of INTEGER	1
-0.5	O	1	RECORD of INTEGER	1
-0.2	I_O	1	RECORD of INTEGER	1
-0.1	I	1	RECORD of INTEGER	100
0.0	O	1	RECORD of INTEGER	100
0.9	I_O	1	RECORD of INTEGER	100

Subprogram Overhead (cross package, non-generic)
 Number of Iterations = 10000 * 10

Time (microsec.)	Direction Passed	# Passed in Call	Type Passed	Size of Passed Var
27.0		0		
30.3	I	1	INTEGER	
33.3	O	1	INTEGER	
30.8	I_O	1	INTEGER	
41.4	I	10	INTEGER	
72.0	O	10	INTEGER	
105.9	I_O	10	INTEGER	
30.3	I	1	ENUMERATION	
33.4	O	1	ENUMERATION	
28.6	I_O	1	ENUMERATION	
41.5	I	10	ENUMERATION	
72.1	O	10	ENUMERATION	
108.1	I_O	10	ENUMERATION	
30.7	I	1	ARRAY of INTEGER	1
30.9	O	1	ARRAY of INTEGER	1
27.3	I_O	1	ARRAY of INTEGER	1
30.3	I	1	ARRAY of INTEGER	10
30.7	O	1	ARRAY of INTEGER	10
27.6	I_O	1	ARRAY of INTEGER	10
30.9	I	1	ARRAY of INTEGER	100
31.2	O	1	ARRAY of INTEGER	100
28.0	I_O	1	ARRAY of INTEGER	100
31.3	I	1	ARRAY of INTEGER	10000
31.6	O	1	ARRAY of INTEGER	10000
27.6	I_O	1	ARRAY of INTEGER	10000
31.8	I	1	RECORD of INTEGER	1
32.1	O	1	RECORD of INTEGER	1
29.2	I_O	1	RECORD of INTEGER	1
32.1	I	1	RECORD of INTEGER	100
31.8	O	1	RECORD of INTEGER	100
28.9	I_O	1	RECORD of INTEGER	100
42.9	I	1	UNCONSTRAINED ARRAY	1
42.6	O	1	UNCONSTRAINED ARRAY	1
39.4	I_O	1	UNCONSTRAINED ARRAY	1
42.2	I	1	UNCONSTRAINED ARRAY	100
42.2	O	1	UNCONSTRAINED ARRAY	100
39.5	I_O	1	UNCONSTRAINED ARRAY	100
42.3	I	1	UNCONSTRAINED ARRAY	10000
42.3	O	1	UNCONSTRAINED ARRAY	10000
39.5	I_O	1	UNCONSTRAINED ARRAY	10000
34.0	I	1	UNCONSTRAINED RECORD	1
31.7	O	1	UNCONSTRAINED RECORD	1
28.4	I_O	1	UNCONSTRAINED RECORD	1
30.7	I	1	UNCONSTRAINED RECORD	100
31.2	O	1	UNCONSTRAINED RECORD	100
28.4	I_O	1	UNCONSTRAINED RECORD	100

Subprogram Overhead (generic, cross package)
 Number of Iterations = 10000 * 10

Time (microsec.)	Direction Passed	# Passed in Call	Type Passed	Size of Passed Var
15.0		0		
20.3	I	1	INTEGER	
22.7	O	1	INTEGER	
24.4	I_O	1	INTEGER	
64.4	I	10	INTEGER	
79.4	O	10	INTEGER	
104.4	I_O	10	INTEGER	
20.3	I	1	ENUMERATION	
22.8	O	1	ENUMERATION	
24.9	I_O	1	ENUMERATION	
64.6	I	10	ENUMERATION	
79.8	O	10	ENUMERATION	
103.6	I_O	10	ENUMERATION	
20.9	I	1	ARRAY of INTEGER	1
21.1	O	1	ARRAY of INTEGER	1
24.0	I_O	1	ARRAY of INTEGER	1
45.2	I	1	ARRAY of INTEGER	10
43.3	O	1	ARRAY of INTEGER	10
61.0	I_O	1	ARRAY of INTEGER	10
157.6	I	1	ARRAY of INTEGER	100
159.7	O	1	ARRAY of INTEGER	100
288.2	I_O	1	ARRAY of INTEGER	100
21585.6	I	1	ARRAY of INTEGER	10000
21552.2	O	1	ARRAY of INTEGER	10000
42904.3	I_O	1	ARRAY of INTEGER	10000
20.8	I	1	RECORD of INTEGER	1
22.0	O	1	RECORD of INTEGER	1
25.2	I_O	1	RECORD of INTEGER	1
153.8	I	1	RECORD of INTEGER	100
153.3	O	1	RECORD of INTEGER	100
282.5	I_O	1	RECORD of INTEGER	100

Number of Iterations = 10000 * 10

Dynamic Allocation in a Declarative Region

Time (microsec.)	# Declared	Type Declared	Size of Object
0.5	1	Integer	
1.5	10	Integer	
1.0	1	String	1
0.4	1	String	10
1.6	1	String	100
4.0	1	Enumeration	
1.0	10	Enumeration	
1.1	1	Integer Array	1
1.1	1	Integer Array	10
0.5	1	Integer Array	100
1.7	1	Integer Array	1000
1.5	1	Integer Array	10000
8.3	1	Integer Array	100000
17.8	1	1-D Dynamically bounded Array	1
15.2	1	1-D Dynamically bounded Array	10
30.9	1	2-D Dynamically bounded Array	1
21.1	1	2-D Dynamically bounded Array	100
47.7	1	3-D Dynamically bounded Array	1
45.8	1	3-D Dynamically bounded Array	1000
0.9	1	Record of Integer	1
0.7	1	Record of Integer	10
1.8	1	Record of Integer	100

Note: Times reported include any deallocation required upon leaving the scope of the declared variables.

Number of Iterations = 1000

Dynamic Allocation with NEW allocator

Time (microsec.)	# Declared	Type Declared	Size of Object
250	1	Integer	1
240	1	Enumeration	1
250	1	Record of Integer	1
240	1	Record of Integer	5
250	1	Record of Integer	10
250	1	Record of Integer	20
250	1	Record of Integer	50
250	1	Record of Integer	100
260	1	String	1
260	1	String	10
260	1	String	100
250	1	Integer Array	1
250	1	Integer Array	10
240	1	Integer Array	100
230	1	Integer Array	1000
290	1	1-D Dynamically Bounded Array	1
300	1	1-D Dynamically Bounded Array	10
300	1	2-D Dynamically Bounded Array	1
280	1	2-D Dynamically Bounded Array	100
370	1	3-D Dynamically Bounded Array	1
370	1	3-D Dynamically Bounded Array	1000

Number of iterations = 10000

Exception Handler Tests

Exception raised and handled in a block

3 uSEC.	User Defined, Not Raised
414 uSEC.	User Defined
532 uSEC.	Constraint Error, Implicitly Raised
541 uSEC.	Constraint Error, Explicitly Raised
599 uSEC.	Numeric Error, Implicitly Raised
541 uSEC.	Numeric Error, Explicitly Raised
524 uSEC.	Tasking Error, Explicitly Raised

Exception raised in a procedure and handled in the calling unit

12 uSEC.	User Defined, Not Raised
482 uSEC.	User Defined
619 uSEC.	Constraint Error, Implicitly Raised
598 uSEC.	Constraint Error, Explicitly Raised
597 uSEC.	Numeric Error, Implicitly Raised
605 uSEC.	Numeric Error, Explicitly Raised
593 uSEC.	Tasking Error, Explicitly Raised

Task Elaborate, Activate, and Terminate Time: Declared Object, No Type
Number of Iterations = 100

For test number 1
Task elaborate, activate, terminate time: 6.4 milliseconds.

Task Elaborate, Activate, and Terminate Time: Declared Object, Task Type
Number of Iterations = 100

For test number 1
Task elaborate, activate, terminate time: 6.6 milliseconds.

Task Elaborate, Activate, and Terminate Time: NEW Object, Task Type
Number of Iterations = 100

For test number 1
Task elaborate, activate, terminate time: 7.8 milliseconds.

Rendezvous Time: No Parameters Passed
Number of Iterations = 100

Task Rendezvous Time: 1.1 milliseconds

Number of Iterations = 10000

Clock function calling overhead : 89 microseconds.

Number of Iterations = 10000 * 10

TIME and DURATION math

Microseconds	Operation
91.2	Time := Var_time + Var_duration
91.6	Time := Var_time - Var_duration
90.8	Time := Var_duration + Var_time
92.0	Time := Var_time - Const_duration
94.3	Duration := Var_time - Var_time
0.4	Duration := Var_duration + Var_duration
0.8	Duration := Var_duration - Var_duration
0.9	Duration := Var_duration + Const_duration
0.8	Duration := Var_duration - Const_duration
0.9	Duration := Const_duration + Var_duration
1.1	Duration := Const_duration - Var_duration
0.9	Duration := Const_duration + Const_duration
0.8	Duration := Const_duration - Const_duration