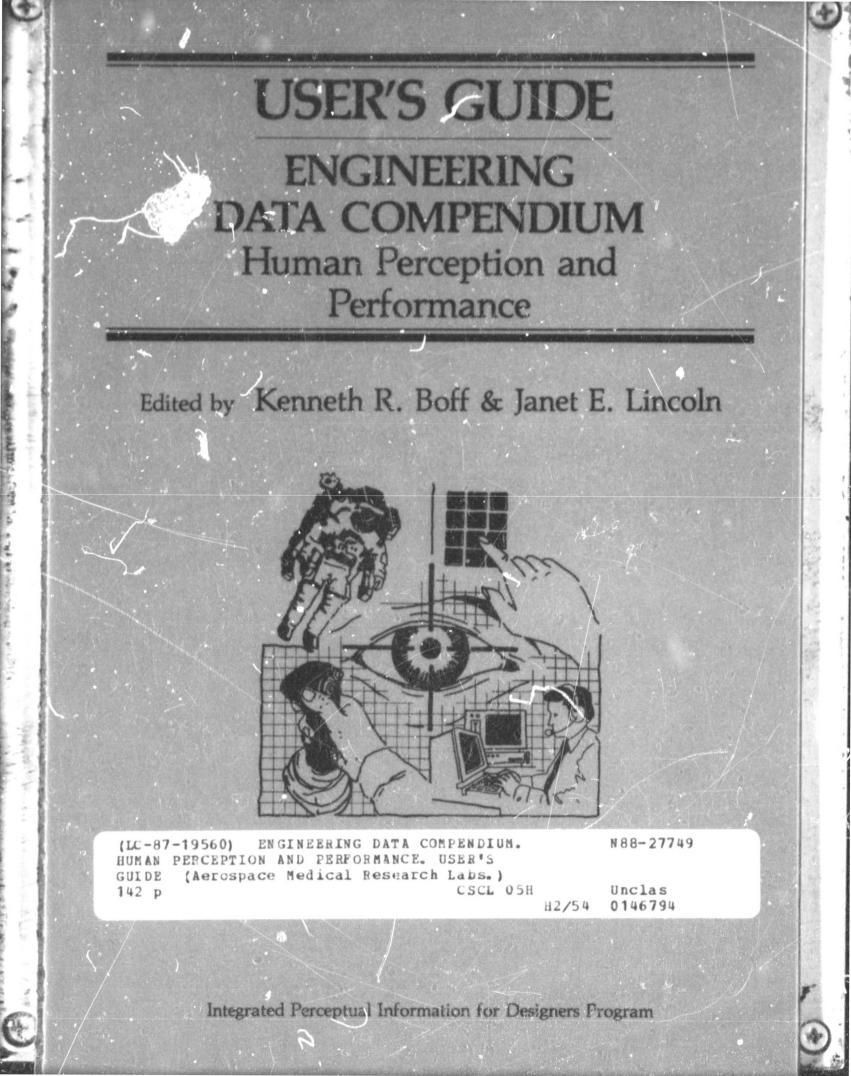
NOTICE

THIS DOCUMENT HAS BEEN REPRODUCED FROM MICROFICHE. ALTHOUGH IT IS RECOGNIZED THAT CERTAIN PORTIONS ARE ILLEGIBLE, IT IS BEING RELEASED IN THE INTEREST OF MAKING AVAILABLE AS MUCH INFORMATION AS POSSIBLE



USER'S GUIDE

ENGINEERING DATA COMPENDIUM

Human Perception and Performance

USER'S GUIDE

ENGINEERING DATA COMPENDIUM

Human Perception and Performance

Edited by

Kenneth R. Boff

Human Engineering Division Armstrong Aerospace Medical Research Laboratory

Janet E. Lincoln

University of Dayton Research Institute

Harry G. Armstrong Aerospace Medical Research Laboratory Wright-Patterson Air Force Base, Ohio, 1988

Integrated Perceptual Information for Designers Program





















Further information on the Compendium may be obtained from:

Human Engineering Division Harry G. Armstrong Aerospace Medical Research Laboratory Wright-Patterson Air Force Base, OH 45433 USA

Companion volume to the Engineering Data Compendium:

Handbook of Perception and Human Performance, edited by K.R. Boff, L. Kaufman, and J.P. Thomas (New York: John Wiley and Sons, 1986). Volumes I and II.

Library of Congress Cataloging in Publication Data:

Engineering data compendium.

Includes bibliographies and indexes. 1. Human engineering—Tables. 2. Perception— Testing—Tables. 3. Performance—Testing—Tables. I. Boff, Kenneth R. II. Lincoln, Janet E. TA166.E54 1988 620.8'2 87-19560 "Engineers have been aware of the desirability of designing equipment to meet the requirements of the human operator, but in most cases have lacked the scientific data necessary for accomplishing this aim."

In honored memory of

PAUL M. FITTS

We dedicate this work to the past and future achievements of the organization he founded The Human Engineering Division Armstrong Aerospace Medical Research Laboratory

Technical Staff

Editorial

\$

¢,

Anita Cochran Senior Copy Editor Director, Quality Control Stevie Hardyal Copy Editor University of Dayton **Research** Institute

Special Projects

Edward A. Martin Engineering Technical Advisor Air Force Deputy for Engineering

Barbara Palmer Senior Technical Editor Martha Gordon **Technical Editor** MacAulay-Brown, Inc. Dayton, OH

Jeffrey A. Landis Senior Technical Auditor, **Glossary Development** User's Guide Development **Michele Gilkison Permissions** University of Dayton Research Institute

Herschel Self Visual Sciences Editor User's Guide Development Armstrong Aerospace Medical **Research Laboratory**

Mark Jones **Document** Auditor General Support

Maggie Hewitt Peer Review Coordinator Figure Drafting Auditor MacAulay-Brown, Inc. Dayton, OH

Judy Williams Kethy Martin Patricia Browne Compendium Development MacAulay-Brown, Inc. Dayton, OH

Chuck Semple Project/Staff Essex Corp. Los Angeles, CA

Patrick Hess

Kirsten Means

Research Institute

John Spravka

Dayton, OH

Dayton, Ohio

Technical Auditor

Sarah Osgood

MacAulay-Brown, Inc.

User's Guide Development

Systems Research Laboratories

Assistant Copy Editors

University of Dayton

Bill Harper

Dana Breidenbach Entry Design Graphic Design Works

Kramer Graphics, Inc. Kelly Kramer **Specialised Printing** Services, Limited London, England Printing

Pendragon Press Secretarial Assistance

Yellow Springs, OH

Dayton, OH Table Composition & **Typesetting** Anthony Ashland Monica Gorman Sara Mitchell Kim Perry Andrea Snell Ed Szymczak

Derek Smith **Mike Richards**

Stuyvesant, NY Nanette Maxim Susan Baum

Managemont

Karen Pettus Anita Cochran Project/Staff University of Dayton **Research** Institute

Design

Dale Fox Director of Design Systems Research Laboratories Dayton, OH

Bethann Thompson Systems Research Laboratories

Drafting, Composition and Production

Systems Research Laboratories Dayton, OH Composition Management & Typesetting **Bethann Thompson** Graphic Artist Cynthia Poto **Photography** Clarence Randall, Jr. O'Neil & Associates

Dayton, OH Figures & Illustrations **Chuck Good** Steve Mikel Henry Bowman

Administrative Support

MacAulay-Brown, Inc. Dayton, OH Word Processing Pamela Coleman Terry Hieber Bernice Stewart Sandra Suttles Michelle Warren

Armstrong Aerospace **Medical Research** Laboratory Secretarial Assistance **Tanya** Ellifritt Logistics Control Kristen Morton **Dale Schimmel** Al Chapin

University of Dayton **Research** Institute Administrative Assistance Jean Scheer

Project Designer Dayton, OH

University of Dayton

Research Institute

Figures & Illustrations

Margaret Plattenburg

Fred Davis

Reinhold Strnat

Kanith Stone

David Levitan

Joseph Deady

Essex Corp.

Figure Drafting

Dave Pigeon

San Diego, CA

McBee Binders

Cincinnati, OH

Robert Kellough

Einder Production Management

Gian Cacioppo

MacAulay-Brown, Inc.

Project/Staff

Dayton, OH

Ken Miracle Cover Art Systems Research Laboratories Dayton, OH

Harlan Typographic

Ed Bratka **Ron Easterday Paul Fugate** Jim Redick

Scott Bratka Jeff Murray Lou Sena Aldridge Larry Campbell Dottie Moore Bruce Brown

Harry Blacker Suanne Lang

Dayton, OH Entry Composition & Typesetting

Contents

Acknowledgments for the User's Guide xi

About the Engineering Data Compendium 1

How to Use the Engineering Data Compendium 5

Contents for Volume I 11

Contents for Volume II 17

Contents for Volume III 23

Clossary 29

Design Checklist 45

Index 77

Acknowledgments for the User's Guide

The Engineering Data Compendium was developed through the joint efforts of an extraordinary group of individuals whose contributions toward achieving the project's ambitious objectives are detailed in the Acknowledgments at the front of the data volumes of the Compendium. We wish, in addition, to acknowledge the select group who contributed in a special way to the preparation of this User's Guide.

In particular, we are indebted to Herschel Self (Armstrong Aerospace Medical Research Laboratory) for his tireless efforts in aiding the development of the design checklist. His assignment was to assess and document the relationship of Compendium data to design-related issues by identifying specific human performance questions for which answers might be derived from individual Compendium entries. Over a period of several years, Hersch authored many thousands of questions based on an indepth review of entry content. These questions were then edited and sorted into meaningful categories linked to an equipment-related taxonomy. Accomplishing this task required detailed scrutiny and extensive technical support by Herschel Self, by Ed Martin, Engineering Technical Advisor for the project, by Barbara Palmer and Sarah Osgood of Systems Research Laboratories, and by Anita Cochran, Jeffrey Landis, and Patrick Hess of the University of Dayton Research Institute.

Compilation of the master index was an excruciating task requiring the identification, sorting, and structuring of over 10,000 index entries. This work was invaluably aided by the effort of Barbara Palmer, Systems Research Laboratories, and by the early contributions of Patricia Browne, MacAulay-Brown, Inc.

The final style and appearance of the User's Guide was the work of the Systems Research Laboratories' Corporate Graphics/Photo Lab under the guidance of Dale Fox, director of Design for the IPID project. Major contributions to this effort were made by Bethann Thompson and Clarence Randall, Jr.

Support for preparation of the User's Guide followed a somewhat different track than that for the Compendium data volumes. Indispensable to the successful development of the User's Guide has been the active, uncompromising support of Charles Bates, Jr., Director of the Fitts Human Engineering Division of the Armstrong Aerospace Medical Research Laboratory. We also wish to express our gratitude to NATO's Advisory Group for Aerospace Research and Development (AGARD) and its Technical Director, Irving C. Statler, for supporting the production of this User's Guide. For expediting NATO participation, we are indebted to George Hart, Technical Information Panel Executive, and Major John Winship, Canadian Forces, Aerospace Medical Panel Executive.

Once again, we are compelled to acknowledge the tolerance and understanding support of our spouses, Judy Boff and Bob Kessler, which played a critical role in the successful completion of this project. Finally, it is our profound hope and expectation that the task we have begun in developing the first volumes of this Compendium will continue and flourish with future revisions and expansions in scope of coverage.

Xİ

KENNETH R. BOFF

Armstrong Aerospace Medical Research Laboratory Wright-Patterson Air Force Base, Ohio

JANET E. LINCOLN University of Däyton Research Institute Dayton, Ohio, and Stuyvesant, New York

PRECEDING PAGE BLANK NOT FILMED

厕, 亚, 巫, 巫,

Claims and Disclaimers

The concept underlying the Engineering Data Compendium was the product of a research and development program (Integrated Perceptual Information for Designers project) aimed at facilitating the application of basic research findings in human performance to the design of military crew systems. The principal objective of this effort was to develop a workable strategy for (a) identifying and distilling information of potential value to system design from the existing research literature, and (b) presenting this technical information in a way that would aid its accessibility, interpretability, and applicability by system designers. The present volumes of the Engineering Data Compendium represent the first implementation of this strategy.

Ultimately, the success of this effort depends critically on the reception given to these initial volumes by both the R&D and design communities. To ensure the technical credibility of the present work and the feasibility of extending the treatment to other topical domains, it is essential that the R&D community be comfortable with this selection and representation of research findings. Of equal or greater importance, the functional utility of the Compendium must be fully demonstrated in design practice. Feedback from these user communities regarding working experience with the Compendium will shape future refinements to the project's basic strategy as well as revisions of the present Compendium. As one means of facilitating the interaction that is so vital to the continued success of the project, reader service cards have been provided at the back of the User's Guide on which users are encouraged to comment regarding the value of the Compendium in their work and improvements that would increase its utility and applicability.

Though the existing volumes provide system designers with a wealth of relevant human performance and perceptual data, coverage does not extend to all topics of potential value, nor is the depth of treatment uniform across subject areas. The Compendium was originally conceived as a demonstration project, and its scope paralleled that of the *Handbook of Perception and Human Performance* (edited by K. Boff, L. Kaufman, and J. Thomas, 1986). Because of concerns over limitations of the Handbook, we selectively and somewhat arbitrarily extended the treatment to include selected topics (vibration and large-amplitude motion, target acquisition, warnings and attentional directors, person-

Entry Format

One of the major innovations of the Compendium is the development of a specialized format for presenting complex technical information on human perception and performance to designers with little or no knowledge in the given subject area. The format evolved over several years through the study of past efforts in the area, critical thinking on the problem, discussions with sponsors and consultants, and feedback from members of the user population. We attempted, in addition, to devise a typographic style and layout that would complement the organizational format and enhance the usability of the material.

General Specifications

Information in the Engineering Data Compendium is organized as a series of brief entries dealing with narrow, wellcomputer dialogue, etc.) that rounded out the coverage we felt was essential for the Compendium. In addition, during the development of the Compendium, we continually modified the scope and depth of treatment of different subject areas based on the many suggestions of outside peer reviewers.

In general, the depth of treatment for any given topic area was determined by the availability of useful data and by the editorial necessity to limit coverage within reasonable bounds. Data were chosen through a multi-step process of evaluation and review by subject-matter experts, human factors specialists, and design engineers (see Preface and Acknowledgments in Volumes I-III for a detailed description of this development stage). No doubt some data were overlooked or misunderstood in this process. In a few instances, the paucity of entries in a given topic area occurs partly as an artifact of the organizational scheme of the Compendium. For example, relatively few entries are included in Section 4.0, "Information Storage and Retrieval," in part because entries dealing with memory and learning in the context of specific human perception and performance functions are distributed throughout the Compendium. It was not appropriate to repeat these entries in Section 4.0. However, neither was it appropriate to exclude the topics of memory and learning entirely from this section. We recognize that our treatment of these topics is by no means complete. Indeed, entire volumes may eventually be set aside for the subjects of memory and learning. Therefore, in these and other areas of the Compendium, we decided to include a few key entries as place holders, with the intention of fleshing out these areas in future editions,

Though we spared no effort in our attempts to ensure accuracy, in any project of this scale, errors and omissions are bound to slip through. The reader service cards at the back of this Guide may be used to communicate suggestions and concerns regarding entry content. We would be equally interested in hearing about specific circumstances in which the Compendium proved particularly valuable to you.

We urge you, as a Compendium user, to register your copy of the Compendium using the card provided; this will help us keep you informed about updates, revisions, and related products that may be of interest.

defined topics. There are eight different classes of entry, based on the general type of information each contains. Most entries present basic research data regarding human perceptual and performance characteristics.

The general specifications for individual Compendium entries are given below:

Length: two printed pages

Layout: single spread of two facing pages

Writing style: clear, concise style to minimize length; technical terminology is avoided when possible

Format: series of modular text elements (subsections) containing specific classes of information Mode of communication: information presented in the form of figures or tables when possible

Type of information: Eight classes of information are included in the Engineering Data Compendium:

1. Basic and parametric data (e.g., dynamic range of the visual system, spatial and temporal contrast sensitivity functions, physical response constants of the vestibular system, receiver operating characteristic curves).

2. Models and quantitative laws (e.g., CIE spaces, probability summation, operator control models). A model or law had to meet two criteria to be included: (a) it had to provide a way of interpolating or extrapolating existing data and relating them to a specific application, either to answer a design question directly or to specify the research needed to answer the question; and (b) it had to have a well defined and well documented domain of reliable application.

3. Principles and nonquantitative or nonprecise formulations that express important characteristics of or trends in perception and performance (e.g., Gestalt grouping principles, interrelationship between size and distance judgments, depth and distance cues).

4. *Phenomena* that are inherently qualitative or that are general and pervasive, although quantitatively described in specific instances (e.g., simultaneous brightness contrast, visual illusions, motion aftereffects).

5. Summary tables consolidating data derived from a body of studies related to a certain aspect of sensation, perception. or performance (e.g., table showing different acuity limits as measured with Landolt rings, grating patterns, etc.; table summarizing the effects of various factors known to affect stereoacuity).

6. Background information necessary for understanding and interpreting data entries and models (such as rudimentary anatomy and physiology of sensory systems, specialized units of measurement or measurement techniques; specific examples are anatomy of the ear, geometry of retinal image disparity, colorimetry techniques).

7. Section introductions to topical areas that describe the topic and set out its scope, explain general methods used in the given area of study, note general constraints regarding the application of data in the area, and provide references for further general information.

8. *Tutorials* containing expository material on general topics such as psychophysical methods, signal detection theory, etc., included both to help the user fully understand and evaluate the material in the Compendium, and to support research and evaluation studies in engineering development.

To make pertinent information more accessible to the user, graphic modes of presentation are used wherever possible. The Compendium contains over 2000 figures and tables, including data graphs, models, schematics, demonstrations of perceptual phenomena, and descriptions of methods and techniques. Other features of the Compendium include indicators of data reliability, caveats to data application, and the use of standardized units of measurement (Système International).

Each Compendium entry is subdivided into a series of standard elements that convey specific types of information about the entry topic, such as areas of application, constraints in applying the data under different circumstances, etc. The particular subsections included in a given entry vary depending upon entry category. However, the type of information contained in each subsection is consistent across entries, so that users can readily locate the particular item of information they need.

Individual entry subsections vary in style as well. Some are discursive paragraphs, otherware series of bulleted items, etc., depending on the specific content.

Graphic Design

The typographical design of entries for the Engineering Data Compendium had four goals:

1. To conserve space while preserving readability.

2. To signal the important elements in the entry so that they can be located and perceived rapidly.

3. To differentiate entry subsections visually to make it easy for readers to pick out information of interest and skip information irrelevant to their particular needs.

4. To present a pleasing overall appearance that is balanced, consistent, and cohesive.

Based on empirically validated design principles for promoting the readability of textual material, a graphic design was developed that fulfills these aims and enhances the usability of the Compendium.

In the current design, page arrangement signals at a glance what is important and what is less so. Figures generally appear at the top of the first page immediately following the title. The bold rule under figures and tables emphasizes the importance of this graphic and tabular information. The grid system which provides for either two or four columns within subsections also aids in differentiating material of greater and less import. Major discussion of the entry topic and information of general interest appear in the larger-type, two-column format. Text printed in the smaller type and four-column format is more technical information provided for the interested user. Two features of the design make it easy to scan an entry and locate the desired subsection: (1) subsections are clearly separated from one another by rules that cross the entire page; and (2) subsections are signalled by large headings in bold type.

A key element in promoting efficient communication of complicated information is to reduce the complexity of its presentation. Design guidelines incorporated into the entry design to simplify the presentation and enhance readability include;

1. Use of a limited number of type sizes and a limited number of weights and styles within a typeface family. This avoids the visual chaos that ensues when too many text elements compete for the user's eye.

2. Manipulation of weights and sizes of type to selectively emphasize or de-emphasize entry text elements. Optimum boldness enhances visibility and readability (Ref. 1).

3. Use of lower-case letters with initial capitals for titles and headings. Text set in this fashion is read more quickly than similar material set in all capitals (Ref. 2).

4. Establishing typeset line length at approximately one and one-half to two alphabet widths. Readability is reduced when lines are significantly shorter or longer (Refs. 3, 4, 5).

5. Use of ragged (unjustified) rather than even (justified) right-hand margins. Irregularities of word spacing that occur with justified text, particularly in narrow columns of type, can result in poorer reading comprehension than with unjustified text (Ref. 6).

6. Control of white space to create optimal visual scanning patterns.

Raferences

1. Luckiesh, M., & Moss, F. K. (1940). Boldness as a factor in type-design and typography. *Journal of Applied Psychology*, 24, 170-183.

2. Patterson, D. G., & Tinker,

M. A. (1941). Capitals versus lower case in headlines. Editor and Publisher, 75, 51.

3. Wissine, R. H. (1967). Effects of three typographical variablea on speed of reading. Journal of Typographic Research, 1, 5-18. 4. Luckiesh, M., & Moss, F. K. (1941). The effect of line length on roadability. *Journal of Applied Psychology*, 25, 67-75.

5. Foster, J. J. (1970). A study of the legibility of one- and twocolumn layout for BPS publications, Bulletin of the British Psychological Society, 23, 113-114. o. Gregory, M., & Poulton, E. C. (1970). Even versus uneven right-margins and the rate of comparison in reading. *Br*gonomics, 13, 427-434.

How to Use the Engineering Data Compendium

Any data compendium is only as useful as the strategies for accessing the information it contains. This "how-to" guize describes the features incorporated into the Engineering Data Compendium to enable you, the user, to locate relevant information quickly and easily.

The perceptual and performance information contained in the Compendium is organized into a series of short entries dealing with narrow, well-defined topics. Within each

How to Locate Information in the Compendium

The Compendium consists of 12 main sections subdivided into more than 75 different topic areas. Each topic area contains a number of individual Compendium entries treating narrow subjects within that broader topic.

A numbering scheme has been developed that reflects this organization and makes apparent the relative position of any given entry within the Compendium. This scheme uses a decimal number of up to 4 digits to identify a particular section, topic area, or entry. The digit to the left of the decimal point identifies the Compendium section; the first digit to the right of the decimal represents the topic area number within that section; and the last two digits identify the individual entry within that topic area. For example:

- 5.0 Spatial Awareness
- 5.9 Depth Perception
- 5,918 Factors Affecting Stereoacuity

Here, "5.0 Spatial Awareness" is the fifth of the 12 major subject area divisions of the Compendium; "5.9 Depth Perception" is the ninth topic area within this section; and "5.918 Factors Affecting Stereoacuity" is entry no. 18 in topic area 5.9.

Each data volume of the Compendium contains 3 to 5 major subject area sections. These sections can be located easily in the Compendium by means of labeled tabbed dividers. The section title and topic area are also repeated at the top of each individual entry.

You can locate a specific entry several different ways. These are described below, along with an example of how you might employ each if you were interested in locating information on the legibility of displays under vibration conditions.

Volume Table of Contents

At the front of each data volume of the Compendium is a Table of Contents listing each main section in that volume as well as individual topic areas under that section. The Table of Contents thus provides a quick overview of the information contained in the volume and can be used to identify the broad subject area in which a particular item of information is likely to be found. For example, if you are interested in display legibility during vibration, you would scan the contents to locate section "10.0 Effects of Environmental Stressors," under which is found the subsection "10.4 Vibration." You can then browse through section 10.4 to see which entries may be of interest, or you can consult the detailed Table of Contents at the beginning of section 10.0.

Sectional Table of Contents

At the beginning of each Compendium section is a detailed Table of Contents listing each entry in that section by topic area. This sectional Table of Contents is printed on a tabbed individual entry, information is further subdivided into a set of standardized text modules or subsections.

The first part of this guide describes how the Compendium is structured and how you can locate the specific Compendium entry containing the information you need. The second part of the guide explains where within an individual entry you will find a specific item of information.

card immediately following the tabbed divider for that section. If you desire information on display legibility during vibration, you would scan the Table of Contents for section "10.0 Effects of Environmental Stressors," to locate topic area "10.4 Vibration." Under this topic area, the Table of Contents lists several entries on the subject of interest, such as "10.414 Display Legibility: Effect of Character Spacing."

Complete Table of Contents

A cumulative, detailed Table of Contents listing every entry in the Compendium by section and topic area can be found at the front of the User's Guide.

Tabbed Divider Cards

The section of the Compendium containing the information of interest can be located quickly by means of the tabbed dividers imprinted with section titles (for sections 1.0, 5.0, and 7.0, tabbed dividers are also provided for topic area divisions). For quick access to the group of entries dealing with display legibility under vibration, you would locate the tab labeled, "10.0 Effects of Environmental Stressors."

Logic Diagrams

Printed on the tabbed divider card for each Compendium section is a schematic diagram showing the relationship among the entries in that section and referencing specific entries by number. To locate information on a given topic, such as display reading during vibration, you would find the box in the diagram that relates most closely to the topic of interest and consult the entries cited in the box. In the logic diagram for section ''10.0 Effects of Environmental Stressors,'' the box marked ''Effect of Vibration on Performance'' lists a number of individual entries where information on display legibility during vibration might be found.

Design Checklist

The User's Guide contains a design checklist to aid in identifying and accessing human factors data relevant to specific equipment needs. The checklist takes the form of questions focusing on specific aspects of human performance that should be considered in the design of control and display system components. The questions are grouped according to a hierarchy of equipment-related issues and are indexed to the specific Compendium entries that provide information on the given topic. The checklist questions pertinent to a given design issue can be located from the contents listing at the beginning of the checklist. For example, the contents subsection "1.f Vibration" under the heading "I.A. Visual displays" cites the pages containing design questions relevant to display legibility during vibration.

INTENVIONALLY BLANK

5

PRECEDING PACE BLANK NOT FILMED

Key Term Indices

The Key Terms section of each Compendium entry lists terms relating to the topic discussed in the entry. At the beginning of each major Compendium section is an alphabetical index of these key terms referenced to the appropriate entries. The index is printed on a tabbed card following the tabbed divider for that section. Information on specific topics within the given section can be located by looking up the relevant terms. For example, the entries listed under *display vibration* or *legibility* in the Key Terms index for section 10.0 will direct you to entries discussing the effects of vibration on display legibility.

General Index

The User's Guide contains a high-resolution index in which you can look up selected terms to locate information on a particular topic. Following each index listing is the number of the Compendium entry or entries containing information on the given topic. On looking up the terms vibration and display legibility, for example, you will be directed to entries 10.411 to 10.416, which deal with display legibility under vibration conditions.

How to Locate Information in Individual Compendium Entries

Each entry in the *Engineering Data Compendium* is a selfcontained treatment of a specific narrow topic. In almost all cases, the complete entry is contained on two facing pages of the Compendium.

There are eight categories of entry, classified according to content. The majority of entries present basic/parametric data. Other entry classes include tables summarizing a body of data in a given topic area, models and quantitative laws, principles and nonquantitative laws, perceptual phenomena and demonstrations, background information, tutorials on technical topics, and introductions to topical areas.

Compendium entries generally feature a figure or table, with supporting text presented as a set of modular elements or subsections. This modular format has been adopted to promote uniformity of presentation and usability of the data. There are ten standard entry subsections. Not every subsection will appear in each entry—some are pertinent only for particular categories of entry and will not be used in other entry classes. When specific subsections are present, however, they are consistent in content from entry to entry to allow confident access to the type of information desired.

The content and function of each of the standard subsections are described below. The figure on pages 8 and 9 illustrates these sections for an entry presenting basic perceptual data.

Title

The title provides a concise description of the entry content.

Key Terms

This section lists terms that relate to the topic discussed in the entry. Along with key words in the entry title, these key terms can be used to verify entry content and serve as access terms in an index search for related information.

General Description

In entries presenting basic data, this section summarizes the general findings, conclusions, and trends in the data. For entries presenting perceptual/performance models, laws, or principles, it provides a precise description or definition and indicates the general purpose for which the model, law, or principles was developed.

Key Terms

Scanning the Key Terms section of individual entries will help you judge the relevance of an entry to a specific purpose. For example, one of the key terms for entry 10.414, "Display Legibility During Vibration: Effect of Character Spacing," is *panel-mounted displays*. If you are seeking information about the legibility of panel-mounted displays during vibration, this entry should be of value. The key terms can also serve as entry points for an index search to locate additional information related to the topic treated in the entry.

Cross References

Cross references in each entry guide you to other entries in the Compendium that contain information on related subjects or provide pertinent background information to aid the understanding of the topic. For example, in reading entry 10.414, "Display Legibility During Vibration: Effect of Character Spacing," you will be directed by the Cross Reference section to entry 10.411, "Display Legibility: Effects of Vibration Frequency," as well as to several other entries treating the topic of display legibility during vibration.

Applications

This section describes general areas of application for the information in the entry; specific types of displays, control systems, task environments, etc., for which the information might be useful; and, where pertinent, general procedures for application.

Methods

Entries presenting basic data contain a Methods section that describes how the data were collected. The section is divided into the following two subsections.

Test Conditions. This subsection specifies the physical and psychophysical characteristics of the stimulus and the conditions under which the testing was carried out.

All measurements are given in units of the Système International (SI). When units in the original data source did not conform to the SI, measurements have been converted to SI units. Values in the original units are given in parentheses after the first such conversion. For example, specification of target diameter as "15.24 cm (6 in.)" indicates that size was given in inches in the original data source and has been converted to SI units for the Compendium.

Experimental Procedure. This subsection lists, in order: (1) the experimental method, paradigm, and design (such as method of constant stimuli, two-alternative forcedchoice paradigm, randomized design); (2) the stimulus dimensions that were varied (independent variable); (3) the response or effect measured (dependent variable); (4) the subject's task; and (5) the number and characteristics of subjects. Other pertinent procedural details may also be included.

Unless otherwise specified, subjects are assumed to have normal vision, normal hearing, etc., and no prior practice on the experimental task. Results represent data averaged across all subjects and all trials within a given condition unless indicated otherwise.

Experimental Results

When an entry reports findings of a research study, it contains an Experimental Results section that provides a more detailed discussion of the data than the General Description. The Experimental Results includes graphic or tabular presentation of the data, an enumeration of the major findings

and trends in the data, and an indication of their meaning or significance.

When statistical tests have been used to assess the effects of an experimental manipulation or treatment, the significance level (p value) may be reported in the Experimental Results section. The significance level indicates the probability that differences between experimental groups occurred by chance alone (rather than because of experimental manipulation); for example, a level of p < 0.01 indicates that the difference in the measured variable observed between groups would occur by chance less than 1% of the time if in fact the groups did not differ.

Variability. This subsection indicates how performance or sensitivity differed from subject to subject (between-subject variability) or from session to session for the same subject (within-subject variability). Generally, variability is expressed in terms of the standard deviation from the mean or the standard error of the mean. The Variability subsection also cites any statistical test performed to evaluate the significance of the experimental findings.

Repeatab?lity/Comparison with Other Studies. This subsection describes the findings of other studies that conducted similar research and suggests reasons for any discrepant results.

Empirical Validation

This section is found in entries that treat a model, law, or principle. It includes a description of the methods used in empirical tests of the model, law, or principles and reports the results and scope of the validation studies.

Constraints

. **P**

This section describes features or limitations of the information in the entry that may affect its application; stimulus or subject characteristics, environmental conditions, etc., that may influence the results or effect reported; criteria that must be met for proper application; and limits on the class of response, stimulus, task environment, etc., to which the information can be applied.

Key References

This section provides full bibliographical data for several reference sources that contain more detailed information on the entry topic. The original source of the data, model, etc., presented in the entry is marked with an asterisk. References are listed alphabetically and numbered consecutively.

Cross References

This section cites Compendium entries that treat related topics or provide pertinent background information useful in understanding or interpreting the information in the entry. Also listed are sections of the Handbook of Perception and Human Performance, companion volume to the Compendium, where fuller technical treatment of the topic may be found. (See K. Boff, L. Kaufman, and J. Thomas, eds., Handbook of Perception and Human Performance. Vol. I: Sensory Processes and Perception and Vol. II: Cognitive Processes and Performance. New York: John Wiley and Sons, 1986).

Other Text Reference Aids

Four other reference aids can also help you derive maximum benefit from the material and locate additional information on the topic of interest.

1. Page headings. Headings located at the top of entry pages help to pinpoint the relative position of the entry in the Compendium. At the top of the left page is the number and title of the topic area of which the entry is a part. At the top of the right page is the number and title of the section — the broad subject area under which the entry falls.

2. Glossary terms. Each major Compendium section contains its own Glossary, located on the third tabbed card following the section divider. An expanded, cumulative Glossary is also found in the User's Guide. All terms printed in bold type in the entry text are defined in the sectional glossaries. Some additional technical terms *not* boldfaced in the entries (for example, specialized measurement units, experimental methods, statistical terms) as well as common abbreviations are also defined in the sectional glossaries or in the cumulative Glossary.

3. Text cross references. Other Compendium entries dealing with a specific topic mentioned in the entry text may be referenced by number in the text body using the follow-ing type of notation:

(CRef. 3.216)

A full citation for the given cross-reference (number and title of the entry to which reference is made) can be found in the Cross References section at the end of the entry.

4. Text reference citations. Sources supporting a particular point or providing additional information may be cited by number in the body of the text, e.g.,

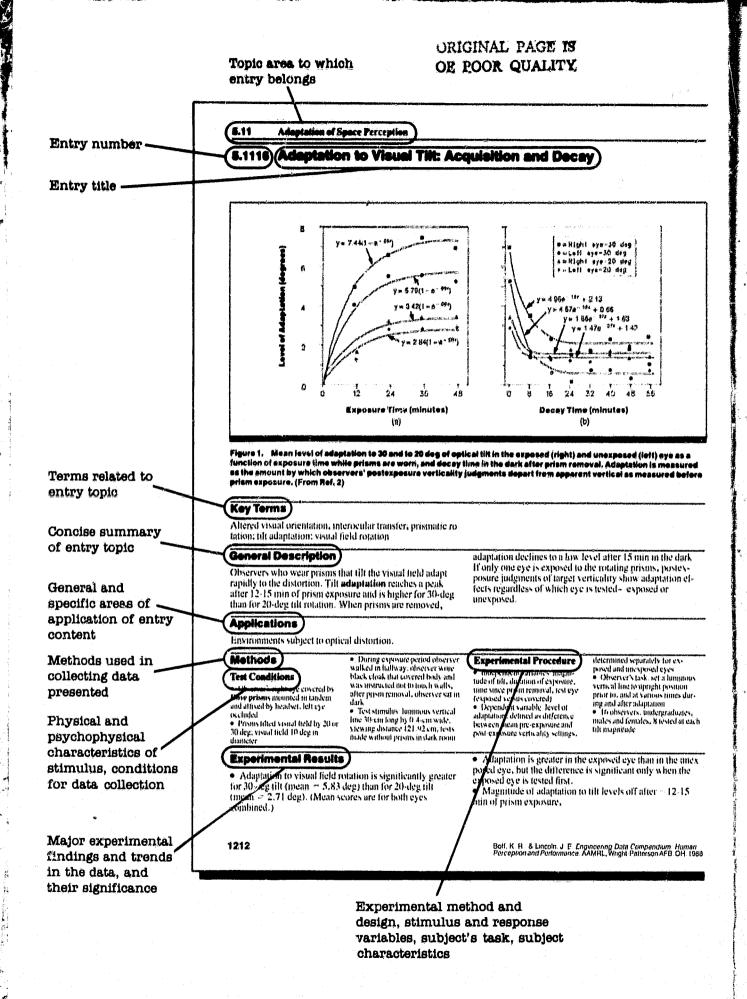
(Ref. 1)

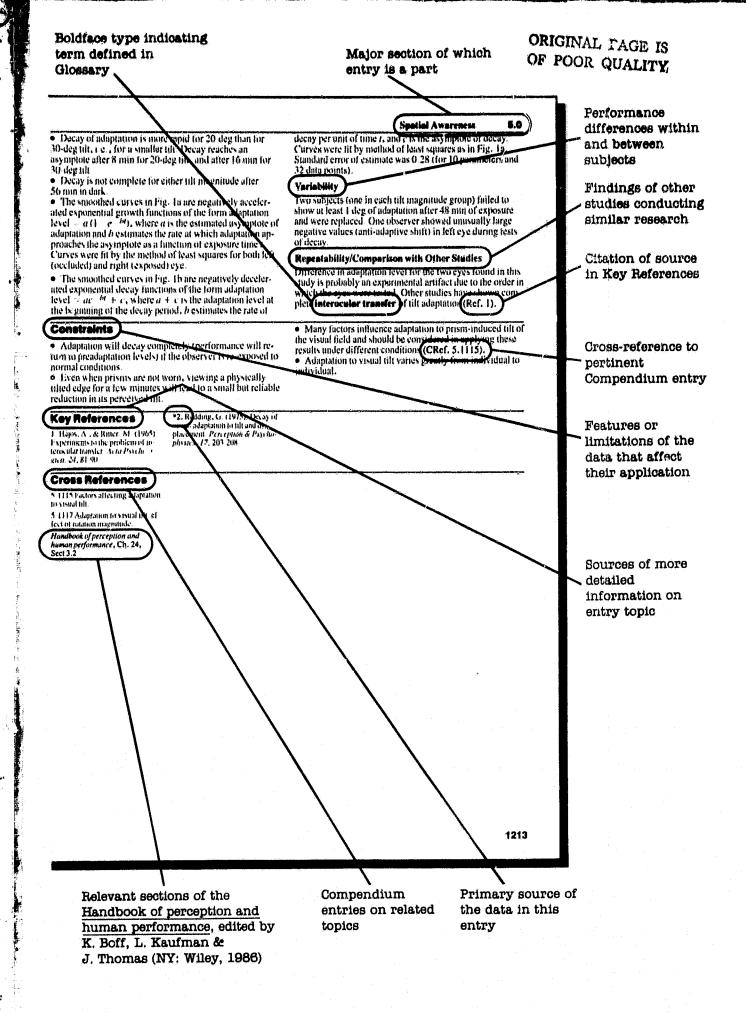
Full bibliographic information for the reference source can be found in the citation of the same number in the Key References section at the end of the entry.

Selective Search

The modular construction of the entry allows you to focus on the information of interest at a depth commensurate with your needs by selectively reviewing specific entry subsections. For example, the General Description section provides a concise summary of the information contained in the entry. In some cases, this summary alone may satisfy your need regarding the given topic. In other cases, you will wish to continue to other entry sections, such as the Experimental Results, that expand and deepen the discussion.

The Methods sections describing data-collection procedures is included for the benefit of those who require a more detailed examination of the experimental data for replication or analysis, or a close comparison of original testing conditions with the application environment. If you do not require this level of technical detail, you may skip this entry section. Similarly, the Key References and Cross References sections are provided for those who wish to pursue further the topic of the entry.





Contents for Volume i

Sections 1.0-3,0

1.0		
1.0	Visual Acquisition of Information	
1.1	Measurement of Light 1	
1.101	Range of Visible Energy in the Electromagnetic Radiation Spectrum	1
1.102	Spectral Distribution of Radiant Energy	1
1.103		
1.104	e e e e e e e e e e e e e e e e e e e	
1.105		-
1.106		-
4 407	Illuminance	-
1.107		4
1.108		1
1.109	Photometric Techniques for Measuring Spectral Sensitivity	
1.110	Luminous Efficiency (Spectral Sensitivity)	1
1,111	Luminous Efficiency: Effect of Pupil Entry Angle	1
1.2	Optics of the Eye 33	1
1.201	Anatomy of the Human Eye	1
1.202	Transmissivity of the Ocular Media	1
1.203	The Eye as an Optical Instrument	1
1.204	Spherical Refractive Errors	1
1.205	Astigmatism	1
1.206	Effect of Lenses on the Visual Image	
1.207	Eye Center of Rotation and Rotation Limits	1
1.208	and the second	
1,209	Visual Optics	1
1,210	Optical Constants of the Eye	1
1.211		,
1.212		1
1.213		
1.214		1
1.215	•	1
1,216	Width of the Line-Spread Function: Effect of Visual Field Location and Eye Focus	1
1.217	Retinal Light Distribution for an Extended Source	1
1.218		
1.219		1
1.220	Modulation Transfer Function of the Eye for Defocused Imagery	
1.221		1
1,222		
1,222		1

- 1,223 Resting Position of Accommodation
- 1.224 Normal Variation in Accommodation
 1.225 Normal Variation in Accommodation: Similarity in the Two Eyes
- 1.226 Visual Accommodation: Effect of Luminance Level and Target Structure
- 1.227 Eye Focus in Dim Illumination (Night Myopia)
- 1.228 Accommodation: Effect of Dark Focus, Luminance Level, and Target Distance

- 1.229 Accommodation: Effect of Oscillatory Changes in Target Distance
- 1.230 Accommodation: Effect of Abrupt Changes in Target Distance
- 1.231 Relation Between Accommodation and Convergence
- 1.232 Monocular Versus Binocular Pupil Size
- 1.233 Pupil Size: Effect of Luminance Level
- 1.234 Pupil Size: Effect of Target Distance
- 1.235 The Normal Achromatic Visual Field
- 1.236 The Lateral Achromatic Visual Field: Age and Sex Differences
- 1.237 Normal Visual Fields for Color
- 1.238 Visual Field Coordinate Systems
- 1.239 Visual Effects of Empty-Field (Ganzfeld) Viewing
- 1.240 Visual Angle and Retinal Size

1.3 Sensitivity to Light 117

- 1.301 Scotopic and Photopic (Rod and Cone) Vision
- 1.302 Spectral Sensitivity
- 1.303 Equal-Brightness and Equal-Lightness Contours for Targets of Different Colors (Spectral Content)
- 1.304 Equal-Brightness Contours for Lights of Different Colors (Wavelengths) at Different Levels of Adapting Luminance
- 1.305 Factors Affecting Sensitivity to Light
- 1,306 Absolute Sensitivity to Light: Effect of Visual Field Location
- 1.307 Absolute Sensitivity to Light: Effect of Target Area and Visual Field Location
- 1.308 Spatial Summation of Light Energy
- 1.309 Afterimages

1.4 Adaptation: Changes in Sensitivity 137

- 1.401 Brightness Difference Threshold: Effect of Background Luminance
- 1.402 Brightness Difference Threshold: Effect of Background Luminance and Duration of Luminance Increment
- 1.403 Brightness Difference Threshold: Effect of Background Luminance and Target Size
- 1.404 Intensity Difference Threshold: Effect of Luminance Increment Versus Decrement
- 1.405 Time Course of Light Adaptation
- 1.406 Factors Affecting Dark Adaptation
- 1.407 Dark Adaptation: Effect of Wavelength
- 1.408 Dark Adaptation: Effect of Target Size
 - 1,409 Dark Adaptation: Effect of Spatial and Temporal Summation
 - 1.410 Visual Resolution During Dark Adaptation

PRECEDING PAGE BLANK NOT FILMED

INGE O INTENTIONALLY BLANK

- 1.411 Dark Adaptation Following Exposure to Light of Varying Intensity
- 1.412 Dark Adaptation Following Exposure to Light Fields of Varying Size
- 1.413 Dark Adaptation Following Exposure to Light of Varying Duration

1.5 Sensitivity to Temporal Variations 165

- 1.501 Factors Affecting Sensitivity to Flicker
 1.502 Flicker Sensitivity: Effect of Background Luminance
- 1.503 Flicker Sensitivity: Effect of Flicker Frequency and Luminance Level
- 1.504 Flicker Sensitivity: Effect of Dark Adaptation for Targets at Different Visual Field Locations
- 1.505 Flicker Sensitivity: Effect of Type of Target and Luminance Level
- 1.506 Flicker Sensitivity: Effect of Target Size and Surround
- 1,507 Flicker Sensitivity: Effect of Target Size
- 1.508 Flicker Sensitivity: Effect of Target Spatial Frequency
- 1.509 Flicker Perception Versus Pattern Perception in Temporally Modulated Targets
- 1.510 Detection and Discrimination of Flicker Rate
- 1.511 Factors Affecting Sensitivity to Brief (Pulsed) Targets
- 1.512 Time-Intensity Trade-Offs in Detection of Brief Targets: Effect of Duration, Target Intensity, and Background Luminance
- 1,513 Model of Temporal Sensitivity

1.6 Spatial Sensitivity 193

- 1.601 Luminance Description of Visual Patterns
- 1.602 Measurement of Visual Acuity
- 1.603 Factors Affecting Visual Acuity
- 1.604 Visual Acuity: Effect of Luminance Level
- 1.605 Visual Acuity: Effect of Target and Background Luminance and Contrast
- 1.606 Visual Acuity: Effect of Illuminant Wavelength
- 1.607 Vernier Acuity and Orientation Sensitivity: Effect of Adjacent Contours
- 1.608 Two-Dot Vernier Acuity: Effect of Dot Separation
- 1.609 Visual Acuity: Difference Thresholds for Spatial Separation
- 1.610 Vernier Acuity: Offset Discrimination Between Sequentially Presented Target Segments
- 1.611 Visual Acuity: Effect of Target Location in the Visual Field at Photopic Illumination Levels
- 1.612 Visual Acuity: Effect of Target Location in the Visual Field at Scotopic Illumination Levels
- 1.613 Visual Acuity: Effect of Exposure Time
- 1.614 Visual Acuity: Effect of Pupil Size
- 1.615 Visual Acuity: Effect of Viewing Distance
- 1.616 Visual Acuity: Effect of Viewing Distance and Luminance Level
- 1.617 Visual Acuity with Target Motion: Effect of Target Velocity and Target Versus Observer Movement
- 1.618 Visual Acuity with Target Motion: Effect of Target Velocity and Orientation

- 1.6/9 Visual Acuity with Target Motion: Effect of Direction of Movement and Luminance Level
- 1.620 Visual Acuity with Target Motion: Effect of Direction of Movement and Target Orientation
- 1.621 Visual Acuity with Target Motion: Effect of Anticipation Time and Exposure Time
- 1.622 Visual Acuity with Target Motion: Effect of Practice
- 1.623 Visual Acuity and Contrast Sensitivity: Effect of Age
- 1.624 Factors Affecting Detection of Spatial Targets
- 1.625 Target Detection: Effect of Target Spatial Dimensions
- 1.626 Target Detection: Effect of Prior Exposure (Adaptation) to a Target of the Same or Different Size
- 1.627 Target Detection: Effect of Spatial Uncertainty
- 1.628 Factors Affecting Contrast Sensitivity for Spatial Patterns
- 1.629 Contrast Sensitivity: Effect of Field Size
- 1.630 Contrast Sensitivity: Effect of Spatial Frequency Composition
- 1,631 Contrast Sensitivity: Effect of Number of Luminance Modulation Cycles and Luminance Level
- 1.632 Contrast Sensitivity: Effect of Luminance Level (Foveal Vision)
- 1.633 Contrast Sensitivity: Effect of Luminance Level (Peripheral Vision)
- 1.634 Contrast Sensitivity: Effect of Target Orientation
- 1.635 Contrast Sensitivity: Effect of Target Visual Field Location for Bar Patterns of Varying Size
- 1.636 Contrast Sensitivity: Effect of Visual Field Location for Circular Targets of Varying Size
- 1.637 Contrast Sensitivity: Effect of Target Motion
- 1.638 Contrast Sensitivity: Effect of Pupil Size
- 1.639 Contrast Sensitivity: Effect of Focus Errors
- 1.640 Contrast Sensitivity: Effect of Viewing Distance and Noise Masking
- 1.641 Contrast Sensitivity: Effect of Edge Sharpness
- 1.642 Contrast Sensitivity: Effect of Border Gradient
- 1.643 Contrast Sensitivity: Effect of Target Shape and Illumination Level
- 1.644 Contrast Sensitivity for Snellen Letters
- 1.645 Contrast Sensitivity for a Large Population Sample
- 1.646 Contrast Discrimination
- 1.647 Contrast Matching
- 1.648 Spatial Frequency (Size) Discrimination
- 1.649 Spatial Frequency (Size) Discrimination: Effect of Contrast
- 1.650 Spatial Frequency (Size) Masking
- 1.651 Spatial Frequency (Size) Adaptati 1
- 1.652 Orientation-Selective Effects on Contrast Sensitivity
- 1.653 Threshold Models of Visual Target Detection
- 1.654 Continuous-Function Models of Visual Target Detection
- 1.655 Vector Models of Visual Identification
- 1.656 Psychophysical Methods
- 1.657 Psychometric Functions

1.7 Color Vision 323

- 1.701 Targets and Procedures Used to Study Color Perception
- 1.702 Color Mixture and Color Matching
- 1.703 Colorimetric Purity and Excitation Purity
- 1.704 Chromaticity Discrimination
- 1.705 Factors Affecting Color Discrimination and Color Matching
- 1.706 Descriptive Attributes of Color Appearance
- 1.707 Factors Influencing Color Appearance
- 1.708 Hue: Effect of Saturation Changes (Abney Effect)
- 1.709 Hue: Effect of Luminance Level (Bezold-Brücke Effect)
- 1.710 Hue and Chroma: Shifts Under Daylight and Incandescent Light
- 1.711 Fluorence or Color Glow
- 1.712 Brightness Constancy
- 1.713 Brightness Induction
- 1.714 Simultaneous Lightness Contrast: Effect of Perceptual Organization
- 1.715 Model of Brightness Contrast
- 1.716 Mach Bands
- 1.717 Simultaneous Color Contrast
- 1.718 Color Assimilation
- 1.719 Phantom Colors
- 1.720 Brightness Scales
- 1.721 Lightness Scales
- 1.722 Color Specification and the CIE System of Colorimetry
- 1.723 Color-Order Systems
- 1.724 Color-Order Systems: Munsell System
- 1.725 Color-Order Systems: Optical Society of America System
- 1.726 Congenital Color Defects

1.8 Binocular Vision 391

- 1.801 Advantage of Binocular over Monocular Vision
- 1.802 Monocular Versus Binocular Contrast Sensitivity
- 1.803 Binocular Combination of Brightness and Contrast
- 1.804 Binocular Suppression and Rivalry
- 1.805 Spatial Extent of Binocular Suppression
- 1.806 Time Course of Binocular Suppression and Rivalry
- 1.807 Visual Sensitivity and Performance During Binocular Suppression
- 1.808 Convergence Angle
- 1.809 Phoria

1000

- 1.810 Incidence of Lateral and Vertical Phorias
- 1.811 Eye Signature: Discrimination of Which Eye Is Stimulated
- 1.812 Binocular Displays
- 1.813 Alignment and Adjustment Tolerances for Binocular Instruments
- 1.814 Probability Summation

1.9 Eye Movements 421

- 1.901 Anatomy and Mechanics of Eye Movements
- 1.902 Muscular Control of the Eyes
- 1.903 Coordinate Systems for Describing Eye Movements
- 1.904 Methods of Measuring Eye Movements

- 1.905 Summary of Eye Movements According to Direction and Axis of Rotation
- 1.906 Classification of Eye Movements
- 1.907 Adaptability of Eye Movements
- 1.908 Effect of Fatigue on Eye Movements
- 1.909 Maladaptive Eye Movements: Eliciting Conditions
- 1.910 Control-Systems-Analysis Model of Visual and Oculomotor Functions in Retinal Image Stabilization
- 1.911 Visual Fixation Stability in the Dark
- 1.912 Fixation Stability: Magnitude of Horizontal Drift
- 1.913 Visual Fixation: Relationship Between Head and Eye Movements
- 1.914 Monocular Fixation on Stationary Targets
- 1.915 Effects of Target Characteristics on Eye Movements and Fixation
- 1.916 Visual Fixation on Dimly Illuminated Targets
- 1,917 Factors Affecting the Vestibulo-Ocular Reflex
- 1.918 Factors Influencing Visual Suppression of Vestibular Nystagmus
- 1.919 Visual Suppression of Vestibular Nystagmus: Effect of Direction of Head Inclination
- 1.920 Visual Suppression of Vestibular Nystagmus: Effect of Fixation
- 1.921 Vestibulo-Ocular Nystagmus During and After Aircraft Spin
- 1.922 Vestibulo-Ocular Nystagmus: Interaction of Quick Phase Nystagmus and Saccades with Eye/Head Tracking
- 1.923 Factors Influencing Duration of Postrotary Nystagmus
- 1.924 Optokinetic Nystagmus and Circularvection (Illusory Self-Motion)
- 1,925 Optokinetic Nystagmus: Effect of Instructions
- 1.926 Factors Affecting Gain of Vestibulo-Ocular Reflex
- 1,927 Vestibulo-Ocular Reflex in the Presence of Visual Distortion
- 1.928 Gain of Vestibular Nystagmus: Effect of Object Distance
- 1,929 Vestibular Nystagmus: Effect of Attention
- 1.930 Vestibular Nystagmus: Effect of Angular Acceleration and Deceleration
- 1.931 Duration and Amplitude of Saccades in the Absence of Targets
- 1.932 Factors Influencing the Latency of Saccades
- 1.933 Saccadic Velocity: Effect of Saccade Distance
- 1.934 Elicitation of Saccades: Effects of Target Size and Proximity to Fovea
- 1.935 Patterns and Errors in Saccadic Eye Movements: Effect of Visual Task
- 1.936. Timing and Accuracy of Saccades to Briefly Lit Targets
- 1.937 Voluntary Control of Saccadic Eye Movements
- 1.938 Model of Pursuit Eye Movements
- 1.939 Factors Affecting Smooth Pursuit Eye Movements
- 1.940 Gain and Phase of Smooth Pursuit Eye Movements: Effect of Target Motion
- 1.941 Gain of Tracking Eye Movements: Effects of Target Luminance and Visual Field Location
- 1.942 Latency and Velocity of Smooth Pursuit Eye Movements: Effect of Target Velocity

- 1.943 Visual Tracking of Random One-Dimensional Motion
- 1.944 Visual Tracking of Complex Sinusoidal Motion
- 1.945 Accuracy of Tracking Eye Movements: Effect of Target Velocity
- 1.946 Accuracy of Tracking Eye Movements: Effects of Target Motion
- 1.947 Visual Tracking: Effects of Perceived Versus Real Target Motion
- 1.948 Involuntary Anticipatory Eye Movements
- 1.949 Tracking of Targets Oscillating in Depth
- 1.950 Factors Affecting Vergence Eye Movements
- 1.951 Prolonged Convergence of the Eyes
- 1.952 Vergence Eye Movements: Eliciting Target Characteristics

Section 2.0 Auditory Acquisition of Information

2.1 Measurement of Sound 554

- 2.101 Sound Propagation
- 2.102 Physical Parameters and Spectral Analysis of Sound
- 2.103 Measurement of Sound Amplitude
- 2.104 Calibration Procedures and Instruments for Measuring Sound
- 2.105 Noise and Distortion

2.2 Physiology of the Ear 568

2.201 Anatomy and Physiology of the Ear2.202 Acoustic Reflex

- 2.3 Detection 572
- 2.301 Factors Affecting Auditory Sensitivity in Quiet
- 2.302 Auditory Sensitivity in Quiet: Effect of Frequency
- 2.303 Auditory Sensitivity in Quiet: Effect of Age
- 2.304 Auditory Sensitivity in Quiet: Underwater Listening
- 2.305 Auditory Sensitivity in Quiet and in Noise: Effect of Binaural Versus Monaural Listening
- 2.306 Factors Affecting Auditory Sensitivity in the Presence of Masking Noise
- 2.307 Auditory Sensitivity in Noise: Broad-Band Noise Masking
- 2.308 Auditory Sensitivity in Noise: Narrow-Band Noise Masking
- 2.309 Auditory Sensitivity in Noise: Pure-Tone Masking
- 2.310 Auditory Sensitivity in Noise: Effect of Bandwidth of Multitone Signals
- 2.311 Auditory Sensitivity in Noise: Effect of Signal Duration
- 2.312 Auditory Sensitivity in Noise: Nonsimultaneous Masking
- 2.313 Auditory Sensitivity in Noise: Interaural Masking
- 2.314 Binaural Reduction of Masking: Effect of Signal Frequency and Listening Conditions
- 2.315 Binaural Reduction of Masking: Effect of Interaural Phase Differences

2.4 Discrimination 612

2.401 Intensity Discrimination of Random Noise and "Square-Wave" Noise

- 1.953 Disjunctive Eye Movements in Response to Accommodative Stimuli
- 1.954 Disjunctive Eye Movements in Response to Peripheral Image Disparity
- 1.955 Fusional Eye Movements in Response to Vertical Disparity
- 1.956 Eye Torsion: Effects of Angular Disparity in Binocular Display Patterns
- 1.957 Factors Affecting Countertorsion of the Eyes
- 1.958 Eye Movements Induced by Head and Body Movements
- 1.959 Eye Torsion in Response to Lateral Head Tilt
- 1.960 Factors Affecting Coordination of Head Rotation and Eye Movements

2.5 Temporal Resolution 614

- 2.501 Sensitivity to Amplitude Modulation of Broad-Band Noise
- 2.502 Detection of Gaps in Continuous Noise
- 2.503 Discrimination of Event Duration
- 2.504 Perceived Event Duration: Effect of Complexity and Familiarity

2.6 Loudness 622

- 2.601 Factors Influencing Loudness
- 2.602 Effect of Sound Pressure Level on Loudness
- 2.603 Effect of Frequency on the Loudness of Pure Tones
- 2.604 Effect of Bandwidth on the Loudness of Two-Tone Complexes
- 2.605 Effect of Bandwidth on the Loudness of Broad-Band and Moderate-Band Noise
- 2.606 Effect of Bandwidth and Intensity Level on the Loudness of Continuous Noise
- 2.607 Effect of Duration on the Loudness of Narrow-Band Noise
- 2.608 Monaural Versus Binaural Loudness
- 2.609 Effect of Interaural Phase on the Loudness of Masked Tones
- 2.610 Loudness of Intermittent Stimuli
- 2.611 Loudness Reduction Under Masking by Broad-Band Noise and Narrow-Band Noise
- 2.612 Loudness Adaptation
- 2.613 Loudness Discomfort Level

2.7 Pitch 650

- 2.701 Factors Affecting Pitch
- 2.702 Effect of Frequency on Pitch
- 2.703 Effect of an Interfering Stimulus on the Pitch of Pure Tones
- 2.704 Pitch Recognition with Interpolated Tones
- 2.705 Effect of Amplitude Envelope on the Pitch of Pure Tones
- 2.706 Binaural Pitch Disparity (Diplacusis)
- 2.707 Pitch Shift Following Adaptation to a Tone
- 2.708 Pitch Discrimination Under Simultaneous Masking
- 2.709 Pitch Discrimination Under Nonsimultaneous Masking
- 2.710 Nontonal Pitch

2.711 Pitch of Amplitude-Modulated (Square-Wave Gated) Noise

2.8 Localization 672

- 2.801 Sound Localization
- 2.802 Effects of the Body on a Sound Field
- 2.803 Interaural Intensity Differences
- 2.804 Discrimination of Interaural Intensity Differences for Pure Tones
- 2.805 Interaural Time Differences
- 2.806 Discrimination of Interaural Phase Differences for Pure Tones
- 2.807 Lateralization of Clicks with Internural Time Delay
- 2.808 Lateralization of Amplitude-Modulated Tones with Interaural Time Delay
- Section 3.0 Acquisition of Information by Other Senses

3.1 Cutaneous Sensitivity 712

- 3.101 Cutaneous Sensitivity
- 3.102 Patterns of Tactile Sensory Innervation Over the Body
- 3.103 Tactile Sensory Innervation of the Skin
- 3.104 Types of Cutaneous Mechanoreceptors
- 3.105 Apparatus for Static and Vibratory (Mechanical) Stimulation of the Skin
- 3.106 Pressure and Vibration Sensitivity
- 3.107 Vibrotactile Stimulation: Detectability of Tactile Pulses of Varying Duration
- 3.108 Vibrotactile Stimulation: Effect of Frequency and Type of Spatial Surround
- 3.109 Vibrotactile Stimulation: Detectability of Intensity Differences
- 3.110 Vibrotactile Stimulation: Detectability of Intensity Differences in the Presence of Spatial Masking
- 3.111 Vibrotactile Stimulation: Perceived Magnitude
- 3.112 Vibrotactile Stimulation: Perceived Magnitude as a Function of Number of Active Vibrators
- 3.113 Vibrotactile Stimulation: Summation of Perceived Magnitude
- 3.114 Vibrotactile Stimulation: Enhancement of Perceived Magnitude
- 3.115 Tactile Localization and Two-Point Discrimination
- 3.116 Vibrotactile Stimulation: Effect of Adaptation on Detectability and Perceived Magnitude
- 3.117 Vibrotactile Stimulation: Detectability in the Presence of Masking
- 3.118 Tactile and Auditory Localization: Effect of Interstimulus-Onset Interval
- 3.119 Tactile, Auditory, and Visual Shifts in Perceived Target Location Due to Stimulus Interactions
- 3.120 Apparent Movement of Vibrotactile and Electrocutaneous Stimuli
- 3.121 Sensitivity to Warmth: Effect of Stimulation Area and Body Site
- 3.122 Detectability of Warmth and Cold: Effect of Rate of Change in Temperature
- 3.123 Sensitivity to Warmth and Cold: Effect of Adaptation Temperature
- 3.124 Perceived Coolness and Warmth: Effect of Intensity and Duration of Stimulation

- 2.809 Trading Between Interaural Intensity Differences and Interaural Time Differences in Auditory Lateralization
- 2.810 Localization in the Median Plane
- 2.811 Effect of Stimulus Duration on Lateralization of Pure Tones and Noise
- 2.812 Precision of Localization (Minimum Audible Angle)
- 2.813 Effect of Frequency on the Localization of Pure Tones
- 2.814 Effect of Static Head Position on Localization
- 2.815 Effect of Visual and Proprioceptive Cues on Localization
- 2.816 Localization in Noise
- 2.817 Echo Suppression in Localization
- 3.125 Electrocutaneous Stimulation: Effect of Exposure Duration on Sensitivity
- 3.126 Electrocutaneous Stimulation: Perceived Magnitude

3.2 Vestibular Sensitivity 766

- 3.201 The Vestibular System
- 3.202 Dynamics of the Otolith Organs
- 3.203 Dynamics of the Semicircular Canals
- 3.204 Synergism of Body Rotation and Head Tilt
- 3.205 Methods for Investigating the Effects of Rotation
- 3.206 Methods for Investigating Linear Acceleration
- 3.207 Threshold for Linear Acceleration
- 3.208 Threshold for Angular Acceleration
- 3.209 Long-Term Adaptability of the Vestibular System
- 3.210 Vestibular Illusions

3.3 Kinesthesia 788

- 3,301 Kinesthesia
- 3.302 Measurement of Position Sense
- 3.303 Factors Affecting Sense of Position and Movement of Body Parts
- 3.304 Passive Movement Detectability for Different Joints
- 3.305 Detectability of Passive Movements of Finger, Elbow, and Shoulder Joints
- 3.306 Detectability of Passive Rotation of the Hip
- 3.307 Detectability of Finger Movement
- 3.308 Perception of Head Position
- 3.309 Accuracy of Horizontal Arm Positioning: Effect of Direction and Angular Placement
- 3.310 Perception of Arm Position: Effect of Duration and Location of a Previously Held Arm Position
- 3.311 Perception of Arm Position: Effect of Active Versus Passive Movement
- 3.312 Perception of Arm Position: Effect of Active Vcrsus Passive Movement and Practice
- 3.313 Position Matching of Elbow Angle and Arm Orientation
- 3.314 Perception of Elbow Angle
- 3.315 Illusory Motion of the Elbow with Muscle Vibration

- 3.316 Perception of Shoulder (Arm) Position
- 3.317 de nory for Shoulder (Arm) Position
- 3.318 Perception of Finger Displacement
- 3.319 Perception of Knee Position
- 3.320 Perception of Ankle (Foot) Position
- 3.321 Kinesthetic Aftereffects
- 3.322 Models for the Encoding of Joint Angle

- 3.323 Heaviness: Effect of Arm Fatigue
- 3.324 Heaviness: Effects of Anesthesia or Electrocutaneous Stimulation of the Pingers
- 3.325 Perception of Effort and Force: Effect of Muscle Vibration and Anesthesia
- 3.326 Tonic Neck Reflex: Influence on Weight Lifting

Contents for Volume II

Sections 4.0-7.0

Section 4.0 Information Storage and Retrieval

4.1 Memory 844

- 4.101 Factors Affecting Acoustic Memory
- 4.102 Acoustic Memory: Effect of Serial Position, Suffix, and Response Prefix on Probed Recall
- 4.103 Memory Search Rates
- 4.104 Skilled Memory Effect
- 4.105 Memory Search Time: Effect of Memory Probe Characteristics
- 4.106 Memory for Visual Patterns: Effect of Perceptual Organization

Section 5.0 Spatial Awareness

5.1 Size, Shape, and Distance 871

- 5.101 Binocular Versus Monocular Aircraft Landing Performance
- 5.102 Perception of Impact Point for Simulated Aircraft Carrier Landings
- 5.103 Pilot Judgments of Distance, Height, and Glideslope Angle from Computer-Generated Landing Scenes
- 5.104 Visual Angle as a Determiner of Perceived Size and Distance
- 5.105 Visual Perspective and the Specification of Shape and Distance
- 5.106 Classic Geometric Illusions of Size and Direction
- 5.107 Geometric Illusions: Contribution of Low-Spatial-Frequency Information
- 5.108 Illusions of Perceived Size and Distance
- 5.109 Judgment of Length Using Finger Span
- 5.110 Haptic Perception of Length: Effect of Orientation
- 5.111 Haptic Perception of Proportion
- 5.112 Relation Between Perceived and Physical Distance
- 5.113 Perception of the Objective Shape of Slanted
- Surfaces
- 5.114 Optical and Geographical Slant
- 5.115 Representation of Slant by Linear Perspective
- 5.116 Texture Gradients and Perceived Slant

5.2 Object Motion 911

- 5.201 Subject-Relative and Object-Relative Visual Motion
- 5.202 Image/Retina and Eye/Head Systems of Motion Perception
- 5.203 Factors Affecting Threshold for Visual Motion
- 5,204 Perceived Target Velocity in the Visual Periphery
- 5.205 Perception of Motion in the Visual Periphery
- 5.206 Sensitivity to Direction of Motion in the Visual Periphery
- 5.207 Perceived Visual Motion: Effect of Illumination and Target Exposure Duration

- 4.107 Cognitive Mapping of the Environment
- 4.108 Tactile Short-Term Memory

4.2 Learning 860

4.201 Power Law of Practice

4.3 Information Theory 864

- 4.301 Information Theory
- 4.302 Channel Capacity for Human Information Processing
- 5.208 Displacement Thresholds for Visual Motion: Effect of Target Duration
- 5.209 Visual Motion Detection Thresholds: Effects of Stationary Referents
- 5.210 Visually Perceived Relative Velocity: Effects of Context and Extent of Motion
- 5.211 Frequency Characteristics of Real and Induced Visual Motion
- 5.212 Motion Aftereffects
- 5.213 Judgment of Impending Collision Between Targets in the Display Field
- 5.214 Judgment of Impending Collision with Approaching Targets
- 5.215 Motion Illusions with Tracking Eye Movements
- 5.216 Autokinetic Illusion
 - 5.217 Perceived Motion with Tracking Eye Movements
 - 5.218 Motion Illusions
 - 5.219 Illusions of Motion Resulting from Incorrect Perception of Depth
 - 5.220 Vernier Offset in Real and Apparent Motion
 - 5.221 Decomposition of Composite Motion
 - 5.222 Perception of Rigid Versus Nonrigid Motion

5.3 Induced Target Motion 959

- 5.301 Induced Motion: Determinants of Object-Relative Motion
- 5.302 Factors Affecting Induced Motion

5.4 Apparent Object Motion (Stroboscopic Motion) 965

- 5.401 Types of Visual Apparent Motion
- 5.402 Time, Distance, and Feature Tradeoffs in Visual Apparent Motion
- 5.403 Temporal and Spatial Relationships in Visual Apparent Motion
- 5.404 Stroboscopic Apparent Motion
- 5.405 Visual Persistence and Apparent Motion

Distance 871

5.406	Visual Apparent Motion: Effect of Perceptual Organization	5.9
5.407	Visual Motion Simulation by Displacement of Random-Dot Patterns	5.9
5.5	Self-Motion 98/	5.9
5.501	Displays Providing Self-Movement Information	~ ~
5,502	Optical Flow Patterns and Motion Perspective	5.9
5.503	Factors Affecting Illusory Self-Motion	5.9 5.9
5.504	Elevator Illusion	5.8 5.9
5,505	Oculogravic Illusion	0.8
5.6	Visual Localization and Direction 955	5,9
5,601	Visual Localization and Perceived Visual Direction	5,9
5,602	Target Detection During Saccadic Eye	5.9
	Movements: Effects of Saccade Size and Timing	5.9
5.603	Detection of Motion During Saccades: Effect of Axis of Movement	5.9
5,604	Target Localization During Pursuit Eye	5,9
0,004	Movements	
5.605	Target Localization During Pursuit Eye	5.9
	Movements: Effect of Intensity of a Brief Target	5.9
5,606	Target Localization Accuracy: Effect of Gaze	5.9
	Eccentricity	5.9
5.607	Factors Affecting Target Localization	5.9
5.7	Postural Stability and Localization 1013	5.9
5.701	Terminology Used to Describe Head and Body Orientation	5.9 5.9
5.702	Regulation of Static Postural Stability	5,9
5.703	Functional Stretch Reflex	9,0
5.704	Postural Stability: Effect of Vestibular Ataxia	5,9
5,705	Visual Factors Influencing Postural Stability	5,9
5.706	Postural Stability: Effects of Retinal Image Motion	
5.707	Postural Stability: Effects of Illusory Self-Motion	5.9
5.708	Illusory Self-Inclination	
5.709	Inversion Illusion	5.9
5.8	Orientation 1033	
5.801	Factors Affecting Judgment of the Visual Vertical	5.9
5.802	Illusory Spatial Displacements	5,9
5.803	Perceived Displacement of the Horizon with Head Tilt and Visual Display Rotation	
5.804	Body Tilt: Effects on Perceived Target Orientation	5.9
0.004	(the Aubert and Müller Effects)	5.9
5.805	Illusions of Perceived Tilt	5.1
5,806	Non-Visual Discrimination of Surface Orientation:	
	Haptic Aftereffects	5.1
5,807	Kinesthetic Perception of Parallelism: Effect of Target Separation and Distance From the Body	5.1
5.808	Haptic and Visual Perception of Target Orientation	5.1
5.9]	Depth Perception 1053	5 4
5,901	Monocular Distance Cues	5.1
5,902	Motion Parallax	5.1
5,903	Kinetic Occlusion and Kinetic Shear	
5.904	Functional Limits of Various Depth Cues in	5.1
	Dynamic Visual Environments	5.1

- 5.905 Lateral Retinal Image Disparity
- 5.906 Vertical Retinal Image Disparity
- 5.907 Retinal Image Disparity Due to Image Magnification in One Eye

- 5.908 Retinal Image Disparity Due to Image Rotation in One Eye
- 5.909 Binocular Differences in Image Size and Shape (Aniseikonia)
- 5.910 The Horopter: Locus of Points with No Retinal Image Disparity
- 5.911 Limits of Single Vision
- 5.912 Tolerance for Vertical Disparity
- 5.913 Tolerance for Image Rotation
- 5.914 Filter Separation and Free Stereoscopic Display Methods
- 5.915 Random-Dot Stereoscopic Displays
- 5.916 Perceived Depth as a Function of Lateral Retinal Image Disparity
- 5.917 Stereoacuity Tests
- 5.918 Factors Affecting Stereoacuity
- 5.919 Stereoacuity: Effect of Luminance
- 5.920 Stereoacuity: Effect of Target Location in the Visual Field
- 5.921 Stereoacuity: Effect of Relative Disparity
- 5.922 Stereoacuity: Effect of Adjacent Contours
- 5.923 Stereoacuity: Effect of Field of View
- 5.924 Stereoacuity: Effect of Target Orientation
- 5.925 Stereoacuity: Effect of Lateral Target Motion
- 5.926 Stereoacuity: Effect of Exposure Duration
- 5.927 Stereoacuity: Effect of Vertical Disparity
- 5.928 Response Time and Accuracy of Depth Judgments: Effect of Vertical Disparity
- 5.929 Relations Among Real Depth Acuity, Stereoacuity, and Vernier Acuity
- 5.930 Limits of Stereoscopic Depth Perception
- 5.931 Stereoscopic Depth Perception: Limiting Differences in Left and Right Half-Images
- 5.932 Depth Perception with Unequal Numbers of Contours in the Two Eyes
- 5.933 Illusory Depth with Interocular Differences in Luminance or Onset Delay (Pulfrich and Mach-Dvorak Effects)
- 5.934 Color Stereopsis
- 5.935 Duration Thresholds for Stereoscopic Targets at Different Visual Field Locations
- 5.936 Binocular Displacement
- 5.937 Hysteresis Effects in Stereoscopic Vision

5.10 Comparisons and Interactions among the Senses 1129

- 5.1001 Characteristics of the Senses
- 5.1002 Comparison of Perceptual Capabilities Across Sensory Modalities
- 5.1003 Visual Detection in the Presence of Auditory Stimulation
- 5.1004 Auditory Detection in the Presence of Visual Stimulation
- 5.1005 Tactual Detection and Discrimination in the Presence of Accessory Stimulation
- 5.1006 Tactile Versus Auditory Localization of Sound
- .1007 Spatial Localization in the Presence of Intersensory Conflict
- 5.1008 Spatial Localization in the Presence of Visual-Proprioceptive Conflict: Effect of Amount of Intersensory Discrepancy

- 5.1009 Spatial Localization in the Presence of Intersensory Conflict: Effect of Cognitive and Response Factors
- 5.1010 Cross-Modal Versus Intra-Modal Perception of Distance and Location
- 5.1011 Orientation Perception in the Presence of Visual-Proprioceptive Conflict
- 5 1012 Speeding of Reaction Time by Bisensory Stimulation
- 5.1013 Visual Prepotency in a Choice Reaction Time Task
- 5.1014 Speeding of Choice Reaction Time by Intersensory Accessory Stimulation
- 5.1015 Speeding of Reaction Time by Intersensory Warning Signals
- 5.1016 Intermodal and Cross-Modal Spatial Pattern Recognition
- 5.1017 Discrimination and Reproduction of Temporal Patterns: Comparison of Audition, Vision, and Touch
- 5.1018 Temporal Pattern Recognition with Unimodal Versus Multimodal Presentation
- 5.1019 Duration Perception with Auditory, Visual, and Bisensory Stimuli
- 5.1020 Perception of Temporal Rate: Auditory-Visual Interactions
- 5.1021 Detection of Auditory-Visual Asynchrony
- 5.1022 Order Perception with Heteromodal Stimulus Sequences

5.11 Adaptation of Space Perception 1175

- 5.1101 Adaptation of Space Perception
- 5.1102 Visual Effects of Various Optical Devices
- 5.1103 Methods for Inducing and Measuring Adaptation to Prismatic Displacement of the Visual Field
- 5.1104 Adaptation to Prismatic Displacement of the Visual Field: Effect of Exposure Conditions
- 5.1105 Adaptation to Prismatic Displacement of the Visual Field: Effect of Training

Section 6.0 Perceptual Organization

- 6.001 Perceptual Organization
- 6.1 Perceptual Dimensions 1240
- 6.101 Classification of Major Perceptual Dimensions

6.2 Categorization 1242

- 6.201 Levels of Semantic Categories
- 6.202 Categorization: Effect of Exemplar Typicality
- 6.203 Representation and Retention of Visual Prototypes

6.3 Visual Perceptual Organization 1248

- 6.301 Principles of Gestalt Grouping and Figure-Ground Organization
- 6.302 Gestalt Grouping Information: Effect of Low-Pass Spatial Filtering
- 6.303 Simplicity and Likelihood Principles
- 6.304 Role of Reference Frames in Perception
- 6.305 Anorthoscopic Perception
- 6.306 Reversible or Multistable Figures

- 5.1106 Recovery from Adaptation to Prismatic Displacement of the Visual Field: Effect of Practice
- 5.1107 Adaptation to Prismatic Displacement of the Visual Field: Effect of Feedback Delay
- 5.1108 Adaptation to Prismatic Displacement of the Visual Field: Effect of Feedback Conditions
- 5.1109 Adaptation to Prismatic Displacement of the Visual Field; Effect of Response Conditions
- 5.1110 Adaptation to Prismatic Displacement of the Visual Field: Cognitive/Learning Effects
- 5.1111 Recovery from Adaptation to Prismatic Displacement of the Visual Field: Effects of Prior Prism Exposure
- 5.1112 Effects of Adaptation to Prismatic Displacement of the Visual Field
- 5.1113 Prismatic Displacement of the Visual Field: Visual and Auditory Judgments of Straight Ahead
- 5.1114 Perceptual Effects of Inversion and Left-Right Reversal of the Visual Field
- 5.1115 Factors Affecting Adaptation to Visual Tilt
- 5.1116 Adaptation to Visual Tilt: Acquisition and Decay
- 5.1117 Adaptation to Visual Tilt: Effect of Rotation Magnitude
- 5.1118 Adaptation to Visual Tilt: Effect of Constant Versus Incremental Tilt
- 5.1119 Adaptation to Tilt and Displacement: Acquisition Rate, Magnitude, and Decay Time
- 5.1120 Factors Affecting Adaptation to Loss of Visual Position Constancy
- 5.1121 Adaptation to Distortions of Depth and Distance
- 5.1122 Adaptation to Distortions of Size
- 5.1123 Factors Affecting Adaptation to Visual Distortions of Form
- 5.1124 Effect of Underwater Environments on Perception
- 5.1125 Underwater Visual Adaptation: Effect of Experience
- 5.1126 Adaptation After Prolonged Exposure to an Underwater Environment
- 5.1127 Adaptation to Rearrangement of Auditory Space
- 6.307 Pattern Processing: Effect of Pattern Complexity
- 6.308 Pattern Processing: Context Effects
- 6.309 Perceived Shape: Effect of Target Orientation
- 6.310 Perceived Shape of Partially Hidden Objects
- 6.311 Perception of Shape Distortion
- 6.312 Form Perception: Contribution of Different Spatial-Frequency Bandwidths
- 6.313 Perception of Chromatic and Achromatic Borders
- 6.314 Subjective or Illusory Contours
- 6.315 Mental Rotation of Objects
- 6.316 Ambiguous Movement in Figures Without Texture or Fine Detail
- 6.317 Figural Aftereffects
- 6.318 Feature-Selective Adaptation and Masking
- 6.319 Spatial Frequency Aftereffect (Perceived Spatial Frequency Shift)
- 6.320 Contingent Aftereffects

- 6.321 Theories of Pattern Recognition
- 6.322 Mathematical Coding Theory

6.4 Auditory Perceptual Organization 1294

- 6.401 Auditory Grouping
- 6.402 Grouping of Tone Sequences by Frequency
- 6.403 Grouping of Tone Sequences: Effect of Frequency Separation and Presentation Rate
- 6.404 Grouping of Tone Sequences by Ear of Input
- 6.405 Perceptual Segregation of Phase-Shifted Tones
- 6.406 Detection of Temporal Displacement in Tone Sequences
- 6.407 Auditory Perception of Sequence
- 6.408 Auditory Perception of Sequence: Effect of Interstimulus-Onset Interval

6.5 Tactile Perception of Form and Texture 1312

- 6.501 Modes of Display for Two-Dimensional Multielement Tactile Patterns
- 6.502 Factors Affecting Identification of Tactile Patterns
- 6.503 Identification of Vibrotactile Patterns: Effect of Display Mode and Body Location
- 6.504 Identification of Vibrotactile Patterns: Effect of Exposure Duration and Intensity
- 6.505 Identification of Vibrotactile Patterns: Temporal Resolution
- 6.506 Identification of Tactile Patterns: Effect of Character Height
- 6.507 Identification of Vibrotactile Patterns: Effect of Display Width
- 6.508 Tactile Versus Visual Recognition of Characters
- 6.509 Tactile Pattern Discrimination: Effect of Pattern Element Commonality and Body Locus

Section 7.0 Attention and Allocation of Resources

7.1 Human Performance Reliability 1365

- 7.101 Error Classification and Analysis
- 7.102 Human Reliability Analysis
- 7.103 Technique for Human Error Rate Prediction (THERP)
- 7.104 Human Performance Data and Sources
- 7.105 Time and Accuracy in Monitoring Radar-Type Display Scopes
- 7.106 Time and Accuracy in Responding to Discrete Indicator Lights
- 7.107 Probability of Correctly Responding to Annunciators and Discrete Status Lights
- 7.108 Probability of Correctly Reading Meters
- 7.109 Probability of Correctly Reading CRT or Large-Screen Projected Displays
- 7.110 Probability of Correctly Monitoring Multi-Channel Displays
- 7.111 Probability of Correctly Activating a Discrete Control While Reading a Discrete Display
- 7.112 Probability of Correctly Activating Discrete Controls While Reading a Meter or Other Dynamic Display
- 7.113 Probability of Correctly Operating Continuous Controls While Monitoring Dynamic Displays

- 6.510 Vibrotactile Code Learning
- 6.611 Factors Affecting Vibrotactile Pattern Masking
- 6.512 Vibrotactile Pattern Masking: Effect of Distance Between Target and Mask
- 6.513 Vibrotactile Pattern Masking: Effect of Type and Duration of Mask
- 6.514 Vibrotactile Pattern Masking: Effect of Presentation Mode and Sequence of Target and Mask
- 6.515 Vibrotactile Pattern Masking: Effect of Delay Between Target and Mask for Spatially Non-Overlapping Masks

6.6 Haptic Perception of Form and Texture 1342

- 6.601 Modes of Tactual Perception
- 6.602 Tactile-Kinesthetic Scanning Motions
- 6.603 Perceived Roughness: Effect of Groove Width, Land Width, and Contact Force
- 6.604 Perceived Roughness: Effect of Skin Temperature and Groove Width
- 6.605 Perceived Roughness: Effect of Shear Force
- 6.606 Perceived Roughness: Effect of Adaptation to Vibration
- 6.607 Tactual Discrimination of Two-Dimensional Shape: Effect of Tactual Mode
- 6.608 Haptic Discrimination of Letter Forms: Effect of Orientation
- 6.609 Haptic Perception of Curvature: Effect of Curve Orientation and Type of Arm Movement
- 6.610 Haptic Perception of Curvature: Effect of Manual Scanning Method
- 6.611 Perception of Viscosity of Liquids
- 7.114 Probability of Correctly Operating Continuous Controls While Monitoring and Tracking Dynamic Displays
- 7.115 Error Probability in Responding to Annunciator Displays
- 7.116 Error Probability in Reading and Recording Information
- 7.117 Probability of Failure to Detect in Periodic Scanning of Displays

7.2 Attention and Mental Resources 1401

- 7.201 Contrasting Models of Attention: Undifferentiated Versus Differentiated Capacity
- 7.202 Multiple-Resources Model
- 7.203 Method of Analyzing Multiple Resource Allocation
- 7.204 Evidence for Undifferentiated and Differentiated Attentional Resources
- 7.205 Performance Operating Characteristic
- 7.206 Divided Versus Selective Attention: Effect on Auditory Recognition Accuracy
- 7.207 Auditory Shadowing and Secondary Task Performance: Evidence for the Multiple-Channel Model of Attention

- 7.208 Auditory Shadowing: Effect of Message Semantic and Syntactic Structure
- 7.209 Factors Influencing Performance in Selective Listening Tasks
- 7.210 Selective Listening: Effect of the Location of Sound Sources
- 7.211 Selective Listening: Effect of Message Frequency Spectrum
- 7.212 Selective Listening. Effect of Age
- 7.213 Divided Attention: Factors Influencing Performance on Auditory Tasks
- 7.214 Auditory Divided Attention: Signal Detection Across Two Channels
- 7.215 Divided Attention: Effect of Mixed Modalities
- 7.216 Auditory Divided Attention: Effect of Practice
- 7.217 Divided Attention: Effect of Age
- 7.218 Visual Attention Switching Without Eye Movements
- 7.219 Division of Attention Among Spatial Locations
- 7.220 Concurrent Visual Search
- 7.221 Attention and Decision-Making Factors in Component and Compound Tasks

7.3 Monitoring Behavior and Supervisory Control 1447

- 7.301 Monitoring and Supervisory Control
- 7.302 Sampling Behavior During Process-Control Monitoring
- 7.303 Hierarchically Structured Control Models
- 7.304 Fault Detection and Response with Different Levels of Automation
- 7.305 Time Required to Detect, Diagnose, and Repair Faults
- 7.306 Training of Operators for Supervisory Control
- 7.307 Allocation of Decisions Between Human and Computer
- 7.308 Sharing of Knowledge and Control Between Supervisor and Computer
- 7.309 General Model of Supervisory Control
- 7.310 Optimal Estimation Model
- 7.311 Application of Optimal Control Theory to Monitoring Performance
- 7.312 Comparison of Different Research Settings for Study of Supervisory Control
- 7.313 Eye Fixations and Eye Movements During Display Monitoring
- 7.314 Factors Affecting Monitoring Performance
- 7,315 Effect of Display Size on Visual Fixation
- 7.316 Models of Observer Monitoring Performance
- 7.317 Senders' Periodic Sampling Model of Display Monitoring
- 7.318 Markov Model for Eye Transitions During Display Monitoring
- 7.319 Queuing Model of Display Monitoring
- 7.4 Vigilance 1499
- 7.401 Vigilance
- 7.402 Methods of Measuring Vigilance, Monitoring, and Search
- 7.403 Decline in Rate of Correct Detection of Signals Over Time (Vigilance Decrement)
- 7.404 Reaction Time Patterns in Vigilance Performance

- 7.405 Application of Signal Detection Theory to Vignance
- 7.406 Characteristics of the Signal that Affect Vigilance, Monitoring, and Search
- 7.407 Effect of Signal Target Location on Visual Search
- 7.408 Effect of Signal Discriminability on Vigilance Performance
- 7.409 Simultaneous Versus Independent Visual and Auditory Monitoring
- 7.410 Maintenance of Vigilance Level by Adaptive Changes in Signal Detectability
- 7.411 Characteristics of the Task that Affect Vigilance, Monitoring, and Search
- 7.412 Vigilance for Sequential Events
- 7.413 Characteristics of the Observer that Affect Vigilance, Monitoring, and Search
- 7.414 Effect of Practice on Vigilance
- 7.415 Effect of Instruction on Vigilance
- 7.416 Effects of Different Training Methods on Vigilance
- 7.417 Effect of Boredom on Detection Efficiency
- 7.418 Sex Differences in Vigilance Performance
- 7.419 Intertask Correlations in Vigilance Performance
- 7.420 Signal Detection Theory

7.5 Visual Search 1549

- 7.501 Factors Affecting Visual Search with Monochrome Displays
- 7.502 Visual Search Rates with Eye Movements
- 7.503 Effect of Head and Eye Movement on Target Acquisition
- 7.504 Role of Saccadic Eye Movements in Search
- 7.505 Eye Movements During Visual Search and Pattern Perception
- 7.506 Search Time: Effects of Target Conspicuity and Fixation Eye Movements
- 7.507 Search Time and Detection Rate: Effect of Accommodative Aids
- 7.508 Visual Search Rates Without Eye Movements
- 7.509 Search ^{min}ne for Single Disks: Effect of Target Contrat.
- 7.510 Search Time: Effect of Target Luminance, Size, and Contrast
- 7.511 Search Time and Eye Fixations: Effects of Symbol Color, Size, and Shape
- 7.512 Search Time: Effect of Number of Targets and Target Complexity
- 7.513 Search Time: Effect of Number of Colors and Information Density
- 7.514 Effect of Irrelevant Stimuli on Search Performance
- 7.515 Processing of Nontarget Items in Visual Search
- 7.516 Target Acquisition in Distractor Target Arrays
- 7.517 Search Time: Effect of Number of Background Characters and Display Density
- 7.518 Search Time: Effect of Target Surround Density
- 7.519 Search Time: Effect of Color Coding
- 7.520 Controlled and Automatic Visual Search
- 7.521 Effect of Target Lag and Sequential Expectancy on Search Time
- 7.522 Visual Search for Moving and Static Targets
- 7.523 Target Counting: Effects of Grouping
- 7.524 Visual Search for Multiple Targets

- 7.525 Target Acquisition in Real-World Scenes
- 7.526 Detection of Objects and Events in Real-World Scenes

7.6 Target Acquisition 1603

- 7.601 Atmospheric Conditions and Visual Effects
- 7.602 Nomographic Charts for Daylight and Overcast Sky Conditions
- 7.603 Sighting Range for Targets Detected Against Horizon
- 7.604 Effect of Number of Displayed Gray Levels on Target Acquisition
- 7.605 Heap's Visual Carpet

- 7.606 Foveal and Peripheral Threshold Contrasts Predicted by Five Different Models
- 7.607 Mathematical Modeling of Air-to-Ground Target Acquisition
- 7.608 Multiple Regression Model of Target Acquisition
- 7.609 Koopman's Empirical Frequency-of-Seeing Curve
- 7.610 Threshold "Detection Lobe" Curve
- 7.611 Prediction of Aircraft Detectability
- 7.612 Correlation Between Performance on Visual Tests and Flying Performance
- 7.613 Effect of Alerted and Unalerted Search on Target Acquisition
- 7.614 Factors Affecting Target Acquisition on Television

7.7 Workload Characteristics 1635

- 7.701 Criteria for Selection of Workload Assessment Techniques
- 7.702 Sensitivity Requirements and Choice of a Workload Assessment Technique
- 7.703 Diagnosticity in the Choice of a Workload Assessment Technique
- 7.704 Measurements Used in Workload Assessment
- 7.705 Cooper-Harper Aircraft Handling Characteristics Scale as a Subjective Measure of Workload
- 7.706 Cooper-Harper Aircraft Handling Ratings as a Function of Secondary Task Instability
- 7.707 Cooper-Harper Scale Modified for System Workload Assessment
- 7.708 Stockholm 9-Point Scale for Subjective Workload Assessment
- 7.709 Stockholm 11-Point Scale for Subjective Workload Assessment
- 7.710 Workload Assessment Using Magnitude Estimation Techniques

- 7.711 Mission Operability Assessment Technique (MOAT)
- 7.712 Subjective Workload Assessment Technique (SWAT)
- 7.713 Subjective Workload Assessment Technique (SWAT) Ratings as a Function of Task Difficulty
- 7.714 Comparison of Normalized Subjective Workload Assessment Technique (SWAT) Ratings and Normalized Mean Error Scores in a Memory Task
- 7.715 Subjective Workload Evaluation Techniques: Limitations and Guidelines
- 7,716 Primary Task Measures for Workload Assessment
- 7.717 Use of the Loading-Task Paradigm in Workload Assessment
- 7.718 Use of the Subsidiary Task Paradigm in Workload Assessment
- 7.719 Major Classes of Secondary Task
- 7.720 Choice of Secondary Task: Application of a Multiple-Resources Model
- 7.721 Guidelines for the Use of Secondary Task Measures in Workload Assessment
- 7.722 Use of Adaptive-Task Techniques to Counter Primary Task Intrusion in Workload Assessment
- 7.723 Use of Embedded Secondary Tasks in Workload Assessment
- 7.724 Transient Cortical Evoked Responses as a Physiological Measure in Workload Assessment
- 7.725 Use of the P300 Spike with a Secondary Task
- 7.726 Use of Transient Cortical Evoked Response in the Primary Task Situation
- 7.727 Resource Reciprocity Between Primary and Secondary Tasks Reflected in P300 Spike Amplitude
- 7.728 Pupil Diameter as an Indicator of Workload
- 7.729 Surface Electromyography as an Index of Physical Workload

7.8 Motivation and Personality 1699

- 7.801 Effect of Incentives on Performance
- 7.802 Situational Stress; Effects of Personality Type and Threat
- 7,803 Effect of Anxiety on Performance
- 7.804 Effect of Stress on Performance for Introverts and Extroverts

7.9 Decision-Making Skill 1709

7.901 Characteristics of Humans as Decision Makers

Contents for Volume III

Sections 8.0-12.0

Section 8.0 Human Language Processing

8.1	Interpretation of Visual Language 1714
8.101	Perceiving Visual Language
8.102	Factors Affecting Performance on Same-Different Matching Tasks with Letter and Word Targets
8.103	Same-Different Judgment of Letter Pairs: Effect of Type of Letter Match
8,104	Letter Recognition: Effect of Context
8.105	Word Recognition: Effect of Context
8.106	Visual Language Processing of Words and Pictures
8.107	Naming and Classification Speed for Words and Pictures
8.108	Visual Language Processing of Words and Nonwords: Effect of Meaningfulness and Pronounceability
8.109	Visual Language Processing of Words and Letters: Effect of Priming
8.110	Model of the Word Recognition Process
8.111	Eye Movements During Reading: Effect of Viewing Distance
8,112	Eye Movements During Reading and Reading Speed: Effect of School Grade Level
8.113	Eye Movements During Reading: Effect of ''Local'' Text Characteristics
8.114	Eye Movements During Reading: Effect of Word Length
8.115	Guidelines for Determining Which Words Are Processed on a Given Fixation
8.116	Influence of Parafoveal (Non-Fixated) Information During Reading
8,117	Factors Affecting Reading Time for Sentences
8,118	Reading Speed: Effect of Semantic Structure
8.119	Reading Speed: Effect of Reading Task (Comprehension or Recall)
8.120	Reading Speed and Accuracy: Effect of Performing a Concurrent Task
8.121	Text Reading Speed and Accuracy with Rapid Sequential Presentation of Text
8.122	Reading Speed and Accuracy with Sequential Versus Simultaneous Presentation of Text
8.123	Reading Speed and Text Memory: Effect of Information Ordering
3.124	Sentence Comprehension: Effect of Syntactic Structure
8.125	Memory for Inferences Made During Text Reading
8.126	Aids to Text Comprehension and Recall: Review Questions
8.127	Aids to Text Comprehension and Recall: Summaries and Advance Organizers
8,128	Schema Theory of Memory for Text

8.129 Measurement of Text Readability

4

8.2 Speech Processing 1774

- 8.201 Acoustic Properties of Speech
- 8.202 Methods of Analyzing the Speech Signal
- 8,203 Sound Pressure of Normal Adult Speech
- 8,204 Sound Pressure of Speech for Males and Females
- 8.205 Articulatory Features of Speech
- 8.206 Phones and Phonemes
- 8.207 Cues and Cue Trading for English Consonants
- 8.208 Pronunciation Latency and Pronunciation Time for Memorized Word Lists
- 8.209 Pronunciation Latencies for Words and Pseudowords with Typical or Atypical Pronunciation
- 8.210 Pronunciation Time for Sentences: Effect of Practice and Semantic Content

8.3 Intelligibility of Speech 1794

- 8.301 Effect of Type of Test Material on Speech Intelligibility
- 8.302 Effect of Filtering on Speech Intelligibility
- 8.303 Effect of Visual Cues on Speech Intelligitility
- 8.304 Factors Affecting the Intelligibility of Speech in Noise
- 8.305 Noise Masking of Speech: Effect of Signal-to-Noise Ratio
- 8.306 Noise Masking of Speech: Effect of Noise Frequency and Number of Masking Voices
- 8.307 Noise Masking of Speech: Effect of Filtering, Listening Conditions, Relative Signal Intensity, and Type of Mask
- 8.308 Noise Masking of Speech: Effect of Word Usage Frequency and Word Length
- 8.309 Noise Masking of Speech: Effect of Message Set Size
- 8.310 Noise Masking of Speech: Effect of Vocal Force
- 8.311 Noise Masking of Speech: Effect on Speech Recall
- 8.312 Methods of Reducing the Masking of Speech
- 8.313 Noise Masking of Speech: Effect of Peak Clipping
- 8.314 Noise Masking of Speech: Effect of Interaural Phase Relations
- 8.315 Noise Masking of Speech: Effect of Interaural Phase Relations for Listeners of Different Ages
- 8.316 Effect of Earplugs on Speech Intelligibility as a Function of Received Speech Level
- 8.317 Methods of Predicting Speech Intelligibility
- 8.318 Speech Interference Level Index

8.4 Intelligibility of Altered Speech 1832

- 8.401 Effect of Age on Perception of Altered and Unaltered Speech
- 8.402 Regularly Repeated Interruption of Speech
- 8.403 Frequency-Shift Distortion of Speech
- 8.404 Compression or Expansion of the Time Scale of Speech

Section 9.0 Operator Motor Control

9.1 Reaction Time 1842

- 9.101 Reaction Time Tasks and Variability
- 9.102 Simple Reaction Time to Visual Targets of Different Luminances
- 9.103 Simple Reaction Time: Effect of Target Spatial Frequency (Size) and Contrast

9.104 Attentional Limitations in Reaction Time Tasks

- 9.105 Speed-Accuracy Tradeoffs
- 9.106 Reaction Time: Effect of Uncertainty
- 9.107 Serial Reaction Time: Effect of Signal Spacing
- 9.108 Factors Affecting Simple Reaction Time
- 9.109 Simple Reaction Time to Visual Targets
- 9.110 Factors Affecting Choice Reaction Time
- 9.111 Choice Reaction Time: Effect of Number of Alternatives
- 9.112 Choice Reaction Time: Effect of Probability of Alternatives
- 9.113 Choice Reaction Time: Effect of Stimulus Probability and Response-Stimulus Interval
- 9.114 Choice Reaction Time: Effect of Warning Interval on Error
- 9.115 Choice Reaction Time: Effect of Stimulus-Response Compatibility on Error
- 9.116 Choice Reaction Time: Effect of Stimulus-Response Compatibility
- 9.117 Choice Reaction Time: Detection of Targets Amid Irrelevant Stimuli
- 9.118 Choice Reaction Time in the Presence of Conflicting Information
- 9.119 Choice Reaction Time: Effects of Practice
- 9.120 Reaction Time for Coupled Manual and Vocal Response: Effect of Stimulus Probability
- 9.121 Interaction Among Multiple Stimuli and Responses
- 9.122 Interference Between Concurrent Tasks: Effect of Response Mode Similarity

9.2 Target-Directed Movement 1888

- 9.201 Fitts' Law: Movement Time as a Function of Distance and Accuracy
- 9.202 One- Versus Two-Handed Reaching: Effect of Target Distance and Width
- 9,203 Fitts' Law: Movement and Reaction Time as a Function of Target Distance and Size
- 9.204 Blind Positioning: Effect of Prior Target Exposure
- 9.205 Control Movements: Effect of Direction
- 9.206 Reaching Hand Movements: Effect of Varying Visual Feedback
- 9.207 Control Movement Times Underwater and on Land
- 9.208 Blind Positioning Accuracy: Effect of Target Location
- 9.209 Restricted Blind-Positioning: Effect of Distance and Direction

9.210 Time and Accuracy of Fast Control Movements

9.3 Movement Sequences 1910

- 9.301 Maximum Tapping Speed: Effect of Age and Sex
- 9.302 Tapping Rate, Typing Speed, and Handwriting Speed
- 9.303 Typing Speed and Accuracy

- 9.304 Effect of Auditory and Visual Feedback on Performance of Coordinated Movements
- 9.305 Coordination of Hand Movements on Timed Tasks
- 9.306 Step Cycle Times for Walking and Running
- 9.307 Hand and Voice Coordination

9.4 Motor Learning 1924

- 9.401 Model of the Effects of Practice on Task Performance
- 9.402 Motor Skill Development with Massed Versus Distributed Practice
- 9.403 Response Chunking in the Training of Complex Motor Skills
- 9.404 Effect of Knowledge of Results on Motor Learning

9.5 Manual Control and Tracking 1932

- 9.501 Tactile and Visual Tracking: Effects of Error Feedback
- 9.502 Response of a Gain Element with Pure Time Delay
- 9.503 Response of a Pure Integrator Element
- 9,504 Bode Plot Representation of a Gain Element with Pure Time Delay
- 9.505 Response of a Pure Differentiator Element
- 9.506 System Feedback: Open- and Closed-Loop Transfer Functions
- 9.507 Phase Margin: A Measure of Stability
- 9.508 Components of the Manual Control Loop Considering the Human Operator as an Element in the Control System
- 9.509 The Kappa-Tau Space
- 9.510 Error, System Control Criteria, and Human Limitations in Error Control
- 9.511 Modeling of the Human Operator: The Crossover Model
- 9.512 Modeling of the Human Operator: The Optimal Control Model
- 9.513 Display Gain
- 9.514 Optimal Gain Levels in Target Acquisition
- 9.515 Optimal Gain Levels in Continuous Control Tasks
- 9.516 Effect of Transmission Lag (Pure Time Delay) in Continuous Tracking with Zero-Order Dynamics
- 9.517 Temporal Mismatch of Motion and Visual Displays: Effect on Continuous Tracking with Simulated Aircraft Dynamics
- 9,518 Joint Effects of First-Order Exponential Lag and Gain on Target Tracking Performance
- 9.519 Control Order
- 9.520 Effects of System Order and Aiding on Tracking Performance
- 9.521 Effects of Control Aiding, Input Frequency, and Display Type on Tracking of a Random Input
- 9.522 Effect of System Lag on Perceived Task Difficulty
- 9.523 Varying Parameters of the Crossover Model
- 9.524 "Bang-Bang" Time-Optimal Tracking with Higher-Order Systems
- 9.525 Display Augmentation
- 9.526 Augmentation of Control Dynamics
- 9.527 Inherently Unstable Dynamics: The Critical Tracking Task

- 9.528 Pursuit Versus Compensatory Displays
- 9.529 Inside-Out Versus Outside-In Displays
- 9.530 Characteristics of Display Formatting That Influence Tracking
- 9.531 Multiaxis and Multiloop Control; Manual Control with Multivariate Systems
- 9.532 Displays of Derivative Information
- 9.533 Multiaxis Separated Displays

Section 10.0 Effects of Environmental Stressors

10.1 Stress 2014

- 10.101 Theories of Arousal and Stress
- 10.102 Environmental Stress, Fatigue, and Circadian Rhythms
- 10.103 Classification of Factors Influencing the Stress State
- 10.104 Arousal Level: Effect on Performance

10.2 Measurement of Stress and Fatigue 2022

- 10.201 Types of Tasks Used in Measuring the Effects of Stress, Fatigue, and Environmental Factors on Performance
- 10.202 Effects of Different Stressors on Performance
- **10.3 Noise** 2028
- 10,301 Noise Bursts: Effect on Task Performance
- 10.302 Continuous Broadband Noise: Effect on Task Performance
- 10.303 Continuous Broadband Noise: Effect on Vigilance Performance as a Function of Number of Monitored Sources
- 10.304 Continuous Noise: Effect on a Dual Vigilance Task
- 10.305 Continuous Open-Field White Noise: Effect on Speed/Accuracy Tradeoffs in Serial Response Tasks
- 10.306 Continuous Noise: Effect on Performance for Different Age Groups
- 10.307 Continuous Noise: Effect on Sampling of Signal Sources
- 10.308 Continuous Noise: Effect on Incidental Learning
- 10.309 Continuous Noise: Effect on Performance of a Letter-Transformation Task with Varying Memory Load
- 10.310 Continuous Broadband Noise: Performance-Related Aftereffects of Exposure
- 10.311 Factors Affecting the Temporary Threshold Shift
- 10.312 Temporary Threshold Shift and Recovery Time: Effect of Noise Intensity
- 10.313 Temporary Threshold Shift: Effect of Noise Spectrum
- 10.314 Noise-Induced Hearing Loss
- 10.315 Factors Affecting Noise-Induced Permanent Threshold Shift
- 10.316 Prediction and Prevention of Hearing Loss

10.4 Vibration 2064

- 10.401 Vibration and Display Perception
- 10.402 Vibration Measurement and Representation
- 10.403 Vibration Characteristics of Fixed-Wing Aircraft
- 10.404 Vibration Characteristics of Rotary-Wing Aircraft
- 10.405 Vibration Characteristics of On- and Off-Road Vehicles

- 9.534 Multiaxis Separated Displays: Parafoveal Tracking
- 9.535 Multiaxis Separated Displays: Scan Patterns
- 9.536 Multiaxis Effects of Control Order
- 9.537 Multiaxis Effects: Extensions to More Than Two Axes
- 9.538 Non-Visual Displays
- 9.539 Effect of Practice on Tracking
- 10.406 Factors Affecting Vibration Transmission Through the Body
- 10.407 Transmission of Vertical Seat Vibration to the Head
- 10.408 Transmission of Horizontal Seat Vibration to the Head
- 10.409 Factors Affecting Human Performance During Vibration
- 10.410 Minimum Amplitudes of Vibration Affecting Vision
- 10.411 Display Legibility: Effects of Vibration Frequency
- 10.412 Visual Performance: Effect of Random Multiple-Frequency and Multiple-Axis Vibration
- 10.413 Display Legibility During Vibration: Effect of Character Subtense
- 10.414 Display Legibility During Vibration: Effect of Character Spacing
- 10.415 Display Legibility During Vibration: Effect of Character Font During Whole-Body Vibration
- 10.416 Display Legibility During Vibration: Effect of Luminance Contrast
- 10.417 Visual Performance During Whole-Body Vibration: Effects of Viewing Distance and Display Collimation
- 10.418 Transmission of Vibration to the Eyes
- 10.419 Transmission of Vibration to Helmets
- 10.420 Perception of Information on Helmet-Mounted Displays During Vibration
- 10.421 Model for Predicting the Effects of Vibration on Manual Control Performance
- 10.422 Manual Control Performance: Effects of System Dynamics and Vibration Frequency
- 10.423 Continuous Manual Control Performance: Interactive Effects of Control Gain, Control Type, and Vibration
- 10.424 Data Entry Performance During Vibration
- 10,425 Manual Control Performance: Effects of Vertical Z-Axis Oscillatory Motion at Frequencies Below 1 Hz
- 10.426 Factors Affecting Incidence of Motion Sickness Caused by Low-Frequency Vibration
- 10.427 Vibration Perception Thresholds
- 10.428 Effect of Vibration Magnitude on Discomfort
- 10.429 Model for Predicting the Discomfort of Seated Occupants of Vehicles
- 10.430 Effects of Severe Vibration
- 10.431 Transmission of Vibration Through Seats
- 10.432 Comparison of the Vibration Isolation Effectiveness of Seats

10,433	Vibration Exposure Duration: Effect on Visual Performance
10.434	Vibration Exposure Duration: Effect on Manual Control Performance
10,435	Spatial Filtering Descriptions of Vibration- Induced Visual Disruption
10.5	Lighting 2138
10.501	Glare: Effect on Visibility
10.6	Femperature and Humidity 2140
10.601	Heat: Effect of Exposure Duration on Task Performance
10.602	Cold: Effect on Performance
10.7	Cyclical Variations 2144
10.701	Characteristics of Biological Rhythms
10.702	Circadian Variation in Body Temperature
10.703	Cyclical Patterns of Sleep
10.704	Time of Day: Effect on Memory
10.705	Time of Day: Effect on Short-Term Memory and Speeded Decision Making
10.706	Time of Day: Effect on Speeded Decision Making
10.707	Circadian Variation in Work Efficiency
10.708	Incentive and Introverted/Extroverted Personality: Effect on the Diurnal Rhythm of Performance
10,709	Ultradian Rhythms
10.710	Adaptation of Circadian Rhythms to Altered Schedules
10.711	Circadian Variation in Vigilance Performance and Body Temperature for Individuals with Different Work Shift Preferences
40 740	Out to both Out of DOC and any Dr. Comments and

- 10.712 Schedule Shift: Effect on Performance
- 10.713 Rapid Time-Zone Shifts: Effect on Performance and Body Temperature
- 10.714 Sleep/Wake and Body Temperature Cycles During Isolation from External Time References

Section 11.0 Display Interfaces

11.1 Visual Display Image Quality 2216

- 11.101 Judged Image Quality on CRT Displays: Effect of Bandwidth and Image Motion
- 11.102 Electro-Luminescent Displays: Minimum and Preferred Symbol Luminances
- 11.103 Display Surround Luminance and Subjective Visual Comfort
- 11.104 Recognition of Vehicular Targets on CRT Displays
- 11.105 CRT-Image Motion: Effect on Target Identification
- 11.106 CRT-Image Motion: Effect on Target Detection Performance
- 11.107 Visual Simulation of Aircraft Silhouettes: Contrast and Resolution Requirements
- 11.108 Television Display Resolution: Effect on Time and Accuracy for Symbol Identification
- 11.109 CRT Symbol Size, Viewing Angle, and Vertical Resolution: Effect on Identification Accuracy
- 11.110 CRT Scan Line Orientation: Effect on Symbol Legibility

10.8 Fatigue 2176

- 10.801 Fatigue: Effect on Performance
- 10.802 Sleep Deprivation: Effect on Performance and Memory
- 10.803 Sleep Deprivation: Effect on Reaction Time in a Two-Choice Task
- 10.804 Sleep Deprivation: Effect on Serial Responding
- 10.805 Five-Choice Serial Response Task: Effect of Different Stressors on Performance
- 10.806 Sleep Deprivation: Effect on Performance of a Dual Task
- 10.807 Sleep Deprivation: Use of Physiological Indicators to Predict Performance Decrement
- 10.808 Sleep Deprivation: Effect on Circadian Rhythm
- 10.809 Partial Deprivation of Sleep: Effect on Performance
- 10.810 Selective Sleep Deprivation: Effect on Memory
- 10.811 Partial Sleep Deprivation: Effect on Vigilance and Cognitive Performance

10.9 Acceleration 2200

- 10.901 Sustained Acceleration (+G_z): Effect on Visual Performance
- 10.902 Acceleration of Body Rotation: Effect on Visual Acuity
- 10.903 Sustained Acceleration $(+G_z)$: Effect on Contrast Discrimination
- 10.904 Sustained Acceleration (+G_z): Effect on Target Detection
- 10.905 Sustained Acceleration (+G_z): Effect on Dial Reading Errors
- 10.906 Sustained Acceleration: $(+G_z)$: Effect on Vision and Consciousness

10.10 Gravity 2212

- 10.1001 Techniques for Body Self-Rotation Without Surface Contact in Micro-Gravitational Environments
- 11.111 CRT Symbol Size and Resolution: Effect on Legibility
- 11.112 CRT Symbol Size and Stroke Width: Effect on Legibility
- 11.113 CRT Symbol Spacing: Effect on Identification Accuracy
- 11.114 Display Element Size: Effect on Reading and Search Times
- 11.115 Dot Matrix Displays: Effect of Inter-Pixel Spacing on Character Identification
- 11.116 Dot Matrix Displays: Effect of Pixel Size-Spacing Ratio on Symbol Reading Time
- 11.117 Dot Matrix Displays: Effect of Matrix Size on Speed and Accuracy of Symbol Identification
- 11.118 Dot Matrix Displays: Effect of Symbol Size and Viewing Distance on Recognition
- 11.119 Estimation of the Number of Perceptible Gray Levels
- 11.120 Perceived Flicker for CRT Phosphors of Varying Persistence

11.121	CRT-Image Unsteadiness: Effect on Judged Picture Quality
11.122	Flicker Thresholds for Various Cathode Ray Tube Phosphors
11.123	Colored Light-Emitting Diodes: Use of Red or Green in High Ambient Illumination
11.124	Dial Scale Reading Times: Effects of Brightness Contrast and Color Contrast
11.125	Effects on Instrument Reading Performance: Pointer, Background, and Panel Lighting Colors
11.126	Color Misregistration: Effect on Symbol Identification
11.2	Visual Information Portrayal 2268
11.201	Color-Coded Versus Monochrome Displays
11.202	Redundant Coding: Use of Color in Conjunction with Other Codes
11.203	Use of Color Coding: Effect of Display Density
11.204	Use of Color Coding: Effect of Visual Field Location
11.205	Use of Color Coding: Effect of Symbol Luminance, Illumination Level, and Hue
11.206	Color Coding: Compatible and Non-Compatible Control/Display Arrangements
11.207	Display Element Shape: Effect on Reading and Search Times
11.208	Dot-Matrix Versus Stroke-Written Symbols: Effect on Recognition
11.209	Alphanumeric Font and Display Legibility
11.210	Time and Accuracy in Reading Linear Scales
11.211	Scale Divisions: Reading to the Nearest Scale Mark
11.212	Scale Divisions: Straight Scale Interpolation
11.213	Dial Reading Errors for Various Scale Intervals
11.214	Time and Accuracy in Reading Circular Scales
11,215	Scale Divisions: Reading Circular Dials
11.216	Time and Accuracy in Reading Semi-Circular Scales
11.217 11.218	Time and Accuracy in Reading Counters Differences Between the Natural Optic Array and
11.219	Display Media Canonical and Non-Canonical Views: From
11.220	Layout to Eye
	Canonical View: Homogeneous and Inhomogeneous Translation of Objects in the Field of View
11.221	Differentiation of Targets in TV and Cinematic Displays
11.222 11.223	Map Learning Design of ''You-Are-Here'' Maps
11.3	Human-Computer Interfaces 2314
11,301	Steps in Dialogue Design
11.302	Basic Properties of Person-Computer Dialogue
11.303	Comparison of Approaches to Person-Computer Dialogue
11.304	Major Data Models in Database Systems
11.305	Techniques for Modeling Interactive Systems
11.306	Keystroke Model for Predicting Task Execution Time
11.307	Protocol Analysis for Documenting User Problems with Interactive Systems

- 11.308 Formal Language as a Design Tool for Person-Computer Dialogue
- 11.309 Playback Methodology for Evaluating Person-Computer Dialogue
- 11.310 Interface Design Principles Derived from Human Error Analyses
- 11.311 Taxonomy of Computer-User Characteristics
- 11.312 Designing for the Casual or Infrequent Computer User
- 11.313 System Response Time and the Effect on User Performance and Satisfaction
- 11.314 Information Bandwidth in Person-Computer Dialogue
- 11.315 Design Recommendations for Query Languages
- 11.316 Comparison of Query Languages: Query-by-Example, SEQUEL, and Algebraic Languages
- 11.317 Data Entry Displays
- 11.318 Comparison of Input Time and Errors for Point-In and Type-In Data Entry
- 11.319 Sequence Control in Person-Computer Dialogue
- 11.320 Error Recovery
- 11.321 Design and Control of Cursors
- 11,322 On-Line Documentation
- 11.323 Aids to Person-Computer Problem Solving
- 11.324 Voice Versus Written Communications Between Users for Problem Solving
- 11.325 Presentation of Numeric Data in Person-Computer Dialogue
- 11.326 Presentation of Text Data in Person-Computer Dialogue
- 11.327 Presentation of Tabular Data in Person-Computer Display
- 11.328 Graphics in Person-Computer Display
- 11.329 Information Portrayal in Person-Computer Dialogue
- 11.330 Abbreviations and Acronyms in Person-Computer Dialogue
- 11.331 Prompting in Person-Computer Dialogue
- 11.332 Screen Layout and Structuring in Person-Computer Displays
- 11.333 Guidelines for Multiple-Frame Person-Computer Display Design
- 11.334 Design Guidelines for Multiple-Level Person-Computer Display
- 11.335 Windowing Versus Scrolling on Visual Display Terminals
- 11.336 Guidelines for the Use of Noncritical Auditory Signals

11.4 Attentional Directors 2388

- 11.401 Guidelines for Designing Alerting Signals
- 11.402 Alarm Classification and Development
- 11.403 Target Coding: Effect on Search Time
- 11.404 Visual Versus Auditory Warning Signals
- 11.405 Visual Warning Signals: Effect of Visual Field Position and Color
- 11.406 Visual Warning Signals: Effects of Background Color and Luminance
- 11.407 Visual Warning Signals: Effect of Shape
- 11.408 Master Warning Signals: Effect on Detection of Signals in the Visual Periphery

- 11.409 Visual Warning Signals; Effect of Size and Location
- 11.410 Alerting Signals in the Peripheral Visual Field: Use of Apparent Motion
- 11,411 Visual Warning Signals: Effect of Flashing
- 11,412 Deceleration Warning Lights for Motor Vehicles
- 11.413 Coupling of Visual and Auditory Warning Signals: Effects on Detection and Recognition
- 11.414 Coupling of Master Indicators with Peripherally Located Warning Displays
- 11.415 Coupling of Visual and Verbal Warning Signals: Effect on Response Time

Section 12.0 Control Interfaces (Real/Virtual)

- **12.1** Characteristics and Functional Uses of Common Controls 2432
- 12.101 Recommended Uses of Controls
- 12.102 Comparison of Common Controls

12.2 Control/Display Ratios 2436

12.201 Control/Display Ratios

12.3 Grouping and Arrangement of Controls 2438

- 12.301 Principles of Grouping and Arranging Controls
- 12.302 Guidelines for Control/Display Position and Movement Relationships
- 12.303 Recommended Minimum Distances Between Controls
- 12.304 Military Aviator Reach Envelopes for Placement of Controls

12.4 Hand-Activated Controls 2446

- 12.401 Pushbuttons: Effects of Spacing, Diameter, and Orientation on Error Rate
- 12.402 Transilluminated Pushbutton Indicators: Effects of Display Color and Ambient Illumination on Reaction Time
- 12.403 Legend Switches
- 12.404 Toggle Switches: Effects of Spacing, Orientation, and Direction of Throw on Error Rate
- 12.405 Toggle Switches: Factors Affecting Activation Time
- 12.406 Numeric Keyset Arrangements: Effects on Speed and Accuracy of Data Entry
- 12.407 Conventional Versus Membrane Keyboards
- 12.408 Alphabetic Versus QWERTY Keyboard Arrangements
- 12,409 Keyboard Slope: Effect on Keying Performance

- 11.416 Comparison of Voice and Tone Warning Signals
- 11.417 Voice Auditory Warning Signals: Effect of Alerting Tones
- 11.418 Voice Warning Systems: Effect of Message Structure and Content
- 11.419 Coupling of Visual and Aural Warning Signals: Effect on Eye Fixation and Response Time
- 11.420 Response Time with Redundant Information
- 11.421 Integration of Visual and Auditory Alerts in Warning Systems

- 12.410 Keyboards and Keysets: Effects of Key Size, Force, Displacement, and Feedback on Keying Performance
- 12.411 Multifunction Keyboards: Design Considerations
- 12.412 Control Type, Location, and Turbulence: Effect on Data Entry Performance
- 12.413 Rotary Selector Switches
- 12.414 Selection of Data Entry Devices: Rotary Selectors, Thumbwheels, and Pushbuttons
- 12.415 Selection of Data Entry Devices: Ten-Button Keyset, Matrix Keyboard, Vertical Levers, and Rotary Selectors
- 12.416 Rotary Controls: Spacing, Diameter, and Orientation
- 12.417 Continuous Rotary Controls: Size Coding
- 12.418 Rotary Selector Controls: Shape Coding
- 12.419 Rotary Controls: Effect of Knob Shape on Blind-Positioning Accuracy
- 12.420 Ganged Continuous Rotary Controls: Minimum Control Dimensions
- 12.421 Joystick Type: Effect on Tracking Performance
- 12.422 Comparison of Cursor Control Devices
- 12.423 CRT Touch Screen Devices
- 12.424 Control Coding
- 12.425 Push-Button Controls: Shape Coding
- 12.426 Use of Gloves: Effect on Control Operation
- 12.427 Use of Gloves: Effect on Control Operating Time
- 12.428 Use of Gloves: Effect on Maximum Torque Applied to Rotary Switches
- 12.429 Use of Gloves: Effect on Keyboard Data Entry
- 12.430 Use of Gloves: Effect on Discrimination of Knob Rim Surface Texture

Glossary

- Abduction. The outward rotation of an eye away from the midline.
- Absolute threshold. The amount of stimulus energy necessary to just detect the stimulus. Usually taken as the value associated with some specified probability of stimulus detection (typically 0.50 or 0.75).
- Acceleration magnitude. Time rate of change of velocity, reflecting a change in either the speed or direction component of velocity.
- Accommodation. A change in the thickness of the lens of the eye (which changes the eye's focal length) to bring the image of an object into proper focus on the retina. (CRef. 1.222)
- Achromatic. (1) Characterized by an absence of chroma or color. (2) In optics, corrected to have the same focal length for two selected wavelengths.
- Acoustic reflex. Contraction of two small muscles attached to the conducting bones of the middle ear in response to a high-intensity sound; the contraction dampens sound pressure by increasing acoustic impedance and serves to protect the ear from damage by very loud sound. (CRef. 2.202)
- Active movement. Movement of a limb or body part by the individual under his or her own volition.
- Adaptation. (1) A change in the sensitivity of a sensory organ to adjust to the intensity or quality of stimulation prevailing at a given time (also called sensory adaptation); adaptation may occur as an increase in sensitivity (as in dark adaptation of the retina) or as a decrease in sensitivity with continued exposure to a constant stimulus. (2) A semipermanent change in perception or perceptual-motor coordination that serves to reduce or eliminate a registered discrepancy between or within sensory modalities or the errors induced by this discrepancy (also called **perceptual adaptation**). (CRef. 5,1101)
- Adaptometer. An instrument for determining the amount of retinal adaptation or the time course of adaptation by measuring changes in the observer's threshold for light. Adaptometers are most frequently designed to measure dark adaptation.
- Afferent. Conveying neural impulses toward the central nervous system, as a sensory neuron; sensory, rather than motor.
- Alpha wave. Oscillations in the electrical potential of the cortex of the brain that have a frequency of 6-14 Hz and characteristically occur when the individual is awake and relaxed. The waves are generally measured between one electrode taped to the scalp on the back of the head and another, more distant electrode attached, e.g., to the mastoid.
- **Alveolar.** Articulated with the tip of the tongue placed against part or all of the ridge behind the upper teeth (as in [t], [s], [n]).
- **Amblyopia.** Low or reduced visual acuity not correctable by refractive means and not attributable to detectable structural or pathological defects. Clinically judged present if Snellen acuity is 20/30 or worse after refractive correction, or if acuity is significantly less in one eye than in the other.

- **Amplitude modulation.** Modulation of the amplitude of a (usually) constant-frequency carrier in accordance with the strength of a second signal, generally of much lower frequency than the carrier; AM radio utilizes amplitude modulation.
- Analysis of variance. A statistical test in which the variance (average squared deviation from the mean) among scores within experimental groups is compared with the variance among means across groups to assess whether the means of the experimental groups are significantly different from one another.
- Anechoic room. A room in which all surfaces are covered by large wedges of sound-absorbing material to minimize reflections and provide an essentially echo-free or freefield environment.
- Aqueous humor. The clear, watery fluid that fills the front chamber of the eye (the space between the cornea and the crystalline lens) and supplies oxygen and nutrients to the cornea and lens. (CRef. 1.201)
- Arousal. Increased attention to and awareness of the environment, rendering the organism better prepared for mental or physical action.
- Articulator. A moveable organ such as the tongue, lips, or uvula, that is used in the production of speech.
- Artificial pupil. An aperture (smaller than the eye pupil in diameter) in a disc or diaphragm mounted in front of the eye and used to control the amount of light entering the eye. A small artificial pupil (2 mm) provides the eye with a virtually infinite depth of field.
- Astigmatism. In the eye, refractive error due to unequal refraction of light in different meridia, caused by nonuniform curvature of the optical surfaces of the eye, especially the cornea. (CRef. 1.201)
- Asymmetric convergence. Fixation on a target to one side rather than directly ahead of the observer, (CRef. 1.808)
- Atlanto-occipital joint. A joint in the vertebral column at the juncture of the first cervical vertebra and the posterior part of the skull; permits flexion, extension, and lateral flexion of the head.
- Attention operating characteristic. A curve showing how performance on one task varies as a function of performance on a second task when the two are carried out concurrently and the allocation of attention between the two tasks is varied; that is, a performance trade-off function describing the improvement in the performance on one task due to any added resources released by lowering the level of performance on (by decreasing the level of attention to) another task with which it is time-shared.

Backward masking. Masking in which the masking stimulus occurs after the test stimulus. (See masking.)
Bang-bang control. System control in which the operator moves the control stick rapidly from maximum deflection in one direction to maximum deflection in the opposite direction in a series of motions timed to bring the error to zero in a minimum time; used only when time constants are long or in acceleration (second-order) control systems (i.e., when the system is sluggish in responding to a control input). (CRef. 9.524)

29

- **Basicentric axes.** Axes with an origin in the contacting surface through which vibration is transmitted to the body.
- **Beats.** Periodic fluctuations in amplitude produced by the superposition of sound waves of slightly different frequencies.
- Békésy tracking procedure. A procedure for measuring auditory thresholds in which the listener presses a switch to reduce the signal level as long as the signal is heard and releases it to increase the signal level when the signal becomes inaudible. When the procedure is continued over several minutes, a zigzag pattern of increasing and decreasing signal levels is produced on a chart recorder designed for the purpose. Threshold is usually calculated as the average of the median points between successive peaks and valleys in this pattern.
- β . In signal detection analysis, the index of response bias representing the ratio of the height (ordinate) of the signal-plus-noise distribution to the height of the noise distribution. In practice, β may be derived from the hit and false alarm rates. (CRef. 7.420)
- Between-subjects design. An experimental design in which each subject or group of subjects is tested under only one level of an independent variable. The performance of the difference groups is then compared to assess the effect of the experimental manipulation.
- **Bimodal.** Pertaining to, affecting, or impinging simultaneously upon two sensory modalities (such as vision and touch).
- **Binaural.** Pertaining to, affecting, or impinging upon both ears; sometimes used to imply identity of the signals to the two ears. (*See also diotic; dichotic.*)
- **Binocular.** (1) Pertaining to, affecting, or impinging upon both eyes; sometimes used to imply the identity of both eyes' views (*see also* **dichoptic**). (2) Employing both eyes at once, with each eye's view contributing to the final percept.
- **Binocular disparity.** See lateral retinal image disparity. Binocular suppression. Decrease or loss of visibility of a portion or all of one eye's view due to stimulation of the same portion of the other eye. Binocular suppression is most clearly demonstrated when the two eyes are presented with conflicting information (such as different colors or different orientation of contours) in corresponding parts of the retinas. (CRef. 1.804)
- **Blackbody radiator.** An ideal surface that completely absorbs all radiant energy of any wavelength incident upon it (and therefore appears black) and emits radiant energy of a spectral distribution that varies with absolute temperature according to Planck's radiation formula; also known as a **Planckian radiator** or an **ideal radiator**, (CRef. 1, 107)

Blackbody source. See blackbody radiator.

- **Blind spot.** The region of the retina where the optic nerve exits the eye; this region contains no visual receptors and is therefore insensitive to light; also known as the optic disc.
- **Bloch's law.** A law stating that, for brief targets (less than ~ 100 msec), the threshold intensity for detecting a target varies inversely with exposure duration; i.e., I = k/T, where I is the light intensity of the target, T is exposure duration, and k is a constant. In other words, target lights with equal energy (or equal numbers of quanta) are equally detectable $(I \times T = k)$.
- **Blocked design.** An experimental design in which only one value (or set of values) of the experimental variable(s) is tested in each group or block of trials to reduce uncertainty and maximize the subject's performance.

- **Bode plot.** A plot in rectangular coordinates showing the magnitude of the input-output ratio of a system (in decibels) and the magnitude of the phase lag as a function of the logarithm of frequency.
- **Brain potential.** Electrical voltage generated by the activity of nerve cells in the brain, usually measured from electrodes placed on the scalp or in contact with brain cells.
- **Brightness.** The subjective attribute of light sensation by which a stimulus appears to be more or less intense or to emit more or less light. Brightness can range from very bright (brilliant) to very dim (dark). In popular usage, brightness implies higher light intensities, dimness the lower intensities.

Brightness induction. See Induction.

C. Celsius (formerly Centigrade).

 Candela (cd). A unit of luminous intensity equal to the luminous intensity in a direction perpendicular to the surface of 1/60 of 1 square centimeter of a blackbody radiator at the solidification temperature of platinum. Sometimes also called candle or new candle.
 cd. Candela.

cd/m². Candelas per square meter, a unit for measuring luminance; 1 cd/m² = 0.292 fL = 0.314 mL, (See also candela.)

- **Choice reaction time.** The time from the onset of a stimulus to the beginning of the subject's response to the stimulus in conditions where there is more than one stimulus alternative and more than one response alternative, (CRef. 9.10%)
- **Chroma.** (1) The attribute of color perception representing the degree to which a chromatic color differs from an achromatic (gray) color of the same lightness. (2) The dimension of the Munsell color system corresponding most closely to saturation.
- Chromatic. Having hue; colored; i.e., appearing different in quality from a neutral gray of the same lightness value.
- Chromatic aberration. Image degradation in an optical system resulting from unequal refraction of light of different wavelengths; commonly manifested in simple optical systems as colored fringes on the border of an image. (CRef. 1,212)
- Chromatic induction. See induction,
- **Chromaticity.** The quality of a color characterized by dominant or complementary wavelength (hue) and purity (saturation) but not brightness or lightness.
- **Chromaticity coordinates.** The proportions of each of the three standard primaries required to match a given color, expressed as the ratio of the amount of one primary to the total amount of all three. The chromaticity coordinates are designated as x, y, and z in the colorimetric system of the CIE (Commission Internationale de l'Eclairage).
- **Chromaticity diagram.** The two-dimensional diagram produced by plotting two of the three chromaticity coordinates (x, y, z) against one another. The most widely used is the (x, y) diagram of the CIE (Commission Internationale de l'Eclairage), plotted in rectangular coordinates. (CRef. 1.722)
- **CIE.** Commission Internationale de l'Eclairage (International Commission on Illumination), an international organization devoted to the study and advancement of the science of illumination; the commission has developed a number of international standards in photometry and colorimetry.

- **CIE observer.** A hypothetical observer with standard color vision defined by the color-matching behavior embodied in the RGB and XYZ systems of the CIE (Commission Internationale de l'Eclairage).
- Circularvection. Illusory self-rotation induced by rotating scenes.
- **Closed loop.** A system in which the output (or some function of the output) is fed back and used to manipulate an input quantity so as to stabilize the system or achieve the desired control. Closed-loop systems are frequently called feedback control systems. (CRef. 9.506)
- **Closure.** Perception of a series of pattern elements as a single large unit rather than a number of apparently unrelated parts. (CRef. 6,301)
- cm. Centimeter, a unit for measuring length; 1 cm = 10 mm.
- **Color assimilation.** A form of chromatic induction in which the difference between adjacent colors diminishes and it appears as though the color of one field spreads into and combines with the color of another field. Also known as Bezold spreading effect, (CRef. 1.718)
- **Color temperature.** The temperature of a blackbody radiator (in degrees Kelvin) that has the same chromaticity as a given color sample or source. (CRef. 1.107)
- **Color wheel.** A colored disk consisting of two or more disks of different colors cut along a single radius, then interleaved and overlapped to provide any desired ratio of exposure; the composite disk is rotated rapidly to produce a perceptual mixture of the colors.
- **Colorimetric purity.** The ratio of the luminance of the spectrally pure component of a mixture to the luminance of the mixture itself. (CRef. 1.703)
- **Combination tone.** A secondary tone not present in the stimulus that is heard when two primary tones of widely differing frequencies are presented simultaneously and that is thought to be due to nonlinearity in the response of the human auditory system to sound waves. Combination tones are heard at frequencies that represent the sum and differences of the frequencies of the two primary tones, or the harmonics of the primary tones. They may also occur at frequencies that bear a more complex relation to the primary-tone frequencies.
- **Command input.** The motivating input signal to the system. An ideal tracking system will perfectly follow the command input.
- **Comparison stimulus.** A variable stimulus presented along with a fixed or standard stimulus in an experiment designed to determine the difference threshold or just noticeable difference between the two. The value of the comparison stimulus is varied along a given dimension, while the value of the standard remains fixed, and the subject must indicate the relation between the two (e.g., the comparison is "greater than," "less than," or "equal to" the standard).
- **Compensatory display.** A display that shows the direction and magnitude of tracking error, but not the position of the input or system response independently of each other. (CRef. 9.528)
- **Compensatory tracking.** Tracking in which the operator's display shows only the direction and magnitude of tracking error and does not independently present the command input and system position. The task is to compensate (correct) error.
- **Complementary wavelength.** The wavelength designated by the point on the spectrum locus of a chromaticity diagram that lies on the opposite side of the achromatic point, in a straight line with the wavelength in question;

i.e., the wavelength that, when mixed with the wavelength in question, yields white.

- **Complex conjugate.** A quantity that has the same real part as a secondary quantity but an imaginary part with the opposite sign; e.g., a lb is the complex conjugate of a + lb, where $l = \sqrt{-1}$.
- **Complex sound.** A sound comprising more than one frequency, i.e., a sound that is not a pure sine wave.
- **Compound task.** The combining of two or more component tasks in such a way that each trial consists of a single stimulus drawn randomly from one of the component tasks and a response drawn from one of the component tasks.
- **Conditioning (classical).** Learning in which a neutral stimulus comes to elicit a given response after being paired repeatedly with a second stimulus that previously elicited the response.
- **Cone.** A cone-shaped photoreceptor in the retina of the eye; cones are the only receptors in the fovea and their density falls off rapidly with distance from the fovea. Cones function only at photopic (daylight) levels of illumination; they are responsible for color vision and fine visual resolution. (CRefs. 1.201, 1.301)
- **Conjoint scaling.** A technique that enables several variables to be combined such that the order of their joint effects is preserved by a composition rule (e.g., an additive rule) resulting from various axiom tests (e.g., transitivity, cancellation) specified by conjoint measurement theory. Conjoint scaling procedures are applied subsequent to the axiom testing, and specify actual numerical scale values for the joint effects that fit the combination rule derived from the conjoint measurement technique. When an additive combination rule is specified by the axiom tests, a number of scaling procedures can be applied to seek interval-scaled values for level of the variables based on the ordinal constraints imposed by the data.
- **Contactor.** In studies of cutaneous sensitivity, a device that generates vibrotactile stimulation by moving alternately against and away from the skin by force transmitted to it from an electromechanical vibrator. (CRef. 3,105)
- **Contralateral.** Pertaining to, occurring on, or acting in conjuction with a similar part on the opposite side of the body.
- **Contrast.** The difference in luminance between two areas. In the research literature, contrast is expressed mathematically in several nonequivalent ways (CRef. 1.601). (*See also* contrast ratio; Michelson contrast.)
- **Contrast attenuation.** A reduction in contrast. Divided attention. A task environment in which the observer or operator must attend to two or more stimuli, input channels, or mental operations that are active simultaneously, and must respond appropriately to each,
- **Contrast ratio.** A mathematical expression for contrast (luminance difference between two areas); defined in this way, the contrast of one area with respect to a second is given as L_1/L_2 , or as $(L_2 L_1)/L_2$, where L_1 is the luminance of the first area and L_2 is the luminance of the second area. (CRef. 1.601)
- **Contrast sensitivity.** The ability to perceive a lightness or brightness difference between two areas; generally measured as the reciprocal of the contrast threshold. Contrast sensitivity is frequently measured for a range of target patterns differing in value along some dimension such as pattern element size and portrayed graphically in a contrast sensitivity function in which the reciprocal

of contrast threshold is plotted against pattern spatial frequency or against visual angle subtended at the eye by pattern elements (such as bars).

- **Contrast threshold.** The contrast associated with the minimum perceptible difference in luminance between two areas, often measured in terms of the luminance difference detectable on some specified proportion of trials (generally 0.50).
- Control condition. In experimental design, the notreatment condition; subjects are not exposed to any experimental manipulation.
- **Control/display ratio.** For continuous control, the ratio of the movement distance of the control device to the movement distance of the display indicator (i.e., pointer or cursor).
- **Convergence.** An inward rotation of the eyes to fixate on a point nearer the observer. (CRef. 1.808)
- **Convergence angle.** The angle formed between the lines of sight of the two eyes when the eyes are fixated on a point in space. (CRef. 1,808)
- **Convergent disparity.** Lateral retinal image disparity associated with a point in the visual field that is closer than the fixation point; also known as crossed disparity, By convention, convergent disparity is given a negative value when expressed in terms of visual angle.
- Convergent lateral retinal disparity. See convergent disparity.
- **Cooper-Harper Aircraft-Handling Characteristics** Scale. A widely used rating procedure designed for use by test pilots in evaluating aircraft ease of control. Although the scale deals primarily with aircraft handling, several empirical studies have demonstrated a relation between scale ratings and subjective workload.
- **Cornea.** The transparent structure forming the front part of the fibrous coat of the eyeball and covering the iris and pupil. (CRef. 1.201)
- **Corollary discharge.** That component of an internally generated command (outflow) signal (such as a signal to move the eyes) that is theoretically used for comparison with the inflowing sensory signal in determining perception.

Course frequency. See input frequency,

- **Crest factor.** The ratio of the frequency-weighted peak of vibration acceleration to the frequency-weighted root mean square acceleration; indicates the importance of the peak values in a motion.
- **Critical band.** That frequency bandwidth at which the subjective response to a sound changes abruptly; as measured by loudness, it is the frequency band within which the loudness of a sound of constant total sound pressure remains unaffected by the bandwidth of the sound; as measured by masking, it is the frequency band within which varying the bandwidth of narrow-band masking noise of constant power density does not affect the threshold for a pure tone located at the center frequency of the noise band,
- **Critical flicker frequency.** The modulation frequency of an intermittently illuminated target at which the target ceases to appear flickering and appears steady.
- **Cross-modality matching.** A procedure in which the subject adjusts the magnitude of a stimulus in one sensory modality to match the apparent magnitude of a stimulus in a different modality. For example, the loudness of a tone might be adjusted until it seems equal in magnitude to the brightness of a light.
- Cutaneous. Pertaining to the skin or receptors in the skin, or to sensation mediated by receptors in the skin.

- Cyclofusional eye movements. Disjunctive rotational eye movements around a horizontal axis through the pupil; such movements are generally made to bring differentially rotated left and right images into alignment on the two retinas.
- d'. In signal detection analysis, a statistical measure of the subject's sensitivity (or signal strength) that estimates the psychological distance between the mean of the noise distribution and the mean of the signal-plus-noise distribution. In practice, d' can be calculated from the hit and false alarm rates. (CRef. 7,420)
- **Dark adaptation.** Adjustment of the eye to low levels of illumination which results in increased sensitivity to light.
- Dark focus. The distance to which the eye is focused in the dark.
- **dB.** Decibel, a unit for expressing the ratio of two powers used mainly in acoustics and telecommunication. (See **decibel.**)
- **dB(A).** The relative sound pressure level of a sound in decibels measured using the A weighting network of a sound level meter. (CRef. 2, 104)
- Decibel (dB). (1) In audition, the standard unit used to express the ratio of the power levels or pressure levels of two acoustic signals. For power, one decibel = 10 log P_1/P_2 (where P_1 and P_2 are the powers of the first and second signals, respectively). For pressure, one decibel = 20 log p_1/p_2 (where p_1 and p_2 are the sound pressure levels of the two signals). In most applications, the power or pressure of a signal is expressed relative to a reference value of $P_2 = 10^{-12}$ W/m² for power and $p_2 = 20 \mu Pa$ (or 0.0002 dynes/cm²) for pressure. (2) In vision, the decibel is sometimes used to express the ratio between two stimulus magnitudes, such as the threshold luminance contrast for a given target under two different experimental conditions. One decibel is taken to be 10 $\log I_1/I_2$ (where I_1 and I_2 are the magnitudes of the two stimuli). (3) In cutaneous studies, the decibel is sometimes used to denote the ratio between two stimulus intensities and is taken to be 20 log I_1/I_2 (where I_1 and I_2 are the intensities of the two stimuli in the dimensions of force, amplitude of displacement, or pressure).
- **Dependent variable.** The response to a stimulus presentation measured by the investigator to assess the effect of an experimental treatment or independent variable in an experiment; for example, the investigator might measure the auditory threshold (dependent variable) for several tones that differ in sound frequency (independent variable). (*Compare* independent variable.)
- **Describing function.** An engineering-mathematical description of a nonlinear system element as an equivalent element in which the relationships between some, but not necessarily all, pertinent measures of the input and output signals have "linear-like" features despite the presence of nonlinearities. This approach leads to a quasi-linear characterization of nonlinear elements that can be approximated by an equivalent linear element (the describing function) plus an additional quantity called the remnant.

Detection threshold. See absolute threshold; threshold.

- **Dichoptic.** Referring to viewing conditions in which the visual displays to the right and left eyes are not identical but differ with respect to some property (such as luminance or placement of contours).
- **Dichotic.** Pertaining to listening conditions in which the sound stimulus to the left and right ears is not identical but differs with respect to some property (such as frequency or phase).

- **Difference threshold.** The least amount by which two stimuli must differ along some dimension (such as sound pressure level or luminance) to be judged as nonidentical. Usually taken as the difference value associated with some specified probability of detecting a difference (typically 0.50 or 0.75).
- **Diopter.** (1) A measurement unit expressing the refractive power of a lens and equal to the reciprocal of the focal length in meters. (2) A measurement unit expressing the vergence of a bundle of light rays equal to the reciprocal of the distance to the point of intersection of the rays in meters (taking a positive value for diverging rays and a negative value for the converging rays); the unit is often used to express the distance to an object being viewed, since it indicates the amount of eye accommodation necessary to bring the object into proper focus on the rettna. (3) A measurement unit expressing the strength of a prism and equal to 100 times the tangent of the angle through which light rays are bent (generally called prism diopter).
- **Diotic.** Pertaining to listening conditions in which the sound stimulus to both ears is identical.
- **Diphthong.** A gliding, monosyllabic vowel sound that undergoes a shift in vowel quality from start to finish, such as the vowel combination at the end of the word "boy".
- **Diplacusis binauralis.** A condition in which a tone of given frequency is perceived as having a different pitch in the left and right ears; most normal listeners show at least some degree of diplacusis.
- Diplopia. See double vision.

in the second

- Distal. Away from the point of attachment or origin: e.g., the finger is distal to the wrist, (Compare proximal.)
- **Disturbance input.** An undesired input signal that affects the value of the controlled output. In manual control, a signal arising from sources other than the operator's input or the command input track to be followed that affects the controlled output (e.g., turbulence or wind shear acting on an aircraft).
- **Divergence.** An outward rotation of the eyes to focus on a point further from the observer.
- **Divergent disparity.** Lateral retinal image disparity associated with a point in the visual field that is further than the fixation point; also known as uncrossed disparity. By convention, divergent disparity is given a positive value when expressed in terms of visual angle.
- Divergent lateral retinal disparity. See divergent disparity.
- **Dominant wavelength.** The spectral wavelength that will match a given sample of color when mixed with a suitable proportion of white and adjusted appropriately in intensity.
- **Dorsal.** Pertaining to the back or denoting a position toward the back surface; also, on the limbs, the side opposite the palm or sole.
- **Double vision.** A condition in which a single object appears as double because the images of the object in the left and right eyes do not fall on corresponding portions of the retinas; also called **diplopia**.
- **Dove prism.** A prism such as that invented by J. W. Dove with two slanted faces and a mirrored base. A ray entering parallel to the base is refracted, then internally reflected, and then refracted again, emerging parallel to its incident direction. When the prism is rotated about its longitudinal axis, the image formed rotates through twice the angle of the prism rotation. (CRef. 5,1102)
- **Dwell time.** The length of time the eye is fixated on a given point.

- Dynamometer. An instrument for measuring the force exerted by muscular contraction.
- Dyne. The force that will accelerate 1 gram by 1 cm/sec².
- Effective pilot time delay, Time delay due to processing of sensory information by the pilot.
- Efferent. Conveying neural impulses away from the central nervous system, as a motor neuron serving a muscle or gland; motor, rather than sensory.
- Electrocutaneous. Pertaining to electrical stimulation of the skin.
- Electroencephalogram. A graphic recording of changing electrical potentials due to the activity of the cerebral cortex, measured from electrodes located on the scalp.
- Electromyography. The recording and study of the electrical properties of the skeletal muscles.
- Electro-oculography. The recording and study of the changes in electrical potential across the front and back of the cycball that occur during eye movements; generally measured using two electrodes placed on the skin at either side of the eye. The electrical potential is a function of eye position, and changes in the potential are caused by changes in the alignment of the resting potential of the eye with references to the electrodes.
- **Emmetropia.** Optically normal vision; i.e., the refractive condition of the normal eye in which an object at infinity is brought accurately to a focus on the retina when accommodation is relaxed. (*Compare farsightedness*; nearsightedness.)
- Entrance pupil. The image of the aperture stop formed by the portion of an optical system on the object side of the stop. The dark aperture seen when looking into a person's eye is the entrance pupil of the eye, which is larger and closer to the cornea than the real pupil.
- Equalization. In control system design, the introduction of compensatory lead (prediction) and/or lag (smoothing) elements to achieve desired system response and stability.
- Ergograph. An instrument for recording the amount of work done by muscular exertion.
- Esophoria. A tendency for one or both eyes to turn inward in the absence of adequate fusion contours. (CRef. 1.809)
- Exophoria. A tendency for one or both eyes to turn outward in the absence of adequate fusion contours. (CRef. 1.809)
- **Extended source.** A light source that, unlike a point source, subtends a non-zero angle at the observer's eye. In practice, considered to be any source whose size is larger than one-tenth the distance from the observer to the source.
- **Extorsion.** Cyclorotational eye movements away from the midline; from the observer's viewpoint, the right eye rotates clockwise and the left eye counterclockwise. Extorsion usually occurs in response to orientation disparity between the right and left eyes' views.
- F. Fahrenheit.
- **Factorial design.** An experimental design in which every level or state of each independent variable is presented in combination with every level or state of every other independent variable.
- False alarm. In a detection task, a response of "signal present" when no signal occurred.
- **Farsightedness.** An error of refraction in which parallel rays of light from an object at infinity are brought to a focus behind the retina when accommodation is relaxed. In some individuals with this condition, accommodative power may be sufficient to achieve good focus of objects at all distances; others may require corrective lenses to achieve proper focus of very near objects. Also known as hyperopia or hypermetropia. (CRef, 1.204)

- Fatigue-decreased proficiency boundary. One of a series of boundaries defined in International Standard 2631 (1978). Exceeding this boundary for one minute is said to carry a significant risk of impaired working efficiency in many kinds of tasks, particularly those in which timedependent effects are known to worsen performance as, for example, in vehicle driving.
- fc. Footcandle, a unit for measuring illuminance; 1 fc == 10.76 lx. (See footcandle.)
- Feedback. In a closed-loop system, the return of a part of the output of the system or mechanism to the input, so that dynamic response is made to the difference between input and output (i.e., the discrepancy between intended and actual operation) rather than to the input itself.

Feedback loop. See feedback.

- **First-order control.** A system in which the response is proportional to the first time integral of the control input; also known as velocity control.
- First-order dynamics. See first-order control.

First-order system. See first-order control.

- Fixation disparity. Convergence of the eyes to a plane in front of or behind the intended plane of fixation.
- Fixation distance. The distance to which the eyes are converged.
- Fixation point. The point in space toward which one or both cyes are aimed. In normal vision, the image of the fixation point falls on the fovea.
- fL. Foot lambert, a unit for measuring luminance; 1 fL = 3,426 cd/m² = 1.076 mL, (See foot lambert.)
- Foot candle (fc). The illuminance of a surface 1 foot from a point source of light of one international candle and equal to 1 lumen/ft²; 1 foot candle = 10.764 lux.
- Foot lambert (fL). A unit of luminous intensity equal to the luminance of a surface that emits or reflects 1 lumen/ h^2 ; 1 fL = 3.426 cd/m² = 1.076 mL.
- Formant. One of several bands of frequencies apparent in the spectrum of a vowel sound that are associated with resonance of the vocal tract and determine the phonetic quality of the vowel.
- Fourier analysis. The representation of a complex periodic waveform as the superposition of a series of single sinusoidal components according to Fourier's theory.
- Fovea. A pit in the center of the retina (approximately 1-2 deg of visual angle in diameter) where the density of cones is highest and visual acuity is greatest.
- Frame. (1) In CRT displays, one complete scan of the image area by the electron beam. (2) In motion-picture film, a single image of the connected multiple images.
- **F-ratio.** A ratio between the variances (average squared deviations from the means) of two samples calculated to determine if two different distributions have been sampled.
- Free field. A sound field in free space produced by a source that is far enough away from all objects so that they cause no reflections or other disturbances to it.
- Frequency domain specifications. For dynamic systems, expression of important system properties (i.e., speed of response, relative stability, and system accuracy or allowable error) as functions of frequency.
- Fricative. A consonant produced by frictional passage of air moving through a narrowing at some point in the vocal tract; it may be either voiced (as in [v] and [z]) or voiceless (as in [f] and [s]).
- Frontal plane. The plane passing vertically through the body from side to side, perpendicular to the medial plane and dividing the body into front and back, or any plane parallel to this plane.

- Functional stretch reflex. A reflexive contraction of the leg muscles in response to passive longitudinal stretching that aids in maintaining postural stability.
- Fondamental frequency. For a complex periodic waveform, the repetition rate of the waveform; i.e., the harmonic component that has the lowest frequency (and usually the greatest amplitude). Also called first harmonic.
- Gain. The ratio of output to input in a system; typically employed to specify, for example, the relation between control movement and display movement or system 'sponse. In the human describing function, it may also describe the relation between perceived error and controlled response.
- Ganzfeld (uniform field). A uniformly lit, homogeneous, structureless visual field; no surface is seen, just a fog that appears to fill the space. (CRef. 1.239)
- Gaussian distribution. A probability density function that approximates the frequency distribution of many random variables in biological or other data (such as the proportion of outcomes taking a particular value in a large number of independent repetitions of an experiment where the probabilities remain constant from trial to trial). The distribution is symmetrical, with the greatest probability densities for values near the mean and decreasing densities at both larger and smaller values, and has the form

$$f(x) = \frac{1}{\sigma\sqrt{2\pi}}e^{-i\gamma}\left(\frac{x-\mu}{\sigma}\right)^2$$

where f(x) is the probability density for the value x in the distribution, μ is the mean value, and σ is the standard deviation. Also called normal distribution or normal probability distribution.

- Gaussian noise. Noise that is the result of random processes and whose spectral level (power density) is uniform over the frequency band where it occurs; also called white noise.
- **Glide.** A speech sound generally classified as between a vowel and a consonant, which is produced by movement or gliding to or from an articulatory position to an adjacent sound (generally a vowel); in English, the glides include /w/ and /y/ and, in some classification systems, /l/ and /r/.
- gm. Gram, a unit of mass; $1 \text{ gm} = 10^{-3} \text{ kg} = 0.0352 \text{ oz}.$
- **Go/no-go reaction.** A reaction time task in which the subject must respond ("go") when a given stimulus is presented but must not respond ("no go") on trials on which any other (or no) stimulus occurs.
- **Half-field.** The view of one eye only; most commonly used to refer to one of the two parts of a stereogram.
- **Haploscope.** A stereoscope in which the arms holding the displays for the left and right eyes can be rotated to produce a wide range of symmetric and asymmetric convergence angles.
- **Haptic.** Pertaining to or arising from tactual perception based on both cutaneous and kinesthetic information.
- Haversine pulse. A single cycle of a sine wave, the zero axis of which is shifted to the minimum value to yield the appearance of a unidirectional displacement.
- **Head-down display.** A display located on the control panel of a cockpit or some other location that requires downward movement of the head to locate information. In contrast, a head-up display puts the most important display information where it can be seen with the head up, as on the windshield or helmet visor.

- llead-up display. A display in which information is viewed superimposed on the outside world (as by displaying on a windscreen or visor) so that the information can be read with the head erect and with the outside world always in the field of view.
- Hearing threshold level. The amount (in decibels) by which the level of a sound exceeds the average threshold of audibility of normal listeners as established in national and international standards.
- Hertz (Hz). A unit of frequency equal to 1 cycle/sec.
- Heterochromatic brightness matching. A procedure in which a fixed-radiance reference light of known luminance is presented adjacent to a comparison field with a different wavelength composition. The observer adjusts the radiance of the comparison field until both appear of equivalent brightness. The procedure is used to measure relative sensitivity to light of different wavelengths. (CRef. 1.109)
- Heterochromatic flicker photometry. A procedure in which a reference light of fixed luminance is alternated in time with a coextensive comparison light with a different wavelength composition. The observer adjusts the radiance of the comparison light to eliminate or minimize the sensation of flicker. The procedure is used to measure relative sensitivity to light of different wavelengths. (CRef. 1.109)
- Heteromodal. Pertaining to or affecting more than one sensory modality.
- Homatropine. An alkaloid (oxytoluyl-tropeine) applied topically to the eye to dilate the pupil and paralyze eye accommodation.
- Homograph. A word identical in spelling with another, but different in origin, pronunciation, or meaning.
- Horizontal axis of Helmholtz. In representing eye position, the horizontal axis connecting the centers of rotation of the two eyes; eye elevation is specified in terms of rotation about this axis.
- Horizontal disparity. See lateral retinal image disparity.
- Huddleston font. A display font developed by H. F. Huddleston; based on the ASCII font, with certain arms of letters widened to make the letters more distinguishable.
- Hz. Hertz, a unit of frequency equal to 1 cycle/sec.

Ideal radiator, See blackbody radiator.

Illuminance. The luminous flux incident per unit area of a surface at any given point on the surface. The most commonly used units of measurement are lux (lumens per m²) and foot candles (fc, or lumens/ft²). (CRef. 1.104)

Increment threshold. See difference threshold. Independent variable. The aspect of a stimulus or experimental environment that is varied systematically by the investigator to determine its effect on some other

- variable (i.e., the subject's response). For example, the investigator might systematically alter the frequency of a tone (independent variable) to assess the effect of these changes on the observer's auditory threshold (dependent variable), (Compare dependent variable.)
- Induced effect. In stereoscopic vision, apparent tilting of the visual field about the vertical axis caused by vertical magnification differences between the left and right eyes' views. The magnitude and direction of perceived tilt depend on which eye's image has greater magnification, as well as on the amount of magnification difference between right and left eyes, viewing distance, and interpupillary separation. (CRef. 5.909)
- Inducing field. The portion of the visual field acting on and modifying the perception of another portion of the visual field (the induced field or test field).

- Induction. Alteration of perception by indirect stimulation. Lightness or brightness induction is the alteration of the perceived lightness or brightness of a given area due to the presence of a nearby area of different lightness or brightness. Chromatic or color induction is the alteration of the perceived hue of a colored area due to the presence of a nearby area with differing chromaticity.
- Inferior oblique muscle. One of the six voluntary muscles that move the eyeball. (CRef. 1.901)
- Infradian. Pertaining to a rhythm with a period considerably longer than 24 hours.
- Innervation. The distribution or supply of nerves to a body part.
- Input frequency. The frequency of the changes a system is supposed to follow; the frequency of the forcing function or desired path when only one frequency (a pure sine wave) is present,
- Inside-out display. A display (as of aircraft attitude) that uses the vehicle as a frame of reference, so that the display reflects the way the environment appears to the operator inside the vehicle looking out. For example, when the aircraft banks, the horizon in the attitude display tilts. (Compare outside-in display.) (CRef. 9.529)
- Integrated error. Tracking error that is summed over the tracking task.
- Interaural phase. The relative phase of a tone in the left and right cars, generally taken to imply a time in the mechanical activity of the middle car,
- Intermanual transfer. Transfer of the change in performance due to practice or exposure from one hand or limb to the other.
- Interocular transfer. Transfer of the change in performance due to practice or exposure from one eye to the other.
- Interphalangeal. Situated between two contiguous joints of the fingers or toes.
- Interpupillary distance. The distance between the centers of the pupils of the eyes when the eyes are parallel (converged to optical infinity); also known as interocular distance. (CRef. 1.208)
- Interstimulus-onset interval. The time between the onset of one stimulus and the onset of a second stimulus. Also called stimulus-onset interval.
- Intervocalic. Occurring between vowels, Labial. Articulated using one or both lips (as in [b], [w]); sounds articulated using both lips are frequently termed bilabial.
- Intorsion. Cyclorotational eye movements toward the midline; from the point of view of the observer, the right eye rotates counterclockwise and the left, clockwise. It usually occurs in response to orientation disparity between the right and left eyes' views.
- Intra-modal matching. A procedure in which the subject matches the magnitude of a stimulus along some dimension with the magnitude of another stimulus in the same sensory modality that is presented as a standard. (Compare cross-modal matching.)
- Inverse power function. An exponential function with a
- negative exponent, e.g., x^2 or $1/x^2$. **Inverse square law.** (1) A law stating that the illuminance or irradiance from a point source varies as the inverse square of the distance from the source to the observer. (2) A law stating that the intensity (power) of a sound source is inversely proportional to the square of the distance of the listener from the sound source. (Because intensity is proportional to the square of the sound pressure level, sound pressure is inversely proportional to the distance of the sound source.)

- Iris. The circular, pigmented membrane that surrounds the pupil of the eye, located between the comea and the crystalline lens. (CRef. 1.201)
- Isometric. Referring to contraction of a muscle against resistance in which there is little shortening of the muscle but muscle tone increases.
- Just-noticeable difference. The least amount by which two stimuli must differ along a given dimension to be perceived as nonidentical,

K. Kelvin.

kHz. Kilohertz, a unit of frequency equal to 1000 (103) Hz.

- Kinesthesia. The sense of movement and position of the limbs or other body parts, arising from stimulation of receptors in joints, muscles, and tendons,
- km. Kilometer, a unit for measuring length; 1 km = 1000 m.
- Labiodental. Articulated with the lower lip touching the upper central incisors (as in [f], [v]).
- Lag time constant. For first-order (exponential) lag, the time required for the output to reach 63% of its final value in response to a step input. It generally describes the "responsiveness" of the system, with sluggish systems having long time constants.
- Landolt C. An incomplete ring, similar to the letter C in appearance, used as a test object for visual acuity. The thickness of the ring and the break in its continuity are each one-fifth of its overall diameter. The ring is rotated so that the gap appears in different positions and the observer is required to identify the location of the gap, Also called a Landolt ring or Landolt C-ring. (CRef. 1.602)

Landolt ring. See Landolt C.

Laplace domain. See Laplace transform.

Laplace operator. See Laplace transform,

- Laplace transform. A transformation technique relating time functions to frequency-dependent functions of a complex variable.
- Latency. The time between the onset of a stimulus and the beginning of the individual's response to the stimulus; also called reaction time or response time,

Lateral disparity. See lateral retinal image disparity,

- Lateral inhibition. Inhibitory interactions between neural units serving spatially separated regions; evidenced as a reduction in the sensation or response to stimulation of one area due to stimulation of a nearby area, usually on the skin or on the retina.
- Lateral rectus muscle. One of the six voluntary muscles that move the eyeball. (CRef. 1.901)
- Lateral retinal image disparity. The difference in the relative horizontal position of the visual images of an object on the left and right retinas due to the lateral separation of the eyes. (CRef. 5,905)
- Lateralization. Localization of a sound presented (usually dichotically) via earphones in terms of its apparent spatial position along an imaginary line extending from the right to the left ear.
- Lead time constant. The time constant of a lead element placed in a dynamic control loop to increase highfrequency stability. It determines the frequency above which the system responds with lower order.
- Least-squares method. A mathematical method of fitting a curve to a set of quantitative data points in which the sum of the squares of the distances from the points to the curve is minimized.

- Lens. A transparent, biconvex, lens-shaped body located immediately behind the iris of the eye; through the action of the ciliary muscle, the shape of the semi-clastic lens can be changed to alter its refractive power and bring the images of objects at different distances to a sharp focus on the retina. (CRefs. 1.201, 1.222)
- Lexical decision task. A task in which the subject must judge whether a given letter string is a word.
- Light adaptation. The adjustment of the visual system to an increase in illumination in which sensitivity to light is reduced (threshold for light is increased) as illumination is increased.
- **Lightness.** The attribute of visual perception according to which a visual stimulus appears to emit more or less light in proportion to a stimulus perceived as "white." Lightness can range from very light (white) to very dark (black). The physical correlate of lightness is reflectance.
- Lightness induction. See induction.
- Liminal contrast threshold. The contrast associated with the minimum perceptible difference in luminance between two areas, often measured in terms of the luminance difference detectable on some specified proportion of trials (generally 0.50).
- **Linear regression.** A statistical technique for predicting the value of one variable from the value of another variable when the two variables bear a linear relation to one another.
- **Line-spread function.** A mathematical description of the relative intensity of light in the optical image of an infinitesimally narrow bright line as a function of distance from the center of the image in a direction perpendicular to the line's length, (CRef. 1.215)
- Linguadental. Articulated with the tip of the tongue placed on the upper front teeth (as in the [th] sound of thin).
- Loudness level. The loudness level of a sound (in phons) is the sound pressure (in decibels re 20 μ Pa) of a 1000-Hz tone judged equal in loudness to the sound being measured.
- Lumen (Im). A unit of luminous flux equal to the light emitted within a solid angle of unit size by a point source of light with a luminous intensity of 1 candela; i.e., I candela per steradian.
- Luminance. Luminous flux reflected or transmitted by a surface per unit solid angle per unit of projected area in a given direction. The most commonly used units of measurement are candelas per meter² (cd/m²), footlamberts (fL), and millilamberts (mL). (CRef. 1.104)
- Luminosity. The luminous efficiency (brightness-producing capacity) of radiant energy.
- **Luminous efficiency.** The ratio of the total luminous flux radiated by a source (i.e., radiant flux weighted by the standard spectral luminous efficiency function of the eye) to the radiant flux from the source; usually expressed in terms of lumens/watt. (CRefs. 1.104, 1.110)
- Luminous efficiency function. The function describing the relative sensitivity of the eye to light of different wavelengths. (CRef. 1.110)
- Luminous flux. The radiant flux from a source weighted by the luminous efficiency function of the eye (i.e., the response of the eye to each wavelength present); usually expressed in terms of lumens. (CRefs. 1,104, 1,110)
- Luminous intensity. The light-giving power of a source, measured as the luminous flux per unit solid angle in a given direction and usually expressed in terms of candelas (cd, or lumens/steradian). (CRef. 1.104)
- Lux (lx). A unit of illuminance equal to the illumination on a surface 1 meter from a point source of light with a

luminous intensity of 1 candela, or 1 lumen per square meter (1 candela per steradian per square meter); 1 lux = 0.0929 foot candle.

Ix. Lux.

- m. Meter, a unit for measuring length; 1 m = 100 cm = 1000 mm.
- **mA.** Milliampere, a unit for measuring electric current; 1 mA = 10^{-3} A.
- Macula lutea. The central region of the retina, approximately 6-10 deg of visual angle (2-3 mm) in diameter. Marked by yellow pigmentation, it is the region of greatest visual acuity; the fovea is at its center.

Macular. Of or pertaining to the macula lutea. Mann-Whitney U test. A powerful, non-parametric

statistical test used with rank-order data to determine the significance of the difference between two experimental groups.

Mask, See masking.

- **Masking.** A decrease in the detectability of one stimulus due to the presence of a second stimulus (the mask) which occurs simultaneously with or close in time to the first stimulus,
- **Massed practice.** Extended practice without interspersed rest or recuperation periods.
- **Maxwellian view.** A uniformly luminous field obtained when a light source is focused on the pupil of the eye. Very high luminances are achievable and the amount of light entering the eye is not affected by pupil size.
- **Mean.** The average value of a set of numbers or data points; the sum of the values divided by the number of values.
- Mechanoreceptor, A neural structure that responds to mechanical stimuli such as a change in pressure, shape, or tension; the mechanical stimulation may be internal (such as the mechanical events associated with limb movement) or external.
- Medial plane. The vertical plane passing through the middle of the body from front to back and dividing the body into left and right. Sometimes called sagittal plane.
- Medial rectus muscle. One of the six voluntary muscles that move the eyeball. (CRef. 1.901)
- **Median.** The middle value in a series of values arranged in order of magnitude. For an even number of values, the median is the arithmetic mean of the two middle values.
- Mel. A subjective unit of pitch such that a pure tone of 1000 Hz has a pitch of 1000 mels.
- **Mesopic.** Pertaining to a luminance range intermediate between photopic and scotopic levels at which both the rods and cones function.
- Metameric pair. Two lights or targets of different spectral composition that nevertheless appear identical in color.
- Method of adjustment. A psychophysical method for determining a threshold in which the subject (or the experimenter) adjusts the value of the stimulus until it just meets some preset criterion (e.g., just appears visible or just appears flickering) or until it is apparently equal to a standard stimulus.
- Method of constant stimuli. A psychophysical method of determining a threshold in which the subject is presented with several fixed, discrete values of the stimulus and makes a judgment about the presence or absence of the stimulus or indicates its relation to a standard stimulus (e.g., more or less intense).

1

Method of limits. A psychophysical method of determining a threshold in which the experimenter varies a stimulus in an ascending or descending series of small steps and the observer reports whether the stimulus is detectable or not or indicates its relation to a standard stimulus.

- **Michelson contrast.** A mathematical expression for specifying contrast of periodic patterns; defined as $(L_{max} - L_{min})/(L_{max} L_{min})$, where L_{max} and L_{min} are the maximum and minimum luminances in the pattern. Michelson contrast ranges between 0 and 1. (CRef. 1.601)
- μ m. Micrometer, a unit for measuring length; 1 μ m = 10⁻⁶ m.
- **µPa.** Micropascal, a unit for measuring pressure or stress; $1 \mu Pa = 10^{-6} Pa.$
- **Microsaccade.** Very small movements or tremors of the eye (2-28 min arc of visual angle) occurring at a variable rate and most typically seen when observers attempt to fixate very accurately.
- Millilambert (mL). A unit of luminance equal to 0.001 times the luminance of a surface of 1 lumen/cm²; 1 mL = $3.183 \text{ cd/m}^2 = 0.929 \text{ fL}$.
- Minimum angle of resolution. The minimum distance (measured in minutes of arc of visual angle) by which two targets (such as lines or points) must be separated to be distinguished as two targets rather than one. (CRef. 1.602)
- **Minimum visibility.** The smallest perceivable target size, typically measured as the width of the narrowest dark line that can be detected at a given distance and luminance level. (CRef. 1.602)
- Mirror stereoscope. A device using a system of mirrors to present separate images of an object or scene to the left and right eyes; for appropriately constructed stereograms, the result is a single, fused image appearing to have depth or three-dimensionality. Sometimes called a Wheatstone stereoscope.
- **mL.** Millilambert, a unit for measuring luminance; 1 mL = 0.929 fL = 3,183 cd/m². (See millilambert.)
- **mm.** Millimeter, a unit for measuring length; 1 mm = 10^{-1} cm.
- **Modulation transfer function.** The function (usually graphic) describing the ratio of the modulation of the input to the modulation of the output over a range of frequencies; for an image-forming system, the ratio of the modulation in the image to that in the object. Also called sine-wave response function and contrast transfer function.
- **Modulus.** The numerical value assigned to a standard stimulus (e.g., 1.00); other stimuli are judged by the subject in comparison to this modulus and assigned a value in relation to it.
- Monaural. Pertaling to, affecting, or impinging upon only one ear.
- **Monocular.** Pertaining to, affecting, or impinging upon only one eye.
- Monte Carlo method, A technique for obtaining a probabilistic approximation to the solution of problems in mathematics, science, and operations research by the use of random sampling.
- Motion parallax. Changes in the projective relations among objects in the visual field due to the relative motion of the observer. (CRef. 5.902)
- Motor. Pertaining to structures or functions connected with the activation of muscles or glands.
- **msec.** Millisecond, one-thousandth of a second (10^{-3} sec) . **Multidimensional scaling.** A family of statistical tech-
- niques designed to uncover the underlying structure in data that consist of measures of relatedness among a set of objects (e.g., stimuli). Multidimensional scaling uses a matrix of proximities among the objects as input and produces an N-dimensional configuration or map of the

objects as output. The configuration is so derived that the distances between the objects in the configuration match the original proximities as closely as possible. The locations of particular clusters of objects are said to reflect whatever dimensions might underlie the proximity measures.

- Munsell color system. A method of ordering and specifying object color in terms of huc, lightness, and saturation. The system is embodied in a set of color samples arranged to represent perceptually equal steps in Munsell hue, Munsell value, and Munsell chroma. (CRef. 1.724)
- Munsell value. The dimension of the Munsell color system corresponding to lightness; it ranges from 1 (black) to 10 (white) and is approximately equal to the square root of the reflectance expressed in percent. (CRef. 1.724)
- **mW.** Milliwatt, a unit for measuring power; 1 mW = 10⁻³ W.

Myopia. See nearsightedness.

- Myotatic stretch reflex. A reflexive contraction of a muscle in response to passive longitudinal stretching.
- N. Newton, a unit for measuring force; it is the force required to accelerate 1 kg by 1 m/sec².
- n, N. Number, as in number of subjects or number of observations.
- Nearsightedness. An error of refraction in which parallel rays of light from an object at infinity are brought to a focus in front of the retina when accommodation is relaxed. An individual with this condition will see close objects clearly, but distant objects will not be in sharp focus unless corrective lenses are worn. Also known as myopia. (CRef. 1.204)
- **Negative aftereffect.** The occurrence of a perceptual effect in response to a stimulus that is opposite to the original effect elicited by a stimulus that preceded it. For example, after a heavy weight is lifted, a second weight appears lighter than if the first had not been lifted.
- Negative feedback loop. A feedback loop in which a signal from a part of the system following the control is fed back to the system input with a polarity opposite to that of the control output, thus tending to decrease output and helping to stabilize the system by avoiding progressively increasing error. Also called negative feedback servoloop.

Neutral density. See neutral density filter.

- Neutral density filter. A light filter that decreases the intensity of the light without altering the relative spectral distribution of the energy; also known as a gray filter.
- Newton (N). A unit of force equal to the force required to accelerate 1 kg by 1 m/s²; 1 N = 10^5 dynes.
- **nm.** Nanometer, a unit for measuring length; 1 nm = 10^{-9} m.
- **Nodal points.** The points in a lens system, such as the eye, toward which and from which are directed corresponding incident and transmitted rays that make equal angles with the optical axis.
- Noise spectral level. The average noise power in a 1-Hz band of noise (in decibels re 10⁻¹² W/m²); also called noise-power density.
- Nonius markers. A pair of lines or other contours presented, one to each eye, which are in vernier alignment in the combined (binocular) view when left and right stereoscopic half-fields are in proper registration on the retinas. Nonius markers are used in stereoscopic displays to facilitate proper fixation as well as to assess convergence (fixation distance), vertical eye rotation, and image size differences between the eyes.

Normal distribution. See Gaussian distribution.

- **Nystagmus.** Involuntary rhythmic movements of the eyes, which generally take the form of a slow drift alternating with a quick movement in the opposite direction.
- Octave. A band of frequencies whose upper and lower limits have a 2:1 ratio.
- **Open loop.** A system in which there is no feedback of information about an output to an earlier stage of the system, (CRef. 9.506)
- **Optacon.** From OPtical-to-TActile CONverter; a reading aid for the blind that converts printed or optical patterns (such as letters) into a corresponding tactile pattern presented to the skin of the index finger pad by means of an array of 144 small vibrators covering an area of approximatley 2.7×1.2 cm.
- **Optic node.** The optical center of the compound lens system of the eye (center of curvature of the cornea in the simple lens equivalent).
- **Optokinetic nystagmus.** Nystagmus induced by viewing a moving object.
- **Optometer.** An instrument for measuring the refractive power and range of vision.
- Order. See system order.
- **Orientation disparity.** Rotation of the image in one eye with respect to the image in the other eye. This causes corresponding image points to fall on noncorresponding (disparate) retinal locations for all points in the binocular field except a point at the center, provided optical axes are parallel. (CRef. 5.908)
- Orthogonal. Completely independent or separable.
- **Otolith organs.** Two small sack-shaped organs (the utricle and the saccule) that are embedded in the temporal bones on each side of the head near the inner ear and are sensitive to gravity and linear acceleration of the head.
- **Outside-in display.** A display (as of aircraft attitude) that uses the outside world as the frame of reference, so that the display reflects the way the aircraft would appear to someone facing the windscreen from the outside. For example, when the aircraft banks, the aircraft in the attitude display tilts while the horizon of the display remains horizontal. (*Compare inside-out display*.) (CRef. 9.529)
- **Overtone.** A constituent of a complex tone whose frequency is an integral multiple of the fundamental frequency; also called harmonic or upper partial.
- **p.** In statistical analysis, the probability that the observed difference between experimental groups is due to sampling effects (i.e., occurred by chance) rather than to the experimental manipulation. In most experimental psychology research, the significance level is set at p = 0.05 or p = 0.01. If the value of the analytical statistic calculated for the data (such as Student's t or Mann-Whitney U) is greater than the value associated with p = 0.05 (or p = 0.01), then the observed difference between experimental groups is assumed to be real (i.e., the data samples are assumed to be drawn from different populations rather than from the same population).
- **Pa.** Pascal, a unit of pressure or stress equal to a force of 1 N/m^2 .
- **Palatal.** Articulated with the tongue on or near the hard palate (as in [r], [ž]).
- **Panum's fusional area.** A small area surrounding the fixation point (or any point on the horopter [CRef. 5.910]) in which objects are seen as single, even though corresponding image points may not fall on precisely corresponding locations of the two retinas. (CRef. 5.911)
- **Parafovea.** A region of the retina covering approximately 4 deg of visual angle (0.5 mm), immediately surrounding the fovea.

- **Pascal (Pa).** A unit of pressure or stress equal to a force of 1 newton/m².
- **Passive movement.** Movement of a subject's limb or body by a device or by the experimenter while the subject keeps the moved part as relaxed as possible.
- Perceptual adaptation. See adaptation (2).
- **Performance operating characteristic.** A curve showing how performance on one task varies as a function of performance on a second task when the two are carried out concurrently and the relative emphasis on one task or the other is varied; that is, a performance trade-off function describing the improvement in the performance on one task due to any added resources released by lowering the level of performance on another task with which it is time-shared. (CRef. 7.205)
- Peripheral nervous system. The nervous system excluding the brain and spinal cord.
- Peripheral vision. Vision in the peripheral (non-foveal) region of the visual field.
- **Phase droop.** The increased phase lag at very low frequencies that is sometimes observed in the human operator manual control response.
- **Phon.** A unit of loudness equal to the number of decibels (re 20 μ Pa) of a 1000-Hz tone that is equal in loudness to the sound being measured. Loudness in phons is termed the loudness level of a sound.
- **Phone.** The smallest discriminable unit of sound in speech. (CRef. 8.206)
- **Phoneme.** The smallest meaningful unit of speech; i.e., the shortest segment of speech that, if altered, alters the meaning of a word. (CRef. 8,206)
- **Photometric unit.** A unit for measuring radiant energy in terms of its effect on vision, as contrasted with radiometric units, which measure energy and power without regard to biological effect.
- **Photometry.** The measurement of light in terms of its effects on vision.
- **Photopic.** Pertaining to relatively high (daytime) levels of illumination at which the eye is light-adapted and vision is mediated by the cone receptors, (CRef. 1.103)
- **Photoreceptor.** A receptor such as a rod or cone cell of the eye that is sensitive to light.
- **Plane of fixation.** The plane parallel to the front of the observer's body that contains the point of convergence (or fixation) of the eyes.
- **Point source.** A light source (such as a star) that subtends an extremely small angle at the observer's eye. In practice, considered to be any source whose diameter is less than one-tenth the distance of the observer from the source.
- **Position control.** A control system in which the output position is directly proportional to the input position. (*See also* zero-order control.)
- **Postrotary nystagmus.** Nystagmus caused by decelerative stimulation of the vestibular system after the cessation of head rotation; the eye movements are opposite in direction to the nystagmus induced by the head rotation itself.
- **Power spectral density.** The average power of a timevarying quantity within a band 1-Hz wide, as a function of frequency.
- **Power spectrum.** A plot of the distribution of intensity as a function of frequency (with frequency usually given in logarithms). Also called power density spectrum and frequency 'spectrum.
- **Primary line of sight.** The line connecting the point of fixation in the visual field with the center of the entrance pupil (and center of the fovea) of the fixating eye.

- **Primary task.** The principal task of the operator, whose performance is critical or most important. (*Compare* secondary task.)
- **Proactive inhibition.** Interference of responses learned earlier with the performance of responses learned at a later time.
- **Probability summation.** The increase in the probability of detecting a stimulus due to an increase in the number of independent opportunities for detection on a given trial (as by viewing with two eyes or processing by multiple independent sensory mechanisms). (CRef. 1.814)
- **Probit analysis.** A regression-like maximum-likelihood procedure for finding the best-fitting ogive function for a set of binomially distributed data. Originally developed in connection with pharmacological and toxicological assays to compute the lethal or effective dose (dosage affecting 50% of treated organisms); the procedure has also been applied in psychophysical studies in analyzing all-or-nothing (yes/no) responses to compute the 50% threshold (stimulus level eliciting a given response on 50% of trials) and its confidence limits.
- **Proprioception.** The sensing of movement and position of the body or its parts.
- **Proximal.** Near the point of attachment of a limb or body part; near the body; e.g., the wrist is proximal to the fingers. (*Compare* distal.)
- **Psychometric function.** A mathematical or graphical function expressing the relation between a series of stimuli that vary quantitatively along a given dimension, and the relative frequency with which a subject answers with a certain category of response in judging a particular property of the stimulus (e.g., "yes" and "no" in judging whether a given stimulus is detected, or "less than," "equal to," and "greater than" in comparing the stimulus with a standard stimulus). (CRef. 1.657)
- **Pulfrich effect.** Apparent motion in depth of a laterally moving target when the retinal illuminance of one eye is lower than that of the other eye. A pendulum target appears to move in an elliptical path in a plane perpendicular to the frontal plane and parallel to the floor. (CRef. 5.933)
- **Pure tone.** A tone of a single frequency produced by sinusoidal vibrations and without overtones.
- **Pursuit tracking task.** Tracking in which the operator's task is to keep a marker or cursor on a moving target symbol or command input; the operator chases or pursues the target with the target position always displayed and the size and direction of tracking error available from the positions of the target and marker or cursor.
- Quickening. A display technique in which the higher derivatives of the error (or system state) are added directly onto the error position with some relative weighting; that is, the rate at which error is changing, and higher derivatives as well, are represented as additions to the deviation of a cursor from a reference position in the display. Quickening is used to reduce the difficulty of controlling higher-order systems. (CRef. 9.525)
- **r.** Pearson product-moment correlation coefficient, a statistic that indicates the degree of linear relationship between two variables.

rad. Radian.

- **Radian.** A unit of angular measure equal to the angle subtended at the center of a circle by an arc the length of which is equal to the radius; 1 radian = 57.3 deg.
- Random-dot pattern. Matrix pattern of light and dark cells, usually computer-generated, in which the probabil-

ity that any given cell will be light or dark is determined by a random function. Such patterns are used in the study of stereoscopic vision because they allow the construction of stereograms containing no depth cues except lateral retinal image disparity. Thus only those with intact stereopsis mediated by retinal disparity can perceive the patterns.

- Random walk model. A model of the perception and decision response components in reaction time tasks. According to the model, an ideal detector accumulates information about the identity of the stimulus from the start of a trial; when the information exceeds some preset threshold (response boundary), the appropriate response is made. Each new increment of information takes a constant time and is assumed to be somewhat unreliable so that the cumulative balance of all the information waivers (i.e., executes a random walk) between the alternatives.
- **Randomized design.** An experimental design in which the various levels of the independent variable are presented in random order within a given block of trials or experimental session.
- **Rate-aided system.** A position control system to which a rate control system has been added.

Rate control. See first-order control.

Rate order. See second-order control.

Re. Relative to the reference value given.

- **Reaction time.** The time from the onset of a stimulus to the beginning of the subject's response to the stimulus by a simple motor act (such as a button press).
- **Receptive field.** For cutaneous neural units, the area of the skin within which stimulation (as by pressure, vibration, etc.) influences the activity of a given sensory neuron. (CRef. 3.103)
- **Reflectance.** The ratio of reflected radiant flux to incident flux; the portion of incident light reflected.
- **Regression line.** A line on a graph or an equation of a line for predicting the value of one variable from the value of another; the line is derived by statistical methods as representing the relationship between the two variables that best describe a given set of data.
- **Remnant.** In a quasi-linear characterization of a nonlinear system, the component that represents the difference between the response of the actual nonlinear system and the equivalent linear element (the describing function); called "remnant" because it is left over from the portion of the system response represented by the linear element.
- **Resolution threshold.** A measure of the ability to resolve fine detail; determined in a variety of ways, e.g., as the minimum separation between two lines required for them to be seen as double rather than single, or as the smallest width of bars in a bar pattern that allows the patterns to be distinguished from a uniform field.
- **Retina.** The membranous structure lining the inside of the eyeball which contains the photoreceptors (rods and cones) that mediate vision.
- Retinal disparity. See lateral retinal image disparity; vertical retinal image disparity.
- **Retinal eccentricity.** Distance from the center of the fovea to an image on or to an area of the retina generally expressed in angular terms; corresponds to the distance in the visual field from the fixation point to a given object or point in the field.
- **Retinal illuminance.** The luminous flux incident on the retina per unit area; typically specified in trolands, where retinal illuminance in trolands is equal to the luminance of the source (in cd/m^2) times pupil area (in mm^2).
- Retinal image disparity. See lateral retinal image disparity; vertical retinal image disparity.

- **Ricco's law.** A law stating that, for small targets, the threshold intensity for detecting a target varies inversely with the size of the target; i.e., I = k/A, where I is the light intensity of the target, A is the target area, and k is a constant. In other words, target lights with equal energy (or equal numbers of quanta) are equally detectable $(I \times A = k)$. (CRef. 1.308)
- **Risley prism.** A prism assembly comprised of two thin wedge prisms (generally identical) arranged in series. Rotating the two prisms in opposite directions alters the magnitude of off-axis beam deviation but not azimuth, while rotating them in the same direction changes deviation azimuth but not deviation angle.
- **ROC analysis.** Signal detection theory maintains that performance in a detection task is a function of both the sensitivity or resolution of the operator's detection mechanism and the criterion or response bias adopted in responding to signals. A receiver operating characteristic (ROC) graphically depicts the joint effects of sensitivity and response bias on operator performance. It is defined by the locus of points on a graph obtained by plotting the probability of correct target detection (or "hits") versus the probability of false detections (or "false alarms") in a detection task. By requiring observers to vary their response criteria under identical stimulus conditions, points along a curve that represent equivalent sensitivity but different degrees of response bias can be generated. Given hit and false alarm rates from a detection experiment, ROCs can be plotted to compare the detection performance of observers under different conditions, and analyses conducted to specify the signal detection theory indices of sensitivity to the signal (d') and criterion or response bias (β) .
- **Rod.** A rod-shaped photoreceptor in the retina of the eye; rods are distributed only outside the fovea and are responsive at low levels of illumination. (CRefs. 1.201, 1.301)
- **Roll angle.** The angle of rotation about the longitudinal (nose-to-tail) axis of an aircraft.
- Saccade. A short, abrupt movement ("jump") of the eyes, as in shifting fixation from one point to another (such as occurs in reading).
- **SAE pad.** Device of the Society of Automotive Engineers for measuring translational vibration on a seat beneath the human body.
- Sagittal plane. The vertical plane passing through the body from back to front, and dividing it into left and right (i.e., the medial plane), or any plane parallel to it.
- **Saturation.** The attribute of color perception representing the degree to which a chromatic color differs from an achromatic color regardless of their lightnesses. For example, a red with low saturation is pink,
- Schema. A nonconscious adjustment of the brain to the afferent impulses indicative of body posture that is a prerequisite of appropriate bodily movement and of spatial perception.
- **Scotopic.** Pertaining to relatively low (nighttime) levels of illumination at which the eye is dark adapted and vision is mediated by the rod receptors. (CRef. 1.103)
- **SD.** Standard deviation from the mean. (See standard deviation.)
- SE. Standard error.
- Second-order control. A system in which the response is proportional to the second time integral of the control input; also called acceleration control.

Second-order system. See second order control.

Secondary task. A task the operator is asked to perform in addition to the primary task; performance on the secondary task provides an estimate of primary task workload. Secondary tasks may be "non-loading" (the operator attends to the secondary task when there is time) and "loading" (the operator must always attend to the secondary task).

Selective attention. A task environment in which the observer or operator must attend selectively to some stimuli or input channels while ignoring others that are active simultaneously,

Semi-circular canals. Three fluid-filled tubes oriented roughly at right angles to one another that are embedded in the temporal bones on each side of the head near the inner ear and that aid in maintaining body equilibrium. (CRef, 3.201)

Sensation level. The amount (in decibels) by which the level of a sound exceeds the threshold of audibility of the sound for a given listener.

Sensitivity. In a general sense, the ability to detect stimulation; in psychophysical studies, refers in particular to the ability to be affected by and respond to low-intensity stimuli or to slight stimulus differences; commonly expressed as the reciprocal of measured threshold.

Sensory adaptation. See adaptation.

- **Signal detection theory.** A theory which holds that performance on a detection task is a function of both the detectability of the signal (or the sensitivity of the observer) and the observer's criterion or response bias in reporting the signal, (CRef. 7.420)
- Signal-to-noise ratio. The ratio of the intensity of a signal to the intensity of noise in the absence of the signal. In most auditory studies, the signal-to-noise (S/N) ratio is measured as the relative sound pressure level of the signal and noise in decibels re 20 μ Pa, so that an S/N ratio of zero indicates that signal and noise are of equal amplitude, while positive and negative values indicate that the signal is of greater or lesser amplitude than the noise, respectively.

Simultaneous contrast. Alteration in the appearance of one stimulus due to the simultaneous presence of another nearby stimulus that differs from it along some dimension (such as lightness or color), in such a way that the difference between the two stimuli is accentuated. Simultaneous lightness contrast: alteration in the lightness of one stimulus due to the presence of a nearby stimulus of different lightness (CRef. 1.714). Simultaneous color contrast: alteration in the perceived hue of one stimulus due to the presence of an adjacent stimulus of different hue. (CRef. 1.717)

Sine wave. A periodic waveform in which the amplitude at each point across time or space varies according to a sine function.

Sine-wave grating. A bar pattern in which some property (generally luminance) varies with spatial position according to a sine function in a direction perpendicular to the bars. (CRef. 1.601)

Single vision. The perception of a single object from the separate images of the object in each eye. (CRef. 5.911) Sinusoidal. Varying according to a sine function.

SIT-bar. Seat interface transducer bar; device for measuring the translational or rotational vibration on a seat beneath the human body.

Sioan letter chart. (1) A chart for measuring visual acuity that contains ten capital letters graded in size in equal logarithmic steps and chosen to be equal in difficulty to each other and to the Landolt ring. There is one chart for testing vision at 20 feet and another for testing at 16 inches. (2) A set of nine cards containing samples of discursive text that is used to test individuals with subnormal vision to determine the magnification required to read newsprint.

Snellen acuity. Visual acuity measured using a standard chart containing rows of letters of graduated sizes and expressed as the distance at which a given row of letters is correctly read by a specific individual compared to the distance at which the letters can be read by a person with clinically normal eyesight. For example, an acuity score of 20/50 indicates that the tested individual can read only at a nearer distance of 20 ft the letters read by a normally sighted person at 50 ft. (CRef. 1.602)

Snellen letter chart. A chart for measuring visual aculty consisting of a standard set of letters in rows of graduated size, (CRef. 1.602)

Sone. A subjective unit of loudness equal to the loudness of a 1000 Hz tone presented binaurally at an intensity of 40 dB above the listener's threshold (or 40 dB SPL for the "average" listener).

Sound pressure level. The amount (in decibels) by which the level of a sound exceeds the reference level of 20 μ Pa (or 0.0002 dynes/cm²).

Spaced practice. Practice in which practice periods are interspersed with rest intervals.

Spatial frequency. For a periodic target, such as a pattern of equally spaced bars, the reciprocal of the spacing between bars (i.e., the width of one cycle, or one light bar plus one dark bar), generally expressed in cycles per millimeter or cycles per degree of visual angle.

Spatial summation. The combining of the visual response to light impinging simultaneously on different regions of the retina. (*See also Ricco's law.*)

Spectral radiant power distribution. The radiant power at each wavelength along a given portion of the electromagnetic radiation spectrum.

Spectral sensitivity. The relative sensitivity of the eye to light of different wavelengths.

Spectrogram. A graphic record of speech in which the intensity of acoustic energy at a given frequency is plotted as a function of time. (CRef. 8.202)

Spectrum locus. The line on a chromaticity diagram on which fall the chromaticities of all wavelengths of the visible spectrum.

Spherical aberration. Image degradation in an optical system that occurs when light rays passing through the central and outer zones of a lens are brought to a focus at different distances from the lens. (CRef. 1.211)

Split-half reliability method. A method of measuring test-retest reliability in which, for speed and convenience, the coefficient of correlation is calculated between performance on the first half of a test and performance on the second half of the test for a group of subjects, rather than between performance on two separate repetitions of the test. (See test-retest reliability.)

Square wave. A rectangular waveform whose amplitude periodically shifts instantaneously between two discrete values.

Stabilized vision. Vision in which, through optical or other means, the image of a target is made to move exactly with the eye so that the same portion of the retina is always stimulated, that is, the image does not move on the retina when the eye moves.

Staircase procedure. A variant of the method of limits for determining a psychophysical threshold in which the value of the stimulus on a given trial is increased or decreased, depending on the observer's response on the previous trial or group of trials.

- Standard deviation (SD). Square root of the average squared deviation from the mean of the observations in a given sample. It is a measure of the dispersion of scores or observations in the sample.
- **Standard error of estimate.** The standard deviation of the sampling distribution of a population statistic (such as the mean, median, or variance); it is a measure of the variability of the statistic over repeated sampling.
- Standard error of the mean. The standard deviation of the sampling distribution of the mean; mathematically, the standard deviation of the given data sample divided by the square root of one less than the number of observations. It describes the variability of the mean over repeated sampling.
- Standard luminous efficiency. Luminous efficiency as defined by the CIE (Commission Internationale de l'Eclairage).
- Standard normal deviate. A test score or experimental measurement or datum point expressed in terms of the number and direction of standard deviation units from the mean of the sample distribution. Also called standard score or z-score.
- **Standard stimulus.** A fixed stimulus presented along with a variable or comparison stimulus in an experiment designed to determine the difference threshold or just noticeable difference between the two. The value of the standard stimulus along a given dimension remains fixed, while the value of the variable stimulus is altered, and the subject must indicate the relation between the two (e.g., the comparison is "greater than," "less than," "or equal to" the standard).
- Stereoacuity. The ability to discriminate depth or distance solely on the basis of lateral retinal image disparity; usually expressed as the smallest detectable difference in depth of two targets (in seconds of arc of visual angle).
- **Stereogram.** A pair of two-dimensional drawings, photographs, etc., presented separately to the right and left eyes by a stereoscope or other means; generally, each half of the stereogram represents the same scene from a slightly different viewpoint, so that their fusion by the visual system gives rise to a single impression characterized by relief, depth, or three-dimensionality.
- Stereopsis. Visual perception of depth or three dimensionality; commonly used to refer specifically to depth arising from lateral retinal image disparity.
- Stereoscope. An instrument used to present a separate visual display to each eye. Typically utilizes a system of mirrors, prisms, or lenses to present two specially constructed flat pictures (one to each eye) that, when combined by the visual system, give the impression of solidity or three-dimensionality.

Stereoscopic. Of or pertaining to stereopsis.

- Stiles-Crawford effect. The decrease in the apparent brightness (luminous efficiency) of a narrow beam of light entering the eye near the edge of the pupil relative to the brightness of an identical beam entering in the center of the pupil. (CRef. 1.111)
- **Stop.** A consonant sound (such as [b] or [t]) whose articulation requires complete closure of the vocal tract at some point.
- **Subjective vertical.** The orientation the observer perceives (indicates) as being vertical, which may or may not be true (gravitational) vertical.
- **Superior oblique muscle.** One of the six voluntary muscles that move the eyeball. (CRef. 1.901)

Suppression. See binocular suppression.

System dynamics. The patterns of interactions occurring in an interdependent group of components that serve a common function or form a functional unit.

- System order. For a control system, the highest power of the Laplace operator, S, that appears in the denominator of the transfer function. Equivalently, the order of the highest-order derivative of the differential equation describing the system element. (CRef. 9.519)
- **Tachistoscope.** An apparatus for presenting visual material for a very brief exposure time; the simplest type uses a falling screen or shutter, with an aperture that momentarily reveals the visual stimulus.
- **Tactile.** Of or relating to tactual perception (touch) mediated by the cutaneous (skin) sense,
- **Tactual.** Of or relating to the sense of touch, as mediated by the cutaneous (skin) sense and/or kinesthesia.
- **Td.** Troland, the retinal illuminance produced by a surface having a luminance of 1 cd/m^2 when the area of the pupil of the cyc is 1 mm^2 .
- **Telestercoscope.** A device for producing an appearance of exaggerated depth in scenes by increasing effective interpupillary distance (and thus lateral retinal image disparity). It permits depth judgments for objects otherwise too distant to judge. (CRef. 5.1102)
- Temporal summation. The integration over time of the tactile response to a stimulus falling on a given region of the skin or the combining of the response to two or more stimuli impinging consecutively on the same region of the skin.
- **Test-retest reliability.** Consistency in yielding the same or similar scores on repeated administrations of a given test, measured by computing the coefficient of correlation between performance on two successive presentations of the same test for a group of subjects.
- Third-order control. A system in which the response is proportional to the third time integral of the control input. Third-order system. See third-order control.
- Threshold. A statistically determined boundary value along a given stimulus dimension which separates the stimuli eliciting one response from the stimuli eliciting a different response or no response (e.g., the point associated with a transition from "not detectable" to "detectable" or from "greater than" to "equal to" or "less than"). (CRef. 1.657) (See also difference threshold.)

Time constant. See lag time constant; lead time constant.

Transfer function. A complex function describing a dynamic system as a function of frequency that specifies the ratio of output to input amplitude and the phase difference between input and output.

Transmission lag. Pure time delay, i.e., a delay (expressed in time units) in transmitting input to output that leaves all other aspects of the signal unchanged.

- **Transonic speed.** Speed approximating the speed of sound in air (738 mph at sea level); often refers to speed in the range a little below to a little above the speed of sound in air, i.e., 600-900 mph.
- **Tristimulus colorimeter.** An instrument for measuring color which allows a given test color to be specified in terms of the relative proportions of three primary colors (e.g., red, green, and blue) which, when additively mixed, give the same hue sensation as the test color.
- **Troland (Td).** A unit expressing light intensity at the retina equal to the illumination produced per square millimeter of pupil area by viewing a surface with a luminance of 1 candela per square meter. Originally called photon. (CRef. 1.106)
- **T-test.** A statistical test used to compare the mean of a given sample with the mean of the population from which the sample is drawn or with the mean of a second sample in order to determine the significance of an experimental

effect (i.e., the probability that the results observed were due to the experimental treatment rather than to chance). Also known as Student's t-test.

- Two-alternative forced-choice paradigm. An experimental procedure in which the subject is presented on each trial with one of two alternative stimuli and must indicate which stimulus occurred; a response must be made on each trial even if the subject must guess. Commonly referred to as a "criterion free" method of determining sensitivity.
- **Two-interval forced-choice procedure.** An experimental procedure in which a subject is presented a stimulus during one of two time intervals and must indicate during which of the two intervals the stimulus was presented even if the subject must guess.
- **Two-point threshold.** The smallest separation between two punctate stimuli applied to the skin that can be discriminated as two stimuli rather than one.
- Ultradian. Pertaining to cyclical variations with a period of less than 12 hr. (CRef. 10.709)
- **Uniform chromaticity scale.** A chromaticity diagram on which all pairs of just-noticeable different colors of equal luminance are represented by pairs of points separated by approximately equal distances.
- Vehicle dynamics. The relationship between the output of a vehicle control device and the resulting motion of the vehicle.
- Velar. Articulated with the tongue on or near the soft palate (velum) (as in [g], [k]).
- Velocity control. See first-order control.
- Vernier acuity. The ability to discern the alignment (colinearity) or lack of alignment of two parallel lines placed one above the other, as in reading a vernier scale; frequently expressed in terms of the smallest detectable misalignment in seconds of arc of visual angle. (CRef. 1.602)
- Vernier adjustment. Adjustment of the lateral position of one of two vertical lines placed one above the other until the two appear vertically aligned. The procedure is used to measure vernier acuity.
- Vertical retinal image disparity. The difference in the relative vertical position of the visual images of an object on the left and right retinas.
- Vestibular nystagmus. Nystagmus produced by stimulation of the vestibular system (as by head rotation) or by disease of or damage to the vestibular apparatus.
- Vestibular sense. The sense mediated by the otolith organs and semi-circular canals that is concerned with the perception of head position and motion and is stimulated by acceleration associated with head movements and changes in the pull of gravity relative to the head. (CRef. 3.201)
- **Vestibular system.** The system comprised of the otolith organs and the semi-circular canals that mediates the perception of head position and motion. (CRef. 3.210)
- Vestibulo-ocular reflex. Reflexive eye movements initiated by stimulation of the vestibular system during head movements whose purpose is to stabilize the eyes with respect to the object being viewed so that the image of the object on the retina will be stationary and will not be blurred by motion.
- Vibrotactile stimulation. A mechanical vibration applied to the skin by an electromechanical transducer such as a modified loudspeaker or electrodynamic mechanical shaker, resulting in a periodic displacement of the skin.
- Visual acuity. The ability of an observer to resolve fine pattern detail. Acuity is usually specified in terms of decimal acuity, defined as the reciprocal of the smallest

resolvable pattern detail in minutes of arc of visual angle. "Normal" or average acuity is considered to be 1.0 (a resolution of 1 min arc), although many young adults have a decimal acuity slightly better than this. (CRef. 1,602)

- Visual angle. The angle subtended at the eye by the linear extent of an object in the visual field. It determines linear retinal image size. (CRef. 1.240)
- Visual axis. A line from the point being fixated to the center of the fovea; in the eye, the optical axis and visual axis do not coincide,
- Visual capture. The tendency for visual information to dominate in determining perception when visual information and information from some other sensory modality (such as touch) are discrepant.
- Visual direction. (1) The physical direction of the line of sight of the eye. (2) The relative direction in subjective visual space associated with a given point on the retina.
- Visual field. The portion of the external environment that is visible to the eye in a given position; usually measured in degrees of visual angle.
- Visual noise. A random array of images or pattern elements; frequently used as a camouflage in visual masking paradigms.
- Visual position constancy. The tendency for the visual field to appear stable and motionless when the observer moves his or her eyes or head, despite the image motion on the retina caused by such movements.
- Vitreous humor. The transparent, jelly-like substance that fills the back chamber of the eye (the space between the crystalline lens and the retina). (CRef, 1,201)
- **Voicing.** Vibration of the vocal cords during the production of a phoneme. Phonemes accompanied by vibrations of the vocal cords (such as /b/) are voiced, and phonemes not accompanied by vibrations (such as /p/) are unvoiced.
- **Von Frey hair (filament).** Hairs of various thicknesses and lengths calibrated to exert a constant force when pressed on the skin,

Weber ratio. See Weber's law.

- Weber's law. A law which holds that the smallest detectable change in the magnitude of a stimulus along some dimension is always a constant proportion of the stimulus magnitude from which the difference is noted. The law is expressed mathematically as $\Delta I/I = k$, where *I* is the magnitude of the stimulus, ΔI is the smallest detectable change in magnitude, and *k* is a constant which is often called the Weber fraction or Weber ratio.
- Wheatstone mirror stereoscope. A stereoscope of the type invented by physicist Charles Wheatstone which utilizes a system of mirrors to present a different visual display to each eye; when the displays for the two eyes are appropriately constructed to represent the same object or visual scene from slightly different viewpoints (or positions in space), the result is the perception of a single image apparently having depth or three-dimensionality.
- White noise. Random noise whose noise spectral level (noise-power density) is uniform over a wide frequency range; termed "white noise" by analogy with white light.
- Within-subjects design. An experimental design in which a single group of subjects is tested under all levels of the independent variable. Each subject serves as his or her own control, and the performance of the subjects under one condition is compared with their performance under the other conditions to determine the effect of the experimental manipulation.
- Zero-order control. A system in which the position (or zero time derivative) of the response is proportional to the control input position; also called **position control**.

Design Checklist

This Design Checklist is provided to help you identify and locate human factors data in the Compendium. It is made up of human performance questions selected for their potential relevance to the design of control and display system components. The questions are sorted into categories keyed to a hierarchy of equipment-related factors. Each question is indexed, in turn, to specific entries within the Compendium that provide information pertinent to the question raised. To use the checklist, locate the topic of interest in the outline contents below, then turn to the indicated page for questions relating to that topic.

I. Displays 46

- A. Visual displays 46
 - 1. Image quality 46
 - a. Resolution 46
 - 1) Imaging properties of the eye 46
 - 2) Pupillary aperture 47
 - 3) Visual accommodation 48
 - 4) Visual acuity 49
 - 5) Dynamic visual acuity 49
 - 6) Spatial frequency resolution 49
 - Central vs. peripheral field of view 49
 - b. Luminance 49
 - 1) Sensitivity to light and contrast 49
 - 2) Color 50
 - 3) Dark adaptation 51
 - 4) Afterimages 51
 - c. Flicker and temporal changes 51
 - d. Distortion 52
 - 1) Prismatic displacement 52
 - 2) Underwater effects 52
 - 3) Magnification/minification 52
 - 4) Visual aftereffects 52
 - 5) Subjective contours 52
 - e. Eye/head movement dynamics 53
 - 1) Visual fixation 53
 - 2) Vergence 53
 - 3) Tracking eye movements 53
 - 4) Saccadic eye movements 54
 - 5) Microtremors 55
 - 6) Rotational eye movements 55
 - 7) Eye/head movement coordination 55
 - 8) Optokinetic response 55
 - 9) Vestibulo-ocular response 55
 - f. Vibration 56
 - 1) Transmission of vibration 56
 - 2) Effects on visual performance 57
 - 3) Effects on visual display
 - legibility 57

- 2. Visual information representation and
 - coding 57 a. Size 57
 - b. Shape and slant 57
 - c. Orientation 58
 - d. Grouping 58
 - e. Color 58
 - f. Depth 58
 - 1) Cues to depth 58
 - 2) Stereoacuity 58
 - g. Motion 59
 - 1) Motion detection 59
 - 2) Apparent motion 59
 - 3) Relative motion 59
 - 4) Collision prediction 59
 - h. Text 59
 - 1) Dialogue design 59
 - 2) Character font size and spacing 59
 - 3) Reading 60
 - 4) Pictures vs. words 60
 - i. Numeric representation 60
- 3. Binocular displays 60
 - a. Binocular vs. monocular vision 60
 - b. Geometrical considerations 60
 - c. Image alignment 60
- B. Auditory displays 61
 - 1. Speech intelligibility 61
 - a. Message context 61
 - b. Speech interruption 61
 - c. Age 61
 - d. Speech level and playback speed 61
 - e. Signal-noise relationships 61
 - f. Earplug use 61
 - g. Techniques for improving speech intelligibility 62
 - 2. Speech processing 62
 - a. Characteristics of speech signals 62
 - b. Speech production 62
 - 3. Non-speech signals 62
 - a. Signal detectability 62
 - b. Masking and interference 63
 - c. Environmentally induced shifts in listener sensitivity 63
 - d. Localization of signals 63
 - e. Pitch (signal frequency) 64
 - f. Loudness (signal intensity) 64
- C. Vestibular displays 64
 - 1. Vestibular sensitivity 64
 - 2. Vibration 64
 - 3. Acceleration 65
 - 4. Body rotation 65

D. Cutaneous (tactile) displays 65

- 1. Cutaneous sensitivity 65
- 2. Pattern discrimination 65
- 3. Thermal sensitivity 66

II. Controls 66

- A. Feel 66
 - 1. Use of gloves 66
 - 2. Coding of controls 66
- B. Control placement and grouping 66
- C. Hand-activated controls 66
 - 1. Pushbuttons/legend switches 66
 - 2. Keyboards/keysets 66
 - 3. Toggle switches 67
 - 4. Dials and rotary selectors 67
 - 5. Cursor controls/joysticks 67
 - 6. Comparisons among controls 67

III. Warnings and alarms 67

- A. Visual alarms 67
 - 1. Coding 67
 - 2. Brightness 68
 - 3. Size specifications 68
 - 4. Position in the field of view 68
- B, Auditory alarms 68
 - 1. Tone 68
 - 2. Voice 68
- C. Tactile alarms 68
- D. Combined warning displays 68
 - 1. Multiple-modality vs. single-modality displays 68
 - 2. Auditory vs. visual precedence 68
 - 3. Interaction effects in audio-visual displays 68
 - Comparison of auditory and visual warnings 69
- IV. Integrated human factors 69
 - A. Memory 69

Visual Displays

Resolution

Imaging Properties of the Eye

How large is the human eye? (1.201)

What is the fovea and how large is it in angular terms? (1.201)

How does the density of rods (which mediate night vision) vary with distance from the fovea? (1.201)

How can retinal image size be calculated from target linear size and distance for distant objects? (1.240)

What is the blind spot? (1.201)

B. Learning 69

C. Attention and allocation of resources 69

- 1. Selective attention 69
- 2. Divided attention 69
- 3. Visual search 69
- 4. Monitoring and supervisory control 70
- 5. Vigilance 70
 - a. Measures of vigilance 70
 - b. Vigilance decrement 70
 - c. Techniques for improving vigilance 71
- 6. Workload 71
 - a. Channel sensitivity and capacity 71
 - b. Workload theory 71
 - c. Workload measurement 71
- D. Reaction time 72
 - 1, Speed-accuracy tradeoffs 72
 - 2. Effects of number of alternatives 72
 - 3. Effects of warning signals 72
 - 4. Effects of feedback, motivation, and training 72
 - E. Tracking control performance 73
 - 1. Tracking performance with time delay 73
 - 2. Tracking performance with time-sampled visual displays 73
 - 3. Manual control with vibration 73
 - 4. Control order and noise in tracking 74
 - 5. System gain and tracking performance 74
 - 6. Techniques for aiding tracking performance 74

F. Cyclical variations in human performance 75

- 1. Characteristics of cyclical variations 75
- 2. Effects of fatigue on performance 75

G. Human reliability and error prediction 75

Where, in the eye, is the yellowish macular pigment, and how large an angle does it subtend? (1.202)

What is the distance from the cornea to the nodal point of the eye? (1.240)

Where is the eye's center of rotation with respect to the front of the cornea and with respect to the eye's entrance pupil? (1,207)

Visual optics

What are the eye's four major refracting surfaces? (1.210)

What is the approximate refraction index of the optical elements of the eye? (1,203) Where is two-thirds of the eye's focusing power located? (1.201)

What are the approximate focal lengths of the eye for very near and very far distance? (1.201; 1.203; 1.240)

Astigmatism

With astigmatism, what will be the appearance of a radial pattern of lines? (1,205)

How is astigmatism specified? (1.205)

In astigmatism, what is declination error? (1.205)

What type of lens is required to correct astigmatism? (1,205)

Retinal Image distribution

What is the Fourier transform of the aperture function? (1.219)

How can the optical transfer function be obtained from the pupil aperture function? (1.218)

How is retinal image modulation obtained from the modulation transfer function of the eye's optics and the light distribution of the object? (1,219)

What is done to a modulation transfer function to obtain an intensity point-spread function? (1.218)

In general, what happens to the modulation transfer function as spatial frequency increases? (1,219)

For extended light sources to be treated, with small error, as point sources, how much greater than their diameter must their distance be from illuminated surfaces? (1,104)

On the retina, what shape is the image of a point of light? (1.214)

What is the major factor contributing to the point-spread function of the eye? (1.214)

How does point spread vary with errors of focus? (1.214)

Which spatial frequencies are most affected by eye focus error? (1.639)

What characteristic of an optical system sets an upper limit to the spatial frequency that can be imaged by the system, no matter how well its aberrations are corrected? (1.218)

As the point-spread function increases, what happens to visual acuity? (1.214)

Under what luminance conditions is it likely that spherical aberration of the eye has little influence on visual acuity? (1.211)

How can the light distribution on the retina be calculated for the image of complex objects? (1.215)

What is the shape of the cross-section of a line-spread function? (1.215)

Over how wide a central region of the retina does the linespread function remain relatively constant, and what happens to it at greater off-axis angles? (1,216) For calculating the spread of light in an optical image, what is simpler than using diffraction equations? (1.218)

What is the major reason the eye does not image an edge as sharply as it appears in the object? (1.217)

For the image of an extended source of white light, where are colored fringes seen? (1.217)

Pupillary Aperture

What is the numerical aperture of an optical viewing device? (1.105)

What is the effectivity ratio of the eye pupil? (1.106)

Over what range of diameters may pupil size vary with illumination changes? (1.203)

What is the relationship between the real pupil and the entrance pupil of the eye? (1,209)

Why must an artificial pupil be carefully centered on an observer's natural pupil? (1.111)

What does the rotation of the eye about a point well behind the pupil do to image illuminance on the retina for devices whose exit pupil is not larger than the eye's pupil? (1.207)

Effects on retinal light distribution

To minimize spherical aberration, what should pupil size be? (1.211)

How does the size of the blur patch on the retina for a point light source vary with pupil size? (1.211)

What happens to the line-spread function as pupil diameter increases? as focus error increases? (1.215)

How does pupil diameter affect the size of the blur patch on the retina and the depth of focus of the eye? (1.221)

With large pupils, what is the cause of resolution loss at longer wavelengths? (1,606)

At what eye pupil diameter does visual acuity reach its maximum? (1.614)

Effects of luminance level

What happens to pupil diameter as scene illumination increases, and what happens at very low and very high luminance levels? (1.232)

How does the time taken for the pupil to stabilize in size compare to the time taken for the eye to light or dark adapt? (1.233)

How does pupil diameter when only one eye is illuminated compare to that when both eyes are illuminated? (1.232)

When visual acuity test patterns are viewed through small pupils, what wavelength yields the best acuity? (1.606)

When one eye is closed, how does its pupil diameter compare with the pupil diameter of the open eye? (1.106)

Effects of target distance

At distances less than one meter from an object, what happens to pupil size? (1.234) When fixation is changed from a distant scene to an equally bright display nearby (<1 meter), by how much might the pupil contract? (1.106; 1.234)

Visual Accommodation

How many diopters of accommodation are present when the eye is in a resting state? (1.223; 1.238)

Are differences between individuals in resting accommodation large or small? (1.223)

What happens to eye accommodation with steady fixation on a stationary target? (1.224)

For what distance is the eye accommodated when an unstructured target is all that is visible? (1.226)

What happens to accommodative accuracy with decreasing. luminance? (1.228)

In dim light, what happens to the farthest and nearest distances to which an object can be focused? (1.226; 1.227)

How low must luminance levels be before night myopia occurs? (1.227)

What is the relationship between the diameter of Airy's disc and accommodation accuracy? (1.213)

For what spatial frequencies is accommodation most accurate? (1.226)

For which end of the spectrum, red or blue, does the eye have the shortest focal length? (1.212)

Effects of distance

Under conditions of low luminance, what changes in accommodation occur with change in distance? (1.226; 1.227; 1 228)

What happens to eye focus as an observer attempts to hold focus as constant as possible on a near object? (1.225)

Is fluctuation in eye focus greater for a fixated target or in the absence of a target? with a near or a far target? with monocular or binocular viewing? with large or small pupils? (1.224)

How do near-to-far and far-to-near accommodation times compare? (1.228; 1.230)

About how long does the eye take to accommodate to a slow change in object distance? (1.229; 1.230)

When a target distance changes, what is the ratio of accommodation change to distance change? (1.230)

As oscillation in distance of a far target increases in amplitude, what happens to the accommodative response relative to target position? (1.229)

If the observer must focus an object as close to the eye as possible, what color should be used? (1.212)

In an otherwise uniformly empty visual field, upon what does the apparent distance of an object depend? (1.239)

Effects of monocular vs. binocular viewing

When the eyes are fixated on a near object, how do the focus fluctuations of the two eyes compare? (1.225) How does accuracy in accommodation compare for monocular and binocular viewing? (1.230)

Ellocts of age

What is the maximum range of accommodation in the young and in the very old? (1,222)

Why does the range of accommodation decrease in older people? (1,204)

Relation between accommodation and convergence

What is the ratio of accommodative convergence to accomm. dation (AC/A ratio)? How much larger, on average, is the observed AC/A ratio than the AC/A ratio called for by stimulus conditions? (1,231)

In the general population, how much does the AC/A ratio vary per diopter of accommodation? (1,231)

What effects on an observer may occur when accommodation and convergence are decoupled? (1,808)

Visual Acuity

What is the assumed or nominal angular resolution in minutes of arc for normal vision? (1.602; 1.608)

Where, on the retina, is visual acuity highest, and what is the angular extent of this area? (1.201)

Excluding the blind spot, where in the eye is visual sensitivity lowest? (1.305)

For what range of pupil sizes is visual acuity highest? (1,603)

What is the common measure of visual acuity that increases in numerical value with better acuity? (1.602)

What vertical separation of lines, in arc minutes, yields best vernier acuity with natural pupils and binocular vision? (1.603)

What are some of the factors, other than observer acuity, that influence minimum separable visual acuity with resolution test patterns? (1.602)

How does visual acuity vary with viewing distance? (1.603)

At what line orientations is vernier acuity most precise? (5.801)

What is the effect of practice on visual acuity tasks? (1,603)

At what age does visual acuity peak, and at what age does acuity for intermediate and high spatial frequencies begin to decline? (1.603)

Up to what exposure time, in msec, can static visual acuity increase? (1.603; 1.613)

How does visual acuity vary with luminance for light targets on a dark background? For dark targets on a light backgound? (1.603)

At high levels of luminance with narrow-band illumination, how does wavelength influence visual acuity? (1.603)

Does monochromatic light or narrow-band light yield appreciably better visual acuity than white light? (1.603; 1.606)

Is visual acuity improved by using lenses that correct the chromatic aberration of the eye? (1.203; 1.212)

At what retinal location is visual acuity the greatest at low illumination levels? (1,603)

Dynamic Visual Acuity

Is there an appreciable correlation between static and dynamic visual acuity? (1.621)

Is the fovea or the retinal periphery more sensitive to target motion? (5.203; 5.204)

How does dynamic visual acuity vary as the angular velocity of a target increases? (1.617)

How does dynamic visual acuity change with angular target velocity for horizontal and vertical target movement? (1.619)

Up to what target illumination does dynamic visual acuity improve, and how does this compare with the illumination required for good static visual acuity? (1.619)

For what angular velocities does increased illumination provide the greatest benefit? (1,619)

When an observer can anticipate the direction of motion of a resolution test pattern, what happens to visual acuity: (a) as target velocity increases, (b) as exposure time lengthens, and (c) as anticipatory tracking time increases? (1.621)

In testing dynamic acuity with a television display, how important are direction of motion and image velocity? (11.105; 11.106)

With practice, does dynamic acuity improve more for low or for high angular velocity? (1,622)

In detecting moving vehicles, how does identification vary with number of resolved scan lines per vehicle and with image velocity? (11,105)

Spatial Frequency Resolution

What is meant by channel bandwidth in human vision, and what are three pattern characteristics for which information channels are selective? (1.652)

What range of spatial frequencies, in cycles/deg, is easiest to detect? (1.628)

As spatial frequencies become more closely spaced, what happens to ability to identify spatial frequency? (1.649)

What are three major techniques for estimating channel bandwidths for pattern orientation and spatial frequency? (1.652)

Central vs. Peripheral Field of View

ġ

Which part of the retina provides maximum visual acuity? (1.202)

What is the fovea and how large is it in angular terms? (1.201)

Which part of the retina most effectively detects motion? (1.637; 5.203; 5.204)

When visual fixation is required, what happens to detection probability for peripheral signals? (7.406)

Is peripheral vision good for detecting small or stationary targets? (11.204)

In the retinal periphery, are slowly moving or rapidly moving stimuli more easily detected? (5.205)

In the visual periphery, is reduced visual acuity due to retinal structure or to optical image quality on the retina? (1.214)

How does contrast required for detection in the visual periphery compare with that required for foveal viewing? (7.609)

In what part of the visual field is performance best for a visual message? (11.409)

How important in display reading is semantic information from the visual periphery? (8.116)

Size of visual field

What part of the total field of view can be seen by both eyes? (1.235)

What is the size and shape of a normal observer's field of view? (1.235)

Over what range of visual angle, measured from the center of the visual field, does field of view for color fall off? (1.237)

In addition to reducing the angular field of view, what are some of the undesirable effects of viewing through tubes attached to the head? (5,1102)

How does the apparent size of the visual field change as a function of background color? (1,237)

Luminance

Sensitivity to light and contrast

If a surface is inclined to incident light by an angle A, by what factor will illuminance be reduced, relative to illuminance of a perpendicular surface? (1.104)

What is the luminance profile of a visual pattern? (1.601)

What is the approximate absolute threshold of the eye in candelas per square meter? (1.013; 1,109)

What is the approximate sensitivity range of the human eye for electromagnetic radiation, in nanometers? (1.101)

What is the approximate dynamic range of rods and of cones, in candelas per square meter? (5.1001)

What limits target visibility for very dim backgrounds? (1.502)

If the luminance of a small, dim target cannot be increased, how can it be made more detectable? (1.308)

To maximize detectability of luminance increments and decrements, what should be the target size, target duration, and background illuminance? (1,403; 1,404)

In designing a system for finding and attacking ground targets from the air, what are the factors that must be considered when estimating the probability that targets will be detected? (7.607; 7.608)

In general, as viewing angle decreases, what happens to contextual information, and what does this do to the ability to separate luminance from reflectance? (11.221)

Given the display background luminance for an instrument, what amount of instrument luminance plus reflected illuminance is required to obtain a working preference level for contrast and legibility? (11,102)

For medium and large surrounds, what is the preferred (most visually comfortable) surround luminance for viewing broadcast television? (11.103)

In a television display, does a small surround require more or less luminance for visual comfort than a medium or large surround? (11,103)

For small surrounds and a mean display luminance of 86 cd/m^2 , what is the preferred average surround luminance? (11.103)

Does loss of visibility due to glare increase or decrease with increase in ambient illumination? with decrease in glare source luminance? (10.501)

Lightness and brightness

What is the luminance factor of a surface? (1.705)

What is the difference between brightness and lightness? (1.720)

What are some of the factors that complicate brightness predictions? (1.720)

For two identical gray surfaces combined with black surfaces, which appears lighter, a gray figure with a dark background or the gray background with a dark figure? (1.714)

In general, do illusory contours or figure appear to have the same brightness as their backgrounds? (6.314)

Is the distinctness of the border between a chromatic field and an achromatic field of unequal luminance affected by the direction of the luminance contrast (i.e., by which field appears brighter)? (6.313)

When the exit pupil of an optical viewing device is larger than the entrance pupil of the eye, how does scene brightness compare with and without using the viewer? What is the case when the exit pupil of the eye is larger than the instrument's exit pupil? (1.105)

Mach bands

For a very steep luminance gradient, how short an exposure will produce Mach bands? (1.716)

For what values of the luminance gradient from dark to light do Mach bands not appear? (1.716)

Contrast sensitivity

In what part of the visible spectrum is the lowest luminance contrast required to obtain a minimally distinct border between two adjacent chromatic areas? (6.313) What happen, the sum as sensitivity with increase in ambient illumination, and at what illumination does sensitivity become relatively constant? (1.403; 6.313)

What is amplitude resolution (minimum discriminable luminance difference) for vision? (5.1001)

About what contrast is required between two adjacent areas to perceive a minimally distinct border? (6.313)

What is the formula for modulation or Michelson contrast? (6.313)

For what two types of periodic luminance pattern is Michelson contrast inappropriate? (1,601)

For a fixed target luminance, how does contrast sensitivity vary with increases in background luminance? (1.502)

When inherent (or zero range) target contrast and meteorological range are known, how can detection probability be estimated? (7,508)

What are some constraints on using nomograms derived from laboratory contrast detection data to estimate target detection range in real-life situations? (7,508)

In television display systems, what are the effects on target requisition performance of image quality measures, such as display resolution, resolved lines/target height, signal/noise ratio, etc.? (7.614)

How does target contrast affect reaction time? (9,108)

Contrast sensitivity with flickering targets

Regardless of average luminance, how does contrast sensitivity vary with flicker rate? (1.503; 1.509)

For what frequency range does temporal contrast sensitivity peak for a large uniform field? (1.505)

What happens to the peak of the temporal contrast sensitivity function for large uniform fields as luminance level decreases? (1.505)

What happens to contract sensitivity when temporal frequency is decreased while spatial frequency is high? (1.508)

Color

Specification

What two systems are used to define the CIE standard observer? (1.110)

How many standard deviation units on the CIE diagram correspond to a just noticeable difference in color? (1.704)

Usually, what conditions are required for good correlation b_{CM} een purity and saturation? (1.703)

How is color characterized when the dominant wavelength does not fall on the spectrum locus? (1.703)

Sensitivity

What is the approximate wavelength region to which the human eye is sensitive? (1,101; 1,102; 5,1001)

Over the range of visible wavelengths at high luminance, how many hues can be discriminated? (5.1001)

What can be said about the color of objects viewed under low (scotopic) light levels? (1,103; 1,301)

What limits visual sensitivity at the short wavelength end of the visible spectrum? What limits it at the long wavelength end? (1.101)

Over what range of visual angles measured from the center of the visual field does field of view for color fall off? (1.237)

In what region of the CIE chromaticity diagram are observers least sensitive to color differences? (1.704)

What percentage of males and what percentage of females have color deficiencies? (1.707)

Color discrimination

About what is the critical luminance level above which color discrimination is relatively stable? (1,705)

At very high retinal illuminance levels, at which end of the spectrum is color discrimination poor? (1.705)

As luminance decreases, for which color does color discrimination become poor first? (1,304; 1,705)

For practical work, how short can exposure be before significant loss in color discrimination occurs? (1,705)

Up to what age does color discrimination improve? (1,707)

For normal observers, a mixture of no more than how many primary colors is needed to match any hue? (1.702)

Over what range, in trolands, do color matches between metameric fields hold? (1.705)

To obtain maximum sensitivity in color matching small visual fields, what should be the chromaticity of the field surrounding the test lights? (1.705)

How do judgments of the color of textured papers compare in consistency (repeatability) with those for colored lights? (1,710)

What may happen to the distinctiveness of a border in the presence of a chromatic difference? (1.237; 1.701)

To appear equally bright, must an achromatic (gray) sample have a higher or a lower luminous reflectance than a chromatic sample? (1.303)

When adjacent to a white standard, how do yellow (560 nm) and deep red (620 nm) compare in equivalent achromatic contrast? (6.313)

In chromatic induction configurations with red/green and yellow/blue fields, as redness (yellowness) of the surrounding (inducing) field increases, what happens to the perceived redness (yellowness) of the central test area? (1,701)

What is the approximate shape of the visual field for different colors? (1.237)

How do green, blue, and yellow compare for field of view and response times? (11.204)

How much misregistration of colors in a CRT is permissible before identification performance becomes significantly poorer? Which symbol colors are best and which are worst with color misregistration? (11.126)

Dark Adaptation

After a period of exposure to very high levels of light, how much time is required in total darkness for complete dark adaptation to occur? (1.409; 1.411)

With increasing time in the dark, how does improvement in target detectablility compare for large and small targets? (1.406)

With square-wave gratings, how long after the start of dark adaptation does resolution of coarse details continue to improve? (1.410)

<u>Afterimages</u>

After a single primary stimulus exposure, can various types of afterimages occur in sequence? (1.309)

How long, typically, do negative and complementary afterimages last? (1.309)

Flicker and Temporal Changes

How is sensitivity to rapid flicker measured? (1.501)

With a flickering sinusoidal grating, how does flicker sensitivity vary with duration? (1.501)

At what luminance level can the highest flicker rate be detected? (1,501)

In barely detectable targets, how well can flicker rate be discriminated? (1.510)

If the observer's task is to detect the fine details of a pattern, what flicker rate is least detrimental to performance? (1.509)

If the contrast of a flickering target is increased from zero, which is detected first, target pattern or target flicker? (1.509)

In what two ways can flicker sensitivity be improved when the observer views a large uniform field flickering at a slow rate? (1.506)

What happens to critical flicker frequency with time in the dark for nonfoveal targets of relatively high luminance? (1.504)

With sine-wave modulation and a flash rate >15 Hz, is flicker more or less easily seen at high luminances than at low? For rates <15 Hz, how does flicker visibility vary with luminance? (11,120)

For CRT displays, below what refresh rate is it generally agreed that flicker is usually quite annoying? (11.122)

What undesirable effects may occur with observers when refresh rates are between 7 and 15 Hz? (11.122)

How high must luminance be on a CRT for a user to notice flicker with a 60-Hz refresh rate? (11.122)

To eliminate flicker perception in the fovea in most electronic displays, how high should the refresh rate be? (11.122) To eliminate flicker in the visual periphery, how high a refresh rate is required? (11.122)

How does target flicker affect fixation stability? (1.909)

Distortion

Prismatic Displacement

What are "negative aftereffects" following adaptation to a distorted presentation of the environment? (5,1101)

After adaptation to prismatic displacement has occurred, how do negative aftereffects decay? (5.1101; 5.1104)

Is adaptation to prismatic displacement both rapid and complete when error-corrective feedback is provided? (5.1101)

How quickly do observers adapt to prisms that laterally displace the visual field? (5.1103)

Is adaptation to prism displacement of the visual field ever complete? (5,1104)

Must an observer be consciously aware of prismatic displacement for adaptation to occur? (5.1104)

With prism-induced retinal image disparity, what may happen to apparent target size as the target appears to recede? (1.950)

What are typical tolerances for prism-induced image disparity? (1.950)

How rapidly does adaptation to loss of visual position constancy decay after removal of the source of distortion? (5.1120)

Underwater Effects

What color is poorest for color coding under water? (5.1124)

What colors are most visible in turbid (muddy) water? cloudy water? clear water? (5.1124)

What happens to stereoacuity under water? (5.1124)

Is motion across the line of sight under water underestimated or overestimated? (5.1124)

At and beyond what underwater distance are distances overestimated? (5.1124)

What happens to apparent size of both far and near objects under water? (5.1124)

What type of image displacement occurs when objects are viewed through a face mask at an angle other than 90 deg? What different displacement occurs because the index of refraction of water is about a third higher than that of air? (5.1124)

Upon entering the water wearing a facemask, do experienced divers initially judge object size, curvature, and distance more accurately than do novices? Is initial judgment due to adaptation? (5.1125)

Why is visual position constancy lost under water? (5.1124)

With head and eye movement under water, does the environment appear stationary, as it does in air? (5,1124)

Adaptation to underwater distortion

Under what condition does adaptation occur to underwater viewing with a face mask? (5.1101)

With underwater viewing through a face mask, how quickly does an observer adapt to distortion of perceived size, distance, and curvature caused by the mask? (5.1125)

Is adaptation to underwater distortion as rapid with massed practice as with spaced practice? (5.1126)

Is adaptation to underwater distortion as rapid with free swimming as with underwater games? (5,1126)

How does amount of adaptation to underwater distortion compare for terminal exposure and concurrent exposure? (5.1126)

Do novices show as much adaptation as experienced divers? (5.1126)

Magnification/Minification

In designing an optical system to be used in tasks where little distortion can be permitted, will a horizontal or vertical distortion of 1% or less be noticed by an observer? (6.311)

What does overall (or uniform) magnification in one eye do to relative image orientation? (3.907)

Under what conditions may spectacles cause aniselkonia? (5,909)

What problems can be caused by magnification differences in the two eyes? (5.909)

Along what directions does vertical magnification in one eye produce spurious horizontal disparities? (5.907)

Is there adaptation to the optical minification of objects viewed in a convex mirror? (5.1122)

With either a rotation or a magnification difference between the eyes, what happens to angular misalignment as off-axis angle increases? (1.813)

Visual Aftereffects

What are the potential aftereffects of exposure to visual displays? (6.320)

Typically, do contingent aftereffects require short or long adaptation periods, and are they difficult to produce? (6,320)

With long exposure to periodic targets, such as gratings, does the spatial frequency of a test target that is lower in frequency than the inducing target appear to be raised or lowered? (6.319)

Subjective Contours

Are subjective contours more or less apparent with low-pass spatial frequency filtering? (6.314)

Can subjective contours mask real contours? (6.314)

Eye/Head Movement Dynamics

Visual Fixation

Spatial factors

How far, in degrees of visual angle, does the foveal area of the retina extend around the visual fixation point? (8,116)

Can an observer maintain eye position with ease in the absence of a visual signal? (1.915)

About how many microsaccades occur per minute during fixation? (7.505)

What is the optimum angular subtense of a display for most efficient eye fixations? (7.315)

For displays with less than what angular subtense does the percentage of eye fixations falling outside of the display markedly increase? (7.315)

Temporal factors

Does drift (excursion) of eye position from a fixation point increase with time? (1.912)

What is the approximate length of the shortest eye dwell time in real-life situations? (7.313)

What happens to the duration of the average eye fixation as the size of a visual display increases? (7.315)

In fixating a remembered target location in the dark, does fixation error increase with time in the dark, and does variability increase? (1.911)

What is average eye fixation duration for all signal bandwidths? (7.317)

How does target flicker affect stability of eye fixation? (1.909; 1.915)

Effects of luminance and wavelength

How does the eye behave if a fixated target is too dim to be perceived in the fovea but not in the periphery? (1.909)

How should an observer fixate on a light that is too dim to be seen clearly? (1.916)

When an observer attempts to fixate a static point, what three types of unintentional eye movement may occur? (1.914)

When illumination is below the photopic (daylight vision) level, what happens to voluntary control of eye movements? (1.915)

What is the maximum effect (in arc min) of color on eye fixation? (1.915)

Maladaptive (fovea-centering) eye movements generally occur with light too dim to be seen clearly; for what color of light does this not happen? (1.916)

For both dim and very dim target discs, do the majority of intersaccadic drifts move away from or toward the fovea? (1.916)

Effects of target information content

What three factors affect fixation region? (7.505)

Are eye fixations more frequent on display areas containing higher information density? (7.505)

In reading, what is the average duration of eye fixations? (8,116)

Vergence

What is the formula for convergence angle? (5.905)

What, in degrees, is resting convergence for most people? (1.808)

How is convergence in diopters obtained from convergence in radians? (1.808)

Beyond what distance does convergence change very little with object distance? (1.808)

With normal viewing conditions, do the eyes sometimes diverge past parallel? (1.808)

Does the parallelism or convergence of the eyes change during vergence/conjugate eye movements? (1.905)

Do both eyes always move in the same direction (conjugate motion) for abrupt eye motions? (1.906)

Up to what frequency do slow vergence movements increase with changing (oscillating) retinal disparity? (1.949)

With identical targets in each eye, up to how large a lateral target disparity elicits vergence eye movements? (1,950)

In the disparity range of 0.5-1 deg, how rapidly are vertical compared to lateral disparities corrected by vergence eye movements? (1.950)

In the peripheral retina, do vertical and lateral disparities cause symmetrical or asymmetrical vergence responses of the two eyes? (1.954)

Can target lines of disparate length elicit vergence movements? (1.952)

Can target lines of unequal luminance elicit vergence movements? (1.952)

How small a vertical target disparity will be corrected by vergence eye movements? (1.950)

Can a vertical disparity too small to induce diplopia (0.5 min arc) initiate vergence eye movements? (1.955)

Tracking Eye Movements

Is pursuit motion of the eyes dependent upon perception of motion? (1.947)

In general, are eye movements in tracking highly efficient? (1.946; 1.959)

Under what conditions is motion seen during pursuit eye movements? (5.202)

Can an observer easily engage in smooth pursuit when no target is present? (1.915)

Are involuntary anticipatory pursuit eye movement responses suppressible? Can they be produced under conditions of no target motion? Do they improve with practice? (1.948)

Latency

With unpredictable target movement, what is the approximate lag between major changes in target velocity and changes in tracking velocity? (1.906)

How soon before target motion do anticipatory eye movements begin? (1.939)

Can anticipatory eye movements during eye tracking be voluntarily suppressed, and does their occurrence vary with experience on the task? (1.939)

When an observer expects a target to move, is there a small lag after target movement before the eyes begin to move? (1.948)

When a previously stationary target begins to move horizontally at a constant velocity, by how many milliseconds will pursuit eye movement lag behind the target? (1.942)

Accuracy

and the second se

「「「「「「「「」」」

When tracking a target, for what target speed (in deg/sec) can observers not accurately match or exceed a required fraction of actual target velocity? (1.945)

When observers are asked to match eye to target velocity, what percentage of target velocity will eye velocity actually be? (1.945)

Does quality of smooth pursuit tracking differ when observers actively control target movement and when they do not? (1.946)

What type of eye movements occur with unpredictable target movement? (1.906)

With increased target predictability, does phase lag increase or decrease? (1.959)

Do synchronization of the two eyes and fixation stability change as excursion and movement frequency increase? (7.505)

How does eye tracking proceed with a constant target velocity within a range of 25-30 deg/sec, and what may be required for velocities >30 deg/sec? (1.906)

How does overall gain in smooth-pursuit tracking compare for between foveal targets and targets 5-7 deg below the line of sight? (1.941)

Effects of luminance

Does a change in the contrast of predictable moving targets cause a change in smooth-pursuit velocity? (1.915)

What effect does target luminance have on the gain of tracking eye movements, and what happens to phase lag as target luminance decreases? (1.941)

For clearly visible targets, does the relationship of eye movement to target displacement vary much with target luminance? (1.959)

When target luminance is too low for foveal detection, what happens to visual tracking? (1.959)

Effects of practice

Is tracking of targets below the line of sight difficult without practice, and do subjects perform well? (1.941)

Does training readily improve performance on a task in which observers must move their eyes in a direction opposite to target movement? (1.937)

How do errors compare for tasks in which eye movements must be in the same direction and in the opposite direction as target motion? (1.937)

Saccadic Eye Movements

Latency

What are some factors that affect differences among observers in latency of saccadic eye movements? (1.906; 1.932; 1.935)

About how many milliseconds are there between the termination of a saccade and the "point of no return" for the next saccade? (8.115)

How long before initiation of a saccade must it be programmed, and how long thereafter can it be modified? (8.116)

Does wavelength (color) affect saccadic latency? (1.915)

What happens to saccadic latency as contrast increases? (1,915)

Do righthanded people respond more quickly with rightward or leftward saccades? (1.932)

What is the minimum interval between light onset and the initiation of abrupt saccadic movement? How long do eye movements persist after cessation of target motion or the disappearance of a light? (1,906)

Accuracy

During active search, what purpose is served by saccadic eye movement? (7.505)

Is there a systematic relationship between saccade speed and accuracy? (1.935)

At the end of each saccade, with what velocity, in arc minutes/sec, do the eyes drift toward the primary position? (1.931)

Do normal voluntary saccades generally overshoot or undershoot their mark? (1.933; 1.935)

If a target disappears late in the course of the first saccade, does the eye next move to the intended (or predicted) target position? (1.932)

Can successive saccades be executed with reasonable accuracy based on remembered target locations? (1.931)

When a target appears during free search of a visual field, is one or more than one saccade usually required to center the target on the fovea? (1.935)

In reading, what is the average length of a saccade? (8.116)

Generally, does the number of different targets have an effect on saccade initiation? (1.932)

When visual fields have no fixation positions, are saccades between remembered target points similar for dark versus illuminated fields? (1.931)

In making saccades between remembered target positions, how do movement durations and velocities with eyes closed compare with those in the dark? (1.931)

Effects of fatigue

ï

Are large saccades more fatiguing than small ones? (1,908)

After how many very large (50-deg) or large (30-deg) saccades will an observer be incapable of making normal saccades? (1,908)

Do changes from smaller to larger saccades temporarily restore saccade accuracy when the observer is visually fatigued? (1.908)

With visual fatigue, do more or fewer saccades have a dynamic overshoot, and are more saccades present with abnormally large dynamic overshoot? (1.908)

Effects of practice

Does initial eye movement latency improve with practice in fixating an object on a retinal area other than the fovea? (1.909)

Does practice reduce overall saccadic latency or errors? (1.935)

Predictability

For a given observer, are the angular size and duration of saccades predictable? (1.935)

What happens to secondary saccades when a spot to be fixated disappears before the primary saccade ends? (1,935)

If observers are cued in advance to locations where targets may appear, do speed and accuracy of initial saccades increase relative to no cueing? What happens to speed and accuracy if cues are not accurate? (1.935)

For both normal saccades and the small corrective saccades which generally follow them, how does peak velocity of a saccadic eye movement vary as a function of saccade length? (1.933)

With step motion of a target, is the response always saccadic eye movement? (1.906)

Is proximity a more powerful factor than contour and movement in determining the first saccade? (1.934)

Microtremors

During search of a display, what is the amplitude in arc sec and velocity in deg/sec of microtremors? (7.505)

Rotational Eye Movements

When the eye moves, where is its center of rotation? (1,206)

How many of its three degrees of rotational freedom does the eye use, i.e., how many parameters fully describe eye position? (1.903)

With optically unaided (naked eye) viewing, about how many degrees from straight ahead may the eye rotate with comfort? (1.207)

With head tilt, how does average amplitude of ocular torsion compare with average horizon displacement? (5.803)

What two distinct types of rotational eye movement occur when an observer tilts the head laterally in a steady, uniform manner? (1.959) Do cyclofusional cyc movements completely compensate for a difference in tilt of left- and right-cyc images? (1.956)

Eye-Head Movement Coordination

At all vibration frequencies, how do mean eye-in-space displacements compare with head-in-space displacements? (10,418)

Why may head translation induce eye rotation? (10,418)

Up to what vibration frequency is translational eye vibration nearly the same along all three axes as head vibration? (10.418)

What must occur with head rotation for the retinal image to be stabilized? (1.928)

When observers rotate their heads while fixating a distant target with both eyes, up to how many deg/sec does retinal image position between the eyes change? What is the average retinal image speed within each eye? (1.913)

Is eye movement compensation for head rotation the same for both eyes, and is it accurate when observers rotate their heads while fixating a distant target with both eyes? (1.913; 1.958)

What is suggested by the fact that the amplitude of ocular countertorsion is a function of the sine of the angle of head tilt? (1.957)

What type of eye movement accompanies neck rotation? (1.958)

When the head is tilted in a gravitational field, why do the eyes undergo torsional movements? (1.959)

What happens to visual position constancy when optical or other devices disrupt the normal relationship between head (or eye) motion and the resultant retinal image motion? (5.1120)

Optokinetic Response

In a normal environment, are vestibular and optokinetic nystagmus congruent in direction and magnitude? (1.918)

What happens to the velocity of a pursuit eye movement with sudden exposure to a moving surround? (1.924)

How do the gains of optokinetic nystagmus and optokinetic after-nystagmus compare? (1.924)

What are the approximate values of the rise and fall time constants of optokinetic after-nystagmus? (1.924)

Vestibulo-Ocular Response

Dynamics

What is the gain of the vestibulo-ocular reflex? (1.917)

What is the time constant of the primary vestibular input to vestibular nystagmus? (1.918)

How are the directions of head and eye movement related in the vestibulo-ocular reflex? (1.917)

For what vibration frequencies does the vestibulo-ocular reflex stabilize the eye in space? (10.418) Above what head rotational velocity is compensation for velocity rather poor? (1.917)

At low frequencies (<3 Hz), does predictability of motion aid eye compensation for motion? (1.917)

What, approximately, is the maximum slow-phase velocity of the vestibulo-ocular reflex? (1.922)

For head rotation velocities of >200 deg/sec, what happens to quick-phase velocity? How long does the quick phase last? (1.922)

When an observer in the dark is not alert, what happens to the gain of compensatory eye movements? (1.926)

During rotation, are changes in gain specific to the plane within which visual information is distorted? (1.926)

For active rotational oscillations of the head that require a 36% change in gain, how long does it take for complete gain adaptation? (1.926)

Why must the gain of compensatory eye movements be varied when the head rotates? (1.926)

How does the amount of compensatory eye rotation (or gain of vestibular nystagmus) required to stabilize retinal image motion compare for near and distant objects? (1.928)

What is the mean adaptive time constant underlying the time course of declining nystagmus under constant acceleration (adaptation) and secondary nystagmus? (1.930)

What eye movement accompanies ferris-wheel rotation of the head and body about a horizontal axis? (1.958)

Visual suppression of vestibular nystagmus

Will visual suppression of vestibular nystagmus increase or decrease when continuous illumination is made intermittent? (1.918)

Is visual suppression of nystagmus greater in the pitch plane for forward or backward pitch? (1.918)

How does visual suppression of vestibular nystagmus in the yaw plane vary with frequency? (1.918)

Should the target image be moved to the retinal periphery to lessen visual suppression of vestibular nystagmus? (1.918)

What visual problems are caused by incomplete suppression of vestibular nystagmus? (1.920)

Is visual suppression of vestibular nystagmus greater when leaning the head forward or leaning it backward while rotating about a vertical axis through the head? (1.919)

When the head rotates sinusoidally about a vertical axis at a sinusoidal frequency of 0.2 Hz, does an observer have difficulty reading digits on a display? (1.920)

Effects of attention

Does relaxed attention weaken or strengthen vestibular nystagmus? (1.929)

Does increased mental alertness affect the duration of nystagmus? (1.923)

If a target must be visually fixated, is vestibular nystagmus weakened or strengthened during a mental arithmetic task? (1.929)

Reverse nystagmus

In an aircraft, when may reverse nystagmus occur? (1.921)

Is there a large discrepancy between actual and required angular eye velocity for retinal image stabilization in the roll plane, and how does the discrepancy change during rolling? (1.921)

How can a pilot minimize the effects of rotation in the roll plane? (1,921)

During aircraft spin, how well can the pilot visually follow in the pitch plane? (1.921)

At the time of aircraft recovery from a roll, what happens to angular eye velocity in the roll plane? (1.921)

How much reverse nystagmus occurs in the yaw plane on recovery from aircraft spin, and what is the presumed reason? (1,921)

What probably counteracts the reverse nystagmus for pitch and yaw after aircraft spin? (1.921)

Is roll after-nystagmus counteracted, is it substantial, and what may it cause the pilot to do? (1.921)

Postrotary nystagmus

How long must the head be rotated at a constant velocity for postrotary nystagmus to occur on cessation of rotation? What is the result of this nystagmus on compensation? (1.923)

How does duration of postrotary nystagmus vary as a function of angular head velocity? (1.923)

Is duration of postrotary nystagmus appreciably decreased by fixating a stationary target? (1.923)

Does tilting the head to the side after rotation of the body increase or decrease the duration and gain of postrotary nystagmus? (1.923)

Does practice reduce nystagmus intensity? Do subjective measurements of its duration change? (1.923)

Vibration

Transmission of Vibration

Over what frequency range is vertical transmission of vibration through the torso greatest? (10,406)

How do seating conditions affect transmission of vibration to the body? (10.401)

At frequencies >5 Hz and <60 Hz, what does contact with seat back and shoulder strap do to head motions? (10.401; 10.406; 10.407; 10.408)

What is the frequency range containing significant motion in vibration environments? (10.402)

With atmospheric turbulence, for which frequencies do particularly high vibration acceleration amplitudes occur? (10.403)

The translational cockpit vibration spectrum typically compromises what frequency range? (10.403) ÷

For frequencies below 4 Hz, is vertical transmission of vibration to the head increased or decreased by a relaxed posture? (10.406)

Above 5 Hz, is vertical transmission of vibration to the head increased or decreased by a stiff upright posture? (10.406)

In what frequency range does seat vibration cause the maximum vertical head vibration? (10.406; 10.407)

By how much may the amplitude of pitch head vibration be increased by x-axis seat vibration? (10,408)

At which frequencies do fore-and-aft seat back vibrations induce significant pitch-axis head vibration? (10.408)

Below what frequency is the head well isolated from lateral (y-axis) seat motion? (10.408)

Effects on Visual Performance

7

ALC: NO.

How do sinusoidal and random vibrations of the same root mean square amplitude compare in effects on visual performance? (10.409)

What is the effect on visual performance of vibration of the display compared with vibration of the observer? (10,409)

Will collimating a display reduce effects on vision of translational motion of eye or image? (10.409)

Above what frequency is visual detection of target vibration independent of vibration frequency? (10.410)

At a constant viewing distance, how does average vibration acceleration for perceiving blur vary with vibration frequency? (10.410)

During whole-body vibration, what causes reduced visual performance? (10.417)

Above what frequency of vibration will display collimation not be beneficial? (10.417)

With a collimated helmet-mounted sight or display, are the vibration amplitudes in pitch and yaw of the helmet in an aircraft sufficient to affect observer performance? (10.419)

Effects on Visual Display Legibility

Under conditions of vibration, upon what does reading performance depend? (10.402)

When luminance contrast is high (> 90%), what may happen to reading performance during vibration? (10.4°)

Under vibration conditions, does increased angular display size aid vision? (10,409)

For observer-only vibration at high frequencies, in what frequency range is display legibility loss greatest? (10.411)

What is the form of the functional relationship between vibration magnitude and reading errors for all but characters of large angular subtense? (10.413)

During vertical whole-body vibration, by how many horizontal character widths should small-subtense characters be separated to optimize display legibility? (10.409; 10.414) Do a large number of pixels in a symbol aid reading speed, with or without vibration? (10.415)

With and without vibration, are Huddleston and Lincoln Mitre fonts read equally fast? (10,415)

What luminance contrast and symbol size yield minimum reading errors during vibration? (10.416)

What is the mathematical relationship between reading errors and luminance contrast with vibration? (10,416)

Under vibration conditions, do reading errors increase for characters with larger amounts of high-spatial-frequency information? (10,435)

Visual Information Representation and Coding

Size

What is the advantage of using visual angle or angular subtense rather than linear measurements to describe the size of objects? (1,240)

When the line of sight is not along the optical axis of a spectacle lens, what happens to image size and apparent location of objects? (1.206)

What two elements provide a means of specifying the size, shape, and distance to any object in a scene? (5.105)

Does the height of the horizon, relative to an observer, influence size perception? (5.108)

Under reduced viewing conditions, does the subtended visual angle of an object influence size and distance judgments? (5, 104)

Do observers tend to underestimate, accurately estimate, or overestimate objective and projective size? (5.104)

In a diving attack on vehicles, how does target detection vary with target image size (or distance) and aircraft speed? (11,106)

What is the effect of element size in reading alphanumerics with pixel element displays? (11.114)

Shape and Slant

In judging perceived slant, do observers make judgments that appear to obey the rules of projective geometry? (5.113)

In estimating the slant of surfaces with texture, do observers underestimate, accurately estimate, or overestimate slant? (5.116)

With a constant element spacing on a textured surface, how does perceived slant vary as element size increases? (5.116)

Is slant judged more accurately for surfaces with regular or irregular texture? (5.116)

What is the magnitude of the correlation between perceived slant and perceived shape? (5.113)

Does shape discrimination vary systematically with area and illumination of forms? (6.311)

Orientation

Does target detection vary with target orientation? (1.624; 1.634)

What is one reason why patterns that differ only in orientation may not be readily identifiable? (6.309)

How precisely can an observer set a luminous line in the dark to the vertical or horizontal? (5.801)

What happens to the visual vertical as the head is tilted backward? (5.801; 5.802; 5.803)

How is the visual vertical influenced by returning the tilted head or body to an erect position after prolonged tilt? How do head and body tilt effects compare? (5.801)

How long after tilting the head for a prolonged time and then returning to vertical does the effect on the perceived vertical increase? (5.802)

What is the maximum advisable tilt from perpendicular to the line of sight of a television display screen when alphanumerics have to be read? (11.109)

Grouping

With familiar versus unfamiliar groupings, how do speed and accuracy in determining number of objects in view change? (7,523)

What are five Gestalt principles for predicting which elements of a display will be perceived as figure and which as ground? (6.301)

How does the size of an area influence preference for seeing it as figure, rather than ground? (6.301)

Color

By how many degrees do the optical and visual axes of the eye differ? What does this angular deviation do to the apparent distances of objects of different color? (1.209)

When display density is high, what is the advisable maximum number of color code levels? (7.513; 11.329)

In a system that displays television imagery of terrain, symbols are to be overlaid on the scene via computer to represent objects of various types. For these conditions, will the use of colored symbols enhance operator speed in finding targets? (7.519)

For what color stimuli is the visual field widest and response time shortest? For what color is the field narrowest and response time longest? (11.204)

As ambient illumination level increases, what happens to reaction time and color-naming errors for signal lights? (11.406)

How does reaction speed to red and green signals compare with that to yellow and white signals? (11.406)

What are recommended colors for alerting or advisory signals? (11,401)

How do response times compare for compatible and incompatible control-display arrangements? Is color coding of lights and switches recommended for either condition? (11.206) In an alphanumeric display for use in a high ambient light environment, how do red LED characters compare with green ones of equal luminances in accuracy of character identification? How do larger, less luminous elements compare with smaller, more luminous ones? (11,123)

In selecting pointer, background, and panel lighting colors, which color combinations yield highest accuracy in reading with various lighting conditions? (11.125)

In designing a circular dial, is it useful to add color contrast to a dial of a given achromatic contrast when using (1) light symbols on a dark background and (2) dark symbols on a light background? (11.124)

(See Also: Color Sensitivity)

Depth

Cues to depth

How good a depth cue is eye convergence? (1.808)

What factors can characterize perspective structure in a display? (5.105)

How does vertical position influence distance perception? (5.901)

When a moving observer is attempting to judge relative distances by using motion parallax, what is the function of visual fixation point? (5.902)

With central vision, what distance cue is dominant up to 6.4 meters? (5.904)

How do highlights and shading, respectively, indicate the surface configuration of objects? (5.901)

How can surface texture aid in depth discrimination? (11.221)

With a moving target, what happens to apparent position of the target in depth when luminance is different in the two eyes? (5.931)

For static peripheral viewing, up to what distance are stereoscopic cues effective? What is the dominant cue at longer distances? (5.904)

What are the response limits for lateral disparity? (1.952)

For observers with excellent stereoacuity and widely spaced eyes, up to what distance is retinal image disparity an effective depth cue? (5.905)

Under what natural viewing conditions do vertical retinal image disparities arise? (5.906)

How high can retinal disparity be, when eye movement is restricted, before judged target depth departs from predictions based on parallax geometry? (5.916)

At large retinal image disparities where targets are seen as double and accurate depth judgments are not possible, what judgments can be made, provided stereoscopic depth perception is still possible? (5.930)

Are hysteresis effects as pronounced for vertical disparity as for horizontal disparity? (5.937)

Stereoaculty

What stereoacuity tests are commonly available? (5.917)

Above what illumination level is stereoaculty at a maximum? (5.918; 5.919)

How rapid can motion in depth be before reducing stereoacuity? (5.918)

What effect on stereoaculty is caused by the presence of depth reference cues? (5,922)

Are results similar for stereoacuity when measured with stereoscopic targets and with real objects? (5.917; 5.929)

<u>Motion</u>

ć

Motion detection

How does sensitivity to vertical-axis movement compare with sensitivity to horizontal-axis movement? (5.206)

In general, is motion detection improved more by increasing illumination or by increasing target exposure time? (5.207)

When a moving pattern has no unique parts, what may be the effect upon detection of motion direction? (6.316)

Apparent motion

What conditions of flash duration, temporal separation, and spatial separation induce apparent motion? (1.938; 5.401; 5.402; 5.403)

Is there a consistent tendency to see apparent motion between elements of like configuration? (5.402)

In apparent motion where several paths are possible, how important to path selection are feature properties of stimulus elements? (5.402)

In stroboscopic motion, how does critical sampling frequency vary with velocity? (5.404)

Relative motion

What is the least discriminable angular velocity difference between two moving objects? (5.203)

Does the presence of reference stimuli improve detection of object-relative motion? (5.203)

For a target moving against a textured background, what is the minimum detectable angular velocity and how does it compare with that against a featureless or dark background? (5,201)

For target paths of equal length, can observers accurately match target velocities? (5.203; 5.210)

When optical flow arises from observer motion, how does an object's flow vary with its distance from the observer? (5.502)

From what point does the optical flow appear to expand outward? (5.502)

For simulated aircraft landings, how much assistance in determining aim point is provided by the optical flow pattern? (5.102)

In simulated aircraft landings, what pilot judgment (distance, height, or glideslope angle) is affected by amount of detail in visual scenes? Is judgment better with more scene details? (5.103) Can linear motion of the visible environment, such 4s a moving or swinging room, induce self-movement? (5.501)

Collision prediction

When an object is approaching from straight ahead, does amount of error in estimating collision time vary with approach velocity? (5.214)

When observers must judge the probability of collision of two objects on intersecting paths, and one path is occluded before the intersection point: (a) What type of object motion yields the most accurate prediction? (b) Is prediction accurate when one object rapidly slows down? (c) When one target is slowing down or speeding up, how is predicted collision time affected? (5.213)

When two small aircraft are on a collision course, does the probability of one aircraft's detecting the other increase or decrease as crossing angle increases? (7.613)

Text

Dialogue design

What are some special recommendations for the design of formal query languages relative to (1) layering, (2) semantic confusion, and (3) term specificity? (11.315)

In designing a query language, what are some general recommendations for (1) data organization, (2) quantifiers, (3) query feedback, (4) abbreviations, and (5) dialogue transaction? (11.315)

What are some special recommendations for the design of informal query languages relative to dialogue clarification and use of quasi-natural language? (11.315)

What are some considerations in designing sequence control for dialogue? (11.319)

What are some guidelines for error detection, message design, and error correction? (11.320)

In presenting data in person-computer dialogue, what are some recommendations for (1) display of text data, (2) display of alphanumeric data, (3) multicolumns displays, and (4) grammatical style? (11.326)

In presenting numeric data, what are some recommendations for formatting numerical information to facilitate comprehension and comparison of the data by the user? (11.325)

In presenting tabular data, what are some guidelines for (1) formatting data into lists, and (2) justification of lists? (11.327)

Character font size and spacing

What is the probability of correctly reading alphanumeric and geometric symbols on CRT and large-screen projected displays with different modular organizations, exposure times, and visibility? (7.109)

Do 5x7 and 7x9 pixel symbols produce an equal number of errors and equal reading speed? (10.415)

What is the minimum vertical symbol resolution, in TV lines, required for high accuracy in character recognition and how does accuracy vary with angular size of characters? (11.108) For CRT alphanumerics, what is the maximum allowable off-axis viewing angle? the recommended minimum number of TV lines per character? the recommended minimum angular subtense of characters? How does bandwidth influence legibility? (11.109)

What is the preferred resolution for television-displayed characters in terms of scan lines per symbol height? (11.111)

What stroke widths relative to character width of symbols on television are best for legibility (accuracy) and reading speed? (11,112)

On fixed displays of alphanumeric characters, what range of active area (i.e., element size/inter-element spacing), is acceptable in unstressed conditions? What range is acceptable in difficult viewing conditions? (11.115)

With dot-matrix displays, how does text reading rate vary with the ratio of element size to element spacing? (11,116)

With and without vibration, are Huddleston and Lincoln Mitre fonts read equally fast? (10.415)

Do a large number of pixels in a symbol aid reading speed, with and without vibration? (10.415)

Reading

How does the shape of elements (dots) in a pixel display influence search time and reading time, and what shape is best? (11.207)

What are the characteristics of eye fixations and saccades text reading? (8,101)

In reading, what is the average duration of eye fixations? (8.116)

During reading, as viewing distance increases, what happens to fixation duration? (8.111)

In reading, how does eye fixation duration compare for long and short words? (8.113)

In reading, does average number of eye fixations per word increase with word length? (8.114)

When reading, do saccades generally fall on blank spaces? (8.116)

Pictures vs, words

How do pictures and words compare as to speed with which they can be categorized? (8,106)

On the average, can a presented picture be named as rapidly, as a presented printed word can be pronounced? (8.106)

Numeric Representation

For scales with various spacing between numbers, what is the approximate number of graduation marks above which reading errors no longer appreciably decrease? (11.212; 11.214)

For a circular dial, is accuracy maximized during interpolation by a large number of minor graduation marks? (11,215)

How much time is required to read semi-circular scales and what accuracy can be expected? (11.216)

How much time is required to read counters and what accuracy can be expected? (11.217)

What are the design guidelines for graphic presentation of (1) labels, (2) axis subdivisions and scales, (3) displayed values, (4) symbols? (11.328)

Binocular Displays

Binocular vs. Monocular Vision

What is probability summation in vision, and what does it imply? (1.801)

How do contrast sensitivity, detection of weak lights, visual acuity, and form recognition (in simple displays) compare for binocular versus monocular vision? (1,801)

Under binocular rather than monocular viewing conditions, how much does contrast sensitivity improve? (1,802)

When the luminances in the two eyes' visual fields are very different, what is the effect upon binocular brightness? (1,803)

How do monocular approaches to landing an aircraft compare in height and in steepness to binocular landings? (5.101)

How does workload compare for monocular and binocular aircraft landings? (5.101)

How does relative accommodation compare for monocular and binocular viewing with a target oscillating in depth? (1.229)

How does pupil size with both eyes stimulated compare with pupil size when only one eye is stimulated? (1.232)

Geometrical Considerations

What is the range of interpupillary distances (IPD) found in the adult population? (1.208)

What happens to interpupillary distance when looking into an instrument whose optical axes diverge so that the eye axes must converge? (1,208)

In using an optical device with an exit pupil, where should the exit pupil of the device be located relative to the eye? (1.209)

What is the formula for convergence angle? (5.905)

How is convergence in diopters obtained from convergence in radians? (1.808)

Image Alignment

What conditions produce binocular rivalry? (1.804)

Under what conditions may binocular suppression occur? (1.807)

When the images in the two eyes are too far out of alignment to permit fusion, what may happen to target appearance? (1.813)

What are the maximum recommended tolerances, based on comfort in use, for vertical and horizontal misalignment? for eye convergence and divergence? (1.813; 5.911)

With axial misalignment of a binocular device, how does alignment vary over the field of view? (1.813)

What is the largest recommended vertical disparity for displays? (5.906)

Is double vision (diplopia) due to vertical disparity more disturbing and uncomfortable with complex or real scenes than when backgrounds are homogeneous? (5,906)

Auditory Displays

Speech Intelligibility

Message Context

In a noisy situation, can context aid message reception? (7.208)

Under difficult listening conditions, why are sentences more intelligible than isolated words? (8.301)

In noise, does the recognition of common words exceed that of rarely used words? (8,308)

Are effects of the recognizability of words due to commonality and to word length independent or dependent? (8.308)

Speech Interruption

What happens to the intelligibility of interrupted speech as the speech-time fraction increases? (8.402)

Age

At what age does speech perceptibility begin to markedly decline? (8.401)

Speech Level and Playback Speed

For a high-quality communication system, how much dynamic range is needed, and how much is sufficient for practiced talkers and listeners? (8.203)

What is the speed range over which recorded speech can be played back with little effect on intelligibility? (8.404)

Signal-to-Noise Relationships

What happens to speech intelligibility when speech level exceeds 100 dB? (8.305)

How does recognition of speech vary with signal-to-noise ratio? (8.305)

For speech in noise, how much improvement in intelligibility can be expected with increased vocal force? (8.312) When targets appear double due to large image disparity, does ability to accurately localize targets in depth cease? (5.930)

How does the maximum tolerable rotational misalignment of a stereoscopic display compare for displays with almost no details and for displays with considerable detail? (5.913)

In a stereoscopic display, how does tolerance for rotational misalignment vary with target size? (5.913)

Can the two eyes rotate relative to each other to compensate for rotational misalignment of stereoscopic displays? (5.913)

Phase

Putting speech out of phase in the two ears without altering noise is equivalent to increasing speech power by what amount? (8.314)

Up to how much is word intelligibility improved by having signal or noise 180 deg out-of-phase in the two ears rather than in phase? (8,314)

Spatial Separation

What spatial separation of signal and noise sources yields best intelligibility? (8.314)

How does accuracy in responding to one of two simultaneous auditory messages vary with spatial separation of the messages? (7,210)

How does speech intelligibility compare when speech and noise appear to arise from the same location and when they seem to arise from different locations? (8.314)

Masking characteristics of noise

What kind of noise is the best masker for speech? (8,306)

In general, does high-frequency noise mask the low-frequency components of speech? (8.306)

When noise is more intense than speech, which is the better masker, low-frequency or high-frequency noise? (8.306)

When noise is less intense than speech, which is more effective as a masker, low-frequency bands, or midrange to high-frequency bands? (8.306)

For a speech message, is a speech distractor more or less effective than noise? (8.307)

Earplug Use

For very high noise levels, do earplugs aid intelligibility? (8.312)

For noise that raises the signal threshold at least 60 dB, do earplugs increase speech intelligibility? (8.316)

For relatively quiet conditions, do earplugs decrease intelligibility of speech? (8.316)

How much can earplugs designated for a specific noise spectrum aid intelligibility? (8.316)

61

the second second second

At all signal-to-noise levels in a reverberating room, at what noise level do earplugs aid rather than hinder speech intelligibility? (8.316)

Techniques for Improving Speech Intelligibility

What are seven methods to improve the intelligibility of speech in noise? (8.304; 8.312)

Does use of a smaller set of words (vocabulary or alternatives) increase intelligibility in noise? (8.309)

For speech in noise, how much improvement in intelligibility can be expected with repetition? (8.312)

Is intelligibility affected when speech is clipped after it is mixed with noise? (3.313)

How much of the speech wave can be clipped off before listeners fall below 90% correct identification of isolated words? (8.313)

In quiet conditions, up to how much peak clipping can occur without decreasing intelligibility? (8.313)

Does having the noise and speech come from different locations aid intelligibility? (8.315)

Speech Processing

Characteristics of Speech Signals

What are two ways of describing a spectrum envelope of speech? (8.201)

In speech analysis, which acoustic invariants are sought? (8.201)

Can individual components of speech be isolated by a spectrum envelope? (8.201)

In speech, most of the energy falls below what frequency? (8.201)

At frequencies over 600 Hz, what happens to speech energy as frequency increases? (8.204)

What is the frequency range in which the intensity of human speech is greatest and in which 300 Hz band is speech energy concentrated? (8.204)

At 1 m from a talker, what is long-term RMS speech pressure in dB for whispering and for shouting? (8,203)

At 1 m from a talker, what is the dB range from minimum normal level to maximum normal level for peak instantaneous levels, and how much does it vary across talkers? (8.203)

Which sounds are on the average the loudest, vowels or consonants? (8.203)

On the average, how much less are measured speech intensities for females than for males? How do they compare in the 100- 1000 Hz range? above 1000 Hz? (8.204)

Why do analyses of speech spectrograms usually concentrate on consonants? (8.201)

What is the range of duration of vowels/sec and consonants/ sec in speech? (8.201)

In normal speech, what is the range of phonemes/sec? (8.201)

Which have rapidly changing aperiodic elements, vowels or consonants? (8.201)

How do glides compare with vowels in length and in intensity? (8.205)

Speech Production

At normal rates of speech, about how many times a second do lips and tongue change position? (8,201)

What is the usual rate of laryngeal pulses/sec for males and for females? (8,201)

How do fricatives and stops compare in manner of production? (8.205)

What are the joint effects of the number of words in the response and the number of syllables per word in a reaction time task? (8,208)

How much does response time increase for each additional word required in a response? (8,208)

Non-speech Signals

Signal Detectability

For a 1000 Hz tone at 20 dB or above, what is amplitude resolution (minimum perceptible intensity difference)in dB? (5.1001)

For a reference of $0 dB = 0.0002 dyne/cm^2$, what is the dynamic range in dB of hearing? (5.1001)

For what pure tone frequency is sensitivity greatest? (2.301)

From 20-1000 Hz and above 1000 Hz, respectively, what is auditory frequency resolution? (5.1001)

With earphone listening, does reversing the phase of the noise or of the signal greatly enhance signal detection in noise? (2.314)

How does the minimum audible pressure compare for tones above and below 6000 Hz with free-field versus earphone listening? (2,302)

Does signal detectability vary when signal and noise come from different locations? (8.301)

Effects of duration

How does discrimination of the duration of noise bursts vary with signal bandwidth, amplitude, and waveform? (2.503)

Which is more easily integrated into a single percept, simultaneous signals from two locations? signals from a single location? signals separated in time? (6.401)

By how large an interval can two sequential auditory stimuli be separated and still be heard as a single, fused sound rather than as two sounds? (6.407)

How short must the interval be between two brief sounds for the sounds to be heard as distinctly separate? (6.408)

A REAL OF STREET

Does slowing presentation rate aid in hearing a sequence of tones as a single coherent series? (6.403)

Effects of interaural phase

Are interaural phase effects more pronounced at higher or at lower signal-to-noise ratios? (8.314)

About how much lower are binaural thresholds than monaural ones? How does this difference vary with frequency? (2.301)

How can interaural phase differences between signal and mask affect signal detection? (2.306)

Does monaural or binaural noise increase more rapidly with sound pressure level? (2.608)

In listening for a signal with noise present, under what conditions do interaural phase effects occur? (2.609)

Does increasing the interaural phase difference of a signal and a distractor affect intelligibility? (8,301)

Underwater listening

How do absolute underwater sound thresholds compare with those in air? (2.301)

What happens to the difference between underwater and inair hearing thresholds as frequency increases? (2.304)

Masking and Interference

Up to how much attenuation at one car, relative to the other ear, can be caused by the sound shadow of the head? (2.801)

How does pressure on the cars from earphones induce lowfrequency masking noise? (2.302)

Which masks more effectively, a sound lower or higher in frequency than the sound to be masked? (2.306; 2.309; 8.301)

How does masking by narrow-band masks and wide-band masks vary with signal delay? (2,306)

How wide apart can two tones be and still produce strong beats with each other? What does this do to detectability? (2.309; 8.301)

To increase signal masking in noise, should wide-band noise (200-400 Hz) be used, or is a low-frequency band of the same power better? (8.306)

How much masking may be obtained when signal and mask are presented to opposite ears? (2.309)

For signals affected by a mask, how does threshold vary with signal frequency? (2.308)

How do pulse and steady-state masks compare in effectiveness? (2.313)

What is interaural masking, and where does the mask interfere with the signal? (2.313)

Does interaural masking show symmetry with frequency? (2.313)

For how long after mask presentation does masking continue? How does it decay within that time? (2.313)

Echoes

In normal rooms, by how much time do echoes follow original sounds and how much are they attenuated from the original signal? (2.817)

By how much time must an echo follow a sound for it to be heard as a separate or independent sound? (2.817)

Environmentally Induced Shifts in Listener Sensitivity

What does exposure to sounds do, temporarily, to sensitivity to nearby frequencies? (10.311)

For what signal frequency relative to the noise center frequency, does maximum temporary threshold shift (TTS) occur? (10.311)

How does temporary threshold shift vary with exposure duration? (10.311)

How does degree of temporary threshold shift vary with sound pressure level (SPL) of sounds such as white noise, pulsed tones, clicks, or gunshots? (10.312)

Exposure to low-frequency (<2000 Hz) noise may cause a permanent loss in sensitivity for what range of frequencies? (10.313)

What three factors should be considered in assessing the risk of permanent damage to hearing from sound exposure? (10.313)

Does broadband or narrow-band noise produce more temporary threshold shift? (10.313)

Below what frequency do pure tones increase temporary threshold shift? (10.313)

How does noise-induced permanent threshold shift vary with exposure intensity and with years of exposure? (10.314)

How does hearing loss vary with the frequency and bandwidth of the noise inducing it? (10.314; 10.315)

Exposure to what kind of noise produces the greatest hearing loss? (10.314)

After how many years of noise exposure may hearing loss level off? (10.315)

Recovery

How quickly does recovery from temporary threshold shifts begin after noise stops, and what is the time course of re-covery? (10.311)

About how many hours may be required for complete recovery from long-term exposure to 4.0 Hz-centered noise? (10.313)

Susceptibility

Does degree of an individual's hearing loss at one frequency permit prediction of susceptibility to loss at another frequency? (10.315)

Localization of Signals

What are the two main cues for localizing sounds? (2.810)

What is the shape of the region within which sound source localization is confusing? (2.805)

Where in the sound spectrum are front-back localization errors most common? (2.813)

Under free-field conditions, where on the horizontal plane are sound localization errors smallest? (2,813)

What does occluding one car do to the perceived locus of sounds? (2.810)

For wide-band noise and for narrow-band signals, how does localization error compare for both ears versus one ear? (2.810).

Do echoes normally interfere with localization of sound sources? (2.817)

When visual and auditory information on localization is contradictory, how much can vision bias hearing? (5,1006)

When optical devices produce visual field displacement, causing a discrepancy between visual and auditory localization, do sounds then seem to come from the apparent visual sound source? (5.1127)

Does it aid accuracy of reception of one of two simultaneous auditory displays to give visual cues to message source location? (7,210)

With the head fixed in position, how does sound source localization change when listeners are blindfolded? (2.815)

How do earphones affect the perceived location of sounds? (8.314)

Is there any perceptual adaptation to an artificially reversed auditory space? (5.1127)

Intensity cues

For what sound frequencies is interaural intensity difference an important cue to sound localization? (2.803)

Above what sound frequency does the human head provide an effective shadow so that interaural intensity differences can serve as a primary cue for sound localization? (2.804)

Vestibular Displays

Vestibular Sensitivity

What is the absolute threshold of the vestibular sense? (5,1001)

What is the range of input frequencies for which cupula displacement is a function of head velocity? (3.203)

By how many degrees may cupula di-placement lead or lag head velocity? (3.203)

What illusion may be produced by linear acceleration? (3.210)

How well can people detect constant velocity in the absence of visual cues? (3.210)

Vibration

Below how many m/sec² are vibration magnitudes not perceptible? (10.401) Temporal cues

What is the maximum possible difference in time of arrival to the two ears of sounds from a small sound source? (2.801)

Up to what frequency is interaural time-of-arrival difference an important cue in locating a pure tone? (2,801)

What is the minimum duration of sounds for which head movements can aid localization? (2.801)

For a pure 3900 Hz tone with only interaural time differences as a cue, how well can listeners locate sound sources? (2.808; 5, 1006)

What can be done to high-frequency complex stimuli so that a listener can extract time-of-arrival differences to determine the location of a sound source? (2.808)

Pitch (Signal Frequency)

Other things being equal, how does pitch vary with changes in frequency? (2.701)

Loudness (Signal Intensity)

How does loudness depend on bandwidth? (2.606)

How does loudness of tones heard in the two ears compare with loudness when only one ear is used? (2.601; 2.608)

For what repetition rates does a pulse train sound louder than a continuous sound of equal total energy? (2.610)

What is loudness adaptation, and how does it differ from fatigue and habituation? (2.612)

In an aircraft, at which noise level in dB does noise change from acceptable to uncomfortable? (10.302)

Between 2 and 100 Hz, for both seated and standing observers, what is the approximate threshold in m/\sec^2 root mean square for perception of whole-body vibration? (10.427)

Are seated subjects more or less sensitive to horizontal (xand y-axis) vibration than standing subjects? (10.427)

Approximately how much does vibration frequency have to change to be noticeable 50% of the time? (5,1001)

What vibration magnitude and duration will generally cause severe discomfort? (10.401; 10.402; 10.426; 10.428; 10.430)

At and above what level are vibration magnitudes assumed to be dangerous? (10.401; 10.402)

Does sustained normal acceleration affect vibration transmission through the torso? (10.406)

At what frequencies are local vibrations to the hands associated with circulatory, bone, joint, muscle, and nerve injuries? (10.402)

(See also Visual displays: Transmission of vibration)

Acceleration

1 1

ñ

As positive (toe-to-head) accelerations increase from 1-4 g do both the fovea and the periphery become less sensitive to contrast? (10,901)

What happens to contrast sensitivity as either longitudinal acceleration (toe-to-head) or transverse acceleration increases? (10,904)

For the seated subject, are physiological limits lower for vertical or transverse acceleration? (10.903)

With vertical acceleration of a seated subject, what happens to vision? (10.903)

At what acceleration level is reading of aircraft instruments potentially affected? (10,905)

Under high illumination (150 cd/m²), what happens to errors in reading aircraft instruments as acceleration increases up to 4g? (10.905)

If acceleration last more than 6-7 seconds, how much does acceleration tolerance increase? (10.906)

With positive g acceleration of 4-6 seconds, at what levels does (a) loss of peripheral vision occur, (b) blackout occur, and (c) unconsciousness occur? (10.406)

During tolerance testing for positive g acceleration, up to how many multiples of g have been used for short durations with live human subjects? (10.906)

How do thresholds for direction of motion and sensation of tilt compare? (3.206)

What is the best method for exposing subjects to forces in excess of one g_n for long periods of time? (3.206)

Body Rotation

If an observer's head is tilted forward, while rotating around a vertical axis, what will be experienced? (3.204)

What sensation is perceived with deceleration following prolonged rotation? (3.210)

Under what condition may body tilt not be perceived? (3.210)

Can an illusion of self-motion be induced in the absence of a visual input? (5.503)

As gravitational-inertial forces along an observer's long body-axis increase, what do stationary objects appear to do? (5.504)

If the observer in a centrifuge faces toward or away from the axis of rotation, in what plane do vertical visual objects appear to tilt? (5.505)

Perceived vs. gravitational vertical

What happens to the visual vertical as the head is tilted backward? (5.801)

How is the visual vertical influenced by returning the tilted head or body to erect after prolonged tilt? How do head and body tilt effects compare? (5.801)

What does tilting the head do to perceived tilt of vertical lines? (5,802; 5,803)

Cutaneous (Tactile) Displays

Cutaneous Sensitivity

What is an adequate stimulus for pressure on the skin? (3.101)

How widely spaced must two points be on the thigh or on the fingertips to discriminate one point from two points? (two- point resolution) (3,101)

For which frequencies of a vibratory signal is the base of the thumb most sensitive? (3.108)

How long should tactile pulses be to optimize detectability for cueing purposes? (3.116)

When two tactile pulses are physically separated and must be perceived as discrete, how close in time can they occur? (3.118)

Pattern Discrimination

Is the skin capable of acute spatial resolving power? (3.101)

For vibrotactile pattern perception how does accuracy of perception compare for static presentation versus other modes? (6.502; 6.503)

How does identification accuracy compare for equal-sized characters for Braille and vibrotactile presentation? (6.502; 6.506)

How does identification accuracy for vibrotactile letter patterns vary with intensity for short and for longer presentation times? (6.504)

When vibrating pins present letters to the fingertips, how does accuracy compare using one finger versus spreading the pattern over two fingers? (6.507)

In discrimination learning of vibrotactile patterns that vary in locus, duration, and intensity, how much practice is required to attain \sim 90% accuracy? (6.510)

In discriminating two-dimensional shapes, how well can alphabet characters be discriminated by active fingertip motion versus touching without motion? How well are geometric outline shapes discriminated by moving the palm over the surface? twisting an object in the palm? with target resting on the palm? (6.607)

What is the effect on perceived roughness as skin temperature changes? (6.604)

How does the judged roughness of a surface of constant texture vary as the shear force parallel to the surface decreases? (6.605)

Thermal Sensitivity

How long can a sensation of cold continue to increase? (3.101)

Controls

Feel

Use of Gloves

If controls are used while wearing gloves, what effects may be expected on operator performance with various types of controls? (12.426)

When speed of operation is important, how do different types of gloves compare for different types of controls? (12,427)

How do gloves influence the maximum torque that can be applied to rotary controls with various control orientations and knob diameters? (12.428)

When keyboard data entry is required while wearing gloves, how important is auditory feedback? What key travel and resistance should be considered when both speed and accuracy are important? (12,429)

How does glove-wearing influence the discriminability of fluted knobs? How well can a glove wearer discriminate knob rim surface textures? (12,430)

Coding of Controls

What are the major coding methods used for controls, and what are their advantages and disadvantages? (12.424)

When pushbutton controls are used, are there known shapes for developing coding sets that have high discriminability by touch alone? (12.425)

When felt by hand, (1) how is the curvature of a convex object's horizontal edge judged relative to its true curvature, and (2) how is the curvature of a concave object's edge judged relative to its true curvature? (6.609)

When continuous control rotary knobs are used, how much must they differ in diameter to avoid confusion between them? (12.417)

When rotary selector controls are used under conditions where they must be identified and adjusted without looking at them, is a wide range of shapes available that require little or no learning? In terms of total operating time, are there significant differences between coded and non-coded controls? (12.418)

When a rotary control is used under conditions where it cannot be seen, how do straight-sided and tapered knobs compare in setting accuracy? (12.419)

Control Placement and Grouping

As a practical rule, how far apart should controls be spaced

How quickly does adaptation to warmth reach an asymptote? (3,101)

in front of the operator? in areas to the back and sides of the operator? (9,208)

In designing a workstation, what are the principles for grouping and arranging controls for optimizing operator performance? (12,301)

In designing a system that has both displays and controls, how should controls be arranged to ensure unambiguous associations of controls with their displays and predictable display movements with system response? (12,302)

In a system containing multiple controls of various types, what are the recommended minimum separations between them by type of control? (12.303)

In designing workspaces for standing and for seated operators, what are the reach envelopes for placement of controls? (12.304)

Hand-activated Controls

Pushbuitons/Legend Switches

When pushbutton controls are used, how does error rate vary with the diameter and orientation of the pushbuttons and the space between them? (12,401)

What are the human design factors for legend switches, and what are the specific design requirements for them? (12,403)

In designing transilluminated pushbutton indicators to be used in low ambient illumination where rapid reading is essential, how do white or red colors compare with green or amber for speed of response? (12,402)

Keyboards/Keysets

How important are word arrangement and keyboard position in data entry? (11.318)

In terms of operator speed and accuracy in data entry, how do calculator keyboard and telephone arrangements compare? (12.406)

How do conventional and membrane keyboards compare in terms of operator speed and accuracy? (12.407)

In selecting among different keyboard arrangements, what arrangements will be expected to yield best performance in terms of speed and accuracy? (12.408)

What range of keyboard slope is acceptable? (12,409)

In designing keyboards for data entry, how do speed and accuracy of use vary with key size, required activation force, key displacement, and feedback that indicates activation? (12.410) What are some of the design considerations for computerdriven control/display panels and multi-function keyboards? (12.411)

Does level of vibration affect performance under vibration with decimal input devices? (10,424)

How do ten-button keyset, rotary controls, and thumbwheels compare, with and without turbulence, and what would be a desirable key activation pressure for the keyset keys? (12.412)

How, in terms of speed, accuracy, and operator preference, do ten-button keyset, matrix keyboard, vertical levers, and rotary selectors compare for data entry? (12.415)

Under vertical axis vibration at 0.17 Hz with a magnitude of 0.24 m/sec^2 , is performance in keyboard digit punching affected by the vibration? (10.425)

Toggle Switches

i.

Ť

When toggle switches are used, how does error rate vary with the spacing between switches, the switch orientation, and the direction of throw? (12.404)

What system factors influence toggle switch activation time, and how does activation time vary with them? (12,405)

Dials and Rotary Selectors

When rotary switch selectors are to be used, what are the design requirements for scale/pointer, positioning, and shape? (12.413)

When rotary control knobs are used, how does performance vary with the separation between control knob edges and with knob diameter? (12.418)

When dials are read at leisure, how does reading accuracy vary with dial size? (11.213)

Under quick check conditions, what dial size is optimal? (11,213)

For all dial sizes, how does error vary as scale intervals are made smaller? (11.213)

When concentric (ganged) continuous rotary controls are used, how does operator performance vary with knob thickness and diameter? (12.420)

Cursor Controls/Joysticks

For fine continuous positioning control of a cursor, what are some available design options? (11.321)

How do commonly available cursor control devices compare in cursor positioning speed and accuracy, and will device selection involve a speed/accuracy tradeoff? (12,422)

What type of joystick is best for position control of a cursor on a display? (9.201)

Comparisons Among Controls

In selecting a control type for data entry, how do rotary selectors, thumbwheels, and digital pushbuttons compare in operator speed and errors? (12,414)

How do ten-button keysets, rotary controls, and thumbwheels compare, with and without turbulence? What would be a desirable key activation pressure for the keyset keys? (12.412)

How, in terms of speed, accuracy, and operator preference, do ten-button keyset, matrix keyboard, vertical levers, and rotary selectors compare for data entry? (12.415)

During vibration, do subjects prefer the pushbutton matrix or the thumbwheel array, and how do these compare in speed and accuracy? (10,424)

What are the advantages and disadvantages of touch screens as data input devices across different design approaches? (12.423)

Why, during whole-body z-axis vibration, is pursuit tracking with a rotary control no better than with a joystick? (10.423)

Warnings and Alarms

Visual Alarms

What happens to detection probability as the number of possible signals increases from one to four? (1.627)

By how much should a visual warning precede a visual signal to reduce reaction time? (5.1014)

What is the probability of correctly responding to annunciators and discrete status lights? What are some of the factors affecting response time? (7.107)

What are some factors affecting the failure to respond to annunciator lights? How do failure probabilities vary with increasing number of annunciators? (7.115)

What must be avoided to make a warning signal salient enough to attract attention? (11.402)

Coding

For selection of information coding techniques, what are the recommended applications, limitations, and design guidelines for the following code types: (1) color, (2) shape, (3) blinking, (4) brightness, and (5) alphanumeric? (11.329)

What are the recommended colors for signals that are highpriority alerting? cautionary? advisory? (11.401)

How do reaction times vary to colored signal lights? (11,406)

For warning signals, where warning is given by turn on (onset) or turn off (offset) of lights, which gives the most rapid response for foveal presentations? (11.405)

Brightness

What is the minimum brightness recommended for visual alerting signals relative to other visual displays? (11,401)

Does the surround brightness level at day or at night influence detection time or speed for warning lights? (11.408)

Size Specifications

What is the recommended height-to-width ratio and stroke width for warning signal legends? (11,401)

What is the minimum recommended legend height for warning indicators? (11.401)

For some messages, at what height in degrees does reaction time to a warning-message character no longer decrease? (11,409)

Under normal operating conditions, how important is caution warning-light size? (11.409)

Under worst-case conditions, what happens to reaction time as warning-light size increases? (11.409)

Position in the Field of View

How close to the operator's line of sight should warning signals be? (11,401)

If a master caution light is used, does location of a light nearer the center of the field of view result in quicker detection? (11.408)

What additional equipment is recommended when visual signals are located in the peripheral visual field? (11,401)

Auditory Alarms

Tone

Does separating sound sources aid attention to one of them? (7.209)

For an auditory choice reaction time task, will preceding the auditory signal by an auditory warning improve performance? (5, 1014)

Is selective attention possible for integral stimulus dimensions, such as loudness, pitch, and timbre? (7.206)

Does a more intense warning signal decrease reaction time? (9.108)

For what auditory frequency is detection better in the dark than in the light? (5.1004)

For auditory alerts, what is the recommended frequency range of multiple frequencies? (11.401)

How far above the amplitude of the masked threshold should the amplitude of an auditory signal be? (11.401)

If an auditory warning signal is not directional, should it be presented to both ears? to the dominant ear? (11.401)

Does use of a two-tone, warbling, master auditory warning signal yield reaction times shorter than a one-tone master or visual master alone? (11.413)

Voice

In general, how does response speed to most voice warnings compare with that to tone warnings? (11,416)

What should precede voice messages? (11.401)

What is recommended about the language and phraseology of voice signals? (11.401)

How do response times compare for semantic (contracted sentence) and a shorter keyword version of a voice warning message? (11.417)

What is the effect on speed of reaction of a waying tone preceding either a semantic or a keyword voice warning when time is measured from start of event? (11,417)

Tactile Alarms

Why are tactile alerts not recommended? (11,401)

For a vibrotactile warning system, does sensitivity of the wrist compare favorably with that of different locations other than the head? (3,106)

Combined Warning Displays

Multiple-Modality vs. Single-Modality Displays

How does detection during vigilance with both visual and auditory (simultaneous) signals compare to that with either alone? (7.410)

How does reaction time for combined auditory and visual signals compare with that for visual signals only? (5.1013; 11.415)

Does pairing a visual stimulus with an auditory stimulus decrease reaction time? (5.1012)

Does it aid reception of simultaneous auditory displays to give visual cues to message source location? (7.210)

Auditory vs. Visual Precedence

For how long should warning signals be presented? (11.401)

In designing guidelines for alerting signals, what is the basis for assigning priority to signals? (11.401)

What does an auditory signal preceding a visual signal do to reaction time, and what should be the interval between them? (5.1014)

What should be the time order of onset of master visual and master aural alerts? (11.421)

Interaction Effects in Audio-Visual Displays

What effect does moderate auditory stimulation have on white light sensitivity? (5.1003)

STATISTICS STATISTICS

Can an auditory stimulus influence sensitivity to a visual stimulus, even though no response to the auditory stimulus is required? (5.1003)

With either visual or auditory warning, what happens to reaction time when warning signal strength is increased? (5,1015)

What does a visual signal following an auditory signal do to reaction time? (5.1014)

Memory

What position in a visually presented list yields the poorest recall? (4,102)

How does the time taken to switch from element to element in a visual display compare with switching time in memory? (7,218)

In about how many seconds after an observation does an observer's memory of it become seriously deficient? (7,316)

If the items in a heard list are acoustically similar, does this help or harm recall? (4, 101)

What position in a heard list yields poorest recall? (4.102)

How does auditory presentation of an additional item before presentation of a list (a prefix) affect item recall? (4.102)

Learning

What does the power law of learning say about the effect of practice on the instantaneous rate of learning? (4.201)

How does giving participants knowledge of results (feedback) affect performance in motor tasks? (9.404)

Attention and Allocation of Resources

Selective Attention

How does selective attention performance compare with divided attention performance? (7.216)

Is selective attention possible for integral stimulus dimensions, such as loudness, pitch, and timbre? (7.206; 7.213)

Does separating sound sources aid attention to one of them? (7,209)

When the type of textual material of target and distractor differ, is performance improved? (7.209; 7.213)

Does presenting targets and distractors in different sound frequency bands aid attention to targets? (7.209)

 \mathcal{L} speaker gender for distractor and target differs, is attention to the target aided? (7.209)

How does ability to listen selectively vary with age? (7.209)

For a given channel, how does detectability vary as the number of signals increases in a competing channel? (7.214)

Comparison of Auditory and Visual Warnings

How does intense light stimuli in the photopic vision range compare with sound with regard to speed of response? (11.404)

How do reaction times to visual and auditory stimuli compare? (5.1012)

How does auditory presentation of an additional item after presentation of a list (a suffix) affect item recall? (4.102)

How does the time to search a remembered list of items for a specified item increase as the number of items in the list increases? (4.103)

What three variables must be considered when observers must keep a running mental tally for several categories of information? (7.412)

How does reaction time (RT) vary with memory set size? (7.520)

What is the effect of earlier items presented in noise on the recall of later items presented without noise? (8.311)

Do experimental results indicate that it is easy or difficult to ignore learned automatic responses? (7,520)

Divided Attention

Does dividing attention between two channels, rather than attending to only one, decrease probability of detecting a target? (7.214; 7.216)

Is attention shift between different locations in a visual display, when the eyes do not move, continuous or discontinuous? (7.218)

As task compatibility in concurrent search tasks increases, does interference between them increase? (7.221)

In general, about how many independent displays can be effectively monitored by one observer, and what two things impose this limit? (7.110; 7.314)

What happens to detection probability as the number of possible signals increases from one to four? (1.627)

Visual Search

In scanning an alphanumeric matrix for a specific target, upon what does rate of search depend? (7.502)

Are eye fixations more frequent on display areas containing higher information density? (7,505)

In searching an alphanumeric matrix, does searching for the absence of a target take as long as searching for target presence? (7,502)

How do the number and density of background characters affect visual search time on a display? (7.514; 7.517)

In designing a system for finding and attacking ground targets from the air, what factors must be considered when estimating the probability that targets will be detected? (7.501)

Does the frequency of eye movement increase or decrease when a target is recognized? (7,505)

Is redundant coding (more than one coding method) valuable for reducing search time and errors when visual search is involved? What happens with redundant coding at high levels of display density? (7,511; 11,202; 11,203)

How does the time required to determine how many objects are in the field of view vary with the number of objects? (7.512; 7.523)

Is a larger number of gray levels more important for recognition or for search? (7,604)

In general, how many shades of gray are adequate for simple search and how many are required for recognition tasks? (7.604)

Monitoring and Supervisory Control

In a supervisory control system, what does the human interactive system do? (6.309; 7.301)

What are some of the disadvantages of supervisory control? (7.301)

Once a process has been correctly adjusted so that there is no residual drift due to control-setting error, what determines the operator's background sampling rate? (7.302)

During sampling behavior, does an operator attempt to estimate higher derivatives? (7.302)

What is evoked in place of habitual behavior when unforeseen events occur which have a high cost of errors? (7.303)

Under conditions of manual control, especially under high work loads, what system conditions are likely to go unnoticed? (7,304)

What are three reasons why allowing the operator to have actual manual control of a system or process results in better monitoring and response to failures? (7.304)

If a display is driven by a zero-mean Gaussian band-limited signal, how large a deviation (in standard deviations) will always be detected? (7.305)

Upon what do intermediate-loop processes depend? (7.305)

With a constantly monitored display, is an increase or a decrease in parameter value detected sooner? (7.305)

What probability of correctly operating a continuous control while monitoring dynamic displays is realistic for simple and multiple displays at various levels of required accuracy, visibility, and available viewing time? (7.113) How does sampling rate vary with the bandwidth of the monitored process? (7,314)

What happens to sampling frequency as a system approaches the tolerable limit of system operation? (7.314)

In designing a computer-assisted system, how should incentives, task duration, task complexity, mental load, and pacing be arranged to optimize operator efficiency? (7.801; 7.803)

What are five general, high-level cognitive and computational functions involved in allocation of decision functions between human and computer? (7.721)

Vigilance

For a higher event rate, how does response time vary with false alarms, correct rejections, correct detections, and misses? (7.404)

In a vigilance task, how does reaction time to signals vary with variability in intersignal interval? (7.406; 7.412)

What effect do longer signal durations have on signal detectability and on vigilance decrement? (7.406)

What is the relationship between signal strength during vigilance and detection probability? (7.406; 7.415)

In a vigilance task, at what signal frequency is detection probability maximum? (7.406)

During vigilance, do multiple signal sources aid performance? (7,410)

In vigilance for sequential events, how many categories yield best accuracy? (7.413)

During vigilance sessions, how do hit rates and false alarm rates compare for single- and multiple-response conditions? (7.414)

During vigilatice, how do visual, auditory, and cutaneous modes compare? (7.410; 7.412)

In a vigilance task, how does vigilance decrement compare for the auditory signals alone, visual signals alone, and combined (visual-auditory) signals? (7,409)

In a vigilance task, does adding an auditory signal to a visual one improve detection probability? (7,409; 7,410)

Measures of Vigilance

What method is used to measure accuracy of detection? (7.402)

Do values of physiological measures, such as skin conductance, heart rate, respiration rate, and muscle tension, correlate with vigilance performance? (7.413)

Vigilance Decrement

What is vigilance decrement and how long a period is required before it occurs? (7.401)

In a vigilance task, what does a higher probability of a signal do to detection probability and to vigilance decrement? (7.406)

Ť

Does irrelevant information harm vigilance? (7.412)

Does adrenaline level during vigilance correlate with vigilance decrement? (7,413)

In vigilance tasks, when is performance impairment likely with noise? (10.302)

Techniques for Improving Vigilance

Do short breaks help during vigilance tasks? (7.410)

Is performance during vigilance aided by isolation? (7.410)

Can target detectability in a vigilance task be kept high by adaptive techniques based on performance, and is there still some loss over time? (7.410)

How can the number of categories displayed simultaneously be increased to at least three without performance loss? (7.412)

In general, does vigilance practice aid performance? (7.414; 7.416)

Does signal cueing aid vigilance? (7.416)

In systems where sustained attention is required, what are the upper time and temperature limits for unimpaired performance? (10.601)

Workload

Channel Sensitivity and Capacity

What are the best operating ranges of vision (wavelength, color, illumination), audition (frequency, dB range), taste (concentration), and the vestibular sense (head-to-foot acceleration)? (5.1001)

How many channels does the human operator have? (7.301)

What is the transmission rate for visual nerve fibers, and how does it compare with how much information/sec a person can absorb and interpret? (4.301)

What is the ear's transmission rate for random sound? for loud sounds? for spoken English? (4.301)

How many bits of information is the limit of channel capacity according to studies on vision, audition, and taste? (4.302)

In terms of ability to distinguish two successive stimuli as successive, what is the minimum time between stimuli for vision, audition, touch, taste, and smell? (5.1001)

Workload Theory

What does "workload" mean? (7.704)

What are some of the operator behaviors resulting from display of too much information at one time? (11.332)

Is there a demonstrated relationship between workload and system operability? (7.711)

Under conditions of manual control, especially under heavy workloads, what system conditions are likely to go unnoticed? (7.304)

In workload assessment, what does the multiple resources model assume? (7,202)

In workload assessment, what three dimensions defining separate resources have been proposed? (7.202)

Workload Measurement

What are the three broad categories of techniques used to assess workload? (7,704)

What information do global measures of workload provide? (7.703)

What determines the level of diagnosticity required in a situation? (7.703)

In workload assessment, how are sensitivity criteria validated? (7,701)

In workload assessment, what is indicated by a significant interaction between difficulty and priority? (7.203)

What is the relationship between perceived effort and spare mental capacity? (7.709)

What impact does skill level have on workload measurement? (7.702)

In workload assessment, which of the two, a difficult motor task or a difficult cognitive task, competes for resources with tracking? (7.203)

What two things are simply defined by the performance operating characteristic (POC) curve, and how are they measured or shown on the plot? (7,205)

Primary and secondary tasks

At what workload levels are primary-task measures insensitive to workload? (7,701)

In workload assessment, what are secondary tasks? (7.709; 7.719)

How is performance on a secondary task related to the difficulty of a primary task? (7.709)

What is a common criticism of secondary tasks by operators? (7.719)

To ensure sensitivity to workload associated with a particular primary task, what characteristics must a secondary task possess? (7.202; 7.701; 7.720; 7.721)

How much practice should be given on a secondary task? (7,721)

How can the peripheral interference associated with response competition be avoided while ensuring the use of appropriate processing resources? (7.721)

In workload assessment, why should several levels of secondary-task difficulty be employed? (7.721)

Can mental arithmetic and tracking, encoding and tracking, and vocal response and tracking be carried out without interfering with one another? (7.204)

What three variables should be considered when observers must keep a running mental tally for several categories of information? (7.412)

Subjective workload measures

How is mental workload measured? (7.402)

How diagnostic of workload are subjective techniques? (7.701)

What is the Subjective Workload Assessment Technique (SWAT) designed to do? (7.712)

At what workload level are SWAT ratings much better than primary task performance for indicating level of workload? (7.714)

Reaction Time

What is reaction time, in milliseconds, to make a simple muscular movement to a visual stimulus? an auditory stimulus? a tactile stimulus (for a stimulated finger)? (5.1001; 5.1012; 5.1013)

What sense modality has the shortest reaction time? (5.1012; 9.108; 11.404)

How does visual target contrast affect reaction time? (9.108)

Under dim light with good brightness contrast, how do reaction times for different colors compare? (11.406)

What part of the visual field yields the shortest reaction time? (9.108)

In a choice reaction time task, how does reaction time vary with stimulus probability when stimulus and response are highly compatible? when stimulus and response are incompatible? (9.113; 9.116)

Are vocal responses faster than manual responses? (9,108; 9,120)

How do the number of words in a response and the number of syllables per word combine in a reaction-time task? (8.208)

How do reaction times compare for one-handed and twohanded tasks of equal difficulty? (9.202)

As target distance increases, do hand and eye response time both increase? (9.206)

Does pairing a visual stimulus with an auditory stimulus decrease reaction time? (5.1012)

Speed-Accuracy Tradeoffs

As a general rule, what is the relationship between the speed of a response and its accuracy? (9.105)

When observers are instructed to be more accurate, what happens to their reaction time? (9.105)

In designing a system where very rapid operator responses are essential, how does speed of response vary with the number of bits of information that must be used to make decisions? (9.106)

Physiological measures

What is the commonly used physiological response for measuring workload? (7.704)

How sensitive is eye pupil diameter relative to other indicators of workload? (7,728)

As a percentage range, how much does pupil diameter vary over a period of several seconds when stimulus conditions do not change? (7,728)

What happens to the diameter of the eye's pupil when a person engages in information processing? (7.728)

Effects of Number of Alternatives

How does reaction time for manual responses vary with the number of stimulus alternatives and with stimulus probability? (9.119; 9.120)

What does the presence of redundant stimulus information do to reaction time in a choice reaction time task? (11.420)

Effects of Warning Signals

For an auditory choice reaction time task, will an auditory warning prior to the auditory signal improve performance? (5,1014)

What is the relationship between reaction time and the length of interval between a warning signal and a subsequent stimulus? (9,108)

In reaction-time tasks, when reaction time decreases due to a warning signal, what generally happens to error frequency? (5.1014)

With either visual or auditory warning, what happens to reaction time when warning signal strength is increased? (5.1015)

(See also Warning and alarms)

Effects of Feedback, Motivation, and Training

Does seeing the hand moving to a target position aid response time and accuracy? (9.206)

When movements are guided by visual feedback of hand position, what is the formula for movement time as a function of movement amplitude and target width? (9.207)

If subjects are rewarded for quick rather than accurate responses, what happens to their reaction time? (9,105)

Can subjects be trained to meet specified reaction times? (9.105)

72

ľ.

Tracking Control Performance

à

بر جد جدر Is tracking with most cutaneous displays as good as with visual displays? (9.538)

With practice, is tracking with three cutaneous vibrators in a row similar in error to tracking with three lamps in a row? (9.538)

When the feedback signal in a stationary compensatory tracking task consists of only the error signal, how does tracking accuracy compare for visual and tactile displays? (9.501)

When a tone in each ear indicates error direction, with higher pitch for greater error, is control of two independent axes better with one visual and one auditory than with both visual? (9.538)

How does auditory intensity tracking error compare with visual tracking error? (9.538)

How does auditory tracking compare with visual, when error direction is indicated by a tone to the right or left ear, and error size by interruption rate of the tone? (9.538)

With tracking of auditory pitch, which is better, compensatory or pursuit tracking? (9,538)

How does tracking error compare for a tracked target to right and to left of the fixation point? (9,534)

How does tracking error compare for targets above the fixation point and below it? (9.534)

Tracking Performance with Time Delay

How short a pure transmission delay (transport delay) can affect tracking? (9.516)

Does the human operator have to detect a transport delay for it to hurt tracking? (9.516)

With increasing transport delay in a zero-order tracking system, what happens to human control? (9.516)

Is it difficult for human operators to predict vehicle location when the system has lag sources other than that of the operator? (9.510)

Does training with up to 200 msec delays still benefit later actual flying performance? (9,517)

How does performance with motion cues compare to performance without cues for delays up to 300 msec? (9.517)

Tracking Performance with Time-Sampled Visual Displays

If continuous target exposure produces accurate tracking, what happens with intermittent (stroboscopic) exposure? (1.959)

With intermittent viewing, how does increased viewing frequency make up for shorter glimpses? (9,530) For an intermittently viewed display, how does tracking error vary with frequency of intermittence, for a given ontime? When does it level off? (9.530)

For an intermittently viewed display, for a given off-time, how does tracking error vary with increase in viewing time? (9,530)

Manual Control with Vibration

Is there a model for predicting the effects of vibration on manual control that can predict performance within ± 1 standard deviation for a range of electrical control stick gains, forcing functions, display gains, and vibration axes? (10.421)

When a continuous manual control task is performed for an extended duration, how does the proportion of the tracking error related to the movement of the target vary with duration? (10.434)

For what range of whole-body vibration is manual pursuit tracking most sensitive? (10.422)

With sinusoidal vibration, does collimating a display to place it at optical infinity improve tracking performance? (10.417)

With no vibration, are reading errors fewer with greater pixel definition? (10.415)

What is the approximate frequency of major body resonance at which tracking is most affected by z-axis vibration? (10.422)

How do zero-order and first-order control groups compare in tracking during whole-body z-axis vibration? (10.422)

In zero-order (simple gain) pursuit tracking during wholebody z-axis vibration, how much of tracking error is due to direct transmission of vibration through the body into the control system? (10.422)

In pursuit tracking during z-axis vibration, is direct transmission of vibration of the body into the control system (breakthrough) as large with rotary controls as with joysticks? (10.423)

During pursuit tracking with z-axis whole-body vibration, how does high-frequency phase lag for an isotonic joystick compare with that for either isometric or isotonic control knobs? (10.423)

In zero-order (simple gain) pursuit tracking during wholebody z-axis vibration, how much of tracking error is due to direct transmission of vibration through the body into the control system? (10.422)

With vibration, how does tracking error attributable to breakthrough in pursuit tracking with simple gain (zero-order dynamics) compare to that with pure integration (firstorder dynamics)? (10.422)

With vertical axis vibration under ship-motion conditions, what vibration magnitudes affect tracking and navigational plotting? (10.425) and the second se

In what range of vibration frequencies for vertical (z-axis) vibration is manual control performance affected, particularly with an unsupported control arm? (10.425)

(See also Visual displays: Transmission of vibration; Vestibular displays: Vibration)

Control Order and Noise in Tracking

Does tracking error increase with control order? (9.536)

What general statement can be made about tracking performance as tracking system order increases? (9,524)

Do tracking tests discriminate between pilots and non-pilots? (7.612)

Why are higher-order tracking systems extremely difficult to control? (9,526)

Does integrated tracking error differ appreciably for position control (zero-order) and rate control (first-order) systems for pursuit and for compensatory tracking? (9.521)

Which system, position or rate control, is worse for lower frequencies and for higher frequencies? (9.521)

How do operators using zero-order and first-order control compare in tracking during whole-body z-axis vibration? (10.422)

Can use of separate controls for position and velocity for one display cursor aid tracking? (9.532)

What happens to tracking performance in going from a firstorder system to one of higher order? (9.520)

As compared to continuous control, how well do discretestate controllers perform with third-order or noisy systems? (9.526)

With what order of system is bang-bang control inappropriate? (9.524)

In dual-axis control, does a second order (rate) system yield longer or higher error than a first order (position) system? (9.536)

How does target acquisition (response to a step input) vary with increasing system order? (9.520)

Does an integrated display and control yield lower error than a separated control and display? (9,536)

For what order of system is a redundant display useful? (9.532)

What effect does 120-dB intermittent and random noise have on continuous-tracking performance? (10.302)

In a tracking situation, what is the upper limit on number of decisions/sec when there is some spatial uncertainty? (9.510)

System Gain and Tracking Performance

How may gain be expressed in a way that permits comparison among different systems? (9.513)

Is there an optimum gain in compensatory tracking? (9.528)

What is meant by "optimum" control gain? (9,515)

In pursuit tracking with whole-body z-axis vibration, how does optimal control gain for minimum total tracking error compare with optimal gain with no vibration? (10.423)

In pursuit tracking during z-axis vibration, is tracking improved by lowering control gain? (10,423)

Why does tracking performance decrease only slightly as system gain increases beyond optimum gain? (9,515)

In a tracking system, can time delay and gain be varied independently? (9.509)

What is the effect upon the operator of low control gain? (9.515)

When system gain is low, why is tracking hurt by increasing lags and why, when gain is high, may tracking benefit from longer lags? (9.518)

What problems may occur with a high-gain system? (9.515)

In tracking with a joystick, as system gain increases, what happens to the average force applied to the stick? (9.515)

Why can a pilot not distinguish between the closed-loop gain of the aircraft control system and the closed-loop gain of the display? (9.513)

Techniques for Aiding Tracking Performance

For better tracking, how can system dynamics be changed to a lower order to obtain a rate-aided system? (9.526)

In terms of system order, how does quickening affect apparent system order? (9,525)

How does quickening a display aid a tracking operator? (9.525)

Is information about higher-order derivatives, such as velocity and acceleration, useful in tracking? (9.532)

Is it useful to display derivative information as position? (9.532)

Does it help tracking to display velocity on a cursor? (9.532)

Does a peripheral display of velocity, such as a barber pole, aid tracking? (9.532)

In a manually controlled system, how easily can the operator perceive higher-order derivatives? (9.510)

Can operators involved in manual tracking predict acceleration directly when not receiving vestibular cues? (9.510; 9.539)

What is pseudo-quickening, and what effect has it on system control and tracking error? (9.525)

In a quickened display, what effect do time constraints, bandwidth, and time span of prediction have on tracking accuracy? (9.525)

What problems may occur in operating a system with a quickened display that requires a second display? (9.525)

Cyclical Variations in Human Performance

Characteristics of Cyclical Variations

What is the period of a circadian rhythm? (10.701)

In humans, what is the average length of the period of the ultradian rhythm? (10.703)

In long-duration missions or in tasks extending over time zones, what are the expected effects of schedule changes? (10.710; 10.712; 10.713)

About how much difference is there between maximum and minimum skin temperature in the daytime? (10.702)

How does heat conductance during early night (1800-2400 hr) compare with that in the morning (0600-1200)? (10.702)

Does core body temperature appreciably increase during work relative to rest? (10,702)

Do subjects preferring morning work differ in phase of body temperature rhythm or in performance rhythms from those preferring evening work? (10.711)

Human Reliability and Error Prediction

In system design, how does one apply the technique for human error rate prediction (THERP) to analyze human reliability? (7.103)

What human performance data and sources are available for human reliability analyses? (7,104)

What is realistic for the probability of correctly setting continuous controls to given values while monitoring a dynamic display, or of doing so while tracking with continuous controls? (7,114)

What are some of the factors affecting the probability of error in reading and recording information from various types of display devices? What are the nominal probabilities for error and their ranges? (7.116) Effects of Fatigue on Performance

What three types of anomalous eye movement result from visual fatigue? (1,908)

In a multi-person system, where operations are around the clock every day and rotating shifts are used, what are the expected effects of occasional sleep loss and fatigue? (10.801; 10.802; 10.803; 10.804; 10.806; 10.808; 10.810; 10.811)

How do fatigue, noise, sleep loss, heat, and time of day affect reaction time, gaps, and errors in multiple-choice serial reaction time? (10.704; 10.705; 10.706)

How does loss of the first half of a night's sleep compare with loss of the second half for recall of presented material? (10.809)

What is the probability of correctly activating a discrete control while reading a meter or other dynamic display, and what is the effect on performance of control display configuration, modular organization, visibility, required accuracy, and viewing time? (7.112)

What is the probability of correctly responding to annunciators and discrete status lights, and what are some of the factors affecting response? (7,107)

What is the probability of correctly reading meters for various conditions (different numbers of meters, meter visibility, viewing time, etc.)? (7.108)

How much time is required, and what accuracy can be expected, in reading counters? (11.217)

Index

Abduction, 1.905, See also Eye movements Aberration, optical chromatic, 1,203, 1,212, 5,934 refractive errors, 1.204, 1.205 spherical, 1.211 Abney effect, 1,707, 1,708 Abney's Law, 1.109 Absolute threshold, 1,656 **Absorption defect** in color vision, 1,726 Absorption filter, 1.108 AC/A ratio, 1.231. See also Accommodation; convergence Acceleration angular (rotary) acceleration detection threshold, 3.208 effect on eye movements, 1,930, 1,958 perrotary procedures, 3,205 postrotary procedures, 3,205 sensory magnitude, 3.208 and visual acuity 1,603, 10,902 control of, 9,519 display of, 9,532 illusions due to, 3,210 elevator illusion, 3.210, 5.504, 5.505 oculograph; illusion, 3.210, 5.504, 5.505 oculogyral illusion, 1,921, 3,205, 3,208, 3,209 See also Vestibular illusions linear acceleration detection threshold, 3.207 consciousness limits, 10,906 dial reading and, 10.905 gravity baseline, 3,206 illusory body tilt and, 5,801 methods for study of, 3.206 misperception of, 3.210 sensory magnitude, 3.207 visual effects, 10.904, 10.906 contrast sensitivity, 10.903, 10.904 judgment of visual vertical, 5,801 target detection, 10.901, 10.904 as vestibular stimulus, 3,201-3,203 visual. 5.213 Accessory stimulation effects auditory accessory stimulus, 5,1003, 5,1005, 5,1014 visual accessory stimulus, 5, 1004, 5, 1005 Accommodation accommodation/convergence relation, 1,231 effect of decoupling, 1.808 aging and, 1.222, 1.230 aids to, 7.507 amplitude, 1.222 contrast sensitivity and, 1.628, 1.639 dark focus, 1.222, 1.223, 1.226, 1.228, 7,507 definition, 1,222 as depth cue, 5,901 distance of target and, 1.228-1.230 empty-field myopia, 1.222, 1.223, 1.226, 1.228, 7.507 latency and time course, 1.222, 1.229, 1.230 luminance level and, 1.226, 1.228 measurement of, 1,222

monocular vs. binocular viewing, 1,224, 1,227, 1,229, 1,230 normal fluctuation in, 1.224, 1.225 resting position (dark focus), 1,222, 1,223, 1,226, 1,228 with spherical aberration, 1.211 structure of target and, 1.226 vergence eye movements and, 1,953 visual acuity and, 1.603 See also Focus (eye) Achromatic color, 1,706 Achromatic contrast, 1.601 Achromatic Induction, 1.707, 1.713, 1.715 Mach bands, 1.716 Achromatic lens, 1.211, 1.212 Achromatic lightness scale, 1.721 Achromatopsia, 1.726 Acoustic coupler, 2,104 Acoustic memory, 4,102 factors affecting, summarized, 4,101 Acoustic reflex, 2.202 **Activation errors** error classification, 11.310 hand controls, 7.111-7.114, 12.401, 12.404, 12.420 Aculty comparison of sensory modalities, 5,1001, 5,1002 See also Spatial resolution; tactile acuity; visual acuity Adaptation auditory, 6.318 loudness, 2.601, 2.612 pitch, 2,701, 2,707, 2,710, 6,318 cutaneous, 3.101, 3.116 feature-selective, 6,318 direction of motion, 5.212, 6.318 orientation, 1.652, 6.318 size or spatial frequency, 1.626, 1.628, 1.650, 1.651, 6.318, 6.319 kinestheric, 3.308, 3.310 to loss of visual position constancy, 5.1101, 5,1120, 5,1124, 5.1126 to spatial rearrangement, 5,1101, 5,1127 auditory, 5,1101, 5,1127 inversion and left-right reversal, 5,1101, 5,1114 prismatic displacement, 5, 1103-5, 1113, 5, 1119 underwater distortion, 5.1101, 5.1124, 5.1126 visual tilt, 5,1115-5,1119 See also Space perception, adaptation of thermal, 3, 101, 3, 123, 3, 124 vestibular, 3.209 visual. 6.318 chromatic, 1.705, 1.710 dark, 1.406, 1.413. See also Dark adaptation light, 1,405. See also Light adaptation motion, 5.212, 6.318 orientation-specific, 1,652, 6.318 size or spatial-frequency specific, 1.626, 1.628, 1.650, 1.651, 6.318, 6.319 See also Aftereffects Adaptation pitch, 2,710 Adaptation syndrome, 10.101 Adaptive-task technique in workload measurement, 7,722

77

PRECEDING PAGE BLANK NOT FILMED

Additivity in color mixture, 1.723 Adduction, 1.902, 1.905. See also Eye movements Aerial perspective, 5.901 Afferent nerves cutaneous, 3.102-3.104 Aftereffects auditory, 6.318, 6.320 contingent, 1.309, 6.320 feature-selective, 6.318-6.320 hantic surface orientation, 5,806 kinesthetic, 3.301, 3.321 arm position, 3.301, 3.303, 3.310, 3.321 head position rotation, 2.814, 3.303, 3.308, 3.321 tilt, 3.303, 5,801, 5,802 postural, 3.308, 3.321, 5,801, 5,802 weight lifting, 3.321 object motion, 5.114, 5.202, 5.212, 5.503, 6.318, 6.320 self-motion, 5,503 of spatial rearrangement auditory, 5.1127 visual, 5.1101-5.1103, 5.1115 See also Space perception, adaptation of vestibular body or head tilt, 2.814, 3.303, 3.308, 3.321 postrotary, 3.210 visual angles, 6.320 color, 1,309, 6.318, 6.320 curvature, 6.317, 6.318, 6.320 figural, 5.1123, 6.317-6.320 orientation (till), 1.652, 5.801, 5.302, 5.805, 6.318, 6.320 retinal disparity, 6,320 spatial frequency, 6.318-6,320 See also Adaptation; motion aftereffects Afterimages auditory, 2.710 visual, 1.309, 5.215 Afternystagmus, 1.921, 1.924. See also Postrotary nystagmus Aging accommodation and, 1.222, 1.230 attention and, 7.217 auditory sensitivity and, 2.301, 2.303 color perception and, 1.707 contrast sensitivity and, 1.603, 1.623 joint-movement detection and, 3.304 lens changes and, 1.222 noise effects and, 10.306 selective listening and, 7.212 speech intelligibility and, 8.304, 8.315, 8.401 vigilance and, 7,413 visual acuity and, 1,603, 1.623 visual field size and, 1.236 Aiding of control, 9.520, 9.521, 9.526 contrasted with quickening, 9,526 decision aiding, 7.307, 11.323, 11.324 Aircraft instruments, 9.529 **Aircraft landing** performance with binocular vs. monocular viewing, 5.101 correlation with visual tests, 7.612 in simulated scenes, 5.102, 5.103 simulation of, 5.102, 5.103

Aircraft recognition of aspect. 11.107 See also Target recognition Aircraft simulators, See Simulation Alreraft spin vestibulo-ocular nystagmus and, 1.921 Aircraft vibration fixed wing, 10,403 rotary wing, 10,404 See also Vibration Air-to-air search, 7.612, 7.613 modeling of, 7,606, 7.610 Air-to-ground detection modeling of, 7.605, 7.607 Airy's disk, 1.213 Alarms, 11.402. See also Warning signals Alcohol as stressor, 7,503, 10,103, 10,202 Alerting signals, 11.401, 11.410, 11.421. See also Warning signals Alertness, See Cyclical variations; sleep; stress; stressors Alphabetle keyboard, 12,408 See also Keyboards Alpha movement, 5,401 Alphanumeric coding computer displays, 11.329, 11.330 vibrotactile displays, 6.510 See also Alphanumeric displays **Alphanumeric displays** color, 11.123, 11.126 dot-matrix, 11 13-11.118, 11.123, 11.208. See also Dot-matrix displays fonts, 10.415, 11.209 legibility of color misregistration and, 11.126 font and, 10.415, 11.209 matrix size and, 11,117 resolution and, 11, 108, 11, 109, 11, 111 scan-line orientation and, 11.110 shape and, 11,207 size and 11.109, 11.111, 11.112, 11.114, 11.116, 11.118 spacing and, 11.113, 11,115, 11.116 stroke width and, 11.112 viewing angle and, 11,109 viewing distance and, 11.118 stroke written, 11.112, 11.208 vibrotactile, 6.502-6.508 masked, 6.511-6.515 with whole-body vibration. See Vibration See also CRT displays; letter recognition; reading; scale reading; visual language processing **Alteration defect** in color vision, 1.726 Ambiguous figures, 4, 106, 6.001, 6,306, 6,316 Ambiguous movement, 6.316 Ambiguous patterns, 6,306 Amblyopia, 1.932 Amel font, 11,209 Ames remote manipulator, 9.201 Ames window. See Trapezoidal window illusion Ametropia, 1,204 Amodal perception, 6.310 **Amplitude distortion** of speech, 8,313 **Amplitude envelope** auditory localization and, 2.801, 2.805 pitch and, 2.701, 2.705

and a subscription of the
Amplitude modulation detection of, for amp. aude-modulated noise, 2,501 localization of amplitude-modulated tones, 2,808 loudness adaptation and, 2.612 pitch of amplitude-modulated noise, 2.701, 2.710, 2.711 rate perception, 2,711, 5,1020 Amplitude resolution comparison of sensory modalities, 5,1001 See also Intensity discrimination Amplitude spectrum, 2,102 Ampulla, 3.201 Anaglyph, 5.914 Analog meter reading accuracy, 7,116 Anechole chamber, 2,801 Angular acceleration. See Acceleration: angular Aniseikonia, 5.906, 5.907, 5.909 adaptation to, 1.927, 5.909, 5.1101, 5.1121, 5.1122 limits for stereopsis, 5.931 Anisotropia, 1.205 Annunciator displays, 7.107, 7.115 Anomaloscope, 1.726 Anorthoscopic perception, 5,305 Anthropometry control reach envelopes, 12,304 Anticipatory eye movements, 1.948. See also Eye movements Anxiety performance effects, 7.803, 10.202 state vs. trait anxiety, 7,802, 7,803 as a stressor, 10,103, 10.202 AOC. See Attention operating characteristic curve **Aperture size** image quality and 1.218, 1.219 Apparent contrast, 7.691 Apparent motion, 5,401-5,407 alpha movement, 5.401 with ambiguous (multiple) stimuli, 5.402, 5,406 beta movement, 5.401, 5.403 correspondence problem, 5.402, 5.406 critical sampling frequency for stroboscopic targets, 5,404 delta movement, 5.401 displacement threshold, compared to real motion, 5,208 exposure duration and, 5.401, 5,403, 11,410 with eye movements, 5.202, 5.215 gamma movement, 5,401 grouping of pattern elements in, 6.302 interstimulus-onset interval and, 5,401-5,403, 5,405, 5,407, 11.410 Korte's Laws, 5.401-5.403, 11.410 low-spatial-frequency information and, 6,302 luminance and, 5.401, 5.403 with nonidentical stimuli, 5,402, 5,406 perceptual organization and, 5,406 in peripheral vision, 11.410 phi movement, 5,401 with random-dot patterns, 5,407 spatial separation and, 5,401-5,403, 5,407, 11,410 spatiotemporal filtering and, 5,404, 5,405 tactile pattern display mode, 6.501 tactile stimuli, 3.101, 3.120 time-distance tradeoffs, 5.402 time interval and, 5.401-5.403, 5.405, 5.407, 11.410 velocity of, 5,403 vernier acuity with, 5,220 visual and cutaneous compared, 3.120 visual persistence and, 5,404, 5,405 wagon wheel effect, 5.401 See also Motion aftereffects; motion illusions

Apparent size with apparent object motion, 5.401 convergence angle and, 1,808 with lenses, 1,206 See also Size perception Apparent straightahead (boresight) auditory, 2.814, 5.1113. See also Auditory localization eccentric gaze and, 5.606, 5.802 after head rotation, 2.814, 3.308, 3.321 kinesthetic, 3.308, 3.321 postural persistence and, 3.308, 3.321 with prismatle displacement of visual field, 5,1113 visual, 5.606, 5.802, 5.1113 See also Egocentric localization; spatial localization Aqueous humor, 1.201, 1.203 light absorption, 1,202 refractive index, 1.203, 1.210 Armed Forces vision tester, 5.917 Arousal definition, 10.101, 10.102 noise and, 10.301 performance and, 7,801, 10,104 personality type and, 7.804 theories of. 10.101 vigilance and, 7.401 See also Attention; stress; stressors Articulation. See Speech: articulation Articulation index, 8,317 Artificial Illuminants, 1, 102, 1, 107 spectral distribution, 1,102 Aspect recognition. of aircraft silhouettes, 11,107 Assimilation color, 1.718 lightness induction, 1.713 Astigmatism, 1.205, 1.634 Atmospheric attenuation atmospheric modulation transfer function, 7.601 as a depth cue, 5.901 sighting range and, 7,602, 7,603, 7,605 Atmospheric modulation transfer function, 7.601 Attention attention operating characteristic (AOC) curve, 7.201, 7,220 differentiated ys. undifferentiated, 7,201, 7,204 divided, 7.206, 7.213-7.217, 7.219-7.221 models of, 7.201, 7.204 selective, 7.206-7,212, 7,219, 7,221 switching of, 7.218 See also Attention cueing; divided attention; mental resources; monitoring; selective listening; supervisory control; vigilance; visual search; warning signals; workload Attentional directors. See Warning signals Attentional set auditory grouping and, 6,403 Attention cueing, 9,117, 9,118, 9,535 Attention operating characteristic (AOC) curve, 7,201, 7,220 Aubert effect, 3.210, 5.804 Aubert-Fleishl paradox, 5,215 Audiovisual tracking, 9.538 Audition anatomy and physiology, 2,201, 2,202 auditory memory, 4, 101, 4, 102 basic characteristics, 5,1001 binaural inhibition, 2,305 binaural summation, 2,305 bone conduction, 2.304 compared to other sensory modalities, 5.1001, 5.1002, 5.1017, 5.1018

Audition (continued) divided attention, 7.206, 7,213-7,217. See also Divided attention interactions with other senses detection, 5,1003-5,1005 reaction time, 5, 1012-5, 1015 spatial localization, 5,1006-5,1009, 5,1113, 5,1127 temporal perception, 5,1018-5,1021 localization of sound, 2,801-2,817 loudness, 2.601-2.613 perceptual organization, 6.401-6.408 pitch, 2.701-2.711 selective listening, 7.206-7.212. See also Selective listening sensitivity in noise, 2,305-2,315 in quiet, 2,301-2,305 shadowing, 7.207, 7.208 speech, See Speech intelligibility temporal resolution, 2.501-2.504, 6.406 two-click threshold, 6.408 See also Auditory localization; auditory masking; auditory perception; auditory sensitivity; loudness; pitch (auditory) Auditory detection. See Auditory sensitivity Auditory displays, 9.538 **Auditory lateralization** definition, 2.801 lateralization performance. See Auditory localization **Auditory localization** with auditory rearrangement of space, 5,1127 azimuth and, 2,812 background information, 2.801 basis for, 2.801 binaural cues, 2,801, 5,1006 of clicks, 2.807, 2.809, 2.814, 2.815, 2.817 compared with cutaneous localization, 3,118, 3,119, 5,1006 compared with visual localization, 2,815, 3,119 displacement (mislocalization), 2,814 distance judgment, 2,801 duration and, 2.811 with earphone presentation, 2,804-2,809, 2,811, 2,817 compared to free-field presentation, 2,804 echo suppression, 2,817 eye movement effects, 2.815 of familiar sources, 2,801 frequency and, 2.801, 2.805, 2.806, 2.808, 2.810, 2.812, 2.813 grouping of tone sequences and, 6,401 head position and, 2.814 in horizontal plane, 2.801, 2.803-2.809, 2.811-2.817 interaural interasity differences and, 2.801, 2.803, 2.804, 2.809 compared to interaural time differences as localization cue, 2,801, 5,1006 interaural phase differences and, 2.801, 2.806 interaural time differences and, 2,801, 2,805, 2,807-2,809, 2.811 compared to interaural intensity differences as localization cue, 2.801, 5.1006 cone of confusion, 2,805 ccho, 2.817 lateralization illusion, 6,402 with masking noise, 2.816 in medial plane, 2.801, 2.805, 2.810 minimum audible angle, 2.804, 2.812, 2.816 monaural cues, 2.801 of noise broadband, 2.801, 2.804, 2.805, 2.809-2.811

compared to pure tones, 2,804, 2,810, 2,811, 2,816 narrow-band noise, 2.805, 2.810, 2.811, 2.816 precedence effect, 2.817 precision of, 2.804, 2.812, 2.816 with prismatic displacement of visual field, 5.1113, 5.1127 of pure tones, 2,801, 2,803-2,806, 2,809-2,813, 2,816 amplitude-modulated, 2.808 compared to noise, 2,804, 2,810, 2,811, 2,816 sound pulses, 2,809 sound shadow, 2.801, 2.802 spectral cues, 2.801, 2.810, 2.816 underwater, 5,1124 visual facilitation, 2.815 Auditory masking, 2.305-2.311, 2.313-2.315 acoustic reflex and, 2,202 backward masking, 2.306, 2.312, 2.709, 7.206, 7.215 bandwidth effects mask, 2.306 signal, 2,310 binaural unmasking of speech, 8.312, 8.314, 8.315 of tones, 2.305, 2.314, 2.315 binaural vs. monaural listening, 2,305, 2,314 continuous vs. pulsed mask, 2,313 critical band, 2.307, 2.309, 2.310 duration of signal and, 2,306, 2,311 earphone-induced, 2.302 and echoic memory, 4,101 effect on loudness, 2.601, 2.609, 2.611 effect on pitch perception, 2,701, 2,703, 2,708, 2,709 factors affecting, summarized, 2.306 forward masking, 2.306, 2.312, 2.313 frequency effects signal frequency, 2,307 signal-mask frequency relation, 2.306, 2.308, 2.313, 2.314, 2.611 interaural differences and, 2,306, 2,314 interaural masking, 2.306, 2.313 masking level difference, 2.305, 2.314, 2.315, 8.312, 8.314, 8.315 mask intensity and, 2,306-2,308 by noise broadband, 2.306, 2.307, 2.314, 2.611 compared to pure-tone masking, 2.306, 2.308 narrow band, 2.306, 2.308, 2.312, 2.314, 2.611 white, 2.105, 2.310-2.312, 2.611 partial masking, 2.611 by pure tones, 2.306, 2.308, 2.309, 2.313 compared to noise masking, 2.306, 2.308 remote masking, 2.314 signal-mask asynchrony and, 2.306 signal-to-noise ratio and, 2.311 simultaneous masking, 2.305-2.311, 2.313-2.315 of speech, 8.306-8.315, 8.401. See also Speech intelligibility See also Auditory sensitivity **Auditory perception** adaptation to auditory rearrangement, 5,1101, 5,1127 loudness, 2.601, 2.612 pitch, 2.701, 2.707, 2.710 aftereffects, 6.318, 6.320 discrimination intensity, 2.401, 7.206 pitch, 7.206, 7.215 timbre, 7.206 illusions, 6.405 octave illusion, 6.404

¢,

scale rilusion, 6,402 pattern perception. pattern discrimination, 5,1017 pattern recognition, 5, 1018, 6,407 temporal pattern perception, 5.1017, 5.1018, 6.403, 6.406, 6.407 perceptual organization, 6.401-6,408 Gestalt grouping principles and, 6.401 grouping of tone sequences, 6,401 attentional set and, 6,403 ear dominance and, 6,404 by ear of input, 6.401, 6.404 by frequency, 6,401, 6,402 by frequency separation, 6.401, 6.403, 6.404 by presentation rate, 6.401, 6.403 segregation of phase-shifted tones, 6.405 speech, 8,201, 8,207, 8,301-8,404 temporal perception coherence, 6.403 displacement, 6.406 fission, 6.403 interstimulus-onset interval and, 6,407, 6,408 order, 5,1022, 6,407, 6,408 See also Audition; auditory localization; auditory sensitivity; speech; speech intelligibility Auditory sensitivity age and, 2.301, 2.303 bandwidth and, 2,301 with binaural vs. monaural listening, 2.301, 2.303 duration and, 2,301 with free-field vs. earphone presentation, 2.301, 2.302 frequency effects, 2.301-2.304 ISO standard, 2.302 with masking, 2.301, 2.305-2.315. See also Auditory masking in noise, 2.305-2.315. See also Auditory masking after noise exposure, 10.311-10.316 in quiet, 2.301-2.305 underwater, 2.301, 2.304 with visual stimulation, 5.1004 Auditory threshold. See Auditory sensitivity Auditory tracking, 9.538 Augmentation of control dynamics, 9.520, 9.521, 9.526 of displays, 9,525 See also Quickening Aural distortion, 2.105 Autokinetic motion, 5.216, 5.606 Automatic search, 7.516, 7.520 **Automation** computer driven controls, 12.411 decision making and, 7,307-7,309 fault detection and, 7.304 expert systems, 7,307, 7.308 function allocation, 7.301, 7.304, 7,307-7.309 levels of, 7.307 monitoring and, 7.314 See also Controls; human-computer interfaces; person-computer dialogue; supervisory control Autonomic nervous system noise effects, 10.301 Autostereoscope, 1.812 Axes, of body, 5.701 Axial chromatic aberration, 1.203, 1.212, 5.934 Axial chromatism, 1.203, 1.212, 5.934

Backward masking auditory, 2.306, 2.312, 2.709, 7.206, 7.215 tactile, 3.117, 6.505, 6.511, 6.513-6.515 **Band-pass filtering** by visual system, 1,632 Bandwidth, 2,102 auditory masking and, 2,306, 2.310 auditory sensitivity and, 2.301, 2.310 loudness and, 2,601, 2,604-2,606 **Bang-bang control**, 9.524 Bárány chair, 3.205 Basilar membrane, 2.201 Beamsplitter, 1.108 Beats, 2.308, 2.309 Benham's disk, 1.719 Beta movement, 5.403 Bezold-Brücke effect, 1.707, 1.709 Bezold spreading effect, 1.718 Binary hue, 1.706 **Binaural inhibition**, 2.305 Binaural localization cues, 2.801, 5.1006 Binaural pitch disparity, 2.701, 2.706 **Binaural summation**, 2,305 Binaural unmasking, 2.305, 8.312 interaural phase and, 2,315, 8,314 signal frequency and, 2,314 of speech, 8.312, 8.314, 8.315 **Binaural vs. monaural listening** detection and, 2.301, 2.305 loudness and, 2.601, 2.608, 2,609 masking and, 2.314, 2.609 See also Auditory localization Binocular alignment, See Binocular image registration **Binocular averaging**, 1.803 Binocular disparity. See Lateral retinal image disparity; vertical retinal image disparity **Binocular displacement**, 5.936 **Binocular displays**, 1.812 adjustment tolerances, 1.813 distortion in, \$.907, 5.909 stereoscopic, 5.914, 5.915 Binocular enhancement, 1.801, 1.802 Binocular fixation, 1,808. See also Vergence eye movements; visual fixation Binocular fusion, 5,909, 5,910, 5,937 limits, 5.911-5.913, 5.930 **Binocular image registration** aniseikonia, 5.907, 5.909 comfort limits, 1.813, 5.906, 5.909, 5.911, 5.913 fusion limits, 1.813, 5.911-5.913, 5.930 horizontal displacement, 1.813. See also Lateral retinal image disparity magnification differences, 5.907, 5,909 rotational differences, 5.906, 5.908, 5.913 vertical displacement, 1.813. See also Vertical retinal image disparity Binocular instruments, 1.812, 1.813, 5.914, 5.915 Binocular interaction, 1.801, 1.804 Binocular rivalry, 1.804-1.807 Binoculars, 1.812 image luminance with, 1.105 Binocular summation, 1.801-1.803, 1.814 Binocular suppression, 1.804-1.807 of double images, 1,813, 5,911 performance effects, 1.807

index of response bias, 1.657, 7.405, 7.420

β

Binocular vs. monocular viewing, 1.801-1.803 accommodation, 1.224, 1.227, 1.229, 1.230. See also Accommodation

Binocular vs. monocular viewing (continued)

aircraft landing performance, 5,101 brightness and contrast magnitude, 1.803 contrast sensitivity, 1.802 probability summation and, 1.814 pupil size and, 1,232 **Binocular** vision accommodation with, 1.224, 1.227, 1.229, 1.230, See also Accommodation advantages of, 1.801 aniseikonia, 5,907, 5,909 binocular combination of brightness and contrast, 1,803 binocular displacement, 5,936 binocular instruments and displays, 1.812, 1.813, 5.914, 5.915 binocular rivalry, 1,804-1,807 binocular summation, 1.801-1.803, 1.814 binocular suppression, 1.804-1.807 convergence, 1,808 eye movements in. See Vergence eye movements; visual fixation eve signature (utrocular discrimination), 1.811 fusion, 5.909-5.913, 5.930, 5.937 horopter, 5.910 image registration. See Binocular image registration vs. monocular, 1.224, 1.227, 1.229, 1.230, 1.801-1.803 probability summation and, 1.814 single vision, 1.231, 5.910-5.913, 5.930, 5.937 stereoacuity, 5,918-5,929 See also Depth perception; stereoscopic vision **Binoptic display**, 1.812 Ejocular, 1.812 **Biological rhythms** body temperature, 10,702, 10,710, 10,711, 10,714 characteristics of. 10.701 endogenous, 10.102, 10,701 entrained, 10.701 exogenous, 10, 102, 10, 701 sleep patterns, 10.703, 10.710, 10.714 ultradian, 10.709 See also Cyclical variations **Biopter Vision Test**, 5.917 Blackbody radiator, 1,107 Blackout with sustained acceleration, 10,906 Blankout (loss of vision), 1,239 **Blind** positioning of hand controls, 12,417, 12,418, 12,419, 12,425 target-directed movement, 9.204, 9.208, 9.209 Blind spot, 1.201, 1.210, 1.301 Bloch's law, 1.402, 1.512 Blur patch, 1.205, 1.211, 1.212, 1.221 **Bode plot** system representation in, 9.504 Body axes, 5.701 **Body orientation** axes, 5.701 illusions of, 3.210, 5.505, 5.708, 5.709 optimal modality for sensing, 5.1002 postural stability, 5.702-5.707 specification of, 5.701 terminology, 5.701 See also Postural stability Body rhythms. See Biological rhythms; cyclical variations Body rotation, 1.958, 3.204 illusions of, 1.923, 3.204, 3.210 response measurement, 3,205

sensitivity to, 3,208 visual effects, 5.801, 10.902 zero-gravity rotation methods, 10,1001 See also Acceleration: angular Body sway, 5.702-5.707. See also Posture! stability **Body temperature** circadian rhythms in, 10,701, 10,702, 10,710, 10,711, 10,714 personality and, 10,708 schedule shift and, 10.712 time-zone shift and, 10.713 See also Cyclical variations **Body tilt** aftereffects, 5.801 effect on orientation judgments, 5.801, 5.804 effect on vestibular system, 3,206 illusory, 3.210, 5.708, 5.801 with illusory self-motion, 5,707 See also Postural stability **Bone conduction**, 2,304 Borders achromatic, 1,707, 6,313 chromatic, 1.707, 6.313 distinctness, 1.707, 6.313 edge enhancement (Mach bands), 1,707, 1.716 See also Edge sharpness Boredom detection efficiency and, 7,417 See also Fatigue Boresight angle. See Apparent straightahead **Braille characters** recognition, 6.506 Brake lights, 11,412 Break frequency, 9.519 Breakthrough in manual control, 10.421-10.423 Brightness binocular, 1,803 brightness scales, 1.720 color glow (fluorence), 1.711 correlates of, 1.706 definition, 1.706, 1.720 discrimination of, 1.401-1.405, 1.413, See also Brightness discrimination distinguished from lightness, 1.706, 1.720 distinguished from luminance, 1.706 equal-brightness contours, 1.303, 1.304 measurement of, 1,109 outdoor, and solar elevation, 1,103 photopic vs. scotopic vision, 1.301 and pupil entry angle, 1.111 Purkinje shift, 1.407 relative, as depth cue, 5.901 wavelength and, 1.110, 1.303, 1.304, 1.407 See also Lightness; luminous efficiency Brightness coding, 11.329 Brightness constancy, 1.712, 1.715 Brightness contrast, 1.714, 1.715. See also Contrast Brightness difference threshold. See Brightness discrimination Brightness discrimination, 1.401-1.405 adaptation level and, 1.405, 1.413 adaptation time and, 1,405 background luminance and, 1.401-1.403, 1.512 duration of luminance change and, 1.402, 1.512 luminance increment vs. decrement, 1.404 target size and, 1.403 temporal summation, 1.512 Brightness induction, 1.707, 1.713, 1.715, 1.716

Brightness matching heterochromatic, 1.109, 1.303, 1.701 See also Brightness constancy Brightness scale, 1.720 Broadband noise masking by, 2.306, 2.307, 2.314, 2.611 performance effects, 10,302-10.310 sensitivity to amplitude modulation, 2.501 See also Noise; white noise Brunswik ratio, 1.712

Caffeine as stressor, 7.804 Calculator keysets, 12,406 Calibration acoustical, 2,104 Camouflage embedded figures, 6.308 in visual displays, 7.514, 7.517, 7.518, 7.519 See also Visual masking **Cancellation theory**, 1,938 Candela, 1.104, 1.106 **Canonical view** cinematic displays, 11.219, 11.220 Capacity limitations, 7.203, 7.205. See also Mental resources; workload Capture errors, 11.310 Carbonell's model (of monitoring behavior), 7.316, 7.319 Cataracts, 1,102 Categorization (of objects), 6.201-6.203 exemplar typicality and, 6.202 levels of semantic categories, 6.201 speed and accuracy ef, 6.202, 6.203 words ys. pictures, 8.106, 8.107 visual prototypes, 6.202 Cathode ray tubes. See CRT displays Cautions. See Warning signals Centrifugation as method for investigating linear acceleration, 3,206 **Character recognition** tactile, 6,506 tactile vs. visual, 6.508 See also Alphanumeric displays; letter recognition **Chart** recorders reading accuracy, 7.116 **Check reading** of displays, 7.116 Choroid coat, 1.201 Chroma. See Saturation Chromatic aberration, 1.203, 1.212 color stereopsis and, 5.934 Chromatic adaptation, 1.705, 1.710, 6.318, See also Chromatic aftereffects Chromatic aftereffects, 1,309, 6.318, 6,320, See also Chromatic adaptation Chromatic induction, 1.701, 1.707, 1.717, 1.718 Chromaticity, 1,107, 1.710, 1.722 discrimination of, 1.704 Chromaticity coordinates, 1.722 Chromaticity diagram, 1.702, 1.722 chromaticity coordinates, 1.702, 1.722 CIE 1931, 1.722 CIE 1960 UCS, 1.722 CIE 1976 UCS, 1.722 Chromostereopsis. See Color stereopsis Chronobiology, 10.701. See also Cyclical variations

Chunking motor skills, 9,403 reading, 8,119, 8,121 **CIE** lightness function, 1.721 CIE standard colorimetric observer 1931, 1,722 1964 10-degree, 1.722 CIE system of colorimetry, 1.722 Ciliary body, 1,201 Ciliary muscle, 1.203, 1.222 Cinematic displays, 11.218, 11.221 audio-visual asynchrony, 5,1021 canonical vs. noncanonical view, 11,219 composite motion in, 5,221 differences from natural optic array, 11.218 homogeneous vs. inhomogeneous object translation, 11.220 motion simulation in, 5,401 object segregation in, 11.221 self-motion simulation in, 5.501, 5.502 **Circadian rhythms** with altered schedule, 10,710, 10 712, 10,713 body temperature, 10.702, 10.710-10.714 definition, 10,701 with isolation, 10.714 in performance and work efficiency, 10.704-10.708, 10.711-10.713 zeitgebers and, 10.701, 10.710 See also Cyclical variations Circularvection, 1.924, 5.501, 5.503, 5.708, 6.304 **Clockwise-for-increase principle** in control design, 12.302 Closed-loop system, 9,508, 9,511 closed-loop transfer function, 9.506 Closure Gestalt grouping principle of, 6.301 Clutter, See Density Cochlea, 2.201 Cockpit vibration, 10.403, 10.404. See also Vibration **Code learning** vibrotactile codes, 6.510 See also Coding Coding alphanumeric, 6,510, 11.329, 11.330 brightness, 11.124, 11.329 color, 11.201-11.206. See also Color coding of controls, 12.417, 12,418, 12,424, 12,425 highlighting, 11.329 shape, 7.511, 11.407, 12.418, 12.424, 12.425 size, 7.511, 12.417, 12.424 vibrotactile, 6.510 See also Color coding; information portrayal; shape coding **Coding theory** pattern recognition, 6.321, 6.322 Cognitive engineering, 11,310 Cognitive maps, 4.107, 11,222, 11,223 Cold effect on manual dexterity, 10,602 performance effects, 10.602 sensitivity to, 3.122, 3.124 as a stressor, 10.103 See also Temperature sensitivity Collision detection of aircraft on collision course, 7.613. See also Target acquisition specification by optical flow pattern, 5.502 time to collision, judgment of, 5.213, 5.214 Color achromatic colors, 1.706

Color (continued) adaptation, 6,318 aftereffects, 1.309, 6.318, 6.320 afterimages, 1,309 chromatic colors, 1.706 color systems, 1.723-1.725 Munsell Color System, 1,724 Optical Society of America Color System, 1,725 definition, 1.706 reaction time to, 11.204, 11.205, 11.406, 12,402 specification of, 1.707, 1.722 See also Color appearance; color coding; colorimetry; color vision; hue; wavelength (light) Colorant mixture, 1.723 Color adaptation. See Chromatic adaptation Color aftereffect. See Chromatic aftereffects **Color** appearance Abney effect, 1.708 aging and, 1.707 attributes of, 1,706 Bezold-Brücke effect, 1.707, 1.709 border effects, 1,707, 1,716 brightness constancy, 1.712 brightness contrast, 1.714, 1.715 brightness induction, 1.707, 1.713, 1.715, 1.716 chromatic adaptation, 1.795, 1.710, 6.318 chromatic induction, 1,701, 1,707, 1.717, 1.718 color assimilation, 1.707, 1.718, 1.719 color constancy, 1,707 color contrast, 1.707, 1.717 color glow (fluorence), 1,707, 1,711 color order systems, 1.723 Mussell Color System, 1.724 Optical Society of America Color System, 1.725 color-perception space, 1.702, 1.722 correlates of perceived color, 1,706 daylight vs. incandescent light and, 1.710 desaturation, 1.706, 1.708 empty-field viewing and, 1.239 factors affecting, summarized, 1.707 field size and, 1.235, 1.237, 1.705 hue, 1.707-1.710 lightness contrast, 1,714 luminance level and, 1.301, 1.304, 1.706, 1.707, 1.709 methods of study, 1.701 peripheral vision, 1.706 phantom colors, 1.719 purity discrimination, 1.704, 1.726 Purkinje shift, 1.301 saturation and, 1.703, 1.707, 1.708 small targets, 1.706 underwater viewing, 5.1124 See also Brightness; hue; lightness; saturation Color assimilation, 1.707, 1.718, 1.719 Color blindness, 1.707, 1.726 **Color coding** color set selection, 11.204, 11.205 combined with other codes, 11.202 computer displays, 11.329 control/display arrangement and, 11,206 of controls, 12,424 display density and, 7.513, 11.203 effect of color set characteristics, 7.513, 7.519 vs. monochrome displays, 11,201 vs. size and shape coding, 7.511, 7.515 visual search and, 7.511, 7.513, 7.519, 11, 201-11, 203, 11, 403 Color constancy, 1.707, 1.712

Color contrast, 1.707, 1.717 display reading and, 11.123, 11.124 visual search and, 7,519 Color defects, 1.707, 1.726 Color discrimination, 1.704, 1.705 color-defective observers, 1.726 field size and, 1.705 Color displays, 11,201. See also Color coding Colorfulness definition, 1,706 Color glow (fluorence), 1.707, 1.711 Color Harmony Manual, 1.721 **Colorimetric purity** calculation of, 1.703, 1.722 definition, 1.703, 1.722 discrimination of, 1.704 color-defective observers, 1.726 hue and, 1.707 perceptual and radiometric correlates, 1.706 relation to excitation purity, 1.703 Colorimetry, 1,702-1,704, 1.722 chromaticity diagrams, 1,702, 1,722 CIE system of colorimetry, 1.722 color-matching functions, 1.702, 1.722 color spaces, 1.702, 1.722 color specification, 1,107, 1.722 light measurement, 1.101-1,109 luminous efficiency function, 1.104, 1.109, 1.110, 1.302. See also Luminous efficiency function procedures, 1.701 spectral sensitivity, 1.109, 1.110, 1.302. See also Spectral sensitivity (vision) standard observers, 1.722 Color matching, 1.102, 1.705, 1.722 matching functions, 1,702, 1.722 methods, 1.702 Color mixture, 1.702, 1.708, 1.722, 1.723 Color-order system, 1.723 Munsell Color System, 1.724 Optical Society of America Color System, 1.725 Color space, 1,702, 1.722 Color spreading, 1.718 Color stereopsis, 1.209, 5.934 prism-induced, 5.1102 Color temperature, 1.107 conversion filters, 1,107, 1,108 correlated color temperature, 1.107 reciproçal color temperature, 1.107 **Color vision** anomalics, 1.102, 1.707, 1.726 color appearance, 1.706-1.725 color discrimination, 1.704, 1.705, 1.726 colorimetry, 1.701-1.704, 1.722 color matching, 1.102, 1.702, 1.705, 1.722 color mixture, 1.702, 1.708, 1.722, 1.723 color stereopsis, 1.209, 5.934, 5.1102 cones and, 1.706, 1.722 correlates of perceived color, 1.706 defects of, 1.102, 1,707, 1.726 field size and, 1.235, 1.237, 1.705 metamerism, 1.702, 1.722 methods for study of, 1.109, 1.701 spectral sensitivity, 1.109, 1.110, 1.302. See also Spectral sensitivity standard observers, 1.722 trichromacy, 1.702, 1.722 visual field for color, 1.237

See also Color appearance; colorimetry **Combination tones**, 2.105 Command language, 11,330, 11,331 **Common fate** Gestalt grouping principle of, 6.301 Communications. See Earphone listening; speech intelligibility Compensatory displays, 9.508, 9.515, 9.521, 9.528. See also Compensatory tracking Compensatory eye movements. See Eye movements: compensatory Compensatory tracking, 9,501, 9,508, 9,516, 9,521, 9,524 joystick type and, 12,421 See also Compensatory displays **Complementary afterimages**, 1.309 Complementary wavelength, 1.722 Complex sound, 2.102. See also Broadband noise; narrow-band noise; white noise Component task, 7.221. See also Selective attention Compound task, 7.219, 7.221. See also Divided attention Computer-driven controls, 12.411 Computer graphics, 11.328. See also Simulation Computer interfaces. See Human-computer interfaces Concavity haptic perception of, 6.609 Concentric controls, 12,420 **Concurrent** tasks mental resource (attention) allocation and, 7.201, 7.203-7.205, 7.207, 7.221 personality effects, 7.804 reading and, 8.120 response mode similarity effects, 9.122 stress effects noise, 10.304 sleep deprivation, 10.802, 10.806 visual search, 7.220 See also Attention; divided attention; monitoring; selective listening; supervisory control; workload measurement; secondary task measures Condenser microphone, 2,104 Cones, 1.201, 1.301 color vision and, 1,706, 1,722 dark adaptation, 1.305, 1.406-1.413 light adaptation, 1.305 retinal distribution, 1.201, 1.301 sensitivity, 1.103, 1.301, 5.1001 spectral sensitivity, 1.102, 1.302, 1.305 See also Photopic vision Conjoint measurement, 7.711, 7.712 Conjugate eye movements, 1.905, 1.906, See also Eye movements Conjunctiva radiation absorption, 1.102 Connectedness Gestalt grouping principle of, 6.001 **Consistent mapping** automatic visual processing and, 7.520 Consonants, 8.201, 8.206, 8.207 of American English, 8.205 See also Speech Conspicuity search time and, 7.506, 7.511, 7.519 warning signals and, 11.405, 11.407-11.409, 11.411 Constancy. See Perceptual constancy **Constraint theory** of perceptual organization, 6.321 **Contact lens method** eye movement measurement, 1.904

and the second second

Contingent aftereffects, 1.309, 6.320 Continuous controls, 12,102, 12,201, 12,303 accuracy of operation, 7.113, 7.114 recommended uses, 12.101 See also Controls **Continuous-function models** of visual detection, 1.654 Contours subjective or illusory, 6.314 See also Borders Contrast atmospheric attenuation, 7.601-7.603 binocular combination of, 1,802, 1,803 calculation of, 1.601 color appearance and, 1.707, 1.711 for CRT symbols, preferred, 11.102 definition, 1.601 dial scale reading and, 11.124 discrimination of, 1.646, 10.903, 11.119 display legibility during vibration and, 10,416 effective contrast, 7,605 eye movements and, 1.915, 1.939 Fechner's paradox, 1.803 gray levels, 7.604, 11,119 Michelson contrast, 1.601 reaction time and, 9,103, 9,109 sensitivity to. See Contrast sensitivity spatial frequency discrimination and, 1,649 stereoscopic vision and, 5.918, 5.931, 5.937 summation of, 1.802, 1.803 target acquisition and, 7.601-7.603, 7.614 visual acuity and, 1.603-1.605 visual search and, 7,509, 7,510 See also Apparent contrast; brightness contrast; color contrast; contrast sensitivity; lightness contrast Contrast attenuation, atmospheric, 7.601, 7.603 **Contrast discrimination**, 1.646 during acceleration, 10.903 gray scale, 1.721 number of perceptible gray levels, 11,119 **Contrast enhancement** luminance, 1.707, 1.716 pitch, 2.707 **Contrast matching**, 1.647 **Contrast modulation** definition, 1.219 Contrast ratio, 7.601 definition, 1.601 Contrast sensitivity, 1.628-1.645, 1.650-1.652 during acceleration, 10.904 accommodation and, 1.628, 1.639 aging and, 1.623 binocular vs. monocular, 1.801, 1.802 compared with visual acuity measurements, 1.644, 1.645 contrast discrimination, 1.646 contrast matching, 1.647 contrast sensitivity function, 1.602 correlation with flying performance, 7,612 definition, 1.601 detection models, 1.653, 1.654, 7.606 edge effects, 1.628, 1.647, 1.642 factors affecting, summarized, 1,628 field size and, 1.628, 1.629 for flickering targets, 1.508, 1.628 focus errors and, 1.628, 1.634, 1.639 luminance level and, 1.628, 1.631-1.633, 1.643 as a measure of visual ability, 1.602, 1.644, 1.645

Contrast sensitivity (continued) for moving targets, 1.628, 1.637, 1.645 orientation and, 1.628, 1.634, 1.652 size and, 1.628, 1.629, 1.635, 1.636 Snellen letters and, 1,644 spatial frequency and, 1.628, 1.630, 1.635, 1.650, 1.651 spatial frequency discrimination, 1.648, 1.649 visual field location and, 1.628, 1.635, 1.636, 1.637 during whole-body vibration, 10,433, 10,435 See also Target detection Contrast threshold, [.60] models for predicting, 7,606 See also Contrast sensitivity; target detection Control. See Manual control; monitoring; optimal control theory; supervisory control Control aiding, 9.520, 9.521, 9.526 Control/display configuration, 11.206, 12.302 Control/display movement relationships, 12.302 Control/display ratio, 12.201 Controlled visual search, 7,520 Control order, 9.519 Controls aiding, 9.520, 9.521, 9.526 arrangement, 12, 102, 12, 301-12, 304, 12, 411 coding, 12.102, 12.411, 12.424, See also Color coding; shape coding; size coding comparisons among types, 12.102 computer driven, 12,411 control/display position and movement relationships, 12,302 control/display ratio, 12.201 density, 12.405 design, 9,205 errors in operation activation errors, 7.111-7.114, 12.401, 12.404, 12.420 data entry errors keyboards and keysets, 12.406-12.408, 12.410, 12.415, 12,429 nonkeyboard controls, 12, 412, 12, 414, 12, 415, 12, 419, 12,420 See also Error; human performance reliability gloved operation control operating time and, 12.427 keyboard data entry and, 12.426, 12.429 knob rim discrimination and, 12.430 torque on rotary switches and, 12,428 multifunction controls, 12,411 recommended uses, of control types, 12,101 selection, 12.101, 12.102 separation, 12.303, 12.401, 12.404, 12.416 shape, 12.419 size, 12,419, 12,428 types of concentric, 12.420 continuous, 7.311, 7.314, 12.101, 12.102 cursor, 11,321, 11.331, 12.422 data entry. See Data entry devices decimal input devices, 10,424 discrete, 7.111, 12.101, 12.102, 12.403 foot switch, 9.304 ganged, 12.101, 12.420 integrated, 9,536, 9,537 J-handles, 12.303 joysticks, 10,409, 10,423, 11,318, 12,201 for cursor control, 12.422 displacement (isotonic), 12.101, 12.421, 12.422 force (isometric), 9.537, 12.101, 12.421, 12.422 integrated, 9.536, 9.537

keyboards. See Keyboards keysets. See Keysets key operated, 12, 101, 12, 303 knobs confusability, 12.417 diameter, 12.428 fluted, 12.430 knurled, 12,430 shape-coded, 12,418, 12,419, 12,430 smooth, 12,430 levers, 12.101, 12.102 horizontal, 12,427 vertical, 12.415 light pens, 11,313, 12,101, 12,422 linear, 12.101, 12.201 mouse, 12,101 pointers, 11.125 pushbuttons, 12, 101, 12, 102, 12, 414 coding, 12.4-4 color, 12,402, 12,424 diameter, 12,401 gloved operation, 12.427 illumination, 12,402 orientation, 12,401 shape, 12.425 spacing, 12.303 push-pull, 12,101 rocker, 12,101, 12.201, 12.303 rotary, 12.413, 12.416 compared to other controls, 12,102, 12,414, 12,415 data entry with, 12.412 gloved operation, 12,426-12.430 minimum dimensions, 12.420 minimum separation, 12.303 shape, 12.418, 12.419 size coding, 12,417 selector, 12.101 side arm controller, 9.537 slide switches, 12.101, 12.102 stacked, 12.420 thumbwheels, 12.101, 12.102, 12.412 minimum separation, 12.303 vs, rotary and pushbutton, 12.414 toggle switches, 12, 101, 12, 102, 12, 404 activation time, 12,405 color coding, 11.206 gloved operation, 12,426, 12,427 minimum separation, 12.303 touch screens, 12,423 trackball, 12.101, 12.422 **Control theory** manual control, 9.511, 9.512 supervisory control, 7.301, 7.309, 7.310, 7.311 Convergence, 1.808, 1.902, 1.951 accommodation and, 1.231, 1.808 definition, 1.808 phorias, 1.809, 1.810 See also Vergence eye movements **Conversion filter**, 1.108 Convexity figure-ground organization and, 6.301 haptic perception of, 6.609 **Cooper-Harper Aircraft Handling Characteristics Scale,** 7.705-7.707. See also Workload measurement Coordinated movement, 9.304, 9.305 hand movement, 9.202, 9.305, 9.307, 9.403 See also Movement sequences; movement, target-directed

Coriolis effects, 3,206, 3,209, 3,210, 5,503 pseudo-Coriolis effects, 5.503 Cornea, 1.201, 1.210 light absorption, 1.102, 1.203 optical imaging and, 1,203, 1,205, 1,209, 1,210 refractive index, 1.210 **Corneal reflection** eye movement measurement, 1.904 **Corollary** discharge autokinetic illusion and, 5.216 motion perception and, 5.202 retinal image stabilization and, 1.910 **Coronal** plane definition, 5,701 Correspondence apparent motion and, 5,402, 5,406, 6,316 Corridor illusion, 5.108 **Cortical evoked potential** in workload measurement, 7,702-7.704, 7.724-7.727 Counters, 11,217 Countertorsional eye movements, 1,957-1.959. See also Torsional eye movements Counting, 7,523 Coupled controls, 11.413 Crest factor, 10.402 Crista ampullaris, 3,201 **Critical** band definition, 2,307 loudness and, 2,604, 2,606 masking and, 2.307, 2.309, 2.310 Critical control task, 7.706, 9.527 Critical duration. See Temporal summation **Critical flicker frequency** of CRT displays, 11.122 of visual targets, 1.501, 1.504, 1.507 See also Temporal modulation, sensitivity to; temporal perception **Critical instability task** in workload measurement, 7.705 Critical intensity, 1.512 **Criticality** principle of control arrangement, 12.301 Critical size. See Spatial summation Critical tracking task, 7.706, 9.527 **Cross-adaptive technique** in workload measurement, 7.722 **Cross-coupled** task manual control, 9.510 **Cross-modal perception** distance and location, 3.301, 3.303, 5.1010 temporal patterns, 5.1017, 5.1020 **Crossover frequency**, 9.507 Crossover regression, 9.523. See also Manual control **CRT** displays color coding, 11.201. See also Color coding flicker in, 11.120, 11.122 gray levels, 7.604, 11.119 gray scale, 1.721 image quality bandwidth and, 11.101 image motion and, 11,101 image unsteadiness and, 11.121 luminance preferences background, 11.102 surround, 11,103 symbol, 11.102 Michelson contrast, 1.601

2

ş

phosphor persistence, 11,120, 11,122 reading of, 7, 105, 7, 109, 7, 114 symbol legibility, 11.108-11.118 dot-matrix characteristics and, 11.114-11.118 resolution and, 11.108, 11,109, 11.111 symbol size and, 11.108, 11.109, 11.111, 11.112, 11.118 See also Alphanumeric displays; legibility, symbol target detection in, 7,614, 11,106, 11,107 target recognition in, 7,614, 11,104-11,108 number of scan lines and, 7.614, 11.104, 11.105, 11.108 See also Displays; person-computer dialogue: screen displays; video displays **Cued response method** reaction time, 9,105 Cueing of attention, 9,117, 9,118, 9.535 of response, 9,105 of spatial position, 7.210, 9.113 See also Warning signals Cumulative normal function, 1,657 Cupula, 3.204, 3.209 anatomy, 3.201 cupulometry, 3.205 dynamics, 1,930, 3,203 Cupulometry, 3,205 Cursor controls, 11.321, 11.331, 12,422 Curvature adaptation to, 5.1123 aftereffects of, 5.1123 haptic perception of, 6,609, 6.610 prism-induced, 5.1101, 5.1102 underwater distortion of, 5,1125, 5,1126 Curvature illusion, 6.609, 6.610 Cutaneous sense, 3.101-3.126. See also Cutaneous sensitivity; haptic perception; tactile perception **Cutaneous sensitivity** adaptation, 3.101, 3.116 adequate stimulus for skin sense, 3, 101 anatomic correlates of touch, 3.101 background information and summary, 3, 101 body site differences, 3, 106, 3, 115 definition, 3,101 electrocutaneous stimulation, 3.101, 3.125, 3.126 intensity difference threshold pressure, 3,101, 3,109 temperature, 3.123 vibration, 3, 101, 3, 109, 3, 110 masking and, 3, 101, 3, 110, 3, 117 measurement of, 3.105 methods of stimulation, 3.101, 3.105 pressure sensitivity, 3.101, 3.106, 3.109, 3.125 auditory facilitation of, 5.1005 saltation, 3, 101, 3, 119 sensation magnitude, 3,111-3,114, 3,126 magnitude enhancement, 3.114 magnitude summation, 3.112, 3.113 short-term memory, 4,108 spatial interactions, 3.101 masking, 3.110, 3.117 perceived magnitude, 3.111, 3.112 temperature sensation, 3.121 tactile sensory innervation of the skin, 3.101-3.104 temperature sensitivity, 3.121-3.124 temporal interactions, 3.101 masking, 3.117 perceived magnitude, 3.113, 3.114 two-point resolution, 3.101, 3.115

Cutaneous sensitivity (continued) vibration (vibrotactile) sensitivity, 3.101, 3.106-3.108, 3.117 body site differences, 3, 101, 3, 106 discrimination, 3.109, 3.110 sensory magnitude, 3.101, 3.111-3.114, 3.116 See also Skin; tactile perception; temperature sensitivity; touch; vibrotactile sensitivity Cutaneous tracking, 9,538 Cut off/cut-on filters, 1,108 **Cyclical variations** altered schedules and time-zone shifts, 10,710, 10,713 work shift changes, 10.710, 10.712 in body temperature, 10.701, 10.702, 10,710, 10.711, 10.714 characteristics of, 10.701 circadian rhythms, 10, 102, 10, 701 biological functions, 10.702, 10.710, 10.711, 10.713, 10,714 performance, 10.704-10.708, 10.711-10.713 endogenous rhythms, 10, 102, 10, 701 entrained rhythms, 10.701 exogenous rhythms, 10, 102, 10, 701 infradian rhythms, 10.102, 10.701 isolation from external influences and, 10.701, 10,714 jet lag, 10,710, 10,713 methods of investigating, 10.102, 10.701 personality and, 10,708 sleep cycles, 10.703, 10,709, 10.710, 10,712, 10,714, 10.809 in task performance calculation task, 10.706, 10.712, 10.713 card sorting, 10,706 grammatical transformation task, 10,705 logical syllogism task, 10.705, 10.712 manual task, 10.709, 10,712, 10,713 memory task, 10.704, 10.705 reaction time, 10,713 serial response task, 10,706, 10,709 speeded decision-making, 10,705, 10,706 symbol cancellation, 10.706, 10.708, 10.713 vigilance, 10.706, 10.709, 10.711 visual search, 10.712 ultradian rhythms, 10.102, 10.701, 10.703, 10.709 in work efficiency, 10,707 Cyclofusional eye movements, 1.956, 5.803. See also Torsional eye movements Cyclopean vision, 5.915 Cyclorotation. See Torsional eye movements

ď

sensitivity measure, 1.657, 7.405, 7.420 **Dale-Chall readability index**, 8,129 **Damage risk level** for noise exposure, 10.316 Dark adaptation, 1.406-1.413 absolute sensitivity of dark-adapted eye, 1.306 adapting field characteristics and, 1,406, 1,407, 1,411-1,413 duplicity theory of, 1,407 factors affecting, summarized, 1,406 flicker sensitivity and, 1.504 of rods vs. cones, 1.301, 1.410 preadapting duration and, 1.413 preadapting intensity and, 1.411 target size and, 1.408 target wavelength and, 1.407 spatial summation and, 1.409 target size or spatial frequency and, 1.406, 1.409, 1.410 temporal summation and, 1,409

Dark focus, 1,222, 1,223, 1,226, 1,228, 7,507 Data base systems, 11.304, 11.312 Data displays data entry displays, 11.317 graphs, 11,328 multiple-frame displays, 11.333, 11.335 screen layout, 11.325, 11.332 See also Displays: types of **Data entry** with different control types, compared, 12.412, 12.414, 12.415 gloves and, 12.429 keying performance, 11,320 keyboard characteristics and, 12.407, 12.410 key arrangement, 12.406, 12,408 slope, 12.409 keystroke model of, 11.306 location of control and, 12,412 point-in vs. type-in, 11,318 turbulence and, 12.412 during whole-body vibration, 10,424 See also Data displays; data entry devices; human-computer interfaces; keying performance Data entry devices comparison of, 12.412, 12.414, 12.415 data tablet, 12,422 decimal input devices, 10.424 joystick, 12.421, 12.422. See Joysticks keyboard, 12.409, 12.410 alphabetic, 12,408 gloved operation, 12,426, 12,429 matrix, 12,415 membrane, 12,407 multifunction, 12.411 programmable, 12,411 QWERTY, 12.408, 12.410 keyset, 12,412, 12,415 calculator, 12,406 telephone, 12.406, 12.410 light pen, 11.313, 12.101, 12.422 mouse, 12,101 pushbuttons, 12, 101, 12, 102, 12, 414 rotary selector, 12.412, 12.414, 12.415 thumbwheel, 12.101, 12.102, 12.412, 12.414 touch screen, 12.423 track ball, 12,101, 12,422 vertical lever, 12.415 See also Controls: types of Data recording performance accuracy, 7,116 Data Store, 11.214 Dawes limit, 1.614 Daytime vision. See Photopic vision **Deadline** method reaction time, 9.105 Deafness. See Hearing loss **Deceleration lights**, 11.412 Decibel, 2.103 **Decimal acuity** definition, 1.602 See also Visual acuity Decimal input devices, 10.424 Decision aiding, 7.307, 11.323, 11.324 **Decision** allocation between human and computer, 7.307 **Decision augmentation system**, 7,307 **Decision criterion** signal detection analysis, 1.656, 1.657, 7.405, 7.420

Decision making in component and compound tasks, 7.221 decision criteria, 7.405, 7.420 and attentional limits, 9,104 humans as decision makers, 7.901 human-computer allocation of, 7.307 in monitoring and supervisory control, 7.301, 7.303, 7.310, 7.311 problem-solving aids, 11,323 speeded, circadian rhythms in, 10,705, 10,706 See also Decision aiding Decision theory, 7,420 and interactive system modeling, 11.305 vigilance and, 7.405 Declination error, 1.205 Delboeufillusion, 5.106 Delta movement, 5,401. See also Apparent motion Density of backlit materials, 1.601 of displays, and visual search, 7.501, 7.505, 7.511-7.514, 7.516-7.519 Depressant drugs as stressor, 10.202 Depth cues accommodation, 5,901 aerial perspective, 5,901 color fringes due to chromatic aberration, 1.212 convergence angle, 1,808 detail clarity, 5.901 familiar size, 5.901 height in plane, 5,901 height-width ratio, 5,113 interposition, 5,901 linear perspective, 5.105, 5.115, 5.901 motion generated changing retinal size, 5.904 kinetic occlusion, 5,901, 5,903 kinetic shear, 5.901, 5.903 motion parallax, 5,901, 5,902, 5,904 motion perspective, 5.502, 5.901 relative brightness, 5.901 retinal image disparity, 5,905, 5,907-5,909, 5,929 limits as depth cue, 5.904, 5.930 shadow, 5.901 signed vs. unsigned, 5.903 texture gradient, 5.116, 5.901 visual angle, 5.104, 5.901 See also Depth perception; motion in depth; stereoscopic vision **Depth distortions** adaptation to, 5.1101, 5.1121, 5.1125 with aniseikonia, 5.909. See also Aniseikonia color stereopsis, 1.209, 5.934, 5.1102 with empty-field viewing, 1.239 Mach-Dvorak effect, 5.933 due to prisms and lenses, 5,1102, 5,1121 Pulfrich effect, 5.933 due to telestereoscope, 1.812, 5.1101, 5.1102 with underwater viewing, 5.1124, 5.1125 **Depth of focus** of eye, 1.221 Depth perception, 5.901-5.936 astigmatism and, 1.205 color stereopsis, 1.209, 5.934, 5.1102 cues for, 5.901-5.903, 5.905. See also Depth cues depth resolution. See Stereoacuity eye movements in. See Vergence eye movements with restricted vs. free eye movements, 5.916

in simulated landing scenes, 5,102, 5,103 See also Distance perception; stereoacuity; stereoscopic vision Derivatives display of, 9.532 Dermatome, 3,102 Desaturation of CRT displays, 11.102 definition, 1.706 hue and, 1.708 See also Color appearance **Describing function** manual control, 9.511, 9.523 Description errors, 11,310 **Detectability index** signal detection analysis, 7,405, 7,420 Detection, 1.656, 1.657, See also Auditory sensitivity; cutaneous sensitivity; target acquisition; target detection; visual sensitivity Detection lobe, 7.610 Deutan, 1.726 Deuteranomaly, 1,726 Deuteranopia, 1.707, 1.726 Devereaux readability index, 8.129 De Vries-Rose Law, 1.502, 1.632 Diagnosticity of workload measures, 7.701, 7.703 Dialogue. See Person-computer dialogue **Dial reading** during acceleration, 10.905 brightness contrast and, 11,124 color contrast and, 11.124 scale division size and, 11.211, 11.213, 11.215 time and accuracy of circular scales, 11,214 meters, 7,108 semicircular scales, 11.216 See also Scale reading **Dichoptic display** definition, 1.812 Dichotic listening. See Divided attention: auditory; interaural differences; selective listening Dichromacy, 1.726 Difference threshold, 1.656 Differentiated attention, 7.201, 7,204. See also Attention; mental resources Differentiator element, 9,505 Diffraction light, 1.213 Airy's disk, 1.213 calculation equations, 1.213 Fraunhofer diffraction pattern, 1,213 retinal light distribution and, 1,214, 1,215, 1,217 visual acuity and, 1.606, 1.614 Dawes limit, 1.614 Rayleigh limit, 1.614 sound, 2.801, 2.803 Digital displays, 7.116, 7.316, 11.117 Dimensional analysis, 6.101, 6.318, 6.320 DIN color chart, 1.721 **Diopter**, 1.222 Diplacusis binauralis, 2.701, 2.706 Diplopia. See Double vision Direction auditory judgment of, 2.801, 2.814, 5,1113. See also Auditory localization illusions of, 5,106, 5,107 visual judgment of, 5.606, 5.802, 5.1113. See also Apparent straightahead; spatial localization

Discrete controls, 7,111, 12,101, 12,102, 12,403. See also Controls: types of Discrete displays, 7.111. See also Displays: types of Discrete state controller, 9.526 **Discrimination** brightness, 1.401-1.406, 1.413 color, 1.704, 1.705, 1.726 depth. See Stereoaculty flicker, 1.510, 5.1020 form, 6,607, 6,608. See also Letter recognition frequency, 2.711 Intensity. See Intensity discrimination. nattern. See Pattern discrimination pitch. See Pitch discrimination spatial frequency (size), 1.648, 1.649 temperature, 3,123 vector models of, 1,655 visual targets. See Target acquisition; target recognition Disjunctive eye movements, 1.190, 1.905, 1.906, 1.949, See also Eye movements; vergence eye movements Disorientation. See Vertigo; visual position constancy, loss of Displacement controls, 12.101, 12,421 **Display augmentation**, 9,525 Display quickening, 9.501, 9.520, 9.521, 9.525, 9.526 Display reading, 7.116, 7,117 annunciator displays, 7.107, 7.115, 7.117 counters, 11.217 CRT displays, 7, 105, 7, 109, 7, 114, 11, 101, 11, 103-11, 122 indicator lights, 7, 106, 7, 107, 7, 111, 7, 116, 7, 117, 12, 402 meters, 7, 108, 7, 112, 7, 113, 7, 116, 7, 117 multi-channel displays, 7.110 scales, 11,210-11,216 See also Dial reading; displays: legibility, symbol; scale reading **Displays** arrangement of multiple displays, 9.535 collimation, 10.417 color coding, 7,511-7,513, 7,515, 7,519, 11,201-11,203, 11.205 control/display configuration, 11,206, 12,302 control/display movement relationships, 12,302 control/display ratio, 12,201 CRT displays. See CRT displays data entry displays. See Data entry displays format, CRT displays, 11.325, 11.333, 11.335 gain, 9.513, 9.514 image degradation. See Image degradation image quality. See Image quality legibility during acceleration, 10,902 contrast and, 10,416, 11,102, 11,107 dot-matrix characteristics and, 11,114-11,118 gray levels, 7.604, 11.119 luminance and, 10,905, 11,102 number of CRT scan lines and, 11,108, 11,109, 11,111 overprinting and, 11.208 symbol characteristics and, 11,108, 11,109, 11,111-11,114, 11.118 during vibration, 10.411, 10.413-10.416 luminance, 11,102, 11,103 calculation of 1.105 resolution, 7.614, 11.108, 11.109, 11.111, 11.218 size, 7.315, 7.505, 7.517 types of aircraft, 9.529 alphanumeric, 11,109-11,118, See also Alphanumeric displays

annunciators, 7.107, 7.115 nuditory, 9,538 binocular, 1.812, 5.914, 5.915. See also Binocular displays cinematic, 11.218-11.221 color, 11,201, See also Color coding compensatory, 9.508, 9.515, 9.521, 9.528 counters, 11,217 CRT, 11.101, 11.103-11.122. See also CRT displays; person-computer dialogue: screen displays data, 11.304, 11.317, 11.325, 11.333, 11.335, See also Data displays data entry, 11.317 dials, See Dial reading dichoptic, 1,812 digital, 7.116 discrete, 7,111 dot matrix, 11.114-11.118 dynamic, 7,112-7,114 electroluminescent, 11.102, 11.123. See also CRT displays flight-director, 9,525 frequency-separated, 9.529 head-coupled, 10,420 head-up, 9.529, 11,409 horizon, 9.517, 9.529 indicators, 7, 106, 7, 107, 7, 111, 7, 116, 7, 117, 12, 402 inside out, 9.517, 9.529 intermittent, 9,530 LED, 11,123 linear, 12.201, 12.302 mechanical indicators, 11,125 meters, 7,108, 7,110, 7,112, 7,113, 7,116 monochrome vs. color coded, 7,501 multi-axis, 9.533-9.535, 9.538 multi-channel, 7,110 multi-frame, 11,333, 11,334 numeric, 11,325. See also Alphanumeric displays outside in, 9.529 peripheral, 9,532 plan position indicator, 7,105 predictor, 9,525 previewing, 9,530 pursuit, 9,508, 9,521, 9,528 guickened, 9.501, 9.520, 9.521, 9.525, 9.526 radar, 7.105. See Radar displays rear projection, 7,513 scales. See Scale reading screen, See Screen displays self-motion, 5.501, 5.503 status lights, 7,107 stereoscopic, 5.914, 5.915 tactile, 3,105, 6,501-6,509, 9,501, 9,538 text, 11.207, 11.326. See also Alphanumeric displays: person-computer dialogue; screen displays unannunciated. 7.117 warning, See Warning signals See also CRT displays; display reading Distance egocentric, 5.105 See also Distance perception; horizon **Distance** perception accuracy, 5,112 in blind positioning, 9,204 in aircraft landing, 5.101-5.103 constancy of, 5,112 cross-modal vs. intramodal distance judgments, 5, 1010 distance cues to, 5.104, 5.105. See also Depth cues

語などの言語の言語である

distortions of adaptation to, 5.1101, 5.1121, 5.1125, 5.1126 optically induced, 5.1102-5.1126 with underwater viewing, 5.1124-5.1126 illusions of distance, 5.108 linear perspective and, 5,105 with prolonged viewing of close object, 1,902 for sound source, 2,801 visual angle and, 5,104 See also Depth perception Distance vision. See Depth perception; distance perception; sighting range; viewing distance Distortion aural, 2.105 of speech, 8.304, 8.312, 8.313. See also Speech intelligibility: of altered speech visual. See Visual distortion Distractors in reaction time tasks, 9.110, 9.117, 9.118 in visual search tasks, 7.514-7.516. See also Density Diurnal rhythms. See Circadian rhythms **Divided** attention Loditory, 7.206, 7.214 age and, 7.213, 7,217 factors affecting, summarized, 7,213 practice and, 7.213, 7.216 mixed modalities, 7,296, 7:207, 7.215, 7,217 vs. selective attention, 7.206, 7.214, 7.221 visual, 7.219-7.221 See also Concurrent tasks; monitoring; selective listening, workload; vigilance Dominant wavelength, 1.722 Dosimeter, 2,104 **Dot-matrix displays** element size, 11.114, 11.116 interelement spacing, 11.115, 11.116 matrix size, 11.117 symbol size, 11.118 viewing distance, 11.118 **Double vision** due to accommodation/convergence decoupling, 1.808 discomfort caused by, 5.906, 5.411 hysteresis effects, 5.937 due to interocular magnification differences, 1.813 due to interocular rotation differences, 1.813, 5.913 due to lateral retinal image disparity, 5.905, 5.911, 5.930 stereoscopic depth perception with, 5,927, 5,930 due to vertical retinal image disparity, 5.906, 5.912 See also Binocular image registration Drive, 10.101, 10.102. See also Incentive; motivation Dual-axis tracking, 9.510, 9.536 Dual task. See Concurrent tasks; divided attention; mental resources **Duplicity** model applied to dark adaptation, 1,407 applied to spectral sensitivity, 1,302 **Duration** perception auditory stimuli, 2.503, 2.504, 5.1019 bisensory stimuli, 5,1019 visual stimuli, 5,1019 Dwell time, 7,313, 7.317, 9.530. See also Monitoring; visual fixation **Dynamic range** for audition, 2.103 for sensory modalities compared, 5.1001 for vision, 1.103 Dynamic visual acuity, 1.617-1.622, 7.522

本語

correlation with static acuity, 1.617, 1.621 direction of movement and, 1.618, 1.619 practice and, 1.622 target orientation and, 1.618, 1.620 target velocity and, 1.617-1.622, 7.522 vernier targets, 5.220

Ear

anatomy and physiology, 2.201, 2.202 resonance properties, 2.201, 2.302 sound pressure transfer function, 2.802 See also Audition Ear canal, 2,201 Ear dominance, 6.404 Eardrum, 2,201 sound pressure transfer function, 2.802 **Earphone listening** auditory sensitivity with, 2.302 loudness with, 2,603 sound localization with, 2.801, 2.804. See also Auditory localization: with earphone presentation Earplugs, 8.304, 8.312, 8.316 Ebblaghaus illusion, 5,106 **Eccentric** gaze apparent straightahead and, 5,606, 5,802 autokinetic movement and, 5,606 eccentric fixation of dim targets, 1.916 eye-muscle potentiation and, 5,1101 See also Peripheral vision; visual fixation Eccentricity. See Retinal location; visual field location E-chart and acuity measurement, 1.602 Echoic memory, 4.101 Echo pitch, 2.710 Echo suppression, 2.817 Edge effect in visual search, 7,407 Edge enhancement, 1.716 Edge pitch, 2,710 **Edge sharpness** chromatic vs. achromatic borders, 6.313 color appearance and, 1.707 contrast sensitivity and, 1.628, 1.641, 1.642 luminance contrast and, 6.313 See also Bordurs EEG. See Electr pencephalogram Effective contrast, 7.605 Effective damage risk level, 10.316. See also Hearing loss Effective pupil area, 1.106, 1.111 Effectivity ratio, 1.106, 1.111 Effort perceived mental effort, 7.709, 7.712. See also Workload measurement sense of muscle effort, 3.301, 3.325. See also Kinesthesia **Egocentric** localization definition, 5,601 distance, 5.105 factors affecting, summarized, 5.607 with intersensory conflict, 5.1007-5,1009 optimal modality, 5,1002 visual, 5.601, 5.603, 5.606, 5.607 See also Apparent straightahead Ego motion, 5,501. See also Self-motion Ehrenstein illusion, 5.106 **Electrocutaneous stimulation** applications, 3.101 exposure duration and, 3.125

Electrocutaneous stimulation (continued) methods of stimulation, 3,101 sensation magnitude, 3.101, 3.126 sensitivity to. 3.101. 3.125 temporal summation, 3.101, 3,107 weight perception with, 3,324 See also Cutaneous sensitivity Electroencephalogram (EEG) In workload measurement, 7.702-7.704, 7,724-7.727 Electroluminescent displays, 11.102, 11.123. See also CRT displays Electromagnetic radiation spectrum, 1,101 **Electromyogram (EMG)** in prediction of performance decrement due to sleep loss. 10.807 In workload measurement, 7.704, 7.729 Electro-oculography, 1,904 Elevator illusion, 3.210, 5.504, 5.505 Embedded target, See Distractors; camouflage Embedded tasks, 7,723. See also Concurrent tasks; workload measurement: secondary task measures EMG. See Electromyogram Emmetropla, 1,204 Empty field visual effects, 1.222, 1.223, 1.228, 1.239, 7.507. Empty-field myopla, 1.222, 1.223, 1.228, 1.239, 7.507. See also Accommodation Emsley model eye, 1,209 Endogenous rhythms, 10.102, 10.701. See also Cyclical variations Energy splatter, 2,102 Entrained rhythms, 10,701, See also Cyclical variations Entrance pupil, 1.209 Environmental stressors. See Stressors Equal-brightness contours, 1.303, 1.304 Equal-contrast contours, 1.647 Equalization rule manual control, 9,523 Equal-lightness contours, 1.303 Equal-loudness contours, 2,603 Equipment noise, 2,105 Equivalent achromatic contrast, 6.313 ERP (event-related brain potential), See Cortical evoked potential Error activation errors, 11.310 analysis of, 7.101-7.104, 7.115, 11.310 capture errors, 11.310 classification of, 7, 101, 11, 310 data input errors, 11.318, 11.320 description errors, 11.310 error feedback. See Feedback in manual control, 9.510 mode errors, 11.310 in person-computer interaction, 11.320 prediction of, 7, 102, 7, 103. See also Human performance reliability probability of, See Human performance reliability Error messages person-computer dialogue, 11.320, 11.322 See also Warning signals **Escalator illusion**, 5,218 Esophoria, 1.809, 1.810, 1.902 Estimation optimal, 7.310 Eustachian tube, 2.201 Event duration. See Duration perception

Event-related brain potential (ERP), See Cortical evoked potential Evoked potential. See Cortical evoked potential Excitation purity, 1,703, 1,722 calculation, 1.703, 1.722 definition, 1.703, 1.722 hue and, 1.708 relation to colorimetric purity, 1.703 **Exhaustive search** memory, 4,105 visual. 9.117 Exit pupil, 1,105, 1,209 Exogenous rhythms, 10,102, 10,701. See also Cyclical variations Exophoria, 1,809 due to convergence deficit, 1.231 description, 1,809, 1,902 population incidence, 1.810 Expert systems, 7.307, 7.308 **Exposure duration** auditory sensitivity and, 2,301, 2,306, 2,311 color perception and, 1.705, 1.707 cutaneous sensitivity and, 3,107, 3,125 flicker sensitivity and, 1,501 loudness and, 2.601, 2.607 motion perception and, 5.203, 5.207-5.209, 5.401, 5.403 of noise, effects of, See Noise pitch discrimination and, 2.709 sound localization and, 2.811 stereoscopic vision and, 5.918, 5.926, 5.935 tactile pattern perception and, 6.504 visual acuity and, 1.603, 1.613, 1.621 visual detection and, 1.305, 1.412, 1.511, 1.624, 7.406 Extorsion, 1.905, 1.956. See also Torsional eye movements Extraretinal eye position information, 1,938 Extroversion circadian performance rhythms and, 10,708 stress effects and, 7.804 vigilance performance and, 7.413 Eye accommodation (focus), 1.222-1.231. See also Accommodation anatomy and dimensions, 1,201, 1,209, 1,210 aniseikonia, 1.927, 5.906, 5.907, 5.909, 5.1101, 5.1121, 5.1122 astigmatism, 1.205, 1.634 axial chromatic aberration, 1.212 dark focus, 1,222, 1,223, 1,226, 1,228, 7,507 declination error, 1,205 depth of focus, 1.221 entrance pupil, 1.209 exit pupil, 1.105, 1.209 focal length, 1.203, 1.204, 1.209, 1.210, 1.212, 1.222 fovea, 1.201, 1.202, 1.209, 1.210 imaging properties, 1.218, 1.219 light distribution for extended source, 1.217 line-spread function, 1.215, 1.216 modulation transfer function, 1,219, 1,220 point-spread function, 1.213-1.215 interpupillary distance, 1,208 light scatter in, 1.202 model (schematic) eye, 1.209 optical axis, 1.209, 1.210 optical parameters, 1,209, 1.210 photoreceptors, 1.201 position sense of, 5.607 pupil diameter, 1.203, 1.232-1.234. See also Pupil: diameter of

pupillary axis, 1.209 refractive power, 1.203, 1.209, 1.222 rotation, 1,207, 1,901, 1,902 spectral transmittance of ocular media, 1.202 spherical aberration, 1,211 spherical refractive errors, 1.204 visual aids magnification properties, 1.206 visual angle, 1,240 visual axis, 1.209, 1.210 visual field, 1.235-1.237 See also Image quality; vision **Eye-hand coordination** heat exposure and, 10,601 See also Movement, target-directed Eye-head coordination, 1.958, 1.960 countertorsion, 1.957, 1.959 factors affecting, summarized, 1,960 model of retinal image stabilization, 1.910 In target acquisition, 7,503 vestibulo-ocular reflex, 1.901, 1.913, 1.917 vestibular nystagmus, 1.917-1.922, 1.926-1.930 during vibration, 10,418 in visual fixation, 1.913 Eye movements abduction, 1.905 abrupt movements, 1.906 adaptability of, 1.907 adduction, 1,902, 1,905 afternystagmus, 1,921, 1,923, 1,924, 1,930 anatomy and mechanics of, 1,901, 1,902 anticipatory, 1,948 apparent motion and, 5.202, 5.215 axes of rotation, 1,901 cancellation theory, 1,938 classification of by direction and axis of rotation, 1,905 by speed, 1,906 compensatory, 1,901, 1,958 for head rotation, 1.913, 1.917, 1.958, 1.960, 10.418. See also Vestibulo-ocular reflex. for head tilt, 1,905, 1,957-1,959 model of, 1,910 to torsional stimuli, 1,956 for vertical disparity, 1,955, 5,906 with visual fixation, 1,913 conjugate, 1.905, 1,906 conjunctive, 1.905 convergence, 1,808, 1,902, 1,951 coordinate systems for describing, 1,903 coordination with head movements, 1.958, 1.960, See also Eye-head coordination countertorsion, 1,957-1.959 cyclorotational eye movements, 1.905, 1.956, 1.957, 1.959, 5.803 disjunctive, 1.190, 1.905, 1.906, 1.949 during display monitoring, 7.311, 7.313-7.319 dwell time (fixation duration), 7.311, 7.313-7.317 models of, 7.311, 7.316-7.319 sampling frequency, 7.313, 7.314, 7.316, 7.317 scan patterns, 9,535 transition probabilities (link values), 7.311, 7.313-7.316, 7.318, 7.319 See also Monitoring drift, 1.906, 1.911, 1.912, 1.914, 1.916 extra-retinal eye position information, 5,202 eye muscles and, 1,901, 1,902 eye tremor, 1,912, 1,914, 7,505, See also Microtremors

fatigue and, 1.908 fixation, 1.911-1.916. See also Visual fixation fusional eye movements, 1.955, 1.956. See also Vergence eye movements glissades, 1.908 Induced motion and, 5,201, 5,302 Involuntary anticipatory, 1.948 during fixation, 1.906, 1.911, 1.912, 1.914, 1.916 with head movement, 1.957-1.960. See also Vestibulo-ocular reflex maladaptive, 1.909, 1,915, 1.916 measurement of, 1.904 mlcrosaccades, 1,906, 1,914, 1,932 microtremors, 1.914, 7.505 motion perception and, 5.201, 5.202, 5.215, 5.216, 5.302 nystagmus, 1.906, 1.918-1.925, 1.927-1.930. See also Nystugmus optokinetic nystagmus, 1,918, 1,921, 1,924, 1,925 physiological nystagmus, 1.906 postrotary nystagmus, 1.923, 1.930 pursuit eye movements, 1,906, 1,938-1,949 model of, 1.938 See also Pursuit eye movements rapid (during sleep), 10,703, 10,809, 10,810 during reading, 8,101 fixations, 8,112-8,116 grade level and, 8,112 parafoveal information, 8,116 saccades, 8,111-8,113, 8,115 text characteristics and, 8,113, 8,114 viewing distance and, 8,111 saccades, 1.931-1.937. See also Saccades specification of, 1.903 square-wave jerk, 1,914 false torsion, 1,905 See also Torsional eye movements tracking eye movements, 1.938-1.949. See also Pursuit eye movements tremor, 1.912, 1.914 velocity of, 1,906 model of, 1,910 vergence, 1.905, 1.950-1.955 effect of lenses on, 1,206 See also Vergence eye movements version, 1,905 vestibular nystagmus, 1.918-1.922, 1.928-1.930. See also Vestibular nystagmus vestibulo-ocular reflex, 1,910, 1,917, 1,926, 1,927, See also Vestibular nystagmus; vestibulo-ocular reflex during visual search, 7,407, 7.503-7.506, 7,511, 7,515 types of , 7,505 See also Nystagmus; pursuit eye movements; saccades; vergence eye movements; vestibulo-ocular reflex; visual fixation; visual search Eye muscle potentiation, 5.1101 Eye muscles, 1.901, 1.902 Eyepiece binocular, 1.812 biocular, 1.812 and image luminance, 1.105 Eye signature, 1.811 Eye tremor, 1.912, 1.914, 7,505

Fabry-Perot filter, 1,108 Facilitation, intersensory of detection, 5,1003-5,1005, 7,409



Facilitation, Intersensory (continued) of localization, 2.815, 5, 1009 of reaction time, 5.1012, 5.1014, 5.1015 of temporal pattern perception, 5,1018 See also Intersensory interactions Failure detection. See Fault detection Fall time definition, 2,102 Familiarity perceived shape and, 6.310 **Familiar size** as depth cue, 5,901 Farbenglut (color glow), 1.707, 1.711 Farnsworth-Munsell 100-Hue Test, 1.726 Farsightedness, 1.204 Fast Fourier transformation analyzer, 2,104 Fatigue, 10.201, 10.801 aversion to effort and, 10.801 circadian rhythms and, 10.102, 10.710 effects, summarized, 10.801 eye movements and, 1,908 limb position perception and, 3.316 measurement of, 10,201 perception and, 10.801 phasic, 10,801 physical effort and, 10.801 serial response and, 10.801, 10.805 skilled performance and, 10.801 as stressor, 10.102, 10.103, 10.202, 10.805 work efficiency and, 10.707 See also Sleep deprivation Fault detection automation level and, 7.304 time to detect, diagnose, and repair faults, 7.305 training for, 7.306 See also Monitoring; supervisory control Feature-selective adaptation, 6.318, 6,320 orientation, 1.652, 6.318 size or spatial frequency, 1.626, 1.628, 1.650, 1.651, 6.318, 6.319 **Feature theory** pattern recognition, 6.321 Fechner's colors, 1.719 Fechner's paradox, 1.803 Feedback auditory, 9.304 delayed, 5.1107, 5.1108, 9.304 manual control systems, 9.506, 9.507, 9.527. See also System feedback movement sequences and, 9.304 prism adaptation and, 5.1107, 5.1108 proprioceptive, 9,537 target-directed movement time and, 9.201, 9.203, 9.206 tracking displays, 9.501, 9.508, 9.525 vigilance training and, 7.416 visual, 5.1107, 5.1108, 9.201, 9.203, 9.206, 9.304 See also Knowledge of results FFT analyzer, 2.104 Fick coordinate system for eye movement representation, 1.903 **Field of view** normal achromatic visual field, 1.235, 1.236 normal visual fields for color, 1.237 target acquisition and, 7.614 target differentiation and, 11,221 See also Peripheral vision; visual field location

Field size color discrimination and, 1.705 contrast sensitivity and, 1.628, 1.629 motion perception and, 5,203, 5,210 stereoacuity and, 5.918, 5.923 See also Peripheral vision Figural aftereffects, 5,1123, 6,317-6,320 due to prism exposure, 6.317-6.320 Figure-ground segregation, 6,001, 6.301 Filebae illusion, 5.215, 5.217 Filtering, See Spatial filtering; spatiotemporal filtering; temporal filtering **Filtering defect** in color vision, 1.726 Filter-separation stereoscopy, 5,914 First-order lag, 9,519 First-order system, 9,503, 9.505, 9.519, 9.520, 12,421 Fitts' law, 9.201, 9.203, 9.207, 9.210 Five-choice serial response task, 10.805 Fixation disparity, 1.809 binocular displacement and, 5.936 See also Visual fixation Fixation, of the eye. See Visual fixation Flashing warning signals, 11,410-11,412 See also Warning signals Flesch readability index, 8,129 Flicker chromatic, 1,707 color appearance and, 1.707 contrast sensitivity and, 1.508, 1.628 in CRT displays, 11.120, 11.122 visual fixation stability and, 1.915 visual tracking and, 1,939, 1,946 See also Flicker sensitivity Flicker sensitivity, 1.501-1.510, 1.513 critical flicker frequency, 1.501, 1.504, 1.507 with CRT displays, 11.120, 11,122 discrimination of flicker frequency, 1.510 audio-visual interactions, 5,1020 factors affecting, summary of, 1.501 flicker frequency and, 1.501, 1.503, 1.505, 1.506, 1.508-1.510, 11,120 flicker perception vs. pattern perception, 1.509 luminance level and, 1.501, 1.502, 1.503, 1.505 model of temporal sensitivity, 1.513 target configuration and, 1,501, 1,505, 1,506 target size and, 1.506, 1.507 target spatial frequency and, 1.508, 1.509 temporal contrast sensitivity, 1.503, 1.505, 1.509 visual field location and, 1,501, 1,504 Flight-director display, 9.525 Flight of colors, 1.309 **Flight simulation** as aid to reading comprehension, 8.127 aircraft landing scenes, 5.102, 5.103 See also Simulation Flowcharts as aid to reading comprehension, 8.127 Fluorence (fluorescence), 1.707, 1.711 Flutter auditory, 5.1020 **Flying performance** correlation with visual tests, 7,612 See also Aircraft landing Focus (eye), 1.201, 1.203, 1.209 accommodation, 1.222-1.231 blur patch, 1.205, 1.211, 1.212, 1.221 declination error, 1.205

· bar - bar -

depth of focus, 1.221 diffraction, 1.213 with empty-field viewing, 1.222, 1.223, 1.228, 1.239, 7.507 errors of astigmatism, 1,205 axial chromatic aberration, 1,212 farsightedness, 1,204 nearsightedness, 1,204 spherical aberration, 1.211 spherical refractive errors, 1.204 focal length, 1.203, 1.209, 1.210, 1.212, 1.222 interocular focus differences, and stereopsis, 5,931 light-spread function for extended source, 1.217 line-spread function, 1.215, 1.216 modulation transfer function, 1.220 point-spread function, 1,213-1,215, 1,218 Fonts, 10,415, 11,209 Amel, 11,209 Hazeltine, 11.209 Huddleston, 10,415 Leroy, 11.209 Lincoln-Mitre, 10,415, 11,209 See also Alphanumeric displays Footlambert, 1,106 Foot switch, 9.304 Foot tapping, 9.302 Forced-choice procedure, 1.657 FORECAST readability index, 8.129 Foreshortening in linear perspective, 5.115 **Form perception** adaptation to distortions of form, 5.1101, 5.1123-5.1126 amodal perception, 6.310 anorthoscopic perception, 6.305 with binocular vs. monocular viewing, 1.801 border perception, 1.707, 1.716, 6.313 character recognition haptic, 6.607, 6.608 tactile, 6,508, 6,607 visual. See Reading; visual language processing See also Alphanumeric displays figural aftereffects, 5.1123, 6.317-6.320 figure-ground relationships, 6.001, 6.301 Gestalt principles, 6.001, 6.301-6.303 grouping, 6.001, 6.301, 6.302 haptic, 3, 101, 5, 111, 5, 1016, 6, 607-6, 609 illusory contours, 6.314 optical devices and, 1,206, 5,1101, 5,1102, 5,1122, 5,1123 proportion perception, 5.111 reversible figures, 4.106, 6,001, 6.306 shape perception, 5.105, 5.113, 5.115, 6.309-6.311 haptic, 6.607, 6.608 tactile, 6.508, 6.607 size perception, 5.104-5.108 spatial filtering and, 6.312 underwater effects, 5.1124-5.1126 See also Pattern perception; shape perception; size perception **Forward masking** auditory, 2.306, 2.312, 2.313 tactile, 3.117, 6.505, 6.511, 6.513-6.515 Fourier analysis luminance patterns, 1.601 sound waves, 2.101, 2.102 Fovea, 1.201, 1.202, 1.209 dark adaptation in, 1.406, 1.408, 1.409 flicker sensitivity, 1.504 light adaptation in, 1.405

light sensitivity, 1,305, 1,306 light increment thresholds, 1.405 spatial summation, 1.307, 1.308 macula lutea, 1.201, 1.202 photoreceptors in, 1.201, 1.301 size of, 1.201 spectral sensitivity, 1.102 See also Photopic vision Frame design computer displays, 11.332, 11.333 **Frame theory** of pattern recognition, 6.321 Fraunhofer diffraction pattern, 1,213 **Free fall** maneuvering during, 10.1001 Free-field vs. earphone presentation auditory sensitivity, 2.302 loudness, 2,603 sound localization, 2.804 Free nerve ending, 3.103 **Free positioning** of controls, 9.208 Free stereoscopy, 5.914 Frequency discrimination, 2,711. See also Pitch discrimination Frequency-of-seeing curve, 1,657 Frequency-separated displays, 9.529 Frequency, sound auditory grouping and, 6.401-6.403 auditory sensitivity and, 2.302 definition, 2.101, 2.102 fundamental frequency, 2.102, 8.201 localization and, 2.801, 2.804, 2.806, 2.810, 2.812, 2.813 loudness and, 2.603 musical notes and, 2,102 pitch and, 2.701, 2.702 Frisby stereo test, 5.917 **Front-end analysis** in computer system design, 11.311 Fujii illusion, 5.215 Function allocation, 7.301, 7.304, 7.307-7,309 Functional stretch reflex, 5.702, 5.703 Fundamental frequency, 2.102 musical notes, 2,102 speech, 2, 102, 8, 201 Fusional vergence. See Vergence eye movements Fusion, binocular, 5.901-5.913, 5.930, 5.937 G. See Acceleration Gain of displays, 9.513-9.515, 9.518 of eye movements, 1.939-1.941 of manual control systems, 9.509, 9.510, 9.519. See also Manual control Gaits 9.306 Gamma movement, 5,401 Ganged controls, 12.101, 12.420 Ganzfeld, 1.223, 1.239 **Gap detection** auditory targets, 2.502, 2.503 visual targets moving, 1.617-1.619, 1.621, 1.622 stationary, 1.611, 1.613 See also Minimum separability; visual acuity **Gap discrimination** visual targets, 1.609 Gelatin filter, 1.108 General adaptation syndrome, 10,101

Geometric effect, 5.909, 5.1121 Gestalt principles, 6.001, 6.301, 6.303, 6.321 auditory grouping and, 6.401 of figure-ground segregation, 6.301 area, 6.301 contrast, 6.301 convexity, 6,301 lightness, 6.301 orientation, 6,301 surroundedness, 6,301 symmetry, 6.302 of grouping, 6.301, 6.302 closure, 6.301 common fate, 6.301 good continuation, 6.301, 6.310 proximity, 6,301, 6.302 similarity, 6.301 symmetry, 6.301 simplicity principle, 6.303 spatial filtering and, 5, 107, 6,302 See also Auditory perception Glare, 10.501 Glass filter, 1.108 **Glideslope angle** judgment of, 5,101-5,103 See also Slant perception Glissades, 1.908 Gloves control operating time and, 12.427 keyboard data entry and, 12,426, 12,429 knob rim discrimination and, 12,430 torque exerted and, 12.428 Goal setting, 7.307, 7.309, 11.323 **Goal structure model** human-computer interaction, 11.307 **Good continuation** Gestalt grouping principle of, 6.301, 6.310, 6.401 Granit-Harper Law, 1.507 Graphics screen presentation of, 11.328 Graphs reading error probabilities, 7.116 Grating resolution, 1.604, 1.606, 1.614, 1.616 Gratings use in acuity measurement, 1.602 Gravity. See Acceleration; G-suits; microgravity Gray levels, 7.604, 11.119 Gray scale, 1.721 Grouping apparent motion and, 6.302 in counting, 7.523 Gestalt principles of, 6.001, 6.301-6.303, See also Gestalt principles See also Chunking; perceptual organization G-suits, 10.901 Gullstrand model eye, 1.209 Gunning's Fog Index, 8.129 Habituation definition, 3.209 Hair cells, 2.201

Hair cells, 2.201 Handwriting speed, 9.302 Haptic perception aftereffects, 5.806 of curvature, 6.609, 6.610 definition, 6.601 of form, 3.101, 5.608, 5.1016, 6.607, 6.608

illusions curvature, 6,609, 6,610 horizontal-vertical, 5,110 of length, 5.110 of orientation, 5.806, 5.808 compared to visual, 5,808 of proportion, 5.111 of roughness, 6.603-6.606 scanning, 6.602 of viscosity of liquids, 6,611 See also Kinesthesia; tactile perception Harmonic distortion, 2,105 Harmonics definition, 2.102 pitch discrimination and, 2,708 Hazeltine font, 11.209 **Head-coupled displays** perception of, during vibration, 10,420 **Head** movement auditory localization and, 2,801, 2,810 eye movements in response to, 1.958, 1.960, See also Eye-head coordination; vestibulo-ocular reflex in target acquisition, 7.503 as a vestibular stimulus, 3,201-3,203 Headphones calibration, 2,104 See also Earphone listening **Head** position terminology for describing, 5,701 tonic neck reflex, 3.326 vibration transmission and, 10,406 See also Head rotation; head tilt **Head** rotation aftereffects, 2,814, 3,308, 3,321 coordination with eye movements, 1.960. See also Eye-head coordination; vestibulo-ocular reflex perceived straightahead and, 2,814, 3,308, 3,321 Head shadow, 2.801, 2.803 **Head tilt** aftereffects, 5,801, 5,802 apparent horizontal with, 5,803 apparent vertical with, 5,801, 5,802 eye movements in response to, 1.957-1.959. See also Eye-head coordination; vestibulo-ocular reflex illusions induced by, during body rotation, 3,204, 5,503 Head-up displays, 9.529, 11.409 Head vibration, 10.406 helmet vibration and, 10,419 horizontal, 10,408 vertical, 10.407 vision and, 10.410, 10.418, 10.433 See also Vibration Heap's visual carpet, 7.605 Hearing. See Audition **Hearing** level definition, 2.103 **Hearing** loss due to aging, 2.301, 2.303 due to noise exposure permanent threshold shift age and, 10.314 exposure duration and, 10.314, 10.315 factors affecting, summarized, 10.315 noise intensity and, 10.314, 10.315 prediction and prevention, 10.316 temporary threshold shift acoustic reflex and, 2.202

Martin Martine

factors affecting, summarized, 10.311 noise duration and, 2.301, 10.311 noise intensity and, 2.301, 10.311, 10.312 noise spectrum and, 10.311, 10.313 recovery time, 10.311, 10.312 **Hearing threshold level** definition, 2,103 Heat performance effects, 10.202, 10.601, 10.805 skin sensitivity to, 3, 101, 3, 121-3, 124 as stressor, 10,103 See also Temperature sensitivity Heaviness perception of. See Weight perception Helicopters vibration characteristics, 10.404 Helmet-mounted displays perception of, during vibration, 10.420 Helmets vibration transmission and, 10.406, 10.419 Helmholtz coordinate system eye movement representation, 1,903 Hering illusion, 5.106 Heterochromatic brightness matching, 1,109, 1,303, 1,701 Heterochromatic flicker photometry, 1,109, 1,701 Heterochromatic lightness matching, 1.303 Heteromodal perception, 5,1022 Heterophoria, 1.809, 1.810, 1.902 **Hickethier System** color ordering, 1.723 **Hick-Hyman** law choice reaction time, 9.111-9.113, 9.119 **Hierarchical models** database systems, 11.304 supervisory control, 7.307-7.309 Higher-order systems, 9.524, 9.526, 9.532, 9.536 Highlighting screen displays, 11.329 Hirsch alphabetic keyboard, 12.408 Homochromatic afterimages, 1,309 Homochromatic lightness scale, 1.721 Homogeneous object translation, 11,220 Horizon horizon-ratio relation, 5.105, 5.108 in linear perspective, 5,105, 5,115 shape and distance perception and, 5,105 size perception and, 5,105, 5,108 surface horizon, 5,105 terrestrial horizon, 5.108 true horizon, 5,108 Horizon displays, 9.517, 9.529 Horizontal misalignment of binocular images, 1.813. See also Lateral retinal image disparity **Horizontal-vertical illusion** haptic, 5,110 visual, 5,106 Horopter, 5.910 Howard-Dolman apparatus, 5.917 Huddleston font, 10.415 Hue Bezold-Brücke hue shift, 1.707, 1.709 binary (non-unique) hue, 1.706 in color-order systems, 1.773 in Munsell Color System, 1.724 in OSA Color System, 1.725 constant-hue contours, 1.708, 1.709

correlates of, 1.706, 1.722 definition, 1.706 discrimination of 1.101 factors affecting, summarized, 1.707 luminance level and, 1.707, 1.709 saturation and, 1,708 type of illumination and, 1.710 unique hue, 1.706, 1.707 wavelength and, 1,101 See also Color appearance; wavelength (light) Human-computer interfaces database systems, 11.304 data entry, 11.317, 11.318 interface design, 11.310 in supervisory control, 7.308, 7.309 system design designing for casual or infrequent users, 11,312 determination of user characteristics, 11,311 modeling, 11.304, 11.305 system response time, 11.313 task execution time, prediction of, 11,306 user problems error analysis of, 11.310 protocol analysis of, 11,307 See also Automation; person-computer dialogue **Human operator** modeling of display monitoring, 7,316-7,319 manual control, 9.508, 9.509, 9.511, 9.512 supervisory control, 7.303, 7.304, 7.309-7.311 human-computer relationships in, 7.307-7.309 Human performance reliability analysis of, 7.101, 7.102 SAINT model, 7,102 Siegel/Wolf stochastic models, 7,102 THERP method, 7,102, 7,103 data sources, 7,104 error analysis, 7.101-7.104, 7.115, 11.310 error prediction, 7,102, 7,103 error probability control operation continuous controls, 7.113, 7.114 discrete controls, 7,111, 7,112 display reading/response annunciators, 7,107, 7,115, 7,117 chart recorders, 7,116, 7,117 counters, 11,217 CRT displays, 7, 109, See also CRT displays dials, 11.213. See also Dial reading digital displays, 7.116 graphs, 7.116 indicator (status) lights, 7,106, 7,107, 7,116, 7,117 large-screen projected displays, 7,109 meters, 7.108, 7.110, 7.116, 7.117 printing recorders, 7.116 radar-type display scopes, 7,105 scales, 11.210, 11.214, 11.216. See also Scale reading. time to read/respond discrete indicator lights, 7.106 radar-type display scopes, 7.105 scales, 11.210, 11.214, 11.216. See also Scale reading See also Error Humidity as stressor, 10.601, 10.602 Hyperacuity, 1.607-1.609 See also Vernier acuity; visual acuity Hyperopia, 1.204

Wyperphoria, 1,809, 1,810 Hypophoria, 1,809, 1,810 Hysteresis visual, 5.937 Ideal radiator. 1.107 Identification visual, vector models of, 1.655 See also Discrimination Illuminance, 1,104 lux, 1, 104 troland, 1,106 Illumination artificial, 1,102, 1,107 Illusions nuditory, 6.320, 6,402, 6.404, 6.405 of body orientation, 3.210, 5.505, 5.708, 5.709, 5.801, 5.802, 5.804 of depth color stereopsis, 5.934 Mach-Dvorak effect, 5.933 Pulfrich effect, 5.933 haptic, 5, 119, 6.609, 6.610 kinesthetic, 3.301, 3.303, 3.314, 3.315 of motion, 5.202, 5.215, 5.218, 5.219, 5.933 autokinetic illusion, 5.216 with tracking eye movements, 5.215, 5.217 wagon wheel effect, 5.401 See also Apparent motion; induced motion of self-motion, 1,923, 3,204, 3,210, 5,501, 5,503, 5,708 circularvection, 1.924, 5.501, 5.503, 5.708 linearvection, 5.501, 5.503, 5.707 tactile, 3.101, 3.120 vestibular Aubert effect, 3.210, 5.802, 5.804 Coriolis effect, 3.210, 5.503 clevator illusion, 3.210, 5.504, 5.505 illusory body tilt, 3.210, 5.801 inversion illusion, 3.210, 5.709 Müller effect, 3.210, 5.802, 5.804 oculogravic illusion, 3.210, 5,505 postrotary sensations, 3.210 pseudo-Coriolis effect, 5,503 visual of direction, 5,106, 5,107 of distance, 5,108 geometric, 5.106, 5.107, 5.108 horizontal-vertical illusions, 5,105 illusory contours, 6.314 Mach-Dvorak effect, 5.933 phantom colors, 1.719 Pulfrich effect, 5.933 reversible (multistable) figures, 4, 106, 6,001, 6,306, 6,311, 6.316 of size, 5.106-5.108 subjective contours, 6.314 tilt illusions, 5.801, 5.805, 5.937 trapezoidal window illusion, 5.113 vertical-horizontal illusion, 5,106 Zollner illusion, 5.106 visual-vestibular Illusory body tilt due to visual scene rotation, 5.501, 5.503. 5.708 Illusory contours, 6.314 Image alignment, 1,813. See also Binocular image registration **Image degradation** by astigmatism, 1.205, 1.634

by chromatic aberration, 1.203, 1.212 by diffraction, 1,213 by glare, 10.501 by refractive errors, 1.204 by spherical aberration, 1,203, 1,211 See also Aniseikonia; image quality **Image displacement** adaptation to, 5.1101, 5.1103-5.1113, 5.1119 devices producing, 5,1102 See also Prismatic displacement, adaptation to Image intensity distribution calculation equations, 1.219 extended source, 1,217 Fourier description, 1.218 line source, 1,214, 1,215 modulation transfer function, 1,219, 1,220 point source, 1.104, 1.213, 1.214 See also Line-spread function; point-spread function **Image interpretation**, 7.526 Image Inversion adaptation 19, 5,1101, 5,1114 devices producing, 5.1102 **Image luminance** with optical viewers, 1,105 Image magnification/minification adaptation to, 1,927, 5,909, 5,1101, 5,1121, 5,1122 aniseikonia, 5.906, 5.907, 5.909, 5.1121 devices producing, 5.1102 **Image motion** CRT displays, 11. i01, 11.105, 11.106, 11.121 See also Motion; motion perception **Image prevalence** in binocular rivalry, 1,804-1,806 Image processing, 6.312 **Image quality** aniseikonia, 5.906, 5.907, 5.909, 5.1121 aperture size and, 1.218, 1.219 CRT displays, 11.101, 11.121, 11.218 depth of focus and, 1.221 depth distortion. See Depth distortions diffraction and, 1.213 extended source, 1,217 flicker, 11.122 Fourier description of, 1,218, 1,219 glare, 10.501 image registration. See Binocular image registration inter-pixel spacing, 11.115, 11.116 limits on, 1.213-1.215, 1.217 line-spread function, 1.215, 1.216 point-spread function, 1.213, 1.214 See also Aberration, optical; image degradation; image resolution; legibility, symbol **Image resolution** CRT displays, 7.614, 11.104, 11.105, 11,108, 11.109 vision. See Eye; focus (eye); see also Visual acuity See also Optical imaging **Image reversal** adaptation to, 1.927, 5.1101, 5.1114 devices producing, 5,1102 **Image stabilization** on retina. See Vestibulo-ocular reflex Image translation, 11,220 Imaging displays, 7.316 **Impact** point judgment of, 5.101, 5.102 Incentive performance effects, 7.801 for introverts vs. extroverts, 7,804, 10,708

letter cancellation task, 7.804, 10,708 memory and, 7,801, 10,202 serial response task, 10.805 vigilance task, 7,411, 7,416 as stressor, 10,103 See also Motivation Incidental learning, 10.308 Incus, 2,201 Independence, statistical, 1.814 Indicator lights, 7.106, 7.107, 7.111, 7.116, 7.117, 12.402 See also Displays; warning signals Induced effect, 5,906, 5,909 Induced motion, 5.201, 5.301 conditions favoring, 5,301 definition, 5.211 factors affecting, summarized, 5.302 frequency characteristics, 5.211 See also Motion illusions; self-motion illusions Induction achromatic, 1.707, 1.713, 1.715, 1.716 chromatic, 1.701, 1.707, 1.717, 1.718 figural aftereffects, 6.317 motion, 5.201, 5.211, 5.301, 5.302. See also Induced motion self-motion, 1,924, 5.501, 5.503, 5.707, 5.708. See also Selfmotion illusions tilt, 5,805 Inferences memory for. 8.125 Information portrayal. See Alphanumeric coding; alphanumeric displays; coding displays; display quickening; fonts; legibility, symbols; maps; person-computer dialogue; screen displays; picture perception; simulation; video displays; visual language processing Information processing channel capacity, 4.301, 4.302 See also Attention; divided attention; mental resources; selective listening; visual information processing Information theory, 4,301, See also Human Information processing Infradian rhythms, 10,102, 10.701. See also Cyclical variations Inhomogeneous object translation, 11.220 Inner ear, 2.201 Input devices. See Data entry devices Inside-out displays, 9.517, 9.529 **Instrument** design binocular alignment and adjustment tolerances, 1.813 correction for chromatic aberration, 1.212 distance between evenieces for binocular instruments, 1,208 Instrument layout, 9.535 Instrument monitoring, 7.301, 7.313-7.319. See also Monitoring Instrument myopia, 1.223, 1.231 Integrated controls, 9.536, 9.537 Integrator element, 9.503 Intelligibility. See Speech intelligibility **Intensity discrimination** auditory, 2.401, 2.501, 2.502, 2.804, 2.806, 7.206 tactile, 3.109, 3.110, 5.1001, 5.1005 visual, 1.401-1.405, 1.413 Interactive computer systems, 11.304, 11.305. See also Humancomputer interfaces; person-computer dialogue **Interaural differences** intensity, 2.801, 2.803, 2.809, 5.1006 discrimination of, 2.804 phase, 2,801 discrimination of, 2.806

loudness and, 2.601, 2.609 masking and, 2,305, 2,314, 2,315 speech intelligibility and, 8,304, 8,312, 8,314, 8,315 relation to interaural time difference, 2.806 segregation of phase-shifted tones, 6.405 time, 2,801, 2,805-2,809, 2,811, 5,1006 echo suppression and precedence effect, 2.817 masking and, 2.315 relation to interaural phase difference, 2,806 Internural masking, 2.313 Interfaces. See Controls; displays; human-computer interfaces; person-computer dialogue Interference filter, 1,108 Interference level speech, 8,317, 8,318 Intermanual transfer of prism adaptation, 5,1106, 5,1109 Intermittent displays, 9.530 See also Flicker Intermittent stimulation auditory loudness of, 2.610 pitch of, 2.711 rate perception, 2.711, 5, 1020 visual, See Flicker Intermodulation distortion definition, 2.105 Interocular differences aniseikonia, 1.927, 5.906, 5.907, 5.909, 5.931, 5.1121, 5.1122 horizontal position. See Lateral retinal image disparity luminance, 5.918, 5.931 Pulfrich effect, 5.933 number of contours, 5,932 orientation, 5,907, 5,908, 5,913 size, 5.906, 5.907, 5.909, 5.931 spatial frequency, 5.937 stereoacuity with, 5.931 time delay, 5.218, 5.931 Mach-Dvorak effect, 5.933 vergence eye movements and, 1.952 vertical position. See Vertical retinal image disparity Interocular transfer of prism adaptation, 5.1109 of tilt adaptation, 5.1116, 5.1117 of tilt illusion, 5,805 **Inter-pixel spacing** character legibility and, 11,115, 11,116 Interpolation. See Dial reading; display reading; scale reading. Interposition as depth cue, 5.901, kinetic occlusion, 5.901, 5.903 shape perception and, 6.310 Interpupiliary distance, 1.208 convergence angle and, 1.808 Intersensory interactions, 2.814, 5.1003-5,1022 detection facilitation, 5.1003-5.1005, 5.1014, 7.409 intersensory discrepancy, adaptation to. See Space perception, adaptation of orientation perception, 5.802-5.804, 5.1011 reaction time facilitation, 5.1012, 5.1014, 5.1015, 11.420 spatial localization cognitive factors, 5,1009 intersensory bias, 5.1007-5.1009, 5.1110 visual capture, 5,1007-5,1009 response factors, 5.1009

Intersensory Interactions (continued) sound localization, 2,814, 5,1007, 5,1127 ventriloquism effect, 5,1007, 5,1009 straightahead shift, 5,802, 5,1113 temporal effects audiovisual asynchrony, 5,1021 duration perception, 5, 1019, 5, 1020 temporal pattern perception, 5, 1018, 5, 1020 temporal rate perception, 5,1020 vigilance, 7,409 Intorsion, 1,905, 1,956. See also Torsional eye movements Introversion circadian performance rhythms and, 10.708 stress effects and, 7,804 vigilance performance and, 7,413 Inverse square law for light intensity (irradiance), 1, 104 for sound intensity, 2,103 Inversion Illusion, 3,210, 5,709 Involuntary eye movements. See Eye movements: involuntary Iris, 1.201, 1.209 Irradiance definition and measurement, 1,104 Iso-utility curve, 9,104 Jet lag, 10.710, 10.713. See also Cyclical variations J-handle controls, 12,303 Joint-movement detection. See Movement detectability; kinesthesia Joint-movement sense. See Kinesthesia Joysticks, 10.409, 10.423, 11.318, 12.201 for cursor control, 12.422 displacement (isotonic), 12,101, 12,421, 12,422 force (isometric), 9.537, 12.101, 12.421, 12.422 Kalman estimator, 7,310, 7.311 Kalman filter, 7.311, 9.512 Kanizsa cube, 6.303 Kappa-tau space, 9,509 Keyboards alphabetic, 12,408 feedback, 12,410, 12,411 key characteristics, 12.410 matrix, 12,415 membrane, 12,407 multifunction, 12,411 QWERTY, 12.408, 12.410 slope of, 12,409 See also Keying performance; keysets Keying performance error recognition, 11.320 feedback and, 12,410 gloves and, 12.429 keyboard arrangement and, 12,406, 12,408 keyboard slope and, 12.409 key size, force, and displacement and, 12,410 keystroke model of task execution time, 11.306 See also Data entry Key-operated switches, 12, 101, 12, 303 Keysets calculator vs. telephone arrangement, 12,406 compared to other data entry devices, 12,415 feedback, 12,410 key size, force, and displacement, 12.410 See also Data entry; data entry devices; keyboards **Keyword cueing** data entry displays, 11.417

Kinesthesia, 3,301-3,326 active vs. passive positioning, 3.301, 3.302 adaptation, 3,308, 3,310 aftereffects, 3,301, 3,321 arm position, 3.301, 3.303, 3.310, 3.321 head position, 2.814, 3.303, 3.308, 3.321, 5.801, 5.802 background information and summary, 3,301 definition, 3,301 heaviness, sense of, 3.301, 3.321, 3.323, 3.324 illusions, 3.301, 3.303, 3.314, 3.315 interaction with other senses orientation perception, 5,1011 spatial localization, 5, 1007, 5, 1009 joint angle encoding, models of, 3,322 memory for limb position, 3,301, 3,317 movement detectability (joint or limb), 3.301, 3.303-3.307 excursion amplitude and, 3.301, 3.305, 3.307 factors affecting, summarized, 3,303 movement velocity and, 3.301, 3.303, 3.305, 3.307 muscle effort, sense of, 3,301, 3,325 parallelism judgment, 5.807 physiological basis, 3.301 position perception, 3.301, 3.303 ankle (foot), 3.320 arm, 3.309-3.314, 3.316, 3.317, 3.321 changes in, with adaptation to prismatic displacement, 5.1101, 5.1112 elbow, 3.313-3.315 factors affecting, summarized, 3.303 finger, 3,318 head, 3,308, 3,321 knee, 3.319 measurement of, 3.301, 3.302 positioning accuracy, 3.301, 3.303, 3.308, 3.309, 3.317 position matching, 3.301, 3.303, 5.1010 shoulder, 3,316, 3.318 underwater distortion and, 5,1124 visual-kinesthetic discrepancy and, 3,303, 5,1007, 5,1008. See also Intersensory interactions visual scene distortion and, 3,303, 5,1101, 5,1102, See also Space perception, adaptation of postural persistence, 3.308, 3.321 role in postural stability, 5.702, 5.704 proprioceptive feedback, 9,537 shape discrimination, 6,607 tactile-kinesthetic scanning, 6,602 tonic vibration reflex, 3.315 weight lifting, 3.326 See also Body orientation; haptic perception; movement detectability; position perception; postural stability Kinetic occlusion, 5.901, 5.903 Kinetic shear, 5,901, 5,903 Kinocilia, 3,201, 3,202 Knobs. See Controls: types of **Knowledge of results** circadian performance rhythms and, 10.708 motor learning and, 9,404 performance after sleep deprivation and, 10,807 personality effects on performance and, 10.708 See also Feedback; incentive Kohnstamm effect, 3.321 Koopman's empirical frequency-of-seeing curve, 7,609 Kopfermann cube, 6.303 Korte's laws, 5.401-5.403, 9.530 Kvalseth's sampling model

monitoring behavior, 7,316

いたいは日本にいたいからのなけたり構成にいいたい

A STATE OF A STATE OF A STATE OF A STATE OF A STATE OF A STATE OF A STATE OF A STATE OF A STATE OF A STATE OF A

Labyrinthine organs, 3,201 disease or defects of illusory self-motion and, 5,503 ocular countertorsion and, 1.957 postural stability and, 5.702, 5.704 vestibular illusions and, 5.504, 5.709 Lag. See System lag Lag time constant, 9.522 Lamellar field, 5,221 Landolt C use in aculty measurement, 1,602 See also Gap detection Language. See Person-computer dialogue; query language; reading; speech; visual language processing Laplace operator control systems, 9.504, 9.519 Lacer exposure risks to vision, 1.102 Lateralization auditory, 2.801. See also Auditory localization Lateral retinal image disparity absolute vs. relative, 5.905 adaptation, 6,318 aftereffects, 6.318, 6.320 with aniseikonia, 5.907, 5.909 binocular displacement, 5.936 calculation of, 5.905 convergent vs. divergent, 5.905 definition, 5.905 depth perception and, 5.901, 5.905 functional limits as depth cue, 5,904 maximum for stereoscopic depth perception, 5.930 perceived depth as a function of disparity, 5.916 disparity difference threshold (stereoacuity), 5.918-5.927, 5.929 horopter, 5,910 hysteresis effects, 5,937 with image magnification in one eye, 5.907 with image rotation in one eye, 5.908 limits for single vision, 5,911 compared to vertical disparity limits, 5,912 relation to target depth in space, 5.905 relative, and stereoacuity, 5.918, 5.921, 5.927 vergence eye movements in response to, 1.949-1.952, 1.954, 1.955, 1.959 viewing distance and, 5,905 See also Binocular image registration; stereoacuity Lead time constant, 9.519, 9.522 Learning incidental, 10.308 motor learning, 9.401-9.404 noise effects on, 10,308 power law of, 4.201 skill acquisition, 4.201 vibrotactile code learning, 6.510 See also Motor learning; practice; training LED displays, 11,123 Legibility, symbol, 11.108-11,118 shape and, 11.207 size, 11.111, 11.112, 11.114-11.116, 11.118 spacing and, 11.113, 11.115, 11.116 stroke width and, 11,112 See also Alphanumeric displays; legibility of; displays; display reading; font Length perception of, 5.109-5.111, 5.113, See also Distance perception

Lenses (optical) achromatic (color corrected), 1.211, 1.212 aniseikonia produced by, 5,907, 5,909 corrective, 1.206 meridional-size, 5.906, 5.907, 5.909, 5.1101, 5.1102, 5.1121 spherical, 5,1101, 5,1102, 5,1121 visual image and, 1,206 Lens (of eye) 1.201, 1.210 aging and, 1.222, 1.707 composition, 1,203 diameter, 1,210 optical imaging and, 1.203, 1.209 radiation absorption, 1,101, 1,102, 1,202 refractive errors and, 1.204 refractive power, 1.210, 1.211 visual accommodation, 1.222-1.231 See also Accommodation Leroy font. 11,209 Letter recall, 8.122 Letter recognition auditory with selective vs. divided attention, 7,206 haptic vs. visual, 6.608 tactile, 6.502-6.507 with masking, 6.511-6.515 vs. visual, 6.508 visual with binocular suppression, 1.807 context effects, 8.104 vs. haptic, 6.608 serial vs. simultaneous presentation and, 8,122 vs. tactile, 6.508 See also Legibility, symbol; reading; visual language processing Levers, 12.101, 12.102, 12.415, 12.427 Lexical decision task, 8.108, 8.109 Light artificial illuminants, 1.102, 1.107, 1.710 color temperature, 1.107 diffraction of, 1.213 retinal light distribution and, 1.214-1.218 See also Diffraction frequency range, 1,101 intensity range, 1,103 luminous efficiency function, 1.102, 1.104. See also Luminous efficiency function luminous energy, 1,104 measurement of, 1.104-1.106 photometric techniques, 1,109 radiant energy, 1,104 sensitivity to. See Visual sensitivity spectral distribution, 1, 102 spectral transmittance and reflectance, 1,108 speed of, 1.212 standard illuminants, 1.107, 1.710 Light adaptation, 1,405 brightness discrimination, 1,401-1,405 color appearance and, 1.304, 1.705, 1.707 contrast sensitivity and, 1.628, 1.631-1.633, 1.643 de Vries-Rose Law, 1.502, 1.632 flicker sensitivity and, 1,501-1,505, 1,512 foveal vs. peripheral vision, 1.405 motion perception and, 5.203, 5.205 stereoacuity and, 5.918, 5.919 target detection and, 1,305, 1,512, 1.624 time course, 1.103, 1.405 visual acuity and, 1.603-1.605, 1.616, 1.619 See also Luminance

Light increment threshold. See Brightness discrimination

Lighting glare and, 10.501 Lightness in color-order systems, 1.723 Munsell system, 1.724 OSA system, 1.725 definition, 1,706, 1,721 distinguished from brightness, 1,706, 1,720 equal-lightness contours, 1.303 lightness matching, 1.701, 1.715 lightness scales, 1.721 perceptual organization and, 6.301 physical correlates, 1,706, 1.721 type of illumination and, 1.710 wavelength and, 1.303 See also Lightness constancy; lightness contrast; lightness Induction Lightness constancy, 1.712 model of, 1.715 Lightness contrast, 1.714 model of. 1.715 Lightness induction, 1,713, 1,714 model of, 1,715 Lights. See Displays; warning signals Light scutter. See Diffraction, light Light sensitivity. See Visual sensitivity Likelihood principle of perceptual organization, 6.303 Limbs sense of movement and position, See Kinesthesia **Limbus boundary tracking** eye movement measurement, 1,904 Lincoln-Mitre font, 10.415, 11.115, 11.209 Linear acceleration. See Acceleration: linear Linear controls, 12,101, 12,201, See also Controls Linear displays, 12.201, 12.302. See also Displays Linear perspective definition and description, 5.115 depth and distance perception and, 5, 105, 5, 108, 5, 901 orientation perception and, 5.115 shape perception and, 5, 105, 5, 113 size perception and, 5, 105, 5, 108 slant perception and, 5,115 See also Depth perception Linearvection, 5.503, 6.304 aftereffects, 5,707 detrimental effects of, 5.707 displays producing, 5,501 postural stability and, 5.707 Line-spread function, 1,215, 1,216 point-spread function and, 1.214, 1.215 Link values display monitoring, 7.313, 7.316, 7.318 See also Monitoring Lip reading, 8,303 Liquid filter, 1.108 Liquids perception of viscosity, 6.611 Listing coordinate system eye movement representation, 1,903 Loading task. See Workload measurement: secondary task measures Localization. See Auditory localization: cutaneous sensitivity: localization; spatial localization; target acquisition; visual localization Locomotion, 9,306, See also Movement sequences

localization Locomotion, 9,306. See Logistic function, 1.657

Log-normal function, 1.657 Longitudinal chromatism, 1.212 Loudness, 2.601-2,613 adaptation to, 2.601, 2.612 bandwidth and, 2,601, 2,604-2.606 binaural vs. monaural listening, 2.601, 2.608 discomfort level, 2,613 distinguished from intensity, 2,601 duration and, 2.601, 2.607 equal-loudness contours, 2.603 factors affecting, summarized, 2.601 free field vs. earphone presentation, 2.603 frequency and, 2.601, 2.603 interaural phase and, 2,601, 2,609 intermittent stimulation and, 2.601, 2.610 international standard, 2,603 with masking, 2.601, 2.609 partial masking, 2,611 sound pressure level and, 2.601, 2,602, 2,605, 2,608, 2,609 stimulus type and, broadband noise, 2,605 narrow-band noise, 2,607 pure tones, 2.601, 2.603, 2.605, 2.607-2.610 two-tone complexes, 2.604 white noise, 2.601, 2.605, 2.608 summation of, 2.604, 2.606-2,608 tolerance level, 2,613 Lumen, 3.201 Luminance Abney's law, 1.109 apparent motion and, 5,401, 5,403 candela, 1.104, 1.106 color appearance and, 1,707, 1,709 conversion of scene luminance to retinal illuminance, 1.106 CRT display surround, preferred, 11.103 distinguished from brightness, 1 706 flicker sensitivity and, 1,504 luminous efficiency function, 1.102, 1.104, 1.109, 1.110, 1.302 measurement of, 1,104 motion perception and, 5.207, 5.209 apparent motion, 5.401, 5.403 optical viewers, 1,105 perceptual correlate, 1.706 radiometric correlate, 1,104, 1,706 reaction time and, 9,102, 12,402 specification in CIE colorimetry system, 1,722 visual acuity and, 1.613, 12.402 of visual patterns, 1.601 See also Brightness; light adaptation; lightness Luminance factor, 1.721, 1.722 Luminance profile, 1.601 Luminosity. See Brightness; luminous efficiency Luminosity function. See Luminous efficiency function Luminous directional reflectance, 1.706 Luminous efficiency, 1.104, 1.110, 1.302 Abney's law, 1,109 for color-defective observers, 1.726 equal-brightness contours, 1.304 measurement of. 1.109 pupil entry angle and, 1,111 See also Brightness; luminous efficiency function; spectral sensitivity (vision) Luminous efficiency function, 1.110, 1.302 comparison of functions obtained with different techniques, 1.109 definition, 1,102, 1,104

Judd modification, 1,110 measurement methods, 1,109, 1,701 standard (CIE) mesopic function, 1.110 standard (CIE) photopic function, 1.110, 1.302 standard (CIE) scotopic function, 1.110, 1.302 standard (CIE) 10-deg photopic function, 1.110 Luminous energy, 1.104 Luminous flux definition, 1.104 Luminous Intensity, 1.104 Luminous transmittance, 1.706 Lux definition, 1.104 Mach bands, 1.707, 1.716 Mach-Dvorak effect, 5,933 Mackworth clock test, 10,102, 10,201 Maculae (vestibular system), 3,201, 3,202 Macula lutea, 1.201, 1.202 Maerz and Paul Dictionary of Color, 1,723 **Magnification** (visual field) adaptation to, 3,209, 5,1122 due to visual aids, 1.206 Interocular differences, 5,907, 5,909 tolerance limits, 1.813 See also Aniscikonia Magnifier blocular, 1,812 Magnitude enhancement vibrotactile stimulation, 3.114 **Magnitude** estimation definition, 1.656 kinesthetic stimulation, 3.306 linear acceleration, 3.207 loudness, 2.602 rotary (angular) acceleration, 3,208 workload measurement, 7.710 **Magnitude summation** vibrotactile stimulation, 3, 112, 3, 113 **Malleus**, 2,201 **Manual control** bang-bang control, 9.524 control criteria, 9.510 control dynamics acceleration control, 9.519 augmentation, 9.520, 9.521, 9.526 aiding, 9.520, 9.521, 9.526 bode plot representation, 9.504 closed-loop transfer function, 9.506 control order, 9,519 crossover frequency, 9.507 feedback negative, 9.506, 9.507 positive, 9.507, 9,527 system stability and, 9,506, 9.507, 9.527 See also System feedback first-order lag, 9.519 gain, 9,502-9,505, 9,509 lead/lag time constant, 9.519 open-loop transfer function, 9,506 phase lag, 9.502, 9.504, 9.507, 9.509 phase margin, 9.507 position control, 9,519, 9,520 system stability, 9.506, 9.507, 9.509, 9.519, 9.527 time delay, 9.502, 9.504, 9.507, 9.509, 9.517 time differentiation, 9.505 time integration, 9.503

transfer function, 9.504, 9.506 unburdening, 9.520, 9.528 velocity control, 9.519, 9.520 critical tracking task, 7.706, 9.527 crossover regression, 9,523 definition, 7,301 describing function, 9,511 error types, 9.510 failure detection and, 7,304 human limitations in, 9.510 kappa-tau space, 9,509 models of, 7,301, 9,508 crossover model, 9.511, 9.523 optimal control model, 9.512 during vibration, 10,421 multiaxis control, 9.531, 9.536, 9.537 multiloop control, 9.531 Performance Control System, 9.505 practice effects, 9,539 relation to supervisory control, 7.301, 7.303, 7.306 tracking performance aiding and, 9,520, 9,521, 9,526 auditory tracking, 9,538 direction of control movement and, 9,205 display characteristics and augmentation, 9,525 derivative displays, 9,532 gain, 9,513-9.515, 9.518 inside-out vs. outside-in, 9.529 intermittency, 9,530 modality, 9,538 multiaxis, 9.533, 9.534, 9.538 nonvisual displays, 9,538 placement of, 9.535 pursuit vs. compensatory, 9.508, 9.521, 9.528 quickening, 9.501, 9.525, 9.526 visual field location and, 9.534 gain and, 9.509, 10,423 heat exposure and, 10.601 input frequency and, 9,521 kinesthetic tracking, 9,538 multiaxis control, 9.533, 9.534 noise exposure and, 10,301, 10,304 sleep deprivation and, 10.806 system order and, 9.520, 9.521, 9.524, 9.536 with vibration, 10,422 tactile tracking, 9.538 time delay (transmission lag) and, 9.509, 9.516, 9.517, 9.518, 9.522 tracking mode and, 9.539 vestibular tracking, 9.538 vibration and, 10.409, 10.421-10.423, 10.425, 10.434, See also Vibration vibration and, 10,409, 10.421-10.423, 10.425 Manual dexterity cold exposure and, 10.602 ORIGINAL, FAGE IS schedule shifts and, 10.712 ON FOOR QUALITY Manual scanning, 6.602 curvature perception with, 6.609, 6.610 length perception with, 5.110 pattern perception with, 5.1016 proportion perception with, 5.111 Maps cognitive mapping of the environment, 4.107 design of, 11.223 map learning, 11,222 you-are-here maps, 11.223

Markoy model display monitoring, 7.316, 7.318 Martin-Senour Nu-Hue System, 1.723 Masking auditory, 2.305-2.315, 2.709, 7.206, 7.215 binaural unmasking, 2.305, 2.314, 2.315, 8.312, 8.314, 8.315 speech masking, 8,306-8,315, 8,401 See also Auditory masking; speech intelligibility tacille, 3.101, 3,110, 3.111, 6.511-6.515, See also Tacille masking visual contrast sensitivity with, 1.628, 1.640, 1.650, 1.652 depth perception with, 5.918, 5.922 feature-selective, 6.318 visual acuity with, 1.603, 1.607 See also Visual masking See also Backward masking; forward masking; noise masking; spatial interactions Masking level difference. See Binaural unmasking Massed practice, 5.1106, 9.402 Master warning signals, See Warning signals Mathematical coding theory pattern recognition, 6,322 Maxwell spot, 1.705 McCullough effect, 1,309 Mechanical indicators, 11.125 Mechanical pressure sensitivity to, 3, 101, 3, 106, 3, 109, 3, 125, 5, 1005 stimulus apparatus, 3.105 See also Cutaneous sensitivity Mechanoreception, 3,101 neuroanatomy, 3,103 types of mechanoreceptors, 3.104 Medial plane definition, 2,810 sound localization in, 2,805, 2,810 Meissner's corpuscie, 3, 101, 3, 103 Mel scale, 2,702 Memory acoustic, 4.101, 4.102 cognitive maps, 4.107, 11.222 cutaneous, 4,108 cyclical variations and, 10.202, 10,704, 10,705 echoic, 4, 101, 4, 102 individual differences, 4.104 for inferences, 8,125 for large-scale environments, 4.107 for limb position, 3.301, 3.303, 3.317 memory search time, 4,103, 4,105, 7,520 memory tasks to measure stress and fatigue, 10,201 for noise-masked speech, 8.311 for patterns, 4,104, 4,106, 6,203 self-terminating search, 4,105 for sequential events, 7.412 incentives, 7.801, 10,202 noise, 10,202, 10,302, 10,308 sleep deprivation, 10.202, 10.802, 10.810, 10.811 time of day, 10.202, 10.704, 10.705 serial recall, 1.302, 4,101, 4,102 short-term memory, 4.102, 4.103, 4.105, 4.108, 10.202 skilled memory effect, 4.104 speech recall, 8.311 stressors and, 10,202 alcohol, 10.202 anxiety, 10.202 drugs, 10,202 OTVINAL FAGE IS fatigue, 10,202 OF FOOR QUALITY

heat, 10.202, 10.601 incentives, 7.801, 10.202 noise, 10.202, 10.302, 10.308 sleep deprivation, 10.202, 10.802, 10.810, 10.811 time of day, 10.202, 10.704, 10.705 tactile short-term, 4,108 for text. 8.123. 8.125-8.127 model of, 8.128 for visual patterns, 4,106 Menlère's disease, 5.503, 5.704 Mental effort definition, 7.709 subjective ratings J, 7.709, 7.712 See also Attention; mental resources; workload measurement Mental resources attention operating characteristic (AOC) curve, 7.201 capacity limitations, 7.201, 7.203, 7.205, 7.219 methods of study, 7.201, 7.203, 7.204, 7.207 performance operating characteristic (POC) curve, 7.203, 7,205 resource allocation, 7.201, 7.203, 7.205 differentiated capacity model, 7.201, 7.204 multiple resources model, 7.202, 7.203, 7.207, 7.720 single-channel model, 7,207 structural model, 7.201, 7.204 undifferentiated capacity model, 7.201, 7.204 resource dimensions, 7.202 See also Attention; concurrent tasks; workload measurement Mental rotation of objects, 6.315 Mental workload. See Workload measurement Merkel's complex, 3,103, 3,104 Mesor, 10,701 Mesopic vision luminous efficiency function for, 1,110 sensitivity range, 1,103 spectral sensitivity, 1,110 Metacontrast tactile stimuli, 6.515 Metamers, 1.702, 1.722 Meters, 7, 108, 7, 110, 7, 112, 7, 113, 7, 116 Method of adjustment, 1.656 Method of constant stimuli, 1,656 Method of limits, 1.656 Method of paired comparisons, 1.656 **Michelson contrast** definition, 1,601 Microbar definition, 2,103 Microgravity judgment of visual vertical in, 5.801 perceived body orientation in (inversion illusion), 5,709 techniques for self-rotation in, 10,1001 Microneurography, 3,103 Micropascal definition, 2,103 Microphone calibration microphone, 2,104 condenser microphone, 2,104 pressure gradient microphone, 8,312 probe microphone, 2, 104 Microsaccades, 1.906, 1.932 during fixation, 1.914, 7.505 velocity of, 1.933 Microscope image luminance in, 1.105 instrument myopla with, 1,223

Microtremors, 1.912, 1.914, 7.505 Middle car, 2,201, 2,202 MIL-141 model eye, 1.209 Millilambert, 1.106 Minification (visual field) adaptation to, 5.1122, See also Magnification (visual field) Minimally distinct border, 1.109 Minimum angle of resolution, 1.611, 1.612 definition, 1,602 measured by Airy's disk, 1.213 Minimum audible angle azimuth and, 2.812 definition, 2.812 frequency and, 2.812 with masking noise, 2.816 relation to interaural intensity difference thresholds, 2,804 relation to interaural phase difference thresholds, 2,806 Minimum audible field (minimum audible pressure), 2.302 Minimum separability of controls. See Controls definition, 1.602 luminance and, 1.604, 1.605 pupil size and, 1,614 viewing distance and, 1.615 Sec also Gap detection; visual acuity Minimum visibility definition, 1,602 Mirrors optical and perceptual effects convex, 5,1101, 5,1102, 5,1122 inverting, 5,1101, 5,1120 left-right reversing, 5,1101, 5,1102, 5,1120 Misregistration binocular images. See Binocular image registration color symbols, 11,120 See also Image quality Mission Operability Assessment Technique (MOAT), 7.711 Mistuning pitch discrimination and, 2.708 Model eye, 1.209, 1.210 Modulation sensitivity. See Contrast sensitivity Modulation transfer function, 1,219 for contrast, 1.629, 1.631, 1.632, 1.645 atmospheric, 7,601 for defocused imagery, 1.220, 1.639 of the eye, 1,218 pupil size and, 1.638 for flicker, 1.503, 1.505, 1.506, 1.508 Monaural listening. See Binaural vs. monaural listening Monitoring decision making and, 7,301, 7,303, 7,310, 7,311 definition, 7.301 display size and, 7.315 distinguished from vigilance and visual search, 7.401 eye movements during dwell time (fixation duration), 7.311, 7,313-7.317 sampling frequency, 7.313, 7.314, 7.316, 7.317 scan patterns, 9.535 transition probabilities (link values), 7.311, 7.313-7.315, 7,318, 7.319 See also Visual search factors affecting, summarized, 7.314 fault detection, 7.304, 7.305 instrument, 7.301, 7.313-7,319 measurement methods, 7.402 models of, 7.316 Carbonell's queuing, 7.316, 7.319

Markov, 7.316, 7.318 optimal control, 7.311, 7.316 optimal estimation, 7,310 Senders' periodic sampling, 7.316, 7.317 multichannel displays, 9,535, 10.307 noise exposure and, 10.302 observer characteristics affecting, summarized, 7,413 relation to superviso/y control, 7.301 sampling behavior, 7.302, 7.313, 7.316-7.319 signal characteristics affecting, summarized, 7.406 task characteristics affecting, summarized, 7,411 See also Display reading: divided attention; eye movements; supervisory control; vigilance; visual search Monochromacy, 1.726 Monochrome displays vs. color coded, 11,201 See also Displays Monocular viewing. See Binocular vs. monocular vision Monoscopic display, 1.812 Motion analysis of optical flow analysis, 5.221 vector analysis, 5,221 apparent, 5,401-5,407, Sec also Apparent motion composite, 5,221 contrast sensitivity for moving targets, 1.628, 1.637, 1.645 detection of moving targets, 1,624 illusory, due to loss of visual position constancy, 5,1114. 5.1120, 5.1123, 5.1126. See also Motion Illusions induced, 5.301, 5.302. See also Induced motion motion-generated depth cues, 5,502, 5,901-5,907 nonuniform, 5.213 object-relative, 5,201 portrayal in CRT and cinematic displays, 5.221, 11.220 self-motion. See Self-motion. stereoacuity for moving targets, 5.918, 5.925 subject-relative, 5,201 visual acuity for moving targets, 1.617-1,622. See also Dynamic visual acuity See also Motion illusions; motion perception; self-motion **Motion aftereffects** contingent, 6.320 direction-selective, 6.318, 6.320 caused by loss of visual position constancy, 5.1114 of object motion, 5.202, 5.212, 5.1114, 6.318, 6.320 of self-motion, 5,503 Motion cues to object motion, 5.201, 5.202 in simulated aircraft landings, 5,103 **Motion illusions** cutançous, 3.101 kinesthetic, 3,301 visual apparent passing, 5.218 autokinetic illusion, 5,216 illusory motion in depth dynamic visual noise stereophenomenon, 5.218 Mach-Dvorak effect, 5.933 Pulfrich effect, 5,933 illusory rotation (escalator illusion), 5.218 due to misperceived depth, 5.219 with tracking eye movements (Filehne illusion), 5.217 waterfall illusion, 6.320 visual-vestibular oculogyral illusion, 1,921 See also Apparent motion; induced motion; motion aftereffects; self-motion illusions

Motion in depth aircraft landing performance real landings, 5,101 simulated scenes, 5, 102, 5, 103 illusory dynamic visual noise stereophenomenon, 5.218 Mach-Dvorak effect, 5.933 Pulfrich effect, 5.933 Induced, 5.301 rigid vs. nonrigid motion, 5.222 selective adaptation, 6,318. stereoaculty with target motion in depth, 5.918 Motion parallax, 5.902 and canonical vs. noncanonical views in cinematic displays. 11,219 as a depth cue, 5,901, 5,902 functional limits, 5.904 distinguished from motion perspectives, 5,502 Motion perception, 5,201-5,407 adaptation, direction-specific, 5.212, 6.318 aftereffects, 5.202, 5.212, 5.503, 5.1114, 6.318, 6.320 ambiguous, with untextured figures, 6.316 apparent motion, 5.208, 5.401-5.407. See also Apparent motion during binocular suppression, 1.807 collision judgment, 5.213, 5.214 continuous vs. stop-go-stop motion, 5.208 correspondence problem, 5.402, 5.406, 6.316 cue conflict, 5,201 direction of motion and, 5.206, 5.212 displacement threshold, 5.201, 5.203, 5.205, 5.208, 5.209, 5.211 exposure duration and, 5.203, 5.207-5.209 eye-head system, 5.202 during eye movements saccadic eye movements, 5.201, 5.602, 5.603 tracking eye movements, 5.201-5.203, 5.215, 5.217 factors affecting, summarized, 5.203 field size and, 5.203, 5.210 frequency characteristics of, 5,211 illusions of motion, 5.202, 5.216-5.219, 5.933 image-retina system, 5,202 induced motion, 5.201, 5.301, 5.302. See also Induced motion luminance and, 5,203, 5,205, 5,207, 5,209 motion constancy, 5.210 motion contrast, 5.301 nonuniform motion, 5.213 object-relative motion, 5.201-5.203, 5.208-5.210, 5.301 oscillatory motion, 5,211 path length and, 5.203, 5.210 with reference stimuli, 5.203, 5.208-5.210, 6.304 rigid ys. nonrigid motion, 5.222 rotary motion, 5.204, 5.206, 5.222, 5.301 self-motion, 5.501-5.505. See also Self-motion subject-relative motion, 5,201, 5,202, 5,209 target spatial frequency and, 5,204 target velocity and, 5,203, 5,209, 5,211 with underwater viewing, 5.1124, 5.1126 velocity perceived velocity, 5.203, 5.204, 5.210, 5.215, 5.217 velocity constancy, 5.210 velocity threshold, 5.201, 5.203, 5.204, 5.206, 5.207, 5.209, 5.211 velocity transposition, 5.210 See also Velocity perception viewing distance and, 5.210 visual field location and, 5.203-5.205

See also Apparent motion; induced motion; motion illusions; self-motion Motion perspective, 5.502, 5.901 Motion picture displays. See Cinematic displays **Motion sickness** factors affecting, summarized, 10.426 due to low-frequency vibration, 10.425 due to optical distortion of the visual field, 5.909, 5.1114, 5.1120 seasickness, 10.426 recovery from, 3,209 due to self-motion (real or illusory), 3.209, 5.503 Motion simulation, 5.401, 5.501, 5.502 See also Apparent motion; cinematic displays; induced movement; simulation Motivation, 10.101 reaction time and, 9.108 See also Drive; incentive Motor fusion, 1,810 definition, 1,809 Motor learning, 9.401-9.404 knowledge of results and, 9.404 method selection and, 9.401 practice massed vs, distributed, 9,402 model of practice effects, 9,401 power law of practice, 4.201, 9.403 response chunking and, 9,403 See also Movement sequences; movement, target-directed; training Motor programming vocal responses, 8.208, 8,209 Motor skills, 4,201, 9.303, 9.401-9.403. See also Manual control; movement sequences; movement, target-directed. Movement accuracy, See Movement, target-directed Movement detectability (joint or limb), 3.301, 3.303-3.307 elbow, shoulder, 3,304, 3,305 excursion amplitude and, 3.301, 3.305, 3.307 factors affecting, summarized, 3.303 finger, 3.304, 3.305, 3.307 hip, 3.304, 3.306 knee, ankle, toe, 3.304 measurement of, 3,301 movement velocity and, 3.301, 3.303, 3.305, 3.307 with muscle sense disengaged, 3,307 wrist, 3.304 See also Kinesthesia Movement sense, 3, 101. See also Kinesthesia Movement sequences, 9.201-9.307 coordinated, 9,305, 9.307 feedback and, 9.304 handwriting, 9.302 locomotion, 9.306 response interference, 9,305, 9,307 running, 9,306 speed-accuracy trade-offs, 9.302 step cycle times, 9,306 tapping, 9.301, 9.302, 9.305 age and sex effects, 9.301 correlations between articulators, 9.302 correlations with other motor tasks, 9.302 typing, 9,302, 9.303 walking, 9,306 Movement, target-directed accuracy of, 9.204-9.206, 9.208-9.210 directional effects, 9,204-9.206, 9.208, 9.209

feedback conditions and, 9,206 Schmidt's Law, 9.210 target distance and, 9,204, 9,209 blind positioning, 9,204 free, 9.208 restricted, 9.206, 9.208, 9.209 control movements, 9.205, 9.207, 9.210 coord/nated movements, 9.202 index of difficulty, 9,201, 9,207 motor pursuit, 9,205 movement time, 9,201-9,203, 9,206, 9,207, 9,210 coordinated movements, 9,202 feedback conditions and, 9.203, 9.206, 9,210 Fitts' Law, 9.201, 9.203, 9.207, 9.210 movement difficulty and, 9.201, 9.202, 9.207 prediction of, 9.201, 9.207 target distance and, 9.201-9.203, 9.207 target size (accuracy) pnd, 9.201-9.203, 9.207 one-handed vs, two-handed reaching, 9,202, 9,206 reaction time, 9.201-9.203, 9.206 tracking, 9,205 underwater, 9.207 Movement time tapping, 9.301, 9.302 target-directed movement, See Movement, target-directed typing, 9,302 walking and running, 9.306 Mulder's constant, 3.208 Müller effect, 3.210, 5.804 Müller-Lyer illusion, 5,106, 5,107 Multi-axis displays, 9.533-9.535, 9.538 Multichannel displays, 7.110 Multichannel model attention, 7.201. See also Mental resources joint-position encoding, 3.222 spatial vision, 1.653-1.655, 1.657, 6.319 Multidimensional scaling, 7.711 Multiframe displays, 11,333, 11.334 Multiloop control, 9,531 Multimodal perception, 5,1019 duration perception, 5,1019 reaction time to bisensory stimuli, 5, 1012 temporal pattern recognition, 5.1018 Sen also Intersensory interactions Multiple-resources model, 7.202, 7.203, 7.207, 7.720. See also Attention: mental resources Multistable figures, 4.106, 6.001, 6.306, 6.316 See also Illusions: visual Munsell Color System, 1.721, 1.723, 1.724 lightness scaling for, 1.721 Munsell Book of Color, 1.724 Munsell chroma, 1.724 Munsell hue, 1.724 Munsell value, 1.724 perceptual correlates of Munsell hue, value, and chroma, 1.706 Muscle ciliary, 1.203, 1.222 extraocular, 1,901, 1,902 Muscle activity. See Motor learning; movement sequences; movement, target-directed **Muscle effort** perception of, 3.301, 3.325 **Muscle fatigue** electromyogram spectrum and, 7.729 heaviness with, 3.301, 3.303, 3.323 illusory arm spectrum and, 7,729 Muscle sense, 3.301, 3.325. See also Kinesthesia

Muscle spindle receptors, 3,301 **Muscle** tension as predictor of performance after sleep deprivation, 10,807 workload measurement and, 7,704, 7,729 Myopia empty field, 1.222, 1.223, 1.228, 1.239, 7.507 instrument, 1.223, 1.231 See Nearsightedness Myotatic reflex, 5,702 n-alternative forced-choice procedure, 1,657 Naming latency pictures vs. words, 8,106, 8,107, 8,109 Narrow-band noise masking by, 2.306, 2.308, 2.314, 2.611 of speech, 8.306 Nausea. See Motion sickness Navigation maps and, 11.222, 11.223 Nearsightedness, 1.204 night myopia, 1.222, 1.223, 1.227, 1.228, 1.239, 7.507 See also Myopia Necker cube, 6,001, 6,306 Negative afterimages, 1.309 Nerve units afferent (skin), 3.102-3.104 Neural quantum theory, 1.657 Neural summation in binocular vision, 1,801, 1.814 Night myopia, 1.222, 1.223, 1.227, 1.228, 1.239, 7.507 Night vision. See Scotopic vision NIPTS, See Noise-induced permanent threshold shift Noise broadband. See Broadband noise comfort level, in aircraft, 10.302 definition, 2.105 equipment noise, 2.105 hearing loss after exposure to permanent threshold shift (NIPTS), 2.301, 10.314-10.316 prediction and prevention, 10.316 temporary threshold shift (TTS), 2.301, 10.311-10.314, 10,316 See also Hearing loss; noise-induced permanent threshold shift (NIPTS); noise masking; temporary threshold shift (TTS) measurement of, 2,105 narrowband. See Narrowband noise performance effects of continuous exposure, 10.302-10.310 aftereffects, 10,310 age and, 10.306 calculation tasks, 10.302, 10.309 card sorting, 10.302 incidental learning, 10.308 key pressing, 10.302 language tasks, 10.302 letter cancellation tasks, 10.306 letter transformation tasks, 10.309 manual tasks, 10,302 marksmanship, 10.302 memory tasks, 10,202, 10,302, 10,308 monitoring, 10.302, 10.303, 10.307 serial response tasks, 10.302, 10.305, 10.310, 10.805 signal source sampling, 10.307 speed-accuracy tradeoff, 10.305 stereoscopic ranging, 10.302 summary of, 10,302

tracking, 10.302-10.304

Noise (continued) vigilance, 10.302-10.304 performance effects of noise bursts, 10.301 pink noise, 2.105 white noise, 2.105, See also White noise See also Noise masking Noise bursts performance effects, 10,301 Noise comfort level in aircraft, 10.302 Noise criteria curves prediction of speech intelligibility, 8.317 Noise dosimeter, 2.104 Noise exclusion, 8.316 Noise-induced permanent threshold shift (NIPTS) age and, 10,314 exposure duration and, 10.314, 10.315 factors affecting, summarized, 10.315 noise intensity and, 10.314, 10.315 prediction and prevention, 10.316 See also Hearing loss; temporary threshold shift (TTS) **Noise masking** of speech, 2, 105, 8, 305-8, 318. See also Speech intelligibility of tones or discrete stimuli by broadband noise, 2.306, 2.307, 2.314, 2.611 by narrow-band noise, 2,306, 2,308, 2,314, 2,611 by white noise, 2.105, 2.305, 2.310-2.312 of undesirable environmental/industrial sounds, 2,105 See also Auditory masking Noise-power density, 2.105 Noise shield, 8.312 Noise spectrum level, 2.105 Non-canonical view, 11.219 Nonsimultaneous masking. See Backward masking; forward masking Nontonal pitch, 2.710, 2.711 Nyquist theorem, 7.317 Nystagmus, 1.906, 1.918-1.925, 1.927-1.930 after aircraft spin, 1,909 afternystagmus, 1.921, 1.923, 1.924, 1.930 arthro-ocular, 1.958 cervico-ocular, 1,958 with countertorsion, 1.957 ferris-wheel rotation and, 1.958 optokinetic, 1,918, 1,921, 1,924, 1,925 physiological, 1.906 postrotary, 1.923, 1.930 rotary acceleration and, 1.958 secondary, 1.930 vestibular, 1.918-1.922, 1.928-1.930 See also Eye movements; optokinetic nystagmus; postrotary nystagmys; vestibular nystagmus; vestibulo-ocular reflex **Object-centered localization** visual, 5,601, 5,604-5.607 See also Visual localization **Object constancy**, 11.221 Objective biocular vs. binocular, 1,812 image luminance with, 1,105 **Object localization** visual, 5.601-5.607 See also Visual localization Object motion, 5.201-5.222. See also Motion perception **Object** perception object constancy, 11.221 perceptual dimensions and, 6,101

See also Form perception; pattern perception; perceptual organization Object-relative motion, 5,201-5,203, 5,208-5,210, 5,301, See also Motion; motion perceptic# **Object superiority effect**, 6.308 **Oblique effect**, 1.634, 5,808 See also Orientation perception **Oblique muscles**, ocular, 1.901, 1.902 Occlusion as depth cue, 5.901 kinetic, 5.901, 5.903 shape perception and, 6.310 Octave illusion, 6.404 Ocular image luminance with, 1,105 Ocular countertorsion reflex, 1.957. See also Torsional eye movements Ocular media, 1.201 indices of refraction, 1,210 spectral transmittance, 1,202 See also Aqueous humor; cornea; lens; vitreous humor Ocular torsion. See Torsional eye movements Ocular tremor, 1.912, 1.914 Oculogravic illusion, 3.210, 5.505 Oculogyral illusion, 1.921, 3.209, 3.210 use as vestibular response measure, 3,205, 3,208, 3,209 **Oculomotor control** model of, 1,910 Ogle model eye, 1.209 Omission errors of, 11.318 **On-line documentation**, 11,322 Open-loop system, 9.506, 9.511, 9.513. See also Manual control **Open-loop transfer function**, 9.506 Operating errors. See Human performance reliability **Opponent processing model** joint position encoding, 3.322 Optacon, 3.105, 6.506, 6.511, 6.513 Optical axis, 1.209, 1.210 **Optical devices** binocular, 1,812 instrument myopia, 1.223 perceptual effects, 5.1102 required distance between eyepieces, 1,208 vignetting, 1.207 **Optical flow pattern** description, 5.502 motion analysis and, 5.221 See also Optic array **Optical illusions.** See Illusions **Optical Imaging** aniseikonia. See Aniseikonia astigmatism, 1.205, 1.634 axial chromatic aberration, 1.212 convolution in, 1,214, 1,215, 1,219 convolution equation, 1.219 diffraction, 1.213 eye optical system, 1.203, 1.209 effect of lenses, 1.206 Fourier description, 1.218, 1.219 Fourier transform, 1,219 light distribution for extended source, 1.217 line-spread function, 1.215, 1.216 modulation transfer function, 1.218-1.220 optical transfer function, 1.218-1.220 point-spread function, 1.213-1.215, 1.218

pupil aperture function, 1.218 pupil entry angle (Stiles-Crawford effect), 1.110, 1.111, 1.707 refractive index, 1,209 spherical aberration, 1.211 spherical refractive errors, 1,204 transmittance of ocular media, 1,202 See also Image degradation; Image quality **Optical reference system**, 1,238 Optical resolution. See Image quality; optical imaging Optical Society of America Color System, 1.723, 1.725. **Optical transfer function**, 1.218-1.220 **Optical viewers** image luminance with, 1,105 Optic array, 11,218-11,220. See also Optical flow pattern Optic disc. See Blind spot Optic nerve, 1,201 Optic torsion response, 1,956. See also Torsional eye movements **Optimal control theory** behavioral modeling manual control, 9,512 during vibration, 10,421 monitoring, 7.311, 7.316 supervisory (system) control, 7.301, 7.303 See also Manual control **Optimal estimation theory, 7.310** modeling of system monitoring and control, 7.303, 7.310 Optimization theory. See Optimal control theory; optimal estimation theory Optokinetic nystagmus, 1.924, 1.925, 1.958 afternystagmus, 1.924, 1.958 control-systems-analysis model of, 1.910 definition, 1,924 fast (saccadic) phase, 1.924, 1.925 slow (pursuit) phase, 1.924, 1.925 vestibular nystagmus and, 1.918 visual acuity and, 10,902 See also Nystagmus; vestibulo-ocular response Optokinetic pursuit, 1.924, 1.925, 1.958 **Optokinetic reflex.** See Optokinetic nystagmus **Orbison illusion**, 5.106 Order perception, 5, 1022, 6.407, 6.408 Organ of Corti. 2.201 **Orientation** (visual) astigmatism and, 1.205, 1.634 contrast sensitivity and, 1,628, 1,634 dynamic acuity and, 1.618, 1.620 interocular differences, 1.956, 5.907, 5.908, 5.913 shape perception and, 6.309 specification by linear perspective, 5.115 stereoacuity and, 5.918, 5.924 target detection and, 1.624 vernier acuity and, 5.801 See also Body orientation; slant perception; spatial localization; tilt Orientation disparity, 5.907, 5.908, 5.913 eve movements to, 1.956 **Orientation perception**, 5.801-5.808 adaptation, 1.652, 6.318 aftereffects haptic, 5.806 visual, 1.652, 5.802, 5.805, 6.318, 6.320 binocular suppression and, 1.807 body or head tilt and, 3.210, 5.801-5.804 haptic, 5.806, 5.808 of horizontal factors affecting, summarized, 5.801

-

horizontal illusions of, 5.501, 5.805 Aubert effect, 3.210, 5.804 Müller effect, 3.210, 5.804 oculogravic illusion, 5,505 induction effects, 5.805 model of visual discrimination, applied to, 1.655 oblique effect, 1.634, 5.808 orientation matching, 5,808 orientation selectivity, 1.652 orientation-shape coupling, 6.001 parallelism, kinesthetic judgment of, 5,807 surface orientation, haptic discrimination of, 5,806 of vertical factors affecting, summarized, 5,801 proprioceptive, 5.802 visual, 5,801, 5,802, 5.804 factors affecting, summarized, 5,801 See also Visual vertical visual vs. haptic, 5,808 visual masking and, 1,607 with visual-proprioceptive conflict, 5,1011 See also Body orientation; orientation (visual); tilt; visual horizontal; visual vertical Orienting responses, 5.607, 5.701 Orthophoria, 1.809, 1.810 Orthotelephonic gain, 8.302 Ossicles, 2.201 Ostwald Color System, 1.723 Otolith organs, 3.201, 3.202, 3.206 dynamics of, 3.202 illusions due to stimulation of, 3.210 role in eye movements, 1,957, 1,958 Outer ear, 2.201. See also Pinna Outside-in displays, 9.529 Oval window, 2,201 Overprinting symbol recognition and, 11,208 Overtones definition, 2, 102 Oxygenization and contrast discrimination under acceleration, 10,903 P-300 waveform workload measurement and, 7.202-7.204, 7.724-7,727 Pacinian corpuscle, 3.103, 3.104 Pain. 3.101 Panum's fusional area, 5.911, 5.912 Panum's limiting case, 5.932 **Parafoveal preview** in reading, 8.116 Parallelism perception of, 5.806, 5.807 **Parallel** processing visual detection, 1.653-1.655 search, 7.516, 7.520, 9.117 See also Mental resources Parallel swing, 3.206 **Partial masking** auditory, 2.611 Part-whole relations, 6.001 Passband filter, 1.108 Pattern detection. See Contrast sensitivity; pattern perception; spatial pattern sensitivity; target acquisition; target detection

visual, 5.801, 5.803, 5.804, 5.101 (. See also Visual

Pattern discrimination pattern complexity and, 6.307 tactile patterns, 6,509 temporal patterns comparison of vision, audition, and touch, 5, 1017, 5, 1018 See also Rhythm See also Pattern perception; pattern recognition; pattern reproduction Pattern masking feature selective, 1.650, 1.652, 6.318 tactile, 6.511-6.515 factors affecting, summarized, 6.511 visual. See Visual masking; see also Camouflage **Pattern perception** categorization of patterns, 6.203 eye movements during, 7.505 memory for patterns perceptual organization and, 4, 106 prototypicality and, 6.203 skilled memory effect, 4.104 pattern resolution, See Visual acuity temporal patterns, 5,1002, 5,1017, 5,1018, See also Rhythm theories of, 6.203, 6.321, 6.322 See also Form perception; pattern discrimination; pattern recognition; perceptual organization **Pattern** recognition context effects, 6.308 intra-modal vs. cross-modal presentation and, 5.1016 object superiority effect, 6.308 pattern complexity and, 6,307 temporal patterns, 5,1002 theories of, 6.321 mathematical coding theory, 6.321, 6.322 prototype theory, 6.203, 6.321 tracing vs, whole-pattern presentation and, 5, 1016 See also Form perception; letter recognition; pattern discrimination; pattern perception Pattern reproduction pattern complexity and, 6.307 temporal patterns, 5.1002, 5.1017, 5.1018. See also Rhythm Pattern resolution. See Image quality; optical imaging; spatial resolution; temporal perception; visual acuity; visual resolution Patterns, visual luminance description, 1,601 Peak clipping, 8.304, 8.312, 8.313 Pendular whiplash illusion, 5.215 Perceived noisiness level (PNdB), 8.317 Perceptual adaptation. See Space perception, adaptation of **Perceptual coding** of pattern structure, 6.322 See also Coding **Perceptual constancy** brightness, 1.712, 1.715 color, 1,707, 1.712 distance, 5.112 lightness, 1.712 motion (velocity), 5.210 object, 11.221 position, 5.201, 5.1120. See also Visual position constancy shape, 5,113, 5,115 size, 5.104 Perceptual coupling, 6.001, 6.309 **Perceptual dimensions** classification of, 6, 101 dimensional analysis, 6.101, 6.318, 6.320 Perceptual learning. See Learning

Perceptual organization ambiguous movement, 6,316 amodal perception, 6.310 anorthoscopic perception, 6.305 apparent motion, 5.406, 6.302. See also Apparent motion border perception, 1.707, 6.313 categorization, 6,201-6,203 constancy. See Perceptual constancy contingent aftereffects and, 6.320 figure-ground relationships, 6.301 Gestalt principles, 6.001, 6.301-6.303, 6.310, 6.321, 6.401 grouping principles of, 6.301-6.303, 6.401 tone sequences, 6,401-6.404 visual patterns, 6.301-6.303 illusory (subjective) contours, 6.314 impossible figures, 6.303. See also Multistability interposition, 5.901, 6.310 Kanizsa cube, 6.303 Kopfermann cube, 6,303 lightness contrast and, 1.714 likelihood principle, 6,303 multistability, 4,106, 6,001, 6,306, 6,316 Necker cube, 6.306 object superiority effect, 6.308 oblique effect, 1.634, 5.808 octave illusion, 6.401, 6.404 orientation and, 6.309 overlapping objects, 5,901, 6.310 parallelism, 5.806, 5.807 part-whole relationships, 6.001, 6.303 perceptual coupling, 6,001, 6,309 perceptual dimensions, 6.101, 6.318, 6.320 phenomenal rest, 6.316 principle of Prägnanz, 6,303 reference frames, 6.304 reversible figures, 4,106, 6,001, 6,306 scale illusion, 6.402 segregation of phase-shifted tones, 6,405 shape perception, 6.309, 6.310 simplicity principle, 6.303, 6.310 stereokinetic effects, 6.316 temporal coherence vs. fission, 6,401, 6,403 See also Auditory perception: perceptual organization; form perception; Gestalt principles; pattern perception; pattern recognition Performance operating characteristic (POC) curve, 7.205 Performance reliability. See Error; human performance reliability Performance time, 4.201. See also Movement time Perimetry normal achromatic visual field, 1,235, 1,236 normal visual fields for color, 1.237 Period of sound, 2.101 Periodicity. See Cyclical variations **Peripheral nervous system** skin, 3.102-3.104 Peripheral tracking, 9,534 **Peripheral** vision during acceleration, 10,901 apparent motion in, 11.410 color perception in, 1,705 contrast sensitivity in, 1.633, 1.637, 7.606 dark adaptation in, 1,406, 1,408, 1,409, 1,412 detection of moving targets in, 1.637 displays for, 9.532

flicker sensitivity (CFF) in, 1.504 light adaptation in, 1.405 lightness induction in, 1.713 motion perception in, 5.204-5.206 self-motion induction and, 5,501, 5,503 sensitivity of, 1,305-1.307 spatial summation in, 1.305, 1.307, 1.308, 1.409 spectral sensitivity of, 1,102 tracking in, 9.534 warning signals in, 11.408, 11.410 See also Field of view; field size; scotopic vision; visual field location Persistence of phosphors, 11,120, 11,122 postural, 3,308, 3,321 saccadic, 1.906 visual, 5,404, 5,405 **Person-computer dialogue** auditory signals, 11,336 comparison of interactive dialogues, 11,303 data entry methods, 11,318 design of for casual or infrequent users, 11,312 determination of user characteristics, 11.311 error analysis and, 11,310 formal grammar as tool in, 11.308 steps in, 11,301 documentation, 11.322 evaluation of user performance, 11,306, 11,308 playback methodology, 11,309 information bandwidth, 11.314 lockout, 11,313, 11,323 problem-solving aids, 11,323 prompting, 11.320, 11.321, 11.331 query languages, 11.303 algebraic, 11.316 design recommendations, 11.315 SEQUEL, 11.316 user problems with, 11.315 Zloof's query-by-example, 11,316 screen displays cursor design, 11.321. See also Cursor control data entry displays, 11.317 information portrayal abbreviations and acronyms, 11,330 coding, 11,329 graphics, 11.328 numeric data, 11,325 tabular data, 11.327 text, 11.326 layout and structuring, 11,332 multiframe displays, 11.333 touchscreens acceptance, 12.423 advantages/disadvantages, 12.423 windowing vs. scrolling, 11.335 See also Alphanumeric displays; CRT displays sequence control, 11.317, 11.319, 11.333-11.335 system response time, 11.313 task execution time, 11.306, 11.308 types of dialogue computer initiated, 11.302 mixed initiative, 11.302 summary of, 11.303 user initiated, 11.302 user-computer mismatch, analysis of block interaction model, 11,307

R. V

goal structure model, 11.307 information-processing model, 11,307 protocol analysis, 11,307 See also Human-computer interfaces Personality, 7.802-7.804, 10.708 anxiety proneness, 7,802, 7,803 introversion/extroversion, 7,413, 7,804, 10,708 vigilance performance and, 7.413, 7.804 Perspective, See Linear perspective Phantom colors, 1.719 Phase biological rhythms, 10,701 sound, 2.101, 2.102 **Phase angle** sound, 2, 102 Phase lag, 9.502, 9.504, 9.507, 9.509 Phase margin, 9,507 **Phase spectrum** sound, 2.102 Phasic fatigue, 10,801, 10,803 Phenomenal rest, 6.316 Phi movement, 5,401 Phon loudness unit, 2.104 Phone speech sound unit, 8.206 Phonemes, 8,203, 8,205, 8,206 Phoria, 1,809, 1,902 accommodation and, 1.231 and image misalignment in binocular instruments, 1.813 population incidence, 1,810 Phosphors, CRT, 11.122 persistence, 11,120 Photometry Abney's Law, 1,109 luminous efficiency function, 1.102, 1.104, 1.109, 1.110, 1.302 measurement units, 1.104, 1.106 methods, 1.109 retinal illuminance, 1.106 Photon detector, 1,108 **Photopic vision** characteristics of, 1.301 operating range, 1,103 reaction time functions, 9.102 sensitivity of, during light adaptation, 1.305 spectral sensitivity of, 1.110, 1.302, 1.305 stereoacuity of, 5.919 visual acuity and, 1.603, 1.611, 1.612 See also Cones; fovea; luminance Photopigments, 1.201 Photoreceptors, 1.201 Picture perception, 8.106, 8.107. See also Pattern perception Picture quality. See Image quality Piéron's law, 9.102 Pigment epithelium, 1.20, **Pilot** performance binocular vs. monocular aircraft landing, 5,101 correlation with visual tests, 7.612 simulated landing scenes, 5.102, 5.103 Pilot selection, 7.612 Pincushion effect, 5.1124 Pink noise, 2,105 Pinna, 2.201 resonance properties, 2,201, 2,302 role in sound localization, 2.801, 2.805

Pitch (auditory), 2.701-2.711 adaptation, 2.701, 2.707, 6.318 adaptation pitch, 2.710 aftereffects, 6,320 amplitude envelope and, 2.701, 2.705 of amplitude-modulated noise, 2.701, 2.710, 2.711 binaural pitch disparity (diplacuais binauralis), 2.701, 2.706 of complex tones, 2.708, 2.709 echo pitch, 2.710 edge pitch, 2.710 factors affecting, summarized, 2.701 frequency and, 2.701, 2.702 inhibition and, 2.704 intensity and, 2.701 of intermittent stimuli, 2.711 with interpolated (interfering) stimuli, 2.704 masking and, 2.701, 2.703, 2.708, 2.709 nontonal pitch, 2.710 pitch shift, 2.703, 2.707 of pure tones, 2.702-2.709 of rectangular pulse train, 2.711 repetition pitch, 2.710 segregation of phase-shifted tones, 6.405 of square-wave train, 2.711 See also Pitch discrimination Pitch (orientation), 5.701. See also Body orientation; body tilt **Pitch discrimination** of amplitude-modulated noise, 2.711 with backward masking, 2.709, 7.206, 7.215 with divided vs. selective attention, 7,206, 7,215 frequency modulation and, 2.708 with interpolated (interfering) stimuli, 2,704 of pure tones, 2.704, 2.708, 2.709 with simultancous masking, 2.708 See also Pitch (auditory) Plan position indicator, 7,105 Planck's radiation law, 1.107 **Playback methodology** person-computer dialogue, 11.309 Plochere Color System, 1.723 PNdB noise measurement method, 8,317 POC. See Performance operating characteristic (POC) curve Poggendorff illusion, 5, 106, 5, 107 Point source, 1.104, 1.213, 1.214 Point-spread function, 1.213-1.215, 1.218 **Polar coordinate system** for specification of visual field location, 1.238 Polarized display, 5.914 Ponzo illusion, 5, 106, 5, 108 Position constancy. See Visual position constancy Position control, 9.519, 9.520. See also Manual control; zeroorder control Position estimation. See Depth perception; distance perception; kinesthesia; movement, target-directed Position perception (kinesthetic), 3.301-3.303, 3.308-3.314, 3.316-3.222 active vs. passive positioning, 3,301, 3.302, 3.310-3.312, 3.319 aftereffects, 3.301, 3.303, 3.308, 3.310, 3.321 ankle (foot), 3.320 arm, 3.309-3.314, 3.316, 3.317, 3.321 changes in, with adaptation to prismatic displacement, 5.1101, 5,1112 elbow, 3.313-3.315 eye, 5.607 factors affecting, summarized, 3.303 finger, 3,318

head, 3.308, 3.321 illusions, 3,303, 3.314, 3.315 individual differences, 3,316 knee, 3.319 measurement of, 3,302 memory for shoulder (arm) position, 3.317 models of joint angle encoding, 3.322 with muscle loading, 3.303, 3.314, 3.318, 3.320 with muscle vibration, 3.303, 3.314 positioning accuracy, 3,303, 3.308, 3.309, 3.317 position matching, 3.301, 3.303, 3.313, 3.314, 3.318, 3.320 with active vs. passive positioning, 3.311, 3.312, 3.319 effect of delay between reference and test positioning, 3,311, 3.312, 3,319 practice and, 3.312, 3.319 to remembered position, 3.316 postural persistence, 3.308, 3.321 shoulder, 3.316, 3.318 tonic vibration reflex, 3.315 See also Kinesthesia Position sense. See Kinesthesia; position perception **Position uncertainty** target detection and, 1.624, 1.627, 7.221 Positioning of body parts, See Kinesthesia; movement sequences; movement, target-directed of controls. See Human performance reliability; manual control Positive afterimages, 1.309 Postrotary nystagmus, 1.930, 1.958 after aircraft roll, 1.921 decrement with repeated rotation, 3.209 duration of, 1,918 factors influencing, summarized, 1.923 slow-phase velocity, 1,923, 1,930 See also Afternystagmus; nystagmus Postural adaptation, 2.814 Postural aftereffects. See Aftereffects: kinesthetic Postural ataxia, 5.704 Postural persistence, 3,308, 3,321 Postural stability, 5.702-5.707 dynamic, 5,704, 5,705 factors in, summarized 5.702, 5.705 functional stretch reflex, 5.702, 5.703 illusory self-motion and, 5,501, 5,707 labyrinthine disease and, 5.702, 5.704 retinal image motion and, 5.706, 5.707 somatosensory factors in, 5.702 static, 5.702-5.707 vestibular ataxia and, 5.704 vestibular factors in, 5.702 visual factors in, 5.702, 5.705 See also Body orientation Power law of practice, 4.201, 9.403 Practice adaptation to prismatic displacement and, 5.1101, 5.1105, 5.1106, 5.1109 choice reaction time and, 9,119 concurrent task performance and, 8,120 divided attention and, 7.213, 7.216 dynamic visual acuity and, 1.622 limb position matching and, 3.312, 3.319 manual control performance and, 9.539 massed vs. spaced, 5.1101, 5.1106, 5.1109, 9.402 motor skills and, 9,402, 9,403 model of, 4.201, 9.401 power law of, 4.201 reaction time and, 9.106, 9.111, 9.112, 9.119

A STATE OF A STATE OF

spaced vs. massed, 5.1101, 5.1106, 5.1109, 9.402 temporal pattern perception and, 5, 1017 tracking and, 9,539 vibrotactile code learning and, 6,510 vigilance and, 7.414, 7.416 visual search and, 7.516, 7.524 See also Learning; training Prägnanz Gestalt principle of, 6.303 Preattentive processing, 7.515 Precategorical acoustic store, 4, 101 **Precedence** effect sound localization, 2.817 Predictor displays, 9.525 Presbycusis, 2.301, 2.303 Pressure sensitivity (skin) absolute sensitivity, 3, 106 body site differences, 3.101, 3.106, 3.115 with concurrent auditory stimulation, 5,1005 exposure duration and, compared with electrocutaneous stimulation, 3,125 intensity discrimination, 3,109 measurement apparatus, 3,105 neural basis, 3.101, 3.103, 3.104 tactile localization, 3,115 two-point discrimination, 3, 101, 3, 115 See also Cutancous sensitivity; vibrotactile sensitivity Previewing displays, 9.530 **Primacy effect** acoustic memory, 4.102 Primary colors, 1.702, 1,722 Primary task, 7.716, 7.726, 7.727. See also Workload measurement Priming visual processing, 8.106, 8.109, 8.210 **Printing recorder** reading accuracy, 7.116 **Prismatic curvature** adaptation to. 5.1123 Prismatic displacement, adaptation to, 5,1101, 5,1103-5,1113, 5.1119 acquisition function, 5,1105, 5,1107, 5,1119 active vs. passive movement and, 5,1101, 5,1104 cognitive/learning effects in, 5,1101, 5,1110 compared to tilt adaptation, 5.1119 conditioning of, 5.1101, 5.1110 decay function, 5,1119 deliberate correction for displacement, 5,1110 devices producing displacement, 5, 1102 effects (potential end states) of adaptation, 5.1101, 5.1112 exposure conditions and, 5.1104 concurrent vs. terminal exposure, 5.1103, 5.1104, 5.1109 constrained vs. unconstrained exposure, 5,1101, 5.1103, 5.1104 target pointing vs. no target, 5.1104, 5.1105, 5.1108 facilitating conditions, 5.1104 feedback conditions and, 5,1101, 5,1107, 5,1108 intermanual transfer of, 5.1106, 5.1109 interocular transfer of, 5.1109 intersensory bias and, 5.1110 methods for inducing and measuring, 5.1101, 5.1103 negative aftereffect, 5,1101, 5,1103, 5,1104 practice and, 5,1105 spaced vs. massed practice, 5.1101, 5.1106 /5.1109 preconditions for, 5.1104 prior prism exposure and, 5,1110, 5,1111 proactive inhibition and, 5,1111

recovery function, 5.1106, 5.1111 reduction of effect, 5.1103 response conditions and, 5.1106, 5.1109 response generalization, 5,1101 situation-specific effects, 5,1101, 5,1110 stimulus generalization, 5.1101 straightahead judgments and, 5.1113 See also Prismatic curvature, adaptation to; space perception, adaptation of; tilt adaptation **Prismatic rotation** perceptual effects of, 5,1115 See also Tilt adaptation Prisms optical effects, 5.1102 perceptual effects, 5,1102 Dove, 5.1101 right-angle, 5,1121 wedge, 5.1101, 5.1121, 5.1123 **Proactive inhibition** in prism adaptation, 5.1111 Probability summation, 1.814 in binocular vision, 1.801-1.803 Probe microphone, 2,104 Probit analysis, 1.657 **Problem solving** aids to, 11.323 voice vs. written communication and, 11.324 See also Decision making Process control, 7.301, 7.303 fault detection, 7.304, 7.305 sampling behavior during, 7.302 See also Manual control; monitoring; supervisory control Programmable keyboards, 12,411 Prompting in person-computer dialogue, 11.320, 11.321, 11,331 Pronunciation. See Speech Proportion haptic vs. visual judgment of, 5.111 horizontal-vertical illusion, 5, 106, 5, 110 Proprioception. See Kinesthesia Proprioceptive feedback, 9,537 **Proprioceptive vertical** judgment of, 5.802 See also Orientation perception; visual vertical Protan, 1.726 Protanomaly, 1.726 Protanopia, 1.707, 1.726 **Protocol analysis** human-computer interaction, 11.307 **Prototype theory** pattern recognition, 6.203, 2.321 Proximity Gestalt grouping principle of, 6.001, 6.301, 6.302, 6.401 Pseudo-Coriolis effect, 5.503. See also Coriolis effect **Pseudo-isochromatic plates** color vision testing, 1.726 Pseudophone auditory rearrangement of space, 5,1127 Pseudoscopic display, 1.812 **Psychological refractory period** reaction time, 9.107, 9.122 Psychological scaling, 7.710, 7.711 **Psychometric function**, 1.657 Psychophysical methods, 1,656 Pulfrich effect, 5.933 **Pulse targets** pulse trains

Pulse targets (continued) loudness of, 2,610 pitch of, 2,711 sensitivity to factors affecting, summarized, 1.511 target size and, 1,512 temporal summation, 1.512 Pupil diameter of, 1.203, See also Pupil size entrance pupil, 1,209 exit pupil, 1.209 in eye-movement measurement, 1.904 light entry angle, 1,111, 1,707 position of, 1.201, 1.209 Pupillary axis, 1,209 Pupillary reflex, 1.232, 1.233 near vision, 1.234, 7.728 Pupillometry, 7.701, 7.703, 7.704, 7.728 **Pupil size** accommodation fluctuations and, 1.224 with binocular vs. monocular viewing, 1,232 color stereopsis and, 5,934 contrast sensitivity and, 1.628, 1.638 depth of focus and, 1.221 effective size, 1.106, 1.111 effectivity ratio, 1.106, 1.111 image quality and, 1.218, 1.219 luminance level and, 1,106, 1,232, 1,233 pupil aperture function, 1.218 spherical aberration and, 1,211 time course of changes in, 1.233 upper spatial frequency cutoff and, 1.219 viewing distance and, 1.231, 1.234 visual acuity and, 1.603, 1.614 width of point-spread function and, 1,213, 1,214 as workload measure, 7,704, 7,728. See also Pupillometry **Pupil tracking** eye movement measurement, 1,904 Pure tone, 2.102 Pure-tone pitch, 2.702 **Purkinje images** eye movement measurement, 1,904 Purkinje shift, 1.301, 1.304, 1.407 Purple line, 1.722 Pursuit displays, 9.508, 9.521, 9.528 **Pursuit eye movements** cancellation mechanism, 1.938 to complex sinusoidal target motion, 1,944 loss of visual position constancy during, 5.201, 5.215 model of, 1,938 with observer control of target motion, 1.946 optokinetic, 1,924, 1,925, 1,958 perceived target motion during, 5.201, 5.202 Aubert-Fleishl paradox, 5,215 Filehne illusion, 5.215, 5.217 motion illusions, 5.215 velocity perception, 5,203, 5,215 to perceived vs. real target motion, 1.947 to random one-dimensional target motion, 1,943 target localization during, 5,604, 5,605 visual acuity during, 1,617-1,622 See also Eye movements; smooth pursuit eye movements **Pursuit tracking** eye movements. See Pursuit eye movements manual control, 9.521, 9.528 Pushbutton controls. See Controls: types of Push-pull controls, 12.101

Ouery languages person-computer dialogue, 11.303 algebraic, 11,316 design recommendations, 11.315 SEQUEL, 11.316 user problems with, 11.315 Zloof's query-by-example, 11.316 Queulng model monitoring behavior, 7,316, 7,318, 7,319 Quick function, 1.657 Quickening of displays, 9.501, 9.520, 9.521, 9.525, 9.526 contrasted with control aiding, 9,526 QWERTY keyboard, 12,408, 12,410 **Radar displays** reading time and accuracy, 7,105 See also CRT displays Radiance definition, 1,104 Radiant energy, 1,104 Radiant flux, 1,104 **Radiant intensity** definition, 1.104 Radiation damage to visual system, 1,102 spectral distribution, 1,102 Radiometer, 1,108 Radiometric units, 1.104 Radiometry measurement units, 1,104 Ramsden disc. See Exit pupil Rancho remote manipulator, 9.201 Random Dot E test, 5.917 Random-dot stereograms, 5.915 Random walk model, 9,105 Randot test, 5,917 Range estimation, 5.112 in computerized landing scenes, 5,103 See also Distance perception Ranking method, 1,656 Rapid communication display (RAPCOM), 8,121, 8,122 Rapid eye movements, 10.703, 10.809, 10.810. See also Eye movements Rapid eye movement (REM) sleep, 10,809. See also Sleep Rapid serial visual presentation (RSVP), 8,121, 8,122 Rasmussen's hierarchically structured control model, 7.303, 7.312 Rate aiding, 9.520, 9.521, 9.526 Rate control. See Velocity control Rating scale, 1.656 Rayleigh limit, 1.614 Reach envelopes, 12.304 Reaching, See Movement sequences; movement, target-directed Reaction time, 9,101-9,122 background information, 9.101 choice color and, 11,406, 12,402 with concurrent task, 9,122 conflicting information and, 9.118 coupled manual and vocal responses, 9,120 cueing and, 9.113 definition, 9,101 distractors and, 9,110, 9,117, 9,118 factors affecting, summarized, 9.110 Hick-Hyman law, 9.111-9.113, 9.116, 9.119 illumination level and, 11.406, 12.402

information content and, 9,111-9,113, 9,116 Interactions among multiple stimuli and responses, 9, 107, 9.118, 9, 120, 9, 121, 11, 420 intersensory facilitation of, 5,1014 number of alternatives and, 9,111, 9,112 practice and, 4.201, 9, 106, 9, 111, 9, 112, 9, 119, 9, 434 probability of alternatives and, 9.110-9.113, 9.116, 9.120 psychological refractory period, 9.107, 9.122 random walk model of, 9,105 response mode similarity and, 9,121 response probability and, 9,116 response-stimulus interval and, 9,110, 9,113 signal spacing and, 9,107 sleep deprivation and, 10,802, 10,804 speed-accuracy tradeoffs, 9,105, 9,114, 9,116 stimulus-response compatibility and, 9,110, 9,114-9,116, 9,119 Stroop effect, 9,118 for transilluminated pushbutton indicators, 12,402 uncertainty and, 9,106 visual prepotency in, 5,1013 warning signals, 9.110, 9.114 compared for different stimulus modalities, 5,1001, 5,1012, 5.1013.9.101 definition, 9,101 disjunctive, 9,101 heat exposure and, 10.601 individual differences, 9, 101, 9, 102 Piéron's law, 9,102 redundancy and, 11,420 serial description, 10,201 noise and, 10.305, 10.310 sleep deprivation and, 10,804 signal spacing and, 9.107 simple binocular vs. monocular viewing, 1,801 bisensory stimulation and, 5,1012 color and, 11.204-11.206 contrast and, 9,103, 9,108 definition, 9,101 divided attention and, 9,104 exposure duration and, 9,102, 9,109 factors affecting, summarized, 9,108 probability of alternatives and, 9,104 size and, 9, 103, 9, 108, 9, 109 spatial frequency (size) and, 9.103, 9.109 target luminance and, 9.102, 9.108, 9.109, 11.205 uncertainty and, 9.108 visual field location and, 9.102, 9.108, 11,204 visual vs. auditory stimuli, 5.1012, 5.1013 warning signals and, 5,1015 variability of, 9,101, 9,102 See also Warning signals Reading, 8.101 accuracy of concurrent task performance and, 8,120 sequential vs. simultaneous text presentation, 8.121, 8.122 comprehension aids for, 8,126, 8,127 syntactic structure and, 8.124 of displays. See Display reading eye movements during, 8, 101, 8, 111-8, 115, See also Eye movements memory for text aids to, 8.126, 8.127 information ordering and, 8.123

1

memory for inferences made during reading, 8, 125 schema theory of, 8.128 readability of text, 8,129 speed of concurrent task performance and, 8,117, 8,120 factors affecting, summarized, 8,117 Information ordering and, 8.117, 8.123 reading task and, 8.117, 8.119 sequential vs. simultaneous text presentation, 8.117, 8.121, 8.122 whole-body vibration effects. See Vibration during whole-body vibration. See Vibration See also Dial reading; display reading; scale reading; visual language processing Ready signal. See Warning signal Rebound Illusion, 5.215 Recalibration vestibular, 3.209 **Received speech level**, 8.316 Receiver operating characteristic (ROC) curve, 7.402, 7.405, 7.420 **Recency** effect acoustic memory, 4, 101, 4, 102 **Receptive field** skin, 3.102, 3.103 Recognition. See Pattern recognition; target recognition Rectangular coordinate system for specification of visual field location, 1.238 Rectangular waveform, 2,102 **Rectus muscles** ocular, 1,901, 1,902 Reduced eye, 1.209 **Reduction defect** color vision, 1,726 Redundancy in information coding, 11,202, 11,203 speech intelligibility and, 8.304, 8.312 unimodal ys, multimodal stimuli reaction time, 11.420 temporal pattern perception, 5,1018 vigilance, 7.409 Reference frame, 6,304 motion perception with reference stimuli, 5,203, 5,208-5,210. 6.304 orientation and, 6.304 perceived velocity and, 5.210 stereoacuity with reference stimuli, 5,918 target localization and, 5.210, 5.607 visual vertical and, 5,801 See also Vection Reflectance, 1.108 Reflection, 1.108 diffuse, 1,108 mixed, 1.108 specular, 1,108 Refraction (in eye), 1.201, 1.209, 1.210 accommodation, 1,222-1,231 aniseikonia, 5.909 with empty-field viewing, 1.239 lenses and, 1.206 See also Eye: optics of **Refractive errors** astigmatism, 1.205 axial chromatic aberration, 1.212 spherical aberration, 1,211 spherical refractive errors, 1.204

Refractive index air, 1.209 aqueous humor, 1,203, 1,210 comea, 1,210 definition, 1.212 lens, 1,210 vitreous humor, 1.203, 1.209, 1,210 wavelength and, 1.212 **Refresh** rate CRT display flicker and, 11.122 **Relational models** data-base organization, 11.304 Reliability analysis, 7.101-7 103. See also Human performance reliability Remote masking, 2.314 REM (rapid eye movement) sleep, 10.809. See also Sleep **Repetition pltch**, 2,710 Research settings, 7.312 Resolution. See Displays: resolution; spatial resolution; visual acuity Resonance, 2,101 **Resource allocation** mental resources, 7.201, 7.203, 7.205 See also Attention; mental resources **Response blas** signal detection analysis, 1.656, 1.657, 7.405, 7.420 **Response chunking** motor learning, 9,403 **Response criterion** signal detection analysis, 1.656, 1.657, 7.405, 7.420 Response time. See Reaction time Restricted blind positioning, 9,208, 9,209 Reticle, 7.507 Retina, 1.201, 1.301 anatomy, 1,201 blind spot, 1.201, 1.210, 1.301 cones, 1.201, 1.301 distribution of, 1.207, 1.301 See also Cones damage to from laser light, 1,102 from prolonged exposure to darkness, 1.102 from short-wavelength light, 1,102 distance from cornea, 1.210 fovea, 1.201, 1.301 image formation on, 1.203, 1.209 macula lutea, 1.201, 1.202 photoreceptors, 1.201, 1.301 rods, 1.201, 1.301 distribution of, 1.201, 1.301 See also Rods See also Conest rods Retinal eccentricity. See Retinal location; visual field location **Retinal illuminance** conversion to scene luminance, 1.106 determination of, 1,106 with optical viewers, 1.105 range of variation in, 1.203 troland, 1.106 **Retinal image** with astigmatism, 1.205 with chromatic aberration, 1.212 depth of field and, 1.221 formation of, 1.203, 1.209 homogeneous vs. inhomogeneous translation, 11.220 image motion and postural stability, 5.706 image/retina system in motion perception, 5.202

lateral retinal image disparity; orientation disparity; vertical retinal image disparity light distribution in. See Image Intensity distribution during motion, 5.502, 5.902 with refractive errors, 1.204 size calculation of, 1.209 with lenses, 1.206 perceived distance and, 5,901 size changes, as depth cue, 5,904 visual angle and, 1,240 with spherical aderration, 1,211 stabilization of, during head and environmental movement eye movements and, 1.917, 1.918. See also Nystagmus; vestibulo-ocular reflex model of eye movement control to achieve stabilization, 1.910 See also Image quality Retinal image disparity. See Binocular image registration: interocular differences; lateral retinal image disparity; vertical retinal image disparity **Retinal Image tracking** eye movement measurement, 1,904 **Retinal location** rod/cone density and, 1.201, 1.301 spatial summation and, 1.307, 1.308 visual localization (visual direction) and, 5.601 See also Peripheral vision; visual field location Retinal rivalry. See Binocular rivalry Retinopathy darkness induced, 1.102 radiation induced, 1,102 Reverberation as cue to sound distance, 2.801 pitch discrimination and, 2.709 speech intelligibility with, 8,401 **Reverse contrast** lightness induction, 1.713 Reverse nystagmus, 1.921. See Afternystagmus Reversible figures, 4.106, 6.001, 6.306, 6.316 Rhythm biological. See Biological rhythmat cyclical variations detection of changes in, 6.406 discrimination of temporal patterns, 5,1017, 6,406 reproduction of temporal patterns, 5, 1017, 5, 1018 Ricco's law, 1.307, 1.308, 9.102. See also Spatial summation **Ridgway Color System, 1.723 Righting maneuvering** microgravity environments, 10.1001 Rise time, of sound definition, 2,102 pitch discrimination and, 2,709 **Risk minimization** monitoring behavior, 7,319 ROC. See Receiver operating characteristic (ROC) curve Rocker controls, 12.101, 12.201, 12.303 Rods, 1.201, 1.301 color vision and, 1.722 contrast sensitivity, 1.633 dark adaptation, 1.305, 1.406-1.413 flicker sensitivity, 1.304 light adaptation, 1,305 retinal distribution, 1.201, 1.301 sensitivity, 1.103, 1.301, 5,1001 spectral sensitivity, 1.102, 1.302, 1.305 See also Scotopic vision

interocular misalignment. See Binocular image registration:

-

Roll, 5.701. See also Body tilt Romberg test, 5.704 Rotary acceleration. See Acceleration: rotary Rotary controls. See Controls: types of **Rotary** motion induced, 5,301 rigid vs. nonrigid, 5,222 self-motion. See Acceleration: angular vernier aculty and, 5.220 **Rotary wing aircraft** vibration characteristics, 10.404 **Rotational misalignment** of binocular images, 1.813, 5.908 comfort limits, 1.813, 1.913 single vision limits, 5.913 Roughness perception, 6.603-6.606 contact force and, 6.603 groove width and, 6.603, 6.604 land width and, 6,603 shear force and, 6,605 skin temperature and, 6.604 vibration adaptation and, 6,606 Round window, 2,201 RSVP, 8, 121, 8, 122 Ruffini endings, 3,103, 3,104 Running step cycle time, 9,306 Saccades, 1,931-1,937 accuracy, 1.915, 1.931, 1.935 amplitude, 1,935, 1,936, 1,942 away from target, 1,935, 1,937 with body rotation, 1,922 compensatory, 1,959 corrective, 1.933, 1.935, 1.936, 1.942, 1.946 in the dark, 1.931 definition, 1.931, 1.932 directional bias, 1,932, 1934 duration, 1.931, 1.935, 1.936 eliciting conditions, 1.906 errors, 1.909, 1.935-1.937 fatigue effects, 1.908 during fixation, 1.914, 1.916 with head movement, 1.960 latency, 1.906, 1.936, 1.942 factors influencing, summarized, 1.915, 1.932 visual task and, 1.909, 1.935, 1.937 with warning signals, 11.419 microsaccades, 1.906, 1.914, 1.932, 1.933, 7.505 motion perception during, 5.201, 5.202, 5.602, 5.603, 5.607 nonfovcating, 1.937 to periodic step motion of target, 1,948 persistence, 1.906 purpose of, 1.906, 1.931, 1.932 during reading, 8.113, 8.115 progressive, 8.111 regressive, 8.111-8.113 See also Eye movements: during reading saccadic suppression, of target motion, 5.602, 5.603, 5.607 secondary, 1.935-1.937 with target blanking, 1.935, 1.936 target characteristics and luminance, 1.915, 1.932 predictability, 1.932 size, 1.934 summary of, 1.915 velocity, 1.942

0

visual field location, 1.934 torsional, 1.959 velocity, 1.906, 1.931, 1.933 visual task and, 1.931, 1.935, 1.937 during visual search, 7.504, 7.505 during visual tracking, 1.939, 1.942, 1.946 voluntary control of, 1,937 See also Eye movements; pursuit eye movements; visual search Saccadic suppression, 5.602, 5.603, 5.607 Saccule, 3.201, 3.202 Safety, 11,402, 11,412. See also Warning signals Sagittal plane definition, 5.701 SAINT model human reliability analysis, 7,102 Saltation, 3, 101, 3, 119 Same-different matching letters, 8.102, 8.103, 8.109 nonword letter strings, 8,108 words, 8, 102, 8, 108 Sampling behavior during display monitoring, 7.302, 7.313, 7,316-7,319 noise exposure effects, 10,307 during process-control monitoring, 7,302 See also Monitoring; supervisory control Sampling Theorem, 7.317 Saturation (color) Abney effect, 1.708 correlates of, 1.703, 1.706 definition, 1.703, 1.706 excitation purity and, 1,703 hue and, 1,708 representation in color-order systems, 1.723 Munsell system, 1,724 OSA system, 1.725 surround size and, 1.707 See also Chroma Sawtooth waveform, 2.102 Scale illusion, 6,402 Scale reading color and, 11.124, 11.125 contrast and, 11.124 dial size and, 11.213, 11.215 interval length and, 11,212, 11,213, 11,215 number of graduation marks and, 11.211, 11.212, 11.215 time and/or accuracy of circular, 11.211, 11.214, 11.215 dial, 11,213, 11,215 linear, 11.210-11.212 numeric, 11.215 semicircular, 11,216 See also Dial reading Scale-side principle control/display relationships, 12.302 Scanning eye movement patterns, 7.497, 7.504-7,506, 7.511, 7.515, 9.535. See also Eye movements; monitoring; visual search manual. See Manual scanning Scene analysis, 11.221 Scene luminance conversion to retinal illuminance, 1.106 See also Luminance Schema theory of text memory, 8,128 Schematic eye, 1,209, 1.210 Schmidt's law, 9.210. See also Movement, target-directed Sclera, 1,201

Scotopic vision characteristics of, 1.301 contrast sensitivity of, 1.633 light adaptation in, 1.305, 1.405 operating range, 1,103 reaction time functions, 9,102 spatial summation in, 1.308 spectral sensitivity of, 1.110, 1.302, 1.305 stereoacuity of, 5.919 visual acuity end, 1.603, 1.612 See also Luminance; peripheral vision; rods Screen displays. See CRT displays; displays; types of; personcomputer dialogue: screen displays Scrolling video display terminals, 11.335 Search. See Visual search Sensickness, 3.209, 10.426. See also Motion sickness Seat vibration transmission of, 10,405, 10,406, 10,431, 10,432 Secondary tasks. See Workload measurement: secondary task measures: see also Concurrent tasks: divided attention Selective adaptation. See Feature-selective adaptation Selective attention. See Selective listening; see also Divided attention: mental resources Selective listening age and, 7.209, 7.212 auditory shadowing, 7.207, 7.208 vs, divided attention, 7,213 factors affecting, summarized, 7,209 message frequency spectrum and, 7.211 pitch and, 2.711 source location and, 7,209, 7,210 See also Divided attention; mental resources; speech intelligibility Selector controls, 12.101 See also Controls: types of Self-inclination. See Body tilt Self-motion, 5.501-5.505 aftereffects, 5.503 aircraft landings real, 5,101 simulated, 5,102, 5,103 cues to guide self-locomotion, 5.502 displays providing self-motion information, 5.501-5.503 induced, 1.924, 5.301, 5.501, 5.503. See also Self-motion illusions motion perspective during, 5.502 optical flow pattern during, 5,502 reference frame and, 6.304. See also Vection sensation magnitude function for linear acceleration, 3.207 sensitivity to angular (rotary) acceleration, 3.208 sensitivity to linear acceleration, 3.207 visual acuity and, 1.617, 1.619 See also Acceleration; self-motion illusions; vibration Self-motion illusions eye-movement induction turning illusions due to postrotary nystagmus, 1.923 vestibular induction Coriolis effects (turning and falling), 3.204, 3.210 unperceived constant velocity, 3.210 visual induction, 5,301 circularvection, 1.924, 5.501, 5.503, 6.304 effect on postural stability, 5.707 factors affecting, summarized, 5.503 linearvection, 5,501, 5,503, 5,707, 6,304 Self-rotation in microgravity, 10.1001

Self-terminating search memory, 4,105 visual, 9,117 Semantic categories, 6,201, 6,202 studies of, summarized, 6.201 Semicircular canals, 3.203, 3,210 dynamics of, 1.930, 3.203 effect of body tilt on, 3,206 effect of head tilt and body rotation on, 3.204 endolymph, 3.201, 3.203 illusions caused by canal stimulation, 3.210 neural adaptation, 3.209 role in eye movements, 1.901, 1.910, 1.957, 1.958 Senders' models monitoring behavior aperiodic sampling model, 7,316 Markov model, 7,316, 7,318 periodic sampling model, 7.316, 7.317 Sensation level definition (hearing), 2,103 Sensitivity Index signal detection, 1.657, 7.405, 7.420 Sensory dominance. See Intersensory Interactions Sensory modalities, comparison of, 5,1001 apparent movement (tactile/visual), 3,120 optimal modality for various perceptual tasks, 5.1002 orientation matching (haptic/visual), 5.808 reaction time (auditory/visual), 5.1001, 5.1012, 5.1013 spatial localization tactile/auditory, 3,118, 5,1006 tactile/auditory/visual, 3,119 tempo al pattern perception (auditory/visual/tactile), 5,1017, 5.1018 See also Intersensory interactions Sensory saltation, 3, 101, 3, 119 SEQUEL query language, 11,316 Serial exhaustive search memory, 4,103, 4,105 visual, 9.117 Serial reaction time, 9.107 description, 10.201 noise exposure and, 10,305, 10,310 signal spacing and, 9,107 sleep deprivation and, 10.804 Serial recall, 4,101, 4,102 noise exposure and, 10,302 See also Reaction time Serial responding. See Serial reaction time Serial search memory, 4,105, 7,520 visual, 9,117 Sex (gender) differences in age-related hearing loss, 2,303 in lateral achromatic visual field, 1,236 in vigilance performance, 7.413, 7.418 Shadow as depth cue, 5,901 Shadow caster, 5.914 **Shadowing (auditory)** message frequency spectrum and, 7.211 message structure and, 7.208 multiple-channel attention models and, 7.207 workload measurement and, 7.719 See also Selective listening **Shannon-Weiner sampling theorem** process-control monitoring, 7.302 Shape effect on contrast sensitivity, 1.628, 1.643

acometrical shape-slant relation, 5.113 Interocular differences in aniseikonia, 5,909 limits for stereoscopic vision, 5,931 specified by linear perspective, 5.105 Shape coding vs. color coding, 11,203 of controls, 12,418, 12,424, 12,425 with gloves, 12,430 visual search with, 7.510-7.512 Shape perception geometrical shape-slant relation, 5.113 Illusions of shape, 5,113 linear perspective and, 5,105, 5,113, 5,115 optimal modality for, 5,1002 orientation and, 6,001, 6,309 of partially hidden objects, 6,310 shape constancy, 5,113, 5,115 shape distortion, recognition of, 6.311 slanted surfaces, 5,113 texture scale and, 5,105 See also Form perception; pattern perception Shift work performance effects, 10.710-10.712 See also Cyclical variations Short-term memory auditory, 4,102 memory search rates, 4, 103, 4, 105 stress effects, 10.202 tactile, 4,108 See also Memory Side-arm controller, 9.537 Slegel/Wolf stochastic models of human performance reliability, 7,102 Sighting range, 7,602, 7.603, 7.605. See also Target acquisition Signal detectability, See Auditory masking; speech intelligibility; vigilance; warning signals Signal detection theory, 1,656, 1,657, 7,405, 7,420 Signal-to-noise ratio auditory detection and, 2.311 speech intelligibility and, 8.304, 8.305 and target acquisition on CRT displays, 7.614 See also Masking Similarity Gestalt grouping principle of, 6.001, 6.301, 6.302, 6.401 Simplicity principle of perceptual organization, 6.303, 6.310 Simulation aircraft dynamics, 9.517 aircraft landing performance and, 5,102, 5,103 aircraft silhouettes, 11.107 motion in depth, 5,502 object motion, 5.221, 5.401, 5.501, 5.502 rotating objects, 5.222 range estimation in, 5.112 self-motion, 5.501, 5.502 and study of supervisory control, 7.312 See also Cinematic displays Simulator sickness. See Motion sickness Simultaneous contrast brightness, 1.713, 1.715 color, 1.717 lightness, 1.713-1.715 Sine wave sound, 2, 101, 2, 102 visual patterns, 1,601 Single vision accommodation/convergence relation and, 1,231, 1,808

٠.

horopter, 5,910 hysteresis effects, 5,937 limits with image rotation in one eye, 5.913 with lateral retinal image disparity, 5.911, 5.930 with vertical retinal image disparity, 5,912 Panum's fusional area, 5.911, 5.912 See also Binocular image registration; binocular suppression; fusion, binocular Size familiar size, and depth perception, 5,901 of field color discrimination and, 1,705 contrast sensitivity and, 1.628, 1.629 motion perception and, 5.203, 5.210 stereoaculty and, 5.918, 5.923 horizon-ratio relation, 5,105, 5,108 Interocular differences, 5,907, 5,909 limits for stereoscopic vision, 5,931 linear perspective and, 5,105 projective vs. objective size estimation, 5,104 proportion, haptic vs. visual judgment of, 5,111 of retinal image, 1.209, 1.240 size constancy, 5,104 size-distance invariance, 5.104 of target brightness disc. imination and, 1.403 contrast sensitivity and, 1.635, 1.636, 1.640 flicker sensitivity and, 1.501, 1.506, 1.507 target detection and, 1,624, 1,625 visual sensitivity and, 1.305, 1.307, 1.511 during dark adaptation, 1.406, 1.408, 1.410 spatial summation, 1.305, 1.308, 1.409 visual angle relation, 5,104 See also Length; size perception; spatial frequency Size coding, 7.511, 12.417, 12.424 Size perception apparent size with apparent object motion, 5,401 convergence angle and, 1.808 with lenses, 1,206 horizon-ratio relation, 5,105, 5,108 illusions of size, 5, 106-5, 108 linear perspective and, 5,105, 5,108 optimal modality for, 5,1002 perceived distance and, 5,104 size-distance invariance, 5.104 size distortion adaptation to, 5.1122, 5.1125, 5.1126 devices producing, 1.206, 5.1102 underwater viewing, 5.1124-5.1126 visual angle and, 5,104 Skill acquisition, 4.201. See also Manual control; motor learning; movement sequences; movement, target-directed **Skilled memory effect** studies of, summarized, 4,104 Skin. 3.101 apparatus for mechanical stimulation, 3.105 dermis, 3.103 neurophysiology cutaneous mechanoreceptors, 3, 101, 3, 103, 3, 104 dermatomes, 3.102 microneurography, 3,103 neuroanatomy, 3,103 receptive fields, 3,102, 3,103 tactile sensory innervation, 3.102-3.104 See also Cutaneous sensitivity; tactile perception

Slant perception, 5.1121 distortion of slant, adaptation to, 5,1121 geographical slant, 5.114 geometrical shape-slant relation, 5,113 glidestope angle, 5,101-5,103 illusory with interocular magnification differences, 5,909 with Interocular spatial-frequency differences, 5,937 optical slant, 5.114 shape perception and, 5,113 texture gradient and, 5,105, 5,116 See also Orientation tilt Sleep cyclical patterns (stages) of, 10.703, 10.709, 10.714, 10.809 sleep/wake cycles, alteration of, 10.710, 10.712, 10.714 See also Cyclical variations Sleep deprivation partial, 10,809 memory effects, 10.809, 10,811 performance effects, 10,809 calculation task, 10.809, 10,811 vigilance, 10,809, 10,811 selective, 10,809 memory effects, 10.809, 10.810 total circadian rhythms and, 10.808 memory effects, 10,802 performance effects calculation tasks, 10,802, 10.807 dual task, 10,806 prediction from physiological indicators, 10,807 serial response task, 10,802-10,805 shooting, 10,808 summary of, 10.802 tracking, 10.802, 10.806 vigilance, 10.802, 10.806, 10.809, 10.811 Slewing control movements, 12.201 Slow-wave sleep, 10,703, 10,809 Smell, sense of basic characteristics, 5,1001 compared to other sensory modalities, 5,1001 Smooth pursuit eye movements accuracy of, 1.939, 1.946, 1.947 adequate stimulus, 1,947 anticipatory (predictive) tracking, 1.939, 1.941, 1.948 control-systems-analysis model of, 1,910 eliciting conditions, 1,906 error of, 1.942, 1.946 factors affecting observer control of target movement, 1.946 summary of, 1.915, 1.939 target flicker, 1.906, 1.939, 1.946 target luminance, 1,915, 1,939, 1,941 target movement, 1.943, 1.944 target velocity, 1,942, 1,945, 1,947 visual field location, 1.939, 1,941 gain of, 1.939-1.941 latency of, 1.915, 1.939, 1.942 maladaptive, 1,909 perceived target motion during, 5,201, 5,202 Aubert-Fleishl paradox, 5.215 Filehne illusion, 5.215, 5.217 motion illusion, 5,215 velocity perception, 5,203, 5,215 perceived vs. real motion and, 1.947 phase of, 1.939, 1.940

with retinal image stabilization, 1.947 saccades and, 1.941, 1.942, 1.946 type of target movement and, 1.940 complex sinusoidal motion, 1.940, 1.944 predictable, 1.939, 1941, 1.948 ramp motion, 1.939, 1.942, 1.945, 1.947 random motion, 1.940, 1.943 sinusoidal motion, 1.939-1.941 unpredictable, 1.939, 1.943 velocity of, 1.915, 1.940, 1.942, 1.945 visual task and velocity matching, 1.945 tracking at less than target velocity, 1.939, 1.945 See also Eye movements; pursuit eye movements Snellen aculty nge and, 1.623 contrast sensitivity for, 1,644 correlation with flying performance, 7.612 definition, 1.602 **Snellen letters** contrast sensitivity for, 1.644 use in aculty measurement, 1.602 Sociocusis, 2.303. See also Noise-induced permanent threshold shift (NIPTS); temporary threshold shift (TTS) Solenoidal field, 5.221 Sound, 2, 101-2, 105 amplitude definition, 2.101 measurement of, 2,103 bandwidth, 2.102 complex sound, 2.102 detectability, 2.301-2.315 distortion, 2.105 frequency definition, 2,102 fundamental frequency, 2,102 of speech, 8,201 See also Frequency harmonics (overtones), 2,102 intensity acoustic reflex, 2.202 of familiar sounds, 2,103 loudness and, 2,601, 2,602 loudness discomfort level, 2,613 measurement of, 2.103, 2.104 specification of, 2,101 of speech, 8.203, 8.204 See also Loudness; sound level; sound pressure level localization of. See Auditory localization measurement of, 2, 102-2, 104 noise, 2.105. See also Noise period, definition, 2,101 phase, 2.102 definition, 2.101 propagation of, 2,101 pure tone, 2,102 rise/fall time, 2.102 sound level, definition, 2,104 sound power, 2,103 sound pressure, 2.103 sound pressure transfer function, 2.802 sound shadow, 2.801-2.803 spectral analysis, 2.102-8.202 speech acoustic analysis, 8.201, 8.202 intensity, 8,203, 8,204

.

1 M

wayeform, 2.102 waveform envelope, 2,102, 8,202 wavelength, 2,101 See also Audition; frequency; loudness; noise Sound level, 2,103 definition, 2.104 in prediction of speech intelligibility, 8,317 See also Sound pressure level Sound level meter, 2,104 Sound pressure level definition, 2.103 at detection threshold, 2.301. See also Auditory sensitivity loudness and, 2.601, 2.602, 2.605, 2.608, 2.609 of speech, 8.201, 8.203, 8.204 See also Sound level Sound pressure transfer function, 2,802 Sound shadow, 2,801-2,503 Sound spectrogram, 8,202 Space perception, adaptation of, 5.1101-5.1127 auditory rearrangement of space, 5,1101, 5,1127 background information and summary, 5.1101 definition, 5.1101 depth distortions, 5.909, 5.1101, 5.1121, 5.1124, 5.1125 devices for inducing, 5.1101, 5.1102 distance distortions, 5.1101, 5.1121, 5.1124 form distortions, 5.1101, 5.1124-5.1126 individual differences in, 5.1101 inversion of visual field, 3.209, 5.1114 left-right reversal of visual field, 3.209, 5.1114 loss of visual position constancy, 1.907, 3.209, 5.1101, 5.1120, 5.1124, 5.1126 methods of inducing, 5.1101, 5.1103 prismatic curvature, 5.1123 prismatic displacement, 5.1101, 5.1103-5.1113, 5.1119, See also Prismatic displacement, adaptation to size distortions, 3.209, 5,1101, 5.1122, 5.1124-5.1126 underwater distortions, 5.1101, 5.1124-5.1126 visual tilt, 5, 1115-5, 1119, See also Tilt adaptation See also Prismatic displacement, adaptation to; tilt adaptation Spaced practice, 5.1106, 9.402 Spatial acuity comparison of sensory modalities, 5.1001, 5.1102 touch, 3, 101, 3, 115 vision, 1.603-1.623. See also Visual acuity Spailal disorientation. See Motion illusions; self-motion illusions; visual position constancy: loss of **Spatial filtering** form perception and, 6.312, 6.314 geometric illusions and, 5, 107 orientation selectivity, 1.652 perceptual organization and, 6.302 spatial-frequency selectivity, 1.626, 1.631, 1.632, 1.650, 1.651 in target detection process, 1.652, 1.653 See also Contrast sensitivity; modulation transfer function; spatial tuning; spatiotemporal filtering; temporal filtering Spatial frequency adaptation, 1.651, 6.318 aftereffects, 6.318-6.320 apparent spatial-frequency shift, 6.319 with binocular suppression, 1,807 contrast sensitivity and, 1.628, 1.630, 1.635. See also Contrast sensitivity dark adaptation and, 1.410 discrimination of, 1.648, 1.649 Fourier transform, 1.219 flicker sensitivity and, 1.501, 1.508, 1.509

見る時代にい

form perception and, 5.107, 6.312, masking, 1.650 model of visual identification applied to, 1.655 modulation transfer function, 1.219 motion (velocity) perception and, 5.204 reaction time and, 9.103 spatial-frequency analysis, 1.218, 1.601 spatial-frequency cutoff, and pupil size, 1.218, 1.219 spatial-frequency selectivity, 1.650, 1.651 See also Size; spatial filtering Spatial interactions tactile, 3.301, 3.112, 3.119, 3.120 in masking, 3.110, 3.117, 6.511-6.515 with spatial surround, 3, 108, 3, 111 See also Tactile masking visual acuity and, 1.603, 1.607 contrast sensitivity and, 1.628, 1.640, 1.650, 1.652 orientation perception and, 1.607 stereoaculty and, 5,918, 5.922 See also Apparent motion; visual masking See also Spatial summation Spatial knowledge cognitive maps, 4.107 map learning, 11.222 map reading, 11,223 **Spatial localization** auditory, 2.801-2,817. See also Auditory localization compared to tactile, 5.1006 cross-modal vs. intra-modal, 3.301, 5.1010 with intersensory conflict, 5.1007-5.1009 in large-scale environments, 4.107 map reading, 11.222, 11.223 optimal modality for, 5,1002 tactile, 3.101, 3.115, 3.118, 3.119, 5.1006 visual, 5.601. See also Visual localization See also Apparent straightahead; egocentric localization Spatial pattern sensitivity, 1.601-1.655 acuity, 1.602-1.623. See also Visual acuity contrast discrimination, 1.646 contrast matching, 1,647 contrast sensitivity, 1.628-1.645. See also Contrast sensitivity flickering targets, 1,508, 1,509 measurement of, 1.602 models of, 1.653-1.655 orientation selectivity, 1.652 spatial-frequency adaptation, 1.651 spatial-frequency discrimination, 1.648, 1.649 spatial-frequency masking, 1.650 See also Contrast sensitivity; pattern perception; visual acuity **Spatial resolution** auditory, minimum audible angle, 2.804, 2.812, 2.º16 comparison of sensory modality, 5,1001, 5,1002 of display devices. See Image quality; optical imaging tactile, two-point threshold, 3.115, 3.301 visual, 1.603-1.623 depth resolution, 5.918-5.927, 5.929. See also Stereoacuity measurement of, 1,602 spatial separation difference thresholds, 1.609 See also Visual acuity See also Spatial localization; visual acuity **Spatial summation** cutaneous sensation magnitude, 3.112 temperature sensation, 3.121 visual detection, 1.305, 1.308, 1,403, 1,624 during dark adaptation, 1.408, 1.409

visual field location and, 1.305, 1.307

Spatial tuning kinesthesia, 3,322 vision, 1.650-1.655 See also Spatial filtering **Spatiotemporal filtering** visual apparent motion and, 5,404, 5,405 See also Spatial filtering; temporal filtering Spatiotemporal Interactions tactile perception apparent motion, 3,120 localization, 3,119 visual perception apparent motion, 3,119, 5,402-5,405, 5,407 flicker perception, 1.505-1.508 See also Spatial interactions; temporal interactions **Spectral analysis** light, 1,102 sound, 2, 102, 2, 104, 8, 202 speech, 8.202 visual patterns, 1,601 Spectral power distribution radiant energy (light), 1,102, 1,722 artificial illuminants, 1,102 CIE standard illuminants, 1,107 sunlight, 1,102 sound, 2,102 Spectral reflectance, 1.108 Spectral resolution comparison of sensory modalities, 5,1001 See also Color discrimination; pitch discrimination Spectral sensitivity (vision), 1.110, 1.302 duplicity model of, 1.302 luminous efficiency functions CIE standard functions, 1.110, 1.302 with different measurement techniques, 1,109 measurement methods, 1.109, 1.701 peak sensitivity, 1.102, 1.301, 1.304, 1.305 photopic (cone) vision, 1,110, 1,301, 1,302, 1,304, 1,305 range, 1.101, 1.102 scotopic (rod) vision, 1.110, 1.301, 1.302, 1.304, 1.305 See also Luminous efficiency Spectral transmittance 1,108 of ocular media, 1.202 Spectrum analyzer, 2.104 Spectrum envelope speech analysis and, 8.202 Spectrum level noise, 2.105 Spectrum locus chromaticity diagram, 1.702, 1.722 Speech acoustic properties duration, 8.201 frequency, 8,201 sex differences, 8.201 sound pressure level, 8.201, 8.203, 8.204 sex differences, 8,204 allophones, 8,206 altered. See Speech intelligibility: of altered speech articulation articulation index, 8.311 articulatory features manner of articulation, 8.205 place of articulation, 8.205 voicing, 8,205 coarticulation, 8,201 consonants

acoustic properties, 8.201 of American English, 8.206 cues and cue trading, 8,207 production of, 8,205 masking of, See Speech intelligibility methods of analyzing, 8.202 spectrogram, 8.202 spectrum envelope, 8.202 phonemes of American English, 8.206 definition, 8,206 production of, 8.205 sound pressure level of, 8,203 phones, 8,206 definition, 8,206 pronunciation latency pronunciation typicality and, 8,209 word list length and, 8.208 words vs. pseudowords, 8,209 pronunciation time number of syllables and, 8,208 practice and, 8,210 semantic content and, 8.210 word list length and, 8,208 vowels acoustic properties, 8,201 of American English, 8.205 production of, 8,205 See also Speech intelligibility Speech intelligibility age and, 8.304, 8.315, 8.401 of altered speech compressed, 8,404 expanded, 8.404 filtered, 8.302, 8.307, 8.401 frequency-shifted, 8,403 interrupted, 8,401, 8,402 overlapping, 8.401 peak-clipped, 8.304, 8.312, 8.313 phase-shifted, 8.312, 8.314 retarded, 8,404 reverberated, 8,401 speeded, 8.401, 8.404 methods for improving intelligibility of masked speech, 8.312 methods for predicting speech intelligibility articulation index, 8.317 noise criteria contours, 8.317 sound level weighting, 8.317 speech interference level, 8,317, 8,318 of noise-masked speech earplug use and, 8.304, 8.316 factors affecting, summarized, 8.304 interaural phase and, 8.304, 8.314, 8,315 message set size and, 8.304, 8.309 noise frequency and, 8.304, 8.306 peak clipping and, 8.304, 8.313 signal-to-noise ratio and, 8.304, 8.305, 8.306 with speech vs. noise mask, 8.304, 8.307 vocal force and, 8.304, 8.310 word frequency and, 8.304, 8,308 word length and, 8.308 number of syllables and, 8,301 sentences vs. words, 8.301 of speech-masked speech filtering and, 7.209, 7.211, 8.307 interaural relations and, 7.209, 7.211, 8.307 message content and, 7.208, 7.211, 8.304

message frequency spectrum and, 7.211, 8.304 number of masking voices and, 8,304, 8,306 relative message intensity and, 8,307 sound source location and, 7,209, 7,210, 8,304 speech vs. noise mask, 8-304, 8.307 See also Selective listening stress pattern and, 8,301 visual cues and, 8,303 See also Voice signals Speech Interference Level, 8,317, 8,318 Speech recall with noise masking, 8.311 Speed-accuracy tradeoffs, 9,105 choice reaction time, 9,105, 9,114, 9,116 noise exposure and, 10.305 typing, 9,303 Spherical aberration, 1.203, 1.211 pupil size and, 1.203 Spherical refractive errors, 1.204 SPL. See Sound pressure level Square-top multicavity filter. 1.108 Square-wave jerks (of the eye), 1.914 Stacked controls, 12,420 Staircase method, 1.656 Standard colorimetric observer CIE 1931, 1.722 CIE 1964 10-degree, 1.722 **Standard illuminants** color appearance and, 1,710 spectral energy distribution, 1.107 Stapedius muscle, 2.202 Stapes, 2,201, 2.202 **Startle reaction** performance effects, 10.301 State anxiety, 7.802, 7.803 Static-position sense, 3,301, See also Kinesthesia Statoconial membrane, 3.201, 3.202 Status lights, 7,106, 7,107, 7,116 Step-by-step brightness matching, 1,109 Step cycle time, 9.306 Stereoacuity, 5.917-5.929 adjacent contours and, 5.918, 5.922 compared with vernier acuity and real depth acuity, 5.929 definition, 5.917 exposure duration and, 5.918, 5.926 factors affecting, summarized, 5.918 field of view and, 5.918, 5.923 luminance and, 5.918, 5.919 measures of, 5.917 with moving targets, 5,918, 5,925 relative disparity and, 5.918, 5.921, 5.927 target orientation and, 5.918, 5.924 with telestereoscope, 1.812 with underwater viewing, 5,1124 with vertical retinal image disparity, 5.927 viewing distance and, 1.615, 1.918 visual field location and, 5.918, 5.920, 5.927 Stereocilia, 3.201, 3.202 Stereognosis, 3.101. See also Haptic perception Stereogram, 5.914, 5.915 Stereokinetic effects, 6.316 Stereopsis. See Stereoscopic vision Stereoscope, 1.812 Stereoscopic displays, 1.812, 5.914, 5.915 See also Three-dimensional displays Stereoscopic vision, 5.904-5.931 anomalous cases

And the second s

dynamic visual noise stereophenomenon, 5.218 with Interocular luminance differences (Pulfrich effect), 5.933 with Interocular magnification differences geometric effect, 5.909 induced effect, 5.906, 5.909 with interocular time delay (Mach-Dvorak effect), 5.933 color stereopsis, 1.209, 5.934, 5.1102 depth threshold, 5,918-5,927, 5,929. See also Stereoacuity display methods, 5.914, 5.915 duration thresholds, 5,935 horopter, 5,910 hysteresis effects, 5.937 limiting interocular differences, 5.931 limits of depth perception with, 5.930 functional limits as depth cue, 5.901, 5.904, 5.905 minimum stimulus conditions, 5.932 motion in depth. See Motion in depth from orientation disparity, 5.908 Panum's limiting case, 5,932 patent stereopsis, 5.930 perceived depth magnitude, 5,916 qualitative stereopsis, 5.930 retinal image disparity, 5.905-5.909 stereoncuity, 5.918-5.927, 5.929 tests of, 5.917 with vertical disparity, 5.906, 5.928 See also Binocular vision; depth perception; motion in depth; stereoacuity Stevens' power law, brightness, 1.720 discomfort during vibration, 10.428 See also Power law of practice **Stiles-Crawford effect** for brightness, 1.106, 1.111 for color, 1.707 Stimulant drugs as stressor, 10.202 Stimulus interactions. See Masking; spatial interactions; spatiotemporal interactions; temporal interactions Stimulus-response compatibility reaction time and, 9,110, 9,114-9,116, 9,119 Stockholm 9-point scale for workload measurement, 7,708 Stockholm 11-point scale for workload measurement, 7,709 Straightahead. See Apparent straightahead Street figures, 4.106 Stress, 10.101-10.104 behavioral indicators of, 10,202 classes of, 10.102, 10.103 conceptualizations of, 10, 101, 10, 102 general adaptation syndrome, 10, 101, 10, 102 measurement of, 10.102, 10.201, 10.202 performance effects, See Stressors stress variables, classification of, 10.103 theories of, 10.101 See also Arousal; drive; motivation Stressors acceleration, 10,901-10.906 alcohol, 10,202, 10.805 anxiety, 7.802, 7.803, 10.202 caffeine, 7.804 classes of, summarized, 10.103 cold, 10.602 cyclical/schedule variations, 10,701-10.714 drugs, 10.102, 10.103, 10.202, 10.805

Stressors (continued) fatigue, 10.102, 10.201, 10.202, 10.801, 10.805 heat, 10.202, 10.601, 10.805 incentive, 10.202, 10.805 memory and, 10.202, 10.601 noise, 10.202, 10.301-10.316, 10.805 performance effects, summarized, 10.202, 10,805 for introverts vs. extroverts, 7.804 schedule shifts, 10.710, 10.712, 10.713 sleep deprivation, 10,202, 10,802-10.811 time of day, 10.702-10.708, 10.805 vibration, 10.401-10.435 See also individual stressors Strohoscopic motion, 5.404. See also Apparent motion Stroop effect, 8,106, 9,118 Subilization, 7,523 Subjective color, 1.719 Subjective contours, 6.314 Subject-relative motion, 5.201, 5.202, 5.209. See also Motion perception Subsidiary task paradigm, 7,718. See also Workload measurement Subtractive color mixture, 1.723 Suffix effect acoustic memory, 4,102 Supervisory control, 7.301-7,310 advantages over manual control, 7,301 allocation of functions between human and computer, 7.301, 7,304, 7,307-7,309 background information, 7.301 decision making and, 7.301, 7.303, 7.310, 7.311 defined, 7.301 fault detection, diagnosis, and repair, 7.304, 7.305 hierarchical models, 7.307-7.309 information-processing aspects, 7.301 inner-loop vs. outer-loop control, 7.303, 7.305, 7.306 in-the-loop vs. out-of-the-loop control, 7,304 models of, 7,301, 7,309 hierarchically structured control models, 7.303 optimal estimation model, 7,310 research settings for studying, 7.312 sampling behavior during process-control monitoring, 7,302 training for, 7.306 See also Automation; monitoring Surround spatial effects on cutaneous sensitivity, 3, 101, 3, 107, 3, 108, 3.111 spatial effects on temporal sensitivity, 1,506 See also Spatial interactions Surroundedness figure-ground relations and, 6.301 Switches. See Controls: types of Symbol, screen. See Alphanumeric displays; CRT displays Symmetry Gestalt grouping principle of, 6.301 Synergy motor pattern, 3.326 System dynamics. See Manual control: control dynamics System feedback negative, 9.506, 9.507 positive, 9.507, 9.527 system stability and, 9.506, 9.507, 9.527 System lag control order and, 9,519 phase lag, 9.502, 9.504, 9.507 time delay, 9.502, 9.504, 9.507 tracking performance and, 9.504, 9.509, 9.516-9,518, 9.522

System order, 9.519 break frequency, 9.519 tracking performance and, 9.516, 9.520, 9.521, 9.528, 9.536 System stability, 9.509, 9.519 as control goal, 9,508, 9.511 feedback and, 9,506, 9,507, 9,527 System transfer function, 9.504, 9.506 **Tactile** acuity two-point resolution, 3, 101, 3, 115 Tactile displays, 3.105, 6.501, 9.538 **Tactile** masking backward, 3.117, 6.505, 6.511, 6.513-6.515 forward, 3.117, 6.505, 6.511, 6.513-6.515 pattern masking factors affecting, summarized, 6.511 interstimulus-onset interval and, 6.505, 6.511, 6.514, 6.515 mask duration and, 6.511, 6.513 metacontrast, 6.515 nonoverlapping mask, 6,515 presentation mode and, 6.514 target-mask distance and, 6.511, 6.512 target-mask sequence and, 6.514 type of mask and, 6.513 pulse masking, 3.101, 3.110, 3.117 Tactile memory, 4.108 **Tactile** perception apparent movement, 3,101, 3,120 code learning, 6.510 discrimination intensity, 3.109, 3.110, 5.1001 with concurrent visual stimulation, 5.1001 illusions, 3.101, 3.120 localization, 3,101 illusory displacement, 3,118, 3,119 precision of, 3,115 of pulse pairs, 3,118, 3,119, 5,1006 compared to auditory localization, 5,1006 pattern perception display modes, 6.501 pattern discrimination, 5,1017, 6,509 pattern identification body site differences, 6.503 character height and, 6.502, 6.506 display mode and, 6,502, 6,503 display width and, 6.502, 6.507 exposure duration and, 6.502, 6.504 factors affecting, summarized, 6,502 intensity and, 6.502, 6.504 with masking, 6.505, 6.511-6.515, See also Tactile masking tactile vs. visual, 6.508 pattern discrimination, 5.1017, 6.509 temporal patterns, 5,1017, 6,509 stereognosis, 3,101 See also Haptic perception Tactile sensitivity. See Cutancous sensitivity Tactile tracking, 9.501, 9.538 **Tactual perception** modes of, 6.601 See also Haptic perception; kinesthesia; tactile pattern perception Tapping rate, 9.301, 9.302, 9.304 **Target acquisition** air-to-air, 7.606, 7.610, 7.612, 7.613 air-to-ground, 7.605, 7.607

with alerted vs. unalerted search, 7.613

atmospheric conditions and, 7,601, 7,602 atmospheric modulation transfer function, 7.601 collision avoidance, 7.613 crossing angle and, 7.613 in CRT displays, 7,698 factors affecting, summarized, 7.614 display gain and, 9.514 field of view and, 7.614 gray levels and, 7.604, 11,119 models of ADM, 7,607 CRESS/SCREEN, 7.607 DETECT II and III, 7,607 GRC, 7.606, 7.607, 7.611 Hammill/Sloan, 7.606, 7.611 Heap's visual carpet, 7.605 Koopman/Lamar, 7.606, 7.609, 7.611 **MARSAM II, 7.607** multiple regression, 7.608 POE, 7.606 Rand, 7.606 threshold "detection lobe," 7,610 VIDEM, 7.611 **VISTRAC, 7,607** search time prediction, 7,608 sighting range correlation of performance with visual tests, 7.612 prediction of, 7,605, 7,611 nomographs, 7.602, 7.603 target contrast and, 7,602, 7,603, 7,605-7,608 target size and, 7.602, 7.603, 7.605-7.608, 7.610 vehicle recognition, 11.104, 11.105 visual field location and, 7.606, 7.610 See also Auditory localization; target detection; target recognition; vigilance; visual localization; visual search **Target** detection during acceleration, 10,901, 10,904 with binocular suppression, 1.807 factors affecting, summarized, 1.624 glare and, 10.501 gray levels and, 7.604, 11.119 intersensory interactions in, 5,1003-5,1005 models of for applications environments, 7,606, 7,609, 7,610, See also Target acquisition: models of theoretical continuous-function models, 1.654 threshold models, 1,653 probability summation and, 1,814 psychometric functions, 1.657 selective adaptation and, 1,626 target spatial dimensions and, 1.624, 1.625 uncertainty effects, 1.624, 1.627 See also Target acquisition; target recognition; vigilance; visual search; visual sensitivity **Target recognition** in CRT displays contrast and, 11.107 image motion and, 11,105 resolution and, 11,104, 11,107 size and, 11,104 in real-world scenes, 7.526 See also Pattern perception; target acquisition; target detection; visual search **Task analysis** in human error prediction, 7.103 **Task difficulty**

N.S.

1

ŧ.

いいのにいたけい日本なる時になったいというというというというという

44

1

control system dynamics and, 9,522 subjective perception of, 7.705, 7.708, 7.710 workload measurement and, 7.705, 7.708, 7,710, 7.715 **Task execution time** keystroke model, for human-computer interaction, 11.306 Taste, sense of basic characteristics, 5,1001 compared to other sensory modalities, 5,1001 Technique for Human Error Rate Prediction (THERP), 7.102, 7.103 Telephone keysets, 12,406, 12,410 Telescope image luminance with, 1,105 useful visual field, 1.207 Telestereoscope, 1.812, 5.1101, 5.1102, 5.1121 Television displays. See CRT displays; video displays Temperature sensitivity, 3, 101, 3, 121-3, 124 adaptation, 3.101, 3.123, 3.124 body site differences, 3, 101, 3, 121 to cold, 3.101, 3.122-3.124 methods of stimulation, 3,101 neural basis, 3.101 rate of temperature change and, 3, 101, 3, 122 sensation magnitude of heat and cold, 3.101, 3.124 size of stimulation area and, 3,121 temperature discrimination, 3.123 to warmth, 3.101, 3.121-3.124 See also Body temperature; cold; heat **Template theory** pattern recognition, 6.321 Temporal contrast sensitivity, 1.503, 1.505, 1.506, 1.508, 1.509 model for predicting, 1.513 See also Temporal modulation sensitivity; temporal perception **Temporal filtering** visual processing and, 1.513 **Temporal interactions** auditory sensitivity, 2.306, 2.312, 2.313 pitch perception, 2,709 tactile pattern masking, 6.511, 6.513-6.515 tactile sensitivity, 3,117 See also Temporal summation **Temporal modulation sensitivity** auditory gap detection, 2.502 sensitivity to amplitude modulation, 2.501 visual flicker sensitivity, 1.501-1.510 model of temporal sensitivity, 1,513 See also Flicker sensitivity See also Temporal perception Temporal order. See Order perception **Temporal perception** detection of auditory-visual asynchrony, 5.1021 duration perception, 2.503, 2.504, 5.1019 order perception, 5.1022, 6.407, 6.408 temporal pattern perception, 5,1002, 5,1017, 5,1018 coherence vs. fission in auditory sequences, 6.403 detection of pattern changes, 6.406 optimal modality for, 5,1002 pattern discrimination, 5.1017, 6.406 pattern reproduction, 5,1017, 5,1018 temporal rate judgment, 1.510, 5.1020 See also Temporal modulation sensitivity **Temporal summation** auditory detection, 2.311, 2.312 electrocutaneous stimulation, 3.107, 3.125

Temporal symmation (continued) loudness, 2.601, 2.607, 2.610 vibrotactile stimulation detection, 3,107 pattern masking, 6.505 perceived magnitude, 3.113 visual detection, 1.305, 1.402, 1.512, 1.624 during dark adaptation, 1,409 See also Temporal interactions **Temporary threshold shift (TTS)** acoustic reflex and, 2,202 factors affecting, summarized, 10,311 noise duration and, 2,301, 10,311 noise intensity and, 2.301, 10.311, 10.312 noise spectrum and, 10,311, 10,313 recovery time, 10.311, 10.312 See also Hearing loss; noise-induced permanent threshold shift (NIPTS) Text comprehension aids to review questions, 8,126 summaries and advance organizers, 8,127 with concurrent task, 8.120 syntactic structure and, 8,124 displays. See Alphanumeric displays; person-computer dialogue: screen displays engineering of, 8, 101, 8, 129 memory aids to review questions, 8.126 summaries and advance organizers, 8,127 inferences made during reading, 8,125 information ordering and, 8,123 schema theory of, 8.128 readability measurement, 8,129 during whole-body vibration. See Vibration See also Person-computer dialogue; reading; visual language processing Texture gradient Renth perception and, 5,116, 5,901 Mirceived slant and, 5, 105, 5, 116 shape specification and, 5,105 **Texture perception** interaction of audition and touch, 5,1005 optimal modality for, 5.1002 roughness perception, 6.603-6.606 See also Pattern perception Thermal adaptation, 3, 123, 3, 124 **Thermal detector** for radiant energy, 1.108 THERP (Technique for Human Error Rate Prediction), 7.102, 7.103 Thouless ratio, 1.712 Three-dimensional displays, 5,914, 5,915 for stereoacuity testing, 5.917 See also Binocular displays; depth cues; depth perception; motion in depth; stereoscopic displays; stereoscopic vision Threshold absolute, 1.656 difference, 1,656 measurement of, 1.656, 1.657 See also specific sensory dimensions **Threshold models** visual detection, 1.653 Throat microphone, 8,312

Till, 5.115-5.119 illusory, 5.805 with centrifugation (oculogravic illusion), 5,505 with visual field rotation, 5,501, 5,801 tilt aftereffect, 5.805 tilt contrast, 5.805 See also Body tilt; orientation perception; slant perception; tilt adaptation; visual horizontal; visual vertical Tilt adaptation, 5.1101, 5.1115-5.1119 acquisition function, 5.1116-5.1119 compared with adaptation to prismatic displacement, 5,1119 with constant vs. incremental tilt exposure, 5,1101, 5,1115, 5,1118 decay function, 5,1116, 5,1119 devices producing tilt, 5,1102 factors affecting, summarized, 5.1115 interocular transfer, 5,1116, 5,1117 rotation magnitude and, 5,1115, 5,1117 tilt in depth, 5,1121 Timbre, 2.102 auditory grouping and, 6,401 discrimination of, 7.206 sound localization and, 2,801 **Time constant** manual control systems, 9,519 **Time delay** control systems. See System lag interaural, See Interaural differences in manual control, 9.502, 9.504, 9.507, 9.509 Time differentiation, 9.505 Time estimation. See Duration perception **Time integration**, 9,503 **Time-intensity tradeoff** apparent motion, 5,403 auditory localization, 2.809 See also Temporal summation Time lag. See System lag **Time of collision** judgment of, 5.213, 5.214 Time of day physiological and performance effects. See Circadian rhythms; cyclical variations Time perception. See Duration perception **Time to collision** judgment of, 5.213, 5.214 **Time zone shifts** physiological and performance effects, 10.710, 10.713 Titmus stereo test, 5.917 **TNO test** stereoscopic vision, 5.917 Toggle switches. See Controls: types of Tonal afterimage, 2.710 Tone, 2.102 **Tone sequences** grouping of, 6,401 attentional set and, 6.403 ear dominance and, 5,404 by ear of input, 6.401, 6.404 by frequency, 6.401, 6.402 by frequency separation, 6.401, 6.403, 6.404 by presentation rate, 6.401, 6.403 order perception in, 6.407, 6.408 pattern recognition in, 5.1018 See also Auditory perception; pattern perception **Tonic neck reflex** weight lifting and, 3,326 **Tonic vibration reflex**, 3.315

Torsional eye movements, 1.956-1.959 countertorsion, 1.957-1.959 cyclofusional eye movements, 1,956, 5,803 extorsion, 1.905 false torsion, 1,905 with head tilt, 1.901, 1.958, 1.959, 5.803 with interocular rotation differences, 1,956 intorsion, 1.905 judgment of visual vertical and, 5.801 perceived visual orientation and, 5,803 torsional drift, 1,959 true torsion, 1,905 with visual field rotation, 1.956, 5.803 See also Eye movements Torsion-pendulum equation, 3.202, 3.203 Torsion swing, 3,205 Touch anatomic correlates, 3,101 basic characteristics, 5,1001 compared to other sensory modalities, 5,1001, 5,1002, 5,1017, 5.1018 See also Cutaneous sensitivity; haptic perception; tactile localization; tactile masking; tactile pattern perception Touch screens, 12,423 Trackball controls, 12, 101, 12, 422 Tracking auditory, 9.538 cutaneous, 9,538 eye movements, See Pursuit eye movements; smooth pursuit eye movements manual control definition of task, 9,508 performance. See Manual control vestibular, 9.538 See also Compensatory tracking; pursuit tracking Tracking eye movements. See Pursuit eye movements; smooth pursuit eye movements Tracking in depth, 1.949. See also Vergence eye movements Training. See also Compensatory tracking; pursuit tracking for supervisory control, 7.306 transfer of, 8.120, 9.517 for vigilance tasks, 7.416 See also Learning; practice Trait anxiety, 7.802, 7.803. See also Anxiety Transfer function. See Modulation transfer function; system transfer function Transfer of training, 8.120 Transmission lag. See System lag **Transverse** plane definition, 5.701 Trapezoidal window illusion, 5,113 Tremor. See Eye tremor Triangular waveform, 2.102 Triangulation, 11.222 Trichromacy, 1.102, 1.702, 1.722, 1.726 Trichromatic coefficients, 1.722 Tristimulus values, 1.702, 1.722 Tritan, 1.726 Tritanomaly, 1.705 Tritanopia, 1.705, 1.707, 1.726 Troland, 1.106 Tropia, 1.809 TTS. See Temporary threshold shift Turning illusions, 1.923, 1.930, 3.210 TV displays. See CRT displays; video displays Two-alternative forced-choice procedure, 1.657 **Two-click threshold**, 6.408

بر ديد

19.1

Two-handed reaching, 9,202. See also Movement, targetdirected **Two-point resolution** touch body site differences, 3, 101, 3, 115 definition, 3.101 measurement methods, 3,105 Tympanic membrane, 2.201 Typing, 9.303, 12,407, 12,408, See also Data entry Typography. See Fonts Ultradian rhythms, 10.102, 10.701, 10.703, 10.709. See also **Cyclical** variations **Ultraviolet** radiation visual pathology and, 1.102 Unannunciated displays, 7.117 Unburdening, 9,520, 9,528 Uncertainty contrast uncertainty, 1,627 position uncertainty, 1.624, 1.627, 7,221 spatial-frequency uncertainty, 1.624, 1.627 target detection and, 1,624, 1,627 **Underwater listening** auditory sensitivity and, 2.301, 2.304 distortion of sound, 5.1101, 5.1124-5.1126 sound localization and, 5,1124 Underwater motor skills, 9.207 Underwater movement time, 9,207 **Underwater viewing** adaptation to, 5,1101, 5,1125, 5,1126 diving experience and, 5,1101, 5,1125, 5,1126 judgment of distance and, 5,1124-5,1126 judgment of visual vertical and, 5,801 optical and perceptual distortions of, 5.1101, 5.1124, 9,207 size distortions and, 5.1124-5,1126 Undifferentiated attention, 7.201, 7.204. See also Attention Uniform-chromaticity scale (CIE), 1.722 Uniform lightness scale, 1.721 **USAF** tri-bar use in acuity measurement, 1.602 Utricles, 3.201, 3.202 eye movements and, 1.957, 1.958 Utrocular discrimination, 1.811 UV radiation. See Ultraviolet radiation Vanishing point in linear perspective, 5.105, 5,115 Vection circularvection, 1.924, 5.503, 6.304 displays producing, 5,501 factors affecting, summarized, 5.503 linearvection, 5.503, 6.304 aftereffects, 5.707 detrimental effects of, 5,707 displays producing, 5.501 postural stability and, 5,707 See also Self-motion illusions Vectograph, 5,914 Vector model of visual identification, 1.655 Vehicle recognition in CRT displays, 11.104, 11.105 See also Target acquisition; target recognition Velocity control, 9.519, 9.520. See also First-order system Velocity perception (visual) discrimination of velocity, 5.203 illusions of velocity during tracking eye movements, 5,215, 5.217

Velocity perception (visual) (continued) Aubert-Fleishl paradox, 5,217 Filchne illusion, 5.215, 5.217 pendular-whiplash illusion, 5,217 rebound illusion, 5.217 misperception due to vestibular adaptation, 3.210 perceived velocity, 5.203 context and, 5,210 field size and, 5.203, 5.210 reference stimuli and, 5,210 velocity transposition, 5.210 visual field location and, 5.204 velocity threshold, 5,203 exposure duration and, 5,203, 5,207 factors affecting, summarized, 5,203 frequency of oscillatory motion and, 5.211 illumination level and, 5.203, 5.207 static reference stimuli and, 5.203, 5.209 visual field location and, 5,203, 5,204, 5,206 See also Motion perception Ventriloquism effect, 5,1007, 5,1009 Verbal comprehension. See Text: comprehension of Verbal protocols analysis of human-computer interactions, 11.307 Verbal recall. See Memory Vergence eye movements, 1,950-1,955 accommodation and, 1.231 accommodative vergence, 1.953 convergence angle, 1.808 definition, 1.808, 1.905 duration, 1.950, 1.953 fusional factors affecting, summarized, 1,950 interocular response asymmetry, 1.954 interocular target differences and, 1.915, 1.952 lateral disparity elicited, 1.949-1.952, 1.954 disparity compensation, 1.954 disparity limits, 1.950, 1.952 to peripheral stimuli, 1.954 persistence of, 1.951 vertical-disparity elicited, 1.950, 1.952, 1.954, 1.955 disparity compensation, 1,954 disparity limits, 1.950, 1.952, 1.955 See also Torsional eye movements: cyclofusional eye movements gain, 1.949 phase lag, 1.949 phoria, 1,809, 1,810 tracking in depth, 1.949 velocity, 1.906, 1.954 See also Eye movements; visual fixation Verhoeff stereopter, 5.917 Vernier acuity as acuity measure, 1.602 compared with other measures, 1.602 apparent motion and, 5,220 compared with stereoacuity and real depth acuity, 5.929 rotary motion and, 5.220 spatial masking and, 1.607 target orientation and, 5.801 target segment onset asynchrony and, 1.610 two-dot acuity, 1.608 See also Visual acuity Vernier offset misperception due to target motion, 5.220 See also Vernier acuity Version eye movements, 1.905. See also Eye movements

Vertical-horizontal illusion haptic, 5.110 visual, 5.106 Vertical misalignment. See Binocular image registration; vernier offset; vertical retinal image disparity Vertical retinal image disparity adaptation to, 5,906 with aniscikonia, 5,906, 5,909 definition, 5.906 depth perception and, 5,906, 5,927, 5,928 with image magnification in one eye, 5.906, 5,907 with image rotation in one eye, 5.906, 5.907 induced effect, 5,909 limits for single vision, 5,912 stereoacuity and, 5.927 vergence eye movements in response to, 1.950, 1.952, 1.954. 1.955, 1.959 See also Lateral retinal image disparity Vertigo after aircraft spin, 1.921 after body rotation, 1.923, 3.210 Coriolis effects, 3.206, 3.209, 3.210, 5.503 elevator illusion, 3.210, 5.504, 5.505 oculogyral illusion, 1.921, 3.209, 3,210 See also Self-motion illusions; vestibular illusions; visual position constancy; loss of Vestibular ataxia, 5.704 Vestibular canals. See Semicircular canals Vestibular displays, 9.538 Vestibular illusions Aubert effect, 3.210, 5.804 Coriolis effects, 3.206, 3.209, 3.210, 5.503 elevator illusion, 3.210, 5.504, 5.505 illusory tilt of body, 1.930, 3.210, 5.505, 5.708 unperceived tilt, 3.210 of visual objects, 3,210, 5,505, 5,804 inversion illusion, 3.210, 5.709 Müller effect, 3.210, 5.804 oculogravic illusion, 3.210, 5.505 oculogyral illusion, 1.921, 3.209, 3.210 postrotary sensations, 1.923, 1.930, 3.210 turning illusions, 1.923, 1.930, 3.210 unperceived acceleration, 3.210 unperceived constant velocity, 3.210 unperceived tilt, 3.210 Vestibular nystagmus, 1.918-1.923, 1.928-1.930 attention and, 1.929 duration, 1.930 fixation conditions and, 1.922, 1.929 gain, 1.917, 1.920, 1.928 with magnifying spectacles, 3.209 latency, 1.930 with optical reversal of visual field, 3.209 peak frequency, 1.919, 1.929 postrotary, 1.918, 1.921, 1.923, 1.930, 1.958, 3.209 factors affecting duration of, summarized, 1,923 quick phase, 1.922 velocity of, 1,922 secondary, 1.930 slow phase, 1.922 velocity of, 1.919-1,922 time course, 1,922 with aircraft spin, 1.921 vestibular adaptation and, 3,209 visual suppression of, 1.918-1.920 factors affecting, summarized, 1.920 See also Eye movements; nystagmus; vestibulo-ocular reflex

يم. در

Vestibular sense basic characteristics, 5,1001 compared to other sensory modalities, 5,1001, 5,1002 See also Vestibular sensitivity; vestibular system Vestibular sensitivity adaptation, 3,209 to angular (rotary) acceleration detection threshold, 3.208 sensation magnitude, 3,207 to linear acceleration detection threshold, 3.207 sensation magnitude, 3.208 methods of studying linear acceleration, 3,206 rotary acceleration, 3,205 Vestibular system, 3,201-3,210 adaptation, 3,209 aftereffects, 3.210 anatomy and physiology, 3.201-3.203 ataxia, 5.704 eye-movement control and, 1,957-1,960, See also Vestibular nystagmus; vestibulo-ocular reflex functions, 3,201 habituation, 3,209 illusions involving. See Vestibular illusions labyrinthine disease, effects of, 5.503, 5.702, 5.704, 5.709 otolith organs, 3,201 dynamics, 3.202 postural stability and, 5,702, 5,704 recalibration, 3.209 semicircular canals, 3,201 dynamics, 3.203, 3.204 stimulus for, 3.201-3.203 See also Vestibular sense; vestibular sensitivity Vestibular tracking, 9.538 Vestibulo-ocular interaction, 1.957-1.960 Vestibulo-ocular reflex, 1.906 control-systems-analysis model of, 1.910 degree of compensation for head rotation, 1,913 disruption of visual acuity, 10,902 eye-head coordination during vibration and, 10,418 factors affecting, summarized, 1.917 gain of. factors affecting, summarized, 1.917, 1.926 with visual distortion, 1.927 phase lag with visual distortion, 1.927 recalibration, 1.927 vestibular adaptation and, 3.209 See also Eye movements; vestibular nystagmus Vibration, 10.401-10.435 of aircraft, characteristics of, fixed wing, 10,403 rotary wing, 10.404 background information and summary, 10,401 of head, 10,406 of helmets, 10.419 low-frequency, 10,425, 10,426 measurement and representation of, 10,402 multi-axis, 10.409, 10.412 of muscles heaviness and, 3.301 perceived limb position and, 3.301, 3.303, 3.314, 3.315 perceived muscle force and, 3.303, 3.325 performance effects of whole-body vibration contrast sensitivity, 10.433 data entry, 10.424

11 T

display reading character font and, 10,415 character shape and, 10.409, 10.435 character size and, 10.409, 10.413, 10.435 character spacing and, 10,409, 10,414, 10,435 direction of vibration and, 10.409, 10.412 display collimation and, 10,417 helmet-mounted displays, 10,420 luminance contrast and, 10,409, 10,416 spatial-frequency content and, 10.435 vibration amplitude distribution and, 10,409, 10,412 vibration frequency and, 10,409, 10,411 viewing distance and, 10,409, 10,417 manual control tasks control dynamics and, 10,409, 10,422, 10,425 control gain and, 10.423 control sensitivity and, 10,409, 10,423 control type and, 10,409, 10,423 factors affecting, summarized, 10.409 model for predicting, 10,421 vibration duration and, 10,434 vibration frequency and, 10,422, 10,425 minimum vibration for visual effects, 10,410 observer vs. display vibration, 10.411, 10.412 summary of, 10.401, 10.409 visual blur, 10,410 visual sensitivity, 10.427, 10.433 of skin roughness perception and, 6,606 See also Vibrotactile sensitivity transmission of through body factors affecting, summarized, 10,406 to eyes, 10,406, 10,408 to head, 10.416 horizontal seat vibration, 10,408 vertical seat vibration, 10,407 to helmets, 10,419 through scats, 10.405, 10.406, 10.431, 10.432 vibration isolation effectiveness of seats compared, 10,432 of vehicles, 10,405 of visual display legibility and, 10,411, 10.412 whole-body, 10,406-10,424, 10,431-10,435 discomfort magnitude model for predicting, 10,429 vibration frequency and, 10,428 exposure limits for health and safety, 10.430 motion sickness due to, 10.425, 10.426 vibration perception thresholds, 10,427 Vibrotactile code learning, 6.510 Vibrotactile displays, 3.105, 6.501 Vibrotactile pattern perception. See Tactile pattern perception Vibrotactile sensitivity, 3.101, 3.106-3.114, 3.116-3.120 body site differences, 3.101, 3.106 exposure duration and, 3,107 intensity discrimination (intensity difference threshold), 3,109 with masking, 3.110 localization, 3.118, See also Tactile localization masking and, 3, 101, 3, 110, 3, 117 neural basis, 3.101-3.104 sensation magnitude, 3.101, 3.111 adaptation and, 3.116 magnitude enhancement, 3.101, 3.114 magnitude summation, 3.101, 3.112, 3.113 spatial interactions, 3.101, 3.108, 3.111, 3.117 spatial summation, 3,112

Vibrotactile sensitivity (continued) spatiotemporal interactions, 3, 101, 3, 118 stimulation methods, 3,105 with surround vs. no surround, 3, 101, 3, 107, 3, 108, 3, 111 temporal interactions, 3, 101, 3, 113, 3, 114, 3, 117 temporal summation, 3, 101, 3, 107, 3, 113 vibration frequency and, 3, 108, 3, 301 See also Cutaneous sensitivity; pressure sensitivity (skin); tactile localization VIDEM model prediction of aircraft detectability, 7.611 Video displays acuity for moving targets in, 1,618, 1,620 differences from natural optic array, 11.218 motion portrayal in, 5,221, 5,401 simulation of self-motion and depth in, 5,502 target differentiation in, 11.221 See also CRT displays; information portrayal Vieth-Müller circle, 5,910 Viewing distance accommodation and, 1,224, 1,228-1,231 pupil size and, 1.234 stereoacuity and, 1,615, 5,918 visual acuity and, 1.603, 1.615, 1.616 Viewing time. See Exposure duration Vigilance, 7,401-7,419 arousal and, 7,401 attention and, 7.401 background information, 7.401 boredom and, 7,417 cyclical variations in performance, 10.706, 10.709, 10.711 decision criterion in, 7,401, 7,405 definition of task, 7.401 distinguished from monitoring and visual search, 7.401 edge effect, 7.407 feedback and, 7.416 heat exposure and, 10,601 Incentives and, 7.411, 7.416 instructions and, 7.415, 7.416 measurement methods adaptive task technique, 7.402, 7.410 summary of, 7.402 noise exposure effects, 10.302-10.304 observer characteristics affecting sex differences, 7,413, 7,418 summary of, 7.413 personality and, 7,413, 7,804 practice and, 7.414, 7.416 reaction time patterns in, 7,404 receiver operating characteristic (ROC), 7,402, 7,405, 7,420 research in, 7.401 response bias in, 7.401, 7.405 signal characteristics affecting discriminability, 7.408 modality, 7.406, 7.409, 7.411, 7.413 redundancy, 7.406, 7.409 spatial location, 7.406, 7.407, 7.411 summary of, 7.406 signal detection theory applied to, 7.401, 7.405 sleep deprivation effects, 10.802, 10.806, 10.809, 10.811 time on task and, 7.401, 7.403 task characteristics affecting cumulation of information from sequential events, 7.412 intertask correlations, 7.419 summary of, 7.411 time on task and, 7.401-7.403, 7.407-7.409, 7.414, 7.417, 7.418

training methods for, 7.416 vigilance decrement, 7,401, 7,403 See also Monitoring: target acquisition: target detection: visual search Vignetting, 1.207 Villalobos Colour Atlas, 1.723 Viscosity perception, 6,611 Visibility. See Contrast sensitivity; target acquisition; target detection; visual sensitivity Visible spectrum, 1,101 Vision acuity, 1.603-1.623 basic characteristics, 5,1001 binocular vision, 1,801-1,813 color vision, 1.701-1.726 compared to other sensory modalities, 5,1001, 5,1002, 5,1017, 5,1018 cones, 1.103, 1.201, 1.301, 1.706, 1.722, 5,1001 contrast sensitivity, 1,628-1,655 depth perception, 5,901-5,937 dynamic range, 1,103, 11,119 eye movements, 1,901-1,960 flicker sensitivity, 1,501-1,510 Interactions with other senses detection facilitation, 5,1003, 5,1005 orientation perception, 5,1011 reaction time facilitation, 5, 1012, 5, 1015 spatial localization, 5.1007-5.1009, 5.1113, 5.1127 temporal perception, 5,1017-5,1021 loss of during acceleration, 10.906 with empty-field viewing, 1.239 motion perception, 5,201-5,407 optics of the eye, 1.201-1.234 photopic, 1,103, 1,301 photoreceptors, 1.201 rods, 1.201, 1.301, 5.1001 scotopic, 1,103, 1,301 sensory dominance of, 5.1007-5.1009, 5.1011, 5.1013, 5.1127 space perception, 5.101-5.108, 5.112-5.116 spatial pattern perception, 1.603-1.655, 5.801-5.805, 6.301-6.322 stimulus specification, 1.101-1.111, 1.601 temporal sensitivity, 1.501-1,513 vibration effects, 10.410. See also Vibration visual sensitivity, 1.301-1.413 See also individual topics Visual acceleration, 5,213 Visual accommodation. See Accommodation Visual acuity, 1,602-1,623 during acceleration, 10.902 and accommodation, 1.603 age and, 1.603, 1.623 with binocular vs. monocular viewing, 1,801 compared with depth acuity, 5,929 contrast and, 1.603, 1.605 correlation with flying performance, 7.612 during dark adaptation, 1.410 decimal acuity, 1.602 differences in, with different test patterns, 1,602 dynamic acuity, 1.617-1.622, 5.220, 7.522 exposure duration and, 1,603, 1,613 factors affecting, summarized, 1.603 gap detection, 1.611, 1.613, 1.617-1.619, 1.621, 1.622 illuminant wavelength and, 1,603, 1,606 luminance level and, 1.603-1.605, 1.613, 1.616, 1.643

masking and, 1.603, 1.607 measurement of, 1,602 acuity task variants, 1.602 Airy's disk diameter as aculty indicator, 1,213 comparison of assessment methods, 1.602 contrast sensitivity and acuity measures, 1.644, 1.645 test pattern variants, 1.602 for moving targets, 1,617-1,622, 5,220, 7,522 correlation with static acuity, 1.621 See also Dynamic visual acuity optical aberrations and, 1.203, 1.211, 1.212 optical limitations on, J.203, 1.211, 1.213, See also Image quality orientation and, 1.634 pupil size and, 1.603, 1.614 Snellen fraction, 1,602, 1,623 Snellen letters, 1.644 spatial separation difference thresholds, 1,609 target shape and, 1,643 vernier aculty, 1.607, 1.610 two-dot vernier acuity, 1,608 viewing distance and, 1.603, 1.615, 1.616 visual field location and, 1.603, 1.611, 1.612 See also Contrast sensitivity; spatial pattern sensitivity; spatial resolution; vernier acuity Visual aids to accommodation, 7.507 Visual angle, 1,240 conversion among measurement units, 1,602 definition, 1.240 perceived size and distance and, 5,104 Visual axis, 1,209, 1,210 Visual capture, 5,1007-5,1009, 5,1011. See also Intersensory interactions; ventriloquism effect Visual deceleration, 5.213 Visual direction absolute identification, 5,601 alteration of by acceleration, 5.504, 5.505 by body tilt, 3,210, 5,801, 5,804 by eye position, 5.006, 5.801, 5.802 by head position, 3.210, 5.801-5.803 by prismatic displacement, 5,1101, 5,1112, 5,1113 See also Apparent straightahead; visual horizontal; visual vertical with binocular vision, 5.936 cancellation theory and, 1.938 egocentric, 5.601 object-centered, 5.601 See also Visual localization Visual discrimination brightness, 1.401-1.405, 1.413 color, 1.704, 1.705, 1.726 depth, See Stereoacuity flicker, 1.510 spatial frequency, 1.648, 1.649 vector models of, 1.655 Visual displays. See Displays, visual **Visual distortion** adaptation to. See Space perception, adaptation of of depth, 5.909, 5.1101, 5.1121, 5.1124, 5.1125 devices producing, 5.1102 of distance, 5,1101, 5,1121, 5,1124 of form, 6.311, 5.1101, 5.1123-5.1126 of size, 5,1101, 5,1122, 5,1124-5,1126 with underwater viewing, 5,1101, 5.1124-5.1126 See also Image quality; optical imaging

Visual field coordinate systems for describing, 1,238 normal achromatic field, 1.235 age and sex differences, 1,236 normal color fields, 1.237 **isual field location** color perception and, 1.705, 1.706, 11.204 contrast sensitivity and, 1.628, 1.635-1.637, 7.506, 7.606 eye movements and, 1.932, 1.934, 1.939, 1.941 flicker sensitivity and, 1.501, 1.504 motion perception and, 5.203-5.205, 5.503 perceived velocity and, 5,204 single vision limits and, 5,911, 5,912 stereoscopic depth perception and, 5.918, 5.920, 5.927, 5.935 target detection and, 1.624, 7.610 tracking and, 9.534 visual acuity and, 1.603, 1.611, 1.612 visual sensitivity and, 1,305-1,307 warning signals and, 11,405 See also Peripheral vision; retinal location Visual field stability. See Visual position constancy Visual fixation, 1.911-1.916 accuracy of, 1,902 with angular acceleration, 1.930 change in, See Saccades; smooth pursuit eye movements; vergence eye movements convergence and, 1,808 during display monitoring, 7.311, 7.313-7.319. See also Monitoring eccentric fixation, 1.916. See also Eccentric gaze with head and body movement, 1.913, 1.918, 1.958, 1.960. See also Vestibular nystagmus; vestibulo-ocular reflex monocular, 1,914 of moving targets. See Pursuit eye movements preferred fixation distance, 1.902 during reading duration, 8.112, 8.113 number, 8,112-8,114 probability, 8.113, 8.114, 8.116 words processed during, 8.115 residual eye movements during, 1.914 saccades during, 1.914, 1.916 stability of in the dark, 1.911, 1.913 with flicker, 1,915 in the light, 1.912 target characteristics and, flicker, 1.915, 1.916 illumination level, 1,909, 1,915 summary of effects, 1.915 target rotation with head, 1,918 during visual search, 7.407, 7.504-7.506, 7.311, 7.515 See also Eye movements; monitoring; vergence eye movements; visual direction; visual localization; visual search Visual horizontal with head or body tilt, 3.210, 5.803, 5.804 precision of judgments, 5.801 with visual-proprioceptive conflict, 5.1011 See also Alphanumeric coding; alphanumeric displays; coding displays; display quickening; fonts; legibility, symbol; maps; person-computer dialogue: screen displays; picture perception; simulation; video displays; visual language processing

Visual information portrayal. See Alphanumeric displays; coding; displays; maps; person-computer dialogue: screen displays; simulation Visual information processing attention switching and, 7,218 automatic vs. controlled processes, 7.520 divided attention and, 7,219-7,221 focused attention and, 7.221 See also Attention; mental resources; visual search Visual language processing, 8,101 background Information and summary information, 8,101 of letters, 8, 102, 8, 103 letter recognition context effects (word superiority effect), 8.104 serial vs. simultaneous presentation, 8,122 same-different matching, 8,102 priming and, 8,109 type of match and, 8, 102, 8, 103 See also Letter recognition phonological codes, 8,110 of pseudowords, 8.101, 8.106 of random letter strings, 8.101, 8.106 semantic codes, 8,110 of text comprehension, 8.124, 8.126, 8.127 eye movements during, 8.111-8.115 memory for text, 8,125, 8,128 parafoveal information and, 8,118 reading speed, 8,117-8,123 See also Reading visual codes, 8,110 of words categorization speed, 8,106, 8,107 lexical decision task, 8.109 meaningfulness and, 8,108 naming speed, 8,106, 8,107 vs. nonword processing, 8.108 vs. picture processing, 8,106, 8,107 priming and, 8,109 pronounceability and, 8,108 same-different matching, 8,102 word recognition, 8,101 context effects, 8.105 model of, 8,110 Visual latency, 1.222, 1.229. See also Reaction time See also Alphanumeric displays; letter recognition; reading Visual localization, 5.601-5.607 absolute identification, 5.601 cancellation theory and, 1.938 compared with auditory localization, 2,815 egocentric, 5.601 during eye movements saccadic, 5,602, 5,603, 5,607 tracking (pursuit), 5,604, 5,605 eye position and, 5.606 factors affecting, summarized, 5.607 intersensory interactions, 5,1007-5,1010 of moving targets, 5,602, 5,603, 5,607 object-centered, 5.601 with optical distortion, 5.1101, 5.1103, 5.1113. See also Prismatic displacement, adaptation to; space perception, adaptation of spatiotemporal interactions in apparent motion, 5,401-5,407 saltation (displacement), 3.119 See also Apparent straightahead, spatial localization; visual direction Visually coupled systems. See Head-coupled displays **Visual masking** contrast sensitivity and, 1.628, 1.640, 1.650, 1.652

digitized images, 6,312 embedded figures, 6,308 feature selective, 6,318 orientation-specific effects, 1.652, 6.318 spatial-frequency-specific effects, 1,650, 6.318 real-world scenes, 7,526 stereoacuity and, 5,918, 5,922 visual acuity and, 1.603, 1.607 See also Camouflage; spatial interactions Visual optics, 1.201-1.240. See also Focus (eye); image quality; optical Imaging Visual pathology, 1,102 **Visual persistence** apparent motior, and, 5,404, 5,405 Visual perspective, See Linear perspective Visual position constancy with altered eye-movement/image-movement relations, 1.907 definition, 5.201, 5.1120 loss of adaptation to, 1,907, 5,1101, 5,1114, 5,1120, 5,1124, 5.1126 with eye muscle paralysis, 5.202 with optical distortion of visual scene, 5,1101 inversion, 5.1101, 5.1114 left-right reversal, 1.927, 5.1101, 5.1114 magnification/minification, 1.927 prismatic displacement, 5,1101, 5,1120 underwater viewing, 5,1124, 5,1126 during tracking (pursuit) eye movements, 5,201, 5,215, 5.217 See also Vertigo See also Visual localization Visual prototypes, 6.203 Visual rearrangement, 5,1101, 5,1102, See also Space perception, adaptation of Visual resolution. See Image quality; optical imaging; spatial resolution; visual acuity Visual search, 7.501-7.526 accommodative aids and, 7.507 color coding and, 7.511, 7,513, 7.519, 11.201-11.203, 11.403 concurrent, 7,220 conspicuity area, 7.506 constant mapping and, 7.516, 7.520 controlled vs. automatic, 7,520 disjunction of target and distractor sets and, 7,502, 7,516, 7.520 display density and, 7,501, 7,513, 7,517 distinguished from monitoring and vigilance, 7,401 with distractors, 7,501, 7,502, 7,514-7,516, 7,518, 7,520, 9.117 empty-field viewing and, 1,239 eye movements during, 1.935, 7.504, 7.505 factors affecting, summarized, 7,501 measurement methods, 7.402 for moving vs. static targets, 7.522 for multiple targets, 7,501, 7,516, 7,524 number of distractors and, 7.501, 7.514, 7.515, 7.518, 9.117 number of targets and, 7,502, 7,512, 7,516 position uncertainty and, 7.503 for presence vs. absence of targets, 7,502 processing of nontargets, 7.515 in radar-type displays, 7.105 in real-world scenes, 7.525, 7.526 sequential expectancy and, 7,521 shape coding and, 7.511, 11.207, 11.403 size coding and, 7.511, 11,403 target complexity and, 7.503, 7.512

State State State State State

larget contrast and, 7,509, 7.510 target lag and, 7,521 target location and, 7,407, 7,502, 7,503 target luminance and, 7.503, 7.519 target size and, 7.501, 7.506, 7.510 visual search rate, 7,502, 7,508 without eye movements, 7,508 See also Monitoring; target acquisition; target detection; vigilance Visual sensitivity, 1,301-1,413 during acceleration, 10,901, 10,904 with concurrent auditory stimulation, 5,1003 background luminance and, 1.401-1.403, 1.512 with binocular suppression, 1,807 binocular vs. monocular viewing, 1.801 brightness discrimination, 1,401-1,404, 1,413, 1,512 in the dark, 1.406-1.409, 1.411-1.413. See also Dark adaptation equal-brightness contours, 1.304 factors affecting, summarized, 1.305, 1.511 light intensity range, 1,103 light upper tolerance limit, 1,103 normalized (across wavelength), 1,110, 1,302, See also Laminous efficiency scotopic vs. photopic vision, 1,301 spatial summation, 1.308, 1.409 spectral sensitivity, 1,102, 1,109, 1,302 target size and, 1.307, 1.308, 1.408, 1.412, 1.512 temporal summation, 1,409, 1,512 visible spectrum, 1.101 visual field location and, 1,305-1,307 See also Spatial pattern sensitivity; target acquisition; target detection Visual stability, See Visual position constancy Visual tests acuity, 1,602 correlation with flying performance, 7.612 stereoacuity, 5.917 Visual tracking. See Manual control; pursuit eye movements Visual vertical during acceleration, 3.210, 5.505, 5.801 factors affecting, summarized, 5.801 with head or body tilt, 3.210, 5.801, 5.802, 5.804 precision of judgments, 5,801 reference frame effects, 5.801 See also Orientation perception; visual horizontal **Visual-vestibular interaction** illusory self-motion (vection), 5.501, 5.503, 5.707 illusory visual motion elevator illusion, 3.210, 5.504 oculogyral illusions, 1.921, 3,209, 3.210 illusory visual tilt, 5.801-5.804 Aubert effect, 3,210, 5,804 Müller effect, 3.210, 5.804 oculogravic illusion, 3.210, 5.505 vestibular nystagmus, 1.918-1.923, 1.928-1.930 visual suppression of, 1.918-1.920 vestibulo-ocular reflex, 1.917, 1.926, 10.902 See also Vestibular nystagmus; vestibulo-ocular reflex **Visuomotor coordination** with optical distortion of the visual scene, 5.1101, 5.1103, 5.1112 Visuomotor negative aftereffect, 5,1103 Visuomotor reduction of effect, 5,1103 Vitreous humor, 1.201 light absorption, 1,202 radiation damage, 1.102

refractive index, 1.203, 1.209, 1.210 **Vocal** effort intelligibility of speech in noise and, 8.304, 8.310 Vocal tract, 8,205 Voice signals, 11,415-11,418 compared to tone signals, 11,416 confusability,'11.418 See also Speech intelligibility; warning signals: voice warnings Voltmeter, 2, 104 Volumetric display, 1.812 von Frey hairs, 3.101, 3.105 Von Kries coefficients, 1.710 Vowels, 8,201 of American English, 8,205 See also Speech Wagon-wheel effect, 5,401 Wald decision rule, 7.311 Walking step cycle time, 9,306 Warmth. See Heat Warning signals alarm classification, 11,402 deceleration warning lights, 11,412 design of, 11.336, 11.401, 11.402, 11.421 considerations in apparent motion, 11,410 coding, 11,403 redundancy, 11.420 indicator lights, 7,106, 7,107, 7,111, 7,116, 7,117, 12,402 integration of visual and auditory alerts, 11,421 master warning signals facilitative effects, 11,408, 11,409, 11,414 bright vs. dim, 11.413 negative vs. positive legend, 11,414 one-tone vs. two-tone, 11,413 size, 11.414 reaction time speeding by, 5, 1015, 9, 110, 9, 114 shape preferences, 11.407 signal characteristics affecting response color, 11,405, 11,406 flashing, 11,409-11,412 loudness, 11.404 luminance, 11,404, 11,406 modality visual vs. auditory, 11.404 visual and voice combined, 11,415 presence of master warning, 11,408, 11,409, 11,414 visual field location, 11.405, 11.408, 11.409, 11.419 voice vs. tone, 11.416 warning interval, 11,419 status lights, 7.107 voice warnings with accompanying tone warning, 11,417 confusability, 11,418 facilitation of response to visual warning, 11.415 message structure and content, 11,418 semantic vs. keyword, 11.417 vs. tone warnings, 11.416 See also Speech intelligibility See also Cueing; reaction time Warrick's principle control/display movement relationships, 12,302 Waterfall Illusion, 6.320. See also Motion Illusions Water submersion. See Underwater listening; underwater viewing

Wayeform, 2,102 analysis, 2,102 envelope, 2.102 phase relations, 2, 102 Wavelength (light) color appearance and, 1.101, 1.707 complementary wavelength, 1.703, 1.722 discrimination of, 1.704, 1.705 color-defective individuals, 1.726 dominant wavelength, 1.703, 1.722 hue and, 1,101 range of visible energy, 1, 101 response time and, 11,205 visual sensitivity and, 1,110, 1,302 See also Huo; spectral power distribution; spectral sensitivity WDW normalization, 1.702 Weber-Fechner Law, See Weber's Law Weber's Law brightness discrimination, 1,401 contrast sensitivity, 1.632 Weber ratio contrast discrimination, 1.646 flicker sensitivity, 1,502, 1,503 spatial frequency discrimination, 1,648 vibrotactile intensity discrimination, 3, 109, 3, 110 Weber ratio, See Weber's Law Weight expectancy illusion, 3,321 Weighting network sound level meters, 8,317 Weightlessness, See Microgravity Weight lifting tonic neck reflex and, 3,326 Weight perception, 3.301, 3.303, 3.323, 3.324 electrocutaneous stimulation and, 3,303, 3,324 fatigue and, 3.303, 3.323 skin anesthesia and, 3.303, 3.324 temperature and, 5.1005 underwater distortion of, 5,1124, 5,1126 weight expectancy illusion, 3.321 Wewerinke's optimal control mode!, 7.311, 7.316 White noise, 2,102 definition, 2.105 intensity discrimination of, 2.401 masking by, 2.105, 2.305, 2.310-2.312 of speech, 8,305-8,310, 8,313, 8,314 performance effects of exposure to, 10.305 See also Broadband noise Word recognition context and, 8,105 model of, 8,110 naming speed, words vs. pictures, 8,106, 8,107 with priming, 8,109 vs. nonword letter string recognition, 8,108 See also Reading; visual language processing Work efficiency circadian rhythms in, 10.707

Workload

assessment of. See Workload measurement channel capacity, 4.302 human-computer allocation of, 7,307-7,309 measurement of, See Workload measurement mental resources and, 7,201-7,203, 7,703, 7,720, 7,721 performance operating characteristic (POC) curve, 7,205 tracking and, 9.510, 9.511, 9.522, 9.527, 9.537 See also Attention; concurrent tasks; divided attention; mental resources; workload measurement Workload measurement diagnosticity of measurement methods, 7,701, 7,703 measurement methods, summarized, 7.704 multiple-resources model and, 7,201-7,203, 7,703 physical workload, 7,729 physiological measures, 7,704 electromyography, 7,729 pupil diameter, 7.728 transient cortical evoked responses, 7,724-7.727 primary task measures, 7.716 secondary task measures adaptive task technique, 7.722 classes of, 7.704, 7.719 embedded secondary tasks, 7,723 guidelines for using, 7.720, 7.721 loading task paradigm, 7.717 Stockholm scales and, 7,709 subsidiary task paradigm, 7.718 selection of measurement method, 7.701-7.703 sensitivity of measurement methods, 7,701, 7,702 subjective measures conjoint scaling, 7.711, 7.712 Cooper-Harper Aircraft Handling Characteristics Scale. 7,705-7,707,9.527 control task difficulty and, 9.515, 9.522 guidelines for use, 7,715 limitations of, 7.715 magnitude estimation, 7,710 Mission Operability Assessment Technique (MOAT), 7.711 Stockholm scales, 7.708, 7.709 Subjective Workload Assessment Technique (SWAT), 7,712-7.714 See also Attention; mental resources; workload

Yaw, 5,701 Yerkes-Dodson law, 10,101, 10,104 Yes/no procedure, 1.657 You-are-here maps, 11,223

Zeitgeber, 10.709 Zero gravity. See Microgravity Zero-order system, 9.504, 9.505, 9.516, 9.519, 9.520, 12.421 Zloof's query-by-example language person-computer dialogue, 11.316 Zollner illusion, 5.106

ENGINEERING DATA COMPENDIUM: Supplemental Registration Form

Reproduce and mail to:

Engineering Data Compendium Armstrong Aerospace Medical Research Laboratory, AAMRL/HE Wright-Patterson Air Force Base, OH 45433-6573, USA

 \circ

Please register so that we may keep you informed of updates, additions and future products.

Mailing Addr					
	ress (please indicate a	ddress to which further co	rrespondence should	be sent)	
□ Work:					
	COMPANY	DIVISION	DEPAR	DEPARTMENT	
	ADDRESS				
	CITY	STATE	ZIP	COUNTRY	
□ Home:					
	ADDRESS				
	CITY	STATE	ZŷP	COUNTRY	
hone	Home: ()	Work: (na sente de la sectorio de la sector		
Priman (and)	product or concluse po	formed at work location_			
rimary end j	product of services per	Tormed at work location_		an a	
vpe of husir	ness at work location (i	e: manufacturing, design,			
160.000					
Number of er	mplovees at work loca	tion			
		tional title			
	job function/organiza				
/our primary	ich activities		<u></u>	<mark>ta balan ana kata ang kata an Kata ang kata ang kat Kata ang kata ang kat</mark>	
σωι μππαιγ	JOD aCHVILIC5			<mark>den en el entre en entre de la dela serie de la seconda de la dela dela dela dela dela dela d</mark>	
na antarativa California		an a			
				<u>a na serie de la complete de la comp</u>	

ENGINEERING DATA COMPENDIUM: COMMENTS

Your comments or suggestions for improvement of the Engineering Data Compendium will be very much appreciated. Please reproduce and mail to:

Engineering Data Compendium Armstrong Aerospace Medical Research Laboratory, AAMRL/HE Wright-Patterson Air Force Base, OH 45433-6573, USA

Mailing Address (work or hon	ne, whichever co	rrespondence s	hould be ser	nt to)	MIDDLE INITIAL
ADDRESS	<u>, , , , , , , , , , , , , , , , , , , </u>	and the state of the			••••••••••••••••••••••••••••••••••••••
	STATE	#1	ZIP		COUNTRY
Comments (include page#, fig	ure#, and/or tabl	e#j		·····	
·····					
	······	to	· · · · · · · · · · · · · · · · · · ·		den en anter a sur manager d'a sur qu Nomen a sur grad de la sur de la
			 		
*********	<u></u>	and the month of the second			<u></u>
Suggestions for future editions					
•••			4 4		
			· · · · · · · · · · · · · · · · · · ·		