

Effect of Spatial Resolution on Apparent Sensitivity to Initial Conditions of a Decaying Flow as it Becomes Turbulent

Robert G. Deissler and Frank B. Molls
Lewis Research Center
Cleveland, Ohio

November 1989




(NASA-TM-102377) EFFECT OF SPATIAL
RESOLUTION ON APPARENT SENSITIVITY TO
INITIAL CONDITIONS OF A DECAYING FLOW AS IT
BECOMES TURBULENT (NASA) 8 p CSCL 200

N90-13719

Unclas

G3/34 0243195



EFFECT OF SPATIAL RESOLUTION ON APPARENT SENSITIVITY TO INITIAL
CONDITIONS OF A DECAYING FLOW AS IT BECOMES TURBULENT

Robert G. Deissler and Frank B. Molls
National Aeronautics and Space Administration
Lewis Research Center
Cleveland, Ohio 44135

ABSTRACT

Grids with 32^3 , 64^3 , and 128^3 points are used in numerical solutions for a decaying flow. The sensitivity of initially neighboring solutions to small changes in initial conditions increases as the spatial resolution improves. A fourth-order finite-difference method is used for the solutions with 32^3 and 64^3 grid points, and a pseudospectral method for 128^3 grid points. The latter solutions appear to be rather well-resolved, in spite of the formation of steep velocity gradients in the flow.

47.20.Tg, 47.25.Ae, 47.25.Cg, 47.20.Ky

In Ref. 1 we obtained numerical solutions for decaying Navier-Stokes flows. Although the higher Reynolds-number solutions indicated sensitive dependence on initial conditions, there may be some question about the effect of numerical resolution. In particular, some studies have shown that sensitivity to small changes in initial conditions (chaoticity) may decrease with improved spatial resolution, if the solutions are under-resolved.²

Here we explore the effect of improved numerical resolution and numerical method on the chaoticity of solutions for decaying Navier-Stokes flows--that is, for flows described by the Navier-Stokes equations without energy input. The Navier-Stokes equations for an incompressible flow can be written as

$$\frac{\partial u_i}{\partial t} = - \frac{\partial(u_i u_k)}{\partial x_k} - \frac{1}{\rho} \frac{\partial p}{\partial x_i} + \nu \frac{\partial^2 u_i}{\partial x_k \partial x_k}, \quad (1)$$

where the pressure is given by the Poisson equation

$$\frac{1}{\rho} \frac{\partial^2 p}{\partial x_\ell \partial x_\ell} = - \frac{\partial^2 (u_\ell u_k)}{\partial x_\ell \partial x_k}. \quad (2)$$

The subscripts can have the values 1, 2, or 3, and a repeated subscript in a term indicates a summation, with the subscript successively taking on the values 1, 2, and 3. The quantity u_i is an instantaneous velocity component, x_i is a space coordinate, t is the time, ρ is the density, ν is the kinematic viscosity, and p is the instantaneous pressure. As in Ref. 1 the initial velocity is given by

$$u_i = a_i \cos \mathbf{q} \cdot \mathbf{x} + b_i \cos \mathbf{r} \cdot \mathbf{x} + c_i \cos \mathbf{s} \cdot \mathbf{x}, \quad (3)$$

where

$$\begin{aligned} a_i &= k(2,1,1), & b_i &= k(1,2,1), & c_i &= k(1,1,2), \\ q_i &= (-1,1,1)/x_0, & r_i &= (1,-1,1)/x_0, & s_i &= (1,1,-1)/x_0, \end{aligned} \quad (4)$$

k is a quantity that fixes the initial Reynolds number at $t = 0$, and x_0 is one over the magnitude of an initial wavenumber component. The initial

pressure is not specified since it is calculated from Eq. (2). Equations (3) and (4) satisfy continuity, and Eqs. (1) and (2) insure that continuity is maintained. The boundary conditions are periodic, with a period of $2\pi x_0$.

Cubical computational grids are used for the numerical calculations. For the 32^3 and 64^3 grid-point cases fourth-order spatial differencing and third-order Adams-Moulton predictor-corrector time differencing are used, as in Ref. 1. For 128^3 grid points a pseudospectral method is used for calculating the spatial derivatives. Since a pseudospectral method is of high (approaching infinite) order, the 128^3 grid-point case should give even better resolution than if it had used the lower fourth-order method. A second-order Adams-Bashforth method is used for the time differencing in the pseudospectral code. As in Ref. 1, numerical stability limitations force the timewise resolution to be good. The emphasis here is therefore on the effect of spatial resolution.

In Ref. 3 we showed, by calculating largest Liapunov exponents, that long-term asymptotic solutions for Navier-Stokes turbulence have sensitive dependence on initial conditions. As usually defined, the Liapunov exponents cannot be calculated for a decaying flow. Since it is not clear how Liapunov exponents might be meaningfully defined for decaying flows, we investigate the chaoticity of the latter, as in Ref. 1, by simply perturbing the initial conditions a small amount and comparing the perturbed solutions with the unperturbed ones. Here we perturb the a_i , b_i and c_i in Eq. (4) by 0.1 percent, while maintaining continuity. For example the a_i are perturbed from $k(2,1,1)$ to $k(2.002, 1.001, 1.001)$. The constant k is taken to be 640.

Figure 1 shows the effect of spatial resolution on the indicated sensitivity of the flow to small changes in initial conditions. It is clear that improved resolution increases the sensitivity of the solution to small initial-condition changes; the perturbed solution breaks away from the

unperturbed one sooner for the more highly resolved cases. Thus our solutions are in a range where the resolution is higher than that where increasing resolution decreases the sensitive dependence on initial conditions. This is a comforting observation since, if the result were otherwise, the observed chaos in our solutions might be due to inadequate numerical resolution.

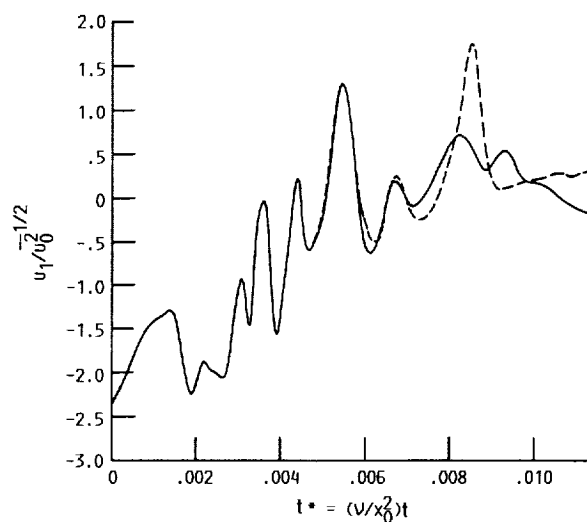
The results in Fig. 2 indicate that the case with 128^3 grid points is rather well-resolved spatially. This is particularly so because of the high-order accuracy of the pseudospectral method used. (The grid points are shown by symbols.) The resolution occurs in spite of some steep gradients in the flow. The tendency to form steep gradients at some points in the flow is, of course, a well-known property of turbulent flows, and evidently occurs as a steepening effect of the nonlinear terms in the Navier-Stokes equations.

ACKNOWLEDGMENTS

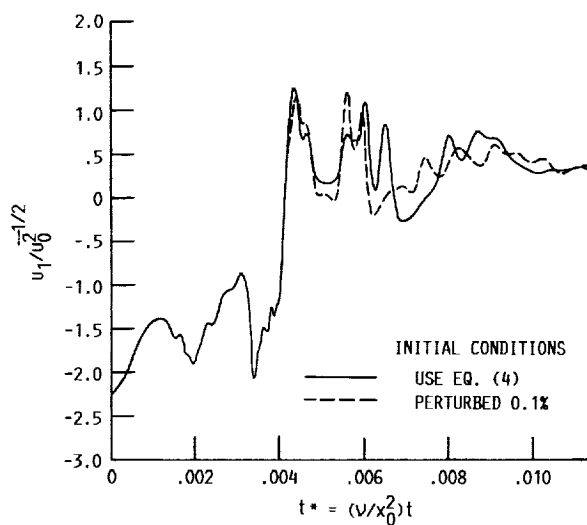
We would like to thank R. Mulac for calculating the 64^3 grid-point case, and P. McMurtry, R. Metcalf, and J. Riley for furnishing the pseudospectral code used herein.

REFERENCES

- ¹R.G. Deissler, Rev. Mod. Phys. 56, 223 (1984).
- ²J.H. Curry, J.R. Herring, J. Loncaric, and S.A. Orszag, J. Fluid Mech. 147, 1 (1984).
- ³R.G. Deissler, Phys. Fluids 29, 1453 (1986).

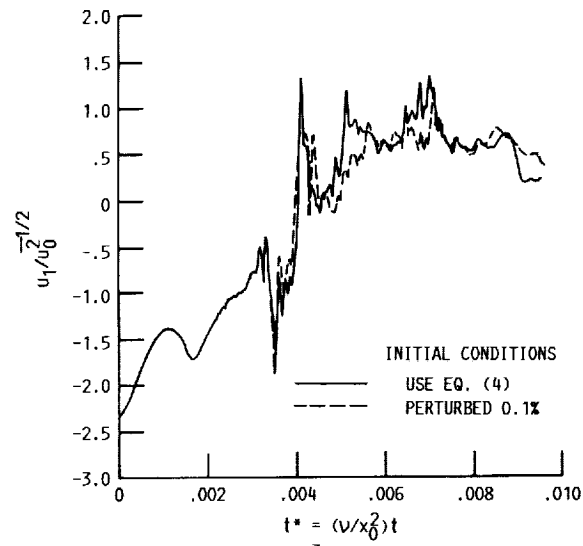


(a) 32^3 GRID POINTS.



(b) 64^3 GRID POINTS.

FIGURE 1. - CALCULATED EVOLUTION OF VELOCITY FLUCTUATIONS AT GRID CENTER (NORMALIZED BY INITIAL CONDITIONS) FOR INITIAL REYNOLDS NUMBER $(u_0^2)^{1/2}x_0/\nu = 1180$ (k IN EQ. (4) = 640). ROOT-MEAN-SQUARE FLUCTUATIONS ARE SPATIALLY AVERAGED.



(c) 128^3 GRID POINTS

FIGURE 1. - CONCLUDED.

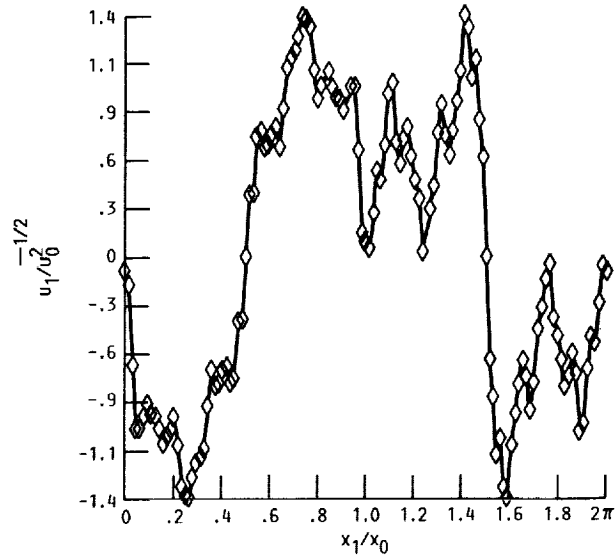


FIGURE 2. - CALCULATED SPATIAL VARIATION OF VELOCITY FLUCTUATIONS ON A PLANE THROUGH GRID CENTER, SYMBOLS ARE AT GRID POINTS. NUMBER OF GRID POINTS, 128^3 . $t^* = .0050$.

Report Documentation Page

1. Report No. NASA TM-102377		2. Government Accession No.		3. Recipient's Catalog No.	
4. Title and Subtitle Effect of Spatial Resolution on Apparent Sensitivity to Initial Conditions of a Decaying Flow as it Becomes Turbulent				5. Report Date November 1989	
				6. Performing Organization Code	
7. Author(s) Robert G. Deissler and Frank B. Molls				8. Performing Organization Report No. E-5115	
				10. Work Unit No. 505-90-01	
9. Performing Organization Name and Address National Aeronautics and Space Administration Lewis Research Center Cleveland, Ohio 44135-3191				11. Contract or Grant No.	
				13. Type of Report and Period Covered Technical Memorandum	
12. Sponsoring Agency Name and Address National Aeronautics and Space Administration Washington, D.C. 20546-0001				14. Sponsoring Agency Code	
15. Supplementary Notes					
16. Abstract Grids with 32^3 , 64^3 , and 128^3 points are used in numerical solutions for a decaying flow. The sensitivity of initially neighboring solutions to small changes in initial conditions increases as the spatial resolution improves. A fourth-order finite-difference method is used for the solutions with 32^3 and 64^3 grid points, and a pseudospectral method for 128^3 grid points. The latter solutions appear to be rather well-resolved, in spite of the formation of steep velocity gradients in the flow.					
17. Key Words (Suggested by Author(s)) Turbulence Chaos Numerical Resolution			18. Distribution Statement Unclassified -- Unlimited Subject Category 34		
19. Security Classif. (of this report) Unclassified		20. Security Classif. (of this page) Unclassified		21. No of pages 8	
				22. Price* A03	

