

NASA Contractor Report 191517

ICASE Report No. 93-57

ICASE



BOUNDARY LAYER FLOW OF AIR OVER WATER ON A FLAT PLATE

**John Nelson
Amy E. Alving
Daniel D. Joseph**

NASA Contract No. NAS1-19480
August 1993

Institute for Computer Applications in Science and Engineering
NASA Langley Research Center
Hampton, Virginia 23681-0001

Operated by the Universities Space Research Association



National Aeronautics and
Space Administration
Langley Research Center
Hampton, Virginia 23681-0001

N94-15479

Unclas

G3/34 0190191

(NASA-CR-191517) BOUNDARY LAYER
FLOW OF AIR OVER WATER ON A FLAT
PLATE Final Report (ICASE) 16 p

1N-34
190191
16 p

ICASE Fluid Mechanics

Due to increasing research being conducted at ICASE in the field of fluid mechanics, future ICASE reports in this area of research will be printed with a green cover. Applied and numerical mathematics reports will have the familiar blue cover, while computer science reports will have yellow covers. In all other aspects the reports will remain the same; in particular, they will continue to be submitted to the appropriate journals or conferences for formal publication.

FIG. 1 INTENTIONALLY BLANK

BOUNDARY LAYER FLOW OF AIR OVER WATER ON A FLAT PLATE

1st Lt John Nelson¹

United States Air Force Wright Laboratories
Wright-Patterson Air Force Base, OH 45433-7913

Amy E. Alving²

Department of Aerospace Engineering and Mechanics
University of Minnesota
110 Union Street S.E.
Minneapolis, MN 55455

Daniel D. Joseph¹

Department of Aerospace Engineering and Mechanics
and The Minnesota Supercomputer Institute
University of Minnesota
110 Union Street S.E.
Minneapolis, MN 55455

ABSTRACT

A non-similar boundary layer theory for air blowing over a water layer on a flat plate is formulated and studied as a two-fluid problem in which the position of the interface is unknown. The problem is considered at large Reynolds number (based on x), away from the leading edge. We derive a simple non-similar analytic solution of the problem for which the interface height is proportional to $x^{1/4}$ and the water and air flow satisfy the Blasius boundary layer equations, with a linear profile in the water and a Blasius profile in the air. Numerical studies of the initial value problem suggests that this asymptotic, non-similar air-water boundary layer solution is a global attractor for all initial conditions.

¹The work of the first and third authors was supported by the National Aeronautics and Space Administration under NASA Contract No. NAS1-19480 while they were in residence at the Institute for Computer Applications in Science and Engineering (ICASE), NASA Langley Research Center, Hampton, VA 23681. The work was also supported by the National Science Foundation, the DOE, Department of Basic Energy Sciences, the U.S. Army, Mathematics and AHPCRC, and the Minnesota Supercomputer Center. The first author was also supported by the U. S. Air Force, Wright Laboratories, Flight Dynamics Directorate.

²This author's work was supported by the National Science Foundation.

1 Introduction

The effects of water layers driven over solid surfaces by wind are of interest in the performance of aircraft in rain, for the de-icing of airplane wings and surely in many other applications. Since such problems are intrinsically of a boundary layer type and since the more interesting phenomenon which might arise, like the formation of waves, film rupture and the like are probably best framed in terms of stability, it is necessary to derive the analytic forms that such flows will take on when instability is neglected. This derivation is carried out here.

Previous works related to the present one are by Yih (1990), who modeled the de-icing problem, and by Wang (1992), who considered the development of boundary layers in the shearing flow of one fluid over another. Both works are flawed by assuming rather than finding the shape of the interface. In the case treated by Wang, the interface is flat but the jump of the normal stress is not zero. Yih assumed that flow in the air is a Blasius flow and the flow in the water is a simple shear. This is a correct form for the boundary layer, as we shall show, but he neglects the variation of film thickness with x and so cannot enforce the kinematic condition at the interface or find its shape.

In this work, we formulate a non-similar boundary layer theory retaining all terms which decay faster than $1/\xi$, $\xi = x(U/2\nu_2 x)^{1/2}$, where ν_2 is the kinematic viscosity of air. All of the interface conditions are enforced in this asymptotic regime. An effect of the small but non-zero vertical velocity component at the interface is to force the interface to grow like $x^{1/4}$ when the boundary layer in the air grows like $x^{1/2}$. The interface looks thin on the scale of the boundary layer. Asymptotically, at large x , the water and air satisfy the Blasius boundary layer equations with a linear profile in the water and the flat plate profile in the air. This non-similar (or coupled self-similar) solution appears to be a global attractor for all initial conditions.

2 Governing Equations

A water film of height $y = h(x)$ is flowing on a flat plate driven by shear stresses emanating from an air stream with streaming velocity U . We seek the nature of the flow under the circumstances which give rise to Blasius boundary layers in the flow of one fluid over a flat plate. This motivates the introduction of the same scales that are used in the classical case, giving

$$\begin{aligned}\xi &= \left(\frac{Ux}{2\nu_2}\right)^{1/2} \\ \eta &= y \left(\frac{U}{2\nu_2 x}\right)^{1/2} \\ \eta^* &= h(x) \left(\frac{U}{2\nu_2 x}\right)^{1/2} \\ u &= \frac{u}{U} \\ v &= v \left(\frac{2x}{U\nu_2}\right)^{1/2}\end{aligned}\tag{1}$$

$$\begin{aligned}\tau &= \frac{tU^2}{\nu_2} \\ p &= \frac{p}{\rho_2 U^2} \\ f &= \frac{\psi}{(2\nu_2 x U)^{1/2}}\end{aligned}$$

where $u = f'$ is the x component of velocity, $v = \eta f' - f - \xi \frac{\partial f}{\partial \xi}$ is the y component of velocity, τ is the time, p is the pressure and f is the stream function. The parameters ρ_2 and ν_2 are for air; subscript 1 is for water.

These scales are introduced into the Navier-Stokes equations which are written below in the new variables without approximation. The continuity equation becomes

$$\frac{\partial v}{\partial \eta} - \eta \frac{\partial u}{\partial \eta} + \xi \frac{\partial u}{\partial \xi} = 0. \quad (2)$$

The momentum equations are

$$\begin{aligned}& \frac{\partial u}{\partial \tau} - \frac{\eta}{4\xi^2} u \frac{\partial u}{\partial \eta} + \frac{1}{4\xi} u \frac{\partial u}{\partial \xi} + \frac{1}{4\xi^2} v \frac{\partial u}{\partial \eta} = \\ & - \frac{1}{\rho} \left(-\frac{\eta}{4\xi^2} \frac{\partial p}{\partial \eta} + \frac{1}{4\xi} \frac{\partial p}{\partial \xi} \right) + \nu \left(\left(\frac{1}{4\xi^2} + \frac{\eta^2}{16\xi^4} \right) \frac{\partial^2 u}{\partial \eta^2} + \frac{1}{16\xi^2} \frac{\partial^2 u}{\partial \xi^2} + \frac{3\eta}{16\xi^4} \frac{\partial u}{\partial \eta} - \frac{1}{16\xi^3} \frac{\partial u}{\partial \xi} \right),\end{aligned} \quad (3)$$

$$\begin{aligned}& \frac{1}{\xi^2} \frac{\partial v}{\partial \tau} - \frac{\eta}{4\xi^4} u \frac{\partial v}{\partial \eta} + \frac{1}{4\xi^3} u \frac{\partial v}{\partial \xi} - \frac{uv}{4\xi^4} + \frac{1}{4\xi^4} v \frac{\partial v}{\partial \eta} = \\ & - \frac{1}{\rho \xi^2} \frac{\partial p}{\partial \eta} + \nu \left(\left(\frac{1}{4\xi^4} + \frac{\eta^2}{16\xi^6} \right) \frac{\partial^2 v}{\partial \eta^2} + \frac{1}{16\xi^4} \frac{\partial^2 v}{\partial \xi^2} + \frac{5\eta}{16\xi^6} \frac{\partial v}{\partial \eta} - \frac{3}{16\xi^5} \frac{\partial v}{\partial \xi} + \frac{3v}{16\xi^6} \right).\end{aligned} \quad (4)$$

In the interface equations written below, $[.]$ designates the jump $(.)_1 - (.)_2$. At the interface $\eta = \eta^*(y = h(x))$, the velocity is continuous,

$$[u] = 0, \quad (5)$$

$$[v] = 0. \quad (6)$$

The shear stress is also continuous across $\eta = \eta^*$,

$$\left[\mu \left(\frac{1}{2\xi} \left(\frac{\eta^*}{\xi} + \frac{\partial \eta^*}{\partial \xi} \right) \frac{\partial v}{\partial \eta} + \frac{1}{2} \left(1 - \frac{1}{2} \left(\frac{\eta^*}{\xi} + \frac{\partial \eta^*}{\partial \xi} \right) \right) \left(\frac{\partial u}{\partial \eta} - \frac{1}{4\xi^2} v - \frac{\eta^*}{4\xi^2} \frac{\partial v}{\partial \eta} + \frac{1}{4\xi} \frac{\partial v}{\partial \xi} \right) \right) \right] = 0. \quad (7)$$

The jump in the normal stress is balanced by interfacial tension,

$$\begin{aligned}& \left[p - \rho G \eta^* - \frac{2\mu}{\left(1 + \left(\frac{\eta^*}{2\xi} + \frac{1}{2} \frac{\partial \eta^*}{\partial \xi} \right)^2 \right)} \left(\left(1 - \left(\frac{\eta^*}{2\xi} + \frac{1}{2} \frac{\partial \eta^*}{\partial \xi} \right)^2 \right) \frac{1}{4\xi^2} \frac{\partial v}{\partial \eta} \right. \right. \\ & - \left. \left(\frac{\eta^*}{2\xi} + \frac{1}{2} \frac{\partial \eta^*}{\partial \xi} \right) \left(\frac{1}{2\xi} \frac{\partial u}{\partial \eta} + \frac{1}{8\xi^2} \frac{\partial v}{\partial \xi} - \frac{\eta^*}{8\xi^3} \frac{\partial v}{\partial \eta} - \frac{1}{8\xi^3} v \right) \right] \\ & + \frac{S}{\left(1 + \left(\frac{\eta^*}{2\xi} + \frac{1}{2} \frac{\partial \eta^*}{\partial \xi} \right)^2 \right)^{3/2}} \left(\frac{1}{8\xi} \frac{\partial^2 \eta^*}{\partial \xi^2} + \frac{1}{8\xi^2} \frac{\partial \eta^*}{\partial \xi} - \frac{1}{8\xi^3} \eta^* \right) = 0,\end{aligned} \quad (8)$$

where $G = (g/U^2)(2\nu_2 x/U)^{1/2}$, g is the acceleration due to gravity, $S = T/(\nu_2 \rho_2 U)$, and T is the coefficient of surface tension. Density and viscosity are normalized by the corresponding properties of the air

$$\rho = \begin{cases} \frac{\rho_1}{\rho_2} & 0 \leq \eta < \eta^* \\ 1 & \eta^* < \eta, \end{cases} \quad (9)$$

$$\mu = \begin{cases} \frac{\mu_1}{\mu_2} & 0 \leq \eta < \eta^* \\ 1 & \eta^* < \eta, \end{cases} \quad (10)$$

The kinematic equation of the free surface is written in the boundary layer coordinates

$$\frac{4\xi}{u} \frac{\partial \eta^*}{\partial \tau} + \frac{\partial \eta^*}{\partial \xi} = \frac{1}{\xi} \left(\frac{v}{u} - \eta^* \right). \quad (11)$$

3 Asymptotic solution for large ξ

Here we exhibit a special solution of our coupled air-water system which will be shown later to be a global attractor of non-similar boundary layer solutions. We start by making several assumptions. First we assume that for large x (large ξ) the horizontal velocity component in the water is linear in y , and there is a similarity solution in the air with $f(0) = f'(0) = 0$, and $f''(0)$ is constant. In the air we write

$$u = f'(\eta), \quad \eta = k \frac{y}{x^{1/2}}, \quad (12)$$

and in the water

$$u = c(x)y, \quad Q = \int_0^h u dy = \frac{c(x)}{2} h^2 = \text{constant}. \quad (13)$$

Secondly we assume that the interface position $\eta^* \rightarrow 0$ as $\xi \rightarrow \infty$. This assumption is equivalent to assuming that as $\xi \rightarrow \infty$ the liquid layer is a vanishingly small fraction of the boundary layer in the air.

We are going to show that the continuity of the shear stress across the interface η^* implies that $c = Ax^{-1/2}$, with A a constant, so that $u = A\eta$ can be expressed in terms of η alone. The interface is on $y = h(x)$, $\eta = \eta^* = k \frac{h}{x^{1/2}}$. The shear stress is continuous

$$\mu_1 \frac{\partial u}{\partial y} = \mu_2 \frac{\partial u}{\partial y} \text{ at } \eta^* = k \frac{h}{x^{1/2}}. \quad (14)$$

Hence

$$\mu_1 c(x) = \mu_2 f''(\eta^*) \frac{\partial \eta}{\partial y} = \mu_2 \frac{k}{x^{1/2}} f''\left(\frac{kh}{x^{1/2}}\right). \quad (15)$$

Now for large x , we have assumed that $\eta^* = h(x)/x^{1/2} \rightarrow 0$, so that $f''(\eta^*) \rightarrow f''(0)$ which is constant. Then

$$c(x) = \frac{\mu_2 k f''(0)}{\mu_1 x^{1/2}} = \frac{A}{x^{1/2}}. \quad (16)$$

Using (13), we may write

$$h^2 = \frac{2Q}{A} x^{1/2} \stackrel{\text{def}}{=} B^2 x^{1/2}, \quad (17)$$

$$h = Bx^{1/4}. \quad (18)$$

Using (18), we find that

$$\eta^* = \frac{kBx^{1/4}}{x^{1/2}} = \frac{kB}{x^{1/4}} \rightarrow 0. \quad (19)$$

Now

$$f'(\eta^*) = u(h(x), x). \quad (20)$$

For large x , $\eta^* \rightarrow 0$, so that $f'(\eta^*) \rightarrow f'(0) = 0$. Actually we know that u tends to zero because the mass flux is constant but the flow area (18) keeps increasing. We may also show that $v(h(x), x)$ tends to zero for large x . We can do this in different ways. Suppose we multiply the kinematic condition (11) by ξu and let $\xi \rightarrow \infty$.

$$v = u\xi \frac{\partial \eta^*}{\partial \xi} + u\eta^*. \quad (21)$$

From (19) we know that, since $\xi = kx^{1/2}$, as $\xi \rightarrow \infty$,

$$\eta^* = \frac{k^{3/2}B}{\xi^{1/2}}. \quad (22)$$

Thus as $\xi \rightarrow \infty$,

$$\xi \frac{\partial \eta^*}{\partial \xi} = -\frac{k^{3/2}B}{\xi^{1/2}} \rightarrow 0. \quad (23)$$

Since $u \rightarrow 0$ as $\xi \rightarrow \infty$, so also $v \rightarrow 0$. So as $\xi \rightarrow \infty$, both $u(h(x), x) \rightarrow 0$ and $v(h(x), x) \rightarrow 0$; that is $f'(\eta^*) \rightarrow 0$ and $f(\eta^*) \rightarrow 0$. The interface conditions then become the same as the boundary conditions for a Blasius boundary layer in the absence of the water layer but displaced, and so the velocity in the air is given by the Blasius solution for the boundary layer over a flat plate. The solution in the water $f' = A\eta$ also satisfies the Blasius equation $ff''' + \nu_2 f'''' = 0$, $0 \leq \eta \leq \eta^* \rightarrow 0$ and implies that the jump conditions $[f] = [f'] = 0$ may be replaced with the Blasius boundary conditions $f(0) = f'(0) = 0$ applied upon a solid surface.

This shows that our original assumptions are self-consistent. The reader may verify that the solution (13) with $c(x)$ given by (16) is self-similar (satisfies (24) without the the bracketed term). The main good luck that we have is that $\eta^* \rightarrow 0$ for large x even though $h(x) \rightarrow \infty$.

4 Non-similar boundary layers

Since the asymptotic solution for large ξ is similar, but not in the usual sense, we are motivated to see if this solution can be embedded in a large class of non-similar solutions for large ξ (large Reynolds number $Ux/2\nu_2$) and to investigate the possibility that the asymptotic solution enjoys a special status as a global attractor for all solutions of this non-similar family.

Self similar boundary layers depend only on η and not on ξ . The ξ derivatives of u, v and η^* may be small, of the order of ξ^{-n} , $n \geq 1$, when ξ is large. We retain those terms in each equation which are $O(1)$, dropping all terms of $O(\xi^{-n})$. For this computation we assumed

that the first derivative of u with respect to ξ scale with ξ^{-1} , the second derivative with ξ^{-2} and $\frac{\partial \eta^*}{\partial \xi} = O(\xi^{-3/2})$. These scalings can be verified *a posteriori*. We find that

$$ff'' + \nu f''' - \xi(f' \frac{\partial f'}{\partial \xi} - f'' \frac{\partial f}{\partial \xi}) = 0, \quad (24)$$

and at $\eta = \eta^*$:

$$\frac{\partial p}{\partial \eta} = 0, \quad [f'] = 0, \quad [f] = 0, \quad [\mu f''] = 0, \quad [p] = [\rho]g\eta^*, \quad \frac{\partial \eta^*}{\partial \xi} = \frac{1}{\xi}(\frac{v}{u} - \eta^*). \quad (25)$$

Equation (24) can be found in Schlichting (1987). We may remark that the contributions of the viscous terms in the normal stress balance are ξ^{-2} times the terms retained and the surface tension terms are ξ^{-3} times those retained.

5 Solutions of initial value problems for the non-similar, two-fluid boundary layer equation

5.1 Evolution of a profile which is initially parabolic in segments.

Since the non-similar solutions depend on ξ , we are obliged to consider the evolution of flows prescribed at some initial position $\xi = \xi_o$. Fortunately our simulations of those initial value problems indicate a rapid decay from initial values to the asymptotic solution described in §3. This situation is not unfamiliar. In the classical theory of boundary layers, the Blasius solution, the similarity solution, is a global attractor for all initial value problems which are not similar (see Serrin (1967)). In our case the attractor cannot be self-similar, but the non-similar solution of §3 arises asymptotically, for large ξ from all initial conditions explored. The first initial condition we used to solve (24) and (25) is plotted below.

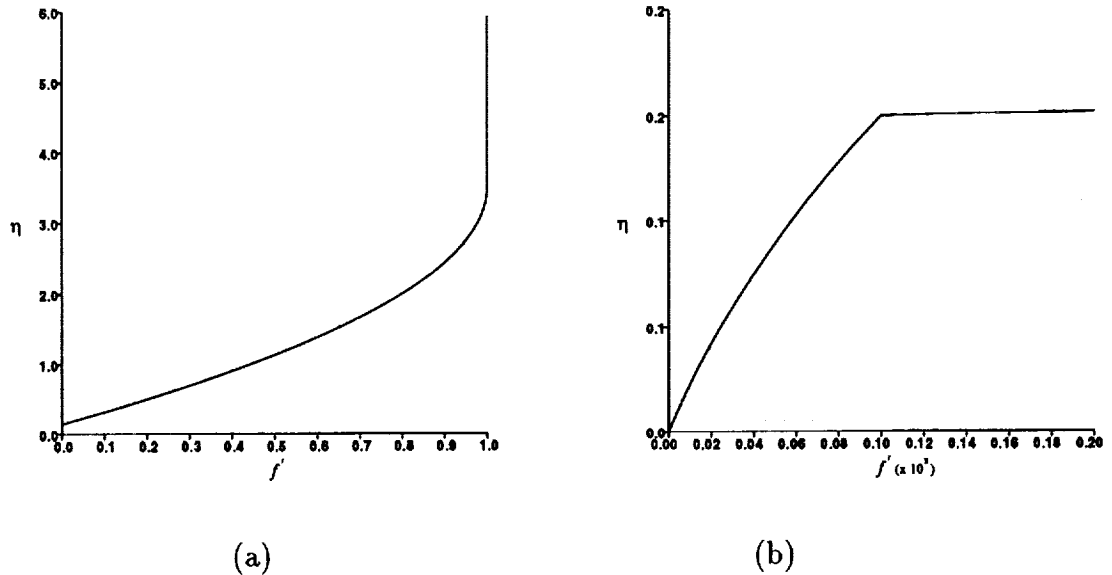


Figure 1. Parabolic initial condition assumed for the horizontal velocity component f' with $\eta^* = 0.15$ and $\xi_o = 50$. (a) Initial condition. (b) Detailed plot of initial condition at the interface.

For this initial condition $\eta^* = 0.15$ and $\xi_o = 50$. These values were chosen to be representative of conditions discussed by Hastings and Manuel (1985), in which they describe the results of their wind tunnel measurements of a wing in simulated rain. In the above profile, for $0 < \eta < \eta^*$, f' is parabolic with f''' being positive. For $\eta^* < \eta < 3.5$, f' is parabolic with f''' being negative, and for $\eta > 3.5$, $f' = 1.0$.

We solved (24) and (25) subject to the aforementioned initial conditions for $\xi > \xi_o$ using a finite difference scheme found in Schlichting (1987). This scheme is iterative using second-order differencing for the η derivatives, and a first-order, implicit Euler differencing for the ξ derivatives. We assumed an interface $\eta^* = a\xi^n$, where $a = \eta^*(\xi_o)/\xi_o^{n(\xi_o)}$ and found the $n(\xi)$ given in figure 2.

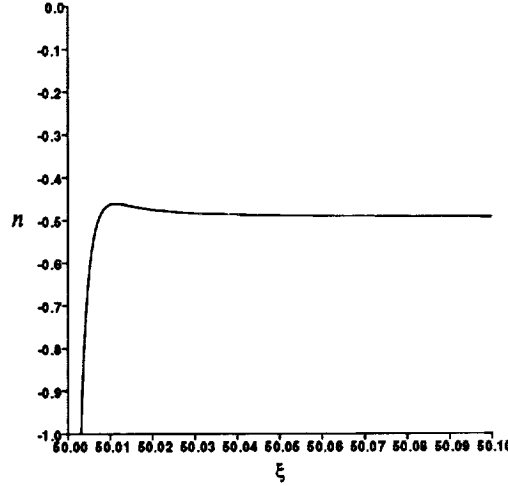


Figure 2. Plot of n for the non-similar boundary layer with initial conditions from figure 1.

The exponent function $n(\xi)$ decays rapidly to $-1/2$, corresponding to a limiting power law increase $h(x) \propto x^{1/4}$ of the interface height as given by the asymptotic solution shown in figure 1. For ξ not much larger than ξ_0 the horizontal velocity component f' becomes linear in η , $f' = c(\xi)\eta$, in the water layer and remains so for all greater ξ . The shear stress in the water, $\frac{\mu_1}{\mu_2}c$, is directly related to the shear stress in the air at the interface through the tangential stress condition found in (25). From our calculations we find that the shear stress in the air at the interface, f'' , asymptotically tends to the shear stress in the Blasius boundary layer of a single fluid over a flat plate at the plate surface, as shown in figure 3.

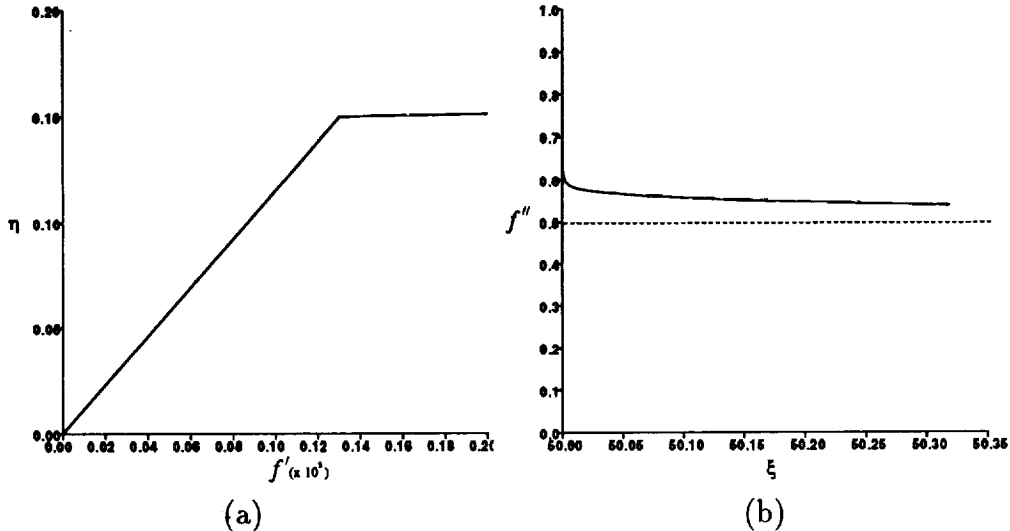


Figure 3 (a) Detailed plot of boundary layer solution in the water layer at $\xi = 50.0675$ for the initial conditions of figure 1. (b) Shear stress, f'' , in the air at the interface, $\eta^* = a\xi^{n(\xi)}$, for $\xi > \xi_0$.

Notice that the exponent function $n(\xi)$ tends to its asymptotic value extremely rapid, while

the shear stress at the interface in the air f'' has a much slower decay. The reason for this difference is $n(\xi)$ becomes nearly $-1/2$ as soon as the horizontal velocity component in the water becomes linear, which occurs for ξ not very much greater than ξ_o . Figure 3 shows that the flow has not yet reached its asymptotic form, since the shear stress at the interface in the air is appreciably different from its asymptotic value. The flow then slowly tends to its asymptotic state. The flow is non-similar for finite ξ because the boundary layer height and the interface do not scale the same. Asymptotically one may say the flow is similar because η^* goes to zero and the flow in the air is the self-similar Blasius profile.

5.2 Evolution of another profile which is initially parabolic in segments.

In the next example we used the same initial $f'(\eta)$ for $\eta > \eta^*$ as in figure 1(a), but the profile shown in figure 1(b) was replaced with the one shown in figure 4.

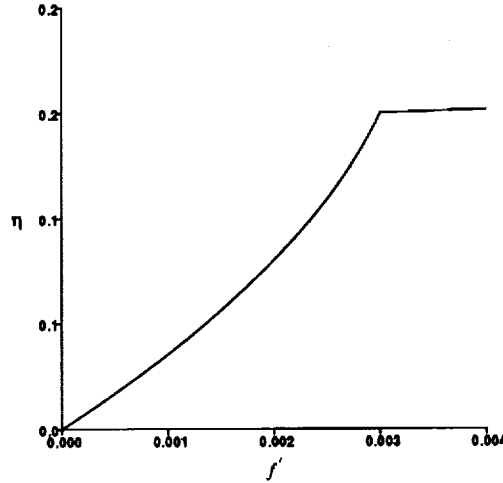


Figure 4. Initial profile in the water at $\xi = \xi_o$. The profile in the air is shown in figure 1(a).

In figure 5 we show the evolution of the exponent $n(\xi)$ for $\xi > \xi_o$ for the aforementioned initial condition. Obviously $n(\xi) \rightarrow -1/2$ for large ξ and $\eta^* = a\xi^{-1/2}$ for large ξ . The solution given in §3 is attained asymptotically.

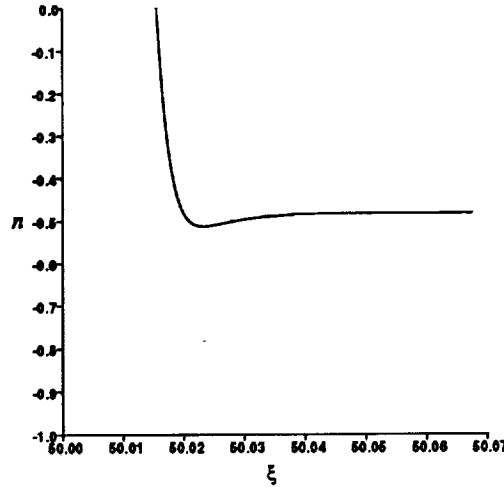


Figure 5. Exponent function $n(\xi)$ for $\eta^* = a\xi^{n(\xi)}$.

5.3 Evolution of a profile which is initially in similarity form but with $\eta^*(\xi_0) = 0.15 > 0$.

The initial condition shown in figure 6 is generated from (24) and (25) when the ξ derivatives are set to zero, so that

$$ff'' + \nu f''' = 0, \quad (26)$$

and at $\eta = \eta^*$:

$$\frac{\partial p}{\partial \eta} = 0, \quad [f'] = 0, \quad [f] = 0, \quad [\mu f''] = 0, \quad [p] = [\rho]g\eta^*. \quad (27)$$

This system is solved using a iterative finite difference scheme using second order differencing and gives rise to the profiles shown in figure 6.

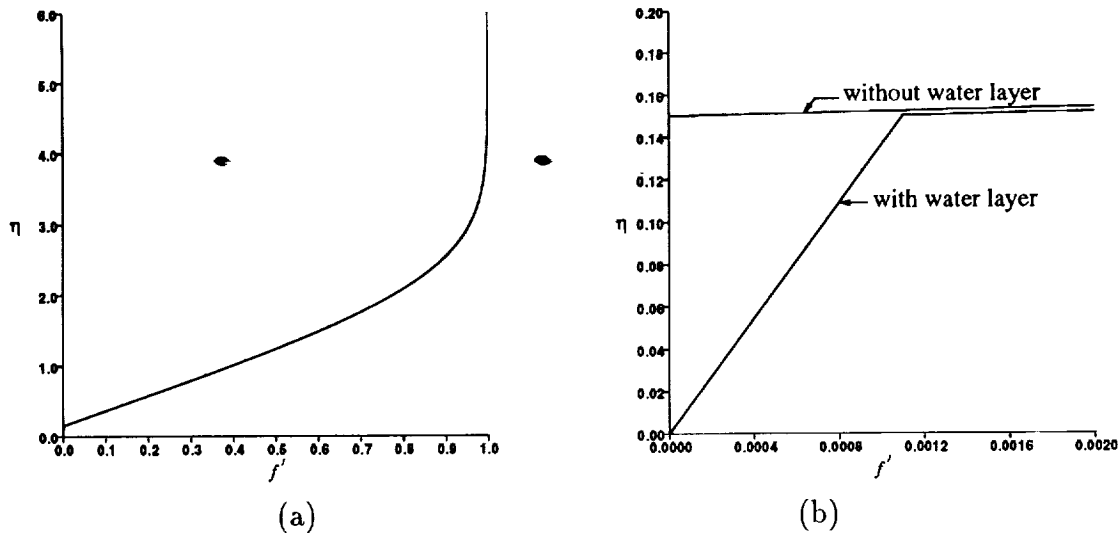


Figure 6. Solution $f'(\eta)$ of (26) and (27). (a) $\eta > 0.15$. (b) $\eta < 0.15$. The Blasius solution of (24) for $f(0.15) = f'(0.15) = 0$ is also shown in (b).

The profiles in figure 6 were used for initial values in the non-similar equations (24) and (25) and they evolved to the coupled self-similar solutions described in §3 in which $\eta^*(\xi) \rightarrow 0$. The difference between the solution in the air and the classical Blasius flat plate solution also tends to zero. A graph of the exponent function for this example is shown figure 7.

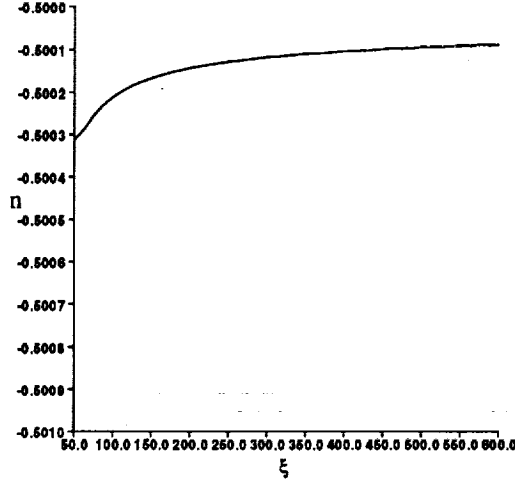


Figure 7. Exponent function $n(\xi)$ for $\eta^* = a\xi^{n(\xi)}$ for the initial conditions of figure 6.

In these examples and in all the others, which we tried but are not shown, the asymptotic solution given in §3 is ultimately attained.

6 Behavior of ξ derivatives of the non-similar solution

In deriving the system which lead to the above solutions, we assumed that first and second derivatives of u and η^* with respect to ξ were inversely proportional to ξ^{-n} , $n \geq 1$. From our solution we find that $\frac{\partial \eta^*}{\partial \xi}$ scales like $\xi^{-3/2}$ and $\frac{\partial^2 \eta^*}{\partial \xi^2}$ scales like $\xi^{-5/2}$, in agreement with our scalings. Since ξ scales with $x^{1/2}$, the interface position scales with $x^{1/4}$.

In order to examine the ξ derivatives of u , we define two functions,

$$F_1(\eta, \xi) = \xi \frac{\partial f'}{\partial \xi}, \quad (28)$$

$$F_2(\eta, \xi) = \xi^2 \frac{\partial^2 f'}{\partial \xi^2}. \quad (29)$$

Depending upon the initial conditions chosen at ξ_o , $F_1(\eta, \xi_o)$ and $F_2(\eta, \xi_o)$ may be extremely large. However, for larger values of ξ the horizontal velocity component in the water becomes linear in η , $n(\xi)$ tends to $-1/2$ and $F_1(\eta, \xi) < 1$, $F_2(\eta, \xi) < 1$ (see figure 8).

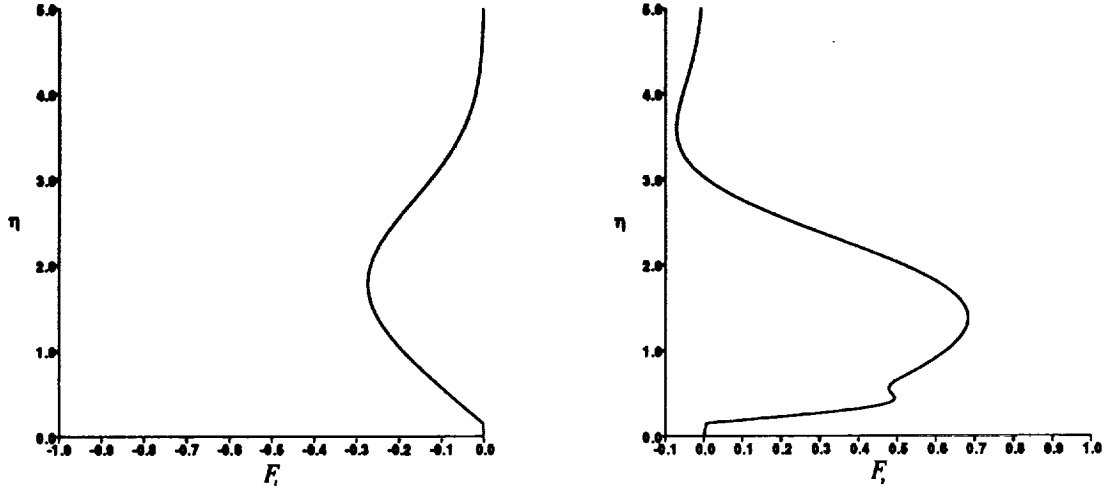


Figure 8. Plot of $F_1(\eta, \xi)$ and $F_2(\eta\xi)$ versus η for $\xi = 50.01$ for the flow plotted in figure 6.

$|F_1|$ and $|F_2|$ decrease, as shown in figure 9, although the decrease in $|F_1|$ is very small. Since as $\xi \rightarrow \infty$, $\eta^* \rightarrow 0$ and the flow in the air goes to the Blasius boundary, both $F_1 \rightarrow 0$ and $F_2 \rightarrow 0$ as $\xi \rightarrow \infty$.

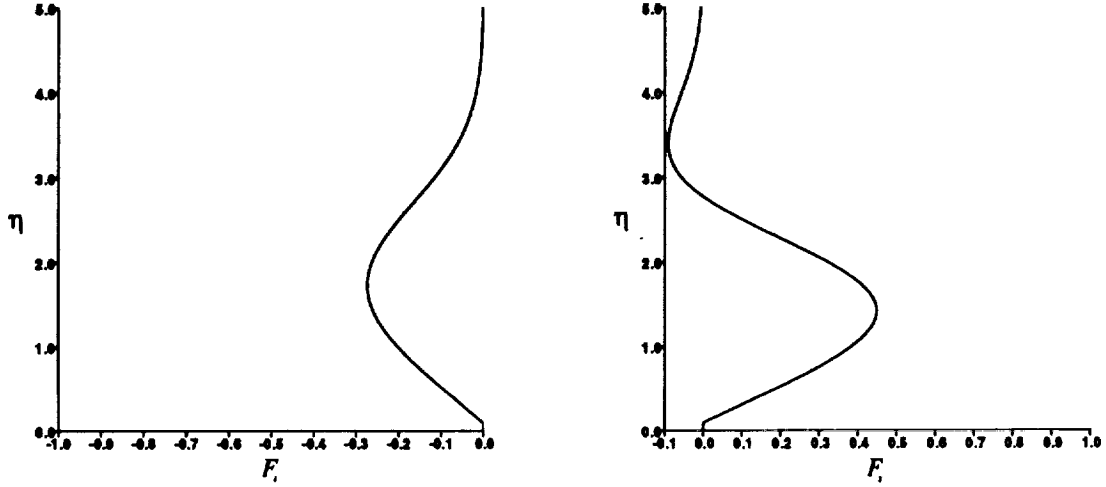


Figure 9. Plot of $F_1(\eta, \xi)$ and $F_2(\eta\xi)$ versus η for $\xi = 129.1$ for the flow plotted in figure 6.

Then since F_1 and F_2 are both $O(1)$, the assumptions that were made in deriving (24) and (25) are shown to hold.

7 Concluding remarks

The analysis given in this paper can be extended to two-fluid boundary layer problems with other free streams, say $U = U_\infty x^n$. It is also probable that the solution given in §3 and the other limiting solutions to which we have just alluded are unique large x limits of steady coupled air-water solutions of the Navier-Stokes equations with different initial profiles at $x = x_0$.

REFERENCES

- E. C. Hastings Jr. and G. S. Manuel, "Measurements of water film characteristics on airfoil surfaces from wind tunnel tests with simulated heavy rain," *AIAA Paper* 85-0259 (1985).
J. Serrin, "Asymptotic behaviour of velocity profiles in the Prandtl boundary layer theory", *Proc. R. Soc. Lond. A* **299**, 491-507 (1967).
H. Schlichting, *Boundary-Layer Theory* (McGraw-Hill, New York, 1987), 7th ed., pp. 187-191.
C.Y. Wang "The boundary layers due to shear flow over a still fluid," *Phys. Fluids A* **4**, 1304 (1992)
C.-S. Yih "Wave formation on a liquid layer for de-icing airplane wings," *J. Fluid Mech.* **212**, 41 (1990)

REPORT DOCUMENTATION PAGE			Form Approved OMB No. 0704-0188	
Public reporting burden for this collection of information is estimated to average 1 hour per response, including the time for reviewing instructions, searching existing data sources, gathering and maintaining the data needed, and completing and reviewing the collection of information. Send comments regarding this burden estimate or any other aspect of this collection of information, including suggestions for reducing this burden, to Washington Headquarters Services, Directorate for Information Operations and Reports, 1215 Jefferson Davis Highway, Suite 1204, Arlington, VA 22202-4302, and to the Office of Management and Budget, Paperwork Reduction Project (0704-0188), Washington, DC 20503.				
1. AGENCY USE ONLY (Leave blank)		2. REPORT DATE August 1993		3. REPORT TYPE AND DATES COVERED Contractor Report
4. TITLE AND SUBTITLE BOUNDARY LAYER FLOW OF AIR OVER WATER ON A FLAT PLATE			5. FUNDING NUMBERS C NAS1-19480 WU 505-90-52-01	
6. AUTHOR(S) John Nelson, Amy E. Alving, and Daniel D. Joseph				
7. PERFORMING ORGANIZATION NAME(S) AND ADDRESS(ES) Institute for Computer Applications in Science and Engineering Mail Stop 132C, NASA Langley Research Center Hampton, VA 23681-0001			8. PERFORMING ORGANIZATION REPORT NUMBER ICASE Report No. 93-57	
9. SPONSORING/MONITORING AGENCY NAME(S) AND ADDRESS(ES) National Aeronautics and Space Administration Langley Research Center Hampton, VA 23681-0001			10. SPONSORING/MONITORING AGENCY REPORT NUMBER NASA CR-191517 ICASE Report No. 93-57	
11. SUPPLEMENTARY NOTES Langley Technical Monitor: Michael F. Card Final Report To be submitted to Journal of Fluid Mechanics				
12a. DISTRIBUTION/AVAILABILITY STATEMENT Unclassified - Unlimited Subject Category 34			12b. DISTRIBUTION CODE	
13. ABSTRACT (Maximum 200 words) A non-similar boundary layer theory for air blowing over a water layer on a flat plate is formulated and studied as a two-fluid problem in which the position of the interface is unknown. The problem is considered at large Reynolds number (based on x), away from the leading edge. We derive a simple non-similar analytic solution of the problem for which the interface height is proportional to $x^{1/4}$ and the water and air flow satisfy the Blasius boundary layer equations, with a linear profile in the water and a Blasius profile in the air. Numerical studies of the initial value problem suggests that this asymptotic, non-similar air-water boundary layer solution is a global attractor for all initial conditions.				
14. SUBJECT TERMS boundary layer flow, two-fluid boundary layer, water on wings			15. NUMBER OF PAGES 16	
			16. PRICE CODE A03	
17. SECURITY CLASSIFICATION OF REPORT Unclassified		18. SECURITY CLASSIFICATION OF THIS PAGE Unclassified		19. SECURITY CLASSIFICATION OF ABSTRACT
				20. LIMITATION OF ABSTRACT

NSN 7540-01-280-5500

Standard Form 298 (Rev. 2-89)
Prescribed by ANSI Std. Z39-18
298-102

National Aeronautics and
Space Administration
Code JTT
Washington, D.C.
20546-0001
Official Business
Penalty for Private Use, \$300

BULK RATE
POSTAGE & FEES PAID
NASA
Permit No. G-27



POSTMASTER: If Undeliverable (Section 158
Postal Manual) Do Not Return