NASA Technical Memorandum 106567

9882

•

Analysis of a Slot Coupled Coplanar Waveguide Fed Patch Antenna

Jui-Ching Cheng, Nihad I. Dib, and Linda P.B. Katehi University of Michigan Ann Arbor, Michigan

and

Rainee N. Simons NYMA, Inc. 2001 Aerospace Parkway Brook Park, Ohio

Richard Q. Lee National Aeronautics and Space Administration Lewis Research Center Cleveland, Ohio

Prepared for the 1994 IEEE AP-S International Symposium and URSI Radio Science Meeting sponsored by the Institute of Electrical and Electronics Engineers Seattle, Washington, June, 19–24, 1994

NASA	(NASA-TM-106567) ANALYSIS OF A SLOT COUPLED COPLANAR WAVEGUIDE FED PATCH ANTENNA (NASA. Lewis		N94-33116
National Aeronautics and Space Administration	Research Center) 7 p		Unclas
Lewis Research Center Cleveland, Ohio 44135		G3/33	0009882

¢

Analysis of a Slot Coupled Coplanar Waveguide Fed Patch Antenna

Jui-Ching Cheng^{*}, Nihad I. Dib and Linda P.B. Katehi University of Michigan, Radiation Laboratory Ann Arbor, MI 48109

> Rainee N. Simons NYMA, Inc. 2001 Aerospace Parkway Brook Park, Ohio 44142

> > and

Richard Q. Lee National Aeronautics and Space Administration Lewis Research Center Cleveland, Ohio 44135

Summary

A slot-coupled CPW fed patch antenna is analyzed using two different techniques: the Spectral Domain Method and the Finite Difference Time Domain Method. The results from both techniques are in good agreement with experimentally obtained data.

1 Introduction

Fig. 1 shows a patch antenna fed by a short-end coplanar waveguide(CPW) through a slot on the ground plane between the patch and the coplanar waveguide. A transverse slot on the CPW is used to increase the coupling efficiency. Due to the ground plane that separates the feeding network and the radiation elements, this kind of structure provides better isolation between the active circuit components and the antennas, and more flexibility in the choice of the design parameters. According to the experimental results of [1], this structure has excellent radiation pattern and coupling efficiency.

In this paper, two methods are used to analyze this structure: the full wave spectral domain moment method (MM) and the FDTD technique. The S_{11} of the structure is calculated numerically using both methods and good agreement is obtained with experimentally obtained results.

2 Theoretical Analysis

2.1 Spectral Domain Method

Similar structures have been fully analyzed by the same method in [2]-[4]. The original structure can be separated completely to 3 regions by closing the slot and CPW with perfect conductors. According to equivalence principle, suitable sources must be added on the position of the slot and CPW to maintain the same fields.

The total electric and magnetic fields in each region are obtained by superposition of fields due to the various currents. Each field can be represented by dyadic Green's function for each region such as

$$\overline{E}_{b}\left(\overline{M}_{ap}\right) = \iint_{slot} \overline{\overline{G}}_{EM}^{b}\left(x, y, z | x_{0}, y_{0}, z_{0}\right) \cdot \overline{M}_{ap} \, dx_{0} \, dy_{0}, \tag{1}$$

where \overline{G}_{EM}^{b} is the electric field at (x,y,z) due to an infinitesimal magnetic current at (x_0,y_0,z_0) radiating in the presence of a grounded dielectric slab. This and other Green's functions needed for the analysis are obtained by using spectral domain methods.

Three coupled integral equations are obtained for the three unknown currents \overline{M}_f , \overline{J} , \overline{M}_{ap} by enforcing the boundary conditions: 1) \overline{H}^{tan} is continuous on the CPW, 2) \overline{H}^{tan} is continuous on the slot, and 3) $\overline{E}^{tan} = 0$ on the patch. Finally, expanding the unknown currents by suitable basis functions and applying Galerkin moment method, matrix equations are obtained which are solved to derive the S₁₁ of this structure.

Since the CPW line is very narrow, only y-directed magnetic currents are used to model the currents on it. Also the aperture on the ground plane and the transverse slot on the CPW are assumed to be narrow enough that only x-directed magnetic currents are necessary to model the currents on them. The currents on the patch are assumed to be only y-directed too. Since infinite traveling wave modes produce extra poles in spectral domain, it is truncated at a sufficiently large distance from the end of the CPW. The fundamental mode of CPW is calculated by the method of [5]. Although there is a small imaginary part in the propagation constant, it is not taken into account since the ratio of imaginary part to real part is smaller than 1/100 in the frequency range of interest. All the basis functions used are piecewise sinusoidal (PSW) modes.

2.2 FDTD Technique

Recently, the FDTD method has been successfully applied to characterize planar printed antennas [6,7]. The interested reader may consult these references for a detailed description of the method.

In this research, the first order Mur boundary condition is used in the left, right, tip and bottom walls in order to simulate an open structure. On the other hand, the super-absorbing first-order Mur condition is utilized in the front and back walls in order to simulate infinite lines.

To obtain $S_{11}(\omega)$, the incident and reflected fields must be known. Since the FDTD simulation calculates the total field (i.e., the sum of the incident and reflected waveforms), the incident field is obtained from that of an infinite extent line (i.e., from the source to far absorbing wall). Then, this incident field is subtracted from the total waveform to yield the reflected field.

3 Results

The dimensions of the structure are the same as those constructed in Fig. 2(a) of [1]. Fig. 2 shows the variation of $|S_{11}|$ v.s. frequency. The center of the position of the patch is the same as that of the slot in this figure. On the other hand, Fig. 3 shows the variation of $|S_{11}|$ v.s. frequency for a patch the center of which is shifted along the direction of the feed line by an amount of 0.10625 inch to the center of the slot. Experimental data for the structure shown in Fig. 2(c) of [1] is also included in the same figure. Two resonant frequencies are found around 10 GHz and 17.5 GHz. The discrepancies between the

FDTD and MM results may be attributed to the assumption of only a y-directed electric current on the patch. Results for cavity-backed, slot-coupled, CPW-fed patch antenna will be shown in the symposium.

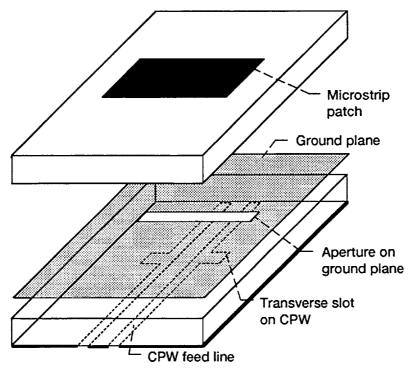
4 Acknowledgment

This work was supported by Texas Instruments.

References

2

- [1] R.N. Simons and R.Q. Lee, "Coplanar waveguide aperture coupled patch antennas with ground plane/substrate of finite extent," *Electronic Letter*, vol. 28, pp. 76–76, Jan. 1992.
- [2] P.L. Sullivan and H.H. Schaubert, "Analysis of an Aperture Coupled Microstrip Antenna," *IEEE Trans. Antennas Propagt.*, vol. AP-34, pp. 977–984, Aug. 1986.
- [3] N.K. Das and D.M. Pozar, "Multiport Scattering Analysis of General Multilayered Printed Antennas Fed by Multiple Feed Ports: Part I—Theory," *IEEE Trans. Antennas Propagat.*, vol. AP-40, pp. 469-481, May 1992.
- [4] N.K. Das and D.M. Pozar, "Multiport Scattering Analysis of General Multilayered Printed Antennas Fed by Multiple Feed Ports: Part II—Applications," *IEEE Trans, Antennas Propagat.*, vol. AP-40, pp. 482-490, May 1992.
- [5] R.W. Jackson and D.M. Pozar, "Full-wave analysis of microstrip open-end and gap discontiuities," IEEE Trans. Microwave Theory Tech., vol. MTT-33, pp. 1036–1042, Oct. 1985.
- [6] C. Wu, et al, "Accurate Characterization Planar Printed Antennas using the FDTD Method," *IEEE Trans. Antennas Propagat.*, pp. 526–533, May 1992.
- [7] A. Reineix and B. Jecko, "Analysis of Microstrip Patch Antennas Using FDTD Method," IEEE Trans. Antennas Propagat., pp. 1361–1369, Nov. 1989.



Ŧ

Figure 1.—The structure of a slot coupled CPW fed patch antenna.

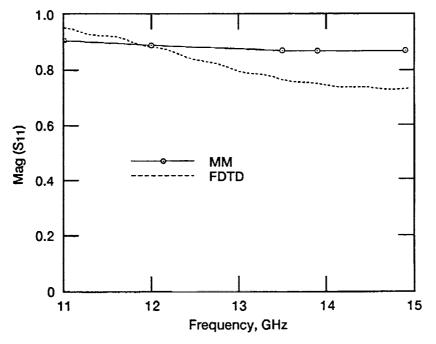


Figure 2.—Mag (S11) as a function of frequency for a centered patch.

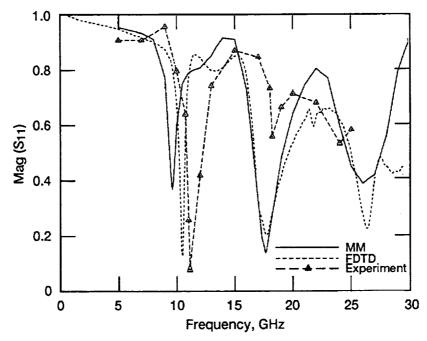


Figure 3.—Mag (S_{11}) as a function of frequency. The center of the patch and the slot are displaced by 0.10625 inch in the direction of the feed line.

REPORT D	OCUMENTATION I	PAGE	Form Approved OMB No. 0704-0188
Public reporting burden for this collection of infor	mation is estimated to average 1 hour p	er response, including the time	a for reviewing instructions, searching existing data s ts regarding this burden estimate or any other aspec ate for Information Operations and Reports, 1215 Je Juction Project (0704-0188), Washington, DC 20503.
Davis Highway, Suite 1204, Arlington, VA 22202 1. AGENCY USE ONLY (Leave blank)	2. REPORT DATE		E AND DATES COVERED
	May 1994		Technical Memorandum
4. TITLE AND SUBTITLE			5. FUNDING NUMBERS
Analysis of a Slot Coupled C	oplanar Waveguide Fed Patc	ch Antenna	
6. AUTHOR(S)			WU-506-44-2C
Jui-Ching Cheng, Nihad I. Di and Richard Q. Lee	b, Linda P.B. Katehi, Rainee	e N. Simons,	
7. PERFORMING ORGANIZATION NAM	E(S) AND ADDRESS(ES)	· · · · ·	8. PERFORMING ORGANIZATION
National Aeronautics and Spa	ce Administration		REPORT NUMBER
Lewis Research Center			E8749
Cleveland, Ohio 44135-319	1		L-0/47
9. SPONSORING/MONITORING AGEN	CY NAME(S) AND ADDRESS(ES	;)	10. SPONSORING/MONITORING AGENCY REPORT NUMBER
National Aeronautics and Spa	ce Administration		
Washington, D.C. $20546-00$			NASA TM-106567
Seattle, Washington, June 19-24, 1994.	Jui-Ching Cheng, Nihad I. Dib, and YMA, Inc., 2001 Aerospace Parkway sponsible person, Rainee N. Simons,	Linda P.B. Katehi, The Univ , Brook Park, Ohio 44142 (v	by the Institute of Electrical and Electronics En versity of Michigan, Radiation Laboratory, Ann A work funded by NASA Contract NAS3-27186); 1 6) 433-3462. 12b. DISTRIBUTION CODE
Prepared for the 1994 IEEE AP-S Inter Seattle, Washington, June 19–24, 1994. Michigan 48109; Rainee N. Simons, N Lee, NASA Lewis Research Center. Re 12a. DISTRIBUTION/AVAILABILITY ST Unclassified - Unlimited	Jui-Ching Cheng, Nihad I. Dib, and YMA, Inc., 2001 Aerospace Parkway sponsible person, Rainee N. Simons,	Linda P.B. Katehi, The Univ , Brook Park, Ohio 44142 (v	rersity of Michigan, Radiation Laboratory, Ann A work funded by NASA Contract NAS3–27186); 1 6) 433–3462.
Prepared for the 1994 IEEE AP-S Inter Seattle, Washington, June 19–24, 1994 Michigan 48109; Rainee N. Simons, N Lee, NASA Lewis Research Center. Re 12a. DISTRIBUTION/AVAILABILITY ST	Jui-Ching Cheng, Nihad I. Dib, and YMA, Inc., 2001 Aerospace Parkway sponsible person, Rainee N. Simons,	Linda P.B. Katehi, The Univ , Brook Park, Ohio 44142 (v	rersity of Michigan, Radiation Laboratory, Ann A work funded by NASA Contract NAS3–27186); 1 6) 433–3462.
Prepared for the 1994 IEEE AP-S Inter Seattle, Washington, June 19–24, 1994. Michigan 48109; Rainee N. Simons, N Lee, NASA Lewis Research Center. Re 12a. DISTRIBUTION/AVAILABILITY ST Unclassified - Unlimited	Jui-Ching Cheng, Nihad I. Dib, and YMA, Inc., 2001 Aerospace Parkway sponsible person, Rainee N. Simons, ATEMENT	Linda P.B. Katehi, The Univ , Brook Park, Ohio 44142 (v	rersity of Michigan, Radiation Laboratory, Ann A work funded by NASA Contract NAS3–27186); 1 6) 433–3462.
 Prepared for the 1994 IEEE AP-S Inter Seattle, Washington, June 19–24, 1994, Michigan 48109; Rainee N. Simons, N Lee, NASA Lewis Research Center. Re 12a. DISTRIBUTION/AVAILABILITY ST Unclassified - Unlimited Subject Category 33 13. ABSTRACT (Maximum 200 words) A slot-coupled CPW fed patc 	Jui-Ching Cheng, Nihad I. Dib, and YMA, Inc., 2001 Aerospace Parkway sponsible person, Rainee N. Simons, ATEMENT h antenna is analyzed using	Linda P.B. Katehi, The Univ , Brook Park, Ohio 44142 (v organization code 5630, (21	rersity of Michigan, Radiation Laboratory, Ann A work funded by NASA Contract NAS3–27186); 1 6) 433–3462.
 Prepared for the 1994 IEEE AP-S Inter Seattle, Washington, June 19–24, 1994, Michigan 48109; Rainee N. Simons, N Lee, NASA Lewis Research Center. Re 12a. DISTRIBUTION/AVAILABILITY ST Unclassified - Unlimited Subject Category 33 13. ABSTRACT (Maximum 200 words) A slot-coupled CPW fed patc Finite Difference Time Doma 	Jui-Ching Cheng, Nihad I. Dib, and YMA, Inc., 2001 Aerospace Parkway sponsible person, Rainee N. Simons, ATEMENT h antenna is analyzed using in Method. The results from	Linda P.B. Katehi, The Univ , Brook Park, Ohio 44142 (v organization code 5630, (21	versity of Michigan, Radiation Laboratory, Ann A vork funded by NASA Contract NAS3-27186); 1 6) 433-3462. 12b. DISTRIBUTION CODE ues: the Spectral Domain Method an
 Prepared for the 1994 IEEE AP-S Inter Seattle, Washington, June 19–24, 1994, Michigan 48109; Rainee N. Simons, N Lee, NASA Lewis Research Center. Re 12a. DISTRIBUTION/AVAILABILITY ST Unclassified - Unlimited Subject Category 33 13. ABSTRACT (Maximum 200 words) A slot-coupled CPW fed patc Finite Difference Time Doma obtained data. 14. SUBJECT TERMS Aperture coupled patch anter 	Jui-Ching Cheng, Nihad I. Dib, and YMA, Inc., 2001 Aerospace Parkway sponsible person, Rainee N. Simons, ATEMENT h antenna is analyzed using in Method. The results from	Linda P.B. Katehi, The Unix , Brook Park, Ohio 44142 (v organization code 5630, (21 two different techniq h both techniques are	rersity of Michigan, Radiation Laboratory, Ann A work funded by NASA Contract NAS3-27186); 1 6) 433-3462. 12b. DISTRIBUTION CODE ues: the Spectral Domain Method an in good agreement with experimenta in good agreement with experimenta 15. NUMBER OF PAGES 7 16. PRICE CODE A02

ī;

۲.

ŧ