



# The Corrosion Protection of Several Aluminum Alloys by Chromic Acid and Sulfuric Acid Anodizing

M.D. Danford

(NASA-TP-3490)THE CORROSIONN94-37578PROTECTION OF SEVERAL ALUMINUMALLOYS BY CHROMIC ACID AND SULFURICUnclasACID ANDDIZING (NASA. MarshallUnclasSpace Flight Center)26 pH1/260017055



# The Corrosion Protection of Several Aluminum Alloys by Chromic Acid and Sulfuric Acid Anodizing

M.D. Danford Marshall Space Flight Center • MSFC, Alabama

National Aeronautics and Space Administration Marshall Space Flight Center • MSFC, Alabama 35812

### TABLE OF CONTENTS

	Page
INTRODUCTION	1
EXPERIMENTAL PROCEDURE	1
RESULTS AND DISCUSSION	2
7075-T6 Aluminum 7075-T73 Aluminum 6061-T6 Aluminum 2024-T3 Aluminum	3
CONCLUSIONS	4
REFERENCES	5

## LIST OF ILLUSTRATIONS

Figure	Title	Page
1.	Primary equivalent circuit model for analysis of EIS data	7
2.	Equivalent circuit model for calculating the Warburg coefficient	8
3.	Charge transfer resistance, 7075-T6 Al, chromic acid anodize	9
4.	Pore resistance, 7075-T6 Al, chromic acid anodize	9
5.	Warburg coefficient, 7075-T6 Al, chromic acid anodize	10
6.	Corrosion current, 7075-T6 Al, chromic acid anodize	10
7.	Charge transfer resistance, 7075-T6 Al, sulfuric acid anodize	11
8.	Pore resistance, 7075-T6 Al, sulfuric acid anodize	11
9.	Warburg coefficient, 7075-T6 Al, sulfuric acid anodize	12
10.	Corrosion current, 7075-T6 Al, sulfuric acid anodize	12
11.	Charge transfer resistance, 7075-T73 Al, chromic acid anodize	13
12.	Pore resistance, 7075-T73 Al, chromic acid anodize	13
13.	Corrosion current, 7075-T73 Al, chromic acid anodize	14
14.	Charge transfer resistance, 7075-T73 Al, sulfuric acid anodize	14
15.	Pore resistance, 7075-T73 Al, sulfuric acid anodize	15
16.	Corrosion current, 7075-T73 Al, sulfuric acid anodize	15
17.	Charge transfer resistance, 6061-T6 Al, chromic acid anodize	16
18.	Pore resistance, 6061-T6 Al, chromic acid anodize	16
19.	Corrosion current, 6061-T6 Al, chromic acid anodize	17
20.	Charge transfer resistance, 6061-T6 Al, sulfuric acid anodize	17
21.	Pore resistance, 6061-T6 Al, sulfuric acid anodize	18
22.	Corrosion current, 6061-T6 Al, sulfuric acid anodize	18
23.	Charge transfer resistance, 2024-T3 Al, chromic acid anodize	19

а **.** 

## LIST OF ILLUSTRATIONS (Continued)

Figure	Title	Page
24.	Pore resistance, 2024-T3 Al, chromic acid anodize	19
25.	Corrosion current, 2024-T3 Al, chromic acid anodize	20
26.	Charge transfer resistance, 2024-T3 Al, sulfuric acid anodize	20
27.	Pore resistance, 2024-T3 Al, sulfuric acid anodize	21
28.	Corrosion current, 2024-T3 Al, sulfuric acid anodize	21

#### TECHNICAL PAPER

#### THE CORROSION PROTECTION OF SEVERAL ALUMINUM ALLOYS BY CHROMIC ACID AND SULFURIC ACID ANODIZING

#### INTRODUCTION

Due to the severe restrictions being placed on the use of hexavalent chromium (a prime component of chromic acid anodizing) by federal and state mandates, it was deemed worthwhile to investigate the corrosion protection afforded aluminum (Al) alloys, by this method, and to compare them to the corrosion protection by sulfuric acid anodizing. Both electrochemical impedance spectroscopy (EIS), an alternating current (ac) method, and the direct current (dc) polarization resistance (PR) method were employed in this investigation.

Because results of the comparisons for Al alloys might be different for alloys of different compositions or tempers, several Al alloys differing in these respects were studied. In particular, 7075-T6 and 7075-T73 Al, 6061-T6 Al, and 2024-T3 Al were studied—each with both chromic acid and sulfuric acid anodizing. Results of these studies are presented in this report.

#### EXPERIMENTAL PROCEDURE

Flat plates, 10.2 by 15.2 cm (4 by 6 in), of 7075-T6 Al, 7075-T73 Al, 6061-T6 Al, and 2024-T3 Al were anodized using either the chromic acid (type I) or the sulfuric acid (type II) techniques. The anodized coat was removed on one side by either sanding or grit blasting to provide electrical contact. In general, plates anodized by the chromic acid technique provided a rather soft anodized coat which was easily removed by sanding. On the other hand, plates which were anodized using the sulfuric acid technique provided a rather hard, durable coat which had to be grit blasted for removal. The anodized plates were clamped into flat corrosion cells manufactured by EG&G-PARC and exposed to 3.5 percent sodium chloride (Na-Cl) at pH 5.4, a very corrosive medium. Corrosion data were obtained over a period of 27 days. Silver/silver chloride reference electrodes were used in all cases.

Both EIS (an ac method) and the PR technique (a dc method) were employed in this investigation. Generally, all plates were amenable to study by both methods, since corrosion currents were large enough to measure with the PR technique.

The EG&G-PARC model 378 ac impedance system was used for all corrosion measurements. For the EIS measurements, data were taken in three sections. The first two sections, beginning at 0.001 and 0.1 Hz, respectively, were obtained using the fast Fourier transform technique. The third data section, ranging from 6.28 to 40,000 Hz, was collected using the lock-in amplifier technique. The sequencing was performed automatically using the autoexecute procedure, with all data merged to a single set for each run. After collection, these data were processed and analyzed by computer using the models of figures 1 and 2. The same computer also controlled the experiment.

Data for the PR technique were collected using the same instrumentation with the EG&G-PARC model 342C software, which was developed especially for dc measurements. Instrumentation developed

by EG&G-PARC automatically corrected the data for IR drop during the scan. The potential applied to the specimen during the scan varied from -20 to +20 mV on either side of the corrosion potential  $E_{\text{CORR}}$ , with data points (current and potential) being recorded in  $^{1}/_{4}$  mV increments.

The primary equivalent circuit model for interpretation of EIS data is shown in figure 1. The circuit model of figure 2 was used to calculate the effect of diffusion polarization. The Warburg coefficient sigma is obtained using this model. The higher the value of sigma, the less the diffusion of the surrounding medium through the specimen coat. If the value of sigma exceeds that of the charge transfer parameter R(T), the corrosion mechanism is diffusion controlled. Generally, there is a strong correlation between the pore resistance (R(P))-time curves and sigma-time curves; that is, as the pore resistance becomes less, the diffusion through the coating increases. The development and selection of the models of figures 1 and 2 have been discussed previously.<sup>1</sup>

Values of each of the circuit components in either figure 1 or 2 were treated as parameters in the nonlinear ORGLS<sup>2</sup> least squares programs, which automatically adjusted these parameters to obtain a best fit to the observed Bode magnitude data (log impedance versus log $\omega$ , where  $\omega = 2\pi \times$  frequency). Good estimates of the corrosion rates were obtained from EIS data using the Stern-Geary equation for charge transfer control.<sup>3–5</sup> Tafel constants ( $b_a$  and  $b_c$ ) were assumed to be 50 mV each. The value of 50 mV for each of the Tafel constants has been found to provide excellent agreement with values of  $I_{CORR}$  obtained by the dc PR measurements.<sup>6</sup> Corrosion rates are directly related to values of  $I_{CORR}$  and are determined from the  $I_{CORR}$  values by methods described previously.<sup>6</sup>

In the PR method, curves of potential versus current were obtained, and the data were analyzed using the program POLCURR.<sup>7</sup> The theory for the PR technique has been described previously.<sup>8</sup>

#### **RESULTS AND DISCUSSION**

In this section, results are presented for 7075-T6, 7075-T73, 6061-T6, and 2024-T3 aluminum alloys. Pertinent results are summarized in table 1. Results for 2219-T87 aluminum alloy<sup>9</sup> are included in table 1 for comparison purposes.

#### 7075-T6 Aluminum

For the chromic acid anodizing case, the charge transfer resistance R(T)-time curve is shown in figure 3, and the pore resistance R(P)-time curve is shown in figure 4. Both curves show a general decrease in these parameters, indicating a general increase in corrosion rate of the Al metal and porosity of the coating. The sigma-time curve in figure 5 indicates an increase in diffusion with time, and the  $I_{CORR}$ -time curve in figure 6 shows that the corrosion rate is indeed increasing.

For the sulfuric acid case, the R(T)-time curve is shown in figure 7, and the R(P)-time curve in figure 8. The R(P)-time curve actually indicates a slight rise in pore resistance with time. The sigma ( $\sigma$ )-time and  $I_{CORR}$ -time curves are shown in figures 9 and 10, respectively.

The corrosion rate for bare 7075-T6 Al is 7.02 mpy, the highest corrosion rate observed for any of the Al alloys in this study. Significant results are summarized in table 1. The percent reduction of the 27-day average from that of the base metal was 77.6 and 99.9 percent, respectively, for chromic acid and

sulfuric acid anodizing. The mean daily increase of  $I_{\text{CORR}}$  for the chromic acid case is 0.1605  $\mu$ A/day, the highest value observed in this work.

#### 7075-T73 Aluminum

R(T), R(P), and  $I_{CORR}$ -time curves for the 7075-T73 Al alloy anodized with the chromic acid technique are shown in figures 11 through 13. Because values of R(T) and R(P) had reached rather low values because of high corrosion currents, EIS measurements were stopped at 15 days and measurements were continued using only the PR method. Both R(T)-time and R(P)-time curves show steadily declining values. The  $I_{CORR}$ -time curve exhibits a large maximum at 13 days and drops to lower values thereafter.

The same curves for the sulfuric acid technique are shown in figures 14 through 16. The R(T)time curve oscillates rather extensively, but shows a slightly increasing value of this parameter with time. The R(P)-time curve also shows a slightly increasing trend, while, as expected, the  $I_{CORR}$ -time curve slightly decreases with time.

The corrosion rate for bare 7075-T73 Al is 3.47 mpy, intermediate between those for 7075-Al and 2219-T87 Al. The percent reductions in corrosion currents were 90.6 and 99.99 percent for the chromic acid and sulfuric acid cases, respectively. The mean daily change in corrosion current  $(-1.69 \times 10^{-6} \text{ mpy})$  for the sulfuric acid was the smallest observed in this work, as was' the average value for the corrosion current.

#### 6061-T6 Aluminum

For the chromic acid case, R(T)-time, R(P)-time, and  $I_{CORR}$ -time curves are shown in figures 17 through 19, respectively. The R(T)-time curve, after an initial decrease, rises steadily until day 25, where it drops rapidly. The R(P)-time curve decreases in value overall, while the  $I_{CORR}$ -time curve is oscillatory, but exhibits a slight overall increase in value.

R(T)-time, R(P)-time, and  $I_{CORR}$ -time curves for the sulfuric acid case are shown in figures 20 through 22, respectively. The R(T)-time curve is generally decreasing, while the R(P)-time curve shows a large maximum at 12 days, but steadily decreases thereafter. The trend in the  $I_{CORR}$ -time curve is generally toward higher values.

The corrosion rate for bare 6061-T6 Al was measured as 2.62 mpy, a little lower than that for 7075-T73 Al. As shown in table 1, the percent reductions of the 27-day average corrosion currents over that of the bare metal are 91.6 and 98.1 percent for the chromic acid and sulfuric acid cases, respectively.

#### 2024-T3 Aluminum

For 2024-T3 Al, curves for the chromic acid case are shown in figures 23 through 25. Both the R(T)-time and R(P)-time curves, though oscillating, show a general overall decrease in value. The  $I_{\text{CORR}}$ -time curve in figure 25 shows a general increase in the value of the corrosion current with time.

Curves for the sulfuric acid case are shown in figures 26 through 28. The oscillating curves for R(T) and R(P) generally decrease in value. The  $I_{CORR}$ -time curve in figure 28 oscillates rather extensively, but, as table 1 shows, there is a positive mean daily increase in  $I_{CORR}$ .

The corrosion rate for the bare metal is 2.72 mpy, about the same as that for 6061-T6 Al. The percent reduction for the chromic acid case over that of the bare metal was only 76.4 percent, the lowest value observed in this work. The corresponding value for the sulfuric acid case was 93.3 percent. All other pertinent quantities are also shown in table 1.

#### CONCLUSIONS

For aluminum alloys 7075-T6, 7075-T73, 6061-T6, and 2024-T3, corrosion rate reductions are higher for sulfuric acid anodizing than for chromic acid anodizing in all cases. Also, in most cases, the mean daily increases of corrosion current are larger for chromic acid anodizing. Anodized coats produced by chromic acid anodizing are soft and easily removed. On the other hand, coats produced by sulfuric acid anodizing are harder and more durable. Furthermore, a thicker anodized coat is more easily achieved by sulfuric acid anodizing. Therefore, from this work, it is concluded that sulfuric acid anodizing is superior to chromic acid anodizing.

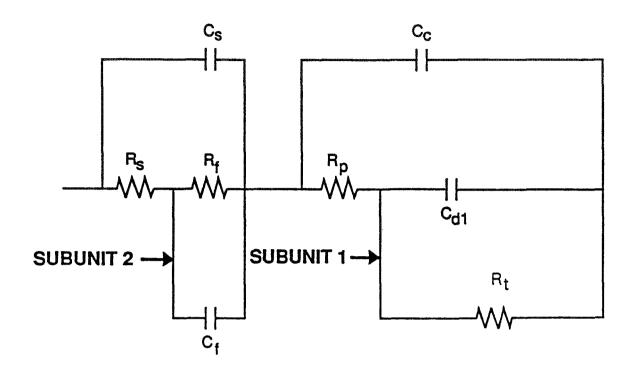
#### REFERENCES

- 1. Danford, M.D.: NASA Technical Memorandum TM-100402, June 1990.
- 2. Busing, W.R., and Levy, H.A.: "General Nonlinear Least Squares Program ORGLS." Oak Ridge National Laboratory, 1958.
- 3. Stern, M., and Geary, A.L.: Journal of the Electrochemical Society, vol. 102, 1955, p. 609.
- 4. Stern, M., and Geary, A.L.: Journal of the Electrochemical Society, vol. 104, 1957, p. 56.
- 5. Stern, M.: Corrosion, vol. 14, 1958, p. 440t.
- 6. Danford, M.D.: NASA Technical Memorandum TM-100366, April 1989.
- 7. Gerchakov, S.M., Udey, L.R., and Mansfield, F.: "An Improved Method for Analysis of Polarization Resistance Data." Corrosion, vol. 37, 1981, p. 696.
- 8. Danford, M.D., and Higgins, R.H.: NASA Technical Paper 2459, April 1985.
- 9. Danford, M.D.: NASA Technical Memorandum TM-108383, November 1992.

Material and Temper/ Anodize	7-Day (μΑ)	27-Day (μA)	Percent Increase	Mean Daily Increase	Percent Reduction Over Base Metal
2219-T87* Chromic Acid Sulfuric Acid	0.0251 0.00957	0.0654 0.01152	160.2 20.4	0.00339 0.00016	91.5 98.5
<u>7075-T6</u> Chromic Acid Sulfuric Acid	0.9600 0.01103	2.6453 0.01822	175.6 65.2	0.1605 0.0007	77.6 99.9
<u>7075-T73</u> Chromic Acid Sulfuric Acid	0.0570 4.88×10 <sup>-5</sup>	0.7047 5.87×10 <sup>-5</sup>	1,142.3 20.4	0.0266 -1.69×10 <sup>-6</sup>	90.6
<u>6061-T6</u> Chromic Acid Sulfuric Acid	0.3581 0.0712	0.4758 0.1094	32.9 53.7	0.0074 0.0078	91.6 98.1
<u>2024-T3</u> Chromic Acid Sulfuric Acid	0.6234 0.1075	1.3930 0.3962	123.4 268.3	0.0648 0.0186	76.4 93.3

# Table 1. Average corrosion currents for anodized aluminum alloys with mean daily increase.

\*Included for comparison purposes.

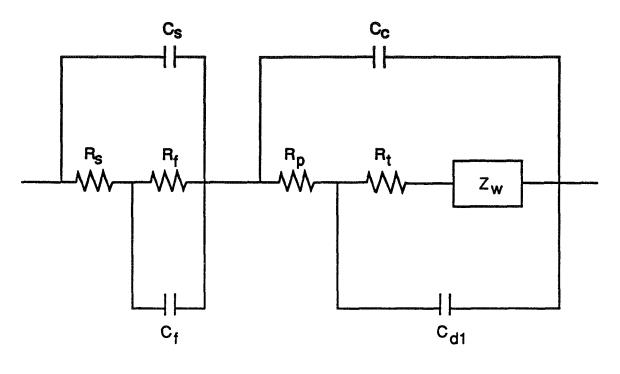


UNIT 2 COATING-SOLUTION UNIT

UNIT 1 METAL-COATING UNIT

- C<sub>S</sub> SOLUTION CAPACITANCE
- R<sub>s</sub> SOLUTION RESISTANCE
- Cf FARADAIC CAPACITANCE (COATING/SOLUTION)
- Rf FARADAIC RESISTANCE
- C<sub>c</sub> COATING CAPACITANCE
- R<sub>D</sub> COATING RESISTANCE
- Rt CHARGE TRANSFER RESISTANCE
- Cd1 METAL/COATING INTERFACE CAPACITANCE

Figure 1. Primary equivalent circuit model for analysis of EIS data.



UNIT 2 COATING-SOLUTION UNIT

UNIT 1 METAL-COATING UNIT

- C<sub>S</sub> SOLUTION CAPACITANCE
- R<sub>s</sub> SOLUTION RESISTANCE
- Cf FARADAIC CAPACITANCE (COATING/SOLUTION)
- Rf FARADAIC RESISTANCE
- C<sub>c</sub> COATING CAPACITANCE
- R<sub>D</sub> COATING RESISTANCE
- Rt CHARGE TRANSFER RESISTANCE
- Cd1 METAL/COATING INTERFACE CAPACITANCE
- Zw WARBURG IMPEDANCE (DIFFUSION POLARIZATION)

Figure 2. Equivalent circuit model for calculating the Warburg coefficient.

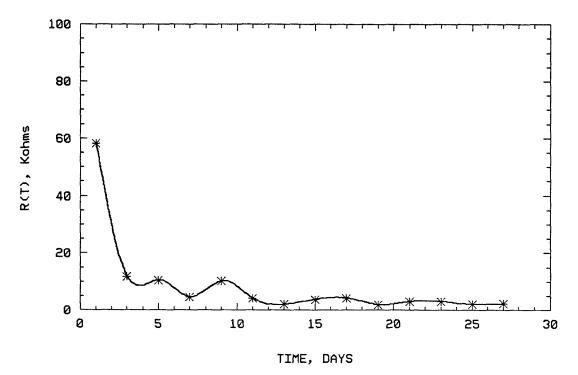


Figure 3. Charge transfer resistance, 7075-T6 Al, chromic acid anodize.

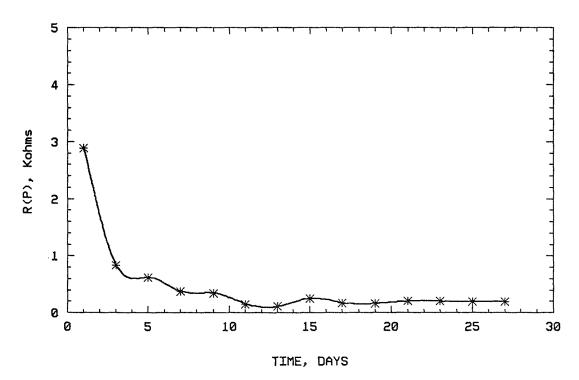


Figure 4. Pore resistance, 7075-T6 Al, chromic acid anodize.

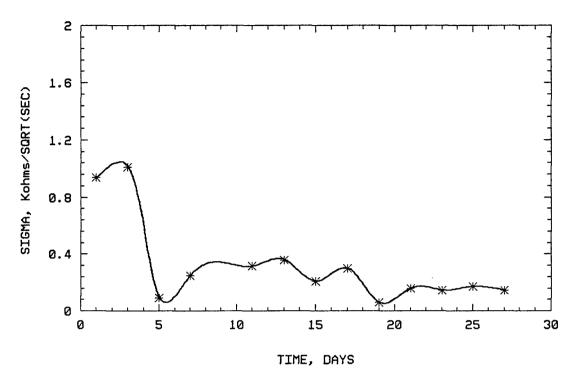


Figure 5. Warburg coefficient, 7075-T6 Al, chromic acid anodize.

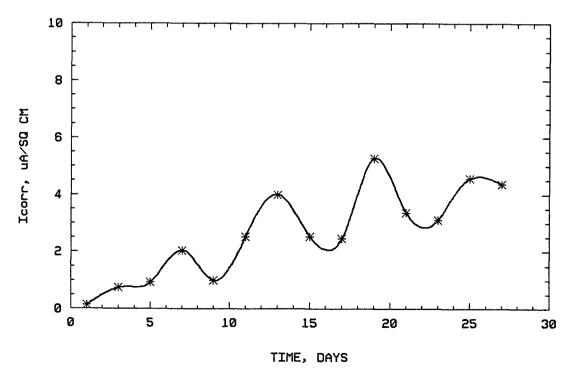


Figure 6. Corrosion current, 7075-T6 Al, chromic acid anodize.

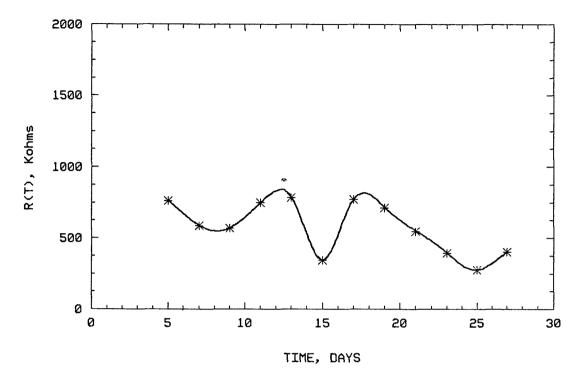


Figure 7. Charge transfer resistance, 7075-T6 Al, sulfuric acid anodize.

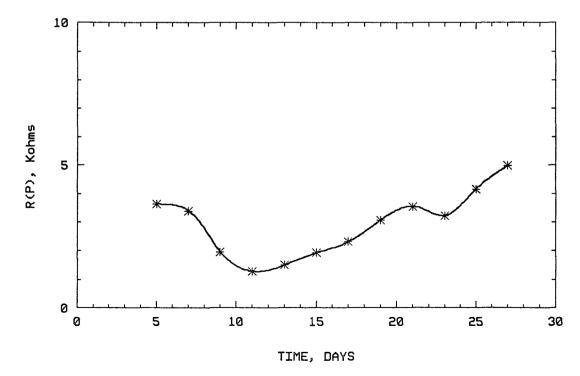


Figure 8. Pore resistance, 7075-T6 Al, sulfuric acid anodize.

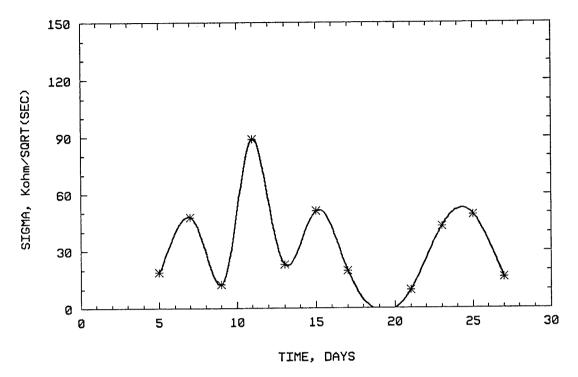


Figure 9. Warburg coefficient, 7075-T6 Al, sulfuric acid anodize.

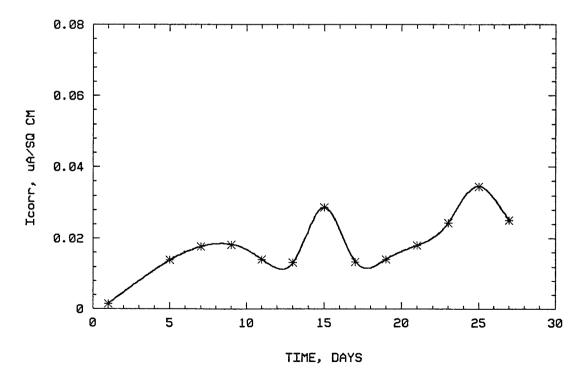
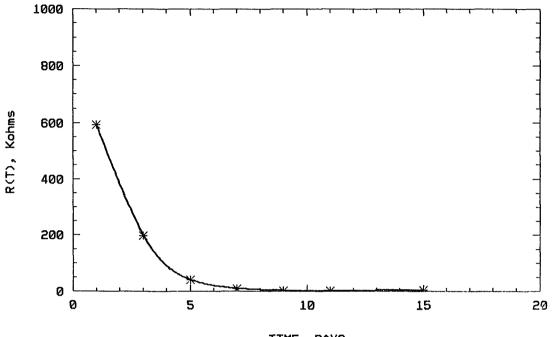


Figure 10. Corrosion current, 7075-T6 Al, sulfuric acid anodize.



TIME, DAYS

Figure 11. Charge transfer resistance, 7075-T73 Al, chromic acid anodize.

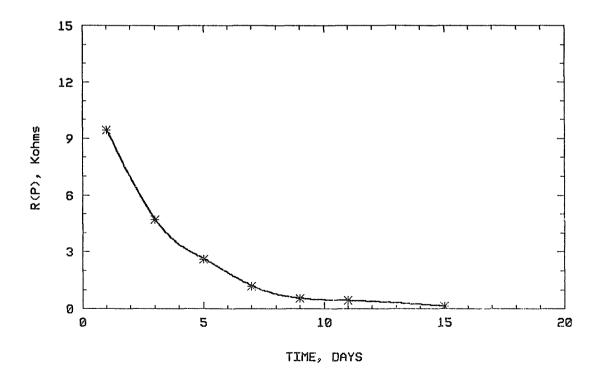


Figure 12. Pore resistance, 7075-T73 Al, chromic acid anodize.

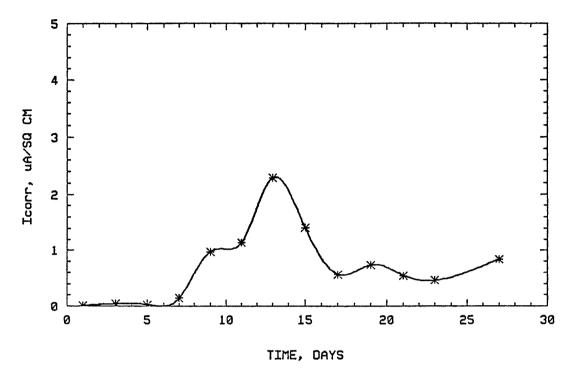


Figure 13. Corrosion current, 7075-T73 Al, chromic acid anodize.

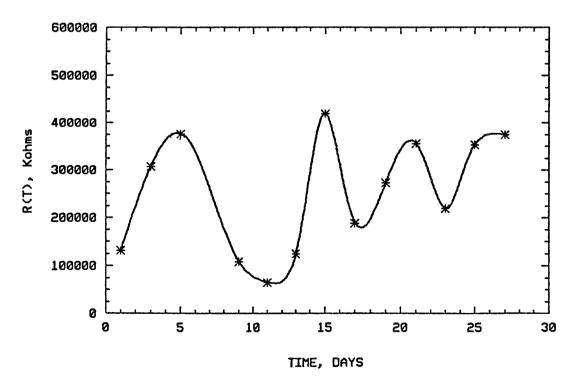


Figure 14. Charge transfer resistance, 7075-T73 Al, sulfuric acid anodize.

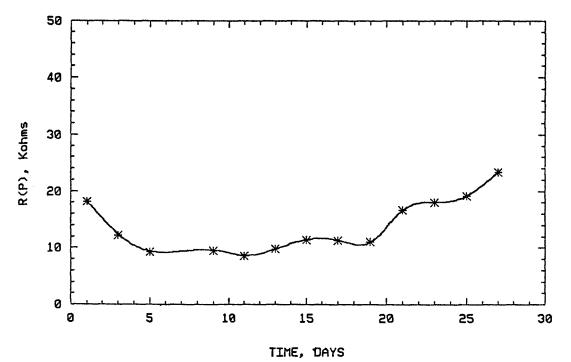


Figure 15. Pore resistance, 7075-T73 Al, sulfuric acid anodize.

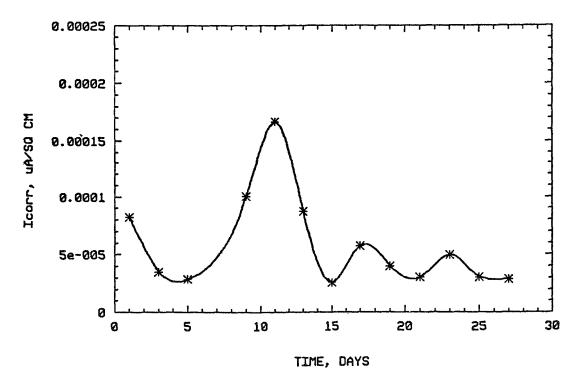


Figure 16. Corrosion current, 7075-T73 Al, sulfuric acid anodize.

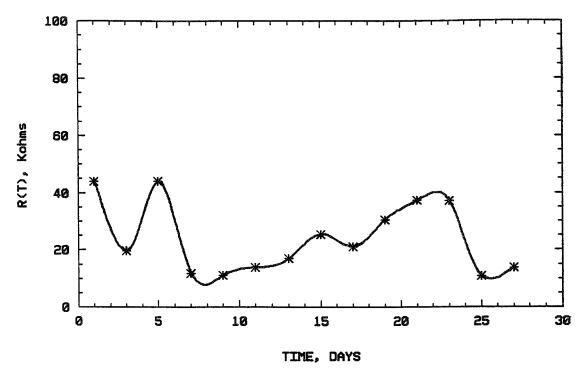


Figure 17. Charge transfer resistance, 6061-T6 Al, chromic acid anodize.

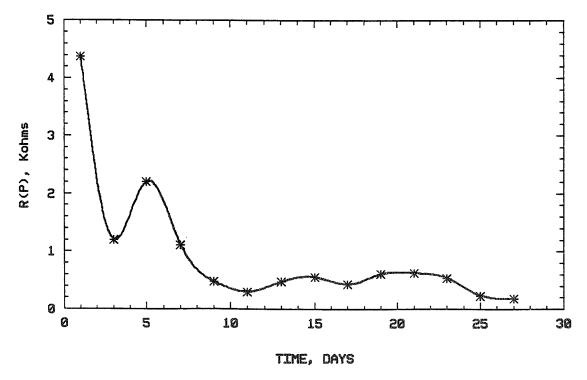
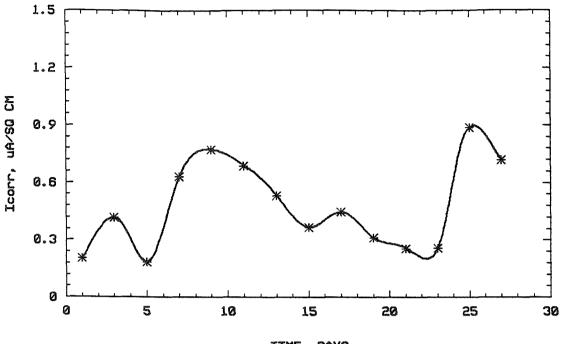


Figure 18. Pore resistance, 6061-T6 Al, chromic acid anodize.



TIME, DAYS

Figure 19. Corrosion current, 6061-T6 Al, chromic acid anodize.

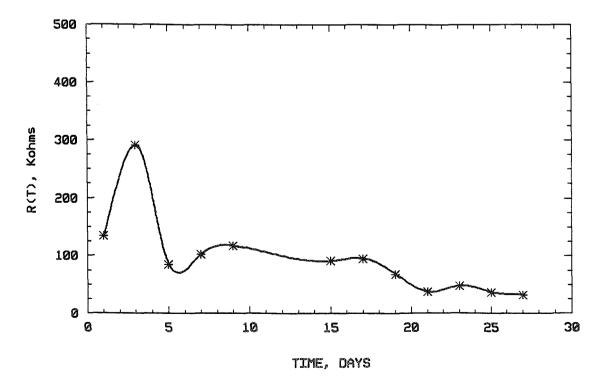


Figure 20. Charge transfer resistance, 6061-T6 Al, sulfuric acid anodize.

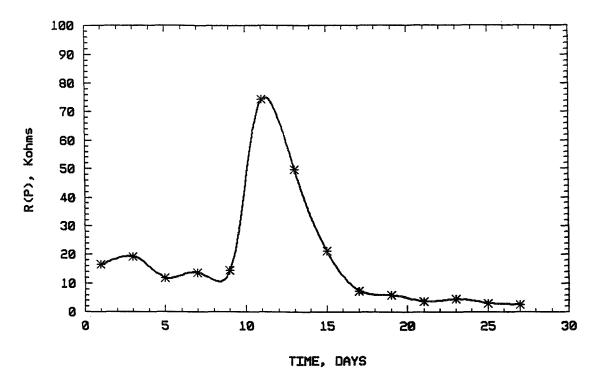


Figure 21. Pore resistance, 6061-T6 Al, sulfuric acid anodize.

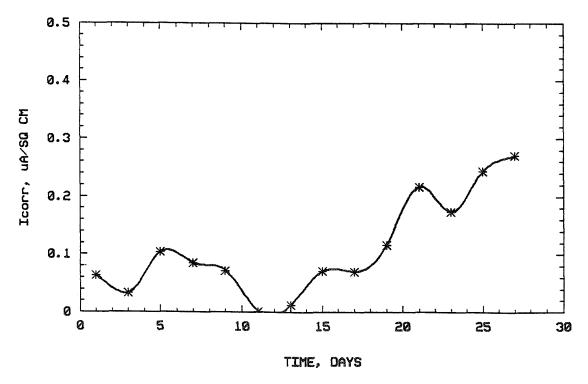
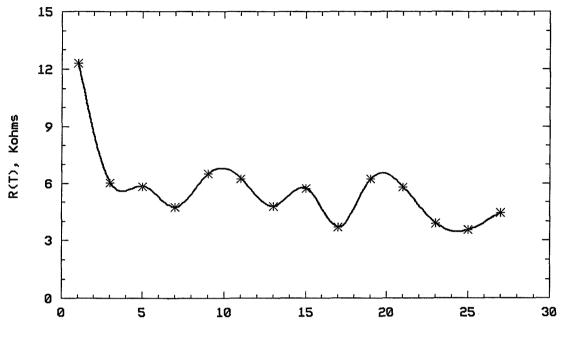


Figure 22. Corrosion current, 6061-T6 Al, sulfuric acid anodize.



TIME, DAYS

Figure 23. Charge transfer resistance, 2024-T3 Al, chromic acid anodize.

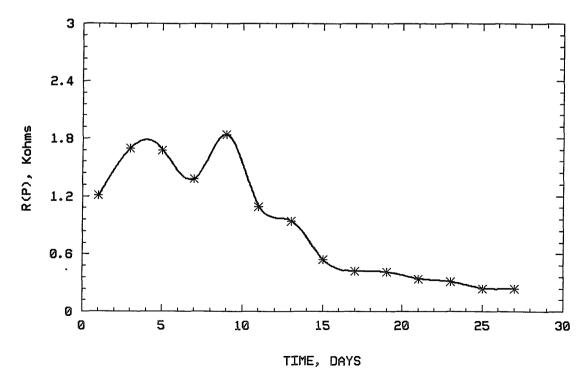
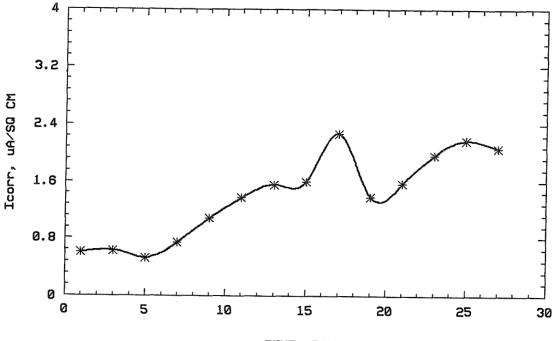


Figure 24. Pore resistance, 2024-T3 Al, chromic acid anodize.



TIME, DAYS

Figure 25. Corrosion current, 2024-T3 Al, chromic acid anodize.

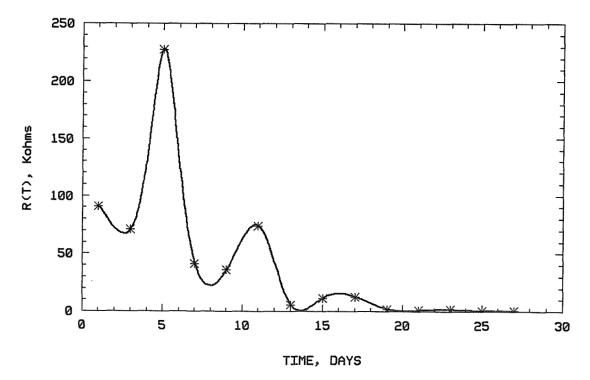
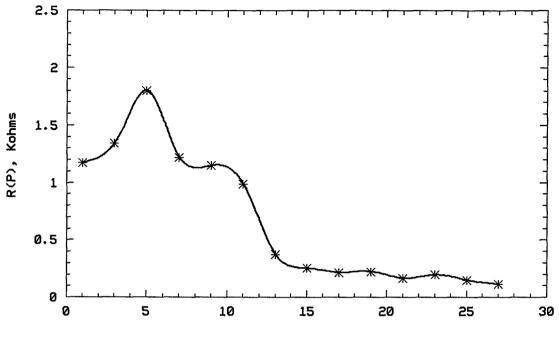


Figure 26. Charge transfer resistance, 2024-T3 Al, sulfuric acid anodize.



TIME, DAYS

Figure 27. Pore resistance, 2024-T3 Al, sulfuric acid anodize.

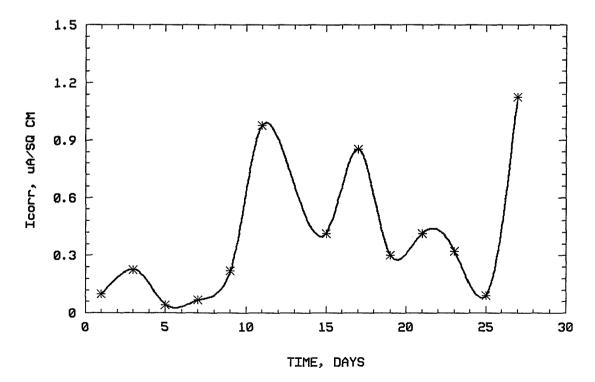


Figure 28. Corrosion current, 2024-T3 Al, sulfuric acid anodize.

REPORT DOCUMENTATION PAGE				Form Approved OMB No. 0704-0188
Public reporting burden for this collection of inf gathering and maintaining the data needed, and collection of information, including suggestions Davis Highway, Suite 1204, Arlington, VA 22202	completing and reviewing the collection of i for reducing this burden, to Washington Hea	nformation. Send comments regar adquarters Services, Directorate for	ding this bur Information	den estimate or any other aspect o Operations and Reports, 1215 Jeffe
1. AGENCY USE ONLY (Leave blan		3. REPORT TYPE AND	DATES	COVERED
	June 1994	Technic		
4. TITLE AND SUBTITLE			5. FUND	ING NUMBERS
The Corrosion Protection By Chromic Acid and Su		oys		
6. AUTHOR(S)				
M.D. Danford		į		
7. PERFORMING ORGANIZATION NA	ME(S) AND ADDRESS(ES)			ORMING ORGANIZATION
George C. Marshall Space	e Flight Center		KEPU	
Marshall Space Flight Ce	U		1	4-753
9. SPONSORING/MONITORING AGE	NCY NAME(S) AND ADDRESS(ES	)		SORING/MONITORING
National Aeronautics and	Space Administration			
Washington, DC 20546	space i laministration		ſ	NASA TP-3490
11. SUPPLEMENTARY NOTES				
Prepared by Materials and	Processes Laboratory Sc	ience and Engineeri	ng Dire	ctorata
rieparea by materials and	1110003505 Eduboratory, 50	Sence and Engineern		
12a. DISTRIBUTION / AVAILABILITY S	TATEMENT		12b. DIS	TRIBUTION CODE
Unclassified—Unlimited				
Unclassifieu—Uniminieu				
Subject Category: 26	)			
13. ABSTRACT (Maximum 200 words	)			
The corrosion prot alloys by chromic acid an From these studies, it is co protection compared to ch	oncluded that sulfuric acid	was examined using (	electroc	hemical techniques.
14. SUBJECT TERMS				15. NUMBER OF PAGES
anodized aluminum alloys, electrochemical methods for corrosion, chromic acid versus sulfuric acid anodizing				26 16. PRICE CODE
corrosion, chromic acid v	ersus suituric acid anodizi	ng		A03
17. SECURITY CLASSIFICATION 1 OF REPORT	8. SECURITY CLASSIFICATION OF THIS PAGE	19. SECURITY CLASSIFIC OF ABSTRACT	ATION	20. LIMITATION OF ABSTRA
Unclassified	Unclassified	Unclassified		Unlimited

National Aeronautics and Space Administration Code JTT Washington, DC 20546–0001

Official Business Penalty for Private Use, \$300

Postmaster: If Undeliverable (Section 158 Postal Manual), Do Not Return