00131

1995124589

NASA Dryden Flight Research Center

"An Overview of Integrated Flight-Propulsion Controls Flight Research on the NASA F-15 Research Airplane"

Table of Contents

Navigating Around the Workshop:

[Workshop Home] [Session Agenda] [Submit Response / Read Responses]

HELP is Available

CONTENTS:

- F-15 Program Timeline (p. 2)
- NASA F-15 Research Airplane (p. 3)
 Propulsion System of the NASA F-15 (p. 4)
- F-15 Inlet (p. 5)
- F100 Engine (p. 6)
 Digital Electronic Engine Control(DEEC) (p. 7)
- Integrated Control Features of the NASA F-15 (p. 8)
- HIDEC System Architecture (p. 9)
- Advanced Engine Control System (ADECS) (p. 10)
- Twin Jet Acoustic Interactions Test (p. 11)
- Self-Repairing Flight Control System (SRFCS) (p. 12)
 Performance-Seeking Control (PSC) (p. 13)
 Propulsion Controlled Aircraft (PCA) (p. 14)
 F-15 ACTIVE Research Agrange (p. 15)
- - F-15 Research Program References, Performance, ACTIVE, Propulsion Integration (p. 16)
 F-15 Research Program References, Aerodynamics & 10 deg cone (p. 17)
 F-15 Research Program References, Agility, DEEC (p. 18)
 F-15 Research Program References, DEEC (p. 19)

- F-15 Research Program References, Engine Tests, F100 EMD (p. 20)
 F-15 Research Program References, HIDEC/ADECS (p. 21)
 F-15 Research Program References, HIDEC/ADECS, Integrated Controls (p. 22)
- F-15 Research Program References, Performance-Seeking Controls (p. 23) F-15 Research Program References, Performance-Seeking Controls (p. 24)

- F-15 Research Program References, Propulsion Controlled Aircraft (p. 25)
 F-15 Research Program References, Self-Repairing FCS and Trajectory Guidance (p. 26)
 F-15 Research Program References, Acoustics, Pressure Suit, Survey Papers (p. 27)

Author: Frank W. Burcham Jr.

Affiliation: NASA Dryden Flight Research Center

Phone: 805-258-3126 Fax: 805-258-3744

Address: M. S. D2033, P. O. Box 273, Edwards, CA 93523-0273

e-mail: Bill_Burcham@QMGATE.DFRF.NASA.GOV

Author: Donald H. Gatlin

Affiliation: NASA Dryden Flight Research Center

Phone: 805-258-3166 Fax: 805-258-2134

Address: M. S. D2071, P. O. Box 273, Edwards, CA 93523-0273

e-mail: Donald_Gatlin@QMGATE.DFRF.NASA.GOV

Author: James F. Stewart

Affiliation: NASA Dryden Flight Research Center

Phone: 805-258-3162

Address: M. S. D2071, P. O. Box 273, Edwards, CA 93523-0273

e-mail: Jim_Stewart@QMGATE.DFRF.NASA.GOV

An Overview of Integrated Flight-Propulsion Controls Flight Research on the NASA F-15 Research Airplane

Frank W. Burcham
Donald L. Gatlin
James F. Stewart
NASA Dryden Flight Research Center
Edwards, CA

Abstract

The NASA Dryden Flight Research Center has been conducting integrated flight-propulsion control flight research using the NASA F-15 airplane for the past 12 years. The research began with the digital electronic engine control (DEEC) project, followed by the F100 Engine HIDEC (Highly Integrated Digital Model Derivative (EMD). became the umbrella name for a series of Electronic Control) experiments including: the Advanced Digital Engine Controls System (ADECS), a twin jet acoustics flight experiment, self-repairing flight control system (SRFCS), performance-seeking control (PSC), and propulsion controlled aircraft (PCA). The upcoming F-15 project is ACTIVE (Advanced Control Technology for Integrated Vehicles) This paper provides a brief summary of these activities and provides background for the PCA and PSC papers, and includes a bibliography

An Overview of Integrated Flight-Propulsion Controls Flight Research on the NASA F-15 Research Airplane

Frank W. Burcham Donald Gatlin James F Stewart NASA Dryden Flight Research Center Edwards, CA

Abstract

The NASA Dryden Flight Research Center has been conducting integrated flight-propulsion control flight research using the NASA F-15 airplane for the past 12 years. The research began with the digital electronic engine control (DEEC) project, followed by the F100 Engine Model Derivative (EMD). HIDEC (Highly Integrated Digital Electronic Control) became the umbrella name for a series of experiments including: the Advanced Digital Engine Controls System (ADECS), a twin jet acoustics flight experiment, self-repairing flight control system (SRFCS), performance-seeking control (PSC), and propulsion controlled aircraft (PCA). The upcoming F-15 project is ACTIVE (Advanced Control Technology for Integrated Vehicles) This paper provides a brief summary of these activities and provides background for the PCA and PSC papers, and includes a bibliography of all papers and reports from the NASA F-15 project.

F-15 Research Flight Periods

	80	82	2 8	4 8	6 8	8 9	0 9	2 94	1
DEEC									
F100 EMD									
HIDEC ADECS									
Acoustics Test									
SRFCS									
PSC									
PCA									
ACTIVE					· · · · · · · · · · · · · · · · · · ·				

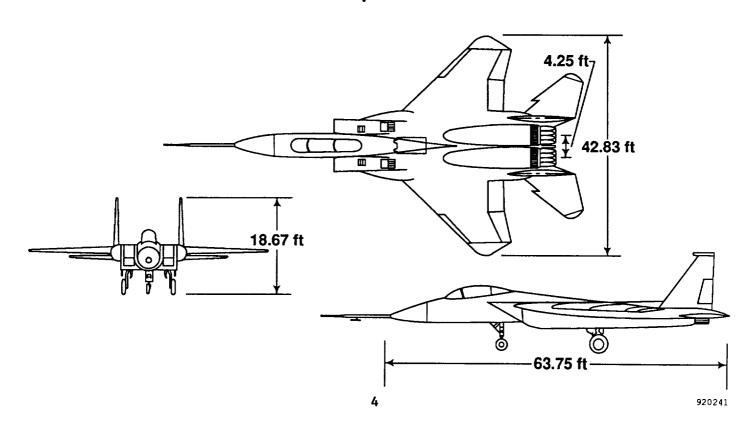
NASA F-15 Research Airplane

The NASA F-15 research airplane (USAF S/N 71-0287) was originally the 8th pre-production F-15 in the USAF test program. It, along with F-15 #2, (S/N 71-0281) came to Dryden in 1976, and was involved in a series of research programs, including flying qualities, buffet, and was the carrier airplane for the 10 deg cone flight experiment, ref 1. In 1980, propulsion experiments were begun on F-15 #8 and in 1985, it received NASA tail number 835.

The NASA F-15 is a single place air-superiority fighter airplane with excellent transonic maneuverability and a maximum Mach number of 2.5. The high-mounted low aspect ratio wing has a 45 deg leading edge sweep and conical camber. Reference wing area is 608 sq. ft. There are twin vertical tails and large all-moving horizontal stabilators. The F-15 propulsion system consists of variable-geometry horizontal ramp inlets on the forward fuselage each feeding afterburning turbofan engines located in the aft fuselage.

The NASA F-15 zero fuel weight is approximately 30,000 lb, and fuel capacity is 11,600 lb. It is equippped with a HUD video camera, and a data system that records digital and analog parameters on an on-board tape recorder, and also telemeters this data to the ground.

NASA F-15 Research Airplane



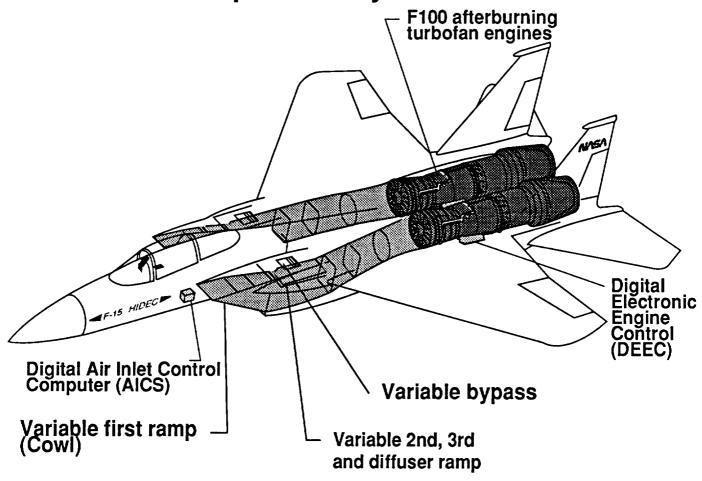
Propulsion System of the NASA F-15

The propulsion system of the F-15 is a highly integrated design consisting of two horizontal ramp inlets each feeding afterburning turbofan engines located in the aft fuselage.

As shown below, the inlets are mounted on the forward fuselage and are of the variable geometry external compression type. The first ramp is pivoted near the cowl lip and provides a variable capture capability to reduce spill drag as angle-of-attack increases. The second and third ramp and diffuser ramp are linked to provide proper compression at supersonic speeds. A bypass door is located on the upper inlet surface for proper airflow matching at supersonic speeds. A digital air inlet control system is provided to position the variable geometry.

The ducts, which are approximately seven diameters long, provide air to Pratt and Whitney F100 afterburning turbofan engines. These engines are low bypass ratio (approximately 0.5) and have a high thrust-to-weigh-ratio of approximately 8. For most tests, these engines were controlled by digital electronic engine control (DEEC) systems.

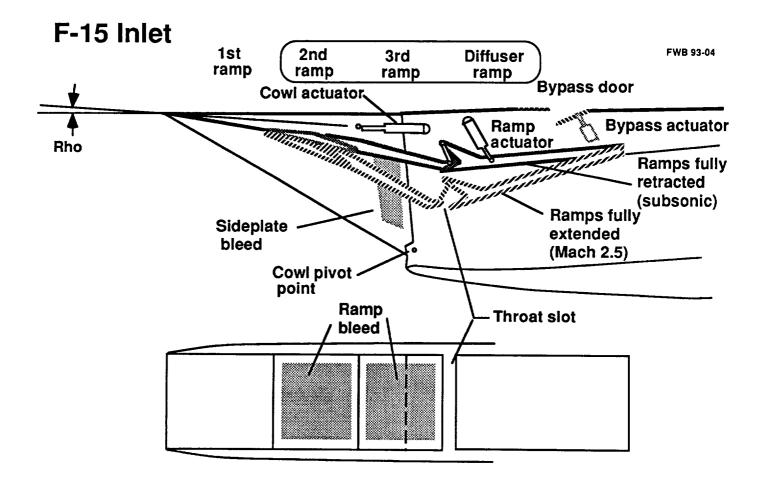
NASA F-15 Propulsion Sytem



F-15 Inlet

The F-15 variable geometry two-dimensional, external compression horizontal ramp inlet system is designed to provide high recovery, low distortion, and low spillage drag over the F-15 flight envelope. The variable first ramp, or cowl, rotates around a pivot located near the lower cowl lip to provide variable capture, and prevent excess inlet spillage drag at high angles of attack. The variable 2nd, 3rd, and diffuser ramps are linked to provide efficient compression at supersonic speeds. Boundary layer bleed is provided to improve recovery, distortion, and stability, using porous surfaces on the ramps, and the sideplates; and at the throat by a flush slot. A bypass door is provided to improve performance and provide airflow matching at Mach numbers above 1.6.

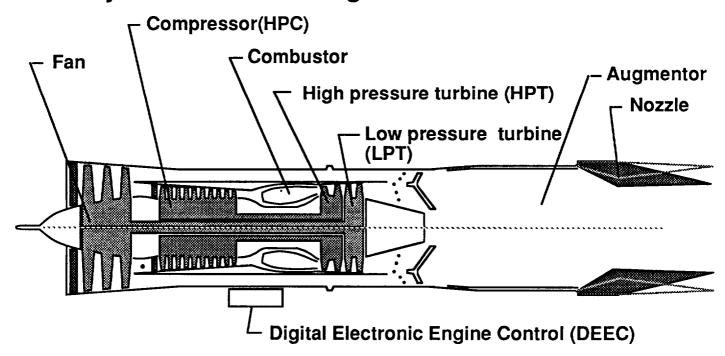
A digital control system positions the cowl, bypass and ramps as a function of local Mach number, local angle of attack, total temperature, and throat total and static pressure. The geometry is positioned by hydraulic actuators; if hydraulic pressure should be lost, the cowl and ramps drift to the full-up (emergency) position. In case of a malfunction, the pilot may also select the emergency position with a cockpit switch. At subsonic speeds, the ramps are fully up and the cowl schedules as a function of angle of attack. At supersonic speeds, the ramps extend primarily as a function of Mach number.



F100 engine

The F100 engine, shown below, is a low-bypass ratio, twin-spool, augmented turbofan engine. The three-stage fan is driven by a two-stage, low-pressure turbine. The 10-stage, high-pressure compressor is driven by a two-stage cooled turbine. The engine incorporates variable geometry (shown in red); compressor inlet variable vanes (CIVV) and 4 stages of rear compressor variable vanes (RCVV) to achieve high performance over a wide range of power settings; a compressor bleed is used only for starting. Continuously variable thrust augmentation is provided by a mixed flow augmentor and a variable area convergent-divergent balanced-beam nozzle. For the DEEC tests, an F100(3) engine, (P&W S/N-680063) was used. This engine was later modified to the PW1128 configuration. For all PSC and PCA testing, F100 Engine Model Derivative (EMD) engines were used. These engines had a company designation of PW1128, and were development engines for the F100-PW-229 engines. The PW1128 was derived from the F100-PW-220, and features an increased airflow 248 lb/sec fan, single-crystal blades and vanes in the high pressure turbine, a 16 segment augmentor, and an improved DEEC.

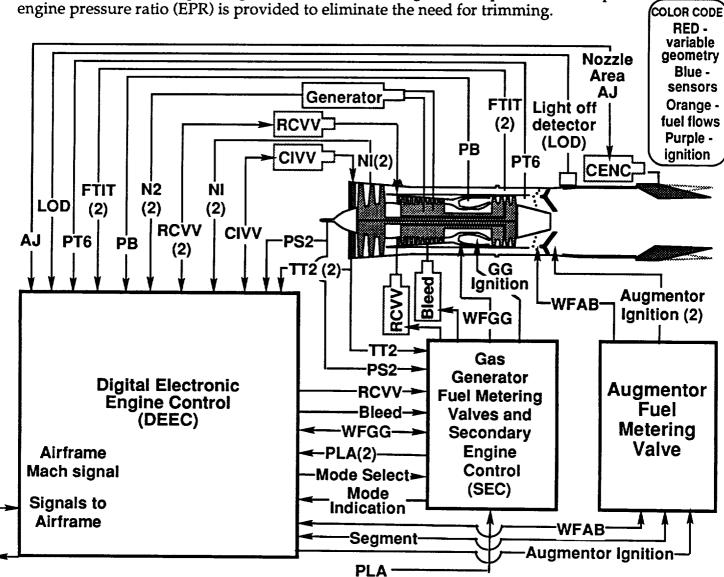
Cutaway view of the F100 engine



Digital Electronic Engine Control (DEEC)

The first full authority production-like digital engine control system flown was the P&W DEEC. It controls the major controlled variables on the engine, and replaces standard F100 engine control system. The DEEC is engine-mounted, and fuel-cooled, and consists of a single-channel digital controller with selective input-output redundancy, and a simple hydromechanical secondary engine control (SEC)

The DEEC system is functionally illustrated below. It receives inputs from the airframe through the power lever angle (PLA) and Mach number (M). Engine inputs are received from pressure sensors; fan inlet static pressure, (PS2), burner pressure, (PB), and turbine discharge total pressure, (PT6); temperature sensors, fan inlet total temperature, (TT2), and fan turbine inlet temperature, (FTIT), fan rotor speed sensors (N1) and core rotor speed sensors, (N2). It also receives feedbacks from the controlled variables through position feedback transducers indicating variable vane (CIVV and RCVV) positions, metering valve positions for gas-generator fuel flow (WFGG), augmentor fuel flow(WFAB), augmentor segment-sequence valve position, and exhaust nozzle position (AJ). The input information is processed by the DEEC computer to schedule the variable vanes (CIVV and RCVV), position the compressor start bleeds, control WFGG and WFAB, position the augmentor segment-sequence valve, and control the exhaust nozzle area. This logic provides linear thrust with PLA, rapid and stable throttle response, protection from fan and compressor stalls, and keeps the engine within its operating limits over the full flight envelope. Closed loop control of engine pressure ratio (EPR) is provided to eliminate the need for trimming

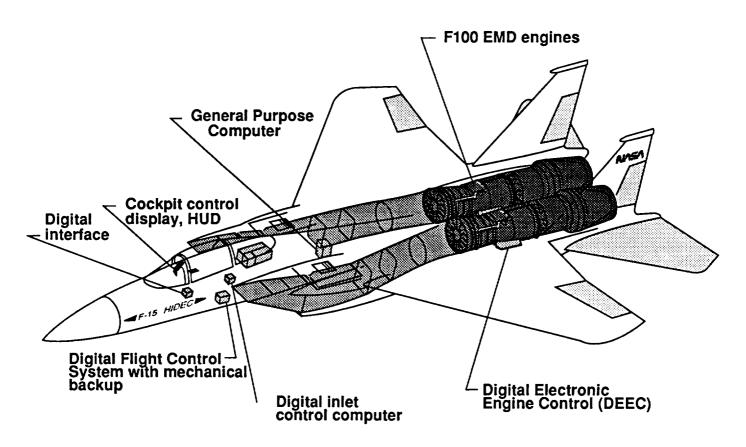


Integrated Control Features of the NASA F-15

The F-15 HIDEC airplane configuration has evolved over the years and is well-suited for integrated controls flight experiments. The features, shown below, include the F100 EMD engines with DEECs, the digital electronic flight control system (DEFCS), the digital inlet control computers, and an interface to allow these systems to communicate. Initially, control laws were hosted in the DEFCS, this configuration is shown on next page. Later, the general-purpose computer was added, and hosted the control laws for more complex integrated control algorithms, For the last tests, the vehicle management system computer replaced the DEFCS, and hosted the digital flight control system. The cockpit interfaces included the navigation control panel for inputs and the HUD for displays.

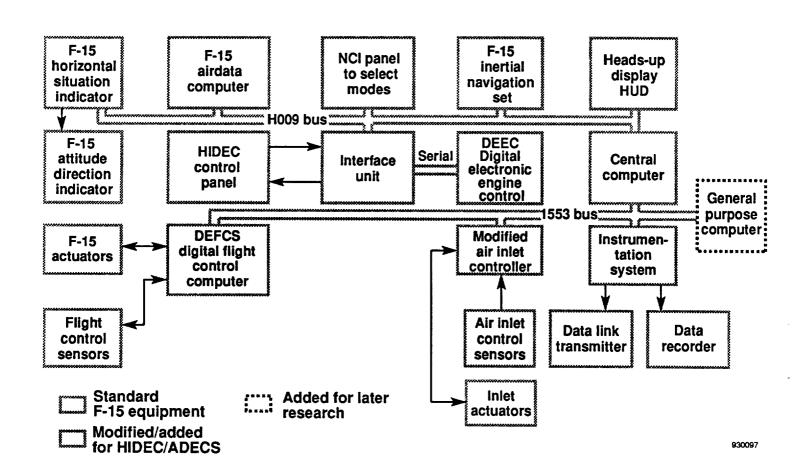
The digital flight control system, and the DEEC included backup dissimilar mechanical controllers so that the digital system software was not flight-safety critical, thus simplifying the software verification and validation process, and allowing research effort to be concentrated on control law research.

F-15 HIDEC Integrated Control Features



HIDEC System Architecture

The HIDEC system architecture is shown below, as it was arranged for the ADECS research with the inlet included. A key avionics box added was the interface unit that allowed the DEECs to communicate with the other F-15 systems and the Digital Electronic Flight Control System (DEFCS) that had excess capacity for research control laws. The various avionics units communicated with each other via H009 and 1553 digital data buses. Digital inputs were received from the digital flight control system, the inertial navigation set, the air data computer, the digital engine controls, commands were sent to the DEECs and inlets during ADECS operation. Later, the general purpose computer was added to accommodate more complex control laws programmed in FORTRAN.



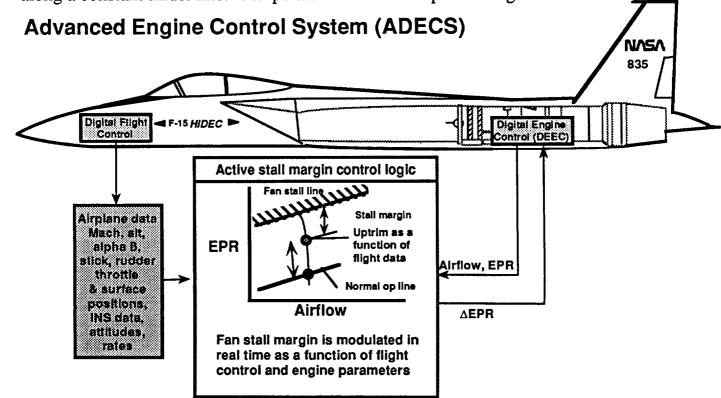
Advanced Engine Control System (ADECS)

As part of the HIDEC program, an advanced engine control system (ADECS) mode was incorporated on the F-15 airplane. McDonnell Douglas, USAF, and Pratt and Whitney assisted NASA in developing and testing ADECS. In ADECS, shown below, airframe and engine information is used to allow the engine to operate at higher performance levels at times when the inlet distortion is low and the full engine stall margin is not required. The ADECS mode increased thrust levels as shown in the fan map by increasing EPR at constant airflow (EPR uptrim). Fuel flow reductions could also be obtained by holding thrust constant as EPR was increased. In essence, ADECS traded unneeded stall margin for thrust. Schedules of EPR uptrim as a function of engine conditions, angle-of-attack, sideslip, and pilot's stick position were stored in the on-board research computer and the uptrims were computed and sent to the DEECs 4 times per second.

In the flight evaluation, the ADECS system was evaluated on the F100 EMD engines on the F-15. Significant performance improvements were demonstrated. Thrust improvements and constant-thrust fuel flow reductions were determined, and compared to predictions. The ability of the ADECS to accommodate rapid aircraft maneuvers and throttle transients was also demonstrated. Intentional stalls were also conducted to validate the stability audit procedures used to develop the ADECS logic.


Typical results for an altitude of 30,000 ft. showed increases of 8 to 10 percent in thrust at intermediate power. Fuel flow reductions of 7 to 17 percent were obtained at maximum thrust with the PLA reduced to hold thrust constant. These engine performance improvements resulted in airplane performance improvements (rate of climb, specific excess power) of 10 to 25 percent.

Stall margin could also be traded for reduced temperature, resulting in extended engine life (EEL). EEL was accomplished by increasing EPR and reducing airflow along a constant thrust line. Temperature reductions up to 80 deg F were achieved.



Twin-Jet Acoustic Interactions

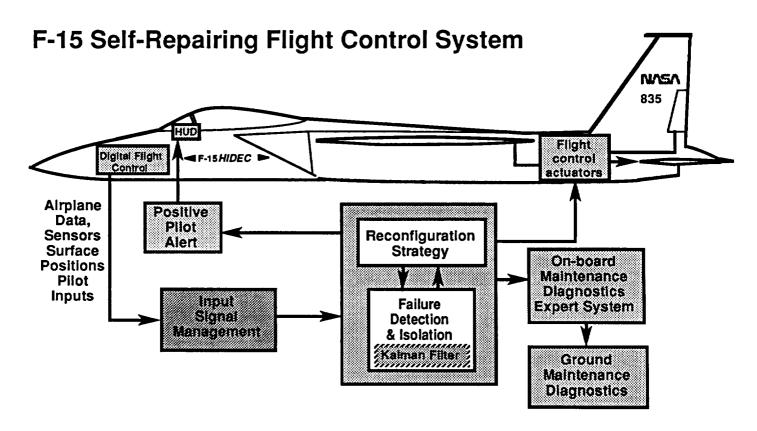
During the ADECS project, NASA Langley requested that Dryden join with them in an acoustics research program to investigate twin jet acoustic interactions. The F-15 and B-1 installations, with close-spaced engines, had both experienced cracked outer nozzle flaps, whereas similar engines running in a single-engine installation in the F-16 did not crack. Dryden installed about 25 high frequency microphones, pressure transducers, and strain gages on the nozzle flaps and interfairing areas. The photo below shows F100 EMD engine P085 on the left and P063 both with the instrumented external flaps installed in the F-15. The HIDEC ADECS system provided an added capability for this test. Langley's desire to match nozzle pressure ratios closely at the same power setting was satisfied by the ability of the ADECS system to increase EPR on one engine until it matched the other. Flights varied Mach number and altitude as well as power setting. Langley analyzed the acoustics data while Dryden provided the exhaust conditions. The results were correlated with small scale cold jet test data and are presented in the references.



Self-Repairing Flight Control System (SRFCS)

NASA Dryden, in conjunction with the USAF, MDA, GE and other contractors, flew a self-repairing flight control system on the NASA F-15. The system, shown below, used a Kalman filter for fault detection and isolation for locked and floating surfaces and partial surface loss. Upon detecting a failure, the control laws were reconfigured to use the remaining surfaces. The pilot was provided with an alert on his HUD, along with an indication of the remaining maneuver capability after the reconfiguration. There was also an on-board expert system for maintenance diagnostics, which fed into the ground diagnostics capability. Most of this system was installed in the on-board general-purpose Rolm Hawk research computer. Simulated failures could be introduced into the system through pilot commands.

The SRFCS was flown in a 25 flight program beginning in late 1989. Forty-three hours of data was accumulated, and quality data was excellent. All of the reconfiguration tests were successful. Most of the induced failures were detected, although some of the partial surface failures were not correctly identified. The flying qualities in the reconfigured system were generally good except for fine tracking. Most impressive was the lack of any false alarms.

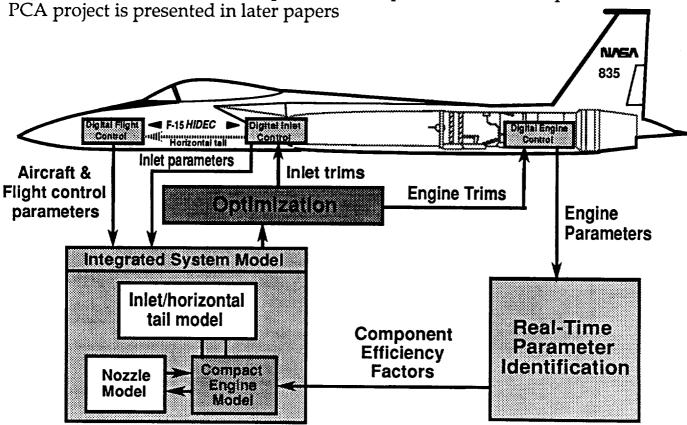


Performance-Seeking Control (PSC)

After the success of the ADECS tests, which was a schedule-based optimization of a single parameter (EPR) for an average engine, it was desired to perform a more sophisticated optimization. The Performance-Seeking Control (PSC) project selected a model-based approach, and performed an adaptive optimization of the propulsion system parameters on the F-15. McDonnell Douglas and Pratt and Whitney assisted NASA in developing and testing the PSC system. Several modes were implemented in the on-board research computer, including maximum thrust, minimum fuel flow at constant thrust, minimum temperature at constant thrust, and minimum supersonic thrust for rapid supersonic deceleration.

In the flight evaluation, the PSC system was evaluated on the F100 EMD engines on the F-15. Significant performance improvements were demonstrated. Thrust improvements and constant thrust temperature reductions and fuel flow reductions were determined, and compared to predictions. Various levels of engine degradation were also tested. Intentional engine stalls were conducted to validate the stability audit procedures.

Typical results for an altitude of 30,000 ft. showed increases of 10 to 14 percent in thrust at intermediate power. Fuel flow reductions of 7 to 17 percent were obtained in the afterburning range with thrust held constant. These engine performance improvements resulted in airplane performance improvements (rate of climb, specific excess power) of 10 to 25 percent. The

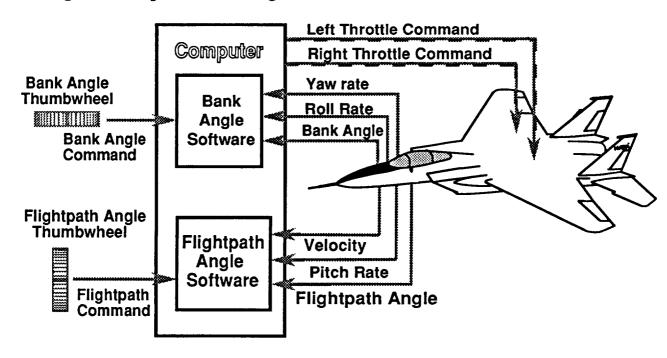


Propulsion Controlled Aircraft (PCA)

As a result of several accidents in which all or major parts of the flight control system was lost, NASA Dryden investigated the capability for a "Propulsion Controlled Aircraft" (PCA), using only engine thrust for flight control.

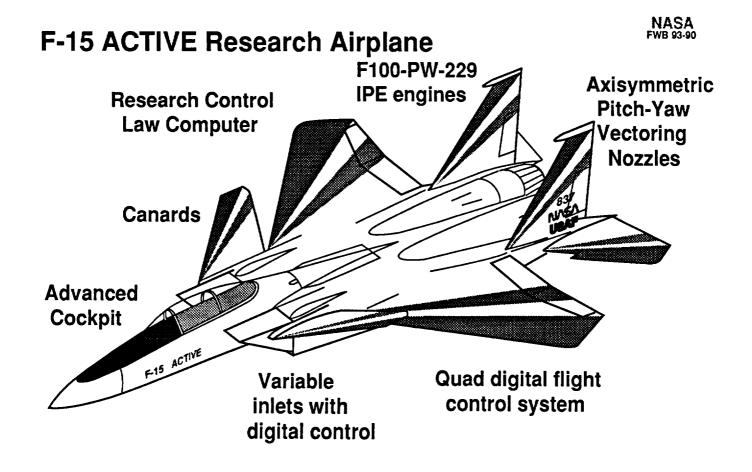
Initial flight studies with the pilot manually controlling the throttles and all flight controls locked in the NASA F-15 showed that it was possible to maintain gross control. For instance, a climb could be initiated by adding an equal amount of power to both engines. Bank control could be achieved by adding power to one engine and reducing power to the opposite engine. Using these techniques, altitude could be maintained within a few hundred feet and heading to within a few degrees. These same flights showed that it was extremely difficult to land on a runway. This was due to the small control forces and moments of engine thrust, difficulty in controlling the phugoid oscillations, and difficulty in compensating for the slow engine response. Studies in flight simulators at Dryden and at McDonnell Douglas were able to duplicate the flight results. These simulators also established the feasibility of a PCA mode, shown below, using feedback of parameters such as flight path angle and bank angle to augment the throttle control capability and to stabilize the airplane.

The NASA F-15 was an ideal testbed airplane for this research. It incorporated digital engine controls, digital flight controls, had a general-purpose computer and data bus architecture that permitted these digital systems to communicate with each other. The only equipment added to the airplane was a control panel containing 2 thumbwheels, one for flightpath command, and the other for bank angle command. Later papers will describe the design, development, and flight test results.



F-15 ACTIVE Research Airplane

The integrated controls flight research program from the HIDEC airplane will be continued on the F-15 ACTIVE (Advanced Control Technology for Integrated VEhicles) airplane. This F-15 airplane was transferred to NASA following the USAF STOL/Maneuver Technology Demonstrator program. Features are shown below. The airplane has independently actuated canards, a quad redundant digital flight control system, an advanced (F-15E) cockpit, F100-PW-229 engines with improved DEECs, and will be equipped with Pratt and Whitney axisymmetric thrust vectoring nozzles. The research computer will be transferred from the HIDEC airplane, as will the digital inlet control system. This program is discussed in the ACTIVE Plans paper.



F-15 Reseach Program References

Airplane Performance

Haering, E. A., Jr.; and Burcham, F. W., Jr.: Minimum Time and Fuel Flight Profiles for an F-15 Airplane with a Highly Integrated Digital Electronic Control System. NASA TM-86042, 1984

Orme, John S., Digital Performance Simulation Models of the F-15, F-16XL, F-18, F-104, TACT F-111, X-29, and Hypersonic Research Vehicle, NASA TM-104244, 1992.

Advanced Control Technology for Integrated Vehicles (ACTIVE)

Hreha, Mark A., Gerard S. Schkolnik, and John S. Orme, "An Approach to Performance Optimization Using Thrust Vectoring," AIAA-94-3361, June 1994.

Doane, Paul, Roger Bursey, and Gerard S. Schkolnik, "F-15 ACTIVE: A Flexible Propulsion Integration Testbed," AIAA-94-3360, June 1994.

Airframe-Propulsion Integration, Inlet and Nozzle

Nugent, J.; Taillon, N. V.; and Pendergraft, O. C., Jr.: Status of a Nozzle-Airframe Study of A Highly Maneuverable Fighter. AIAA 78-990, July 1978.

Webb, L. D.; Whitmore, S. A.; and Janssen, R. L.: Preliminary Flight and Wind Tunnel Comparisons of the Inlet/Airframe Interaction of the F-15 Airplane. AIAA 79-0102, Jan 1979

Stevens, C. H.; Spong, E. D.; Nugent, J.; and Neumann, H.E.: Reynolds Number Scale and Frequency Content Effects on F-15 Instantaneous Distortion. AIAA 79-0109, Jan 1979

Webb, L. D.; and Nugent, J: Results of the F-15 Propulsion Interactions Program. AIAA 82-1041, June 1982

Nugent, J.; Plant, T. J.; Davis, R. A.; and Taillon, N. V.: Pressures Measured In Flight On the Aft Fuselage and External Nozzle of A Twin-Jet Fighter. NASA TP-2017, May 1983

Pendergraft, O. C., Jr.; and Carson, G. T., Jr.: Fuselage and Nozzle Pressure Distributions of a 1/12-Scale F-15 Propulsion Model at Transonic Speeds. NASA TP 2333, Aug 1984

Pendergraft, O. C., Jr.; and Nugent, J.: Results of a Wind Tunnel/Flight Test Program to Compare Afterbody/Nozzle Pressures on a 1/12 Scale Model and a F-15 Aircraft. SAE-841543, Oct 1984

Webb, L. D.; Andriyich-Varda, Dom; and Whitmore, S. A.: Flight and Wind Tunnel Comparisons of the Inlet/Airframe Interaction of the F-15 Airplane.
NASA TP-2374, Nov 1984

Nugent, J.; and Pendergraft, O. C., Jr.: Comparison of Afterbody/Nozzle Pressures From Wind Tunnel and Flight Tests of a Twin-Jet Fighter At Transonic Speeds. NASA TP 2588, Mar 1987.

F-15 Reseach Program References (Continued)

Aerodynamics and 10 deg Cone Experiments

Lorincz, Dale J.; and Friend, Edward L.: Water Tunnel Visualization of the Vortex Flows of the F-15. AIAA Paper 79-1649, Aug 1979

Dougherty, N. S., Jr.; and Fisher, D. F.: Boundary-Layer Transition on a 10 Degree Cone: Wind Tunnel/Flight Correlation. AIAA 80-0154, Jan 1980

McRae, D. S.; Peake, D. J.; and Fisher, D. F.: A Computational and Experimental Study of High Reynolds Number Viscous/Inviscid Interaction About A Cone At High Angle of Attack. AIAA 80-1422, July 1980

Peake, D. J.; Fisher, D. F.; and McRae, D. S.: Flight Experiments With a Slender Cone at Angle of Attack. AIAA 81-0337, Jan 1981

Meyer, Robert. R., Jr., Jarvis, Calvin R., and Barneburg, Jack: In-Flight Aerodynamic Load Testing Of the Shuttle Thermal Protection System. AIAA 81-2468, Nov 1981

Saltzman, Edwin J.; and Ayers, T. G.: A Review of Flight-to-Wind Tunnel Drag Correlation. AIAA 81-2475, 1981

Dougherty, N. S., Jr.; and Fisher, D. F.: Boundary-Layer Transition Correlation On a Slender Cone in Wind Tunnels and Flight For Indications of Flow Quality. NASA TM-84732 or AEDC TR-81-26, Feb 82

Fisher, D. F.; and Dougherty, N. S., Jr.: In-Flight Transition Measurements on a 10 Degree Cone at Mach Numbers from 0.5 to 2.0. NASA TP-1971, June 1982

Peake, D. J.; Fisher, D. F.; and McRae, D. S.: Flight, Wind Tunnel and Numerical Experiments with a Slender Cone at Incidence. AIAA Journal, Vol. 20, No. 10, Oct 1982

Fisher, D. F.; and Dougherty, N. S., Jr.: Flight and Wing-Tunnel Correlation of Boundary-Layer Transition on the AEDC Transition Cone. AGARD CP-339, Oct 1982

Fisher, D. F.; and Dougherty, N. S., Jr.: Flight and Wind-Tunnel Correlation of Boundary-Layer Transition on the AEDC Transition Cone. NASA TM-84902, Nov 1982

Duke, Eugene L.; and Antoniewicz, R. F.: Development and Validation of a General Purpose Linearization Program for Rigid Aircraft Models. NASA TM 86737, Aug 1985

Johnson, J. Blair: In-Flight Boundary Layer Transition Measurements on a 45 deg Swept Wing at Mach Numbers Between 0.9 and 1.8. NASA TM 100412, Mar 1988

Zeis, J. E., Lambert, H.H., Calico, R. A., and Gleason, D.: Angle of Attack Estimation Using an Inertial Reference Platform. AIAA-88-4351-CP, Aug 1988

Curry, Robert E., and Gilyard, Glenn B.: Flight Evaluation of a Pneumatic System for Unsteady Pressure Measurements Using Conventional Sensors. NASA TM 4131, Aug 1989

Corda, Stephen, Stephenson, Mark T., Burcham, Frank W., and Curry, Robert E.: Dynamic Ground Effects Flight Test of an F-15 Aircraft, NASA TM-4604, 1994

Agility

Sisk, Thomas R. A Technique for the Assessment of Fighter Aircraft Precision Controllability. AIAA 78-1364.

Sisk, Thomas R.; and Matheny, Neil W.: Precision Controllability of the F-15 Airplane. NASA TM-72861, May 1979

Digital Electronic Engine Control (DEEC)

Barrett, W. J.; Rembold, J. P.; Burcham, F. W., Jr.; and Myers, L. P.: Flight Tests of a Full Authority Digital Electronic Engine Control System in an F-15 Aircraft. AIAA 81-1501, July 1981

Myers, L. P.; Mackall, K. G.; Burcham, F. W., Jr.; and Walter, W. A.: Flight Evaluation of a Digital Electronic Engine Control System in an F-15 Airplane. AIAA 82-1080, June 1982

Burcham, F. W., Jr.; Myers, L. P.; and Zeller, J. R.: Flight Evaluation of Modifications to a Digital Electronic Engine Control System in an F-15 Airplane. AIAA 83-0537, Jan 1983

Barrett, W. J.; Rembold, J. P.; Burcham, F. W., Jr.; and Myers, L. P.: Digital Electronic Engine Control System F-15 Flight Test. AIAA Journal of Aircraft 81-1501, Vol 20 no 2, Feb 1983

Licata, S. J.; and Burcham, F. W., Jr.: Airstart Performance of a Digital Electronic Engine Control System in an F-15 Airplane. NASA TM-84908, Apr 1983

Walsh, K. R.; and Burcham, F. W., Jr.: Flight Evaluation of a Hydromechanical Backup Control for the Digital Electronic Engine Control System in an F100 Engine. NASA CP-2298, May 1983

Putnam, T. W.: Digital Electronic Engine Control History. NASA CP-2298, May 1983

Kock, B. M.: Digital Electronic Engine Control F-15 Overview. NASA CP 2298, May 1983

Myers, L. P.: F-15 Digital Electronic Engine Control System Description. NASA CP 2298, May 1983

Werner, R. A.; Willoh, Ross G., Jr.; and Abdelwahab, M.: NASA Lewis F100 Engine Testing. NASA CP 2298, May 1983

Myers, L. P.: Flight Testing the Digital Electronic Engine Control in the F-15 Airplane. NASA CP 2298, May 1983

Baer-Riedhart, J. L.: Digital Electronic Engine Control Fault Detection and Accommodation Flight Evaluation. NASA CP 2298, May 1983

Johnson, J. Blair: Backup Control Airstart Performance on a Digital Electronic Engine Control-Equipped F100 Engine. NASA CP 2298, May 1983

Ray, R. J.; and Myers, L. P.: Real-Time In-Flight Thrust Calculation on a Digital Electronic Engine Control-Equipped F100 Engine in an F-15 Airplane. NASA CP 2298, May, 1983

Putnam, T. W.; Burcham, F. W., Jr.; and Kock, B. M.: Flight Testing The Digital Electronic Engine Control (DEEC) - A Unique Management Experience. SFTE (See SFTE 14th Annual Symposium Proceedings-1983), August 1983

Digital Electronic Engine Control (DEEC) continued

Myers, L. P.; and Burcham, F. W., Jr.: Comparison of Flight Results with Digital Simulation for a Digital Electronic Engine Control in an F-15 Airplane. NASA TM-84903, Oct 1983

Burcham, F. W., Jr.; Myers, L. P.; and Walsh, K. R.: Flight Evaluation Results of a Digital Electronic Engine Control in an F-15 Airplane. AIAA 83-2703, Nov 1983

Johnson, J. Blair: Flight Evaluation of the DEEC Secondary Engine Control Air-Start Capability. NASA TM 84910, Dec 1983

Burcham, F. W., Jr.; Myers, L. P.; and Zeller, J. R.: Flight Evaluation of Modifica-tions to a Digital Electronic Engine Control System in an F-15 Airplane. NASA TM-83088, Jan 1983

Burcham, F. W., Jr.; and Pai, G. D.: Augmentor Transient Capability of an F100 Engine Equipped with a Digital Electronic Engine Control. NASA CP-2298, Mar 1984

Burcham, F. W., Jr.; and Zeller, J. R.: Investigation of a Nozzle Instability on a DEEC Equipped F100 Engine. NASA CP-2298, Mar 1984

Burcham, F. W., Jr.: Air Start Performance of a DEEC Equipped F100 Engine in an F-15 Airplane. NASA CP-2298, Mar 1984

Digital Electronic Engine Control (DEEC) Flight Evaluation in an F-15 Airplane, Symposium Proceedings, NASA CP-2298, Mar 1984

Digital Electronic Engine Controls Examined. Aerospace Engineering, pp34-38, Feb, 1985

Myers, L. P.; Baer-Riedhart, J. L.; and Maxwell, M.: Fault Detection and Accommodation Testing on an F100 Engine in a F-15 Airplane. AIAA 85-1294, July 1985

Burcham, Frank W., Myers, Lawrence P., and Walsh, Kevin R.: Flight Evaluation of a Digital Electronic Engine Control in an F-15 Airplane, Journal Of Aircraft, Vol 22, No. 12, pp. 1072-1078, Dec. 1985.

Engine Tests and Thrust Calculation

Kurtenbach, F. J.: Comparison of Calculated and Altitude-Facility-Measured Thrust and Airflow of Two Prototype F100 Turbofan Engines. NASA TP-1373, 1978

Biesiadny, T. J.; Lee, D.; and Rodriguez, J. R.: Airflow and Thrust Calibration of an F100 Engine, S/N P680059, at Selected Flight Conditions. NASA TP-1069, 1978

Biesiadny, T. J.; Lee, D.; and Rodriguez, J. R.: Altitude Calibration of an F100, S/N P680063, Turbofan Engine. NASA TP-1228, 1978

Kurtenbach, F. J.: Evaluation of a Simplified Gross Thrust Calculation Technique Using Two Prototype F100 Turbofan Engines in an Altitude Facility. NASA TP-1482, 1979

Kurtenbach, F. J.; and Burcham, F. W., Jr.: Flight Evaluation of a Simplified Gross Thrust Calculation Technique Using an F-100 Turbofan Engine in an F-15 Airplane. NASA TP-1782, Jan 1981

Foote, C. H.; and Jaekel, R. J.: Flight Evaluation of an Engine Static Pressure Noseprobe in an F-15 Airplane. NASA CR-163109, Aug 1981

Burcham, F. W., Jr.; Myers, L. P.; Nugent, J.; Lasagna, P.L.; and Webb, L. D.: Recent Propulsion System Flight Tests at the NASA Dryden Flight Research Center. AIAA 81-2438, Nov 1981

Hughes, D. L.; and Mackall, K. G.: Effects of Inlet Distortion on a Static Pressure Probe Mounted on the Engine Hub in an F-15 Airplane. NASA CP-2298, May 1983

Ray, R. J.: In-Flight Thrust Determination on a Real-Time Basis. Graduate Thesis: California Polytechnic University, San Luis Obispo, May 1984

Hughes, D. L.; Myers, L. P.; and Mackall, K. G.: Effects of Inlet Distortion on a Static Pressure Probe Mounted on the Engine Hub in an F-15 Airplane. NASA TP 2411, Apr 1985

Ray, Ronald J., Evaluating the Dynamic Thrust Calculation Techniques During Throttle Transients. NASA TM 4591 and AIAA 94-2115, June 1994

F100 Engine Model Derivative

Myers, L. P.; and Burcham, F. W., Jr.: Preliminary Flight Test Results of the F100 EMD Engine in an F-15 Airplane. AIAA 84-1332, June 1984

Cho, Tony K.; and Burcham, F. W., Jr.: Preliminary Flight Evaluation of F100 Engine Model Derivative Airstart Capability in an F-15 Airplane. TM 86031, July 1984

Crawford, David B.; and Burcham, F. W., Jr.: Effect of Control Logic Modifications on Airstart Performance of F100 Engine Model Derivative Engines in an F-15 Airplane. NASA TM-85900, Aug 84

Ogborn, Stephen: State Variable Dynamic Model of a PW1128 Engine with a DEEC Control. Pratt and Whitney Report FR-18761A, May 1985

Walton, James T.; and Burcham, F. W., Jr.: Augmentor Performance of an F100 Engine Model Derivative Engine in an F-15 Airplane. NASA TM 86745, May 1986

HIDEC/Advanced Engine Control System

Yonke, W. A.: Integrated Flight/Propulsion Control: HIDEC Modes. NAECON Paper C-203, May 1984

Burcham, F. W., Jr.; and Haering, E. A., Jr.: Highly Integrated Digital Engine Control System on an F-15 Airplane. AIAA 84-1259, June 1984

Myers, L. P.; and Burcham, F. W., Jr.: Propulsion Control Experience Used in the Highly Integrated Digital Electronic Control (HIDEC) Program. SAE 841553 or NASA TM-85914, Oct 1984

Burcham, F. W., Jr.; Myers, L. P.; and Ray, R. J.: Predicted Performance Benefits of an Adaptive Digital Engine Control System on an F-15 Airplane. AIAA 85-0255 or NASA TM-85916, Jan 1985

Yonke, W. A.; Terrell, L. A.; and Myers, L. P.: Integrated Flight/Propulsion Control: Adaptive Engine Control System Mode. AIAA 85-1425, July 1985

Putnam, T. W.; and Burcham, F. W, Jr.: Performance Improvements of a Highly Integrated Digital Electronic Control System for an F-15 Airplane. AIAA Paper No. 85-1876 or NASA TM 86748, Aug 1985

Baer-Riedhart, J. L.; and Landy, Robert J.: Highly Integrated Digital Electronic Control - Digital Flight Control, Aircraft Model Identification and Adaptive Engine Control, AIAA 85-1877, Aug 1985

Andries, Mary G, and Terrell, L. A.: Highly Integrated Digital Electronic Control HIDEC Sea Level Test Report for Engine P085-11, Pratt and Whitney Report FR-19248, Jan. 1986.

Ray, Ronald J. and Myers, Lawrence P.: Test and Evaluation of the HIDEC Engine Uptrim Algorithm, AIAA-86-1676, June 1986

Baer-Reidhart, Jennifer L., and Landy, Robert J.: Highly Integrated Digital Electronic Control - Digital Flight Control, Aircraft Model Identification, and Adaptive Engine Control, NASA TM-86793, Mar 1987

Myers, Lawrence P., and Walsh, Kevin R.: Preliminary Flight Evaluation of an Adaptive Engine Control System on an F-15 Airplane, AIAA-87-1847, Jun 1987

Yonke, W. A., Landy, R. J., and Stewart, J. F.: HIDEC Adaptive Engine Control Flight Evaluation Results. ASME 87-GT-257, Jun 1987

Smolka, James: F-15 HIDEC Program Test Results, SETP Symposium Proceedings, ISSN #0742-3705, Sept, 1987

Myers, Lawrence P., and Walsh, Kevin R.: Performance Improvements of an F-15 Airplane with an Integrated Engine-Flight Control System, NASA TM 100431, May 1988. (Also AIAA 88-2175)

Simmons, Carl F., and Brant, Garry: Enhanced Fighter Engine Operability Using Full Authority Digital Electronic Control Systems. AIAA 88-3266, Jul 1988

HIDEC/Advanced Engine Control System

Proceedings of the HIDEC Symposium, NASA CP 3024, 1989

Chisolm, J. D., Nobbs, S. G., and Stewart, J. F.: Development of the HIDEC Inlet Integration Mode, ASME Paper presented at the 1989 Gas Turbine Engine Conference, Sept, 1989

Stewart, James F.: Integrated Flight Propulsion Control Results Using the NASA F-15 HIDEC Flight Research Facility, NASA TM-4394, June 1992 and AIAA-92-4106-CP

Kelly, J. B., and Yuhas, A. J.: PW1128 HIDEC EPR Uptrim Limits Final Report, P&W Report FR-18852, Jan 1985.

Integrated Control Systems

Burcham, F. W., Jr.: Propulsion-Flight Control Integration Technology. AGARD N79-16864 08-08, Nov 1978

Carlin, C. M., and Hastings, W. J.: Propulsion/Flight Control Integration Technology (PROFIT) Design Analysis Status. NASA CR-144875, 1978

Carlin, C. M., and Hastings, W. J.: Propulsion/Flight Control Integration Technology (PROFIT) Software System Definition. NASA CR-144876, Jan 1979

Burcham, F. W., Jr.; and Stewart, J. F.: The Development Process for Integrated Propulsion-Flight Controls. NASA CP-2162, Part 1, Oct 1980

Putnam, Terrill W. and Christiansen, Richard S.: Integrated Controls Payoff, AIAA 89-2704, Jul 1989

Burcham, F. W. Jr., Gilyard, Glenn B., and Gelhausen, Paul A.: Flight-Propulsion Control Integration for a Supersonic Transport, SAE paper 901928, Oct 1990 (Won Manley award) also NASA TM 101728

Performance-Seeking Controls

Luppold, R.H., Roman, J. R., Gallops, G. W., and Kerr, L. J.: Estimating In-Flight Engine Performance Variations Using Kalman Filter Concepts, AIAA 89-2584, Jul 1989

Smith, R. H., Chisolm, J. D., and Stewart, J. F.: Optimizing Aircraft Performance with Adaptive Integrated Flight/Propulsion Control, ASME 90-GT-252, June 1990

Maine, T., Gilyard, Glenn B., and Lambert, H. H.: A Preliminary Evaluation of an F100 Engine Parameter Estimation Process Using Flight Data, AIAA paper 90-1921, Jul 1990

Alag, Gurbux S., and Gilyard, Glenn B.: A Proposed Kalman Filter Algorithm For Estimation of Unmeasured Output Variables For an F100 Turbofan Engine, AIAA 90-1920, Jul 1990

Lambert, H. H., Gilyard, G. B., Chisolm, J. D., and Kerr, L. J.: Preliminary Flight Evaluation of an Engine Performance Optimization Algorithm, AIAA-91-1998, Jun 1991

Lambert, H. L.: A Simulation Study of Turbofan Engine Deterioration Estimation Using Kalman Filtering Techniques, NASA TM 104233, June 1991

Orme, J., and Gilyard, G.: Subsonic Flight Test Evaluation of a Propulsion System Parameter Estimation Process for the F100 Engine, AIAA92-3745, July 1992

Gilyard, Glenn B., and Orme, John S.: Subsonic Flight Test Evaluation of a Performance Seeking Control Algorithm on an F-15 Airplane, AIAA-92-3743, July 1992

Conners, Timothy R.: Thrust Stand Evaluation of Engine Performance Improvement Algorithms in an F-15 Airplane, AIAA 92-3747 and NASA TM 104252, July 1992

Stewart, James F., Burcham, Frank W. Jr., and Gatlin, Donald H.: Flight Determined Benefits of Integrated Flight-Propulsion Control Systems, NASA TM-4393, June 1992. and 18th ICAS Congress, Beijing, People's Republic of China, September 20-25,1992

Myers, Lawrence P., and Conners, Timothy R.: Flight Evaluation of an Extended Engine Life Mode on an F-15 Airplane, NASA TM-104240, Apr 1992

Gilyard, Glen, and Orme, John: Subsonic Flight Test Evaluation of a Performance Seeking Control Algorithm on an F-15 Airplane. AIAA-92-3743, July 1992

Chisholm, John: In-Flight Optimization of the Total Propulsion System. AIAA-92-3744, July 1992

Orme, John, and Gilyard, Glen: Subsonic Flight Test Evaluation of a Propulsion System Parameter Estimation Process for the F100 Engine. AIAA-92-3745, July 1992

Nobbs, Steve, Jacobs, Steve, and Donahue, Dennis: Development of the Full-Envelope Performance Seeking Control Algorithm. AIAA-92-3748, July 1992

Bushman, M., and Gallops, G. W.: In-Flight Performance Identification Capability of an Adaptive Engine Model. AIAA 92-3746, July 1992

Performance-Seeking Controls

Templeman, W. G., and Gallops, G. W.: Performance Benefits of an Adaptive In-flight Propulsion System Optimization. AIAA 92-3744, July 1992

Orme, John, and Gilyard, Glenn: Preliminary Supersonic Flight Test Evaluation of Performance Seeking Control, AIAA 93-1821, June 1993

Mueller, F.D., Nobbs, S. G., and Stewart, J. F.: Dual Engine Application of the Performance Seeking Control Algorithm. AIAA-93-1822, June 1993

España Martín D., and Glenn Gilyard: On the Estimation of the Off-nominal Behavior in Turbofan Engines. AIAA 93-1823 and NASA TM 1993, Jun 1993

Orme, John and Gilyard, Glenn: Preliminary Supersonic Flight Test Evaluation of Performance Seeking Control, TM 4494, June 1993

Gilyard, Glenn B. and Orme, John S.; Performance-Seeking Control: Program Overview and Future Directions. AIAA 93-3765, Aug 1993

Schkolnik, Gerard S.: Identification of Integrated Airframe-Propulsion Effects on an F-15 Aircraft For Application to Drag Minimization. AIAA 93-3764, Aug 1993

Yonke, William A., and Nobbs, Steven G.: Performance Seeking Control (PSC) Final Report, MDC 94B0003, Jan 1994

Orme, John, and Conners, Tim,: Supersonic Flight Test Results of a Performance Seeking Control Algorithm on a NASA F-15 Aircraft. AIAA 94-3210, June 1994

Propulsion Controlled Aircraft (PCA)

Burcham, F. W., Fullerton, C. G., Gilyard, G., Wolf, T., and Stewart, J.: A Preliminary Investigation of the Use of Throttles for Emergency Flight Control, AIAA-91-2222. June 1991. (also TM 4320, Sept 1991)

Dornheim, Michael A.: "Research Pilot Devises Rules of Thumb for Engine-Only Control of Disabled Aircraft", Aviation Week and Space Technology, June 24, 1991, pp 43.

Burcham, F. W. and Fullerton, C. G.: Controlling Crippled Aircraft - With Throttles, Flight Safety Foundation 44th Air Safety Seminar, Nov 1991, also NASA TM 10423

Burcham, Frank W. Jr, Maine, Trindel, and Wolf, Thomas: Flight Testing and Simulation of an F-15 Airplane Using Throttles For Flight Control, AIAA-92-4109-CP, and NASA TM-104255

Burcham, Frank W. Jr., Maine, Trindel, and Wolf, Thomas: Flight Testing and Simulation of an F-15 Airplane Using Throttles For Flight Control. AIAA-92-4109-CP and NASA TM-104255, July 1992

Schiff, Barry: "Out of Controls", Aircraft Owners and Pilots Association, AOPA, Oct 1992

Burcham, F. W., Maine, Trindel, Fullerton, G., and Wells, E. A.: Preliminary Flight Results of a Fly-By-Throttle Emergency Flight Control System on an F-15 Airplane. AIAA-93-1820, June 1993

Burcham, F. W., Maine, Trindel, Fullerton, G., and Wells, E. A.: Preliminary Flight Results of a Throttles-Only Emergency Flight Control System on an F-15 Airplane. TM 4503, Aug 1993

Fullerton, C Gordon: Propulsion Controlled Aircraft Research, Society of Experimental Test Pilots 37th Symposium Proceedings, Sept. 1993 ISSN#0742-3705

Maine, Trindel: Flight Results of an Augmented Fly-By-Throttle Flight Control System, SAE Aerotech, Sept 93 (Oral)

Stewart, J. F.: "Propulsion Controlled Aircraft - A Survivability Concept. Transport Survivability Conference, Oct 1993 (oral)

Urnes, James and Wells, Edward: "Flight Testing of the Propulsion Controlled Aircraft Flight Control System on an F-15 Aircraft", Transport Survivability Conference, Oct 1993 (oral)

Maine, Trindel; Schaefer, Peter; Burken, John; and Burcham, F. W.: "Design Challenges Encountered in a Propulsion Controlled Aircraft Flight Test Program" AIAA 94-3359, June 1994

Wells, Edward A., and Urnes, James M. Sr.: Design and Flight Test of the Propulsion Controlled Aircraft (PCA) Flight Control System on the NASA F-15 Test Aircraft. MDC 94B0005, Jan 1994, and NASA CR-186028, Feb 1994

Burcham, F. W. Jr., Burken, John, and Maine, Trindel: Flight Testing a Propulsion-Controlled Aircraft Emergency Flight Control System on an F-15 Airplane. AIAA 94-2123, and NASA TM 4590, June 1994

"Power Steering", Popular Science 100 Best Innovations of 1993, Popular Science, Oct 1993

Self-Repairing Flight Control

Urnes, James M., Stewart, James, and Eslinger, Robert: "Flight Demonstration of a Self Repairing Flight Control System in a NASA F-15 Fighter Aircraft, AGARD Guidance and Control Panel 49th Symposium, Oct 1989

Urnes, James M., Stewart, James F., and Yeager, Robert: Self-repairing Flight Control System (SRFCS) Porgram and Flight Test Demonstration 1990 NAECON Conference paper May 23, 1990

Chandler, P, Weiss, Jerold L., and Wells, Edward A.: Detection and Isolation of Control Element Failures on the NASA HIDEC F-15. 1990 NAECON conference paper, May 23, 1990

Migyanko, Barry F., and Yeager, Robert: Flight Test Reconfiguration Performance and Handling Qualities Results. 1990 NAECON conference paper, May 23 1990

Stewart, James F., and Shuck, Thomas L.: Flight Testing of the Self-Repairing Flight Control System Using the F-15 Highly Integrated Digital Electronic Control Flight Research Facility, AIAA-90-1321, May 1990

Urnes, Jim.: Damage Adaptive Flight Control Systems for Tactical Fighter and Transport Aircraft. Aerospace Digest, June 1993

Stewart, J. F.: "The Application of Advanced Control Technology for Improved Aircraft Survivability. Transport Survivability Conference, Oct 1993 (oral)

Trajectory Guidance

Swann, M. R.; Duke, Eugene L.; Enevoldson, E. K.; and Wolf, T. D.: Experience with Flight Test Trajectory Guidance. AIAA 81-2504, Nov 1981

Walker, R. A.; and Gupta, N. K.: Flight Test Trajectory Control Analysis, NASA CR 170395, Feb 1983

Duke, Eugene L.; Swann, M. R.; Enevoldson, E. K.; and Wolf, T. D.: Experience with Flight Test Trajectory Guidance. Journal of Guidance, Control, and Dynamics, Vol 6 no. 5, Sept-Oct 83, pp 393-398

Walker, R. A.; Gupta, N. K.; Duke, E. L.; and Patterson, B.: Developments In Flight Test Trajectory Control. AIAA 84-0240, Jan 1984

Menon, P. K. A.; Saberi, H. A.; Walker, R. A.; and Duke, Eugene L.: Flight Test Trajectory Controller Synthesis with Constrained Eigenstructure Assignment, 1985 Automatic Control Conference, June 1985

Alag, G. S.; and Duke, Eugene L.: Development of Control Laws for a Flight Test Maneuver Autopilot for an F-15 Aircraft. NASA TM 86736, Aug 1985

Alag, Gurbux S. and Duke, Eugene L.: Development of a Flight Test Maneuver Autopilot for an F-15 Aircraft, NASA TM 86799, 1985

Menon, P.K.A., Badgett, M.E., Walker, R.A.: Nonlinear Maneuver Autopilot for the F-15 Aircraft, NASA CR 179442, June 1989

Twin Jet Acoustics

Seiner, J. M., Manning, J. C., and Ponton, M. K.: Model and Full Scale Study of Twin Supersonic Plume Resonance, AIAA paper 87-0244, Jan 1987

Seiner, J., Manning, J, and Burcham, F.: F-15 Aircraft Engine Nozzle Outer Flap Loads, AIAA 88-3238, July 1988

Partial Pressure Suit

Ashworth, G. R.; Putnam, T. W.; Dana, W.; Enevoldson, E.K.; and Winter, W. R.: Flight Test Evaluation of an RAF High Altitude Partial Pressure Protective Assembly. NASA TM-72864, June 1979

Survey & Summary Papers

Szalai, Kenneth J.: Role of Research Aircraft in Technology Development. AIAA 84-2473, 1984

Burcham, Frank W., Jr., Trippensee, Gary A., Fisher, David and Putnam, Terrill W.: Summary of Results of NASA F-15 Flight Research Program. AIAA-86-9761, April 1986.

Burcham, Frank W. Jr., and Ray, Ronald J.: The Value of Early Flight Evaluation of Propulsion Concepts, AIAA paper 87-2877 and NASA TM 100408, Sept 1987

Burcham, F. W., Gilyard, G. B., and Myers, L. P.: Propulsion System-Flight Control Integration - Flight Evaluation and Technology Transition. AIAA Paper 90-2280, July 1990

PSC Session Information

A model-based, adaptive control algorithm called Performance Seeking Control (PSC) has been flight tested on an F-15 aircraft. The PSC was developed to optimize aircraft propulsion system performance during steadystate engine operation. The multimode algorithm minimizes fuel consumption at cruise conditions; maximizes excess thrust (thrust minus drag) during aircraft accelerations; extends engine life by decreasing Fan Turbine Inlet Temperature (FTIT) during cruise or accelerations; and reduces supersonic deceleration time by minimizing excess thrust. On-board models of the inlet, engine, and nozzle are optimized to compute a set of control trims, which are then applied as increments to the nominal engine and inlet control schedules. The on-board engine model is continuously updated to match the operating characteristics of the actual engine cycle through the use of a Kalman filter, which accounts for unmodeled effects. The PSC algorithm has been flight demonstrated on the NASA F-15 HIDEC test aircraft. This session includes papers which present the key elements of the PSC algorithm, its implementation and integration with the aircraft, and summarizes the flight test results.

Agenda

John S. Orme, "Performance Seeking Control Program Overview"

Mark Bushman, Steven G. Nobbs, "F-15 Propulsion System"

Steven G. Nobbs, "PSC Algorithm Description"

Steven G. Nobbs, "PSC Implementation and Integration"

John S. Orme, Steven G. Nobbs, "Minimum Fuel Mode Evaluation"

John S. Orme, Steven G. Nobbs, "Minimum Fan Turbine Inlet Temperature Mode Evaluation"

John S. Orme, Steven G. Nobbs, "Maximum Thrust Mode Evaluation"

Timothy R. Conners, Steven G. Nobbs, John S. Orme, "Rapid Deceleration Mode Evaluation"

Timothy R. Conners, Steven G. Nobbs, "Thrust Stand Test"

Gerard Schkolnik, "Performance Seeking Control Excitation Mode"

Timothy R. Conners, "PSC Asymmetric Thrust Alleviation Mode"

PSC Session Information (Concluded)

Agenda (Concluded)

John S. Orme, "Summary"

Sesson Chair

Chair: John S. Orme

Affiliation: NASA Dryden Flight Research Center

Phone: (805)258-3683 Fax: (805)258-3744

Address: P.O. 273, MS D-2033, Edwards, CA 93523

e-mail: orme@alien.dfrf.nasa.gov