

Beryllium-10 and aluminum-26 in individual cosmic spherules from AntarcticaK. NISHIZUMI¹, J. R. ARNOLD², D. E. BROWNLEE³, M. W. CAFFEE⁴, R. C. FINKEL⁴ AND R. P. HARVEY⁵¹Space Sciences Laboratory, University of California, Berkeley, California 94720, USA²Department of Chemistry, University of California/San Diego, La Jolla, California 92093-0524, USA³Department of Astronomy, University of Washington, Seattle, Washington 98195, USA⁴Center for Accelerator Mass Spectrometry, Lawrence Livermore National Laboratory,
L-397, P. O. Box 808, Livermore, California 94551, USA⁵Department of Geological Sciences, Case Western University, Cleveland, Ohio 44106-7216, USA

(Received 1995 February 17; accepted in revised form 1995 August 22)

Abstract—We present data for the cosmogenic nuclides ¹⁰Be and ²⁶Al in a suite of 24 extraterrestrial spherules, collected from Antarctic moraines and deep sea sediments. All of the 10 large spherules collected in glacial till at Lewis Cliff are extraterrestrial. As in earlier work, the great majority of particles show prominent solar cosmic-ray (SCR) production of ²⁶Al, indicating bombardment ages on the order of 10⁶ years or even longer. These long ages are in direct contradiction to model ages for small particles in the inner Solar System and may require reconsideration of models of small particle lifetimes. A small fraction of the particles so far measured (6/42) possess cosmogenic radionuclide patterns consistent with predictions for meteoroid spall droplets. We believe that most of the spherules were bombarded in space primarily as bodies not much larger than their present size.

The content of *in situ* produced ¹⁰Be and ²⁶Al in quartz pebbles in the same moraine suggests that these spherules may have on average a significant terrestrial age.

INTRODUCTION

Cosmic spherules and fragments in the size range 0.1–1 mm, originally extracted magnetically from deep-sea sediments (Brownlee *et al.*, 1979; Millard and Finkelman, 1970; Murray and Renard, 1983; Murrell *et al.*, 1980) have now been isolated from ice in Greenland and Antarctica (Harvey and Maurette, 1990; Koeberl and Hagen, 1989; Maurette *et al.*, 1986).

Concentrations of cosmogenic radionuclides have been measured in a representative suite of deep-sea spherules and Greenland particles by accelerator mass spectrometry (AMS) (Nishiizumi *et al.*, 1991; Raisbeck and Yiou, 1987; Raisbeck *et al.*, 1985b). Also, light noble gases were measured in similar particles by an ultrasensitive noble gas mass spectrometer (Olinger *et al.*, 1990). The data show that most of the particles had lifetimes in space of >10⁶ years. These lifetimes based on measurements are much longer than collision lifetimes expected of similar sized particles from model calculations, which predict a few times 10⁴ years (Dohnanyi, 1978; Grün *et al.*, 1985). Recently cosmic spherules have been found in glacial till in Antarctica (Harvey and Maurette, 1990; Koeberl and Hagen, 1989). These spherules represent a new source of extraterrestrial materials from which considerable information about solar system processes may be learned. As new sources of these materials are discovered it becomes increasingly important for us to understand the nature and origin of these particles.

Several questions seem important to us at this stage: Are these new spherules found in the glacial till of extraterrestrial origin? What is the relationship among the deep-sea spherules, Greenland particles, and those from the Antarctic? What is the distribution of micrometeoroid lifetimes in space? Since melt droplets from larger meteoroids must occur, how can they be identified and what is their proportion relative to spherules produced by atmospheric melting of initially small particles? We measured the cosmogenic radionuclides ¹⁰Be ($T_{1/2} = 1.5 \times 10^6$ years) and ²⁶Al ($T_{1/2} = 7.05 \times 10^5$ years) in 16 individual spherules collected from glacial till in Antarctica along with 8 additional deep-sea spherules to investigate

these questions. Results for 6 of the Antarctic particles were previously reported (Nishiizumi *et al.*, 1992).

**SAMPLE DESCRIPTION
AND EXPERIMENTAL METHODS**

The concentrations of cosmogenic ¹⁰Be and ²⁶Al and major element chemical compositions were measured in 10 individual large spherules (150–420 μ g) from Antarctica. These spherules (LC-7–LC-16) were hand picked after sieving, using non-magnetic brushes under a binocular microscope, from glacial till collected near Lewis Cliff, Antarctica (84°3'S, 161°6'E, 2200 m elevation) (Harvey and Maurette, 1990; Koeberl and Hagen, 1989). In addition to these spherules, we analyzed eight individual deep-sea spherules (LJ-36–LJ-2737) from the Millard collection, described by Murrell *et al.* (1980). These spherules were collected from Pacific Ocean red clay (18°41'N, 123°47'W, 4280 m depth). After weights and diameters were measured, all particles were individually mounted in acrylic resin, and a small surface was polished flat with Al oxide followed by C coating. The quantitative elemental analysis of these polished surfaces was performed using a JEOL 733 Superprobe. Magnesium, Al, Si, Ca, Cr, Mn, Fe, and Ni were measured at 15 kV with a spot size of 30 μ m. Results are shown in Table 1. The probe analysis errors are ~1% for Mg, Si, and Fe, ~2% for Al and Ca (because of their lower abundance), <10% for Cr and Mn, and relative errors for Ni range from 10% to 20%. After electron microprobe analysis, each particle was separated from the resin with chloroform and washed with ethanol and deionized water in an ultrasonic bath. The individual weights were measured again. The samples were dissolved with HF-HNO₃ mixture along with Be (0.5 mg) and Al (1.0 mg) carriers. Beryllium and Al were chemically separated and purified for AMS. These procedures are similar to our earlier work (Nishiizumi *et al.*, 1991). The ¹⁰Be and ²⁶Al concentrations were determined using the Lawrence Livermore National Laboratory tandem accelerator (Davis *et al.*, 1990). The measured ¹⁰Be/Be ratios ranged from 1×10^{-14} to 2×10^{-13} and the measured ²⁶Al/Al ratios from 1×10^{-14} to 8×10^{-13} . After correcting for ¹⁰Be background due to ¹⁰B and for chemical blank (6×10^{-15} for ¹⁰Be/Be and 1×10^{-14} for ²⁶Al/Al), the measured ratios were normalized to ICN ¹⁰Be and NBS ²⁶Al standards, which were diluted at La Jolla. The corrected ratios were converted to atom concentration (atom/g sample) and activities (dpm/kg sample). The results are shown in Table 2 along with density of the samples.

RESULTS AND DISCUSSION

Table 1 gives the diameter, mass, and major-element composition (wt%) of Antarctic spherules, LC-7–LC-16, and deep-sea spherules, LJ-36–LJ-2737, along with the results of previous

TABLE 1. Chemical composition of Antarctic spherules and deep-sea spherules.

	Size (μm)	Before Polish Wt (μg)	After Polish Wt (μg)	Mg (%)	Al (%)	Si (%)	Ca (%)	Cr (%)	Mn (%)	Fe (%)	Ni (%)	O (%)
Antarctic Spherules												
LC-1*	720 × 980	496.5	453.5	17.2	1.12	22.0	1.47	0.06	0.33	15.3	0.12	42.4
LC-2*	920	781.9	755.7	18.4	1.26	21.2	3.44	0.12	0.32	12.7	0.06	42.5
LC-3*	700	404.5	382.1	16.1	2.07	23.6	1.03	0.19	0.29	12.9	0.04	43.8
LC-4*	700	288.8	248.3	22.0	1.69	22.1	2.02	0.00	0.25	8.0	0.06	43.9
LC-5*	670	447.4	412.4	15.0	1.24	14.7	3.40	0.14	0.13	28.2	0.07	37.1
LC-6*	550	251.2	219.5	18.4	2.29	18.5	1.87	0.00	0.14	17.1	0.00	41.7
LC-7	650	352.5	322.6	16.9	1.32	23.3	2.17	0.01	0.27	11.2	0.13	44.6
LC-8	510	145.3	127.1	18.0	1.79	20.4	1.99	0.02	0.24	14.7	0.31	42.5
LC-9	660	420.9	286.6	10.3	3.96	23.6	3.78	0.08	0.44	13.2	0.01	44.4
LC-10	640	383.4	299.3	15.0	1.59	16.9	1.30	0.29	0.22	25.9	0.86	37.9
LC-11	620	385.4	335.1	18.7	1.68	21.7	1.53	0.05	0.30	12.4	0.08	43.5
LC-12	520 × 650	269.7	177.5	18.8	1.68	20.0	2.09	0.10	0.23	14.2	0.44	42.4
LC-13	620	271.8	242.1	20.5	1.86	23.6	1.65	0.06	0.35	5.9	0.00	46.0
LC-14	560	239.2	214.8	17.0	2.43	18.1	2.06	0.18	0.17	19.2	0.34	40.3
LC-15	640 × 770	393.0	340.2	18.5	1.24	20.8	0.97	0.18	0.33	15.9	0.00	42.0
LC-16	800	271.9	233.7	15.9	1.65	22.5	2.03	0.14	0.27	13.1	0.04	44.3
Deep-Sea Spherules												
LJ-36	490	172.1	141.2	7.8	0.57	12.4	0.22	0.18	0.14	34.6	0.05	43.9
LJ-2692	390	93.5	57.5	8.6	1.08	9.8	0.34	0.32	0.03	42.7	2.71	34.4
LJ-2722	380	155.5	127.9	0.0	0.00	0.0	0.00	0.15	0.00	73.8	0.40	25.6
LJ-2730	450	214.8	191.6	0.0	0.00	0.0	0.01	0.00	0.02	72.4	2.80	24.8
LJ-2732	460	210.3	174.3	6.1	0.34	6.9	0.21	0.10	0.00	55.2	2.94	28.2
LJ-2733	420 × 530	248.0	223.8	0.0	0.00	0.0	0.00	0.13	0.00	70.8	2.99	26.1
LJ-2736	400 × 430	93.4	81.8	2.8	0.20	6.5	0.07	0.07	0.52	51.7	0.00	38.0
LJ-2737	430 × 570	197.5	144.5	9.6	0.54	10.9	0.40	0.18	0.04	41.1	0.11	37.1

*(Nishiizumi *et al.*, 1992).

measurements of other Antarctic spherules, LC-1–LC-6, for comparison (Nishiizumi *et al.*, 1992). Oxygen concentration is estimated by difference and shown in the table. Spherule LC-1 is extremely unusual; it is a black, glassy, pear-shape rather than rounded or elliptical. Even allowing for internal holes in LC-4 and LC-16, the mean density of these particles, average = 2.35 ± 0.56 g/cm³, is clearly lower than that of stony deep-sea spherules, 3.12 g/cm³ (Murrell *et al.*, 1980), consistent with their lower mean Fe content.

Samples LJ-2722, 2730, and 2733 are Fe particles, which appear to be oxidized to a composition in the range of FeO–Fe₂O₃. Concentrations of Fe and O for both Antarctic spherules and deep-sea spherules are anticorrelated, as shown in Fig. 1 ($R = 0.988$). The plot includes all Lewis Cliff particles and both stony and Fe deep-sea spherules except LJ-36 and 2736. Nickel concentrations in all Lewis Cliff particles except LC-10 are depleted compared to deep-sea spherules.

A Mg–Si–Fe ternary diagram is useful to show how the Lewis Cliff compositions compare with the compositions of 410 magnetically collected deep-sea spherules (KK1) (Brownlee *et al.*, 1983). As shown in Fig. 2, an abnormal fraction of the Mg–Si–Fe compositions are Si-rich or Fe-poor relative to the main cluster of KK1 compositions. This may be partly explained by the fact that the KK1 deep-sea spherules were collected magnetically, so there is a bias favoring Fe-rich particles in the KK1 collection. It is also possible that the Lewis Cliff moraine spherules are biased towards lower density materials that are more easily carried by wind.

Although compositions of Lewis Cliff particles are slightly different from deep-sea spherules, all 16 Lewis Cliff particles are stony type. Murrell *et al.* (1980) and our unpublished work indicate that nearly half of the deep-sea spherules are oxidized Fe particles.

In addition to the difference of collection methods, magnetic (deep-sea spherules) vs. hand picking (Lewis Cliff), it seems that the aridity and lack of liquid water of the Antarctic environment are more favorable for survival of stony particles than conditions on the ocean floor. This aridity also results in long terrestrial ages of Antarctic meteorites and low erosion rates of Antarctic surface rocks. Assuming the Lewis Cliff particles and deep-sea spherules had similar origins, the higher abundance of stony types among the Lewis Cliff particles indicates that the stony particles in deep-sea spherules may be destroyed comparatively quickly by weathering or

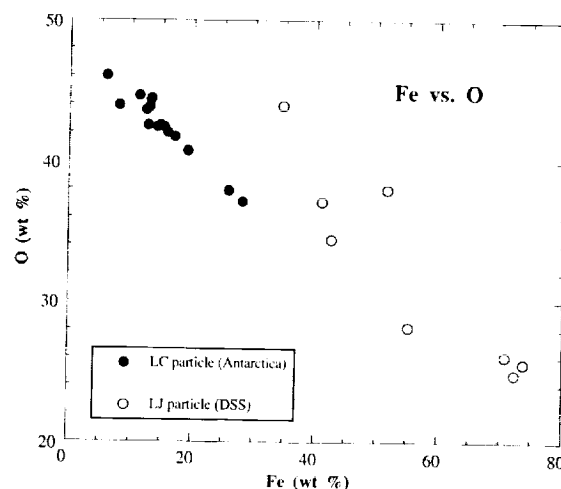


FIG. 1. Concentrations of O vs. Fe in Antarctic spherules (LC) and deep-sea spherules (LJ). Concentration of Fe is anticorrelated with O (%) = $47 - 0.304 \text{ Fe} (\%)$ ($R = 0.988$).

TABLE 2. Beryllium-10 and aluminum-26 concentrations in Antarctic and deep-sea spherules.

	Before Polish Wt (μg)	Density (g/cm^3)	^{10}Be (10^9 atom/g)	^{10}Be (dpm/kg)	^{26}Al (10^9 atom/g)	^{26}Al (dpm/kg)	$^{26}\text{Al}/^{10}\text{Be}$ (dpm/dpm)
Antarctic Spherules							
LC-1*	496.5	1.87	18.8 ± 1.0	16.5 ± 0.9	89.0 ± 4.0	167.3 ± 7.5	10.1 ± 0.7
LC-2*	781.9	1.92	7.1 ± 0.4	6.3 ± 0.3	74.5 ± 3.3	139.3 ± 6.1	22.3 ± 1.5
LC-3*	404.5	2.25	4.6 ± 0.4	4.0 ± 0.4	50.6 ± 2.5	94.5 ± 4.7	23.4 ± 2.3
LC-4*	288.8	1.61	23.0 ± 1.2	20.2 ± 1.0	130.7 ± 5.3	244.3 ± 10.0	12.1 ± 0.8
LC-5*	447.4	2.84	16.3 ± 0.8	14.3 ± 0.7	101.5 ± 4.6	189.8 ± 8.6	13.2 ± 0.9
LC-6*	251.2	2.88	18.0 ± 1.0	15.8 ± 0.9	19.2 ± 2.0	35.9 ± 3.8	2.3 ± 0.3
LC-7	352.5	2.45	6.7 ± 0.8	5.9 ± 0.7	60.6 ± 5.2	113.2 ± 9.7	19.3 ± 2.8
LC-8	145.3	2.09	19.4 ± 1.5	17.0 ± 1.3	97.6 ± 4.7	182.5 ± 8.8	10.7 ± 1.0
LC-9	420.9	2.79	5.7 ± 0.8	5.0 ± 0.7	42.1 ± 2.1	78.7 ± 3.9	15.8 ± 2.3
LC-10	383.4	2.79	13.3 ± 1.4	11.7 ± 1.2	30.5 ± 1.8	57.0 ± 3.4	4.9 ± 0.6
LC-11	385.4	3.09	4.4 ± 0.5	3.9 ± 0.4	50.5 ± 3.0	94.5 ± 5.6	24.4 ± 3.0
LC-12	269.7	2.93	9.0 ± 0.8	7.9 ± 0.7	54.4 ± 4.7	101.6 ± 8.7	12.8 ± 1.6
LC-13	271.8	2.18	3.7 ± 0.7	3.3 ± 0.7	12.1 ± 1.4	22.7 ± 2.6	6.9 ± 1.6
LC-14	239.2	2.60	9.3 ± 0.7	8.2 ± 0.6	53.2 ± 2.7	99.5 ± 5.0	12.1 ± 1.1
LC-15	393.0	2.38	18.5 ± 0.8	16.3 ± 0.7	40.0 ± 1.9	74.8 ± 3.5	4.6 ± 0.3
LC-16	271.9	1.01	5.6 ± 0.8	4.9 ± 0.7	57.4 ± 3.1	107.3 ± 5.8	22.0 ± 3.3
Deep-Sea Spherules							
LJ-36	172.1	2.79	13.3 ± 1.5	11.7 ± 1.3	4.8 ± 1.6	9.0 ± 2.9	0.8 ± 0.3
LJ-2692	93.5	3.01	12.0 ± 3.0	10.6 ± 2.6	47.5 ± 13.6	88.8 ± 25.4	8.4 ± 3.2
LJ-2722	155.5	5.41	22.8 ± 2.3	20.0 ± 2.0	15.4 ± 2.8	28.8 ± 5.2	1.4 ± 0.3
LJ-2730	214.8	4.50	8.0 ± 1.3	7.0 ± 1.2	1.3 ± 0.8	2.5 ± 1.6	0.4 ± 0.2
LJ-2732	210.3	4.13	2.9 ± 0.9	2.6 ± 0.8	18.7 ± 2.2	35.0 ± 4.2	13.6 ± 4.4
LJ-2733	248.0	5.07	3.6 ± 1.1	3.1 ± 0.9	0.2 ± 0.9	0.4 ± 1.7	0.1 ± 0.6
LJ-2736	93.4	2.59	10.8 ± 2.5	9.5 ± 2.2	3.4 ± 3.0	6.3 ± 5.6	0.7 ± 0.6
LJ-2737	197.5	3.58	8.6 ± 1.4	7.5 ± 1.3	24.4 ± 5.6	45.6 ± 10.4	6.0 ± 1.7

*(Nishiizumi *et al.*, 1992).

there is a strong collection bias against non-magnetic properties. It is also possible that the moraine spherules are highly selected by the aeolian process that concentrated them. We may have underestimated the flux of stony particles based on deep-sea spherule results (Maurette *et al.*, 1987).

So far as the stony particles are concerned, the cosmogenic radionuclide data are consistent with all samples being members of the same population. Unquestionably, they are all extraterrestrial, validating the collection and selection methods employed.

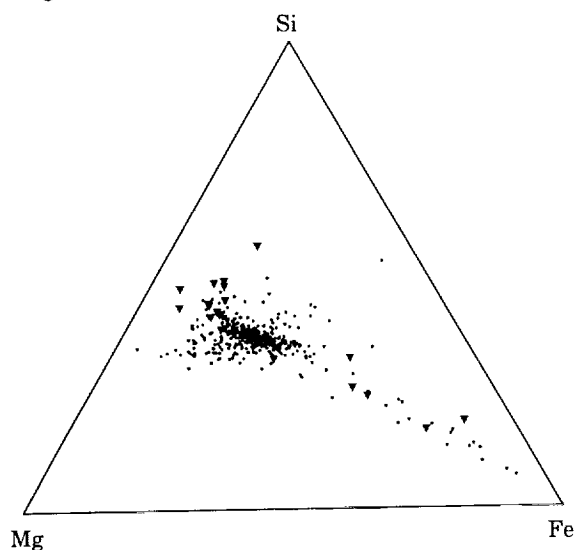


FIG. 2. Ternary diagram of Mg-Si-Fe (atom fractions). Small dots indicate 410 magnetically collected deep-sea spherules (Brownlee *et al.*, 1983). Filled triangles indicate Mg-Si-Fe compositions of Antarctic and deep-sea spherules from this work.

The production rates of ^{10}Be and ^{26}Al in cosmic spherules for various shielding conditions and sizes have been discussed (Nishiizumi *et al.*, 1991) using improved Reedy-Arnold model calculations (Reedy, 1987, 1990; Reedy and Arnold, 1972). Recently, Reedy and Masarik (1995) updated their model calculations. The results are summarized below. We used the average chemical composition of stony type deep-sea spherules for these calculations: 17% Mg, 1.4% Al, 16.5% Si, 1.4% Ca, 0.2% Mn, 22.0% Fe, 0.5% Ni, and 40.7% O. The average chemical compositions of 16 Lewis Cliff particles are similar to these values, with slightly higher concentrations of Al and Si and lower concentration of Fe compared to deep-sea spherules. Because of the variety of chemical compositions for individual particles and the possible effects of terrestrial weathering, we used the same average chemical composition for cosmogenic nuclide calculation of Lewis Cliff particles.

The major target element for ^{10}Be production is O. The O concentrations of Lewis Cliff particles are $42.4 \pm 2.4\%$, and the ^{10}Be production rate calculation for stony particles would not be sensibly affected if individual compositions were used. For ^{26}Al production, the major targets are Si and Al. Although the production rate of solar cosmic-ray-produced ^{26}Al is sensitive to the Mg and Al concentrations, the average chemical composition was adopted. The uncertainty of depth and size of individual particles has a much larger influence than composition differences for the solar cosmic-ray calculation.

The saturation activity of ^{10}Be in small stony type objects (less than a few mm in diameter) is estimated to be ~ 8 dpm/kg (Reedy, 1987). The saturation value of ^{10}Be on the surface of a large body (2π irradiation), such as an asteroid, is somewhat higher, 10–12 dpm/kg. In ordinary-sized chondrites (radius ≤ 40 cm), the

saturation value of ^{10}Be is 15–25 dpm/kg (Nishiizumi, 1987). The differences in saturation value are accounted for by the presence of secondary neutrons in larger bodies. Since solar cosmic-ray production of ^{10}Be is very low (Nishiizumi *et al.*, 1988), the concentration of ^{10}Be in an object is determined only by galactic cosmic-ray production, which is rather constant near the preatmospheric surface of any body. On the other hand, the ^{26}Al concentration has a steep depth dependence because solar cosmic-ray production is important. The solar cosmic-ray production rate of ^{26}Al also increases with decreasing size of small objects (less than a few cm in diameter). At 1 A.U., the production rates of ^{26}Al , due to solar cosmic-ray bombardment, range from 410 atom/kg min (0.1 g/cm² radius) to 118 atom/kg min (5.0 g/cm² radius) for the 4π case and from 260 atom/kg min (0.1 g/cm² depth) to 14 atom/kg min (5.0 g/cm² depth) for 2π case (Reedy, pers. comm.). Galactic cosmic-ray produced- ^{26}Al dominates below a few cm from the surface, at ~40–75 dpm/kg for typical-sized chondrites (Nishiizumi, 1987). The saturation value of ^{26}Al in a large body (2π irradiation) is ~30 dpm/kg below a few cm from the surface.

To summarize, the ^{10}Be content can, thus, be used to estimate exposure time in space and, also, the size of the object. The ^{26}Al content, on the other hand, is used to estimate shielding depth of irradiation since ^{26}Al is produced by solar cosmic-ray only near the surface.

The observed ^{10}Be activities of Lewis Cliff particles are ~20 dpm/kg or less. These Lewis Cliff spherules show clear evidence of exposure to galactic cosmic-ray bombardment on time scales from ~ 10^6 up to as much as 10^7 years. Many Lewis Cliff spherules contain high ^{26}Al , up to ~240 dpm/kg, which is produced by solar cosmic-ray bombardment of small objects in space or very near the surface (<1 g/cm²) of larger objects. Cosmogenic nuclide contents in Lewis Cliff particles are very similar to those in deep-sea spherules and, although the data set is small, also for Greenland particles. To date, the ^{10}Be and ^{26}Al concentrations in 42 individual particles (16 Lewis Cliff particles from Antarctica, 2 Greenland particles and 24 deep-sea spherules), which have some chemical analysis in addition to cosmogenic nuclide concentration, are known (Nishiizumi *et al.*, 1991, 1992; Raisbeck *et al.*, 1985b). These data can now be used to study their lifetimes in space and the conditions under which they were bombarded by galactic cosmic-ray and solar cosmic-ray particles. Figure 3 illustrates ^{26}Al vs. ^{10}Be in 41 stony particles. One stony deep-sea spherule (KK2-5) contains high ^{10}Be (50 ± 7 dpm/kg) (Raisbeck *et al.*, 1985a) and is not shown in the figure. Beryllium-10 concentrations in five deep-sea spherules are shown only as upper limits. The solid line and dashed lines indicate ^{26}Al and ^{10}Be in typical sized meteorites and their ranges.

In previous studies, the high ^{26}Al values were thought to reflect cosmic-ray irradiation of small objects (4π bombardment) or of the surface of asteroids that are meters or more in diameter (2π bombardment) (Nishiizumi *et al.*, 1991; Raisbeck *et al.*, 1985b). However, such a model cannot explain the high ^{10}Be (≥ 15 dpm/kg) found in 8 out of 42 particles, including those described in previous work (Nishiizumi *et al.*, 1991; Raisbeck *et al.*, 1985b). These levels of ^{10}Be , which are similar to ordinary chondritic levels, suggest that this population of particles may have received galactic cosmic-ray bombardment in objects of size often encountered in meteorites (a few cm to 40 cm). The combination of solar cosmic-ray produced- ^{26}Al and high ^{10}Be can be produced at the surface of such bodies. Two possible sources are (1) surface erosion products from meteoroids in their orbits, or (2) melt droplets from larger

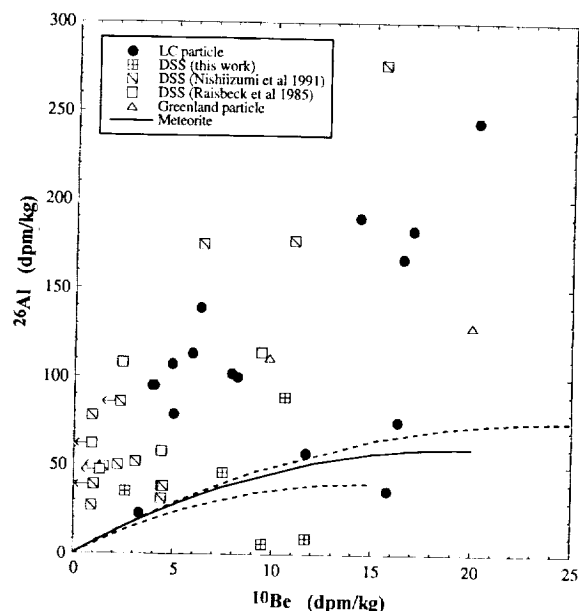


FIG. 3. The correlation between ^{10}Be activity (dpm/kg) and ^{26}Al activity (dpm/kg) for Antarctic, Greenland, and deep-sea spherules. The solid line and dashed lines indicate ^{10}Be and ^{26}Al concentrations in typical sized chondrites. Exposure age increases along the line to the right.

meteoroids during atmospheric entry. The latter is an old idea for the origin of deep-sea spherules. Even though a large fraction of the preatmospheric mass of meteoroids is lost to ablation during passage through the atmosphere (Bhandari *et al.*, 1980), for meteorites near the smaller end of the size range, a significant fraction of this ablated material would have been exposed to cosmic rays at <1 cm depth. The very high ^{10}Be in one particle, KK2-5, measured by Raisbeck *et al.* (1985a) cannot be explained by any of these models.

For this and an earlier group of Lewis Cliff and deep-sea spherules, in six cases (LC-6, LC-10, LC-13, LC-15, LJ-527, LJ-2737) the contents of ^{10}Be and ^{26}Al are consistent with their being spall droplets from a depth >3 cm in meteoroids. Thus far the ^{10}Be and ^{26}Al data would allow 6 out of the 42 stony objects measured to be explained with an ablation hypothesis. In all other cases, clear evidence is present for solar cosmic-ray bombardment (*i.e.*, $^{26}\text{Al}/^{10}\text{Be}$ greater than the ratio produced in meteorites by galactic cosmic-ray). Although some ^{26}Al might be produced by solar cosmic-rays at the ablation surface of meteorites, the distribution of ^{10}Be exposure ages in these particles is shifted toward shorter ages than those of ordinary chondrites.

An earlier paper (Nishiizumi *et al.*, 1991) discussed two acceptable models (4π and 2π) for the bombardment history of the particles bearing a clear solar cosmic-ray signature. In our view, the present data and other arguments favor the 4π model, but these data are not yet conclusive (see below). Measurements of other nuclides, such as ^{53}Mn and ^{59}Ni , can provide further useful discriminants.

Quartz-containing terrestrial pebbles were also collected from the same Lewis Cliff glacial moraine. The quartz separated from the pebbles contains *in-situ* produced ^{10}Be , $(2.74 \pm 0.09) \times 10^6$ atom/g, and ^{26}Al , $(11.8 \pm 1.1) \times 10^6$ atom/g, respectively (Nishiizumi *et al.*, 1992). The $^{26}\text{Al}/^{10}\text{Be}$ ratio, 4.34 ± 0.42 , is slightly lower than for a pure surface exposure and may correspond to a burial of the

moraine beneath ice or soil for ~0.5 Ma. If Lewis Cliff particles had similar terrestrial histories, ^{26}Al and ^{10}Be concentrations in these particles would be about 60% and 20–30% higher, respectively, when these particles fell to Earth than they are at present. However, there is insufficient basis now for meaningful corrections.

MODELS

There are a number of qualitative arguments which favor bombardment of these objects mainly or entirely as small bodies (radius < 1 cm or even < 1 mm; Raisbeck *et al.*, 1985b). One is simply the relative number or mass flux of such bodies in interplanetary space, relative to that of meteoroids or larger bodies (Love and Brownlee, 1991; McDonnell, 1978). Another is the overwhelming predominance of particles showing high solar cosmic-ray production. Still, the two major model calculations of lifetime of small grains (Dohnanyi, 1978; Grün *et al.*, 1985) so far made are in flat contradiction with our data since they suggest a mean lifetime of 2×10^4 years. A full exploration of the alternatives requires, in our view, a new model taking into account such constraints as the erosion rates of lunar rocks. However, this is beyond the scope of the present paper.

CONCLUSIONS

We confirm that nearly all spherules show unambiguous solar cosmic-ray effects. They have been bombarded in space for periods on order of 10^5 – 10^7 years, at depths of generally < 1 mm. The range of exposure ages of particles is in good agreement with previous studies (Olinger *et al.*, 1990; Raisbeck and Yiu, 1989). The concentrations of galactic cosmic-ray-produced nuclides in quartz pebbles from the same moraine suggests that the spherules too may have an appreciable terrestrial age.

We now see a few examples (6/42) consistent with bombardment only by galactic cosmic-rays, at greater depths, in meteorite-sized bodies.

The solar cosmic-ray affected spherules can be divided further into three groups: (a) those bombarded in very small bodies comparable to their present size (4π case); (b) those bombarded close to the surface of typical meteoroid-sized bodies (4π , ^{10}Be = 16–25 dpm/kg); and (c) those bombarded close to the surface of bodies of asteroid size (2π , ^{10}Be ~ 10 dpm/kg). Using data for only two radionuclides alone, it is not possible to distinguish cases (a) and (c).

Dohnanyi (1978) and Grün *et al.* (1985) have calculated the survival times of micrometeoroids (< 1 mm) in the inner Solar System to be $\sim 2 \times 10^4$ years. Either these calculations or our understanding of the radionuclide data are in error. We suggest that the models for collisional destruction be reexamined.

Acknowledgments—We wish to thank R. C. Reedy and J. Masarik for variable discussion and for the solar cosmic-ray and galactic cosmic-ray calculations. Technical support was furnished by J. Southon for AMS measurements. We thank R. Michel and M. Maurette for thoughtful reviews. This work was supported by NASA grant NAG 9-33 and NAGW 3514, by NSF grant OPP 9117558 (ANSMET) and under the auspices of the U.S. D.O.E. by LLNL under contract W-7405-Eng-48.

Editorial handling: L. Schultz

REFERENCES

- BHANDARI N., LAL D., RAJAN R. S., ARNOLD J. R., MARTI K. AND MOORE C. B. (1980) Atmospheric ablation in meteorites: A study based on cosmic ray tracks and neon isotopes. *Nuclear Tracks* **4**, 213–262.
- BROWNLEE D., PILACHOWSKI L. B. AND HODGE P. W. (1979) Meteorite mining on the ocean floor (abstract). *Lunar Planet. Sci.* **10**, 157–158.
- BROWNLEE D. E., BATES B. AND BEAUCHAMP R. H. (1983) Meteor ablation spherules as chondrule analogs. In *Chondrules and their Origins* (ed. E. A. King), pp. 10–25. Lunar and Planetary Inst., Houston, Texas.
- DAVIS J. C., PROCTOR I. D., SOUTHERN J. R., CAFFEY M. W., HEIKKINEN D. W., ROBERTS M. L., MOORE T. L., TURTELTAUB K. W., NELSON D. E., LOYD D. H. AND VOGEL J. S. (1990) LLNL/UC AMS facility and research program. *Nucl. Inst. Meth.* **B52**, 269–272.
- DOHNANYI J. S. (1978) Particle dynamics. In *Cosmic Dust* (ed. J. A. M. McDonnell), pp. 527–605. John Wiley and Sons, New York.
- GRÜN E., ZOOK H. A., FECHTIG H. AND GIESE R. H. (1985) Collisional balance of the meteoritic complex. *Icarus* **62**, 244–272.
- HARVEY R. P. AND MAURETTE M. (1990) The best cosmic dust source in the world? The origin and significance of the Walcott Neve, Antarctica micro-meteorites (abstract). *Lunar Planet. Sci.* **21**, 467–468.
- KOEBERL C. AND HAGEN E. H. (1989) Extraterrestrial spherules in glacial sediment from the Transantarctic Mountains, Antarctica: Structure, mineralogy, and chemical composition. *Geochim. Cosmochim. Acta* **53**, 937–944.
- LOVE S. G. AND BROWNLEE D. E. (1991) Heating and thermal transformation of micrometeoroids entering the earth's atmosphere. *Icarus* **89**, 26–43.
- MAURETTE M., HAMMER C., BROWNLEE D. E., REEH N. AND THOMSEN H. II. (1986) Placers of cosmic dust in the blue ice lakes of Greenland. *Science* **233**, 869–872.
- MAURETTE M., JEHANNO C., ROBIN E. AND HAMMER C. (1987) Characteristics and mass distribution of extraterrestrial dust from the Greenland ice cap. *Nature* **328**, 699–702.
- MCDONNELL J. A. M. (1978) Microparticle studies by space instrumentation. In *Cosmic Dust* (ed. J. A. M. McDonnell), pp. 337–426. John Wiley and Sons, New York.
- MILLARD H. T. AND FINKELMAN R. B. (1970) Chemical and mineralogical compositions of cosmic and terrestrial spherules from a marine sediment. *J. Geophys. Res.* **75**, 2125–2134.
- MURRAY J. AND RENARD A. F. (1883) On the measurement characters of volcanic ashes and cosmic dust, and their origin in deep-sea sediment deposits. *Proc. R. Soc. Edinburgh* **12**, 474–495.
- MURRELL M. T., DAVIS P. A. J., NISHIZUMI K. AND MILLARD H. T. J. (1980) Deep sea spherules from pacific clay: Mass distribution and influx rate. *Geochim. Cosmochim. Acta* **44**, 2067–2074.
- NISHIZUMI K. (1987) ^{55}Mn , ^{26}Al , ^{10}Be , and ^{36}Cl in meteorites: Data compilation. *Nucl. Track Radiation Meas.* **13**, 209–273.
- NISHIZUMI K., IMAMURA M., KOHL C. P., NAGAI H., KOBAYASHI K., YOSHIDA K., YAMASHITA H., REEDY R. C., HONDA M. AND ARNOLD J. R. (1988) ^{10}Be profiles in lunar surface rock 68815. *Proc. Lunar Planet. Sci. Conf.* **18th**, 79–85.
- NISHIZUMI K., ARNOLD J. R., FINK D., KLEIN J., MIDDLETON R., BROWNLEE D. E. AND MAURETTE M. (1991) Exposure history of individual cosmic particles. *Earth Planet. Sci. Lett.* **104**, 315–324.
- NISHIZUMI K., ARNOLD J. R., KLEIN J., MIDDLETON R., BROWNLEE D. E., HAGEN E. H. AND FAURE G. (1992) ^{10}Be and ^{26}Al in individual cosmic spherules from Antarctica (abstract). *Lunar Planet. Sci.* **23**, 997–998.
- OLINGER C. T., MAURETTE M., WALKER R. M. AND HOHENBERG C. M. (1990) Neon measurements of individual Greenland sediment particles: Proof of an extraterrestrial origin and comparison with EDX and morphological analyses. *Earth Planet. Sci. Lett.* **100**, 77–93.
- RAISBECK G. M. AND YIU F. (1987) ^{10}Be and ^{26}Al in micrometeorites from Greenland ice (abstract). *Meteoritics* **22**, 485–486.
- RAISBECK G. M. AND YIU F. (1989) Cosmic ray exposure ages of cosmic spherules (abstract). *Meteoritics* **24**, 318.
- RAISBECK G. M., YIU F. AND BROWNLEE D. (1985a) Unusually high concentration of ^{10}Be in a cosmic spherule: Possible evidence for irradiation outside the planetary solar system (abstract). *Meteoritics* **20**, 734–735.
- RAISBECK G. M., YIU F., KLEIN J., MIDDLETON R. AND BROWNLEE D. (1985b) ^{26}Al / ^{10}Be in deep sea spherules as evidence of cometary origin. In *Properties and Interactions of Interplanetary Dust* (eds. R. H. Giese and P. Lamy), pp. 169–174. D. Reidel, Dordrecht, The Netherlands.
- REEDY R. C. (1987) Nuclide production by primary cosmic-ray protons. *Proc. Lunar Planet. Sci. Conf.* **17th**, *J. Geophys. Res.* **92**, E697–E702.
- REEDY R. C. (1990) Cosmogenic-radionuclide production rates in mini-spherules (abstract). *Lunar Planet. Sci.* **21**, 1001–1002.
- REEDY R. C. AND ARNOLD J. R. (1972) Interaction of solar and galactic cosmic-ray particles with the moon. *J. Geophys. Res.* **77**, 537–555.
- REEDY R. C. AND MASARIK J. (1995) Production profiles of nuclides by galactic-cosmic-ray particles in small meteoroids (abstract). *Workshop on Meteorites from Cold and Hot Deserts LPI-TR-95-01*, (in press).