The information in this publication is summarized in the Executive Summary, JPL Publication 02-02.



فت:

 \sim

Ś

9

 \Box 5 ÷., \mathbf{O} Ś 5 9 V <u>س</u> 5 $\mathbf{\nabla}$ Y U $\mathbf{\nabla}$ $\overline{\mathbf{\nabla}}$ U Ú


> U U

 $\overline{\mathbf{v}}$

U

Information Technology Assessment Study Full Report

John Peterson, Study Leader Jet Propulsion Laboratory, Pasadena, California



National Aeronautics and Space Administration

Jet Propulsion Laboratory California Institute of Technology Pasadena, California

March 2002

The research described in this publication was carried out in part at the Jet Propulsion Laboratory, California Institute of Technology, under a contract with the National Aeronautics and Space Administration.

Reference herein to any specific commercial product, process, or service by trade name, trademark, manufacturer, or otherwise, does not constitute or imply its endorsement by the United States Government or the Jet Propulsion Laboratory, California Institute of Technology.

An Executive Summary, JPL Publication 02-02, of this IT Assessment Study is published under separate cover. Copies are available through Jet Propulsion Laboratory Engineering Document Services, 4800 Oak Grove Drive, Mail Station 111-29, Pasadena, CA 91109, tel. 818-354-6222.

	ssessment Study Exec			
ES.1.	Introduction		· · · · · · · · · · · · · · · ·	 1
ES.2	OSS User Group Pers	pective		4
	IT Provider Perspectiv			
ES.4	Concluson			 13

Sec. 1

Information Technology Assessment Study

Assessment of NASA Research and Development in Information Technology for the Office of Space Science (Phase 1)

Requested by

Harley Thronson Director for Technology, Space Science Enterprise

> Giulio Varsi Senior Technologist

Participants

NASA Ames Research Center

Dan Clancy Mike Freeman Tony Gross Mike Lowry Robert Morris Mike Shafto John Ziebarth Dave Korsmeyer Nicola Muscettola Guillaume Brat

National Science Foundation (NSF)

Gary Strong, Information Technology Research

Defense and Advanced Research Projects Agency (DARPA) Kathy MacDonald, Information Technology Office

IBM Tryg Ager, Almaden

NASA Goddard Space Flight Center

Susan Hoban Peter Hughes Nand Lal Chris Schwartz Tim Van Sant

Jet Propulsion Laboratory

Rich Capps Jim Cutts Eric De Jong Rich Doyle Martin Feather Jason Hyon Norm Lamarra Meemong Lee Roger Lee John Peterson Steve Prusha Ben Smith Russell Knight Jay Wyatt **Oracle** John Pilat, Server Technologies

University of Southern California (USC) Barry Boehm, Center for Software Engineering

Carnegie Mellon University (CMU) William Scherlis, Institute for Software Research

Acknowledgements

Completing a major study like ITAS required the combined talents of a lot of people. I wish to thank the many individuals who contributed to this study. My appreciation comes from looking back and realizing all the individuals who made this report possible. I am very lucky.

I gratefully acknowledge the participants from NASA Ames Research Center, NASA Goddard Space Flight Center, the Jet Propulsion Laboratory, the National Science Foundation, the Defense and Advanced Research Projects Agency, IBM, Oracle, the University of Southern California, and Carnegie Mellon University for their valuable contributions to this complex task. I am especially grateful to Dan Clancy and Jim Cutts for providing vital feedback by questioning our work at every level as the study unfolded.

For their helpful suggestions and guidance to the team over the course of the assessment, special thanks to Harley Thronson and Giulio Varsi. Additionally, I offer thanks to Brantley Hanks for his help in ensuring the accuracy and overall quality of this report. I also appreciate the editing support provided by Ed Sewall and Tom Hamilton and the on-site workshop support provided by Carol Williams.

My special gratitude and thanks belongs to Norm Lamarra – an excellent information technology researcher who is an even better friend. His combination of humor, intelligence, and curiosity is responsible for inspiring some of the more unusual insights in this report.

John C. Peterson, Study Leader Jet Propulsion Laboratory

Contents


Page 1

_

 \odot

•	Introduction	1
•	Study Overview	7
.	IT Needs/Interests for Future OSS Missions	
	NASA Information Technology Research and Development	
·	Non-NASA IT R&D Programs (Scope, Drivers, Role)	
).	Implementation/Infusion Issues	
	Recommendations	
۱p	opendices	
	1. Goals of the Study	
	2. Workshop Information	
	3. Mapping of Information Technologies to OSS Mission Challenges	
	4. DoD 5000 Model for Science/Technology Transition	
	5. Acronyms	

ITAS Executive Summary	JPL Publication	02-02
-------------------------------	-----------------	-------



1. Introduction

Contents

Page

1.	Intro	duction	.3
		Background	
		Objectives	
		Study Scope	
		Approach	
		Study Team Participants	
	1.6	Schedule	.5

 $\mathbf{\nabla}$

.

1. Introduction

1.1 Background

Information Technology (IT) has great potential for both enhancing exploration capability and simultaneously reducing overall mission cost, while assisting in conveying the results of the science analysis to the research community and, increasingly, to the general public. Accordingly, NASA's Office of Space Science (OSS) requested an assessment of the degree to which IT research and development (R&D) meets the needs of future OSS missions (2006 and beyond). This study was led by JPL, which formed a team of technologists representing three Centers (JPL, ARC, and GSFC) from both the IT provider and IT customer sides. Representatives from commercial, academic and government sectors were also invited to contribute information on their IT programs and provide outside perspectives.

NASA's recent reorganization of IT R&D assigned most of the agency's investment to the Office of Aerospace Technology (OAT). During FY2001, OAT spent about \$134M in low- and mid-TRL (Technology Readiness Level) R&D, with a further \$66M being spent by OSS and other codes on focused IT R&D. Further shifts in the budget occurred in FY2002 to increase OAT's share of the total IT R&D responsibility.

1.2 Objectives

The objectives of this Information Technology Assessment Study (ITAS) were to repond to the following areas of inquiry posed by the Associate Administrator for OSS (as described in Appendix 1):

- 1. Perform a critical assessment of NASA's planned information technology R&D and its relevance to future OSS missions
- 2. Identify products that industry and other government agencies can best supply or perform
- 3. Recommend a technology infusion strategy to make available the appropriate information technology to our missions.

These three objectives proved very challenging for the team to fulfill.

1.3 Study Scope

The ITAS team restricted its review to the OSS IT needs and the Agency investment designed to address these needs, although many of the technologies reviewed are also relevant to other Enterprises. Table 1-1 summarizes the total current Agency investment in low- and mid-TRL IT R&D and estimates the portion that has the goal of meeting OSS needs. For the OAT cross-Enterprise investment, we asked the funding programs to determine the portion of their investment that is intended to directly address OSS needs, using the requirements identified by the user community. These were used to compute the "Investment Relevant to OSS IT Needs" columns in the table.

		FY 01		FY 02
	Total Investment (\$M)	Investment Relevant to OSS IT Needs (Provider-Estimated) (\$M)	Total Investment (\$M)	Investment Relevant to OSS IT Needs (Provider-Estimated) (\$M)
OAT Investment	133.7	38.3	129.0	55.2
OSS Technology Development Investment	37.7	37.7	9.4	9.4
Other (Office of Earth Science and Office of Space Flight)	28.4	13.8	27.2	13.1
Total	199.8	89.8	165.6	77.7

* TRL - Technology Readiness Levels (Maturity)

A significant portion of the OAT investment that previously had been focused on the aeronautic needs of the Agency in FY2001 has been realigned in the new Computing, Information, and Communication Technology (CICT) program structure to address cross-Enterprise needs. This realignment was not accounted for in the assessment of OSS relevance because CICT planning was occurring in parallel with this assessment. Thus, in FY2002 a larger proportion of the OAT investment could be considered relevant to OSS; this proportion is expected to grow further as the CICT program is fully implemented over the next year. The row in the table that identifies the investment of other Enterprises is included since various funding lines, such as the Office of Earth Science High Performance Computing and Communications (HPCC) investment, have relevance to OSS even though the funds come from other Enterprises.

1.4 Approach

During the period June 2001 to October 2001, the study team achieved the following:

- Formed a small IT Assessment team consisting of representatives from JPL, other NASA Centers, other government agencies, and industry.
- Held four workshops (1-3 days each) to bring material together for face-to-face discussions.
- Produced high-level summaries of IT needs for OSS with input from users representing:
 - Solar System Exploration (SSE)
 - Mars Exploration Program (MEP)
 - Astronomical Search for Origins (ASO) / Astrobiology
 - Sun-Earth Connection (SEC)
 - Structure and Evolution of Universe (SEU).
- Produced high-level summaries of NASA's IT R&D and its relevance to the IT needs expressed by the OSS Themes in the five following categories chosen to represent those areas (within the broad field of IT) most relevant to OSS (see Section 4 for each area description):
 - Reliable software
 - Highly-robust autonomous systems
 - Computing, communication and distributed systems
 - Virtual mission lifecycle

- Science data processing, access, analysis and knowledge discovery.
- Reviewed selected industry, other government agency (OGA), and university IT R&D programs (comparable in scale to NASA's) to determine the extent of overlap in providing relevant IT capability, and suggested approaches to leveraging such relevant work to benefit OSS.
- Fostered constructive dialogs between IT providers and Theme IT users, focused on identifying issues that limit the effectiveness of transferring IT to flight operations, and highlighted examples of successful infusion.
- Organized the gathered reference material into a 300-page report.
- Produced a set of high-level findings and recommendations and a stand-alone Executive Summary.

Given the scope and charter of the assessment, it should be recognized that this study had several limitations. First, it did not attempt to perform a detailed program review of all NASA IT R&D, and could not uniquely identify all NASA IT R&D sources relevant to OSS needs. Similarly, it did not attempt a comprehensive assessment of all major OGA IT R&D programs. While it provided a summary of the OSS Theme IT needs and the relevant IT research products (primarily from OAT), the study team did not have the resources to produce an integrated IT roadmap or to perform a gap analysis between IT products and Theme IT needs. The study also did not propose new NASA programs or new organizational alignment to improve investment strategies in developing and infusing IT for OSS needs or attempt to pose solutions to problems or issues raised in the assessment. All of these limitations could be addressed in follow-on work by an appropriately-constituted and chartered team that, among other possible goals, could develop and implement a process for reproducibly managing IT infusion for the missions. It is hoped that the material of this study would provide a good starting point for such a team.

1.5 Participants

The participants of the IT Assessment Study are listed on page iii above.

1.6 Schedule

Four workshops were held to implement the study approach. The first was held in Ventura, California on June 11–13, 2001, with the following goals:

- To gather information from the five Theme representatives on their proposed mission sets and arrive at a first cut at their perceived IT challenges
- To survey the IT research programs at NASA (principally those funded by OAT) and arrive at a first cut at the products in each of the IT areas.

The workshop included breakout sessions to foster dialog between the Theme representatives and IT area representatives to elicit an appropriate next-level breakdown of challenges from the Theme side and research areas on the IT side. The assignment after the workshop was to produce a textual write-up of the Themes' mission IT challenges and of the IT providers' capabilities, technologies, and products. The second workshop was held at Goddard Space Flight Center (GSFC) July 31 and August 1, with the following goals:

- To hear from the external representatives (OGA, Industry, Academia) describing their IT research programs and the IT infusion processes at their institutions
- To review the write-ups produced by the Theme representatives and the IT areas
- To begin construction of two mappings: one between the proposed Mission set and the identified IT challenges (produced by the Theme representatives) and the other between the IT challenges and the IT products (produced by the IT area representatives)
- To discuss how findings of this report could or should be used
- To discuss how to capture funding information relevant to the IT programs represented.

The assignment after the workshop was to complete the textual write-ups and draft the mapping matrices. Additional assignments were made to the Center IT leads to produce short descriptions of the current IT infusion processes (including successes and failures) at their Centers, and to produce overviews of the IT research programs and funding levels. The external representatives were asked to provide write-ups of their research processes for inclusion in the report.

V

2

The third workshop was held at ARC on September 6, with the following goals:

- To iterate the matrix produced by each IT area mapping IT products to OSS Theme IT challenges
- To discuss findings by the study team on the IT infusion process
- To discuss the recommendations to be made within the report.

The fourth workshop was held at JPL on October 23, with the following goals:

- To focus the reporting methodology on the team's findings and recommendations
- To outline the format and content of an Executive Summary for immediate publication.

In addition to these workshops, the team met regularly via telecon to coordinate inputs, track status, and address issues. During the entire study period, a secure web site was maintained at JPL to collect information gathered during the workshops, meeting minutes, and to post section drafts for review and feedback by all participants.

2. Study Overview

Contents

2.	Stud	dy Overview	<u>Page</u> 9
	2.1	Critical Assessment of NASA IT Research and Development	
	2.2	Identification of IT Research Outside NASA	
	2.3	Observations on IT Infusion Strategy	
	2.4	Conclusion	

 \mathbf{r}

.

.

2. Study Overview

T

J

 \smile

J

J U U T J w \mathbf{r} \mathbf{r} ∇ $\mathbf{\nabla}$ 9 2 \mathbf{r} 5 Ś V V

 $\mathbf{\Theta}$

9 9

 $\overline{\mathbf{\nabla}}$

Ð

V

Ð

U

U

9 7

 The IT Assessment Study was conducted in order to formulate a first response to the three questions listed in Section 1.2.

Table 2-1 indicates the approximate scale of the NASA research IT investment that was considered by the study team.

				FY 2001			FY 2002	
Program*	Funding Enterprise	Enterprise Focus	Intended % OSS Relevance (Provider est)	IT Funding (\$K)	OSS- Relevant (\$K)	Intended % OSS Relevance (Provider est)	IT Funding (\$K)	OSS- Relevant (\$K)
Thinking Systems (space-based)	OAT	Cross	96	8,163	7,801		0	0
Intelligent Systems	ΟΑΤ	Cross	70	32,000	22,526		0	0
HPCC	R,Y,S,F	Cross	48	77,203	37,370	45	24,900	11,250
SAIT	OSS	OSS	100	2,500	2,500		0	0
AISRP	OSS	OSS	100	2,500	2,500		0	0
Mars Technology	OSS	OSS	100	5,420	5,420	100	6,000	6,000
IPN-ISD IT	OSS	OSS	90	4,533	4,083	89	4,119	3,669
NMP (ST6,ST7)	OSS	OSS	100	460	460	100	1,546	1,546
ISE/NGI	OAT	Cross	40	18,000	7,200		0	0
ECS						56	13,400	7,500
CICT						41	115,615	47,681
IT-Base			0	49,000	0			
		Total IT	45	199,799	89,860	47	165,580	77,646
		OAT		133,666	38,297		129,015	55,181
		OSS		37,735	37,735		9,392	9,392
		Other		38,378	13,828		27,173	13,073

* Acronyms are listed in Appendix 5.

2.1 Critical Assessment of NASA IT Research and Development

In response to the first objective of the study (a critical assessment of planned information technology R&D activities and relevance to future OSS missions), the study team decided that first a high-level overview was required both of OSS mission IT needs and of IT research. The former was requested from users in each Theme, addressing the proposed mission set for 2006 and beyond. The IT needs collected from the Theme users were summarized in a set of tables identifying high-level IT capabilities (e.g., onboard planning and execution) as enabling, highly enhancing, etc. for particular missions.

In parallel with the effort to gather Theme IT needs, the study team collected a high-level overview of IT research at the three participating Centers (ARC, JPL, GSFC). In order to address the issue of relevancy of the research, the study team first identified four broad areas of

9

IT to span the field adequately for addressing the Theme IT needs. A fifth area was identified by the GSFC members when they joined the study team, and all five areas are described in more detail in Section 4. The five areas include:

-

J

y

9

1

5

J

- 1. Reliable software
- 2. Highly-robust autonomous systems
- 3. Computing, communications and distributed systems (e.g., HPCC)
- 4. Virtual mission lifecycle (e.g., modeling and simulation)
- 5. Science data processing, access, analysis, and knowledge discovery.

Where possible, research products were gathered in tables (see Appendix 3) showing subcategories of each broad IT area.

For comparison purposes, Figure 2-1 shows an approximate breakdown of the investment dollars into each of these five areas, and shows that over half of the IT R&D budget is allocated to areas (e.g., aero) that are not directly relevant to OSS. However, the estimated total proportion of IT R&D relevant to OSS stayed almost the same (~45%) for the 2 years shown.

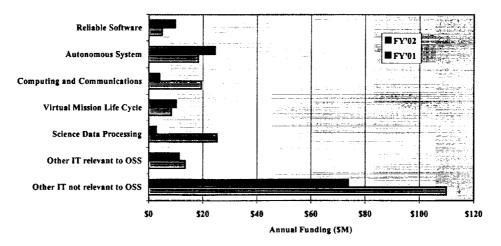


Figure 2-1. Breakdown of IT Funding (from Table 2-1)

2.1.1 Observations on Critical Assessment

Capture of Mission Theme IT Needs

An example of collected Theme IT needs is shown in Figure 2-2 for the Exploration of the Solar System missions, showing relevant IT in Autonomy and Control.

All Themes are clearly relying on various IT capabilities at various levels (enabling, highly enhancing, enhancing). In this context, "enhancing" means "results in increase in the value of a mission with or without changing its cost," and "enabling" means "results in ability to perform a mission that was previously not possible at any cost, with mission value remaining unchanged."

Theme users have different methods both of documenting these needs and of relating them to IT research tasks. There is wide variability on the level of detail available describing the IT needs, and very few quantitative metrics are available (e.g., need for specific computational power), particularly for missions further out in time. Of particular note is the Technology Database, which provides a mechanism to relate these needs (via a rating) to tasks in the NASA Technology Inventory.

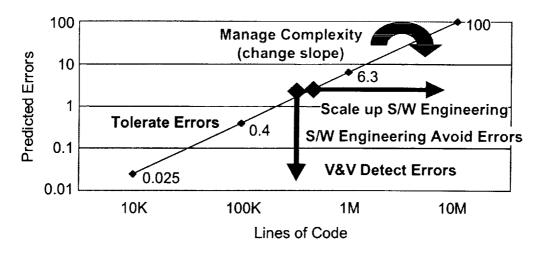
Mission Capability Needs	Europa Ore	Come Not last	Futopa Laptier		Nepture Orbites	Naturn ing Oberver	Explorer
S/W Systems for Low Cost Ops	H. Enhance		Enhancing		Enhancing	Enhancing	Enhancing
Safe Landing Systems		Enabling	Enabling	Enabling			Enabling
Intelligent Sensing				Enhancing			H. Enhance
Rendezvous & Docking		Enabling		Enabling			
Onboard Planning & Execution	Enhancing	Enabling				Enhancing	Enabling
Instrument Data Processing	Enhancing	Enabling	Enabling	Enabling	Enhancing	H. Enhance	Enabling
Monitoring & Diagnosis	Enhancing	Enhancing	Enhancing	H. Enhance	Enhancing	Enhancing	H. Enhance

Figure 2-2. Example Mapping of Theme IT Needs to Missions

Capture of IT Research Goals and Products

Many products (at various TRLs) are applicable at various levels to the mission needs, and many are listed in the Technology Inventory (accessible online). However, there is wide variability on the level of detail available describing the research community IT products, and it is difficult to understand the relationships among competing approaches or the dependencies among products. The NASA Technology Inventory is currently the only repository for individual task descriptions, and the relationships among such tasks appears only to reside in high-level IT program plans (e.g., CICT).

Nearly all OSS missions identified reliable software as having high relevance to their missions (the reliable software area is discussed in detail in Section 4.1). Figure 2-3 highlights the increasing difficulty of managing software errors as the expected size of code increases. In this graph, the effect of several approaches to reducing errors are shown: first, "validation and verification" seek to directly reduce errors by detecting them early enough to fix, while "tolerate errors" seeks to detect and recover from them during runtime; "scaled-up software engineering" seeks to handle larger projects while holding the number of errors down; finally, "managing complexity" seeks to reduce the slope of the line.



7

9

J

J

J

J

7

J

T

T

T

U



Critical Assessment of Relevance

Despite demonstrated willingness on both sides, there is wide variability in understanding of IT research areas by Theme users and of Theme needs by IT researchers. Thus, for many products, the degree of relevance is difficult to estimate. Moreover, there is no way to capture the degree to which desired products depend on other products (that may not have been identified in the Theme needs). For example, all missions desire reliable software, but insufficient understanding of competing approaches to achieving such reliability can lead to low estimates of relevancy for particular products. This is also true across IT areas (among which no dependencies had been established); to follow the reliable software example, missions requiring autonomy probably need autonomy software to be reliable, but may not have expressed this need in adequate detail. There are few mechanisms for closing these gaps in understanding and process, i.e., for documenting negotiated agreed needs and responsive IT research tasks. Even those using the above-mentioned Technology Database do not have a process for iterating these rankings to reach agreed closure with the providers.

The Theme users constructed a mapping between the IT categories and the OSS themes, shown in Figure 2-4, where yellow represents enhancing, green represents enabling, and blank represents an unidentified mapping.

J

U

9 9

U U

U U

9

5

0

9

C7

 $\mathbf{\bigcirc}$

 ∇

6

Technology	Missions through 2010				Missions beyond 2010						
	ASO	SEU	SEC	MEP	ESS	17	ŝo	SEU	SEC	MEP	ES
Reliable Software		•			1					1	
Overview	-	1									
Managing Complexity	2-22 22 22 22 22 22 22 22 22 22 22 22 22										
Scaling-up Software Engineering:											
Verification and Validation											
Error Recovery											
2 Highly-Robust Autonomous Systems				!	!					-	1
Robust Autonomy Technologies											
Health Management	1.1000021										
Planning and scheduling											
Autonomy architectures	7. 1. 1. 1 . 10	nes tanfora e	-								
Learning and A daptation		· · · · · · · · · · · · · · · · · · ·									
Intelligent Sensing and Reflexive Behavior	**************************************	faint for an also states of	niall'acchequ								
Robust Execution											
Computing, Communications, and Distributed Computing					1	38.5				!	1
On Board Computing											
Ground Computing		•		1	Ţ				1		
Space Communications		1									
Ground Communications				ł	1	题					
Virtual Mission Lifecycle				* ⁻	i						
Mission System Knowledge Engineering		!	: .								
Spacecraft System Performance Modeling and Simulation	·										
Mission System Operation Modeling and Simulation		_									
Rapid Prototyping & Test-bed Architecture											
Human-based Process Modeling and Operator Training		•									
Collaborative System Design and Operation Planning											
Science Data Processing		1	;	1	1		1		• · · ·		
Spacecraft & data: coordination & integration											
Large-scale active data repositories		-									
Large scale modeling and simulation			• • •								
Content-based search tools (E. M jolsness)											
Interactive visualization						F					
Distributed Collaboration						1000 1000					
Communication with diverse audiences		i .				-	-		Appent Auto		

Figure 2-4. Mapping of Theme Needs to Five IT Categories

An attempt was then made to map the Theme IT needs directly to the research products, but this effort to engage providers and consumers encountered several problems, such as:

- Combinatorial complexity of product breakdown, particularly on the IT side
- Insufficient resources and disagreement on the approach and importance from both sides
- Inadequate understanding of the others' jargon and/or technologies, particularly in recognizing applicability of low-TRL research to desired capabilities
- Variable levels of detail in IT requirements from different Themes, particularly for missions further in the future
- Inadequacy of tools to assist with analysis and tracking of needs and related research tasks.

In order to address the third of these problems, the IT researchers attempted to provide a mapping from each area to the mission need set for discussion with the Theme users. An example is shown in Table 2-2 for the Computing, Communications, and Distributed Systems IT area, where higher numbers indicate higher relevancy to Theme needs as estimated by the Theme users.

•		U U			
	ASO	SEU	MEP	ESS	SEC
Onboard hardware					
Rad-hard processors	4	4	5	5	4
FPGAs	3	5	4	3	4
Bio/Nano/Quantum	1	3	3	0	1
Onboard software					
Operating Systems	?	3	4	4	3
Frameworks	?	4	5	4	?
Formation Flying	?	5	2	0	5
Ground Computing					
Parallel and Dist. Systems	1	1	1	1	1
Supercomputing Tools	1	1	3	1	1
Processor-in-Memory	0	1	3	1	1
Space Communications	· · · · · ·				
Coding/compression	3	5	3	5	3
Space Networks	1	3	3	0	3
Ground Communications					
Networking	0	1	1	2	1
Quality of Service	0	1	1	2	1
Security	0	1	1	2	1
I		II			

Table 2-2. Example Mapping IT Products to Mission Theme Needs

3

T

9 9

99

t

T

T

J

Technology Development and Infusion Tracking

There is no adequate and agreed method of tracking the progress of funded tasks to achieve infusion, e.g., via metrics showing increasing TRL during development, and successful transition to mission or commercial use. It is therefore impossible to estimate metrics of quality, such as the return on investment or cost savings.

Shared Development Costs

There is no agreed template defining participation in co-funding of IT research from concept through development, infusion, and beyond. Past successes have commonly resulted from ad hoc (probably irreproducible) approaches (e.g., Pathfinder Rover).

2.1.2 Recommendations on Critical Assessment

Task Initiation

A consistent method of identifying mission needs and IT research tasks should be implemented. The Technology Inventory is a possible starting point for this, but would need significant enhancement (see next item). Whatever method is implemented, its use needs to be understood and agreed between mission technologists and IT researchers, and then enforced uniformly across both groups.

Task Tracking

A consistent method of tracking progress of IT research tasks and dependencies among them should be implemented. This method would include at least the following capabilities:

- Show measurable applicability to (evolving) mission Theme needs
- Measure progress (e.g., advancing TRL) of products over time
- Track dependencies among products
- Estimate total cost of investment and track sources of funding
- Estimate payoff (e.g., cost savings) for successful infusions.

Technology Infusion Process

A process should be defined which manages task initiation and tracking described above. Although this needs participation from both missions and IT researchers to bridge the gap between them, it also requires some independence from both (to maintain the critical assessment function). It should be responsible to upper management for reporting and review, and it should contain an ongoing critical-assessment process.

2.2 Identification of IT Research Outside NASA

In response to the second objective of the study (identification of products that industry and other government agencies can best supply or perform), the study team enlisted a few experienced developers of information technology from universities, industry, and other government agencies to help address this objective. In order to keep the team size manageable, only two representatives from each of the above sectors were invited to join the study team. The individuals were chosen for their technical expertise and for their organizations' investment in IT R&D dollars. The dollars invested in IT R&D by these organizations range from \$380M/year to \$5B/year. (The lower number is closer to the NASA investment level for IT R&D.) This collaborative approach had the potential to provide the study team with widening breadth of expertise, alternative points of view, and synergy among different organizations.

In the process of addressing the above objective, the team asked the industry and government members to contribute to the IT assessment in the following areas:

- Provide a brief overview of your organization's IT program (funding, products, etc.).
- Having heard NASA OSS Theme needs, where might your organization collaborate?
- Provide some description of the process used by your organization to infuse IT research into products and customers.
- Provide some observations or comments on this NASA IT assessment process.

Table 2-3 provides a broadly identified set of summarized findings based on the contributions from the non-NASA assessment team members.

Ţ

-

T

▼

	-Program Overview -IT R&D Funding -Products/Services	Potential IT Collaboration with NASA OSS	Process Used to Infuse IT To Customers/Products	Comments on NASA OSS IT Assessment Process
NSF	-Enable US to world leadership in computing -Funding \$470M in 2002 -Robotics & human augmentation -Advanced computational research -Software engineering & languages -Networking research	-Enabling research on software and hardware systems -Augmenting individuals & transforming society -Pursue scientific frontiers of IT	-Pursue tools for the conduct of science. E.g. NSFNET -Low priority at NSF	-Little said
DARPA	-Promote revolutionary IT innovation to support US national security -Funding \$383.5M in 2001 -Architecture & Design -Advanced processing and storage -Networks -Human-computer VF -Large-scale applications	-Complex systems; Onboard science -Data representations; Human VF -Planning & scheduling; Networks -Robotic/Autonomic systems -Knowledge engineering	-New DoD 5000 (See Appendix 4). Model for S & T Transition is a driver -Need the collaboration of researchers, acquisition PM's and military users to effect IT infusion -Emphasis on evolutionary versus revolutionary IT development	-A fairly organized approach to bring Mission and IT folks together
Oracle	-Information management; database & applications -Funding over \$1B in FY '01 -Improved system operation -Extend DBMS technology -New application design technology	-DB for NASA ground- based systems -Manage large scale IT development -New application design & partitioning models	-Designed to be rapid in a commercial, for-profit company -PM is aligned with development -Continued customer feedback -Integrated system testing from product inception	-Value in Mission and IT folks working together -Not enough emphasis on <i>reusability</i> of developmen platforms
IBM	-Infusion of new technologies into products & services -\$5B in RD&E funding on 2001 -Invention & innovation that align with IBM strategies and directions	-In Mission focused IT areas: -Partnering & integration -Vertical & horizontal integration -In basic IT research areas: -Must-do projects -Internal basic space science	-End-to-end lifecycle partnerships -Handoffs, spin-offs, and licensing - Push into infrastructure = shared computing	-IT is vertically integrated for each Mission -OSS may want to look at horizontal layering of commonality leading to shared IT infrastructure spanning many Missions
CMU & USC	-Basic and applied IT research -No exact funding given. Government funds most IT research -IT may yield intellectual property; licensing revenue potential -Innovations lead to developing start-up companies	-Reliability -Autonomy -Human-in-the-loop operations	-Copyrighting and patents generate revenue -Peer reviewed papers assure quality IT research -Generally a low priority concept in Academia	-Little said

Each non-NASA member addressed the four requested contribution areas and provided short write-ups (Section 5). The following sections summarize these findings in a more concise format.

2.2.1 National Science Foundation (NSF)

The NSF's Directorate for Computer and Information Science and Engineering has three goals:

• To enable the United States to uphold a position of world leadership in computing, communications, and information science and engineering

3 J 27 U \mathbf{r} $\overline{\mathbf{\nabla}}$ 57 T V 0 2 10.00 $\mathbf{\Theta}$ 57 57 \mathbf{r} \mathbf{r} 5 9 ÷ U \mathbf{r} U ŧ U 57 U $\overline{\mathbf{v}}$ $\mathbf{\nabla}$ U $\overline{\mathbf{O}}$ $oldsymbol{
u}$ U

5

- To promote understanding of the principles and uses of advanced computing, communications, and information systems in service to society
- To contribute to universal, transparent, and affordable participation in an information-based society.

Current funding for IT R&D is \$470M per year.

Potential areas for collaboration with NASA OSS are in enabling research on software and hardware systems, research on multimodal-multilingual interactions and algorithms, databases, tools, modeling, visualization, and applications in the sciences. Funding of these efforts would be by money transfers or separate funding of each agency's activity. At a minimum, a memorandum of understanding describing the scope and mechanism of the arrangement would be needed.

At the NSF, IT infusion to customers and products is a low priority. At the lowest order, the objective of IT at NSF is to pursue tools for the conduct of science. The best example of this was the NSFNET, related technologies, and the first public web browser that effectively transitioned the ARPANET into the INTERNET and the World Wide Web.

There was little said that would be interpreted as comments on this IT assessment. It does appear the NSF wants to collaborate on rover development to collect data on glaciations in Antarctica.

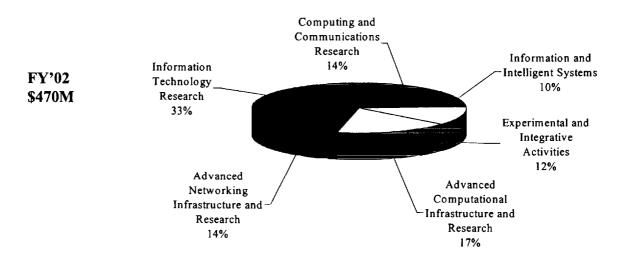


Figure 2-5. NSF Computing and Information Science and Engineering Breakdown

2.2.2 Defense and Advanced Research Projects Agency (DARPA)

The principal objective of IT research at DARPA is to promote revolutionary technical innovation in IT to support the United States national security. DARPA's annual IT R&D budget was \$383.5M in FY01.

CHAPTER 2. STUDY OVERVIEW

ب ح

U U

J

J

J

9

J

7

9

کت

-

T

9 9

. ***

The Information Technology Office at DARPA pursues the following topics:

- Architectures and design
- Advanced processing and storage
- Networks
- Human-computer interactions
- Large scale applications.

Potential collaboration topics with OSS are in complex software, onboard science, data representations, human interfaces, planning and scheduling, robotic/autonomic systems, networks, and knowledge engineering.

When considering DARPA's process used to infuse IT to customers and products, one must refer to the New DoD 5000 Model for Science and Technology Transition (see Appendix 4). The goal of this model is a significant reduction in technology cycle time and cost, while increasing the ability to incrementally introduce new technologies to military systems. This evolutionary acquisition process provides risk mitigation by allowing phased integration of technologies into the product. Open systems architecture or the application of common components across multiple systems is also addressed as an enabling practice to increase affordability and facilitate evolutionary development.

There is a need for collaboration among the researchers, the acquisition program manager, and the military user, with an emphasis on evolutionary (versus revolutionary) IT development.

DARPA concluded that this IT assessment process offered a fairly organized approach by bringing Mission and IT proponents together.

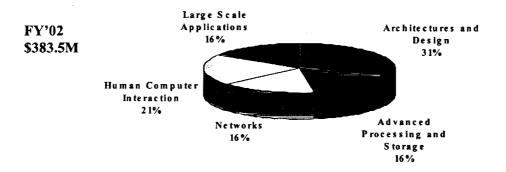


Figure 2-6. DARPA Information Technology Office Breakdown

2.2.3 Oracle

Oracle is in the information management business. Their FY2001 revenue of \$11B is split roughly equally across product licenses and service. About 75% of this comes from Server business and 25% from Application business.

They invest over \$1B on R&D, with focus on:

- Improved operation-performance, scalability, reliability, availability, usability
- Extending DBMS technology—Internet file system, content management, web caching/searching
- New application development techniques—Java, XML, mobile operation, mid-tier application servers
- Other advanced features—clustered systems, analytic processing, security, directory management.

Potential areas for collaboration with OSS include a database for NASA ground-based systems, management of large-scale system development, new application design and partitioning models, and participation in the High-Dependability Computing Consortium (HDCC).

Since Oracle is a commercial corporation, the process used to infuse IT to customers and products is designed to be rapid. The Oracle program manager is aligned with IT development. They search for continued customer feedback, and they use an integrated system of testing from product inception.

Oracle agreed this IT assessment process has real value in providing an opportunity for the Mission and IT folks to work together. They also stated that there is not enough emphasis on reusability of development platforms.

2.2.4 IBM

IBM has eight R&D laboratories worldwide supporting all other corporate divisions by infusion of new technologies into products and services streams, bringing about invention and innovation by working directly with customers who have requirements that align with IBM strategies and directions, and, very importantly, distinguishing IBM for the quality of its science.

IBM invests \$5B in R&D annually.

Potential areas of IT collaboration with OSS include:

- In mission focused areas—partners and integrators, vertical integrators, and horizontal integrators
- In basic IT research areas—must-do projects and internal basic space science.

IBMs ability to infuse IT to customers and products is legendary. The key elements are end-toend lifecycle partnerships, handoff, spin-offs, licensing, and push into infrastructure, e.g., research moved into a shared computing infrastructure lessens the risk and allows applications to be more responsive to specific customer needs.

Regarding this IT assessment process, IBM stated that OSS technology is vertically integrated for each mission. It also suggested that OSS may want to look for horizontal threads or layers of commonality leading to possible shared IT infrastructure spanning many missions.

2.2.5 Academia Perspective (CMU, USC)

The role of IT R&D in academia is one of basic and applied IT research. New concepts are being pursued with an emphasis on reliability in broad concepts. NSF and DoD are the primary funding sponsors of IT research in Academia. No exact IT funding amount was presented for this segment identified as academia.

IT research may yield intellectual property but more often the results are diffused into the technical community. Also, innovations lead researchers to develop start-up companies to capitalize on market opportunities.

Potential IT collaboration topics are reliability, autonomy, and human-in-the-loop operations.

IT infusion into customers and products takes the form of copyrighting and patents from which licensing revenue is gained for academia. In addition, basic IT research yields peer-reviewed papers. This assures quality IT research as a base for future IT development.

The representatives from academia offered few comments on this assessment of IT for OSS.

2.2.6 Intra-Government IT Collaboration

The team identified the following active NASA and NSF collaboration:

• A Mobile Sensor Web for Polar Ice Sheet Measurements, University of Kansas. (NASA contact: Waleed Abdalati)

The team also identified the following NASA and DARPA collaborations:

- Coordination with JPL as DARPA performs the power aware computing: DARPA is interested in NASA challenge problems
- DARPA's Synergistic Cyber Forces works with NASA Ames on human-robotic interaction
- DARPA funded and transitioned to NASA the work on interplanetary network archtitecture in FY01
- NASA Goddard and DARPA and four other DOD agencies have been co-funding ATDNet for several years
- DARPA loosely coordinates with NASA NREN via the LSN working group
- DARPA's MARS program funds NASA's Johnson Space Center to provide the Robonaut astronaut assistant with autonomous capabilities. Also, DARPA funds JPL to develop perception/classification/assessment of the traversability of paths in front of unmanned ground vehicles.

2.2.7 Findings on Products Available/Under Development from Outside Sources

• Many of the NASA IT needs coincide with research being done at DARPA (\$383.5M/Yr) and NSF (\$470M/Yr)

100

T

÷

- NSF: high-performance computing, reliable software, modeling and simulation, sensor webs, autonomy
- DARPA: sensor networks, high-speed wireless networks, low-power computing, active networks, bio-computing, flexible embedded computing, agent control.
- NASA IT R&D in support of science exploration appears to have a broader use within the government than within industry.
- The present NASA IT R&D intra-governmental process is, for the most part, based on the dependence of individuals and an ad hoc process. A notable exception is the Space Technology Alliance autonomy element.
- Technology transition requires collaboration of three diverse groups: researchers, acquisition program managers, and users.
- Since there appears to be no documented and reproducible infusion process within NASA, little benefit to NASA is likely to be gained from creating alliances with other sources to perform collaborative development. The infusion process of each source would need to be coupled into NASA's in ways that can be identified up-front by both sides, and this can't be done currently except ad hoc.

2.2.8 Recommendations on Use of Outside Sources

- NASA IT R&D leaders should actively participate in the National Coordination Office for Information Technology Research and Development and their Interagency Working Groups. Presently, it appears the NASA support is good, but we believe there is room for improvement.
- An intra-government alliance and partnership council for IT R&D programs should be pursued and may provide greater payoff for IT research dollars. The emergence of the Space Technology Alliance may be a good model to evaluate for IT R&D.
- The notion of partnerships must be viewed, considered, and applied with care. Intragovernment partnerships have usually worked well. With the emergence of the Space Technology Alliance, Air Force Space Command, National Reconnaissance Office and NASA partnership Council, the government has fostered numerous highly-productive collaborations that have minimized duplication and leveraged joint resources. Industry/government partnerships have had less success because the latter is driven by primarily national need considerations and the former is driven by economic market forces.

2.3 Observations on IT Infusion Strategy

The third objective of the study was a recommendation of a technology infusion strategy to make available the appropriate IT to our missions.

2.3.1 Background

Addressing the issue of technology infusion was clearly recognized by all of the participants as being of paramount importance to the future of the Agency's missions and programs. Many of the participants have had direct experience with the challenges of how to infuse information

U

technology into their various projects, and thus brought a point of view to this assessment task. This assessment was hampered by not having the opportunity to discuss this issue with experienced project leaders and managers, who would have provided valuable experience and realism.

While considerable discussions were held on this topic, including inputs from both Theme users and IT researchers and managers, team resources did not permit a systematic approach to investigating the many elements involved in such a process. The following then represents the beginnings of a much more comprehensive effort that will be required to determine the requirements, impediments, and necessary steps to effect a reproducible process of infusing information technology.

2.3.2 Approaches to Technology Infusion

Infusion into missions has been a severe and long-standing challenge for NASA technology programs. Several models for technology infusion have been identified (see Section 6.2) and are summarized below.

- Over the Wall, where there is no pre-defined infusion path. Prototypes are declared mature by the technologists. Demonstrations and marketing occur. Users pick up only when a compelling (typically fortuitous) fit exists with a mission need or a user champion appears.
- Onus on the Technologists, where they are expected to champion and fund further development/tailoring to accomplish the mission. This potentially compromises the generality achieved in the prototype and diffuses technology program activity. Only a few technologists are motivated for this type of activity.
- Onus on the Technology User, where mission users conduct their own technology development to meet their needs. Rarely do technology products have the generality or potential for multi-mission use. Rarely do technology products utilize state-of-the-art capabilities. This approach requires a large project development budget. Most technology infusion into flight projects has occurred this way.
- Shared Onus, where responsibility for achieving technology infusion is shared between the technology developer and the technology user. Continuing funds for technologists are contingent on having users signed up to accept and co-fund further development/tailoring of agreed-on technology product.
- Peer-Level Coordination, where technologists and mission community users coordinate closely throughout the technology maturity lifecycle. Mission-experienced users inform technologists which capabilities are needed, with the implication that if technologists deliver those capabilities, those products will indeed be infused/used. Technologists inform users what range of solutions at state of the art are possible, and extend the possibilities for which capabilities can be brought within state of the practice. Coordination starts from the earliest roadmapping activities and continues with iterative re-evaluation and re-targeting until development is complete and infusion is achieved.

To date, technology infusion has been most successful when the mission or project with the identified technology need possessed sufficient internal resources to develop, certify, and retire associated risks. That model is generally not available today because projects and programs

have limited resources. Under that model, long-term technology investment was severely limited; technology development instead was driven by immediate mission needs. Other models for technology infusion that have been explored in the current programmatic environment have generally suffered from disconnects between the mission pull side and the technology push side. Successes have been limited to those cases where a dedicated user champion has appeared on the mission side or a determined technologist carried a technology to full maturity and flight certification. These approaches can work but are highly uncertain.

The current programmatic environment will likely continue to necessitate that mission and technology resources be managed separately. However, close coordination of goals, planning and management between mission programs and technology programs, along with well-defined and jointly agreed-on technology evaluation, maturation, and certification processes to achieve infusion will be needed.

2.3.3 Impediments to Technology Infusion

Impediments to the successful infusion of new technologies into NASA mission systems fall into three main categories: (1) technology provider shortcomings, (2) technology user shortcomings, and (3) technology infusion management shortcomings. This categorization is useful because it helps to focus the strategies needed to eliminate the impediments on the three major players in the technology infusion process. A brief discussion is presented here, with more details in the main body of the report.

Technology Provider Shortcomings

Technology providers are technologists and R&D teams who identify, assess, evaluate, and prototype new and emerging technologies which may satisfy current or future needs of NASA technology users. Principal impediments to the technology infusion process include the following:

- A lack of understanding of mission needs, which results from large gaps of understanding by technology producers and inadequate customer focus by the technology providers.
- A lack of effective communication with technology users, which results from an inadequate ability by the technologists to communicate in terms meaningful to mission development teams and target end-users.
- Poor selection of infusion targets, resulting from inadequate or naïve consideration of realistic targets and infusion opportunities by technology providers.
- Inadequate understanding of the actual operating environment of the project, including unrealistic or incomplete understanding of requirements, new technology risks and benefits, and the inevitable constraints on schedule and resources
- Overconfidence in the degree of technology readiness, i.e. inadequate maturity or overconfidence of the state of readiness of the technology to be incorporated into an operational system, as well as inadequate testing or other means to ensure reliable software
- Inadequate risk evaluation, i.e., the inadequate capability by technology providers to effectively identify and retire risks associated with the infusion of their technologies

~

• There are no supporting infrastructure or tools that track the progress of funded IT R&D tasks in achieving infusion or monitoring risk reduction over time, as described in the findings and recommendations on the critical assessment (Sections 2.1.1 and 2.1.2). The existing Technology Database is insufficient because it does not track relevancy or risk reduction over time.

Technology User Shortcomings

Technology users are mission formulation teams, mission development teams, principal investigator teams, mission and science operation teams, and mission science users. The principal impediments to the technology infusion process include the following:

- Lack of understanding of technology capabilities by mission development teams and target end-users
- Lack of awareness of emerging technologies by early mission formulation teams, mission development teams, and prospective end users
- Inadequate understanding of a systems environment (i.e., a myopic viewpoint of the problem and solutions to address it) and a regressive adherence to existing operating environments, architectures, systems, and components.
- Inadequate risk evaluation (i.e., unsubstantiated perception of risk by mission development teams and target end-users) and inaccurate perception of risk associated with new technologies by mission development teams and target end-users.

Technology Infusion Management Shortcomings

Managers responsible for technology infusion are responsible for technology infusion planning and budgeting; for obtaining the personnel, facilities, and evaluation resources needed for technology infusion efforts; and for establishing the communication channels needed for successful technology infusion. Principal impediments to the technology infusion process from this point of view include:

- A lack of planning, at the earliest stages of a project, for the insertion of new technology
- A lack of openness to new solutions, resulting in inadequate appreciation and funding for innovative application of existing technologies-internally or externally developed-to meet existing technology challenges or to enhance current capabilities/systems
- Inadequate resources and flight opportunities for validating and maturing technologies in realistic environments
- Inadequate communication and interaction between technology researchers/R&D teams, infusion and maintenance teams, and end-users
- Inaccurate cost estimations for the technology development, infusion, and maintenance.

These three groups of impediments currently present a formidable challenge to the opportunities presented by the infusion of new information technologies into future NASA missions.

2.3.4 Recommendations for IT Infusion Strategy

ف

 \smile

~ 7

× 7

 \mathbf{r}

5

1

 \blacksquare

 ∇

7

 \mathbf{r}

 $\overline{\mathbf{v}}$

57

 $\mathbf{ }$

 \sim

V

S

-

100 X 1

80

1 🚍

1

7

V

 ∇

V

0

Ð

U

0000

Early in the assessment process it was clearly recognized by all participants that technology maturation and infusion is the responsibility of both OSS and OAT in terms of funding and in terms of management of the overall process. That this is frequently not the operating principal by which the two Enterprises managed their relevant programs was also recognized, yet it is the critical element in the success of the technology infusion process.

Based on the discussions at the workshops and other meetings that were held during this assessment, the following recommendations were developed:

- Senior management in both the Office of Space Science and the Office of Aerospace Technology should provide resources specifically for the purpose of developing and implementing agreed-upon processes for the infusion of information technology into OSS missions and programs. One of the ways to implement such a recommendation and provide clarity to the overall process is to create a formal agreement between OSS and OAT that spells out the roles and responsibilities between the organizations with respect to information technology and agree upon a regular process for defining requirements, assessing the relevance of ongoing work and infusing the research into missions.
- Information technologists should be involved early and continuously in the process of planning and developing new missions to ensure that both mission specialists and technology developers clearly understand the benefits and constraints involved, and can therefore provide the best path to infusion of new technology.
- Since testbeds and evaluation facilities are always critical to technology development and maturation, increased support of reusable software architecture and infrastructure is required to provide an environment for the demonstration, validation, and adoption of advances within the information technology arena.
- NASA should provide incentives to mission managers to adopt new technology into their missions where the benefits are clearly demonstrable. This can sometimes be done by having another program assume some of the risk inherent with the selection of new technologies.
- Provide for regular reviews of technology infusion activities to ensure sufficient progress and resolve problems as early as possible.
- Make technology infusion a rewarded career activity.
- It will be the responsibility of the IT maturity group to enter and validate data.
- The necessary tools and environment should be put in place to uniformly track progress of IT research tasks and dependencies between them. These tools should include the following capabilities:
 - Show measurable applicability to (evolving) Mission Theme needs
 - Measure progress (e.g., advancing TRL) of products over time
 - Track dependencies among products
 - Estimate total cost of investment and sources of funding
 - Estimate payoff (e.g., cost savings) for successful infusion.

3

-

T

-

J

U U

9

W

2.4 Conclusion

Figure 2-7 summarizes in a high-level form NASA's technology development and infusion approach compared with industry and other government agencies. The challenge for NASA is linking emerging IT R&D with emerging mission needs. If it were simply a matter of linking emerging IT R&D with existing OSS missions (or vice versa), the coupling would be relatively easy. When both are emerging, it is a delicate, coevolutionary process, one that requires a highlyiterative coupling between the technology providers and users. This is because as IT R&D emerge, they affect the OSS missions, and as the OSS missions emerge, they influence the IT R&D. Hence, this is the challenge for NASA and other high-tech organizations. As new technologies and new OSS missions or markets engage in the dance of complexity, leaders must deal with enormous discontinuities, increasing volatility, and ever-increasing evolution of capabilities. The stakes are high: the broad field of information technology is critical to many future NASA missions. In the end it will be the tension of change in the learning process that will close the gap between IT R&D and engineering operations and, in the process, will lead to a new way of planning and implementing future NASA missions.

	Type of Technology			
NSF Research Category	Basic research	Advanced development	Engineering operations	-
DoD Category	6.1, 6.2	6.3	6.4	
NASA TRL	1 to 3	4 to 6	7 to 8	
				Approach to Infusion/Technology Transfer
National Science Foundation				
				External transfer not a part of the NSF mission
				Internal transfer to NSF science and technology investigators
Defense Department				
DARPA				
Services				Follows the DoD 5000 Model (See Appendix 4)
 Industry				
IBM				Does Nobel Prize winning science
				End-to-end lifecycle partnerships for tech development & infusion
Oracle				Essentially no basic research
				Customer driven; products validated in internal Beta tests
NASA				· · · · · · · · · · · · · · · · · · ·
OAT				Conducts basic research and some applied research
OSS		GAP		Conducts limited advanced development & operates missic

Figure 2-7. NASA Infusion Approach Compared with Industry and OGAs

3. IT Needs/Interests for Future OSS Missions

 \smile

 $\mathbf{\nabla}$

 $\mathbf{\nabla}$ \mathbf{a} $\mathbf{\nabla}$ $\mathbf{\nabla}$ \sim \checkmark $\overline{\mathbf{v}}$ \bigtriangledown \smile $\mathbf{\nabla}$ $\mathbf{\nabla}$ Q \sim ∇ ∇ V U $\mathbf{\nabla}$ $\overline{\mathbf{\nabla}}$ $\mathbf{\nabla}$ $\mathbf{\nabla}$ V U U $\mathbf{\nabla}$ U $\mathbf{\nabla}$ Ş U U U

> 9 9 9

Contents

Page

3.	IT Needs/Interests for Future OSS Missions				
	3.1	Astronomical Search for Origins	29		
	3.2	The Structure and Evolution of the Universe	35		
	3.3	Mars Exploration Program	40		
	3.4	Exploration of the Solar System Non-Mars Missions	48		
	3.5	Sun-Earth Connection	57		

.

.

•

3. IT Needs/Interests for Future OSS Missions

The following sections (3.1-3.5) were provided by users for each of five OSS Theme areas as follows: ASO, SEU, MEP, ESS, SEC. Each user was asked to overview the Theme and Proposed Mission Set, and then specify "IT Challenges" for these missions (from the Theme perspective). These Challenges were to be mapped (see Section 5) to IT Research capabilities and products (see Section 4).

3.1 Astronomical Search for Origins (ASO)

3.1.1 Theme Background

The Astronomical Search for Origins Theme seeks to answer two broad questions:

- How did we get here?
- Are we alone?

The first question relates to the formation of the first stars and galaxies, the formation and evolution of the chemical elements in subsequent generations of stars, and the formation and evolution of planetary systems around those stars. The second question involves the development of new observational techniques to detect the presence of planets as small as Earth in orbit around other stars and to search for possible biologic activity on the surfaces of those planets.

ASO investigates how the chemical elements necessary for life have been built up and dispersed throughout the cosmos. We seek to explain how planets originated around our Sun and other stars—planets that might support life. We observe nearby stars for evidence of other planets; in the future advanced observatories in space may be able to directly image such relatively small objects across the vast interstellar void. Beginning with life found on Earth, we conjecture about what kinds of environments could bear and support life, and how common habitable planets might be. Is there now, or has there ever been life beyond our own Solar System?

3.1.2 Proposed Mission Set

The answer to the question "How did we get here?" involves tracing our cosmic roots. In this process we examine formation of galaxies; the formation of stars; formation of heavy elements; and the formation of planetary systems.

When asked, "Are we alone?", we search for life outside our own Solar System. We will search for other planetary systems; search for habitable planets; identify remotely detectable biosignatures; and search for 'smoking guns' indicating biological activities. These missions have ambitious scientific goals and as a result, push the limits of technology capability.

Ī

T

Missions Supporting "How Did We Get Here?"

The universe we see today is rich in structure. Clusters and super-clusters of galaxies are interspersed with vast, virtually empty voids, and the galaxies can appear totally isolated or in the process of merging with local companions. Yet observations to date of the very early universe show it to have been very smooth and almost featureless. How did the later structure, the basic extragalactic building blocks of the universe, come to be? What laws of physics worked to fill the gap between the primitive universe and the complexity we observe in the present?

Hubble Space Telescope (HST)

Discoveries by HST have invigorated astronomy in many areas. HST's new instruments are expected to continue the observatory's spectacular accomplishments. These upgrades include the installation of the Advanced Camera for Surveys, a new cooling system to reactivate the Near Infrared Camera and Multi Object Spectrometer, the Cosmic Origins Spectrograph and the Wide Field Camera-3.

Space Infrared Telescope Facility (SIRTF)

The next major space observatory will be the SIRTF, the final element in NASA's family of "Great Observatories." SIRTF consists of a cryogenic telescope and science instruments for infrared imaging and spectroscopy. Once in operation, SIRTF will contribute extensively to the understanding of star and planet formation, and will investigate the formation and early evolution of luminous galaxies. SIRTF will have unsurpassed sensitivity throughout the infrared wavelength regime.

Next Generation Space Telescope (NGST)

Expected advances in detectors, lightweight optics and cryogenics will allow a mission that can extend the spatial resolution achievable with HST to wavelengths in the near and mid infrared. This will allow direct observation and study of the earliest stars and galaxies. NGST will be the first large space telescope to have a deployed primary mirror. The mirror will be larger in diameter than the rocket that is used to launch it and it must unfold and align itself automatically in orbit.

Stratospheric Observatory for Infrared Astronomy (SOFIA)

While SIRTF will have unsurpassed sensitivity throughout the infrared wavelength regime, the SOFIA will complement the space mission with much better spatial and spectral resolution for the detailed study of bright objects. A key scientific goal of SOFIA will be the investigations of conditions within the interstellar medium that enable the formation of stars and planets. As an aircraft, rather than a space observatory, SOFIA has several unique characteristics. It can continually upgrade its instrumentation and serve as a critical training ground for new generations of instrument builders.

 $\overline{\mathbb{C}}$

Far Ultraviolet Spectroscopic Explorer (FUSE)

FUSE provides very high-resolution ultraviolet spectra of the interstellar medium, giving information on the chemical content of material between stars and galaxies. Far ultraviolet light in the Universe can help us understand more about conditions right after the Big Bang, the dispersion of chemical elements in galaxies, and the composition of interstellar gas clouds from which stars and planets form. A complement to other Origins missions, the focus of FUSE on the far ultraviolet permits astronomers to study the many important atoms, ions, and molecules that cannot be investigated otherwise.

Missions Supporting "Are We Alone?"

Keck Interferometer

The Keck Interferometer, a ground-based facility, will combine the light collected by the world's two largest optical telescopes, the twin 10-meter Keck telescopes on Mauna Kea in Hawaii, to undertake a variety of astrophysical investigations. By combining the light paths from each twin, astronomers will gain the capability of a single telescope the size of the distance between them. That's about the equivalent of an 85-meter mirror—almost the size of a football field. With the addition of four proposed 1.8-meter "outrigger" telescopes that are located nearby, Origins astronomers eventually hope to have the ability to simulate a telescope with mirrors anywhere between 25 and 140 meters.

Space Interferometry Mission (SIM)

SIM will serve important objectives in both technology and science. For technology, it will demonstrate precision metrology and aperture synthesis imaging, both vital for future optical space missions. Its science contributions stem from its anticipated tiny positional error circle for observed objects, only 4 micro-arcs; this is about 100 times better than the Hipparcos astrometry mission. This precision will make SIM a powerful tool for studying the distances, dynamics, and evolution of star clusters in our galaxy, helping us to understand how stars and our galaxy were formed and will evolve. It will extend our census of nearby planetary systems into the range of small, rocky planets for the first time. SIM will also improve the calibration of luminosities of standard stellar distance indicators to enable us to more accurately measure distances in the universe.

Terrestrial Planet Finder (TPF)

TPF will extend the search for signatures of life beyond our Solar System. TPF will be an interferometric telescope array that will separate the infrared light of a planet from that of the star that it orbits in order to measure the spectrum of the planet. It will be able to search about 200 nearby stars for planets and identify any that possess warm atmospheres containing significant amounts of water or oxygen. This would indicate the possible presence of biological activity of some kind. To do so, the design for TPF will build upon large aperture cryogenic optics and infrared detector technologies also needed for the NGST, the beam control and nulling capabilities of the ground-based Keck Interferometer and SIM, and the precision free-flying demonstration of the STARLIGHT mission.

STARLIGHT

The STARLIGHT mission will test new technologies by flying two spacecraft in formation and using laser beams to keep the spacecraft aligned in precise positions relative to each other. Our first space-based interferometer, STARLIGHT will test and demonstrate formation-flying technologies for the first time. Working at similar distances with a combined telescope and interferometer system, TPF will be able to provide the first direct detection of planets around other stars by taking family portraits of distant solar systems that may resemble our own. Planets will appear as single points of light.

J

e,

T

T

y

T

J

J

J

3.1.3 Summary of the ASO Technology Component

Technologies and Capabilities Expected from the Planned Missions and Technology Programs

- Precision formation flight
- Space-based optical interferometry
- Large lightweight deployable space optics
- Large format UV, VIS, IR, sub-mm detector arrays
- Deep optical nulling (starlight suppression)
- Full aperture wavefront sensing and control
- Integrated optical system modeling
- Lightweight precision space structures
- Large optical system integration and test
- Effective ground testbed design and utilization
- Flight technology demonstrations
- Large optical system architectures
- Sparse aperture image analysis.

Likely Characteristics of Far-Term Optical Systems

- 20-40-? meter apertures cryogenic temperatures
- Visual to infrared wavelengths diffraction limited
- Kilometric-scale formation flight collector arrays
- Large "as deployed" optical surface errors
- Time-dependent wavefront and alignment errors
- Full-time, active, multi-layer wavefront control
- Ultra-lightweight materials and structures
- Very large thermal management structures
- Deep space trajectories and operations.

3.1.4 Summary of ASO Information Technology Needs

All Missions Will Be Computationally Intense

- Flight System Challenges
 - All of the usual space flight requirements
 - Examples of additional unique control requirements
 - Active structural metrology and optical wavefront error sensing
 - Active hyper-precision control of optical surfaces, metering structures, and optical path lengths
 - Precision Formation Flight
- Design Simulation Challenges
 - Integrated System Modeling
 - End-to-end optical performance analysis in the presence of all disturbance and deformation sources
- I&T Performance Validation Challenges
 - Reliable simulation of zero-g performance based on 1-g tests
 - Reliable simulation of impossible system level testing

Role of Information Technology in the ASO Future

- ASO technology planners do not foresee NASA IT investments as an enabling requirement
 - Phenomenal rate of privately supported IT development is more than adequate
 - Expectation that unique ASO needs must be internally supported
 - Limited understanding of NASA IT investment goals
- Opportunity of substantial mission and theme enhancement through appropriate IT focus
 - Reduced flight software cost
 - Enhanced software reliability
 - Accelerated IT hardware qualification for flight
 - Support of specialized IT capabilities for simulation and testing of large precision structures and large space optical systems.

The ASO mission IT capability needs are shown in Table 3-1.

~

y Y

T

7

7

V

		Mission Ca	pability Needs	
Mission	Autonomy	High Performance Computing	Highly Reliable Software	Simulation and Modeling
Missions Support	ing "How did we	e get here?"		
Hubble Space Telescope			Enhancing	
Space Infrared Telescope Facility			Enhancing	Enhancing
Next Generation Space Telescope		Enhancing	Highly Enhancing	Enabling
Stratospheric Observatory for Infrared Astronomy		Enhancing	Enhancing	
Far Ultraviolet Spectroscopic Explorer				
Missions Support	ing "Are we alor	ne?"		
Keck Interferometer				
Space Interferometry Mission			Highly Enhancing	
Terrestrial Planet Finder	Enhancing	Enhancing	Highly Enhancing	
STARLIGHT			Enhancing	Enhancing

Table 3-1.	ASO Missions	versus IT	Capability	Needs
------------	---------------------	-----------	------------	-------

Note: Blank entries are equivalent to "Not Applicable" usually because the mission is operational or past a point in its development where significant new technology infusion is practical.

3.2 The Structure and Evolution of the Universe (SEU)

3.2.1 Theme Background

The SEU Theme envisions a series of space science missions that will take us to the limits of space and time. These missions, collectively known as Cosmic Journeys, seek to understand the nature of gravity -- the force generating the fantastic outpouring of energy around a black hole and which may have been intertwined with the other three fundamental forces at the moment of the Big Bang. The goal of our Cosmic Journeys is to solve the mystery of gravity.

The Structure and Evolution of the Universe seeks to answer the following broad questions:

- What powered the Big Bang?
- What is the Universe made of?
- What is the nature of space and time?

A direct image of gravity at its extreme will be of fundamental importance to Physics. Yet imaging a black hole requires a million times improvement over Chandra. Over the next 20 years, the SEU Theme missions will take us closer and closer to a black hole though the power of resolution. Each successive mission will further us in our step-by-step journey with 10- or 100-fold increases in resolution as we approach our goal of zooming in a million times closer. Each step will bring us new understandings of the nature of matter and energy.

The study of gravity at its extremes requires a systematic use of spectroscopy and imaging of the highest and lowest energies and direct measurements of gravity waves. The need to either have very large baselines in a single spacecraft or multiple spacecraft functioning as an extended instrument with a very large baseline drive many of the needs in the SEU theme.

3.2.2 Proposed Mission Set

GLAST

GLAST is a gamma-ray observatory mission that will observe jets of particles that shoot away in opposite regions from a supermassive black hole at near the speed of light. GLAST, up to 50 times more sensitive than previous gamma-ray observatories, will unlock the mechanism of how the enigmatic jets form.

The GLAST mission will comprise two instruments: the Large Area Telescope and the GLAST Burst Monitor. GLAST's specifications are the following: a huge FOV (> 20% of sky); energy response is broadband (4 decades in energy, including unexplored region > 10 GeV; unprecedented PSF(point spread function) for gamma rays (factor > 3 better than EGRET); no expendables means a long mission without degradation; large area (factor > 7 better than EGRET). All this results in factor > 30 improvement in sensitivity over EGRET.

CHAPTER 3. IT NEEDS/INTERESTS FOR FUTURE OSS MISSIONS

Constellation-X

The Constellation-X mission will probe the inner disk of matter swirling into a black hole, using spectroscopy to journey 1,000 times closer to a black hole than any other mission before it. With such resolution, Constellation-X will be able to measure two key properties: the mass and spin of black holes. This X-ray mission will also map the distortions of space-time predicted by Einstein. Constellation-X draws its superior resolution by pooling the resources of four X-ray satellites orbiting in unison into one massive X-ray telescope.

ACCESS

ACCESS is a cosmic ray detector that will be launched and attached to the International Space Station in about 2007 to help us understand the origin, variety, distribution and life span of elementary particles in our galaxy. The origin of the highest energy cosmic rays observed in nature is not understood. They are almost certainly extragalactic.

OWL

OWL will attempt to determine the origin and characteristics of the highest energy cosmic rays. A pair of instruments will observe the air fluorescence trail produced by a highly energetic cosmic ray. Precise triggering electronics will be required to capture the fluorescence trails.

ARISE

The ARISE mission will produce radio-wave images from the base of supermassive black hole jets with a resolution 100,000 times sharper than Hubble. Such unprecedented resolution can reveal how black holes are fed and how jets are created. ARISE will attain this resolution through interferometry. This technique is used today with land-based radio telescopes. Smaller radio telescopes spread out on land—perhaps one mile apart—can work together to generate a single, huge radio telescope with the collecting power of a 1-mile radio dish. ARISE will utilize one large radio telescope in space with many other radio telescopes on Earth, bringing what is now a land-based technology to new heights.

SPECS

The primary goal of SPECS is to provide a definitive observational basis for understanding the history of and the processes that drive the development of complex structures from the homogeneous early universe. To obtain a detailed view of the optically-obscured star-forming systems in the early universe; we need the ability to measure the luminosities, redshifts, metal abundances and morphologies of galaxies back to the epoch of their formation. SPECS achieves this goal with sensitive submillimeter interferometry and spectroscopy. There is also little practical experience with image reconstruction from far IR detectors and spectral-spatial interferometers like SPECS. Test and verification of analysis algorithms remain to be done. SPECS provides high sensitivity and HST-like angular resolution in the far infrared, a wide field of view, and spectral resolution about 10⁴. Since submillimeter radiation from the early universe is faint, cryogenic telescopes with background-limited direct detectors are required. The angular scales of the relevant structures are very small, so interferometric baselines ranging up to around 1 km are required.

36

MAXIM

We will travel closer and closer through resolution. The MAXIM mission, a million times more powerful than Chandra, will capture a direct image of a black hole. MAXIM will be another interferometry mission, with many smaller components positioned in a deep Earth orbit to focus X-ray photons onto a detector. X-ray interferometry, an emerging technology, has the potential to resolve the event horizon of a supermassive black hole in the nucleus of a nearby galaxy and at the center of our galaxy. This is equivalent to resolving a feature the size of a dinner plate on the surface of the Sun. With MAXIM, we will be able to see light and matter plunging across the event horizon. We will also see up close how gravity distorts light and how time comes to a virtual standstill at the event horizon.

LISA

There is another window to the Universe, different from light waves, through which we can see the deepest, most dust-enshrouded sources of strong gravity. LISA is a mission that will probe the Universe through the detection of gravitational waves. These waves come from the violent motions of massive objects, such as black holes. Gravitational waves can pierce through regions of space that light cannot shine through, for matter does not absorb these waves. As such, LISA can detect black hole activity buried within the dust and gas that other types of telescopes cannot see. With gravitational waves unimpeded by even the foggiest patches of the Universe, LISA will detect far more binary black holes than any satellite that will come before it. These are supermassive massive black holes in colliding galaxies or massive stellar black holes orbiting each other. As the orbits slowly break down, the black holes move closer and closer to each other, creating larger and larger gravitational waves as they spiral together. Finally, the black holes coalesce in a tremendous outpouring of energy. Like a ship floating on the ocean, LISA will detect the subtle waves that "rock" its gravitational antennae -- moving them less than 100 times the width of an atom over a distance of 5 million kilometers. LISA comprises three satellites orbiting the Sun in the form of a triangle connected by laser beams. The beams will measure the change in distance between satellites caused by a gravitational wave. LISA will specifically detect low-frequency gravitational waves and will thus complement ground-based gravitational wave detectors now being built, which detect higher-frequency waves. The lowerfrequency waves would be those waves produced by coalescing massive black holes, as opposed to merging neutron stars, white dwarfs, and smaller black holes. LISA and spacecraft for the measurement of gravity waves require the SEU Theme needs enabling technology IT advances in techniques for constellation flying where the separation between spacecraft must be known to picometers with baselines of millions of kilometers.

ACCESS on International Space Station

ACCESS, a galactic cosmic ray detector, will help us understand the origin, composition, distribution and life span of elementary particles in our galaxy. Cosmic rays are among the few samples of matter we have from outside our Solar System, for comets and large meteorites that bombard the Earth all originate from within our Solar System. Cosmic rays, therefore, carry great histories. ACCESS' goal of detecting galactic cosmic rays will help piece together where they came from and contribute to our understanding of the structure of the Universe.

We know from previous research on the origin of the elements that heavier elements are created as a star depletes its nuclear fuel of the lighter elements, hydrogen and helium. Lighter elements fuse into heavier ones. When a star explodes, these heavier elements fly into space, often creating even heavier elements, such as uranium. The elements are accelerated to nearly the speed of light by a mechanism not well understood. ACCESS will collect and analyze these elements that were produced, perhaps, by exploding stars millions of years ago.

Three instruments make up this mission: an element identifier, a relativistic identifier, and an energy identifier. No major technology developments are required. Technology is essentially off the shelf. Some development will be needed in scaling silicon solid-state detectors to a large area, and in wide-dynamic-range application specific integrated circuits.

Gen-X

Gen-X will image 1000 times deeper than Chandra, observing sources with Lx 1040 erg s⁻¹ at z = 5. It will also be able to obtain high resolution spectra from sources 100-1000 times fainter than those observable by Constellation-X. The scientific goals will be to probe the X-ray emission from the universe at z = 5-10. It would thus observe the formation of the first quasars, the creation of the first metals in starburst galaxies, and the formation of galaxy halos. The development of this mission will require a technology investment over the next decade.

3.2.3 SEU Mission and Technology IT Needs

The SEU mission IT capability needs are shown in Table 3-2 and the SEU technology IT capability needs are shown in Table 3-3.

	Mission Capability Needs							
Mission	Autonomy	High Performance Computing	Highly Reliable Software	Simulation and Modeling				
GLAST	Enhancing	Enhancing	Highly Enhancing	Enhancing				
Con-X	Enhancing	Enhancing	Highly Enhancing	Enhancing				
OWL	Enabling	Enabling	Highly Enhancing	Enabling				
ARISE	Enabling	Highly Enhancing	Highly Enhancing	Enabling				
SPECS	Enabling	Enabling	Highly Enhancing	Enabling				
MAXIM	Enabling	Highly Enhancing	Highly Enhancing	Enabling				
LISA	Enabling	Highly Enhancing	Highly Enhancing	Enabling				
Gen-X	Enabling	Enabling	Highly Enhancing	Enabling				
ACCESS	Enhancing	Enhancing	Highly Enhancing	Enhancing				

	Technology Product	State-of-the-Art Performance	Required Performance, Need Date, Enabling/Enhancing
Distributed Sn	acecraft Thrust Area		
Formation Control		ST-3, SIM ; EO1 ground test and simulation- 100m; ST-3 Simulation:1cm. ST-3 Simulation: 1 arc-min	(LISA) Maintain a positional accuracy of <10nm/sq. root (Hz)./2008-2014/ ENABLING
	Precision Formation Control.	EO1 ground test and simulation- 100m; ST-3 Simulation:1cm. ST-3 Simulation: 1 arc-min	(Gen-X) Maintain accuracy of a few mm. /2008-2014/ ENABLING.
	Very High Precision Formation Control	EO1 ground test and simulation- 100m; ST-3 Simulation:1cm. ST-3 Simulation: 1 arc-min	(MAXIM) Micron station keeping. /2015+/ ENABLING.
	Precision Formation Control.	EO1 ground test and simulation- 100m; ST-3 Simulation:1cm. ST-3 Simulation: 1 arc-min	(Gen-X) Station keeping, robotic mirror assembly at L2 from modular sections. /2015+/ ENABLING.
	Linear and Angular Precision in Formation Control with Tethers.	EO1 ground test and simulation- 100m; ST-3 Simulation:1cm. ST-3 Simulation: 1 arc-min	(SPECS) Formation Flying with Tethers, 1 Km baseline formation flying with minimum 5 year life and complete U,V plane coverage in 1 day. /2015+/ ENABLING.
High-Rate Dat	a Delivery	-	
RF Systems	1-8 Gbps Data Rates	ACTS 622 Mbps	(ARISE) High data rate (1-8 Gbps) /2008- 2014/ enhancing.
Optical Systems	1-8 Gbps Data Rates	s Optical Communications	(ARISE) High data rate (1-8 Gbps) /2008- 2014/ enhancing.
Thinking Space	e Systems		
System Health Maintenance	Pattern Recognition	GLAST mission to detect 3 interesting events identified out of 100,000 triggers/day	(OWL) Achieve on-board pattern recognition of evolving air-shower; rejection of backgrounds; determine arrival direction to <1 degree /2008-2014/ ENABLING.
	Pattern Recognition	GLAST mission to detect 3 interesting events identified out of 100,000 triggers/day	(OWL) Achieve on-board pattern recognitio of evolving air-shower; rejection of backgrounds; determine arrival direction to <1 degree /2008-2014/ ENABLING.
Ultra-Light Str	uctures and Space C)bservatories	
Deployable Structures	Robotic Assembly	Ground Test	(Gen-X) Robotic assembly of mirror at L2 from modular sections delivered separately/2015+/ ENABLING.
Erectable Structures	Robotic Assembly	Ground Test	(Gen-X) Robotic assembly of mirror at L2 from modular sections delivered separately/2015+/ ENABLING.
Structural Control	Quiet Structures: Vibration Isolation	Lab demo 30 dB broadband	(Gen-X) Segmented mirror with controllable segments for in-situ alignment and realignment to common focus. /2015+/ ENABLING.
In-Situ Manufacturing	Mirror Control	Ground Test	(Gen-X) Segmented mirror with controllable segments for in-situ alignment and realignment to common focus. /2015+/ ENABLING.

Table 3-3. SEU Technology IT Capability Needs

3.3 Mars Exploration Program (MEP)

3.3.1 Introduction

The Mars Exploration Program (MEP) is a science-driven, technology-enabled enterprise with the goal of characterizing and understanding Mars. Foremost among the questions addressed by the program is: "Did life ever arise on Mars?" MEP includes a series of ambitious missions with launches every 2 years leading to a sample return mission with a launch date in 2011, and continuing after that date with a focus on deep subsurface access. Information technology is already playing a key role in MEP and has potential for reducing costs and risks and enriching science return.

The purpose of the IT assessment being conducted by OSS is to "assess the state of relevant information technology being developed or planned in NASA, other government agencies, universities and industry and to determine to what degree NASA's IT R&D effort help realize the strategic goals of OSS." To facilitate this objective, the MEP has:

- Performed an assessment of how information technology is currently being used in developing the enabling technology for future Mars missions
- Invited applied information technologists working on the Mars Technology Program to specify those advances in IT that would have most impact on the MEP and hence OSS's strategic goals

Our expectation is that this information may be useful in determining if NASA's basic IT research activities are in alignment with NASA's strategic goals.

3.3.2 Planned Mission Set (as of Summer 2001)

MEP was formulated by the Office of Space Science in collaboration with international partners and includes launches at intervals of 2 years through 2011 and beyond, alternating between orbiters and lander missions. Orbiters will be launched on 4-year centers in 2001, 2005, 2009, and will be used as telecommunication relay stations after they carry out their primary science missions. Landers will be launched on 4-year centers in 2003, 2007, 2011. The mission set for the post-2005 period includes a sample return mission. In addition, "Scout missions" for which the entire mission as opposed to just the payload will be competitively selected, are planned for launch on 4-year centers starting in 2007. Scouts may be orbiters or landers or other types of in situ missions—airborne vehicles, balloons, or even networks of small landers.

Mars 2003 Lander

The 2003 Mars Exploration Rovers (MER) mission uses the airbag lander technology applied in Mars Pathfinder and will deliver two rovers to separate locations on the surface of Mars. Each rover will have a sophisticated instrument payload and takes advantages of advances in autonomy and mission operations technology to travelling about 50m across the surface of Mars each day.

CHAPTER 3. IT NEEDS/INTERESTS FOR FUTURE OSS MISSIONS

-

Mars Smart Lander 2009 (MSL'09)

This mission will introduce innovations in landing and surface mobility.^{1,2} The primary goal is to demonstrate the ability to make a safe landing at any locality on Mars. To achieve this goal, three complementary technologies are being developed.

- Precision landing This will reduce the uncertainty in the landing location from about 100 km to about 4 km making it possible to avoid hazardous craters, mountain ranges, and canyons
- Hazard avoidance An autonomous landing system will enable detection of small scale hazards such as boulders and small ravines and ridges during descent to the surface and maneuvers to avoid these hazards
- Robust landing In the event surface obstacles are encountered—perhaps because of failures of precision landing or hazard avoidance systems—the lander will still be robust enough to tolerate rocks up to 1 meter and slopes up to 20 degrees

A second feature of MSL'09 is mobility. It will deploy a rover 2 to 3 times longer than the MER'03 rover and capable of more than 10 times the range. A radioisotope power system (RPS) is being considered for the rover that would enable a lifetime of at least two years. Improved rover autonomy is being developed to enable safe navigation as well as autonomous science operations.

The time delay inherent to Earth-Mars communications makes it impractical to carry out long traverses with Earth supervision. Technology is also under development to reduce the number of uplinks and downlinks required in making scientific observations. New instrument concepts will be integrated with rover platforms. These technologies will be fully tested and validated with full-scale remote terrestrial field trials in simulated Mars terrain, including simulated science operations

Mars Sample Return (MSR) 2011

Probably the most ambitious planetary mission to date, this mission will bring samples of carefully selected rock and soil from the surface of Mars for analysis back on Earth in order to address the question of whether life ever arose on Mars. The mission as presently conceived has the following elements:

- An MSR lander will deliver a rover equipped with sampling equipment and a Mars Ascent Vehicle (MAV) to the surface of Mars
- A rover will place a Mars sample in the MAV and the MAV will propel the sample canister into Mars orbit
- An orbiter (a joint NASA/CNES mission) will rendezvous with the sample canister, capture it, and return it to Earth.

¹ "Second Generation Landed Missions," J. Graf, et al., IEEE Conference in Big Sky, Montana, Paper No. 0-7803-6599-2/01, March 12, 2001.

² "An Overview of Flight Computer Technologies for Future NASA Space Exploration Missions," by Leon Alkalai, Third IAA Symposium on Small Satellites for Earth Observation, April, 2001.

Ĵ

J

-

۲

T

T

T

۲

-

U

Autonomy plays a critical role in all phases of the MSR mission, in particular for safe landing, for rover-science operations, and for Mars orbit rendezvous.

3.3.3 MEP Information Technology Needs

MEP has been defined for the next decade and a Mars Technology Program (MTP) has been established to support MEP. Applied information technologies specific to the Mars Program needs are an integral part of the MTP. However, the MEP depends on the OAT information technology program for basic (low TRL) research in IT and relies on support of other NASA or DoD programs for support of mid- and high-TRL technologies that have broad applications in civilian and military use of space.

Space Flight Computers

- Many of the missions in the MEP require high performance computing. The *MSL'09* requires high performance- power efficient processing for safe landing (hazard avoidance) and for surface mobility (navigation and science data analysis). The *MSR'11* will need high speed processing for orbit rendezvous in addition to the above mentioned functions. Because of susceptibility to severe environmental conditions vacuum, thermal cycling and most serious of ionizing radiation- special purpose space computers have been developed. As a consequence the capabilities of space flight qualified computers lagged many years behind what was commercially available but have recently begun to catch up:
- Common flight computer used for the Cassini Saturn mission developed in the late 1980s and launched in 1997 has only a 1 MIPS capability.
- RAD 6000 mission flight computer used for the Pathfinder mission developed in the early 1990s and launched in 1996 has a 5-22 MIPS. It is the top of the line flight qualified computer available today.
- X-2000 system flight computer planned for launch in 2008 on the Europa Orbiter mission is based on the IBM PowerPC R 750 and is expected to execute at 200 MIPS.

Despite the 200X performance gain since Cassini, the X-2000 computer is still a factor of 10 behind the most state-of-the-art commercial off the shelf today and this gap will widen further by the time of launch.

Recommendations: There are currently no NASA programs that are addressing flight computer development beyond the X-2000 computer under development for Europa Orbiter. Consequently, future NASA information technology programs should focus on

- Shortening the time between a the commercial introduction of new computer technology development and its use in space
- Minimizing the cost of implementing flight qualified computers through innovations on software fault tolerance, design, and packaging.

Flight and Ground Software

For missions as complex as those in the Mars Exploration Program, technology developments are needed that can reduce the costs and risks associated with both ground and flight software.

Assuming that convergence between flight and ground processors can be achieved, the following objectives for cutting the costs and risks of flight and ground software apply:

- Fault protection Make fault protection an integral part of the design and not an afterthought
- Goal oriented behavior Software architectures that support goal-oriented behaviour will be needed to accomplish objectives in autonomous surface exploration with the goal of approaching the capabilities of a human geologist. It is more effective to make high-level specifications of needs rather than at lower level
- Migration from ground to flight The ability to refine functions in ground systems and then to migrate them to the space processor enables these functions to be implemented without human-in-the-loop control.
- Resource usage Incorporate resource management as an integral part of the design not an afterthought. This can allow systems to be operated much closer to their margins.
- Compatibility Allow incorporation of legacy code in autonomy.

The Mission Data System (MDS) under development at JPL is focusing on the development of these capabilities with the goal for first use in a 2007 Mars Smart Lander mission. The current plan is that the MDS will be used for the entry-descent-landing (EDL) functions and it may also provide the software framework for implementing rover autonomy in the same mission.

Migration of software from ground to flight, and incorporation of sophisticated goal-oriented behavior is greatly facilitated by closing the gap between commercial and flight computers. To that extent, the goals in flight hardware and software are closely coupled and developments in hardware will enable innovative software solutions.

Recommendations. Develop software frameworks capable of migration from ground to flight, and support goal-oriented behavior that incorporate integral resource allocations and fault protection.

Ground and Onboard Autonomy

Ú

 $\mathbf{\nabla}$

 $\mathbf{\nabla}$

V 2

 $\overline{}$

 \sim

 ∇

U U

 $\mathbf{\nabla}$

<u>-</u>

 $\mathbf{\nabla}$

0

V

U

 $\mathbf{\nabla}$

 ∇

5

5

U

U

9 9

9 9 9 Limitations on bandwidth for communicating between the Earth and Mars and the time delay – many tens of minutes – for signals to travel between the Earth and Mars poses major challenges for the operation of robotic vehicles. The bandwidth can be increased through the introduction of new technology. The latency is fundamental and requires innovations in both ground and onboard autonomy to improve the ability of vehicles to navigate and to explore Mars³.

Among the onboard autonomous capabilities are:

- Accurate position estimation in natural terrains; i.e., Where am I? This requires improved dead-reckoning through inertial and odometry methods as well as referencing to natural features.
- Reliable internal state estimation; i.e., How am I? This requires improved health monitoring and fault detection.

³ "In Situ Exploration Technology IT Needs and Capabilities," by R. Volpe, NASA OSS Information Technology Assessment, Ventura, California, June 11-13, 2001.

- Accurate environmental characterization. This includes not only knowing where the hazards are but also where and what things of interest should be explored.
- Improved control within this environment. This includes obstacle detection and avoidance and servoing on natural features to carry out close inspection and sampling.
- Planning and scheduling for onboard science and data representation.

Among the advances in ground software that can assist the ground operation team in making more informed and rapid decisions are:

- Smart design to eliminate need for smart control
- Collaborative software development environments
- Better validation through simulation and experimentation
- Collaborative operations environments
- Autonomous operations on the ground
- Mission use of techniques before migration on-board in subsequent missions.

The MTP has been supporting the development of a number of software tools that are used in operating a rover on Mars. Some examples of the applied information technologies that are being used in implementing autonomous mobile missions are:

- Rover modeling and simulation and site properties synthesis. This tool will be the key to providing the models needed to implement goal-oriented behavior in a rover.
- Web interface for telescience that allows a distributed investigator team to operate a rover in an environment characterized by large control latency
- VIZ developed at ARC which represents the current state of the art in scene visualization for supporting a scientific exploration mission.
- Coupled Layer Architecture for Robotics Autonomy (CLARAty) is being used in the Mars Technology Program as a framework for robotics. Integrating this capability with that of MDS is the critical next step.

Recommendations. In order to make the best use of future developments in IT, it is vital for these developments to be designed in a way that promotes early insertion into flight missions. In CLARAty, for example, the interfaces and standards have been established and this has proved to be an effective way of incorporating new software.

Modeling and Simulation

Given the impossibility of fully verifying total system performance in a relevant environment, high-fidelity modeling and simulation plays a vital role in characterizing and validating the performance of the complex technologies and systems needed for MEP. Improving the fidelity of simulation requires more powerful computers and advances in algorithms. However, as with flight and ground software, software reuse is a major theme and involves ensuring that the tools

can be used for multiple missions and throughout the lifecycle of missions⁴. This must be accomplished without compromising the usability of these systems. A variety of simulation tools are in use within the MEP – these include specialized simulators for mission phases involving aerodynamic entry and targeting (POST and AEP), as well as more general-purpose spacecraft simulators such as Darts/Dshell. The latter represents an effort in the MTP to unify a number of disparate simulator elements into a comprehensive multi-mission simulation tool capable of supporting specific mission lifecycle needs as well as reuse for successive MEP missions.

- Multiple Mission Domain Modeling. The key issue is the ability to flexibly support multiple missions with extensive software reuse but without burdensome overhead. For example, the DARTS/DSHELL system developed at JPL incorporates several capabilities that can be tailored to each mission application including:
 - Spacecraft dynamics models These incorporate flexibility and multibody elements;
 - Environment models include both real and fractal generated terrains, atmospheres, and gravity
 - Planetary models include ephemeris data and Spice kernels depicting the relationship of the space vehicles to the planet
 - Spacecraft device models include both active (e.g., Lidar) and passive (e.g., IMU) Sensors, and Actuators such as (e.g. thrusters, wheel motors)⁵.
 - Simulation state and parameters.
- Lifecycle Capability. The issue is the ability to support a single mission through different stages of its lifecycle; POST for example, supports algorithm-in-the-loop validation of EDL guidance and control. Again DARTS/SHELL can support:
 - Analysis environment Matlab/Simulink
 - Standalone

V

5

 \mathbf{r}

9

 $\mathbf{\nabla}$

 ∇I

57

9

10

V

U

S

5

61

¥ 7

9

57

U U

 \mathbf{r}

÷-/

- Mission simulation workstation
- Real-time testbed VxSim/VxWorks
- Subsystem and System testbeds
- Hardware-in-the-loop/ATLO testbeds bus I/F
- Faults
- Operations testbeds.
- Usability. Finally, a key feature of the modeling and simulation system is the ease of use and the ability to effectively adapt and apply the system to multiple missions and different phases of the mission lifecycle. Key features important here are
 - Logging, checkpointing, and data probe; i.e., peek/poke
 - Real-time graphing, data monitoring
 - Visualization, including 3-d visualization of spacecraft actions
 - Verification utilities to allow comparison of data sets
 - Fault injection interfaces

⁴ "Mars Exploration Program IT Needs and Capabilities in Spacecraft Simulation," J. Balaram, NASA OSS Information Technology Assessment, Ventura, California, June 11-13, 2001.

⁵ "Mission Environment Modeling and Simulation," Meemong Lee, NASA OSS Information Technology Assessment, Ventura, California, June 11-13, 2001.

- Automated parametric exploration of simulation variable-space for Monte-Carlo and sensitivity analysis.
- Applications Examples. The DARTS/DSHELL tool is being used in MEP for entry-descentlanding; surface navigation and mobility; and rendezvous and sample capture.
 - Entry-descent-landing capabilities include:
 - High-fidelity real-time, tether flight-train dynamics
 - Aerodynamic subroutine libraries from the POST mission/aero simulator
 - Monte-Carlo variance reduction for complex multi-body dynamical systems
 - Landing impact simulation
 - Terrain/instrument response (scanning Lidar, phased array radar, imager)
 - Surface navigation and mobility capabilities include:
 - Wheel-terrain configuration kinematics
 - Nonlinear articulated rover kinematics/dynamics
 - Vehicle stability, traction estimates
 - Resource generation and usage.
- Verification and validation of simulations. Ability to incorporate risk in the simulation. and increasing the level of application of the simulations. Verification involves:

- Comparison of simulations against Viking/Pathfinder data sets
- Cross-comparison of simulations tools against each other; e.g., real-time Darts/Dshell against POST mission simulator
- Comparison against and reproduction of experimental program data sets from Rover Mars Yard and EDL rocket-sled tests.

Recommendations. In order to promote the maximum reusability of code, modeling, and simulation systems must be designed to support multiple missions and to support any given mission throughout its lifecycle. This functionality counts for little unless it can be implemented in a usable fashion. Validation of these tools with a series of tests in the laboratory or in Earth- or space-based tests is crucial to build confidence in their applications in the Mars environment.

3.3.4 Summary of MEP Information Technology Component

Information technology is ubiquitous in the implementation of systems for Solar System exploration, computer hardware and software on the ground and in space is needed to operate the exploration vehicles. Modeling and simulation systems are needed in all phases of the project lifecycle to design, build, test, and validate these complex systems for operation in alien environments.

Information technology is also ubiquitous and the scale of commercial investments in IT dwarf those of NASA. The pace of change in this technology is phenomenal. Accordingly the NASA investment must often leverage commercial efforts and must be carefully directed to avoid being rendered obsolete by rapid developments.

The insertion of applied information technology into Solar System exploration is also rapid⁶. This is particularly the case in the Mars Exploration Program. Accordingly, it is vital that NASA's basic research efforts in information technology be closely coupled to the applied side and that efforts are taken to ensure rapid infusion of technology. The approaches for achieving effective infusion need to be better understood.

The MEP mission IT capability needs are shown in Table 3-4.

			Mis	sion		
	2003	2005	2007 Rend	2009	2011	Post 2011
Technology	MER	MRO	Valid	MSL	MSR	
Space Flight Avionics	NA	NA	H. Enh	H.Enh	Enab	Enab
Shorten time for flight qualification	NA	NA	H. Enh	H.Enh	Enab	Enab
Enable use of COTS in space	NA	NA	H. Enh	H.Enh	Enab	Enab
Minimize cost of flight qualification	NA	NA	H. Enh	H.Enh	Enab	Enab
Flight and Ground Software	NA	NA	H. Enh	H.Enh	Enab	Enab
Ground-Flight migration	NA	NA	H. Enh	H.Enh	Enab	Enab
Support goal oriented behavior	NA	NA	H. Enh	H.Enh	Enab	Enab
Incorporation of legacy code	NA	NA	H. Enh	H.Enh	Enab	Enab
Ground and Onboard Autonomy	NA	NA	H. Enh	H.Enh	Enab	Enab
Collaborative S/W development	NA	NA	H. Enh	H.Enh	Enab	Enab
Collaborative ops environments	NA	NA	H. Enh	H.Enh	Enab	Enab
Effective insertion into flight	NA	NA	H. Enh	H.Enh	Enab	Enab
Modeling and Simulation	NA		H. Enh	H.Enh	Enab	Enab
Multiple Mission Domain Modeling	NA	Enh	H. Enh	H.Enh	Enab	Enab
Lifecycle Capability	NA	Enh	H. Enh	H.Enh	Enab	Enab
Usability	NA	Enh	H. Enh	H.Enh	Enab	Enab
Validation	NA	Enh	H. Enh	H.Enh	Enab	Enab

Table 3-4.	MEP Mis	sion IT (Capability	Needs
------------	----------------	-----------	------------	-------

Most of these technologies are enabling because we cannot afford to do the mission without IT breakthroughs.

⁶ "Communications and Networks," Norm Lamarra, Anthony Barrett, Thomas McVittie, Larry Bergman, NASA OSS Information Technology Assessment, Ventura, California, June 11-13, 2001.

3.4 Exploration of the Solar System (ESS) Non-Mars Missions

3.4.1 Theme Background

The Solar System Exploration Program seeks answers to fundamental questions about the Solar System and life. How do planets form? Why are planets different from one another? Where did the makings of life come from? Did life arise elsewhere in the Solar System? What is the future habitability of Earth and other planets? To answer these questions, the Solar System Exploration Program seeks to understand the origins and evolution of the planets and other bodies of our solar system, including Earth; environments habitable by any form of life; life itself; and how Solar System processes affect the future of Earth and humanity.

3.4.2 Proposed Mission Set

The exploration of the solar system is driven by the desire to understand the planets and the environment in which they exist. The current set of strategic missions consists of the eight highest priority science investigations in the field of planetary exploration. These missions have ambitious scientific goals and as a result, push the limits of technology capability. The following paragraphs describe the current concept for each mission.

J

Comet Nucleus Sample Return (CNSR)

CNSR will encounter and land on a comet, collect and store a sample of the comet nucleus material, and return it to Earth for study. The mission has several key technical challenges requiring autonomous operations: a long cruise period which requires adaptive sequencing and fault monitoring and recovery; complex operations near the comet and on the surface requiring autonomous decision-making and hazard avoidance; and science operations in a relatively unknown environment. Each of these elements requires the spacecraft to operate essentially independent of the ground controllers for some period of the operation and local decision making enables the mission to deal with unanticipated conditions and collect high priority science data.

Europa Missions

The Jovian moon Europa is one of the most scientifically interesting objects in the Solar System because of the strong possibility that a liquid water ocean exists underneath its ice-covered surface. If a subsurface ocean exists on Europa, it can be assumed to contain both organic molecules and heat sources from tidal effects, the decay of radioactive elements, and geophysical mechanisms. Europa's subsurface ocean environment may be similar to that of the deep ocean hydrothermal vents on Earth where remarkable life forms have been detected. The possibility of finding traces of biotic or pre-biotic materials has led to a high science interest in a Europa Lander mission. This mission is technologically challenging in several areas and requires autonomous capability to complete essential elements of the mission. Most critical are the entry, descent, and landing phases that must be accomplished under local control. In addition, the long cruise period requires onboard health maintenance and fault monitoring to ensure the successful completion of the mission. Prior to the Europa Lander mission, NASA plans to send an orbiter to assist in determining the presence of Europa subsurface water, measure ice thickness and

interior properties, and image surface features. This mission will add to the collection of scientific data gathered by the Galileo mission, which currently is conducting periodic flybys of the Jovian moon. Autonomy technology needs requirements for this mission are presented as an example in Section 5.

Neptune Orbiter

J

U,

U

U

7

S

 \mathbf{C}

 $\mathbf{\nabla}$

U

ŧ

The Neptune orbiter mission is a continuation of the detailed exploration of the outer planets in the same manner as the Galileo mission to Jupiter and the Cassini mission to Saturn. The overall science goals of the Neptune Orbiter mission are: to study the rings, ring arcs, and shepherd satellites; map Triton's surface features and examine its geologic history; examine the composition, structure and dynamics of Neptune's atmosphere; and image and determine the densities of the satellites Larissa, Proteus, and Nereid. To accomplish these activities at the great distances requires autonomous health maintenance for the long cruise and orbital operations.

Mission to Pluto

Pluto is the only planet in the solar system that has not yet been explored. A flyby of the Pluto-Charon system has been formulated along with a continuing mission to one or more of the asteroid-sized Kuiper objects. The major objectives are to characterize surface geology and morphology of Pluto and Charon, map the surface composition, and characterize the neutral atmosphere of Pluto and its escape rate.

Titan Organics Explorer

The Titan Organics Explorer mission is a follow-on to the Cassini/Huygens Probe, and provides a detailed in-situ exploration of the Saturnian moon Titan. To meet the objectives, several mission concepts have been studied, including both aerobot and rover missions. Autonomous operations for the critical atmospheric entry and descent phase is required, as well as autonomous operations for the surface or atmospheric vehicle.

Saturn Ring Observer (SRO)

SRO is designed to place an observing spacecraft in a unique orbit around Saturn to observe the rings. This orbit places the spacecraft above the rings in synchronous rotation with the ring particles, and the spacecraft observes the interaction and dynamics of the particles. The overarching goal is to understand ring processes and evolution as a model for the origin of planetary systems. This will involve measurement of ring particle physical properties, dynamics, and spatial distribution. To do this, a non-Keplerian orbit has been developed which requires periodic orbit maintenance activities to maintain its position relative to the rings. This operation must be controlled locally in response to the dynamic environmental conditions.

Venus Surface Sample Return (VSSR)

VSSR is a very challenging mission. The principal science objective is to return samples of atmospheric and surface material to Earth for detailed chemical analysis. Knowledge of the surface chemistry of Venus is based on limited observations done by the Venera landers. Understanding the surface material will help in calibrating models of the evolution of the atmosphere and the interior. In the same manner as other sample return missions, autonomous

Ì

7

T

J

J

T

9

-

capabilities are required for atmospheric entry, descent and landing, and for surface operations. Venus places an additional constraint on the surface operations due to the extremely hot environment (~760 K at the surface). The total surface operation is limited to approximately 1.5 hours, and must include autonomous decision-making ability to meet the science goals.

3.4.3 Mission Information Technology Needs

Comet Nucleus Sample Return

- Autonomy capability needs
 - Safe landing in a low-gravity, dynamic environment
 - Intelligent in situ data collection
 - Rendezvous and docking
 - Maintenance of sample integrity during return to Earth.
- Enabling technology requirements rationale
 - Onboard planning and execution for replanning in a dynamic environment
 - Instrument data processing for use during landing operations
 - Safe landing systems for hazard avoidance and precision landing in a poorly modeled, dynamic environment
 - Rendezvous and docking for rendezvous with an Earth-return vehicle.
- Enhancing technology requirements
 - Monitoring and diagnosis to enhance fault protection in order to decrease risk.
- Guidance, navigation, and control (GN&C) capability needs
 - Accurate, fuel-efficient, low-cost cruise
 - Accurate approach phase navigation and orbital operations near comet nucleus
 - Safe and precise landing
 - Rendezvous and docking
 - Efficient SEP trajectory design algorithms.
- Enabling technology requirements
 - Continuous low-thrust GN&C algorithms: accurate flight path determination during continuous, low-level thrusting
 - Near small body GN&C algorithms: flight path estimation and control for instrument pointing, overflight of desired areas, and collision avoidance in the vicinity of small, irregular, outgassing body
 - Precise landing and hazard avoidance GN&C algorithms for safe landing to 50 meter accuracy.
- Highly enhancing technology requirements
 - Continuous low-thrust trajectory design algorithms to minimize propellant usage and reduce launch mass
 - Rendezvous and docking GN&C algorithms for safe, accurate rendezvous and docking far from Earth (enabling with orbiter scenario).

- Enhancing technology requirements
 - Cruise, approach, and on-orbit GN&C algorithms to achieve 50–100 km orbit determination accuracy during cruise with minimal operations cost.

Europa Orbiter

- Autonomy capability needs
 - Low-cost cruise
 - Robust encounter operations due to possible 30-day lifetime in Jupiter radiation environment.
- Highly enhancing technology requirements
 - System software for low-cost operations to contend with long duration cruise phase, highly enhancing due to reliance on ongoing developments.
- Enhancing technology requirements
 - Onboard planning and execution: reduction in operations cost, robust sequencing, autonomous replanning, bonus science
 - Instrument data processing: data compression, ID interesting data for retargeting
 - Monitoring and diagnosis: cruise monitoring, data summarization, adaptive onboard data archive.
- Guidance, navigation, and control capability needs
 - Low-cost cruise
 - Accurate approach and orbit phase navigation
 - Minimal delta-V to achieve capture into Europa orbit.
- Enhancing technology requirements
 - Delta-V efficient trajectory design algorithms: minimize delta-V expenditure and time to achieve capture
 - General cruise, approach and on-orbit GN&C algorithms: achieve accurate navigation and minimize ground operations cost.

Europa Lander

- Autonomy capability needs
 - Safe landing system
 - Low-cost cruise
 - Data compression.
- Enabling technology requirements
 - Instrument data processing as part of safe landing system
 - Safe landing system due to the dynamic landing environment.
- Enhancing technology requirements
 - Monitoring and diagnosis: applicable to all cruise and encounter phases
 - System software for low cost operations: migration of operations functions during long cruise.

CHAPTER 3. IT NEEDS/INTERESTS FOR FUTURE OSS MISSIONS

ノ

T

- Guidance, navigation, and control capability needs
 - Accurate, fuel efficient, low-cost cruise and orbiting of Jupiter
 - Accurate approach phase navigation
 - Minimal delta-V to achieve arrival at Europa
 - Safe and precise landing.
- Enabling technology requirements
 - Precise landing/hazard avoidance GN&C algorithms: landing to 1 km accuracy in a nearly atmosphere-free environment.
- Highly enhancing technology requirements
 - Delta-V efficient trajectory design algorithms: large number of orbits and satellite encounters in complex multibody gravitational environment.
- Enhancing technology requirements
 - General cruise, approach, and on-orbit GN&C algorithms: accurate and low cost navigation during cruise, orbiting of Jupiter, and encounter operations.

Neptune Orbiter

- Autonomy capability needs
 - Low-cost operations for long duration cruise
 - Low-cost on-orbit operations
 - Efficient data return
 - Onboard re-targeting of interesting features.
- Enhancing autonomy technology requirements
 - System software for low cost operations: migration of operations functions to reduce cruise and encounter cost
 - Monitoring and diagnosis: autonomous built-in test to reduce ground intervention and for fault protection
 - Instrument data processing: 10:1 data compression, onboard data editing, change detection and possibly autonomous retargeting
 - Smart sensing: reduce the time required to generate routine sequences.
- Guidance, navigation, and control capability needs
 - Efficient SEP or solar sailing trajectory design algorithms
 - Accurate, fuel efficient, low-cost cruise
 - Accurate approach phase navigation
 - Flight path estimation and control during aerocapture.
- Enabling GN&C technology requirements
 - Continuous low thrust GN&C algorithms: accurate flight path estimation and control for imprecise, low-level SEP thrusting
 - Aerocapture/aeromanuevering: estimation and control of hypersonic flight path through an imprecisely modeled planetary atmosphere.
- Highly enhancing GN&C technology requirements

- Continuous low thrust trajectory design algorithms: reduce propellant usage for SEP option.
- Enhancing GN&C technology requirements
 - General cruise, approach, and on-orbit GN&C algorithms: accurate, low cost navigation during cruise and on approach to Neptune and Triton.

Mission to Pluto

No requirements are specified because no reference design exists.

Titan Organics Explorer

- Autonomy capability needs
 - Low cost operations for long duration cruise phase
 - Safe landing
 - Robust in situ operations
 - Opportunistic sample selection.
- Enabling technology requirements
 - Safe landing system: landing in an unknown environment
 - Onboard planning and execution: reduction in mission risk during aerobot operations
 - Instrument data processing: landing and aerobot operations in a dynamic environment.
- Highly enhancing technology requirements
 - Monitoring and diagnosis: fault protection during highly adaptive in situ operations
 - Smart sensing: opportunistic sample selection, controlled timing of sample selection based on aerobot operational constraints, autonomous resampling.
- Enhancing technology requirements
 - System software for low cost operations: low-cost cruise operations during 6 year cruise.
- Guidance, navigation, and control capability needs
 - Efficient SEP or solar sailing trajectory design algorithms
 - Accurate, fuel efficient, low-cost cruise
 - Accurate approach phase navigation
 - Flight path estimation and control during atmospheric flight
 - Safe and precise landing
 - Navigation of the in situ vehicle.
- Enabling technology requirements
 - Continuous low-thrust GN&C algorithms: accurate flight path estimation during continuous, imprecise, low-level thrusting
 - Aerocapture/aeromaneuvering GN&C algorithms: aerocapture into bound orbit at Titan and for descent to surface
 - Precise landing/hazard avoidance GN&C algorithms: safe landing on Titan's poorly characterized surface
 - Rovers and other low-speed vehicle GN&C algorithms: navigation of rover or aerobot.

57

T

J

U

- Highly enhancing technology requirements
 - Continuous low thrust trajectory design algorithms: reduce propellant usage for SEP option.
- Enhancing technology requirements
 - General cruise, approach, and on-orbit GN&C algorithms: accurate, low-cost navigation during cruise and on approach to Titan.

Venus Surface Sample Return

- Autonomy capability needs
 - Safe landing
 - Robust operations in an extremely short in situ encounter
 - Rendezvous and docking.
- Enabling technology requirements
 - Safe landing system: hazard avoidance critical in Tessera region
 - Instrument data processing for use during in situ operations
 - Rendezvous and docking for rendezvous with Earth-return vehicle.
- Highly enhancing technology requirements
 - Monitoring and diagnosis to achieve more advanced fault protection in all encounter phases.
- Enhancing technology requirements
 - Intelligent sensing: robust sampling of a rock within 90-min. time constraint.
- Guidance, navigation, and control capability needs
 - Accurate, fuel-efficient, low cost cruise, and Earth return
 - Accurate approach phase navigation to achieve proper entry corridor
 - Accurate, reliable estimation and control of hypersonic flight path through imprecisely known atmosphere
 - Safe and precise landing
 - Rendezvous and docking
 - Accurate navigation for balloon ascent
 - Efficient SEP trajectory design algorithms.
- Enabling technology requirements
 - Rendezvous and docking GN&C algorithms: safe, accurate rendezvous and docking at Venus
 - Aerocapture/aeromaneuvering GN&C algorithms: aerocapture then aerobrake to circular orbit, then descend into atmosphere
 - Precise landing/hazard avoidance GN&C algorithms: safe landing on Venus
 - Rovers and other low-speed vehicle GN&C algorithms: balloon ascent for Venus ascent vehicle prior to rocket ignition.
- Highly enhancing technology requirements

- Continuous low thrust trajectory design algorithms: to reduce the cost of SEP return flight.
- Enhancing technology requirements
 - Continuous low thrust GN&C algorithms: accurate SEP flight path estimation and control.

Saturn Ring Observer

 \sim

 \mathbf{r}

 ∇

 $\overline{\nabla}$

5

 $\mathbf{\nabla}$

U

51

 \blacksquare

U

S

5

 $\mathbf{\overline{\mathbf{U}}}$

 \mathbf{igsim}

U

5

U T

- Autonomy capability needs
 - Opportunistic science while in orbit above ring plane
 - Data compression
 - Low-cost operations during long-duration cruise phase
 - Autonomous onboard retargeting for science operations.
- Highly enhancing technology requirements
 - Instrument data processing to perform aerocapture cleanup and maintain hover orbit.
- Enhancing technology requirements
 - Onboard planning and execution for opportunistic science operations and low cost operations
 - Monitoring and diagnosis: migration of routine monitoring functions for long cruise
 - System software: low cost operations to reduce operations cost for long cruise period
 - Instrument data processing: achieve 10x increase in data value for fixed downlink volume, autonomous retargeting for increased science return.
- Guidance, navigation, and control capability needs
 - Accurate, fuel efficient, low-cost cruise
 - Accurate approach phase navigation
 - Flight path estimation and control during aerocapture
 - Station keeping above the ring plane
 - Efficient SEP or solar sailing trajectory design algorithms.
- Highly enhancing technology requirements
 - Continuous low thrust trajectory design algorithms: reduce propellant usage for SEP option
 - GN&C algorithms for near planetary ring system: stationkeeping and formation flying relative to the ring plane to a vertical accuracy of 0.5 km
 - Aerocapture/aeromanuevering GN&C algorithms: aerocapture into a bound orbit about Saturn.
- Enhancing technology requirements
 - Delta V efficient trajectory design algorithms: minimize delta-V expenditure during hovering and traversing activities near the ring plane
 - General cruise, approach, and on-orbit GN&C algorithms: accurate, low-cost navigation during cruise and on approach to Saturn
 - Continuous low thrust GN&C algorithms: accurate flight path estimation for imprecise, low-level SEP thrusting.

3.4.4 Summary of ESS Information Technology Needs

The ESS mission IT capability needs are shown in Table 3-5.

Autonomy and Contr	ol						
Mission Capability Needs	Europa Orhibat	Connet Michael Starting and A	r n Europa Lander		ODire.	Saturn Brigger Observer	Explorer
S/W Systems for Low Cost Ops	H. Enhance		Enhancing		Enhancing	Enhancing	Enhancin
Safe Landing Systems		Enabling	Enabling	Enabling			Enabling
Intelligent Sensing				Enhancing			H. Enhanc
Rendezvous & Docking		Enabling		Enabling			
Onboard Planning & Execution	Enhancing	Enabling				Enhancing	Enabling
Instrument Data Processing	Enhancing	Enabling	Enabling	Enabling	Enhancing	H. Enhance	Enabling
Monitoring & Diagnosis Guidance, Navigation		Enhancing '	Enhancing	H. Enhance	Enhancing	Enhancing	H. Enhan
Mission Capability Needs	Europa Gribban	Coinei Sinc Ierrana Martine Ista	Europa Lander		With C.	Saturn Ha : Oberser	Сорана Аларонт Емропт
Efficient Traj. SW Cont. Low Thrust SW	Enhancing	H. Enhance	H. Enhance	H. Enhance	H. Enhance	Enhancing H. Enhance	H. Enhand
General Auto Nav Continuous Low Thrust Near Small Body Near Planetary Ring Rendezvous & Docking	Enhancing	Enhancing Enabling Enabling H. Enhance		Enhancing Enabling	Enhancing Enabling	Enhancing Enhancing Enabling	Enhancing Enabling
Aerocapture/Aeroman. Safe Landing In-situ Vehicles		Enabling	Enabling	Enabling Enabling Enabling	Enabling	Enabling	Enabling Enabling Enabling

Table 3-5. ESS Mission IT Capability Needs

3.5 Sun-Earth Connection (SEC)

The goal of the Sun-Earth Connection Theme in the Space Science Enterprise is an understanding of the changing Sun and its effects on the Solar System, life, and society. SEC's strategy for understanding this interactive system is organized around four fundamental quests designed to answer the following questions:

• Why does the Sun vary?

 \odot

5

 ∇

 $\overline{\mathbf{v}}$

 ∇

9

5

0

9

£Э

U

U

 $\mathbf{\nabla}$

U U

U

U

U U

U U

- How do the planets respond to solar variations?
- How does solar variability affect life and society?
- How do the Sun and galaxy interact?

SEC's challenging science program involves: (1) Seeking breakthroughs in understanding by making measurements from new vantage points within and outside the Solar System; (2) making simultaneous, system-wide measurements with constellations of spacecraft that resolve existing space-time ambiguities; and (3) applying new scientific knowledge strategically to produce direct and immediate benefits to our increasingly space-dependent society.

There are two programs or lines of spacecraft that are of primary importance to SEC: the Solar Terrestrial Probes, a series of independent missions each focused on specific science goals; and the Living With A Star Program, a set of missions designed to provide system-wide understanding of the variable Sun and its dynamic effects on geospace.

3.5.1 Solar Terrestrial Probes

Magnetospheric Multiscale (MMS)

MMS, scheduled for launch in 2008, will explore and understand reconnection, particle acceleration, and turbulence on micro- and meso-scales to determine the flow of energy, momentum and mass within and across plasma boundaries in the Earth's magnetosphere. MMS will fly at least four identically-instrumented spacecraft in a tetrahedral formation to distinguish between spatial and temporal effects and to resolve the three-dimensional structure of the processes under study.

Control of the cluster of four spacecraft is a vital aspect of the mission design, with orientation control of the formation required to 15° and knowledge of the position of the spacecraft needed at 1% of the interspacecraft spacing. With the minimum spacecraft separation on the order of 10 km, this will require knowledge of the spacecraft position as precise as 100 m, in regions of space well above GPS. Ground tracking, interspacecraft ranging, and advanced techniques that make use GPS at high altitudes are all under consideration for this mission requirement.

Geospace Electrodynamic Connections (GEC)

GEC mission, scheduled for launch in 2009, is a 2-year mission that will place three or four spacecraft into a high-inclination elliptical orbit with an apogee of 2000 km and a perigee of 185 km. The spacecraft will be identically-instrumented for in situ sampling of the ionized and

neutral gases of the upper atmosphere and measurement of the electric and magnetic fields that couple this region to the magnetosphere.

The formation of spacecraft will periodically lower their perigee, perhaps as low as 130 km, to dip into the upper atmosphere. It would enhance the mission (and help maintain low operations costs) if these dipping campaigns could be automatically triggered by solar or geomagnetic activity. In the absence of orbit-raising maneuvers, spacecraft orbits would decay within just a few days. It would be highly enhancing to have a robust, on-board, autonomous safing system that would maintain the spacecraft orbit without the need for ground intervention. Also desired are systems that make optimal use of spacecraft propellant, as ultimately it is a resource that will likely be mission limiting. Pointing control and aerodynamic stability during dipping are also important for optimal science return and efficient consumption of propellant.

Magnetospheric Constellation (MagCon)

MagCon mission, scheduled for launch in 2011, will be a distributed network of space weather observatories. Comprised of 50-100 nanosatellites, the constellation will acquire vector "images" of the magnetic and plasma flow fields in Earth's magnetotail. Placed in high-altitude, elliptical orbits with a dense sampling from 7–40 R_e, MagCon will resolve space-time ambiguities that now limit the insight possible from single-spacecraft measurements.

9

J

MagCon poses a number of challenges for information technology. Design, manufacture, and test tools for constellations of fifty or more scientific spacecraft will be required, especially in view of the modest unit cost (~\$1.5M per instrumented spacecraft) envisioned. Previously, fields and particles instruments have been meticulously constructed, tested, and calibrated, but for MagCon, automated calibration of scores of magnetometers and other instruments will be required.

MagCon spacecraft will rely on body-mounted, solar arrays and as such will be profoundly power-limited. As a result, ultra-low power systems for control and data handling and highaltitude X-band communications will be needed. As these spacecraft will be out of communication with the ground for days at a time, these systems must be tolerant of the radiation environment and deal autonomously with environmental upsets or other faults. Similarly, onboard processing that adaptively manages the instruments and maximizes the science return using available onboard storage and downlink.

For MagCon, methods and techniques for planning, managing, and controlling single spacecraft must be significantly adapted or wholly re-invented to deal with 50+ spacecraft. Systems that assist mission planning (providing guidance regarding orbital placement that maximizes science return) and ground operations (autonomous systems that provide health, safety, and commanding for each spacecraft). Information systems that gracefully accommodate the inflow of data from the constellation must be developed. This system must provide for seamless input and comparison of data with circulation models, as well as visualization techniques that aid understanding by scientists, and that communicate the exciting nature of this complex science to the layman.

3.5.2 Living With a Star Missions

Solar Dynamics Observatory (SDO)

SDO, scheduled for launch in 2006, will fly a three-axis stabilized spacecraft in geosynchronous orbit with a complement of solar-pointed instruments to make continuous, high-cadence observations of the Sun from its subsurface layers to its outer atmosphere. Obtaining such data throughout the better part of an 11-year solar cycle will vastly improve understanding and forecasting of the Sun's impact on the terrestrial environment.

SDO will transmit a continuous stream of high-resolution images of the Sun (in various wavelengths) and of the solar corona. The system is envisioned to be highly reliable, and thus consistent with a 7-year mission goal. Some customers may be interested in real-time capabilities (likely using ground processing) further enhancing the need for robust, reliable space systems. A high-bandwidth, data distribution, and management system will be needed to accommodate the SDO data rate (~100 Mbit/s), onboard processing of the data.

Missions to study the effects of the variable Sun on geospace are presently under review by the LWS science architecture team, in cooperation with the LWS program and the Geospace mission team. At this stage, it is clear that information technology that enhances the geospace elements of the program, which may be smallsats or merely instruments flown on other non-LWS platforms, will be keenly sought. Areas of interest include integration of data into new, physics-based models of geospace, systems for coping with severe environments such as the radiation belts, and data systems that account for the likely disparate nature of collection platforms.

Sentinels

Sentinels, scheduled for launch in 2009, will consist of several spacecraft that globally characterize the heliosphere between the Sun and Earth. The measurements are intended to: 1) enable improvement of the models of transient propagation (such as coronal mass ejections) and 2) resolve geo-effective solar wind structures so that they may be traced back to solar features or phenomena (thus improving long-term predictive capability). These are envisioned as small spacecraft operating in deep space, making coordinated in situ measurements of the heliosphere and possibly remote sensing of the Sun.

3.5.3 Strategic Missions

Solar Probe (SP)

SP, a mid-term strategic mission in the SEC Theme, will venture deep into the solar corona, the Sun's outer atmosphere—far closer to the Sun than any other spacecraft has previously ventured. It will make in situ and remote measurements at 3 solar radii above the solar surface, where its shield temperatures will exceed 2,000 K. This mission must cope with the multiple challenges of the near-solar environment (photons, thermal, radiation, dust) as well the Jovian environment during gravity assist (low intensity of photons, radiation). Spacecraft systems for Solar Probe will be highly specialized, and must be extremely robust and reliable.

Solar Polar Imager (SPI)

SPI, a mid-term strategic mission, will study the physics and dynamics of coronal mass ejections and other eruptions from the surface of the Sun. The mission concept envisions use of solar sails to leave the ecliptic plane and propel a spacecraft into a circular polar orbit around the sun. Systems that autonomously guide the solar sail-equipped spacecraft will be required.

Reconnection and Microscale Probe (RAM)

RAM, a mid-term strategic mission, will do full-disk imaging of the Sun and complementary, ultra-high resolution (0.02 arc-sec) coronal imaging. The spacecraft is envisioned to require continuous and burst RF systems from operations at geosynchronous or L1, and to make use of autonomous feature/event recognition to guide its imaging of dynamic phenomena on the Sun.

Interstellar Probe (ISP)

ISP, a long-term strategic mission, plans to explore the region beyond the heliosphere, indeed well out into interstellar space. Using advanced propulsion (a solar sail is the current baseline), the mission envisions sending a spacecraft to 200 AU in 20 years or less, in a direction upwind of the Sun's motion with respect to the galaxy. This is certainly a high-technology mission concept, with needs for an advanced, high-temperature-capable solar sail (a solar approach at 0.25 AU helps achieve high velocity); Ka-band and/or optical communications from deep space; miniaturization of a fields and particle instrument suite that would also have unprecedented sensitivity; and system architectures that yield ultra-high reliability thus enabling mission lifetimes measured not merely in years but in decades.

3.5.4 Summary of SEC Information Technology Needs

The SEC mission IT capability needs are shown in Table 3-6.

 \sim

 \sim U \cup \cup \odot \odot ${igsidentsize}$ $\overline{\mathbf{v}}$ V \checkmark \mathbf{e} \sim \checkmark U $\mathbf{\nabla}$ $\overline{\mathbf{v}}$ \mathbf{C} V $\overline{\mathbf{v}}$ $\overline{\mathbf{v}}$ $\mathbf{\nabla}$ Ţ $\mathbf{\nabla}$ $\mathbf{\nabla}$ $\mathbf{\nabla}$ $\mathbf{\nabla}$ U $\overline{\mathbf{v}}$ Y $\mathbf{\nabla}$ U U

> 0 0 0

Mission	Need date	ltem	Impact	Description	TSG Database Record No.
MISSION		Constellation	Highly	5 s/c in loose tetrahedral configuration; poosition	1120
IVIIVIS	2005	control	enhancing	knowledge 1% separation (as low as 100m); orientation to 15°	
MMS	2005	Phased array antenna	Enhancing	Phased-array antenna for spinning spacecraft; X- band, 1.5 Mbps at 100 Re	1134
MMS	2005	On-board computation	Enhancing	~5000:1 compression of distribution functions (plasma) + >100:1 compression to broad band field data. Parallel to IRAD 6000 baseline.	1397
GEC	2006	Form ation control	Highly enhancing	Automatic maintenance of orbit;automated commencement of dipping campaigns triggered by geomagnetic activity; autonomous 24/7 control of spacecraft.	1411
GEC	2006	Aerodynamic stability and control	Highly enhancing	Aerodynamically stable during dipping. Point within 2° from ram to ensure low drift and neutral wind measurement.	1410
	2008	Automated calibration of constellation magnetometers	Highly enhancing	Automated calibration of constellation magnetometers. Cost consistent with \$1.4M instrumented spacecraft unit cost.	1114
MC		and other			: 2 74. Al an Amerikana - an Amerikana and Amerikana - and Amerikana - and Amerikana - and Amerikana - Amerikana -
MC	2008	Fault-tolerant, avionics	Highly enhancing	Autonomous, graceful recovery from upset. Fault detection, correction.	
MC	2008	Design, manufacture, and test tools for constellations	Enabling	50 nanosats each with 3 scientific instruments. \$1.4 M total unit cost for spacecraft	1171
MC	2008	Calibration of magnetometers	Highly enhancing	Automated calibration of constellation magnetometers. Cost per unit calibrated (TB studied)	1114
		Ultra-low power C+DH subsystem	Enabling/ Highly enhancing	Enabling - 0.5 kg, 1.6 W, 100 kRad Si (total dose), instrument rate 10 kbit/s, 4 Gbit storage, CCSDS uplink/downlink protocol, 1 kbit/s uplink, 640 kbit/s downlink (max); centralized data processing for all instruments and ACS sensors integrated with spacecraft electronics. Consistent with 50 spacecraft, 20-kg, 20-W, \$1.4 M unit spacecraft cost. Highly enhancing - 0.25 kg, 0.8 W, 100 kRad Si (total dose), instrument rate 10 kbit/s, 4 Gbit storage, CCSDS uplink/downlink protocol, 1 kbit/s uplink, 640 kbit/s downlink (max); centralized data processing for all instruments and ACS sensors integrated with spacecraft electronics. Consistent with 100-spacecraft, 10-Kg, 10-W,	1197,1455

Table 3-6. SEC Mission IT Capability Needs

Mission	Need date	ltem	Impact	Description	TSG Database Record No.
MC	2008	Ground-based autonomy	Enabling	Automatic control and monitoring of a 50 to100- spacecraft constellation	1218
MC	2008	X-band transponder	Enabling/ Highly enhancing	Enabling - ST5 transponder: receiver data rate - up to 4 Kbps; transponder data rate >1 Mbps; 0.15 kg, 6 WRF Transponder, generate signals for orbit determination. Resources consistent with 20-kg, 20- W, \$1.4 M spacecraft. Highly enhancing - ST5 transponder: receiver data rate - up to 4 Kbps; transponder data rate >1 Mbps; 3 W, 0.15 kg generate signals for orbit determination Resources consistent with 10-kg, 10-W, \$700 K spacecr	1223, 1457
MC	2008	Orbit placement & determination	Enabling	Initial control of apogee \pm 0.5 Re; knowledge \pm 20 km, ?v = 1000 m/s, cost, mass production compatible with 20-kg, 20-w, \$1.4M spacecraft	1412
ISP	far-term	3-D models of solar sail interactions with solar wind/plasma environment.	Enhancing	3-D Particle in a Cell computer code for modeling large solar sail interactions with space environment.	1376
ISP	far-term	Ka-Band Frequency	Enhancing	1kW Ka –Band uplink transmitters.	1130
ISP	far-term	Ka-Band SSPA	Enhancing	~50% DC to RF efficiency	1137
ISP	far-term	Pointing systems	Enhancing	Lightweight, minimally intrusive instrument to validate far-field antenna pointing to 0.02° from near-field antenna pattern.	1139
ISP	far-term	Optical Communications	Enhancing	Flight-qualified, lightweight optical communications transcelver terminal. Integrated telescope and deep space optical communications ground receiver systems.	1140
ISP	far-term	Ground telescopes	Enhancing	Low-cost, 10-m class ground telescopes.	1142
ISP	far-term	Space Laser	Enhancing	15-W avg Q-switched power IR lasers (900-1100 nm) with > 20% wall plug efficiency, spatial beam quality ~ 1.2x diffraction limit	1143
ISP	far-term	Avalanche Photodiodes	Enhancing	High (IR) quantum efficiency (> 0.8), high gain (>100), low noise APDs.	1144
ISP	far-term	Space telescopes	Enhancing	Light weight, thermally stable telescopes 0.3-0.5 m, < 6 kg, Primary mirror < 1/8 wave RMS WFE	1146

-

CHAPTER 3. IT NEEDS/INTERESTS FOR FUTURE OSS MISSIONS

Mission	Need date	Item	Impact	Description	TSG Database Record No.
ISP	far-term	Communications Testbed	Enhancing	Deep-space optical communications testbed.	1159
ISP		Propagation Models	Enhancing	Develop propagation models for optical communications links that include all of the atmospheric factors	1381
ISP	far-term	Fault-tolerant avionics	Highly enhancing	Fault tolerant architecture for 30-year mission.	1170
RAM	mid-term	Continuous and Burst RF Systems	Enhancing	(RAM) 5-10 Mbytes/s burst downlink from L1 (or GEO). /2003-2007/ ENHANCING.	1132
RAM	mid-term	Feature/event Recognition	Enhancing	(RAM) On-board AI event processing /2008-2014/ ENHANCING.	1281
GSRI		3-D models of solar sail interactions with solar wind/plasma environment.	Enhancing	(GSRI) /2015+/ ENHANCING.	984

CHAPTER 3. IT NEEDS/INTERESTS FOR FUTURE OSS MISSIONS

 \sim \cup $\mathbf{\mathbf{U}}$ \sim \smile \cup $\mathbf{\dot{\cup}}$ \cup $\overline{\mathbf{\nabla}}$ \mathbf{U} $\mathbf{\mathbf{\nabla}}$ $\overline{\mathbf{v}}$ \smile Ċ ∇ $\overline{\mathbf{v}}$ V

00

•

4. NASA Information Technology Research and Development

U U


 \smile

 \smile

 $\mathbf{\nabla}$ \mathbf{r} \mathbf{r} \sim $\mathbf{\nabla}$ $\overline{\mathbf{\nabla}}$ \sim \mathbf{r} $\mathbf{\nabla}$ \checkmark $\overline{\mathbf{v}}$ \mathbf{r} $\mathbf{\nabla}$ $\overline{\mathbf{v}}$ Ţ eq $\overline{\mathbf{v}}$ \bigtriangledown V \smile $\overline{\mathbf{v}}$ \mathbf{v} U U V Ø U U U U \mathbf{r}

Contents

4.	NAS	A Information Technology Research and Development	67
	4.1	Reliable Software	68
	4.2	Highly-Robust Autonomous Systems	93
	4.3	Computing, Communications, and Distributed Computing	104
	4.4	Virtual Mission Lifecycle	124
	4.5	Science Data Processing, Access, Analysis, and Knowledge Discovery	137
	4.6	IT Programs and their FY2001 and FY2002 Investments	154



4. NASA Information Technology Research and Development

This chapter provides a broad review of the current information technology research and development activities being supported by NASA along with information about the funding for these programs from both OSS and from OAT. The first subsection provides a detailed description of the technical scope of the work being performed while the second subsection provides detailed budget information about the various funding sources for these activities.

Technology Area Descriptions

A total of five technology areas were identified in this study to help subdivide the problem. This division attempts to emphasize areas where NASA has a unique need within the broad area of information technology.¹ The five areas identified were:

- 1. Reliable software engineering. Technologies that assist in the cost effective development, testing, verification and validation of large software systems that are highly dependable and meet the mission requirements.
- 2. Highly robust autonomous systems. A broad range of technologies designed to enable smarter, more adaptive systems that can respond to uncertainties in the environment while attempting to achieve a set of high-level goals and objectives.
- 3. Computing, communications, and distributed computing. Technologies that provide increased computational resources, networking and communications. This includes more capable single processor systems, parallel computers and distributed networks both for terrestrial and space applications.
- 4. Virtual mission lifecycle. Technologies that advance the mission lifecycle process by providing evolutionary mission information systems, comprehensive design verification and validation, concurrent lifecycle phase engineering, and effective work-flow between teams as well as between human and machine. The IT efforts are categorized as virtual mission lifecycle IT. The term virtual reflects the technical approach emphasizing software- oriented modeling and simulation to create representations of real missions. These technologies assist in mission design and development.
- 5. Science data processing, access, analysis, and knowledge discovery. Technologies designed to assist scientists on the ground process, analyze, and manage the large amount of data collected by NASA missions. The technologies described here are critical in supporting the scientific and discovery process.

A number of technologies often span one or more of these technology areas. For example, data analysis and knowledge discovery software is available both on the ground to assist scientists as

57

¹ Trying to define and scope the term information technology is difficult due to the systemic nature of information technology and the degree to which it is often closely coupled to the development of other technologies. This assessment did not attempt to rigorously define this term since such a definition has limited value with respect to addressing the mission needs of OSS. As such, some of the activities described within this section might be more appropriately classified under other technology areas. In general, we tried to err on the side of being inclusive of activities that are closely related to information technology.

well as onboard within the real-time control loop. In general, when there was overlap both sections made at least some reference to ongoing work. However, we attempted to define the boundaries in a manner that minimized some of this overlap.

For each of these technology areas, an additional breakdown is provided that divides the areas into smaller subtopics. The description of these subtopics starts with a description of the capabilities that are provided by this technology area, followed by a description of the technologies that provide these capabilities and finally a sampling of some of the products that are being developed within the NASA IT program. Note that a comprehensive list and description of every product was outside the scope of this report.

4.1 Reliable Software

4.1.1 Overview

Software is the building material of information technology. Software reliability is as crucial to a space mission as the failure strength, temperature robustness, and other properties of the materials out of which a spacecraft is built. Software reliability is an overarching requirement that cuts across all missions, rather than mapping to particular aspects of specific missions. The consequences of software failures for space missions can be much more severe than software failures in commercial industry. Billions of dollars have already been lost due to software-related mission failures. Furthermore, space mission software has historically been unique, and hence has not benefited from the massive amount of de facto testing performed by early adopters of commercial software. Space mission software must work right the first time it is executed 'in the field'. Although an increasing trend is the reuse of previous mission software, the reuse of space mission software that was not designed for reuse can be disastrous - as happened in the reuse of the Ariane 4 state estimation software in the Ariane 5.

T

Software reliability is a necessary precondition for achieving the benefits of other advanced information technology, such as autonomy. The dilemma faced by NASA is that to achieve the future mission-enabling and cost-reducing potential of advanced information technology it must achieve far higher levels of software reliability on much more complex software than it has achieved on comparatively simple mission software in the past. This poses challenges ranging from improvements of software engineering management, to technology for verifying complex software where testing coverage is infeasible, to automation of labor-intensive and error-prone aspects of software development.

The aerospace industry, like most other industries, is seeing increasing importance in the role played by software: the amount of software in a mission is steadily increasing. This has delivered benefits: more functionality, both in absolute terms and in the percentage of overall functionality that is performed in software; and it is faster, easier, and cheaper to correct a software problem than to redesign a hardware fix. Software is comparatively easy to change to adapt to changing requirements, and software can even be changed after launch, making it an especially versatile means of achieving mission goals.

Table 4-1 provides historical data from a small number of space missions, and gives flight software in thousands of lines of source code. Note that while Cassini and Pathfinder launched in

the same year, development of Cassini started many years earlier. The data clearly indicates an exponential growth over time in the size of flight software. This exponential growth is consistent with other sectors of aerospace including civilian aviation and DoD.

Mission	Launch Year	Thousands SLOC
Voyager	1977	3
Galileo	1989	8
Cassini	1997	32
Mars Pathfinder	1997	160
Shuttle	2000	430
ISS	2000	1700

Table 4-1. Flight Software Lines of Code for
Representative Missions/Systems

Challenges

However, the result of this increasing dependence is that software is becoming a weak link in space mission engineering. NASA's problems are not unique: the data across all industries show that many projects have been cancelled or late due to software cost and schedule overruns. And some of the projects that have been completed have suffered fatal losses due to software errors. The Standish Group study on software projects across government and commercial projects found the following statistics on success rates and adherence to the original development plan:

- 16% On time and on budget
- 31% cancelled (mostly due to overruns where the prospects for success become dim)
- 53% late and over budget
- Average cost growth: 89% above original plan
- Average functionality: 61% of original plan.

Thus, NASA is not unique either in its increasing dependence on software nor in its problems with software engineering. However, it does face greater challenges than is typical for commercial software engineering, such as the need for software to work reliably the first time it is deployed. The software challenge for OSS is multi-faceted:

- Avoid mission failure. Software errors during critical mission phases such as launch, entry, descent and landing and for critical functions such as navigation have led to a series of mission losses.
- Avoid loss of mission function/loss of science data. A rover asset on Mars has an amortized cost of millions of dollars a day. Even software failures that only temporarily disable a space asset are costly.
- Reduce the cost to a mission for software development.
- Reduce the time and schedule required for software development.

- Enable new mission capabilities through advanced IT technology by ensuring that the software has sufficient reliability to be incorporated into missions.
- Scale up software development technology and processes for future software growth.

These challenges are interrelated. At any stage of maturity of software engineering technology and process, the multiple criteria of reliability, cost, and schedule can be traded off against each other (within limits). For example a mission manager might choose to compress development schedule by increasing overall manpower; the empirical data indicates that this increases total work-years and, hence, cost. As another example a manager might limit the number of design and code reviews and incur greater risk of overlooking a mission-critical software error. The imperative of 'faster, better, cheaper' is to lift the tradeoff curves through development of better technology, methods, and processes.

In the remainder of this overview we discuss the challenges facing OSS, explain quantifiable models and their bases, and then extrapolate these models to the future. We then provide a synopsis of how NASA IT investments map to these challenges, which is expanded in subsequent subsections.

The scope and complexity of NASA missions is rapidly increasing. Much of the advanced capabilities of these missions are embedded in the flight and ground software used by those missions, hence the increase in the size of the software. The empirical data on software development cost and schedule as it relates to increasing size and complexity has been extensively studied by Barry Boehm. Boehm has developed mathematical models of cost and schedule drivers that have been statistically validated and calibrated. The models indicate a super-linear growth in cost and schedule with the increasing size of software, hence we should expect an accelerated exponential growth in cost and schedule for mission software in future years without corresponding changes in technology and methods. In Boehm's model, a main factor for this super-linear growth is the cost and time to fix unintended non-local interactions: that is, unintended interactions between separate software components and unintended interactions between software and systems.

€.#

Models

Quantifiable data on software reliability is more difficult to obtain than data on software development cost and schedule. (Indeed, some of the research projects described below have the goal of determining what data should be kept by missions so that we can develop better models). However the record of conclusions from mission failure review boards clearly indicates that unintended non-local interactions is also a main driver for fatal software errors and software-related system errors:

- MCO was most likely lost due to unit mismatch between separately developed navigation software and navigation data.
- MPL was most likely lost due to unintended interactions between landing probe touch sensor activation on deployment and variable initialization in the software for the landing phase.

- A recent Titan launch most likely failed due to the interaction between an unintended oscillation of a rocket nozzle (induced by control software) and the eventual complete loss of non-recirculating lubricating fluid.
- Ariane 501 most likely failed due to unintended interactions between state estimation software (reused from Ariane 4) and the higher velocities achieved on Ariane 5 (versus Ariane 4).

Both the empirical cost/schedule data and the record on failures are readily understandable: as the size of software systems increase (and the number of elements which interact increases proportionally) the number of potential interactions between elements grows quadratically. Tracking down these interactions is complex and difficult, fixing bad interactions without introducing new errors takes time and money, and the consequences of not fixing unintended interactions can be fatal. We thus extrapolate Barry Boehm's schedule/cost model to an analogous model for software reliability. The model is based on proportional factors of expected interactions between components as software size increases. If every one of S components interacted with every other one there would be S^2 interactions. Fortunately, the interactions are more sparse; the best calibration over many projects gives an exponent of 1.2 as indicated by growth in cost and schedule. The data also indicates that improvements in software process not only reduce the total number of errors but also the growth in errors as software size increases. For software projects with high levels of process maturity, the exponent is 1.1. This makes sense: better engineering management gives a handle on unintended interactions through better communication and coordination across the development organization, as well as better documentation.

In Figure 4-1 we show the number of predicted mission-critical errors versus size of mission software (LOC - lines of source code), on a log-log scale. We assume that the number of errors is proportional to $(S/M)^N$, where S/M is the number of components (modules), computed as the number of source lines of code divided by the lines per module. For the baseline model, we take the number of lines of code per module, M, to be 100. For this baseline model the exponent N is assumed to be 1.2. The model is calibrated with an assumption of a 40% probability of a critical software error at 100K SLOC, based on recent deep space missions. (More specifically, the vertical axis is interpreted as the mean number of expected critical software errors.) This is a conservative estimate based on recent missions including Mars Polar Lander, Mars Climate Orbiter, and Mars Pathfinder.

This model indicates that the probability of critical errors is small with systems under 100K SLOC, but grows considerably as the size grows towards what is expected of future missions incorporating advanced information technology. Cost and schedule metrics are proportional to the predicted errors under this model. The technology challenge for OSS software reliability is to develop methods for managing complexity as software size increases, particularly for future systems incorporating advanced information technology. Without improvements in methods or technology, this model predicts very little chance of a successful mission significantly beyond the 100K SLOC level. Of course, there are many examples of *commercially-viable* software systems that are much larger than 100K SLOC. However, commercial viability is a much lower standard of reliability, and in fact the first deployment of a commercial system seldom has fewer critical errors (an error that can potentially crash the system) than predicted in this graph.

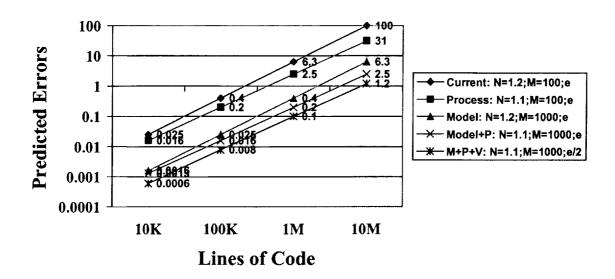


Figure 4-1. Lines of Code versus Mission-Critical Errors

Future

The rest of this section is organized according to the various strategies for increasing software reliability shown in Figure 4-2. *Managing Complexity* means reducing the slope of the line by reducing the factor *N. Scaling-up S/W Engineering (Computer-Aided)* means shifting the line over to the right by enabling developers to produce more software than the mostly manual process prevalent today. *Detecting Errors* means shifting the line down by improving the verification and validation (V&V) process. Finally, *tolerate errors* means being able to detect and recover from errors that occur at runtime. We believe that all these strategies will need to be combined synergistically in order to achieve the needed reliability for NASA's future robotic space missions.

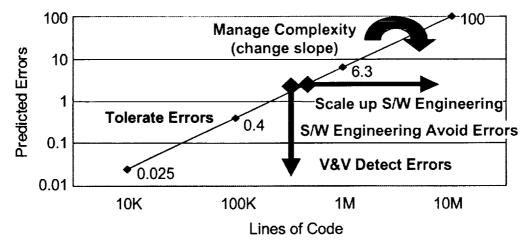


Figure 4-2. Strategies to Increase Software Reliability

4.1.2 Managing Complexity

In this subsection we describe organizational mechanisms for managing complexity, and hence reducing the expected super-linear growth in errors versus growth in software size. The first mechanism is software architecture: a framework or superstructure for developing a software system, in which the interaction patterns between subsystems have already been validated. A good software architecture will also enable decomposing verification and validation tasks, precisely because the interaction patterns between subsystems had already been validated in the framework. The second mechanism is software process: the organizational and management procedures followed in developing the software. Software process is currently the most widely used technique for assuring software quality. A good software process ensures that the development organization uses procedures for examining non-local interactions between components that have been developed separately.

4.1.2.1 Capabilities for Managing Complexity

Capability Provided by Robust and Verifiable Architectures

Until recently, deep space missions tended to be one-of-a-kind, with distinct science objectives, instruments, and mission plans. Even though missions shared many recurring tasks, such as telecommunications, commanding, attitude control, and navigation, they were spaced years apart, so software was developed independently for each mission. Software design has also been limited by available radiation-hardened flight computers, which are typically years behind their commercial counterparts in speed and memory (if there were any counterparts at all). This fostered an approach to software, highly tailored and optimized for each mission, with wide disparities between flight and ground approaches. It also limited performance and science returns, and consequently the types of missions that could be launched.

We are entering a new era of Solar System exploration. In order to enable this next generation, mission software will have to accommodate more complex, autonomous science, and easy infusion of new technologies. Yet there is also a demand for smaller, lower-cost deep space missions. Automation is essential to lowering operations cost, by easing demand on both operators and telecommunication facilities, but future efforts will also require reusable software. Unhappily though, there has been no common framework for developing mission software and little software reuse. Each mission either builds software from scratch or tries to reuse software that was never designed for reusability. This introduces unnecessary risk and cost on every project. Furthermore, increasingly complex mission software places unprecedented demands on systems engineering to specify what systems must do and on software engineering to create systems that work. While recent enormous growth in onboard computing capability has made the required complexity possible, the result is a widening gap between systems and software engineering. Bridging this gap is also a vital component of successful mission software solutions for the future.

Our challenge, then, is to design reliable software that expands mission capabilities and that can be reused efficiently and effectively in various mission scenarios. The architectural design of a system describes, at a relatively coarse granularity, the main components/modules of the system, the interfaces they expose to other components, and the way they interact to fulfill the system

9

T

U

T

9

T

requirements. It offers the capability to make and assess design trade-offs early in the development of a system, and to detect integration problems at design time. It enables verification to be decomposed hierarchically. Architectural designs can also be developed for families of products, such as software for deep-space missions, capturing commonalities across products and across different subsystems within the same product. An architectural approach therefore provides guidelines to increase reusability across product families, or during evolution of a single product.

There is no predefined level of abstraction at which architectures are best defined. In fact, architectures are typically specified as hierarchies of components thus defining several levels of abstraction. An architecture for product families may include models of components or even code for components. Parts of a system may also need to be partially specified.

In terms of verification, architecture is an enabling capability for incremental and compositional reasoning. These are "divide and conquer" techniques that may significantly increase the scalability of exhaustive verification (see Section 4.1.4.2). It may also describe or imply the properties that components must satisfy in the specific framework in which they will be introduced.

Capability Provided by Software Process

Software process is the engineering management of software design, development, test, and maintenance. Lack of adequate software process is often identified as one of the causes in mission software failures, and process improvement is one of the principle ways of improving software reliability in the near term. It is also a principle vector by which future reliability technology can be deployed. Process is required to ensure that a given project is completed on time, within budget, and with appropriate quality. Process is also the basis of repeatability and institutional improvement, because process is where institutional knowledge about the programmatic aspects of software development are formally captured and evolved. Process is how the capabilities of individuals are infused into the capabilities of the institution as a whole. As NASA undertakes the construction of ever larger and more complex software systems- both for flight and ground - process will remain important as a key success factor.

The NASA Software Strategic Plan addresses the importance of software process. Goal 1 in the plan states, "...Implement and integrate software engineering processes into systems engineering on NASA programs. ...," and Goal 3 states, "Continually improve NASA's software engineering processes to produce measured improvements in the cost and the quality of software developed for and by NASA."

A significant process capability is independent verification and validation (IV&V). This is a conscious organizational separation of the cost and schedule drivers to which development organizations must respond from the quality drivers and adherence to safe processes that are needed for mission assurance. IV&V provides an independent oversight role to assure adherence to safe practices; for NASA this is provided by the IV&V facility headquartered in West Virginia.

4.1.2.2 Technologies for Managing Complexity

Technologies for Robust and Verifiable Architectures

Software architecture technology includes languages and frameworks for the expression of system architecture, methods for the incremental refinement and instantiation of an architecture to a particular system, and methods for checking the consistency of an architectural definition both at the syntactic level and the behavioral level. Unified Modeling Language (UML) provides some of the notations necessary for expressing software architectures, though more rigorously defined architecture description languages provide a firmer foundation. At the behavioral level, compositional model checking is a technology for verifiable architectures. In compositional model checking the required system properties are decomposed into required properties of their components. The architecture provides the structure for this decomposition, and this decomposition can be verified prior to instantiating any particular component. The verification task that remains when instantiating a system according to the architectural pattern is to verify that each component satisfies its required properties, using an assume-guarantee methodology. Compositional verification in general is a "divide and conquer" technique that may significantly increase the scalability of both homogenous and heterogeneous verification methods.

Software Process Technology

The technology for software process consists of validated methods for software engineering management. This includes adapting methods to incorporate new software engineering technology. To date, the most widely accepted process guide is the Capability Maturity Model, developed by the Software Engineering Institute at Carnegie Mellon. This model measures how well a software development team operates, using accepted best practices for each phase of the development process. NASA does a good job of applying best practice processes to most of its software development projects, but there is room for some improvement. The model has 5 CMM levels; recently NASA directed each Center to achieve CMM level 3 on its software projects. A new model, CMMi, addresses process issues for both software and systems engineering, and is being adopted by some NASA centers that wish to go beyond CMM. Technology for software process includes management guides, measurement metrics, and institutional capabilities available to NASA. Technology research and development for software process is being carried out in various NASA laboratories, as well as in pilot studies.

4.1.2.3 Products for Managing Complexity

Products for Robust and Verifiable Architectures

Scalable Verification Technology for Autonomy Architectures (Ames – TRL 3 FY02)

This technology development is focused on scaling up formal verification for large (100K SLOC or more) autonomy software systems. Examples include the MDS reference architecture and the Ames Rover executive. The research is also aimed towards identifying features of architectures that make them more amenable to verification (hence the term "verifiable architectures"). Specific products include:

57

- A tool for compositional verification that interoperates with Ames' JavaPathfinder modelchecker and JavaPathExplorer runtime verification products.
- A tool that enables interactive definition (through an ADL- architecture description language) and visualization of a higher-level architecture. Behaviors of generic components can be defined through a specification language or through code fragments. Communication primitives between components can similarly be supported either at the implementation level, or at a higher level, for early experimentation with partially-specified systems.
- A tool to support assume-guarantee model-checking at the level of components. This entails semi-automatically abstracting interface behavior description from surrounding components. For parameterized architectures, this tool will support instantiation and reuse.
- The identification of architectural properties and features that enable modular, scalable verification, which can be used from requirements through system integration.

MDS (JPL - TRL 6 FY04)

MDS is a unified flight, ground, and test data system architecture that is based on best practices from various disciplines including control systems, robotics, data networking, software engineering, and artificial intelligence. Where appropriate it incorporates technologies from industry and academia. The design philosophy is based on 13 key themes, each expressing an innovative approach to solving specific problems. System state is the architectural centerpiece for information processing in MDS. This state-based architecture allows complex system behavior to be captured in a simple, straightforward design. There is no other comparable effort in the commercial or government sector.

This component-based design assimilates decades of JPL's domain knowledge and uniquely addresses several space mission needs:

- Support for planned software reuse
- Architectural support for autonomy
- Tailored for the challenging operational and communication constraints that are unique to deep space missions
- Open architecture for the infusion of new software technologies.
- Promotion of modern software development and management methods.

MDS objectives are being accomplished in a broadly multidisciplinary manner with flight-like discipline to make near-term insertion into flight projects feasible. MDS core products will include a unified architectural framework for building end-to-end flight and ground software systems. The MDS framework comprises the necessary elements for building goal-oriented, autonomous commanding and fault protection; intelligent data management and transport; integrated guidance, navigation, and control; and most other capabilities needed for mission software. The framework will be pre-integrated and pre-tested. Design patterns and tools for adapting the framework for software mission functions will be provided, and customers will also receive executable example uses of this framework running a simulated mission. The design is object-oriented, and the framework design is expressed in UML.

Software Process Products, NASA Organizations, and Institutional Capabilities

NASA Software Working Group (SWG)

This inter-Center organization has the charter "...to develop and oversee the formulation and implementation of an Agency-wide plan to work toward continuous, sustained software engineering process and product improvements in NASA; and to ensure appropriate visibility of software issues within the Agency...." The SWG provides a forum for inter-Center coordination of software process improvement, and works closely with NASA's Office of Mission and Safety Assurance and the Chief Information Officer (CIO). Recently it formulated the software quality initiative (under sponsorship of the CIO) that is under consideration for funding as a means of improving software process across NASA Centers.

High-Dependability Computing Consortium and Program (HDCC/P – Ames)

This effort started its planning phase in FY01 as a joint effort between NASA Ames, CMU, and the information technology industry. The high-dependability computing consortium currently consists of fifteen Silicon Valley companies that have entered into an MOU between NASA Ames and CMU. NASA can no longer afford to develop complex mission software from scratch, but components from commercial industry have not historically had the dependability required for NASA mission software, nor has their software development process been perceived as adequate. This joint effort with the commercial IT industry addresses the problem at its root in the anticipated future supply chain for NASA software, where the aerospace contractors become system integrators using largely off-the-shelf components from commercial IT industry.

The main objective of the high-dependability computing program is to provide an empirical basis through an experimental testbed facility for validating new processes, methods, and technology for software dependability; and then transferring these to industry and NASA enterprises. A study on open-source software processes (the 'Apache' methodology) began in FY01, experimenting with real-time embedded Java software. In FY02 NASA-specific testbeds are planned. Interns for these testbed studies will come from commercial IT industry and NASA enterprises.

Develop Software Products (DSP- JPL)

In response to the NASA directive that each NASA center achieve CMM Level 3 process maturity, JPL is initiating the Develop Software Products processes (DSP). The objective of DSP is to develop directive and guideline process documentation that aggregates the core ideas in existing documentation and organizes it in a manner that makes clear its compliance with the CMM. The new organization will clearly differentiate between policy and guideline; make it easy for all users to find what they need in order to perform their work; and facilitate evolution of the policy and guidelines. JPL's Center for Space Mission Information and Software Systems (CSMISS) is developing a number of best practices and example processes and procedures that comply with DSP.

Software Inspections and Reading Techniques (JPL and GSFC)

Reading of products such as code, in conjunction with inspection or walkthrough meetings, is a proven verification and validation technique. However, these techniques must be continuously assessed and improved. This activity is piloting an integrated, full lifecycle approach to readings and inspections, and assessing whether new reading techniques that have been validated under laboratory conditions can be applied effectively within NASA. This research builds on existing work at JPL and within the SEL at GSFC.

Component Identification for Safety, Reliability, Maintainability, and Quality Assurance (GSFC – Software Assurance Technology Center)

Early detection of safety critical components is important to allow for additional monitoring and testing throughout the lifecycle. Identification of these phrases is currently done by a laborintensive manual search, possibly missing some critical components. This project is developing a process that will use key phrases and words in the requirements document to identify potential areas of safety critical software. Early identification is essential for cost-effective safety measures.

Principal Components of Orthogonal Object Oriented Metrics and Data Collection for Software Quality (GSFC)

There is a critical shortage of useable data sets on software quality that are necessary for rigorous, statistically-based and meaningful software quality research and subsequent software process improvement. NASA projects (specifically development projects) lack criteria that specify a minimal set of data to be collected in order to support meaningful research for software quality. This effort is improving software reliability though capture and analysis of focused effort data as well as increasing software quality by means of expanded defect data and techniques such as orthogonal defect analysis and butterfly modeling. Based on independent data sets from object-oriented development projects, the mathematical principles of data reduction are applied in order to identify intrinsic, orthogonal factors. This will improve reporting by combining several metrics into smaller, optimal sets; resulting in reduced effort for data collection, greater understanding, and increased metrics usage.

4.1.3 Scaling Up Software Engineering: Computer-Aided Software Development

The capabilities, technologies, and products described in this subsection shift the cost, schedule, and expected error curves to the right by raising the level at which software is designed, developed, and maintained. For example, experiments have shown that programming at the specification level rather than the level of conventional programming languages results in a 40:1 expansion of software (measured by function) that can be done by individual programmers. This means not only nearly two orders of magnitude improvement in cost and schedule, but also that the non-local interactions are greatly reduced because each individual is able to keep track locally of a much larger amount of software. Errors that occur due to miscommunications between developers are significantly reduced. Furthermore, the process of detailed implementation and optimization tends to spread and diffuse design information throughout the code, so specifications themselves are more coherent and localized than code.

Due to the mission-critical nature of portions of NASA software, it needs to meet standards similar to safety-critical software certification. Traditionally, certification has been done by following mandated processes for software development and intensive manual procedures for review and testing. These can be costly and introduce schedule delays. Conceptually, automatic design synthesis and automatic program synthesis through automated reasoning (described in this subsection) is itself a rigorous development process. However, just as in manual development, this process needs to be documented and checked through some type of review. A technology that can replace some portions of manual review is automated, product-oriented certification, in which algorithms process source or object code line-by-line to check compliance with safety properties. Traditionally this has been done with low-level properties such as array bound checks. Automatic synthesis enables checking higher-level domain properties by generating information needed to check these properties as a by-product of the synthesis procedure. In this subsection new technology for domain-oriented certification is described.

4.1.3.1 Computer-Aided Software Development Capabilities

Design-Level Synthesis and Analysis Capabilities

 $\overline{\mathbf{\nabla}}$

 $\mathbf{\nabla}$

Ú

Ū

¥7

U

E/

U

U

 $\mathbf{\bigcirc}$

Ū

 $\mathbf{\Theta}$

S

57

U

V

U U U

Despite the fact that the virtues of carrying out detailed, high-level software design (reduced cost and reduced software errors) have been recognized for some time, most software projects within NASA do not produce detailed design documents as part of their development. Documentation of complex software systems is often incomplete, inconsistent or missing, and abstract designs of the systems are non-existent. A likely reason for this is that software designs are difficult and time-consuming to produce accurately. However, studies have shown that the existence of faithful software designs can significantly reduce both software cost and the risk of software hazards. A capability to leverage these advantages is the development of automated tools and techniques for aiding NASA software engineers to accurately and efficiently develop models of mission software systems.

A number of high-profile projects within NASA are now following software processes associated with modern software design and modeling languages such as UML. These processes, in use on the MDS development at JPL and Space Shuttle software at the United Space Alliance, advocate an iterative development process whereby requirements, design, and code are continuously updated and refined to maintain their consistency.

Automatic Program Synthesis (APS) Capabilities

APS is the capability to automatically generate production-quality code from high-level input specifications close to domain expert's formulation of requirements and design. For mission-critical code, this is best done through a process of automated reasoning that is analogous to humans carrying out a careful, step-by-step development process (i.e., structured programming) rather than ad hoc algorithms. For optimal performance, APS is tailored to specific, NASA-relevant application domains such as astrodynamics, state estimation, and model-based data analysis. The capability of automated reasoning to automatically generate high-quality code also includes the following features:

• Synthesis of extensive documentation and explanations of the code.

- Automatic consistency check of code with specification.
- Check of all assumptions (in specification or implicit) during synthesis. Assumptions used in code generation are explicitly called out in documentation, or checked during run-time.
- APS enables fast exploration of the design space during early stages of the software process, thereby not only ensuring that the generated code meets the requirements specification but also that the requirements specification and the design are what is intended.

APS can address several important NASA needs with respect to software development. Software related mission failures, like the Mars Climate Orbiter (mismatch of physical units) or the Mars Polar Lander (where state estimation software did not properly process and check touch sensor data) demonstrate the need for a concise and rigorous software development process and technology. APS achieves this through automated reasoning that rigorously implements the process of iterative refinement, where a specification is incrementally transformed into code using mathematically-justified steps. The capability of APS to automatically ensure consistency within the code (e.g., on units, coordinate systems, and frames), and to generate detailed, concise documentation with all assumptions called out addresses some of the above issues. APS also substantially supports highly iterative lifecycles with fast turnaround times, because production-style code can be resynthesized after a change in the specification within a matter of minutes. Automatic code generation can provide large leverage factors, especially in application domains with high algorithmic complexity, such as state estimation or data analysis. The leverage results from three facts:

- Code generation starts from compact and fully declarative problem descriptions (e.g., statistical models) which are much easier and faster to understand, write, change, and validate than the corresponding programs.
- Code generation encapsulates domain knowledge and sophisticated algorithms. It thus reduces the level of expertise required to develop programs. This allows scientists to directly develop customized production-quality code.
- Automatically-generated programs are consistent with the underlying problem description. This allows a rapid exploration of the design space without the risk of introducing programming errors.

NASA-funded projects have shown that leverage factors of 40:1 (between C++ code and problem specification) can routinely be achieved.

Capability for Domain-Specific Certification

The capability to automatically review code for low-level safety properties has existed in commercial products for several years. One example is checking for memory leaks (e.g., Purify), other examples include low-level resource properties (adequate memory, stack, speed), and safety properties about memory and numerical operations. Memory properties include checks for out-of-bounds array accesses and dereferences of pointers to deallocated storage; numerical properties include overflow, divide-by-zero, and square roots of negative numbers. These code review algorithms are typically based on static analysis, which generally scales well and can find many types of software errors

NASA has many applications where software for specific domains is developed, such as precision entry, descent, and landing deep space communication, and deep space navigation. Domain-specific certification technology provides the capability of automatically reviewing code for compliance with higher-level, domain-oriented properties. Examples of these properties include consistent use of coordinate systems and coordinate frames; consistent manipulation of numeric variables representing physical quantities with defined dimensions and units; numeric stability; and various types of pre/post conditions checks at specified locations in code. Some properties are difficult to check without annotations, such as invariants, on the program code. If the program is generated by a synthesis system, the synthesizer can often supply these annotations; thus, there is synergy between software synthesis and certification. Furthermore, the synthesizer can generate a proof that the generated code meets certain properties; the proof is then checked by the code review system, which we call the certification engine. This greatly extends the types of properties that can be automatically reviewed.

Technology for Design-Level Synthesis

Automated reasoning can provide tools to support an iterative development process whereby requirements, design and code are continuously updated and refined to maintain their consistency. This process, when done manually, requires a great deal of effort from the project team and is error-prone. When software development schedules inevitably get compressed due to hard deadlines, the effort is typically abandoned.

Automated reasoning tools can synthesize software design models automatically from requirements, and provide automated checking of requirements throughout design/code iterations. UML is a typical target for this technology because of its widespread use within NASA, but the technology is applicable to modeling languages in general.

Technology for Automatic Program Synthesis

Tools for modeling and simulation (e.g., MatLab and Simulink) are used in many projects during the early stages of development. Development environments (like MatrixX or ControlShell) are supposed to cover the entire development cycle from modeling through design to automatic generation of code. These systems seem to be very convenient for supporting the rapid development of early prototypes. However, these tools have some shortcomings (especially with respect to automatic code generation) that can be addressed by automatic program synthesis based on automated reasoning. A typical shortcoming is that the levels of specification and generated code are relatively close. This means that the leverage factor is relatively low in the sense that many details have to be present in the specification. Furthermore, problems turn up when the generated code needs to be integrated with other software. Because these code generation tools do not generate justified, well-documented code (with meaningful comments going beyond boiler-plate text), manual adaptation and safe integration is difficult. Also, no information is present to trace between specification and code, which is an important prerequisite for code review and certification. This leads to a pattern, often encountered in practice: the tools are used for early stages and prototypes. However, for the production versions, code must be manually written, and maintenance and adaptation of the code must be done manually.

Deductive program synthesis is an automated reasoning technology for formally generating programs from high-level specifications of the program's behavior. It has been demonstrated that deductive synthesis technology can be used to successfully generate high-quality code for restricted domains. For each domain, a specification language describes the key concepts in that domain (e.g., sensor characteristics, distributions and their associated means/variances) and the relationships between them. The specifications form an abstract mathematical model. Each domain also contains an underlying domain theory consisting of axioms that specify key properties of the domain (e.g., matrix multiplication is associative, a matrix equation can be linearized for small perturbations using a truncated Taylor series). Deductive synthesis combines the axioms from the domain theory with the specification to generate implementation code. This process is formally grounded in logic and hence the generated code can be formally traced back to the specification by retracing the logical inferences that were applied. In essence, the domain theory formalizes how programs should be built up in the particular domain. The domain theory explicitly calls out domain assumptions that otherwise might be left implicit in handwritten code. The synthesis process also has the ability to generate alternative implementations depending on whether certain assumptions can be shown to be satisfied. Additional support for machine-supported certification and V&V is automatically provided by the synthesis system in the form of annotations for proof-carrying code, or the generation of testdata. Because of the power of automated deduction, the gap from specification to generated code that is bridged by the synthesis system can be much larger than that found in traditional development tools. This means that the specification can be written in a much higher, more abstract and more problem-oriented way.

Y

T

Technology for Domain-Specific Certification

Technology for automatic code review and certification is usually based on some type of automated theorem-proving or proof-checking. For simple types of properties the logic of the analysis is comparatively simple, and weak forms of checking are adequate. Static analysis refers to a broad class of algorithms including techniques used in compilers, where the analysis is done with logics for simple mathematical domains such as lattices. Within static analysis, type inference is a well-researched family of algorithms with attractive computational properties. The complexity of automatic code review depends on the property being checked. In the extreme case, some properties of a program are impossible to check algorithmically – for example, the termination of a program is undecidable. However, the complexity of automatic review can be considerably reduced if additional information is supplied to the checking algorithm.

The technology of proof-carrying code has a number of components in its architecture. The basic idea is that along with source or object code, a complete proof of desired properties is provided. The proof is then checked against the code in a separate step by a comparatively simple and trusted proof-checking algorithm. This checking can be done at a later time, for example, when mobile code is loaded into the execution environment – so even if the code is tampered with, or the execution environment does not comply with the assumptions under which the code was generated, the checker can detect the inconsistency. For checking object code, we also need an annotating compiler, that is, a compiler that produces proof-like annotations into generated object code.

For domain-specific certification, it is helpful to have the flexibility to easily use different logics. Rewriting logic is a universal logic, in the sense that other logics can be easily implemented in it, both syntactically and semantically. Membership equational logic additionally provides support for types and type inference, a crucial technical aspect for certification.

4.1.3.2 Products for Computer-Aided Software Development

Products for Design-Level Synthesis

UML Synthesis Tool (Ames)

This system automatically synthesizes software designs from requirements documents. Specifically, the underlying algorithms generate highly structured statechart models from requirements expressed as behavioral scenarios annotated with additional constraints expressed in a simple logical language. The system maintains the consistency of software models with their associated code as the code undergoes maintenance or extensions. Extensions are under development for checking automatically if two versions of a software class hierarchy are structurally equivalent. In addition, the infrastructure for reverse engineering statechart models from existing legacy code using related algorithms is being developed.

Requirements UML Tool (RUT) (GSFC)

A set of procedures for capturing and managing system requirements that incorporates UML use cases. The tool under development analyzes UML use cases and can assess the quality of individual use cases, detect sources of software risks, produce software metrics, and identify areas in use cases that can be improved.

Products for Program Synthesis

Amphion-NAV (Ames – TRL 4 FY01)

GN&C is a critical software-enabled capability for OSS. Costly mission failures (Ariane 501, MCO, MPL) often originate in errors in the state-estimation component of GN&C. Better methods for generating reliable state-estimation software are needed. Amphion-NAV automatically generates geometric state estimation code used on aerospace vehicles, and also produces extensive documentation linking the code to the design-level specification. It has been successfully demonstrated generating a suite of graduate-level examples such as Kalman-filter software for INS-GPS systems. It is currently being scaled up to generate real-world NASA examples such as Mars precision EDL software and rover navigation software. It is targeted to support GN&C engineers by enabling them to rapidly explore the design space (including accuracy versus computational performance) of state estimation software, and producing production-level code.

AutoBayes (Ames - TRL 4 FY01)

AutoBayes automatically generates customized data-analysis programs from statistical models formulated as annotated Bayesian nets. AutoBayes follows the schema-based deductive approach to synthesis, i.e., programs are generated by exhaustive, layered application of schemas.

AutoBayes' schema library comprises schemas corresponding to generic versions of well-known statistical and numerical algorithms, e.g, expectation-maximization and Newton-Raphson; the schema formalization of these algorithms increases the flexibility compared to a standard component-oriented formulation. AutoBayes has already been applied successfully to a large number of benchmark problems, including model-based clustering and changepoint detection. Case studies have been done on OSS data such as gamma-ray burst data.

-

÷,

÷.

Automatic Code Generation for Concurrent Systems (GSFC-SEL)

Algorithms for automatic generation of code for highly concurrent systems have been developed, related to agent software. These algorithms accept high-level English-language descriptions, convert them to a formal specification, and from that generate efficient implementations in a practical programming language.

Products for Domain-Specific Certification

Commercial products for automated code review of low-level properties include PolySpace, which checks for seven types of potential run-time errors using a sophisticated static analysis engine and Purify – best know for flagging potential memory leaks. Compaq has developed the extended static checker, which uses a small number of user-supplied annotations to check for properties in Java programs.

Certifiably Correct Code (Ames - TRL 3 FY01)

This product is synergistic with the automatic program synthesis products developed at NASA Ames. The synthesis systems generate annotated code that is then checked separately by the certification checker for compliance with domain-oriented properties. A prototype system that checks code for compliance with safe geometric calculations (e.g., coordinate frame consistency) has been demonstrated built on top of Maude (from SRI). Maude is a system that implements both rewriting logic and membership equational logic efficiently, being able to do up to 3 million inferences per second on standard PC platforms. Since the complexity of domain-specific certification for many properties grows linearly with the size of the program, this provides a scalable technology for domain-specific certification.

4.1.4 Verification and Validation

Verification and validation are methods and technologies for detecting software errors prior to operational use. These methods can be deployed in all phases of software development, for requirements definition through testing and maintenance. Design/code review and testing have historically been the principle methods for V&V but, by themselves, won't be adequate for more complex future software whose combinatorial explosion of potential execution paths exceeds the capability of unaided human reviewers or of testing facilities. This subsection describes automation technology for V&V focusing on two principle capabilities needed by NASA: (1) behavioral verification, which systematically checks the behavior of a complex software system for compliance with required properties, and (2) autonomy software verification.

4.1.4.1 Verification Capabilities

Behavioral Verification Capabilities

Software that doesn't branch or contain non-determinism is relatively easy to test, as there are a limited number of execution paths. This type of software is epitomized by time-stamped unconditional sequences. As the branching structure of a program increases, and it reacts to the external environment or to other threads, the combinatorics of the number of possible executions becomes prohibitive to test exhaustively. Many of the future IT technologies being developed by NASA are characterized by software with high levels of branching, high degrees of reaction to non-deterministic environments, and multi-threaded execution. There is a progression from time-stamped sequences, to conditional sequences, to rule-based autonomy, agents, and model-based autonomy. Testing can cover only very small portions of the number of possible executions as we move forward in the future in this progression.

Technology is needed that is capable of verifying the behavior of complex software, augmenting traditional methods of testing and software inspection. Specifically, we need to verify that a software system conforms to properties that ensure safe and correct operation – such as the lack of deadlock or race conditions (which occurred on Magellan and MPF), conformance to invariants and flight rules formulated as temporal constraints. This subsection focuses on behavioral verification of complex software in general, while subsequent sections focus specifically on autonomy and agent software. Capabilities of behavioral verification include the following:

- Checking of reactive multi-threaded software for conformance to specified properties.
- Checking of assertions, deadlocks, invariants and temporal properties
- Generation of error traces that exemplify a software error when the software doesn't conform to specifications.
- 'Push button' automatic verification technology.
- Analysis of human-machine systems, where the human is modeled as a software agent in a highly-interactive loop with a software system.

Autonomy Verification Capabilities

Autonomous system software operates with infrequent and severely-limited human intervention to control complex, real-time, and mission-critical processes over periods of months or years in poorly-understood environments. Autonomous control systems are being designed that have a wide range of behaviors in order to respond flexibly to situations and environments whose attributes cannot be completely predetermined in advance. In contrast to previous space systems where the onboard controller ran open loop, with the feedback loop completed on the ground, in autonomous control systems the feedback loop is completed onboard. An analogy can be made with lower-level control functions such as attitude control that are already managed onboard. However, the verification methods that are appropriate for quasi-linear and continuous control problems such as attitude control are not applicable to the discrete and discontinuous control functions addressed by the next generation of autonomy software.

0

The flexibility and power of autonomous controllers requires a departure from standard software V&V techniques. Because autonomous controllers adjust continuously to their changing and unpredictable environment, they cover a far greater spectrum of situations than traditional controllers do. This provides more capability—particularly for long-lived systems operating over extended timeframes autonomously—but also dramatically increases the size of the verification task. Autonomous systems also feature more advanced software artifacts, with multiple interacting components some of which are based on artificial intelligence. This increased size and complexity makes traditional V&V approaches based on testing very costly and inefficient. Improved V&V technology is a critical prerequisite to ensure that those controllers are reliable.

4.1.4.2 Verification Technologies

Behavioral Verification Technology

The technology for behavioral verification of digital hardware has already been developed and provides a base for the scaling of this technology to behavioral verification of complex software. The use of this technology by digital hardware designers has become widespread after the Intel Pentium floating-point error in 1994— an error in the floating point subsystem of the Pentium chip that went undetected even after massive amounts of testing. This error ultimately cost half a billion dollars, and spurred the adoption of techniques for mathematically-based verification of digital hardware to augment testing and simulation. The mathematical basis for this technology is based on automata theory and symbolic logic. Because software has a much larger state space than digital hardware (roughly speaking, the difference is the state space of subsystems of a microprocessor versus the state space of a microprocessor with a full complement of software loaded into ROM and RAM), no one technique is sufficient by itself. To scale up to behavioral verification of software, the following technologies must be used together synergistically.

Model Checking

Model-checking is a general-purpose verification technique for analyzing models of reactive systems, and is especially powerful for analyzing distributed or multi-threaded systems. Explicitstate model checking involves generating an explicit representation of the state space of a system. Model-checking technology is being developed for application to modern objectoriented programs. Rather than drive individual executions of a program, as in testing, model checking verifies properties by searching through the state space of possible program executions. Under active investigation are all aspects of model checking algorithms including memory and speed optimizations, novel search heuristics, as well as parallel and distributed model-checking algorithms. While model checking in itself is a fully automatic operation, the task of turning a system into a model suitable for model checking can be labor-intensive and error-prone. To allow the widespread use of model-checking techniques by the system developers who need them, this task must be automated as much as possible, ideally creating the illusion that the verification applies directly to the original system. To achieve that, the model checker must be able to handle the source representation of the system, possibly through an automated translation. Furthermore, any abstraction techniques needed to scale the system down to a tractable complexity should be likewise automated.

Program Abstraction

Program-abstraction technology supports the simplification and reduction of programs to enable more focused and tractable verification. The technology is based on the theoretical framework of abstract interpretation, which provides strong guarantees about the relationship between verification results on abstracted programs and the behavior of the real programs. Technology development is focused on techniques for abstracting object-oriented programs.

Static Program Analysis

Static program analysis technology consists of several classes of algorithms that construct and analyze graphs that represent static dependencies within programs. Applications of this technology are in program slicing, control flow analysis, concurrency analysis, points-to and alias analysis. Static analysis information can be useful in optimizing and refining model-checking and program-abstraction techniques.

Environment Modeling and Generation

One of the steps in behavioral verification is constructing a model of the environment to which the software reacts. Model checking applies to a closed system. In order to check a reactive system such as an autonomous controller, that system must be completed with a simulated environment with which it will interact — in much the same way as testing requires a test harness. The environment must reproduce the different possible stimuli that the system will possibly meet when in operation, as alternative choices that the model checker can explore. Technology is being developed to support modeling of complex non-deterministic environments. Environment models are constructed using a combination of special object-oriented methods to support non-deterministic choice, generic reusable environment components and environmental constraints specified in linear temporal logic.

Human/Computer System Analysis

Human/machine interactions are a common source of critical software-related errors. The technology for environment modeling can be extended for modeling the incorporation of human actors into system models containing actual software. This technology consists of specialized static analysis and program abstraction techniques.

Autonomy Verification Technology

Autonomy verification technologies need to address the combinatorial explosion inherent in the wide spectrum of potential behaviors of autonomous systems, particularly for model-based autonomy. A model used for model-based autonomous control captures all the information related to its specific application into a well-scoped, abstract, declarative representation — it is the abstract program that is executed, albeit in a convoluted way, by the generic MBR engine. This is very different from a controller implemented using a conventional programming language, where that information would be scattered through the program code. The availability of such a model opens interesting opportunities for formal verification, particularly model checking.

 \mathbf{r}

Symbolic Model Checking of Autonomous Systems

Past experience has shown that models used in autonomous control are generally well-suited for symbolic model-checking techniques (explicit state model-checking technology is described in the behavioral verification subsections above). Rather than exploring every single state, symbolic model checking manipulates whole sets of states at once, implicitly represented as the logical conditions satisfied by those states. These conditions are encoded into data structures called Binary Decision Diagrams (BDDs), which provide a compact representation and support very efficient manipulations. Symbolic model checking can address much larger systems than explicit state model checkers (10¹⁶⁰ states and more), though the size of the generated BDDs can become a limiting factor. Though original BDD-based model checking applies to finite, discrete models only, extensions have been studied and implemented to analyze timed models and hybrid models (mixing discrete and continuous aspects). Symbolic model checking requires a representation of the verified system in terms of logical constraints, which is typically easy to extract from the declarative models used for autonomous control.

Exhaustive analysis using symbolic model checking can be used to answer different questions about the analyzed model. First, specifications of the controlled system can be formalized and checked to verify that the model adequately represents that system. The model can also be checked for intrinsic sanity conditions, such as absence of ambiguity or inconsistency. Since the model is separate from the MBR engine that peruses it to achieve autonomous control, one cannot truly verify on the model alone that proper control will be obtained. Nevertheless, some necessary conditions can be usefully checked, for example to show that a path to a given operational condition exists from any state.

Verification through Controlled Execution

An autonomous controller is a complex program driving a complex system, which can only be partially captured by the formal reasoning on the abstract model. Feeding a verified model into a sound reasoning engine may fail to achieve the desired control, because of incomplete strategies used by the controller in order to improve response time, or because of aspects of the physical system not covered in the abstract model. Simulation or testing is still needed. Automated state-exploration techniques derived from explicit-state model checking can be used to simulate large state spaces in an optimized way and automate the exploration of wide ranges of alternative scenarios. Starting from the real controller program, embedded into a software harness that simulates its environment, we can instrument both the controller and the harness to allow an external verification program to control their execution: select among alternative environment responses in the harness, control the order of execution of the different components, save, restore, and compare states of the whole system. Given all these capabilities, the verification program can apply an explicit-state model-checking algorithm to the real program, backtracking between alternative paths and detecting loops, without requiring re-initialization before each new sequence.

4.1.4.3 Verification Products

Behavioral Verification Products

Java PathFinder (Ames – TRL4 FY01)

Java PathFinder is a model checking toolset for Java programs. JPF consists of a modelchecking engine and a custom Java Virtual Machine that is optimized toward memory efficient model checking. JPF also contains static analysis and program abstraction capabilities.

Generic Verification Engine - C, C++ (Ames – TRL2 FY01)

Ames is currently designing new products to support model checking for other programming languages. This will be done by providing language-specific front ends and virtual machines that interface to the JPF model-checking engine framework.

Bandera (Kansas State University – TRL4 FY01)

The Bandera program analysis toolset from Kansas State University was developed with financial and technical support from NASA Ames. Bandera provides property specification and management capabilities, program slicing and abstraction and model-generation capabilities for several off-the-shelf model checkers, including Java PathFinder.

Enhanced Process Algebras (GSFC-SEL)

The theory of process algebras can be extended with a model of true concurrency. This, together with an associated support tool (model checker) could be a significant contributor to mission assurance, via improvements to flight software verification & validation. They would improve the ability to specify and predict the dynamic behavior of mission-critical software at design time, and will thus produce safer, more reliable computer-controlled systems. By detecting design flaws early, the approach has the potential to prevent costly redesign or, worse, deployment of faulty systems. By separating truly concurrent actions from arbitrary interleavings in the model, the technique would allow software engineers to clearly distinguish between behaviors that are genuine design features and those that are mere artifacts of their model.

Automated Testing Techniques (GSFC)

Formal specification techniques have shown themselves to be useful in generating test cases for complex systems. Typically, 90% of tests cover less than 5% of the code. Techniques based on formal specifications can greatly improve coverage and reduce testing efforts. However, most existing techniques do not work well with systems that have great amounts of interaction between components and strict timing constraints. This work extends existing techniques and devises others that will be applicable to these classes of systems.

Autonomy Verification Products

MPL2SMV (Ames/CMU TRL5 FY01)

This translator from Livingstone models to SMV converts models used in the Livingstone diagnosis system to the syntax used by the SMV symbolic model checker. Specifications to be verified are expressed in terms of the Livingstone model and are also translated. Templates for common specifications are supported. This tool allows Livingstone users to use SMV without being exposed to the syntax of SMV. Experiments with the ISPP controller have demonstrated exhaustive analysis of models with 10^{55} reachable states. SMV seems to be the obvious tool for this problem for a number of reasons. First of all, it is based on so-called synchronous automata execution, meaning that all automata execute in a lock-stepped manner (in each transition all automata move), whereas this is not the case for most other model checkers. Livingstone models exhibit synchronous behavior. Second, SMV's underlying algorithm is based on BDDs, a symbolic technique that has proven to be extremely powerful and superior to other techniques falling within the synchronous paradigm. Finally, properties are stated to SMV in CTL, an expressive branching time logic allowing many advanced properties to be stated such as safety properties and liveness properties. Expressing a property in the CTL temporal logic used by SMV is a subtle task, even for V&V experts. To shield the Livingstone programmer from this complexity, the translator provides higher-level constructs that refer to Livingstone concepts. Such constructs include pre-defined specification patterns for generic classes of properties (consistency, state reachability) and auxiliary variables describing the model's global state (number of failed components, number of commands issued). These constructs could be used for specifying flight rules in a formal way so that they can be checked automatically.

-

- 7

J

J

Livingstone PathFinder (Ames - TRL2 FY01)

This product is based on closed-loop verification through explicit state model-checking applied to the Livingstone diagnosis engine. It uses Livingstone both as the unit under test and as the simulator in the testbed. This provides a major increase in accuracy of the verification results, since no translation or abstraction of the verified system takes place, as compared to MPL2SMV. While analysis of models alone with SMV can identify potential causes of incorrect diagnostics, analytic simulation of complete applications actually checks that Livingstone does the right thing. On the other hand, real code execution precludes symbolic analysis, so the search space has to be narrowed down to a tractable range, typically by focusing on a few typical mission and failure scenarios.

Plan Model Verification (Ames – TRL 2 FY01)

This product encompasses verification technology for model-based planning and scheduling systems. The product will ensure that all plans that can possibly be generated for an application domain satisfy given conditions, such as safety of the mission system. The principal technology is model-checking: the main idea is to transform a planning and scheduling application into a formal specification that can be directly used by a model checker to prove properties of the application and, in turn, validate the planning and scheduling models. Another technology used in the product is automated testing. For the testing part, we automate and expand the analysis technique that was performed manually during DS1 RAX. Such analysis is based on identifying

parameter-based equivalent classes of intervals and generating test cases for each of the intervals. Identifying such equivalent classes of intervals reduces the number of test cases while achieving full coverage. For projects involving the development, use or testing of autonomous planning and scheduling systems, we expect this product to reduce the time required to build and validate the planner by over 50%.

Plan Checking Through Lightweight Formal Methods (JPL TRL05 FY01)

Lightweight formal methods are characterized as having an application cost that grows no more than linearly with the size of the problem, and that employ automation to relieve the human user of some burdensome, tedious, analysis task. The advantages of the automation are that it makes for a reliable and repeatable component, as well as the time savings themselves. Lightweight formal methods (e.g., automatic generation of test oracles) were initially applied in some pilot studies of various simple analysis (internal consistency/completeness) of custom spacecraft documentation (design documents, and test logs). Successes here led to the extension of the ideas, to double-check the outputs of an AI planner for adherence to flight rules. In testing parlance, this became a "test oracle". This work illustrated aspects that are perhaps recurring in lightweight formal methods in general: judicious use of automation translation between formal notations; building a core analysis capability, then extending it opportunistically; using pilot studies to predict cost and feasibility; inventive use of analysis methods - e.g., use of a database like capability to serve as analysis reasoning component; partnership between domain expert and analysis expert.

Formal Specification of Agent-Based Systems (GSFC)

Quite a number of software applications within NASA now involve the use of intelligent agents. Unfortunately, as these systems become more and more complex, the interaction (and, often, interference) between different agents is not always clear. While agents often must intentionally compete for resources in order to find the best possible solution, sometimes the result is undesirable. The problem is exacerbated by the fact that these systems are all but untestable, as a system that truly exhibits intelligent behavior is not likely to repeat the same execution pattern on a subsequent "run." Along with Code 588, we are looking at ways of developing reliable agent-based systems by application of various formal specification techniques.

4.1.5 Error Recovery

C

 $\mathbf{\nabla}$

Ú

U

 $\mathbf{\nabla}$

 ∇

 \sim

U

V

 $\overline{}$

U

V

U

マモ

U

E

C

U

 $\mathbf{\nabla}$

U

 $\overline{\mathbf{v}}$

U

 $\overline{\bigcirc}$

U U

U U U Runtime error recovery is the last line of defense for reliable software, for errors that escape detection during V&V and testing. Space mission vehicles are characterized by tightly-coupled systems with complex interactions. This can lead to seemingly minor software faults at runtime, such as an overflow in non-critical guidance software for the Ariane 501, cascading into a mission failure. A remedy is to provide fault tolerance or fault detection and recovery capabilities for the software itself – a capability that has been standard for hardware faults for decades. However, there are characteristic differences between hardware and software: for example, redundancy is one method for handling hardware faults, but since software faults originate as design errors, simple redundancy is ineffective. There are also differences in terms of the phase of flight. For faults that occur in the quiescent cruise phase, a minimalist safing mode with ground-based bug detection, patching, and reboot has worked historically, though at

3

T

J

Y

-

the cost of increased mission staffing. However, during critical phases of flight, such as during the execution of a landing sequence, there is no time for a reboot controlled from ground.

In this subsection we describe current NASA IT investments in runtime software fault detection, but recommend that more investment be made in software error recovery.

4.1.5.1 Runtime Monitoring

Runtime Monitoring Capability

Runtime monitoring compares the runtime execution of a software system against a model of correct program behavior. A model of correct behavior can be a high-level requirement specification stating temporal relationships over time, such as flight rules for a spacecraft. Models can also be software-specific, such as deadlock freedom in concurrent programs. If the expected behavior specified in the model is violated, proper action can be taken instead of having the error blindly propagate. In some cases, event traces indicative of an impending error can be detected and action taken prior to the error occurring.

Runtime Monitoring Technology

A technological challenge for run-time monitoring is the trade-off between sophisticated monitoring capabilities and the limited computational resources onboard spacecraft. Another challenge is to generate instrumentation of the code – the software equivalent of hardware sensors. Manual generation of instrumentation is time-consuming and error-prone. The following technologies, still under active R&D, are needed for runtime monitoring:

- Automated code instrumentation from specifications.
- Interface technology that receives signals from instrumented code and produces the event traces needed for monitoring.
- Efficient monitoring technology that does not interfere with the expected run-time performance of the monitored system.

Runtime Monitoring Product

PathExplorer (PAX – Ames, TRL 3 FY01)

PAX consists of three main modules: an instrumentation module, an observer module, and an interconnection module that ties them together through the observed event stream. The instrumentation module performs a script-driven automated instrumentation of the program (or programs) to be observed. The instrumented program, when run, will emit relevant events to the inter-connection module, which further transmits them to the observation module. The observer may run on a different computer, in which case the events are transmitted over a socket.

The observer receives the events and dispatches these to a set of observer rules, each rule performing a particular analysis that has been defined in the model. Generally, this modular rule-based design allows a user to easily define new runtime verification procedures without interfering with legacy code. The rules are divided into two kinds:

- Specification-based rules. Such rules refer to a high-level requirement specification of what the expected program behavior should be. The specification is written in some formal language, representing either some form of temporal logic or some form of state-machine language such as UML state-charts. The language may have a graphical representation making writing such specifications intuitive. Such rules are good for stating domain-specific properties about a software system.
- Algorithm-based rules. Some rules are not easily stated in a formal logic and need formalization in a complicated algorithm. Some examples are general rules for detecting deadlock and data-race potentials in concurrent programs. In order to find such deadlock potentials, one needs to analyze the order in which locks are taken by various threads, and this is more easily expressed as an algorithm.

4.2 Highly-Robust Autonomous Systems

In order to accomplish the next generation of challenging missions, NASA must develop highly autonomous systems capable of making critical decisions independently of human operators, as well as mixed-initiative ground-based systems that work in collaboration with humans to support missions. Current missions are accomplished using a combination of direct human control and preprogrammed "canned" responses. This approach sets a strong boundary on what we may accomplish in the future due to communications delays, light speed constraints, mission complexity, and cost. Future missions need to operate under circumstances in which direct human control is often impossible, impractical, or too expensive. Examples of such missions include the robotic colonization of Mars, Sensorweb, a Europa submarine and, ultimately, an interstellar probe. Autonomous systems capable of independent decision-making will enable these missions by maintaining vehicle health and safety, accomplishing complex science and mission goals, and adapting to changing circumstances or opportunities.

4.2.1 Robust Autonomy Technologies

Autonomy focuses on techniques that allow a spacecraft or system to react to uncertainties within the environment in a robust fashion while attempting to achieve a set of high-level goals or objectives. Autonomy can be subdivided into the following broad classes of capabilities:

- Health management
- Planning and scheduling
- Autonomy architectures
- Collaborative and coordinated decision making
- Learning and adaptation
- Intelligent sensing and reflexive behavior
- Robust execution.

In all of these areas, systems are being developed both within NASA, and in the larger research and industrial communities. NASA's mission challenges, however, are often quite different from those encountered in other contexts. First, NASA requires extremely high levels of autonomy

CHAPTER 4. NASA INFORMATION TECHNOLOGY RESEARCH AND DEVELOPMENT

3

T

-

T

T

-

T T

within unknown environments. Second, the devices being developed often cannot be fully tested until they are deployed at which point they must already be fully operational. Finally, NASA is often developing one-of-a-kind devices that have unique mission goals and objectives. Because of these requirements, it is critical to develop techniques that facilitate the rapid development of customized autonomy software that leverages the knowledge of the designers and the domain experts whenever possible. In addition, the software must be able to adapt to changes within the environment and to the performance of individual components. The ability of the system to adapt is particularly important for long-duration missions in which component degradation is inevitable.

A number of general technologies for achieving autonomy are described below. These technologies provide a framework within which capabilities of autonomy can be realized in space systems.

4.2.2 Health Management

This technology consists of a process for (1) determining that a system is in a fault or a failure state, i.e., a state in which at least one parameter of the system deviates from the acceptable or nominal value; (2) the diagnosis process must determine the description of the fault, including its type, location, time, and magnitude; and (3) the recovery phase involves recommendations for actions that will put the system into a desired state in the face of the fault or failure.

The autonomy capabilities enabled by health management include:

- Autonomous mission operations
 - Ensuring smart safe-hold in robots
 - Error detection with few false alarms.
- Constellation health and safety
 - Fault diagnosis, recovery, and reconfiguration ensuring reliability for long duration missions

Examples of technology products in this area include:

Livingstone

Livingstone uses a model of the spacecraft hardware that combines logic with probabilities, and searches system-wide interactions to detect and isolate failures, and generate recovery options. An earlier version of Livingstone was flown on Deep Space One. The limited computational and memory resources available to the experiment have driven the team to implement new algorithms that greatly improve Livingstone's efficiency and size. Livingstone can increase the reliability and cost-effectiveness of any mission that uses complex engineered systems such as spacecraft or rovers.

Hybrid Diagnosis

This project is intended to develop technologies for model-based diagnosis of hybrid systems such as planetary rovers. The approach being explored is to build a hybrid model of a system as a

94

CHAPTER 4. NASA INFORMATION TECHNOLOGY RESEARCH AND DEVELOPMENT

set of discrete operational modes, each of which is described by a set of differential equations. This model can then be used to predict likely future trajectories for the system given a current state, and these trajectories can be compared with actual sensor readings to diagnose what the true system state is likely to be. At present we are investigating approaches based on particle filtering, but we plan to investigate other techniques as well. The technology is currently TRL 1 or 2.

Adaptive Envelopes

This project develops automated methods for learning upper and lower bounding functions, for predicting nominal ranges for each engineering sensor over time. It exploits available historic data (e.g. early mission or simulation data), to cheaply learn and adapt predictive models with minimal manual effort. Bounding function inputs include other sensors, yielding bounds which are very context-sensitive (i.e., compared to traditional red-line limit-sensing). Methods include advances in large-scale support vector machines and high-dimensional nearest-neighbor search.

BEAM/PRISM

Beacon-based exception analysis for multi-missions (BEAM) is a novel spacecraft-independent, event-based, signal monitoring methodology which combines advances in adaptive wavelet theory, nonlinear information filtering, neuro-fuzzy system identification and stochastic modeling. It is intended for deployment as part of an autonomous self-diagnosis and monitoring system onboard any spacecraft. With the exception of neuro-fuzzy diagnostic algorithms, none of the other techniques have been previously applied for integrated real-time spacecraft health assessment. From an algorithmic standpoint, BEAM provides an extremely formal and robust approach to spacecraft analysis at the system level, that goes well beyond traditional red-lining and trending filters endemic to telemetry-based monitoring systems. Several by-products have also resulted from BEAM development, in the form of new design-for-operability and design-for-testability tools.

Primary research objective is to develop BEAM in the framework of a new fault detection and isolation paradigm called an active state model. This model is one which will possess a degree of autonomy from the environment that allows it to perform purposeful transitions not directly controlled from the outside. It must possess self-identification, self-awareness, and self-intelligence capabilities. BEAM will be expanded in the areas of self-identification and self-awareness. To accomplish this, software and demonstrations to develop this concept will be constructed, adding to the theoretical development completed under the gray box effort in 2000.

Data Summarization/Beacon Operations Technology

Automated selection and prioritization of the most useful data, using statistic summaries and machine learning techniques to identify interesting events in the data. Interesting events include not only "unusual" behavior, but also when behavior becomes more normal again. Includes novel methods for low-dimensional visualization of high-dimensional multivariate data.

Data Summarization / Beacon Operations Relevance

Suitable for automated downlink determination under limited bandwidth (e.g., deep space missions) or other resource-limited (e.g., time, available crew) situations (e.g., focus of attention during time-critical HEDS diagnosis analysis).

9

V

U

dires.

Time-Series Pattern Matching Technology

A hybrid of novel probabilistic and generative methods for efficiently searching for query patterns in large time-series databases. Loosely speaking, the goal is a "Google-like" search engine for NASA time-series data sets, exploiting and handling the special nature of such data. Proposed methods include support vector machines, high-dimensional kernel-distance indexing trees, and novel hidden Markov model methods.

Time-Series Pattern Matching Relevance

NASA mission operations generate volumes of engineering data. This historic data can often be of great importance, for example, in determining that a situation similar to a current problem occurred before (and indexing into associated logs of analysis and corrective actions taken in that previous case). Existing search techniques are inadequate for the demands of such data, due to the large time scale (e.g., multi-year missions) and high dimensionality (e.g., thousands of sensors).

4.2.3 Planning and Scheduling

Planning and scheduling research focuses on the process of reasoning about a set of high-level goals and objectives and determining a sequence of actions that satisfy these goals. Research within this area includes: the generation of plans and schedules that allow flexibility at the time of execution; integration of a planning and scheduling system as part of an onboard, closed-loop controller; mixed-initiative techniques that allow the system to interact with a user when generating the plan; and the ability to scale up existing techniques to larger problem sizes.

The autonomy capabilities enabled by planning and scheduling technology includes enhanced science productivity in spacecraft and rovers

Examples of technology products in this area include:

- Conditional execution
- Resource management
- EUROPA.

Operations plans are inherently composed of activities that have been constrained and ordered so that their execution results in desired goals being achieved, while applicable constraints, flight rules and operation limitations are respected. Constraint-based planning is based on reasoning about and generating plans in which both activities and constraints are made explicit. This is done by reasoning about parametrized intervals that represent activities on different subsystems, with interaction constraints linking intervals and their parameters.

The ongoing constraint-based planning effort aims to 1) generalize the approach to handle complex real-world constraints, 2) modularize the implementation, and 3) pave the way for a more efficient and easier-to-use planning system that can be used directly by mission engineers.

The final product is an autonomous multi-mission planning and scheduling system that can be used to generate and verify plans for a broad range of applications, including on-board and onground mission operations planning, experiment scheduling, and resource allocation.

The current version of the system is operational at the level of beta-testing software. All the main functionality is in place and has been tested on various problems. The emphasis of ongoing work is on improving system performance, further developing a new approach to effectively reason about complex resources, and design techniques to avoid the reliance on human-developed heuristics to guide the planning effort.

Distributed Architecture for Science Observation Scheduling for Fleets of Earth-Observing Satellites

NASA will soon deploy fleets of Earth-observing satellites to take high resolution images of the Earth. Demand for science observations by Earth scientists will be high, and managing the high-resolution observations, as well as the satellite resources required to capture and downlink the images to Earth, present a difficult optimization problem. This project is developing sophisticated techniques, based on constraint-based planning and stochastic optimization search, for managing satellite observation scheduling.

SOFIA – Mixed Continuous-Discrete Constraint Optimization

This work is being conducted as part of the SOFIA General Investigator program. In the SOFIA domain, decisions must be made about real-valued quantities subject to a wide variety of constraints. The ongoing work is crucial to address the mission operations requirements of the SOFIA General Investigator program, and the SOFIA flight planning application drives our work in this area.

Limited-Contingency Planning

Throughout a mission, detailed mission operations plans must be constructed, validated, and uplinked to a spacecraft or rover. Currently a mission operations plan takes the form of a rigid, time-stamped sequence of low-level commands. Unfortunately, there is uncertainty about many aspects of task execution: exactly how long operations will take, how much power will be consumed, and how much data storage will be needed. Furthermore, there is uncertainty about environmental factors that influence such things as rate of battery charging or which scientific tasks are possible. In order to guard against this uncertainty, current plans are based on worstcase estimates and contain fail-safe checks. If tasks take less time than expected, the spacecraft or rover just waits for the next time-stamped task. If tasks take longer than expected, they may be terminated before completion. In fact, all non-essential operations may be halted until a new command sequence is received. All of these situations result in unnecessary delays and lost science opportunities. This project aims to address this problem by developing automated planning technology that can produce contingency plans. A contingency plan contains additional branches that provide alternative courses of action when the outcome of previous operations does

N 7

U U

9

T

not meet expectations. These exceptions may be due to operations taking more or less time or resources than predicted, unexpected environmental conditions, or outright failures of procedures or hardware. In these cases, contingency branches allow a spacecraft or rover to perform potentially-useful diagnostic operations, and/or alternative scientific operations.

Automated Scheduling and Planning Environment (ASPEN)

ASPEN is a flexible, reusable, application framework for developing automated planning systems. ASPEN automatically generates plans of activities to achieve desired goals while respecting operations constraints involving states, resources, and timing. ASPEN has been applied to ground-based and onboard planning problems such as: antenna ground station automation, autonomous spacecraft, rovers, and unpiloted aerial vehicles.

Continuous Activity Scheduling Planning Execution and Replanning (CASPER)

An autonomous spacecraft must be able to plan ahead to avoid shortsighted decisions that can lead to failure, yet it must also respond in a timely fashion to dynamic and unpredictable environments. CASPER uses iterative repair to support continuous modification and updating of a current working plan in light of changing operating context. This continuous planning approach enables CASPER to respond to anomalies or opportunities in a rapid timescale (tens of seconds on a flight processor).

Distributed Planning and Execution

Over the next 10 years NASA plans to fly ever-increasing numbers of probes to observe both the Earth and Mars with sensors that have overlapping functionalities. Managing these overlaps among multiple autonomous spacecraft involves assigning observation goals to spacecraft and continually reassigning goals as anomalies and new observation opportunities arise. In order to facilitate this form of loose coordination, this research focuses on goal migration using continual goal-distribution planning and the interface between continual planners and contract networks. In order to facilitate this form of goal migration we are developing two complementary techniques. Goal distribution planning will let a designated lead spacecraft/rover plan with an abstract model of all followers in order to assign goals across the population. Contract networks will let any spacecraft/rover serve as an auctioneer to distribute goals. These two approaches are actually two points in a spectrum of approaches where the leader gives its followers progressively more autonomy in deciding who satisfies which goals and how to satisfy a goal. In addition to extending these approaches to work with continual planners, this research explores the spectrum by developing a hybrid system that uses both approaches.

Adaptive Problem Solving

Proposed missions to explore comets and moons will encounter environments that are hostile and unpredictable. Any successful explorer must be able to adapt to a wide range of possible operating conditions in order to survive. The traditional approach of constructing specialpurpose control methods requires information about the environment, which is not available a priori for these missions. Adaptive planning uses a flexible problem-solver with significant capability to adapt its behavior. Using adaptive problem solving, a spacecraft uses reinforcement learning to learn an environment-specific search method. Adaptive planning algorithms use reinforcement learning to evaluate a set of control strategies so that they can be ranked in terms of their utility for problem instances. A search method will generate new control strategies based on the highest scoring control strategies of the previous cycle. The cycle then repeats with this new algorithm.

Portfolio Planning Algorithms

Algorithm portfolios are sets of algorithms designed to work synergistically to solve a problem. In a synergistic portfolio the whole is greater than the sum of its parts: the probability of at least one algorithm succeeding is greater than the sum of the independent success probabilities, due to negative correlations. Algorithms can be combined within a single run to enable multiple algorithms to solve a single problem instance (approaching multi-strategy cooperative problemsolving). Portfolios containing stochastic algorithms can exploit rapid restarts, which is beneficial for certain problem classes. This research investigates the use of stochastic combinations of search heuristics in the ASPEN planner using the iterative repair framework to improve local search on a wide range of problem domains.

Combinatorial Optimizers for Use with Planning

Automated mission planning systems have already demonstrated the ability to reduce mission planning effort, improve mission quality, and reduce operations costs. There are a number of important NASA planning problems, however, for which current general-purpose planning systems cannot produce high quality solutions to large real-world sized problems within reasonable time bounds. Many of these problems contain combinatorial optimization subproblems that interact with the overall planning problem. This work provides the capability for significantly improving planner performance by integrating specialized solvers into general purpose planning systems. It will enable general-purpose planners, which are at the core of autonomy, to solve these difficult classes of planning problems better and faster than they can now, and in many cases enable them to solve problems that are currently intractable. It will also provide optimization algorithms for two planning problems, observation scheduling and swath selection, that are critical to sky survey and planetary mapping missions.

4.2.4 Autonomy Architectures

Autonomous systems seek to achieve high-level goals and to react in real time to their environment. Architectures for autonomy differ in their approaches to achieving these objectives, and can be classified into three types: behavioral, hierarchical, and hybrid. Behavioral architectures use a bottom up approach, whereby groups of concurrently operating software modules called behaviors are grouped together, and interact through communication and interacting with their environment. By contrast, hierarchical architectures use a top-down approach, achieving autonomy objectives by decomposing high-level, abstract goals into successively more concrete and detailed sub-goals. Finally, hybrid architectures combine topdown and bottom-up approaches.

The autonomy capabilities enabled by architecture technology includes:

• Intelligent System Control and Navigation. An intelligent controller is responsible for executing a sequence of commands in a robust fashion while monitoring and responding to

failures within the system. Given some specification of the sequence of tasks to be performed, an executive is responsible for reactively selecting the next action to be taken based upon the sensory inputs available at that time. The key challenge to be addressed is the development of techniques that provide guaranteed real-time response given a flexible sequence of tasks while still reasoning about the myriad of system-wide interactions and the future ramifications of an action.

Examples of technology products in this area:

- IDEA unified planning and control for distributed agents
- Coordination protocols for distributed spacecraft
- MDS unified flight architecture including autonomy support (scheduling, goal based commanding)
- CLARAty 3-tiered architecture for rovers.

4.2.4.1 Collaborative and Coordinated Decision-Making

This technology addresses the need for cooperation between independent autonomous agents when they must collaborate to achieve a common goal. Effective cooperation requires resources to be shared across systems and the assignment of roles and responsibilities to minimize the coupling between agents while still ensuring coordination in the attempt to satisfy the higherlevel mission goals. Distributed decision making is critical for missions such as a robotic colony on Mars, deployment of a fleet of sensing devices orbiting Earth, or within an armada of cooperating deep space probes. In addition to these different levels of control, a variety of other critical issues must be addressed. Of critical importance is the ability of the autonomy software to interact seamlessly with the humans who will be interacting with the system. In the end, few if any missions will be fully autonomous. Invariably, humans will be interacting with the autonomous system at some level. Autonomy techniques must facilitate this interaction and ensure varying levels of autonomy depending upon the mission phase and the needs of the humans with which the system is interacting.

J

-

J

The autonomy capabilities enabled by collaborative/coordinated decision-making technology include:

- High Precision Formation Flying. Future missions will require advanced technologies for autonomous maintenance of satellite constellation formation. Satellites in formation will perform coordinated movements, communication, and scientific observations. Sometimes, as with ST 5, they will be required to behave as a single unit to maintain communication with the ground.
- Fault Tolerant Distributed Robotics. This capability will enable tightly coordinated colonies of small, relatively simple robots to perform tasks in hostile environments. Fault tolerance will be achieved through redundancy. To be effective, such a system must be homogeneous and scalable, and individual elements must coordinate using cooperative or competitive strategies.

Examples of technology products in this area:

- Coordination protocols for distributed spacecraft
- Distributed planning and execution
- Collective intelligence.

Many information technology tasks cannot be effectively addressed in a centralized fashion. Such tasks can only be achieved by casting the system as a distributed collective of selfmotivated adaptive agents. Examples of such tasks include coordination of multiple spacecraft, routing across a telecommunication network, data migration/job scheduling in a distributed computer, and control of a swarm of nanobots. With such collectives we are confronted with an inverse problem: How should we initialize/update the agents' goals to ensure that as the system unfolds, the agents do not work at cross-purposes, and their collective behavior achieves the provided global goal?

The science and technology needed to solve this problem is known as collective intelligence. Drawing on ideas from machine learning, economics, game theory, and physics, it has achieved major improvements over conventional techniques in many different application domains. Examples include control of dynamic migration and scheduling of both jobs and data across a heterogeneous computer system, and control of a constellation of telecommunication satellites so as to maximize the scientific value of data successfully downloaded to Earth.

4.2.5 Learning and Adaptation

 $\mathbf{\nabla}$

 \bigcirc

 ∇

 ∇

 \mathbf{r}

 $\mathbf{\Theta}$

 ∇

 $\overline{\mathbf{v}}$

C)

U

ษ ษ ษ Machine learning focuses on developing data-driven techniques that can assist engineers and scientists in the decision making process and suggest actions that lead to a desired outcome. The results developed are applicable when monitoring, controlling, and maintaining complex devices as well as when analyzing scientific data to make decisions. One issue to be addressed is the transition from just predicting the value of a feature to selection of an action that optimally achieves a desired outcome in the world. This task requires the ability to develop predictive models and autonomously learn their behavior in order to determine how alternative actions will perturb the system. In the Earth sciences, climate models can develop localized instabilities which can be resolved if meteorologists (or in the future a space sensor web) collect additional observations about the atmosphere to feed into the model and reduce forecast uncertainty. Understanding when complex systems change and what actions can alleviate predictable risks or uncertainties is major challenge of machine learning.

The autonomy capabilities enabled by learning and adaptation technology include improved spacecraft fault tolerance.

Examples of technology products in this area include:

• Evolvable hardware is a new biologically-inspired computer search technology that borrows the fundamental Darwinian process to automatically design, optimize, reconfigure, and increase fault tolerance of engineered structures. Evolutionary algorithms form the foundation of evolvable hardware technology. Applications in the field include jet engine and airfoil optimization, electronic chip, and bridge truss design.

Our group's products are the underlying computer algorithms for evolvable hardware. We are focused on producing coevolutionary genetic algorithms for applications in fault tolerance for reconfigurable chips, circuit and antenna design, and robotic control. In addition, our algorithms have wide applicability in multiobjective optimization problems such as scheduling, costing, payload design, and human factors. Our products—evolutionary algorithms and the resulting hardware artifacts—are mainly in the proof-of-concept stage. Thus the technology is currently between TRL 2-3. Conservatively, we estimate it will be 4-6 years until mission insertion.

9

Ĵ

Our products that improve fault-tolerance can enhance any mission containing reconfigurable electronics. Autonomous, self-repairing electronic systems will be possible with the advent of fast genetic coprocessing chips. These chips would monitor the health of the spacecraft's systems, detect faults, and use an evolutionary algorithm to evolve a repair solution on the fly.

- 3D Super-Resolution. This project is aimed at combining multiple images of a region of interest (on a scale from individual rocks, to whole bodies such as asteroids) to reconstruct a single surface model that is at much higher resolution than any one of the images. That is, by 3D super-resolution, we mean that when the reconstructed surface is projected into any of the images, the surface elements project into an area much smaller than an individual pixel. This project has been demonstrated on synthetic images of a region, where low-resolution images generated from a surface are combined into a single, high-resolution surface estimate. Current work is to demonstrate the system on selected NASA mission data. This project is a science enabler, as it allows the maximum extraction of useful scientific information from the images collected by a camera. The increase in resolution of the 3D model from combining the information enables small features on the object that are not apparent from the individual images to be determined. This is a follow-up project to the 2D super resolution project that was successfully used as part of the Mars Pathfinder mission.
- 3D Surface Reconstruction via Bayesian Inference. This project is building an inference system for reconstructing the geometry and reflectance properties of a surface from images of the surface. The methodology is based on a model-based Bayesian statistical approach, where we directly uncover the parameters of a surface model. There is in principle no limitation on the types of object or types of reflectance properties that can be reconstructed (though in practice the system as currently implemented has restrictions on the topology of the objects and the types of imagery that can be used). The system can be used with orbital, descent and/or rover imagery, building up an increasingly detailed model as the resolution of the imagery permits. We have demonstrated a system that takes simulated satellite images of a region and reconstructs a dense surface model from these images. Currently we are working to demonstrate the system on real images and other NASA mission data. This project is enabling for many Code S missions. For example, it can be used to build surface models from orbit to choose safe and scientifically interesting landing sites. It can also be used to refine the surface model during the descent phase, and can be used as an enabler for rover autonomy. It also provides a single surface model that integrates the scientific information (morphology and reflectance) and is also useful for navigation and engineering uses. By building an onboard model of the surface, it also enables more detailed onboard science, reducing the required transmission bandwidth by enabling selective transmission.

4.2.6 Robust Execution

A complete list of autonomy products/systems follows:

- Evolvable hardware
- Conditional execution
- Resource management
- Photorealistic virtual reality
- Reinforcement learning for robot execution
- Rover target tracking
- X34 ground/flight architecture for model-based diagnosis
- EUROPA
- Model specification, analysis and validation
- Ground/flight distributed architecture for science observation scheduling
- SOFIA mixed continues-discrete constraint optimization
- IMAGEbot planning technology for management of large science data repositories
- Limited-contingency planning
- MER prototype of resource planning for science
- Contour knowledge capture for long duration missions
- IDEA unified planning and control for distributed agents
- Coordination protocols for distributed spacecraft
- MDS unified flight architecture including autonomy support (scheduling, goal based commanding)
- ASPEN batch/human interactive planning and scheduling system
- CASPER onboard planning and scheduling system
- CLARAty 3-tiered architecture for rovers
- Planning for mission design
- Adaptive problem solving
- MISUS multirover novel/interesting science recognition, subgoaling, planning, execution, and evaluation
- Combinatorial optimizers for use with planning
- Portfolio planning algorithms
- Integrated planning and execution
- Distributed planning and execution
- Autonomous retargeting and downlink selection

 \bigtriangledown

- Hypothesis-driven onboard science
- StarTool solar feature recognition and tracking
- SkiCat clustering and cataloging of astronomical sky surveys
- DiamondEye data mining and discovery
- Temporal and spectral data mining/super-resolution
- Machine vision for safe and precise landing
- Adaptive envelopes.

4.3 Computing, Communications, and Distributed Computing

This section describes the infrastructure services underlying the IT services described in other sections. The topics covered are computing and communication, and each is divided into on-board and ground. The tasks in each area are grouped into technology development or products.

4.3.1 Computing

4.3.1.1 Onboard Computing: Hardware

Capabilities

Future missions will require more onboard computing capacity both to accommodate the increased demands of onboard control algorithms (such as NGST, SIM, TPF, MMS, MEP) and the increased data processing needs (such as TPF, GLAST, OWL, CNSR, and SRO). In addition some missions have modest onboard computing requirements but very stringent power constraints (such as SRE, Neptune Orbiter, and MagCon). The commercial marketplace is also being driven to produce devices with high performance and low power consumption, but these developments are focused mainly on consumer devices which have no requirement for radiation hardness. This section focuses on research and development. Figure 4-3 shows radiation-hardened microcomputers lagging commercial microcomputers by at least two orders of magnitude in performance.

Technologies

There are several possible approaches to solving the problem of providing substantial computing capacity with low power consumption. In the long term, quantum computing offers order of magnitude increases over conventional computers by reducing the number of charge carriers required to represent a bit of information. In the intermediate term, adaptive computing techniques reconfigure hardware for specific algorithms in order to achieve greater performance than general-purpose parts. The challenge for adaptive computing is not only to produce radiation-hardened components but also to provide the software tools to make this flexibility available to the end user. In the near term, missions will be able to take advantage of enhanced radiation-hardened processors and special-purpose processors in the next few years.

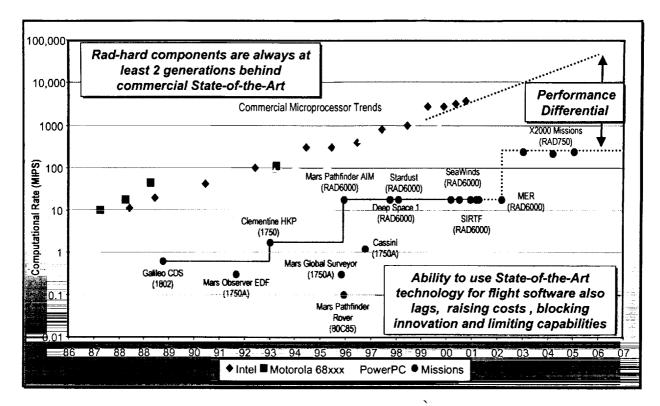


Figure 4-3. Space Flight Avionics and Microcomputer Processor Trends

Products

 \bigcirc

 $\overline{\mathbf{C}}$

0

-

5

0

7

57

V

1

87

 \blacksquare

Sec. 7

e e

•

 $\overline{\mathbf{\nabla}}$

 ∇

• 🕑

· 🕑

 \mathbf{r}

9

e e

 $\overline{\nabla}$

U U U U

 $\mathbf{\nabla}$

9

0 0 0

Miniaturized Semiconductor Electronic and Optoelectronic Devices (ARC).

ARC has long term research projects underway to develop theory and modeling tools to analyze and design future generations of miniaturized semiconductor electronic and optoelectronic devices and study the effects of harsh space environments on these devices. Anticipating limits of the application of miniaturization in space and terrestrial computation, research is also underway to explore alternate technology for computation and sensing based on nanoscale and molecular systems combined with new models of computation inspired by quantum physics and biology. This research is carried out in conjunction with experimental research projects and revolutionary computing algorithms research projects.

POC: T.R. Govindan

TRL 2-4/2002

Quantum Computing (JPL)

The objectives of the quantum computing project are to develop novel quantum algorithms and designs for quantum devices that tackle computational and sensor problems of practical significance to NASA. A quantum computer is a computing device that can harness delicate quantum effects to achieve unparalleled computational abilities (such as breaking secret cryptosystems, solving decision problems, searching virtual databases, and simulating physics).

CHAPTER 4. NASA INFORMATION TECHNOLOGY RESEARCH AND DEVELOPMENT

These quantum effects include superposition, entanglement, interference, non-determinism, nonclonability and non-locality.

POC: Benny Toomarian

TRL 6/2010

Adaptive Computing (GSFC)

The objective of the adaptive computing task is to formulate a road map to the utilization of reconfigurable systems for Earth science applications. Specific objectives include: (1) evaluate current state-of-the-art reconfigurable computing technologies for hardware and toolkit I/O throughput, gate densities, programming tools, interface tools, implementation infrastructure for FPGAs, DSPs and parallel processing; (2) evaluate and analyze necessary technology for spaceborne applications; (3) evaluate implementation differences between ground and spaceborne instrument data preprocessing using FPGAs, DSP and parallel processors; and (4) identify the transition approach for the migration of a lab version of a reconfigurable system to a ground and spaceborne operational environment.

POC: Patrick Coronado

TRL 6/2006

Evolvable Hardware (JPL)

The evolvable hardware research objective is to develop microelectronics chips capable of selfreconfiguration for adaptation to the environment. The approach is to use reconfigurable cells, achieve self-organization by reassigning cell function and connections between cells, and touse powerful parallel searches (e.g., genetic algorithms) directly in hardware to evolve chip architecture.

POC: Benny Toomarian

TRL 6/2010

RAD750 (JPL)

As an outgrowth of the X2000 project, a radiation-hardened version of the PowerPC 750 termed the RAD750 is being developed. The current version of this processor (which will be flown on the Deep Impact and Starlight missions) will be a factor of ten faster than the RAD6000. The next version of this processor will be available in a flight version starting in 2004 and will be a factor of 20 faster than the RAD6000.

POC: Lloyd Keith

TRL 6/2004

Ultra-Low Power Radiation Tolerant Reconfigurable FPGAs (LaRC)

This proposal will apply ultra low power technology and radiation tolerant circuit methodologies to a reconfigurable FPGA that is directly compatible with tools from Xilinx, Inc., one of the commercial industry's leading FPGA producers.

POC: William Wilson

TRL 4/2002

Rad-Hard Reconfigurable Field Programmable Gate Array (GSFC)

The objective of this task is to develop a radiation hardened reconfigurable field programmable gate array. This gate array will be based on commercially-available devices with existing design tools and development platforms. The resulting product would be a single chip used within spacecraft digital electronics and instrument subsystems and would provide for digital electronics hardware that is 100 times smaller than the equivalent discrete components and readily modified in orbit to meet new mission requirements. This effort will produce a radiation hardened equivalent to the Atmel AT6010, a RAM-based reconfigurable FPGA, that provides 20,000 user-reprogrammable gates.

POC: John McCabe

TRL 6/2005

4.3.1.2 Onboard Computing: Software

Capabilities

Future missions will demand much more functionality from onboard software (such as precision landing, hazard avoidance, goal-oriented behavior, and autonomous operation) for longer periods of time with less intervention from the ground. In addition, several missions (such as TPF, Const-X, LISA, OWL, ARISE, and GEC) are designed on the architecture of multiple independent spacecraft acting in concert. These missions will demand that the onboard flight software operates in a distributed computing environment.

Technologies

Many spacecraft currently use a reusable, commercial operating system rather than a custombuilt kernel to provide the environment for their onboard software. This trend will presumably continue and be extended into the middleware layers and frameworks which provide common services such as resource management and fault protection. As noted above, missions consisting of several cooperating spacecraft will require new technologies in the onboard software such as autonomous command and control of formation flying and control of distributed sensors.

Products

Mission Data System MDS (JPL)

MDS is a unified architectural framework for building end-to-end flight and ground software systems. The MDS consists of a toolkit of generic software capabilities that space mission projects will customize for their specific mission. The framework emphasizes operability, adaptability, reuse, and experience-based improvement. The MDS framework includes the necessary elements for building goal-oriented and autonomous commanding software. It includes intelligent data management and transport, integrated guidance, navigation and control, and most other capabilities needed for mission software. The Mars '09 mission has selected MDS for use as its baseline flight and rover software.

POC: John Lai

TRL 6/2002

Flight Linux (GSFC)

The flight software component of a spacecraft is complex and expensive to develop, test, manage, and maintain. At the same time, the flight software component provides the needed flexibility for on-orbit systems to be reconfigured to meet new or unanticipated requirements or changed environments due to component degradation or failure. It also provides the means to migrate science data processing components from the ground to the flight computer onboard to reduce data downlink volumes or target specific observations based on onboard analysis. Flight Linux provides the following benefits:

- Access to a large pool of trained software developers
- High quality network and file system support
- Facilitates low cost deployment of COTS and free software
- Full and free access to all source code
- Run-time installable device drivers which aid on-orbit maintenance
- Access to a large pool of device drivers and a solid open framework for developing custom drivers
- Self-hosting (same OS can be used to develop and fly software).

POC: Todd Miller

TRL 6/2002

Agent Based Software for the Autonomous Control of Formation Flying Spacecraft (GSFC)

The objective of this research is to investigate techniques for robustly distributing the implementation of multi-vehicle control systems. Our approach will use agent-based software onboard the spacecraft to increase the autonomy, reconfigurability, and reliability of the fleet control system. ObjectAgent and TeamAgent (being developed under an Air Force contract) will

form the core software necessary to enable software agents to be used in our flight-critical, realtime fleet control systems. The research in this proposal will extend the TeamAgent software and apply it to the particular problems of distributed estimation of relative spacecraft navigation with carrier-phase differential GPS (both position and attitude); distributed fleet planning, coordination, and control; and fleet fault detection and recovery. The primary focus of this work will be to select efficient and effective communication and decision-making agent architectures to implement the estimation and control algorithms necessary to solve each of these problems. Software agents should provide robust solutions to these problems for large fleets (e.g., more than 3-4 spacecraft, which is the current state-of-the-art.)

POC: Jonathon How

TRL 6/2005

Autonomous Command and Control for Formation Flight (Formation Control) (GSFC)

We propose to develop and demonstrate autonomous command and control flight systems for formations by extending and generalizing the concepts already demonstrated for autonomous maneuver control onboard EO1. We will expand the AutoCon fuzzy logic control engine to include autonomous science data collection, spacecraft health and management, and formation coordination. Our concept is to enable the experimenters to make science collection goal-based and move all of the scheduling and spacecraft control to the formation. We will demonstrate technology levels 1, 2, and 3 in 4 years by producing a command and control engine that demonstrates autonomy in the formation flying testbed.

POC: John Bristow

TRL 6/2007

Formation Flying Control (JPL)

Formation flying control develops precision guidance and control architectures and design methodologies to enable high precision synchronized motion using centralized/decentralized formation estimation and control techniques, algorithms for optimal synchronized maneuvers, reconfiguration, collision avoidance mechanisms, formation management and stationkeeping. The first set of formation flying guidance and control methods (cm-arcmin precision level accuracy) will be ready for implementation into the Starlight project by 2003. The activity is closely coordinated with the project and formation estimation, guidance and control algorithms developed by this activity are adopted and baselined by the project. Larger and more precise formations such as TPF (mm-arcsec precision level accuracy) will include formation keeping and autonomous reconfigurations, optimal (minimal fuel, minimal time) onboard path planning and collision avoidance algorithms ready by 2010 in time for application to variety of Earth and space science missions planned for 2013 and beyond.

POC: Fred Hadaegh

TRL 6/2005

U

Distributed Optical Sensor-Based Control (JPL)

This onboard computing software project develops the vision-based technologies for image-inthe-loop formation coordination and control. Algorithms and software for the development of onboard, real-time 3D images of a science target are developed. The task develops the capability for onboard integration of active and passive sensor data distributed over non-uniform orbits. The product will ready for flight infusion in 2008.

Self Organizing Spacecraft (JPL)

This onboard computing software project develops advanced architectures and software for the autonomous reconfiguration, task planning, scheduling, and execution of formation tasks. The task develops the rules for information transfer and communication between elements in a formation including master/slave type rules for reconfigurations and develops latency-tolerant data communication and related technologies for interspacecraft communication latency impact. It builds the high level of autonomy for the entire formation to reduce the ground involvement for stationkeeping and formation operations. These technologies will be ready for infusion to the TPF type mission by 2008.

High-Precision Positioning and Alignment for Spacecraft Formation Flying (GSFC)

A new class of proposed missions for astronomy and Earth science uses multiple spacecraft flying in formation to make high-resolution observations. The missions offer new techniques for imaging and are a cost-effective alternative to single spacecraft instruments using large optics and massive support structures. A major challenge to implementation of distributed spacecraft observatories is measuring and controlling the formation geometry. Many of the proposed missions require that the spacecraft fly in formation at large separations yet maintain their relative positions and attitudes to very tight tolerances. One example is provided by the Maxim Pathfinder mission, which uses interferometric techniques to provide X-ray images of the sky at submilliarcsecond resolution. This resolution requires millimeter-level lateral alignment of a focal plane spacecraft relative to an optics spacecraft located hundreds of kilometers away. Our proposed project addresses high-precision sensing of relative spacecraft positions and control of relative position to the stability levels needed by Maxim Pathfinder and other distributed spacecraft interferometers. The proposed work includes review and flowdown of system requirements on position knowledge and control, analysis of external and internal spacecraft disturbances, investigation of candidate sensor designs to measure relative spacecraft position, fabrication and test of a prototype sensor, and studies of spacecraft systems needed for highprecision position control. The sensing technologies and controls also have application to other space systems (directed communication links, intercept and docking systems) in which precise knowledge of relative positions over a large range of distances is needed.

POC: James Leitech

TRL 6/2006

4.3.1.3 Ground Computing

Capabilities

Increasing mission capabilities will also demand more computing power on the ground for simulation and data processing. The evolution of deep-space missions from flybys and orbiters to landers and aerobots will require detailed simulations for the design, validation, and operation of these missions, and these simulations in turn will require significant additional computing capability. In addition, several of the next generation of orbiting observatories will produce data in far greater quantities than previous missions. The interpretation of these datasets will require not only additional data reduction but also detailed, compute-intensive comparisons with models of the physical environment

Technologies

Computing requirements of this order require the use of parallel and distributed systems. Though parallel architectures have been in existence for many years, their effective application to general problems has remained elusive. Several technologies are targeted at improving the usability of parallel processors through the development of software tools. Other technologies attempt to reduce the overhead of processor-to-processor or processor-to-memory communication and others are focused on reducing the cost of distributed computing by facilitating the use of multi-institutional computing resources as one large computing engine.

Products

Exploratory Computing Environment (ARC)

A exploratory computing environment that enables multiple applications to interact in a dynamically created multi-client and multi-server fashion is being created. Such applications can be customized for the task at hand, and they can coordinate disparate sources of data (from archival repositories and/or ongoing simulations), a diversity of analytical and visualization tools, and the ongoing and possibly simultaneous efforts of several scientists.

POC: Pat Moran

TRL 3-5

Advanced System Design Tools (ARC)

Advanced system design tools for the simulation and design of computing systems are being developed. This will result in the delivery of standards and software modules to accurately predict system performance based on specific computational applications, and tools to optimize system performance. The outcome of this research work will improve dynamic computing system design and enhance the evaluation capability for innovative supercomputing concepts.

POC: Rupak Biswas

TRL 2-4

J

Supercomputing Testbed (ARC)

ARC continues to provide a compute environment that meets the current needs of the IT research community and to path-find computer architectures suitable for the next generation of NASA applications. To achieve this end, a supercomputing testbed is being developed to achieve the following technology goals:

y

T

- Provide a persistent and reliable computer environment
- Provide reliable storage for short-term, intermediate and long-term needs
- Develop and implement networking solutions in support of other IT efforts
- Improve performance of parallel and vector applications to increase the scientific research that can be performed on NASA resources
- Develop programming techniques to increase the utilization of NASA compute resources
- Publish and train resources on new programming techniques.

POC: Bill Thigpen

Information Power Grid (IPG) (ARC)

ARC has created an information systems infrastructure that encompasses geographically distributed computing centers and laboratories with far greater performance, and reliability at far lower cost than is available today. The IPG, the prototype of such a seamless computing environment, will provide significant new capabilities to scientists and engineers by facilitating the solution of large-scale, complex, multi-institutional/multi-disciplinary, data and computational based problems using computer processing units (CPU), data storage, instrumentation, and human resources distributed across the NASA community. This, in turn, translates into technology goals in five areas:

- Independent, but consistent, tools and services that support various programming environments for building applications in widely distributed environments;
- Tools, services, and infrastructure for managing and aggregating dynamic, widely distributed collections of resources—CPUs, data storage/information systems, communications systems, real-time data sources and instruments, and human collaborators
- Facilities for constructing collaborative, application oriented workbenches / problem solving environments across the NASA enterprise based on the IPG infrastructure and applications
- A common resource management approach that addresses, e.g., system management, user identification, resource allocations, accounting, security, etc.

An operational environment incorporating major computing and data resources at multiple NASA sites in order to provide an infrastructure capable of routinely addressing larger scale, more diverse, and more transient problems than is possible today.

POC: Tom Hinke

TRL: 4-6

Gilgamesh (JPL)

The Gilgamesh project is intended to develop a new processor-in-memory architecture and demonstrate its applicability to high performance computing applications in ground and space. The Gilgamesh hardware architecture is being prototyped in FPGA hardware, with an eye toward CMOS IC implementation in the out-years. A software architecture and development environment will also be produced as part of the project effort.

POC: Loring Craymer

TRL 6/2006

MLPlib (Ames)

ARC continues to develop standardized and simple techniques to assist users in moving their scientific and engineering applications with large computing requirements (e.g., simulations required in OSS grand challenges) to parallel platforms. The MLPlib shared-memory parallelization library has been developed and demonstrated on NASA applications (CFD, molecular dynamics, and climate modeling) showing significant speed of computational time with simplification of the required programming code. Future efforts will be focused on extending MLPlib to distributed architectures and the development of a new programming paradigm that supports a shared memory configuration for heterogeneous architectures.

POC: Jim Taft

TRL 4-6

HPCC/ESS Parallel Adaptive Mesh Refinement (AMR) (JPL)

The objective is to develop a comprehensive parallel AMR library that can be easily integrated into existing mesh-based parallel applications running on massively parallel computers and computer clusters. The software platform for our parallel library will be based mainly on Fortran 90 and the message-passing interface standard. The parallel library will include a set of components for operations at various AMR stages, which include a parallel mesh partitioner, a parallel adaptive mesh refiner with quality control, a parallel load-balancing module, and a parallel local-error estimator. Our software architecture design for the parallel AMR library will make these AMR components highly modular, maximizing the user control on individual components and providing the simplest possible interfaces among the components and to the application code.

POC: Tom Cwik

TRL 6/2003

HPCC/ESS Commodity Building Block Testbed (GSFC)

The objective of this task is to achieve dramatic price/performance improvement for Earth and space science applications and improve the commodity cluster software environment

U U strategically for the benefit of the ESS community. The ESS project's Beowulf activity is motivated by the opportunity of bringing inexpensive commodity-based parallel computing to the end-user environment. The expected effect is increase in processing and data handling capacity available to the scientist in the local environment. The approach taken is based on the Linux operating system, a robust and fully open Posix-compatible environment available at no cost and with full system source code. It provides an excellent base with which to support system software research and advanced development, leveraging industrial and academic research and development. The Beowulf activity provides ESS investigators with access to demonstration systems capable of achieving new levels of cost-effective, high-performance computing and supports their stress testing and evaluation of these systems. A research awards program will fill high-priority shortcomings in the Linux system for support of clusters.

POC: James Fischer

TRL 6/2002

High-Performance Information Technology Integration (JPL)

The objective of this task is to make high performance IT more accessible through: use of emergent ultra-high bandwidth communications, better high performance asset integration, exploitation of the new collaborative engineering environments, and better integration with standard IT infrastructure.

-

We will develop missing part technologies combined with HPIT assets via multigigabit networks. These missing parts are high-performance I/O to remote tapes, real-time connections to data sources, and collaboration over long distances while using very large data sets. We will develop the missing parts and then apply the resulting integrated technology to an important NASA mission or application. Major goals for the task include: (1) demonstrate robot tape at 40 mbyte/sec and over a wide area network, (2) produce an INSAR image in under 24 hours, with (3) application-independent visualizations projected at 10 frames/sec (i.e., 320mbit/sec) over wide area networks.

POC: Dave Curkendall

TRL 6/2002

4.3.2 Communications

4.3.2.1 Space Communications

Capabilities

Almost every proposed mission described in this section can produce far more data than it can send to ground. This is particularly true of ARISE, SEC, and ISP. Communication bandwidth constraints will become even more severe in the future due to the higher volume of data that will be produced, the increased number of operational missions, and the relatively fixed number of ground assets that can receive the data. In addition, the evolution of cooperating sets of

spacecraft (both in space and planetary surfaces) will drive the need for more capable spacecraft to-spacecraft communication.

Technologies

Several technologies address the goal of increased communication bandwidth. Most fundamentally, research into Ka-band and optical communications will mature these technologies to provide far higher fundamental bandwidths than are achievable with X-band. Also, several antennas can be arrayed into one synthesized large antenna to increase the aggregate bandwidth. In addition, several technologies attempt to more effectively use the bandwidth available through the use of enhanced coding and compression techniques. There is significant interest in software radios that can be reconfigured with different performance parameters for different phases of the mission. A particular application to this technology is in a communications package that can be used on future Mars orbiters to provide a relay to Earth. Finally, several tasks address the question of architectures and how technologies that were developed for ground use (such as the Internet) could be adapted for space.

Products

Ka-Band Ground Terminal Technology Demonstration (GSFC)

The objective of this technology demonstration project is to design, develop, and demonstrate a capability to support high-rate (greater than 600 Mbps) science-gathering spacecraft operating in the approved Government Ka-Band spectrum. The system will consist of an S-Band and Ka-Band ground tracking antenna system; S-Band telemetry, tracking, and command subsystems; and a high-rate (greater than 600 Mbps) science-data reception, processing, and storage subsystem.

POC: Steven Bundick

TRL 6/2003

Ka-band Spacecraft Amplifier (JPL)

Develop Ka-band spacecraft amplifiers in order to allow communication from deep space at Kaband. There are two tasks: development of a 27 W (beginning of life) Ka-band TWTA and development of a 20 W Ka-band Phased Array antenna feed that will allow vernere steering of the antenna beam.

POC: Richard Lovick

TRL 6/2002

Ka Band Experiments (JPL)

Perform system analysis to characterize expected operational performance and evaluate technology alternatives for future deep space communications. Develop, maintain, and analyze data on new technologies (performance, costs, uncertainties, and risks) and potential future flight project needs in order to characterize the expected operational performance of future DSN

U

ت

J

J

systems, evaluate technology alternatives, and identify potential improvements. Extend the comparative study of links at X, Ka, and optical bands to a wider range of assumptions, using a parametric approach. Establish the viability of Ka-band for deep space missions through experiments with spacecraft and by measuring the advantage of Ka-band relative to X-band.

POC: Fabrizio Pollara

TRL 6/2003

Optical Ground Systems (JPL)

The objectives are to assess, develop, and validate optical communications ground systems technology for support of future NASA missions. The efforts involve analysis of end-to-end optical communications systems in order to promote a better understanding of the benefits that this technology can provide for future NASA missions. Based on these analyses, key technologies that will enable cost-effective high performance ground systems required for deep space optical communications are being developed, including a prototype PPM receiver and a 10m optical receiving station.

POC: Abhijit Biswas

TRL 6/2007

Very Large Array Antenna (JPL)

The objective is to develop the technology for construction of a very large Earth-based antenna to upgrade the present Deep Space Network (DSN) by a factor of 10. The baseline parameters for this array are 3000 antennas of 8-meter diameter operating at 8 GHz with 32 GHz operation considered as an option. The benefits of such an array are smaller spacecraft due to smaller spacecraft antennas with lower power transmitters and a higher science data rate capability. The new technologies that will make the array affordable are the low-cost small antennas developed for commercial broadcast satellite TV applications, low-cost integrated-circuit very low-noise receivers, and low-cost, low-maintenance, 80 K refrigerators being developed for computer cooling applications.

POC: Sander Weinreb

TRL 6/2005

Channel Coding and Decoders (JPL)

This work area will continue to exert leadership in channel coding for deep-space communications and to provide accurate performance analysis of coding schemes, including implementation losses. It will develop new, higher-performance or lower-complexity schemes, and influence code selections by CCSDS and other space agencies. The work will develop methods for protection of on-board communication circuitry by using error detection/correction techniques. These new methods will be based on the addition of a controlled amount of redundancy to detect errors in memories, computing units, and buses, at suitable checkpoints. The work will develop decoder architectures, coding and decoding concepts will be demonstrated, and designs suitable for implementation with current technology at low cost will be developed.

POC: Fabrizio Pollara

TRL 6/2005

V

 $\mathbf{\nabla}$

U

U

v v

7

Ś

U

V

2

1

57

 $\mathbf{\nabla}$

U

 $\overline{\mathbf{O}}$

V

0

 $\mathbf{\nabla}$

U

U U

e T Channel Coding Research (GSFC)

This task will develop coding techniques that will enable Viterbi decoding up to 600 Mbps with a goal of 1000 Mbps. It will also investigate coding techniques that will improve bandwidth utilization efficiency of high rate data return links.

POC: Peh-Shu Yeh

TRL 6/2007

Data Compression (JPL)

This work will research and demonstrate high-performance data-compression algorithms for use in deep-space science missions. We will provide accessible implementations of compression algorithms robust in the presence of channel noise and with distortion control acceptable to science users. We will integrate progressive compression methods and intelligent buffer management to maximize the overall science value returned to Earth from scientific instruments despite constraints imposed by the spacecraft's finite data storage capacity and limited data transmission rate.

POC: Aaron Kiely

TRL 6/2001

High-Performance Data Compression (GSFC)

Develop high-speed data-compression technology to maximize scientific information return from space platforms that have either constrained communication channel bandwidth or limited onboard buffer capacity. We are developing a technique to provide selectable compression ratios between 2:1 and 40:1 based on needs, and to provide reconstructed data with minimum distortion.

POC: Pen-Shu Yeh

TRL 6/2005

Software Reconfigurable Transceiver Technologies (JPL)

While supporting the Mars Network Phase A Study, several designs were conceived and simulated which take advantage of an implementation concept that employs a very high-throughput microprocessor and reprogrammable digital signal processing hardware. This tight

V V

T

T

T

V

U

integration of reprogrammable software and hardware has been termed reconfigurable for its ability to permit uploads of new software and hardware programs which can change the basic operations of the instrument after launch. The objective of this work is to demonstrate the key software technologies in prototype form in order to mitigate sufficient risk to allow a flight project to select a reconfigurable radio solution for Mars in situ navigation and communication with a high probability of success. The work proposed here is complementary to work funded elsewhere that will focus on hardware technology demonstrations that are also key to addressing the current risks of reconfigurable radios.

POC: Jeff Srinivasan

TRL 6/2002

Low Power Tranceiver (GSFC)

Develop several generations of engineering development model low power transceivers that demonstrate the feasibility of unprecedented next-generation communications and navigation functionality in a single device. This effort leverages and builds upon previous technology program developments by further integrating spacecraft subsystems, focusing on additional reductions in size, weight and power consumption and will demonstrate the communications and navigation functionality that will enable future generations of NASA spacecraft.

POC: David Zillig

TRL 6/2002

Mars Telecom Proximity Payload (JPL)

To meet the expected near- and far-term Mars Network data and navigation requirements, the Mars Telecom Proximity Payload (MTPP) development is being undertaken. The current thrust of this development allows it to not only serve the near- and far-term Mars network needs, but positions it to provide a possible new solution to the direct-to-Earth communications needs of a large class of deep space missions. The overall MTPP objectives are to provide:

- Resilient global communications coverage of the Martian surface
- Significantly increased data return to Earth relative to user direct-to-Earth capabilities
- High connectivity with Martian assets for data transfer, commanding, and navigation
- High data-rate in situ links
- Significantly shorter data transfer times
- Higher data volume per joule of expended energy
- Enabling energy efficient data return from small missions for which DTE links are not possible
- Enabling high-volume data return during critical Mars entry, descent, and landing mission phases not possible via DTE links;
- Precision navigation for approaching, orbiting, landing, and operational assets at Mars

CHAPTER 4. NASA INFORMATION TECHNOLOGY RESEARCH AND DEVELOPMENT

- Timing services to provide absolute time reference and synchronization for assets at Mars
- Radio-based science using the communication/navigation signals.

POC: Thomas Jedrey

TRL 6/2005

IP Infrastructure for Distributed Space Systems (GRC)

The objective of this task is to develop software and hardware infrastructure to enable ubiquitous access of remote, distributed, mission critical systems where the Internet provides the core communication backbone. This enabling infrastructure will provide reliable, transparent interfaces to distributed components for operation by scientist, engineers, and other users.

POC: Kul Bhasin

TRL 6/2003

Space Data Direct Delivery to Multiple Clients (GRC)

The objective of this task is to develop a new protocol framework for multicast communications in satellite-based IP networks. This framework for delivering space-based multicast services will involve the development of a multi-layered protocol suite composed of new schemes at the link and transport layers. At the link layer, this includes the adaptive forward error correction and automatic repeat request schemes to compensate for lossy and error-prone satellite links.

POC: Calvin Ramos

TRL 6/2004

Ad-Hoc Networks in Space and Surface Systems (GRC)

This task will develop network protocol extensions that will provide a dynamic, self-organizing, self-configuring wireless network, in which network nodes cooperate to forward packets for each other. This will allow communication between nodes not directly within wireless transmission range of one another. The protocol extension developed can be deployed in space and surface systems enabling seamless, transport mobility within a space-based Internet and Earth-based Internet.

POC: David Foltz

TRL 3/2003

High-Throughput Distributed Spacecraft Networking (GRC)

This research effort addresses the technical challenges of spacecraft communicating in a highlyeffective mesh architecture. Specific technologies include integrated multiple access, modulation

 $\mathbf{ \nabla }$

and encoding for high-throughput distributed spacecraft networking with support for quality of service, self-organization, and multiple-path routing.

POC: Thomas Wallett

TRL 4/2003

Cooperative Communications for Remote Exploration (JPL)

Future space exploration missions will include robotic outposts and autonomous sensor networks that require wireless proximity networks in order to distribute and process data jointly among the nodes to achieve the science and mission objectives. Local communications may be used, for example, when a network of seismic or atmospheric sensors on Mars needs to respond to local conditions in a timely manner. Sensor nodes may communicate to one another to turn on and off certain instruments of the neighboring sensors when one detects the signature of an impending windstorm or Marsquake. These devices also need to establish reliable connections to base stations or other spacecraft to reliably relay commands and telemetry to and from the Earth. Generally, a separate more-powerful radio is used to close this type of long distance link due to the propagation loss that falls as distance squared. It is desirable from size, reliability, ease of deployment and cost viewpoints to use the same radio for both local and long-haul communications. The objective of this project is to develop cooperative communication algorithms that increase range, robustness, power efficiency and data throughput of information to/from a sensor network to a remote relay node or to an external network.

-

J

J

U U

POC: Jonathan Agre

TRL 6/2007

Protocols for Ad-Hoc Networks (JPL)

We will develop ad-hoc network schemes that are applicable to communications in Europa ocean explorer missions, fleets of Mars rovers, and other unique environments. The protocols will support autonomous routing, topology management (i.e., adding and removing nodes), and self organization. In addition, important system attributes such as power conservation, fault tolerance, scalability, and reconfigurability will be worked into the designs.

POC: Loren Clare

TRL 6/2003

Constellation Infrared Communication (GSFC)

The goal of this task is to develop and validate the use of infrared freespace communications within a spacecraft. A spacecraft onboard IR network would eliminate spacecraft harnessing by spraying IR signals around the spacecraft instead of routing cables to each electronics box. Electronics boxes could undergo initial spacecraft integration prior to actually being attached to the spacecraft. They would only need to be brought within range of the spacecraft IR network. Costly safe to mate spacecraft integration procedures would be eliminated. The electronics box

would not even need to be connected to the spacecraft power system during initial spacecraft integration; it could be powered from a test rack. Since IR coupling provides complete electrical isolation, there is no concern for ground loops with such a configuration. There is also complete immunity from ESD concerns, since the IR transceiver would not be exposed, but would be located behind a protective window.

POC: Philip Luers

TRL 6/2002

U

 $\mathbf{\nabla}$

 ∇

5

57

51

U

U

V

U

Next Generation Space Internet Communications Services (JPL)

This effort will develop new data communications standards in the areas of:

- Dynamic signaling and switching for efficient space link communications services
- Integration of internet end-to-end resource reservation with high performance space communications services
- Integration of Internet mobile IP into spacecraft communications gateways
- Provision of end-to-end security for earth science enterprise communications.

POC: Adrian Hooke

TRL 6/2003

Operating Missions as Nodes on the Internet (OMNI) (GSFC)

The long-term goal of the OMNI project is to infuse new technologies and concepts that will make it practical and cost-effective to build and operate missions as nodes on the Internet. A key objective of the OMNI project is to demonstrate the cost-effectiveness of building and operating missions as nodes on the Internet using commodity standard network protocols and off-the-shelf hardware and software.

POC: James Rash

TRL 6/2005

Technologies for Space Internet Services (GRC)

The objective of this work area is to develop, test, integrate, qualify, demonstrate, and infuse all of the Internet and supporting communications infrastructure technologies required to extend the Internet paradigm to all future NASA missions. This work area is committed to the development, qualification, and infusion of the network architectures, protocols, and hardware components necessary to enable the use of the Space Internet for all future NASA missions and make each spacecraft instrument as accessible as any other node on the Internet. Because of the wide breadth of NASA mission communication requirements, multiple mission classes (with common characteristics) will be identified and quantified. Network architectures will then be developed for each mission class. Networking hardware for spacecraft systems in each mission class will be

developed and qualified. Finally, highly-efficient packet and file protocols tailored to the long and variable delays of space-link propagation will be developed and qualified for each mission class.

POC: Phillip Paulsen

TRL 6/2003

Onboard Network Routing (GRC)

The ultimate goal of this task is to allow spacecraft to function as nodes on the Internet. To investigate and provide onboard network routing solutions for enabling data flow within an IP-compliant spacecraft. Demonstration and characterization of an integrated T1 rate router for space-based networks is planned for FY01; an integrated class of onboard routing hardware (routers, switches, network interface cards) at up to T3 rates for a multi-spacecraft environment is planned for FY02. The FY01 task focuses on the completion of the T1 rate proof-of-concept demonstration of a 2 Mbyte/sec miniature router developed by Bluestreams Communications, Inc., to address some of the key issues surrounding space-based routers for user spacecraft. Functional tests of the miniature router will be performed and a demonstration of an onboard LAN with various subsystems is envisioned.

U U

POC: Robert Jones

TRL 6/2005

4.3.2.2 Ground Communications

Capabilities

In addition to enhanced communication capabilities to deliver data to the ground, there will be significant demand for enhanced ground communication for data distribution, collaborative engineering, and collaborative operations. Though this capability is available in the commercial marketplace, NASA places demands on its ground network that go beyond those of most customers, particularly in the areas of quality-of-service and security.

Technologies

Ground networking technologies range from increasing the raw bandwidth of the ground network to better utilization of resources through better channel management. In addition, some technologies focus on quality-of-service guarantees through prioritization of the network traffic. Other technologies focus on the security and infrastructure necessary to provide services such as on-demand video conferencing.

Products

Gigabit Networking (ARC)

The objective is to provide networking capabilities at ultra-high bandwidth, from 500 megabits/second to multiple gigabits/second. To achieve this objective, NREN has connected to the National Transparent Optical Network (NTON), a 10+ gigabit/second optical network on the west coast. In turn, NTON connects to the Advanced Technology Demonstration Network (ATDNet), a comparable network in the Washington, D.C. area, via the High Speed Connectivity Consortium 2.5 gigabit/second network. This networking infrastructure enables end-to-end gigabit connectivity between selected NASA sites and application partners across the country. Testing of the raw bandwidth capacity is currently underway. Future research will focus on identifying and overcoming protocol, workstation host, and application performance bottlenecks, so as to enable the user application to utilize the available bandwidth.

POC: Kenneth Freeman

TRL 6/2005

Advanced Multicast (ARC)

The objective of NREN's multicast activities is to enable high-performance applications that require point-to-multipoint transmission. Multicast was initially introduced into the Internet by creating virtual multicast tunnels within the unicast infrastructure. Tunneling, however, is only an interim solution, as it is extremely inefficient. NREN is taking the lead in deploying native multicast in wide area networks, thus enabling very high bandwidth multicast. Work is in progress to transfer multicast to NASA's operational networks.

POC: Kenneth Freeman

TRL 6/2002

Hybrid Networking (GRC)

The objective is seamless integration of satellite and terrestrial networks into a high-performance networking system. Traditional network protocols (designed and tuned for terrestrial networks) may require modification to enhance performance in this high-latency, lossy network environment.

POC: Issac Lopez

TRL 6/2005

Adaptive Middleware for End-to-End QoS (ARC)

The objective of adaptive QoS middleware is to provide an interface between an application and system resources to enable the application to adapt to changes in resource availability while it is running, thus improving the performance of the application. NREN will prototype network

 \mathbf{r}

CHAPTER 4. NASA INFORMATION TECHNOLOGY RESEARCH AND DEVELOPMENT

technology to enable the creation of a middleware-enhanced internetwork to support a very highperformance geographically-distributed heterogeneous information and computational capability. The middleware will address scheduling and other QoS issues as well as security issues. Such a platform has the potential of transforming NASA missions in the 21st century. NREN is working with university partners to develop an adaptive middleware framework to enable QoS to be programmed into multimedia applications, thus making QoS an integral part of their behavior. This framework has been successfully demonstrated using a test application. Future activities will include integration of the adaptive QoS middleware framework into a NASA mission application.

POC: Marjory Johnson

TRL 6/2006

Network Quality of Service (ARC)

The objective is to enable commitment of resources to specific applications to ensure that values of such performance parameters as bandwidth, latency, jitter, and packet loss stay within an acceptable range. NREN will investigate various approaches to QoS, including shaping traffic as it enters the network, reserving network resources, utilizing different queuing strategies within the routers, and labeling selected network flows and then providing preferential treatment to those flows within the network backbone (e.g., DiffServ). NREN is developing a network monitoring and management tool called PCMon that supports detailed analysis of individual IP packet flows. This tool will enable assessment of the effectiveness of various QoS technologies employed in the network system. PCMon has been demonstrated successfully both within the NREN internal lab at NASA Ames and using five nodes distributed across the NREN WAN testbed. A storage and retrieval capability is currently being added to PCMon. Future enhancements include scaling the tool to optical carrier 12 (i.e., gigabit) rate.

J

POC: Kenneth Freeman

TRL 6/2005

IsoWAN (JPL)

IsoWAN is an advanced, isolated network interconnect services framework that will enable applications to be more secure, and able to access and be in use in both local and remote environments. The main functions of an IsoWAN are virtual localization of remote application services, an application service interface, coordinated delivery of applications and associated data to the customer, and supporting collaborative application development for customers. The IsoWAN solves the key technology problem of managing federated security of independent security domains. This enabling technology allows IsoWAN to serve as a plug for distributed computing applications between NASA centers and NASA's partners.

POC: Ed Chow

TRL 4/2002

4.4 Virtual Mission Lifecycle (VML)

This section describes NASA information technology efforts that advance the mission lifecycle process by providing evolutionary mission information systems, comprehensive design verification and validation, concurrent lifecycle phase engineering, and effective work-flow between teams as well as between human and machine. The IT efforts are categorized as VML IT. The term virtual reflects the technical approach emphasizing software- oriented modeling and simulation to create representations of real missions.

Based on the technical objective and approach, the VML IT is divided into six subareas:

- 1. Mission system knowledge engineering
- 2. Spacecraft system performance modeling and simulation
- 3. Mission system operation behavior modeling and simulation
- 4. Rapid integration and test environment
- 5. Human-in-the loop process modeling and training
- 6. Collaborative system design and operation planning.

Each subarea is described in three aspects: capabilities pursued, technologies developed or infused, and example products that are currently under development at JPL, ARC, and GSFC. Each example product is presented with its general mission relevance and specific mission application along with the technology readiness level range.

4.4.1 Mission System Knowledge Engineering

Mission system knowledge engineering IT supports development of advanced information systems for representation, exploration, derivation, and distribution of the mission system information. This section introduces evolutionary mission knowledge systems that provide the bridging between domain-specific knowledge and information technology to enable multi-disciplinary knowledge exchange.

Capabilities

 $\mathbf{\nabla}$

5-2

 \bigcirc

57

 $\mathbf{\nabla}$

U

 $\overline{\mathbf{v}}$

C)

U

 $\mathbf{\nabla}$

U

 ∇

- Requirements tracking
- Mission system design knowledge representation
- Mission design knowledge representation
- Mission science knowledge representation
- Intelligent mission information system.

Technologies

- Modeling languages
- Intelligent agents
- Distributed-component-based mission data system
- Object-oriented database.

Products

SPICE Ancillary Information System (JPL)

SPICE is a multi-mission spacecraft state archiving mechanism that supports science data analysis. This task extends the SPICE kernels to support future mission needs including surface rovers, control net, formation flying, and mission simulation and visualization. The extension provides multiple reference system integration, attitude analysis, and API data structures. Future work includes representation of continuous dynamics model and system state uncertainty.

TRL: 6-8

POC: Chuck Acton

Sax/Luthor (JPL)

An object-oriented mission model code generator (lexical analyzer and parser generator pair) that automatically generates C++ programs from mission model scripts. The Virtual Mission project at JPL employs Sax/Luthor for creating mission system property simulation software where a structured mission system property description is provided along with a syntax grammar specification. Future work includes dynamic code generation and inference engine integration for on-board autonomy support. 1

9

J

ک

J

TRL: 3-4

POC: Richard Weidner

Intelligent Mission Model Agents (JPL)

A set of domain-intelligent mission information service agents that provide high-level information by applying domain-specific analyses to the mission data products. The available service agents include target agent (science information), trajectory agent (navigation information), telecom agent (telecom resource information) and telemetry data agent (telemetry processing). Future work plans to develop a structure agent (CAD products) that can provide relevant structural information to a wide range of subsystems for various structural impact analyses.

TRL: 5-6

POC: Richard Weidner

QUORUM (ARC)

QUORUM measures the degree of contextual association of large numbers of word pairs in narratives or other text to produce models that capture the contextual structure of the text. It compares models to measure their degree of similarity. By ranking text items on their degree of similarity to a query model, QUORUM can retrieve the items that are most relevant to the query. These methods and software tools serve as the basis of new search and retrieval capabilities that have been validated in aviation-safety and other contexts requiring rapid search and response.

TRL: 6

POC: Michael W. McGreevy

ScienceOrganizer (ARC)

A centralized, web-based digital project library of heterogeneous scientific information, including datasets, documents, images, and field and lab records. ScienceOrganizer combines the functionality of a database, a document management system, and a hypermedia information space. A key feature of ScienceOrganizer is its use of semantic hyperlinks to track and organize interrelated information resources within the repository. Cross-linkages capture important semantic relationships that assist users in navigating through the information space. These links also are useful for performing inference and summarization.

TRL: 6

POC: Richard M. Keller

CIP (ARC)

The CIP concept is based on DARWIN data management prototypes and fielded systems developed over the past several years. CIP also incorporates ScienceOrganizer, described above. Using CIP, team members will be able to quickly orient themselves and monitor the progress of mission teams and key events, compare data, and check progress towards achieving mission success metrics. It will help the user find the information they need to enhance their situational awareness. Users can customize the interface and share information, collaborating with others to speed data understanding.

TRL: 4

POC: John A. Schreiner

4.4.2 Spacecraft System Performance Modeling and Simulation

Performance modeling refers to analysis methods for predicting the performance range of a system based on its design, while performance simulation refers to software implementation of the predicted system performance properties. For complex systems with non-linear system response, performance modeling requires an iterative optimization with an embedded simulation. This section introduces example research products that combine modeling and simulation for performance analysis of critical subsystems of a typical spacecraft system. The performance models must be verified with the ground and flight calibration process of a mission so that the models can be applied as a representation of the mission system throughout the lifecycle.

Capabilities

• Guidance and control dynamics

- Avionics flight software (C&DH, Scheduler, etc)
- Onboard processing
- Instrument systems
- Telecommunication
- Power
- Thermal.

Technologies

- Physics-based
- Information flow
- Deterministic analysis
- Non-deterministic analysis.

Products

Rover Operation Analysis Model (ROAM) (JPL)

Multi-body dynamics modeling and simulation for rover performance analysis. The system interfaces with a rover control software to analyze the feasibility of the required traverse operation interacting with terrain models. ROAM is integrated in the CLARAty architecture for providing rover dynamics simulation and interface mechanism to instrument measurement simulation software. Future development will extend the dynamics model to integrate soil mechanics.

- 7

C7

J

TRL: 3-5

POC: Abhi Jain

Complex Optics Modeling and Prescription (COMP) (JPL)

COMP estimates the performance properties of a wide range of optical components in a complex telescope instrument system by applying an iterative optimization technique over a set of acquired image products. COMP is used for model-based adaptive optics system design and control for NGST.

TRL: 6-7

POC: David Redding

Telecom Forecast-Prediction (TFP) (JPL)

TFP is an operational multi-mission telecommunications link analysis tool based on MATLAB. It accepts spacecraft, planet, and tracking station ephemerides, spacecraft attitude data, and link configuration data to generate predictions of link parameters to support project planning and

analysis. Its batch mode counterpart UTP generates link predictions to support project planning and sequencing and to configure DSN telemetry subsystems.

TRL: 6-7

POC: Kar-Ming Cheung

Livingstone (ARC)

Livingstone accepts a model of the components of a complex system such as a spacecraft or chemical plant and infers from them the overall behavior of the system. Livingstone also notes which commands are being given to the system and what observations are available. From this, Livingstone is able to monitor the operation of the system, diagnose its current state, determine if sensors are giving impossible readings, recommend actions to put the system into a desired state even in the face of failures and so on.

TRL: 7

POC: Nicola Muscettola

Java PathFinder (JPF) (ARC)

The goal of this project is to create a formal framework in which state machines represent the different agents interacting in human-machine applications, namely machines, displays, users, and tasks. The generation and exploration of these formal models is performed using the JPF model checker, which uses a sophisticated mix of static analysis, abstraction, and explicit-state model checking. The main research extensions include new automated abstraction techniques, tighter integration of static analysis and model checking for state exploration, and automated environment generation. Using these techniques, JPF can detect subtle problems such as mode confusion problems.

TRL: 5

POC: Michael Lowry

4.4.3 Mission System Operation Behavior Modeling and Simulation

Mission system operation behavior modeling and simulation technology addresses development of realistic virtual subsystems that can be operated in a manner similar to the operation of a real mission system. In order to support mission operation, which includes command sequence composition, operation scheduling, system status reporting, science data production, and resource profiling. The operation behavior modeling and simulation must be tightly coupled with the physics of the space environment as well as spacecraft system performance.

Capabilities

- Operation feasibility analysis
- Operation risk analysis

T

5

J

- Science-return probability analysis
- Operation-centric performance requirement analysis (reverse design)
- Automated science observation opportunity analysis.

Technologies

- Model-based analysis (automated design space exploration)
- Time-based simulation
- Real-time simulation
- Operation behavior visualization
- Operation environment simulation
- Measurement simulation (instrument data product).

Products

Dynamics Simulator for Entry, Descent and Surface Landing (DSENDS) (JPL)

DSENDS is a high-fidelity, multi-mission spacecraft simulator that models the multi-body, structural flexibility, environment, terrain/sensor interactions, and spacecraft devices during entry, descent and landing on planetary and small bodies. The specific use of DSENDS within the Mars Program is for the Smart Lander 2009 mission where it is augmented with high-fidelity aerodynamic subroutine libraries from NASA Langley. Mars-DSENDS will provide the real-time, end-to-end system simulation for the verification of flight software during the precision-landing and hazard-avoidance EDL phases of the Smart Lander mission.

TRL: 4 – 6

POC: J. (Bob) Balaram

Ripples-MicroHelm (JPL)

A PC-based scalable mission operation console for comprehensive spacecraft system state visualization. The visualization provides intelligent interpretation of critical subsystems including navigation, attitude control, telecommunication, and instruments. Three Micro-helm systems are currently in use performing: science scenario validation for Deep Space 1; real-time telemetry visualization for Mars Odyssey; and virtual in-situ environment simulation for Mars Technology program. Future work includes integrated visualization of multiple spacecraft system states and interactive analysis of simulated vs. achieved system states.

TRL: 5-7

POC: Dr. Richard Weidner

ISHTAR (JPL)

ISHTAR develops synthetic sites and virtual instrument prototypes so that in-situ explorations can be virtually executed with high-fidelity measurement simulation. The site properties include geomorphology, material, soil mechanics, and aerodynamics. The instrument properties include signal integration, system noise, operation, and information derivation. ISHTAR provides virtual site and virtual instrument systems for DSENDS and ROAM, and various on-board processing tasks. The ISHTAR team also collaborates with the IS autonomy testbed team at ARC.

TRL: 4 – 6

 ${\mathbb T}$

 $\mathbf{\nabla}$

5

U

U

 $\mathbf{\nabla}$

U U

 $\mathbf{\nabla}$

Ð

 $\mathbf{\nabla}$

ŧУ

U

U

U

U

U

0

U

U

U

U U U POC: Meemong Lee

Programmable Virtual Mission (PVM) (JPL)

PVM develops (1) model-based science opportunity exploration, (2) Automated operation scenario generation, (3) Virtual environment-based scenario execution, and (4) comprehensive and real-time system state monitoring. The coupling of science requirement specification and mission system modeling enables concurrent engineering of mission system design and observation scenario design. PVM has been employed for miniature imaging camera and spectrometer observation planning for the Deep Space 1 mission. Future work includes interface with the mission formulation activity to assist science-return verification and validation.

TRL: 5-6

POC: Meemong Lee

4.4.4 Rapid Prototyping and Testbed Architecture

Modeling and simulation technology provides a cost-effective prototyping mechanism where a system can be virtually constructed and operated. Virtual prototypes and synthetic environments enable concurrent engineering of the mission lifecycle phases where integration and testing of a mission system can be performed in parallel with the mission system design and development. The virtual prototypes can be utilized to build a test-bed for verification and validation of flight software as well as end-to-end operation.

Capabilities

- Strategic feedback systems for mission design and engineering
- Incremental software and hardware subsystem integration and testing
- Plug-and-play system integration
- Automated test scenario generation.

Technologies

- Hardware-in-the-loop simulation
- Multi-level subsystem interface protocol

• Progressive system modeling and simulation.

Products

Avionics System Analysis Testbed (JPL)

COTS-based avionics system testbed for rapid prototyping and analysis of avionics flight software.

TRL: 3

POC: Savio Chau

Terrain Server and Rover FSW Analysis (JPL)

Synthetic digital elevation model generation and distribution utilizing massively-parallel computation platform. The system is applied to analyze the performance of autonomous rover navigation flight software by executing the software in parallel over a synthetic terrain. The synthetic terrain can be also accessed via TCP/IP socket interface for other applications.

TRL: 5

POC: Dave Curkendall

Simulated Science Scenario (JPL)

This task provides an end-to-end science processing test-bed by integrating the mission data products acquired from the simulated environment with a real ground operation environment at JPL which includes downlink, calibration, analysis, and derived data product generation. The science scenario testbed is currently applied to validate the in-situ science exploration scenario of the MER project in conjunction with WITS and VIS.

TRL: 5-7

POC: Eric De Jong

4.4.5 Human-based Process Modeling and Operator Training

Modeling and simulation of human behavior and cognitive process introduces the human-centric perspectives to the mission lifecycle process for enhancing communication, coordination, and collaboration between multi-disciplinary teams as well as between humans and machines. The technology development efforts in this sub area address accurate modeling of human operators' roles in future missions that engage multiple spacecraft systems with a high-level of autonomy so that the operability of a mission can be comprehensively analyzed.

Capabilities

• Team dynamics analysis

- Ground operation cost/risk analysis
- Work-flow analysis
- Human-centric data/information representation
- Tactical feedback to operations team.

Technologies

U

 $\overline{\mathbf{v}}$

U

¥ d

V

U

 $\mathbf{\nabla}$

 $\mathbf{ }$

V

-

Ē

U

9

9 9

 $\mathbf{\nabla}$

U U

V

0

0

9 9 9

- Human operator modeling
- Work-flow modeling
- Visualization
- Sonification.

Products

Operator Function Model (OFM) (ARC)

OFM includes a modeling methodology, a display design methodology based on the operator function model, and architecture that serves as the basis of operator aiding. OFM represents the supervisory control activities of operators responsible for the safety and effectiveness of complex dynamic systems. Operator aids have been developed and evaluated in the context of Georgia Tech Multi-Satellite Operations Control Center, a real-time interactive simulation of a NASA satellite control system.

TRL: 5

POC: Patricia M. Jones

OFAN (ARC)

OFAN is a formal, mathematically-based approach to the analysis of operator interaction with machines. A formal methodology for verification of interface correctness is used. Additionally, a formal procedure for display synthesis, whose objective is to provide a succinct and correct interface for the specified task, is briefly discussed. Special attention is placed on the analysis of pilots' interaction with automated flight control systems onboard a modern commercial aircraft. Since the approaches used in OFAN are highly formal, current research focuses on how they can be integrated into standard engineering packages such as MATLAB.

TRL: 5

POC: Asaf Degani

Brahms (ARC)

Brahms is a multi-agent simulation tool for modeling the activities of teams, objects, documents, and computer systems. A Brahms model reveals how work actually gets done, especially how people interact with each other and with advanced technology. Workflow diagrams generated by

Brahms are the emergent product of local interactions between agents and systems, not preordained, end-to-end paths. Applications of Brahms include system requirements analysis, instruction, design of software agents, and a workbench for analyzing and improving procedures, practices, and tools.

TRL: 5

POC: William J. Clancey

APEX (ARC)

APEX predicts human performance and human error using two component technologies. First, the model incorporates certain decision-making biases. Habit-capture errors are generally efficient, but prescribe incorrect behavior in some situations, leading to errors that are predictable (and therefore possibly avoidable). Second, the model incorporates a number of mechanisms that suppress reliance on fallible heuristics. For example, mental rehearsal is often used to retain critical information. Anything that prevents or interferes with mental rehearsal can therefore be a potential cause of error. We have demonstrated how this approach can be used to predict operational errors in the domains like spacecraft ground control.

TRL: 3

POC: Roger Remington

Crew Activity Tracking System (CATS) (ARC)

CATS predicts and interprets operator activities within a human-centered supervisory control framework. CATS is designed to predict activities based on anticipated mode usage; however, when interpreting operator actions, it can revise its expectations if the operator chooses an alternative, but valid, mode. This approach allows CATS to distinguish operator prerogative from human error. CATS has been validated in studies of human operators and controllers interacting with complex control systems and automated planning-scheduling systems.

TRL : 5

POC: Todd Callantine

Super Resolution Display (ARC)

Super-resolution is the process of combining multiple low-resolution images to form a higherresolution one. While the super-resolution images are usually a huge improvement over the inputs, for large magnification factors the high frequencies are generally not reconstructed very well. Bayesian methods have been developed which overcome some of the limitations of other available methods.

TRL: 3

POC: Peter C. Cheeseman

ShowTime 2.0 (ARC)

Available tools for careful evaluation of graphical displays (Video ToolBox, MatVis, Cinematica, CRS, VRG, HIPS, Morphonome, SuperLab, and many others) suffer from lack of generality, platform/language/display dependence, complexity, rapid obsolescence, fragile support, and inflexibility. The QuickTime COTS package offers many advantages in terms of very general format, display and platform independence, leveraging industry investments, easy transfer to papers and presentations, support for web demos and display-concept sharing. ShowTime leverages QuickTime by providing a simple calibrated QT movie player implemented as a Mathematica function: ShowTime (filename, options).

TRL: 3

POC: Andrew B. Watson

4.4.6 Collaborative System Design and Operation Planning

Virtual mission system enables collaboration among the distributed teams with cost-effective construction/replication of a mission system at distributed sites. This sub-area introduces technology development efforts for coordinating controls for geographically-distributed designers/investigators, updating and sharing design/plan information, and trading design options with interactive verification.

Capabilities

- Collaborative design environment
- Collaborative operation planning environment
- Automated operation planning and plan validation
- Distributed remote control.

Technologies

- Centralized mission data warehousing
- Operation environment simulation
- Model-based analysis and model-space exploration
- Internet portal.

Products

Web Interface for Tele-Science (WITS) (JPL)

WITS is an Internet-based tool that enables scientists to fully participate in Mars lander and rover mission operations from their home institutions. WITS provides downlink data visualization and uplink plan generation. Distributed users can collaborate in visualizing downlink data, target selection, and plan generation. Simulation is provided to view predicted plan execution.

TRL: 6

POC: Paul Backes

Programmable Virtual Mission (See Section 4.4.3.3)

Next-Generation Remote Agent Planner (ARC)

Mission operations activities have complex interactions and constraints among them, and any plan generated must satisfy all constraints and take all interactions into account. Building on the successful approach developed for the Remote Agent Planner, the new system provides all the key capabilities of the original planner, while adding functionality, improving performance and providing a modular and extensible implementation. The goal of this project is to develop a system that provides a basis for diverse applications.

J

TRL: 6

POC: Kanna Rajan

Spacecraft Emergency Response (GSFC)

The objective is to use low-cost and easy-to-use tools to establish a collaborative environment between operators. The intent is to have a central access point for all the resources used in a collaborative mission-operations environment. The operators will be able to customize their view into the collaborative environment. Other features that will be added are a project summary page, discussion-board capability, transparent sharing of documents, and a common document repository.

TRL: 5-6

POC: Julie Breed

Instrument Remote Control (IRC) (GSFC)

IRC supports NASA's mission by defining an adaptive framework that provides robust interactive and distributed control and monitoring of remote instruments. IRC will eventually enable trusted astronomers from around the world to easily access infrared instruments (e.g., telescopes, cameras, and spectrometers) located in remote, inhospitable environments, such as the South Pole, a high mountaintop, or an airborne observatory.

TRL: 7

POC: Troy Ames

Science Expert Assistant (SEA) (GSFC)

The goal of SEA is to improve mission operability for the Next Generation Space Telescope. This will be accomplished by reducing operations staffing and mission lifecycle cost, and providing superior proposal definition tools to users. The SEA will be evaluated against the

136

current proposal preparation process for the Hubble Space Telescope. In addition, operational spin-offs of SEA technology that occur along the way will add to the success of the effort.

TRL: 7

 \odot $\overline{\mathbf{O}}$

 ∇

 \sim

 $\overline{\mathbf{\nabla}}$ ∇

V

V

U

 \mathbf{r}

C ∇

-

U ∇

V

U

U

 $\mathbf{\nabla}$

V

 $\mathbf{\nabla}$

U

U

V 9

 \mathbf{O} POC: Jeremy Jones

Virtual System Design Environment (VSDE) (GSFC)

VSDE is a collaborative design environment, providing geographically distributed design teams single point access to all product design data and tools via their desktop computers and Internet access. The VSDE is a portal and real-time access to: (a) A single knowledge repository for all product development data; (b) customizable user views and summaries for product data; (c) collaborative tools; (d) team and project management tools; and (e) design and engineering tools.

TRL: 6-7

POC: Johnny Medina

Mission Data Warehousing and Mining (GSFC)

The goal of the study was to demonstrate the usability of data-mining technologies in a setting like the IMDC (Integrated Mission Design Center). Knowledge Management (KM) helps an organization to gain insight and understanding from its own experience. In the context of this study, KM can be defined as the systematic process of finding, selecting, organizing, distilling and presenting information in a way that improves IMDC's staff comprehension in a specific area of the mission study. This task evaluated the use of Data-Mining techniques to address some of the IMDC knowledge management issues.

TRL: 3-4

POC: Walt Moleski, Johnny Medina

Science Data Processing, Access, Analysis, and Knowledge Discovery 4.5

4.5.1 Introduction

The environment in which science is practiced is evolving, driven in part by rapid advances in detectors, space hardware, computing, networking, and software techniques. Astronomy and space science have traditionally been photon-starved pursuits, but are moving toward the likes of earth science with terabyte-sized data repositories. Scientists, often working together from geographically-distributed sites, are using data from multiple spacecraft, and the capabilities and complexities of the instruments are also increasing. Large-scale simulations are now incorporating observations, as well as driving experiment design. Space-borne and ground-based facilities are generating survey-scale datasets specifically designed to promote new discoveries for decades to come. Each new dataset increases the value of those previously acquired by enabling new queries and discoveries across them. Sky surveys on plates (POSS, POSS-2) have evolved through the all-sky survey missions such as UHURU and IRAS into a suite of new

projects that will map the sky in multiple ways (SDSS, GALEX, 2MASS, GSC-2, ROSAT and FIRST). The desire to seamlessly merge these large datasets across traditional boundaries of wavelength, spatial resolution and time pushes the limits of current capabilities. Increasingly, scientists depend on information technology tools to realize the potential of any of these missions and projects.

Although advances in information technology are required simply to handle the data deluge, new software techniques can also drive science discovery. Among the examples of new science enabled by IT are:

- Simulation of Earth-Sun connection
 - Understanding the ionosphere's role in controlling the rate of reconnection where the earth's magnetic field meets the Sun's
 - Modeling geomagnetic substorms
 - Modeling x-ray burst and eclipse observations of a variety of solar phenomena: prominences, the corona and the solar wind.
- Solar System evolution
 - The discovery that the Solar System is unstable and that Mercury and/or Pluto may be ejected in the next billion years
 - Discovery of a short (5 Myr) Lyapunov exponent for the Earth's orbit
 - Understanding that the earth's moon was likely created by a large impact
 - A unified theory of cometary systems: the formation of the Oort cloud and Kuiper Belt as the inner solar system is cleansed of planetesimals.
- Discovery of millisecond pulsars and planets orbiting pulsars
- Processing of speckle interferograms to prove that there is a million solar mass black hole in our galaxy and that nearly all young stars are formed in binary systems
- Image reconstruction and the rescue of HST science prior to refurbishment
- Discovery of the mechanisms that distinguish the formation of elliptical and spiral galaxies as well as mechanisms that can transform spirals to ellipticals (cannabilism, merging and harassment)
- Innovative missions—by either connecting a wide range of past and future activities or applying innovative new technologies for new mission paradigms. As examples: the rescue of HST science prior to COSTAR has lead to the notion of using very large imperfect mirrors; interpretation of data from constellations as well as the Internet in the sky concept are enabled by ubiquitous computing.
- Mission rescue—infusion of information technology when surprises are encountered can enable or increase science return, such as with the use of image reconstruction for Hubble Space Telescope data prior to correction with COSTAR.
- Planning and tuning —real-time, or near real-time, science-driven changes in observational strategy may be required. Increased onboard and ground-based processing capabilities will be required to dynamically schedule and coordinate multiple spacecraft.

- Connecting theory and observation for the deeper understanding—high quality simulations that assimilate observations are required to connect physical theories to the vast array of data on the current nonlinear state of the universe.
- Finding the needle in the haystack—new missions are generating 10-20 TB of raw data with ~1 TB of processed information. Only a minuscule fraction less than 0.01% of the objects in these databases will have been observed before, let alone identified, cataloged or investigated deeply. The value of new and legacy databases will depend on the new information system's ability to handle complex queries over multiple new and legacy archives. To this end, data mining, content-based search and semantic retrieval tools will be required. Interactive visualization tools for analysis, presentation and collaboration will be essential.
- Distributed science—science collaborators require the capability to work from remote and distributed environments. Mobile computing technologies and effective collaboration frameworks are required.
- Outreach—the modern digital libraries and simulation products will be key elements in communicating the excitement of NASA's science and research to the general public, the education community, as well as management and policy makers.

The co-authors of this section have identified capabilities and technologies required for the process of scientific inquiry with the instruments and data produced in the evolving digital environment. We have identified representative examples of products under development. The search for examples uncovered few programs involving R&D for science:

- Applied Information Systems Research Program (OSS), focused entirely on advanced information systems research to apply new developments in computer science and information technology to improve and enhance OSS science programs
- Astrophysics Data Program (OSS), wherein the development of tools is occasionally a byproduct
- Earth and Space Science Project (Office of Earth Science), whose efforts are aimed at making teraFLOPS (trillion floating-point operations per second) computing systems an integral part of large-scale computing activities in the Earth and space sciences, focusing on facilities that allow the rapid porting and tuning of evolving applications to the local architecture and visualization tools capable of handling the data volumes associated with teraFLOPS systems and accessible from remote locations.
- Advanced Information Systems Technologies (Office of Earth Science), among the objectives of AIST is to increase access to and utility of Earth science data. The program is designed to address technology needs for Earth science measurements, analysis and applications.
- Earth Science Information Partners (Office of Earth Science), which funds the development of data and information products, technology and services for Earth science research and use by the broader community.
- Intelligent Systems/Intelligent Data Understanding (OAT), supporting research and development for information technology solutions for on-board and ground-based information extract and knowledge discovery from science data.

U

• Cross-Enterprise Space Technology/Next Generation Infrastructure (OAT), supporting algorithm development for "computer intelligence methods" to facilitate and enhance computational analysis of physical phenomena.

In addition to these programs, IT R&D for science applications is embedded in missions and science programs. Generally, however, applications developed for missions or science programs are developed to the tight specifications of the project and do not have broad applicability or potential for re-use. The following section is organized by broad application area, with specific examples highlighted where appropriate.

N.B. The products mentioned in Section 4.5 do not represent a comprehensive list of all ongoing efforts across the Agency involving information technology research and development to enable science discovery. Compilation of such a list is beyond the scope of this study.

4.5.2 Spacecraft and Data: Coordination and Integration

Integration of information from multiple platforms has been recognized as an important need in space science for a long time. With the expected growth in space science information and the broadening of the user community, this need will become more pronounced. Much of the effort in facilitating integration has concentrated on developing common data formats, such as FITS, CDF and HDF. While products of these efforts facilitate integration of datasets from different platforms if they are written in the same format, their emphasis is on form, rather than on the content. Ability to describe content so that human researchers and software agents can discover relationships, and determine whether information available from a particular platform is potentially useful for validating current understanding should be an essential component of the space science information infrastructure. Content-based search tools are discussed in Section 4.5.5.

Included among the primary research and development challenges for cross-platform integration are:

- Development of common vocabularies for space science domains
- Specification of machine-interpretable definitions of basic concepts in the space science domains and relations among the concepts
- Software agents that understand these relationships and thus can discover information relevant to a concept, theory or phenomenon
- Software mediators that enable translation of existing information to formal domain vocabulary.

Coordinated observation of an object or a phenomenon by making related observations from instruments on the same or different spacecraft helps increase science return for NASA investment. Coordinated observation poses the challenges listed above in the knowledge and technology domains, and also requires meeting the following challenges:

• Assessing feasibility for configuring instruments and spacecraft

- Scheduling onboard recognition of significant events of potential interest to other instruments and spacecraft
- Timely communication among participating systems.

Progress in developing ontologies for the various disciplines involved in space science enterprise will help lower life-cycle cost of missions through increased automation as well as improved communication among all participants in space science enterprise - scientists, engineers, programmers. Improved knowledge discovery will help not only scientists, but also students and the public.

4.5.3 Large-Scale Active Data Repositories

The purpose of this section is to address some of the challenges associated with managing large quantities of data that are anticipated to be collected, archived and distributed to users, identify capabilities required and examples of activities currently providing some of the capabilities, and identify areas needing further research. The details are different between the Earth-Science and Space-Science missions; however, from the point of view of information science and technology, there are many similarities in challenges, capabilities needed and the research required. Many of the challenges associated with large data volumes are currently being addressed in support of the Earth-Science Enterprise. Hence, it would be useful to coordinate the efforts between ESE and SSE in this area.

The main challenges in this area are:

- Large volumes and high data rate
- Large number of granules
- Diversity of providers
- Diversity of users
- Long-term data preservation.

Large Volumes and High Data Rate

The volume of NASA mission data has been growing very significantly over the past few years. The EOS mission is currently archiving over 1 TB of data per day and is expected to archive about 2 TB per day when all the spacecraft are in operation. Space science missions are expected to produce and archive increasing volumes of data as well. The space science data volumes today are in the range of a few tens of terabytes. These are expected to grow rapidly over the next decade. For example, the contributors to the National Virtual Observatory are expected to generate petabytes per year, and the Large Synoptic Survey Telescope is expected to produce over 10 PB/year, starting in 2008. Ongoing activities relevant to addressing the challenges of large volumes and high data rates include:

- Automation robotic tape silos
- Disk-based archives as and when they become economically and technically viable
- Migration to new technologies as they become commercially developed and operational

 Adaptive/Intelligent Archives - monitoring usage patterns, anticipating demand for specific sequences of granules and preparing ahead to provide better response; providing serendipitous access; creation of indexes.

Large Number of Granules

The data repositories need to address individually and keep track of thousands of data sets (or collections) and millions of granules – files, groups of files or other types of inventoried objects. (For example, the EOS mission currently produces over 4 million granules per year and will be producing over 7 million granules per year when all of its spacecraft are operating.) These granules vary in size and coverage depending on the mission requirements and the conveniences of the data producers. Ongoing activities relevant to addressing the challenges in this area include:

- Adherence to standards and provision of mechanisms to evolve standards
- Rich set of metadata various levels of indexes to data
- Providing for updates to metadata
- Adaptive/intelligent archives monitoring usage patterns, anticipating demand for specific sequences of granules and preparing ahead to provide better response; providing serendipitous access; creation of indexes.

Diversity of Providers

The number and type of data providers in both Earth and space sciences is large and expected to continue to grow. Providers will be from different scientific disciplines and may have varying levels and types of responsibility. They range from government organizations with responsibility to serve all comers and non-profit organizations with focused discipline responsibilities. Interface standards, different levels and types of interoperability, and corresponding protocols are therefore required for data, metadata, messages, etc., to facilitate exchanges among groups of providers or providers and users. It is important to devise mechanisms to identify which providers own the data sets needed by the users. Ongoing activities relevant to addressing the challenges in this area include:

- Distributed systems' interoperability
- Adherence to standards and provision of mechanisms to evolve standards
- Minimal set of standards and interface agreements
- Translation tools
- Rich set of metadata various levels of indexes to data
- Providing for updates to metadata.

Diversity of Users

Except in the case of data repositories with a rather narrow focus and a well-established applications area, it is difficult to predict the demand and usage patterns for the data. New applications and types of analysis are discovered frequently, and new communities of users tend

to grow. Correspondingly, the access patterns vary significantly. Users may access just the metadata to find out about the characteristics of a data collection, how the data were obtained, algorithms used for processing, etc. Users may use metadata for locating data that cover specific spatial regions or intervals of time. Prior to ordering, accessing or acquiring the data, users may want to view (or browse) the data. The users may then order specific granules from the repositories. Depending on the size of the granules, the data can be downloaded via the Internet or shipped on media, such as CD-ROMs or tapes. Some users may be interested in obtaining entire collections of data pertaining to specific regions or application disciplines, in order to provide value-added services to other users. A common user requirement, especially on image data collections where the granules are large in size (say > 1 GB each) is to obtain subsets of images that meet their specifications. Subsetting is just one example of methods of reducing the amount of data to be transmitted to meet the user's needs more closely than sending entire granules or collections of data. Clearly, the data repository performs some computations while extracting subsets. The computations may involve just the metadata or the image granules themselves. This idea can be extended to allow more general computations at the data repository. For example, users may be permitted to submit data-mining algorithms to the archive and obtain the resulting information (rather than data). Thus, users' requirements may range from access to large quantities of data, to just the relevant digested information from the large distributed data holdings at multiple repositories. Ongoing activities relevant to addressing the challenges in this area include:

- Adaptive/intelligent archives monitoring usage patterns, anticipating demand for specific sequences of granules and preparing ahead to provide better response; providing serendipitous access; creation of indexes
- Intelligent assistants e.g., agents that crawl the repositories and identify interesting data
- Variety of data access mechanisms networks and media
- Access and display tools

 $\overline{\mathbf{\nabla}}$

 $\mathbf{\nabla}$

 \sim

 ∇

 $\overline{\mathbf{v}}$

U

V

 ∇

 $\mathbf{\nabla}$

V

 $\mathbf{\nabla}$

 $\mathbf{\nabla}$

U

U

 $\mathbf{\nabla}$

U

5 5

 $\mathbf{\nabla}$

9 9

T

T7

- Adherence to standards and provision of mechanisms to evolve standards
- Rich set of metadata various levels of indexes to data
- Providing for updates to metadata
- Providing access to documentation, ancillary data, algorithms, etc.
- Supporting computational facilities at data repositories distributed data mining; contentbased searches
- Distributed systems' interoperability
- Data pools staging areas that maintain most frequently used data to facilitate easy access to frequently requested data
- Value-added providers specialized sub-repositories to meet sub-community needs

Long-Term Data Preservation

Most of NASA's satellite-acquired data are expensive to obtain. Any data from the past that are lost can never be reacquired. These considerations dictate several storage requirements. At a minimum, raw data and all ancillary data, documentation, and software needed to generate

higher levels of products must be permanently stored. Any data products that require special expertise and quality control to generate should be considered for permanent storage. Just as important is the preservation of the metadata and search tools, to ensure that the data of interest can still be located several years in the future. The media must ensure long-term survival of data or, alternatively, data need to be migrated sufficiently frequently to newer media. Quality checks should be performed to ensure data integrity. Technology upgrades need to be made to ensure that the data continue to be readable. Ongoing activities relevant to addressing the challenges in this area include:

- Migration to new technologies as they become commercially developed and operational
- Long-lived media
- Periodic migration of data to avoid loss
- Maintenance of documentation, ancillary data, algorithms, etc.

Examples of Relevant Current IT Work

- The Astronomical Data Center at the National Space Science Data Center plays a lead role in the development of XML (eXtensible Markup Language) applications to address NASA's needs in astrophysics data management. For example, the ADC developed XML-based tools for the automated ingestion of catalogs and tables and for facilitating the search and retrieval of these data.
- NASA data centers and information providers will play a key role in the definition of metadata standards and data models for the development of a National Virtual Observatory. The NASA centers have already established leadership in this area, e.g., with the Astrobrowse data discovery tool and the initial work on profiles carried out under the ISAIA project, funded through OSS via the Applied Information Systems Research program.
- EOSDIS presently handling over 1 TB of data per day in a distributed set of data centers; maintaining over 1450 data sets; distributing to a diverse and growing community of tens of thousands of users.
- Global Change Master Directory >8500 descriptions of data sets in various disciplines. Recently added tools and services to the directory. Participation in national and international groups promoting metadata standards. Making it simpler for providers to input directory entries for their datasets using a shorter directory interchange format (DIF) called skinny DIF.
- EOS Data Gateway interoperability at inventory level achieved among 9 data centers in the U.S. and several international data centers provide access to data from EOS and many other Earth Science missions, field experiments, etc.
- EOS Clearing House being developed as a brokering service to enable development of metadata search clients specific to user sub-communities. This is done by building a flexible clearing-house and service-broker infrastructure based on XML and e-commerce concepts.
- Distributed Oceanographic Data System Several institutions led by University of Rhode Island and MIT developing the system to provide access to data on any network accessible DODS server. Enables a wide network of distributed data providers. Simplifies data

providers' effort by not constraining content or format of semantic metadata. Users can access data regardless of the format in which data are stored.

• Earth Science Information Partners (ESIP) Federation – an experiment independent of the "big" EOSDIS system for developing a set of with governance structure and interoperability protocols to facilitate a heterogeneous data provider environment.

4.5.4 Large Scale Modeling and Simulation

Important new techniques are under development for the simulation of astrophysical, geophysical and space weather phenomenon. Such simulations produce detailed solutions to highly-complex problems in stellar evolution, galactic dynamics, numerical cosmology, space physics, geodynamics and many other fields. These problems either have enormous complexity due to many simultaneous interacting systems or have fundamentally nonlinear processes without analytic solutions. Depending upon the size of the problem, either high-performance workstations or massively-parallel supercomputers are required.

It is becoming readily apparent that any data set in astronomy can only be fully understood and interpreted in the broader context of its dynamical environment. This is due to the intrinsic nonlinearity of dynamics within which any specific astronomical system is studied, i.e. in nonlinear dynamics, all scales interact with one another, although on different time scales. This issue is in fact one of the principal challenges to understanding the formation of large-scale structure, and subsequent formation of structure on smaller scales, including star formation. The dynamic range considered both theoretically and empirically is staggering - literally ranging from the causal horizon of the entire universe to solar system scales.

In order to test theoretical understanding exemplified through the simulations, large data sets are needed at many different wavelengths. The theoretical goal is not to predict the exact structure observed in our universe, but to predict the morphological patterns, along with other properties. In other words, a statistical characterization of simulations and observations is needed to facilitate a comparison of theory and experiment.

An increasing number of such examples is arising in astronomy, particularly as current and nearfuture experiments probe physical conditions at unprecedented spatial resolutions and sky coverage. As increasing numbers of observed maps at various frequencies become available, a gallery of events is captured, each providing clues to the possible physical mechanism at work generating the observed structure. Testing a theory explaining the observed morphological structure in observed maps is essentially a problem of quantifying the statistical similarity between simulations and the data.

An example of such a problem is the analysis of the Cosmic Microwave Background (CMB) from future satellite missions. The CMB provides a direct glimpse at the statistical properties of the initial conditions of the structure formation problem. The prized information locked away in the data to be returned is the power spectrum of the CMB, providing a statistical characterization of the data to be compared with expectations within various cosmological models. Standing in the way of a direct observation of the CMB power spectrum are various galactic and extra-galactic foregrounds, and instrumental noise. A direct computation of the optimal power spectrum estimate along with its errors is a computationally prohibitive task for large, all sky

maps (an $O(N^3)$ computation). The fundamental problem making CMB analysis such a computationally intensive problem is that the underlying signal, which is an example of a rotationally invariant random field, is observed with a non-stationary noise process.

Far from being a specific problem for CMB analysis, observations of large areas of the sky will typically involve non-stationary Gaussian additive noise at each point on the sky, making the extraction of statistical characterization of the underlying physical process complicated. In addition, the presence of foregrounds is also a common problem - the problem is similar to isolating a conversation at a party in the midst of many other conversations. The solution to the analysis of data as observed with non-stationary noise in the presence of foregrounds is required in order to compare observations with the expectations from theory. Without a computational framework for solving this inference problem, there will be perpetually a gap in what is learned from experiments and the information that could be extracted.

Cosmic Microwave Background Data Analysis Tools (COMBAT), funded by OSS through Applied Information Systems Research program, seeks to address the problems inherent in analyzing the very massive datasets being generated by the current generation of ground-based, balloon-borne and satellite CMB experiments. The tools to date include:

• FORECAST - an interactive web-based tool for generating maps of known foreground sources at any given frequency, used for planning partial-sky observing strategies for balloon or ground based experiments, enabling them to select survey areas with low foreground emission

J

U

V

J

J

5

9

- WOMBAT the wavelength-oriented microwave background analysis tool used to test the ability of particular experiments and/or data analysis methodologies to discriminate between different sources
- MADCAP the microwave dataset computational analysis package, used to extract the maximum likelihood sky-map and angular power spectrum from real observations of the CMB (including both correlated noise and other parasitic signals).

A recent example of high-performance computational space science is the planetary atmospheres, ionospheres and magnetospheres project at the University of Michigan (PI: M. Combi), funded by OSS through the Applied Information Systems Research Program. This project uses a 3D particle code to study the complex interaction of co-rotating magnetospheric flows This code is also being applied to study particle precipitation from the Earth's magnetosphere in the ionosphere and thermosphere and Jupiter's interaction with Io. A kinetic/MHD hybrid model from this project can be applied to a wide variety of atmospheric and space science problems. Advances in modern parallel computers mean this type of calculation has become practical for performing a range of simulations important to upper atmospheric, ionospheric and magnetospheric Earth and planetary problems.

Another example, also funded by OSS through the Applied Information Systems Research Program, is the space weather project lead by T. Gombosi at the University of Michigan, where a recently developed, highly-parallelized adaptive mesh refinement scheme is used to produce high-resolution upwind finite-volume formulation and explicit multi-stage time stepping to solve the time-dependent MHD equations in conservation form. This research will provide new insight into the effective design of parallel implicit techniques for the solution of nonlinear systems and should have impact in several areas of high-performance scientific computing. In addition, the resulting method should represent a significant improvement over the current generation of space plasma simulation tools, and thereby permit the study of a much wider class of problems.

Applied Informations Systems Research also funds a team at the University of Washington that has adapted a massively-parallel, spatially- and temporally-adaptive cosmology code to Solar System dynamics. The code calculates the gravity and collisions among particles using a tree algorithm that scales well with the number of particles. It is now used to calculate colliding planetesimal simulations with millions of particles. This has advanced the state-of-the-art by two orders of magnitude in particle number. For the first time, full disk simulations of the formation of the terrestrial planets are being performed. Such high-dynamic-range simulations are necessary for making predictions about the amount of radial migration of the planetesimals, the origins of small bodies, and the proper interpretation of data from missions that determine the composition of individual objects such as GENESIS, CONTOUR, Rosetta, and NEAR. The application of a cosmology code to Solar System physics represents a first step in creating a modular, but massively-parallel, framework for the simulation and analysis of very large unstructured data sets. As well as cosmology and planetesimals, the code is being used to simulate astrophysical gas dynamics, asteroid collisions and granular dynamics. Such an adaptive, massively-parallel framework will also be necessary for any non-local analysis of the large amount of high-dynamic-range data such as that obtained from missions contributing to the National Virtual Observatory and the Earth Observing System.

4.5.5 Content-Based Search Tools

- Semantic understanding (text)
- Knowledge discovery (data mining, feature recognition, event detection).

4.5.6 Interactive Visualization

Data visualization is a discipline-driven activity. Interactive visualization applications exist in many fields, such as: business, engineering, medical anatomy, high-energy physics, underwater observations, fluid dynamics, Earth remote sensing, space science, and the entertainment industry. This section focuses on the application of interactive visualization to space-science observations, which is a subset of the general industry category of scientific visualization. The goal of scientific visualization is to create new representations of models, measurements, instruments, and processes. Scientists need visualization tools that enable them to create and interact with these representations in real-time, using distributed immersive desktop environments. The new representations should be designed to aid scientists in their efforts to: (1) make new discoveries, (2) better understand fundamental processes, and (3) communicate scientific results to their colleagues and the community.

Computer processing, display hardware, and Hollywood special-effects software has advanced rapidly in the last decade, enabling investigators to produce remarkable individual images and scientific animations for a wide variety of topics. Unfortunately, the state of the art in the development of intelligent science interfaces and interactive science tools has lagged far behind the development of tools for the entertainment industry. Scientists, unlike "gamers", do not have the opportunity to directly control and view the fundamental data representation process in real

モノ

Ţ

7

V

T

time. Of necessity they team with animators and graphic artists, to create even moderatelycomplex visualization products. They often must wait hours, days, or even weeks to see their results.

With the increasing complexity of scientific instrumentation and the resulting multi-dimensional datasets, scientific research and analysis will benefit more and more from the ability to interactively visualize large, multi-spectral datasets in real-time. Science return will be enhanced from interactive visualization incorporated into each step of the discovery process. Included among the capabilities that will be enhanced by advances in interactive visualization technologies are:

- Exploration of scientific concepts in the proposal phase
- Design and development of instruments and subsequent operations (including remote control)
- Organization and search of multi-resolution data bases
- Data processing, e.g., display of the processing pipeline
- Classification, segmentation and pattern discovery in data
- Comparison of models to measurements and visualizing physical processes.

Ongoing efforts in information technology to address the required capabilities include:

- Simulation, knowledge engineering, display technology
- Modeling languages
- Search engines, intelligent agents, object-oriented database structures
- Image processing
- Pattern recognition, neural networks, artificial intelligence, feature tracking
- Ray tracing, procedural rendering, particle systems
- Tele-science, remote video control, multi-screen displays, multi-casting.

Example interactive vizualization products are shown in Table 4-2.

ID	Product	POC	Center
SVT	Science Visualization Test-bed	Shigeru Suzuki	JPL
SOAP	Satellite Orbit Analysis Program	Chuck Acton	JPL
MNV	Mars Net Viewer	Paul M. Andres	JPL
PIA	Planetary Image Atlas	Susan K. Lavoie	JPL
BAT	Beowulf Architecture Test-bed	Myche McAuley	JPL
AFT	Automatic Feature Tracker	Jean J. Lorre	JPL
GCM-M	Global Circulation Model - Mars	Robert Haberle	ARC
GCM-J	Global Circulation Model - Jupiter	Andrew P. Ingersoll	Caltech

Table 4-2. Interactive Vizualization Products

Science Visualization Testbed (SVT) (JPL)

The Solar System Visualization project (SSV) and the Science Visualization Testbed (SVT) are illustrative examples. The SSV- SVT is a platform-independent stereo HDTV visualization testbed containing the latest state-of-the-art visualization hardware and software. The hardware includes: Stereo HDTV real-time compressors and de-compressors, disks, tape recorders, monitors and large -screen projectors; nonlinear editors; 10-terabyte RAID; 60-node Beowulf cluster, science-visualization workstations; DVD writers, and a 100-node 24-Gbps fiber-optic network. The SSV-SVT is installed in JPL's Digital Image Animation Laboratory. The SSV-SVT is used to:

- Apply information-systems technology to solve space-science problems
- Adapt commercial software to solve space-science problems
- Modify legacy software to operate on new computer systems
- Test new information-systems concepts, using representative space-science problems and data
- Develop, demonstrate and validate technology for virtual presence in space
- Adapt HDTV and IMAX technologies to visualize space science results
- Create new visualization and analysis products for space science missions.

The SSV-SVT primary focus is to conduct visualization research in:

- Dynamic process models
- Remotely sensed and in situ observations
- Observation based models and simulations
- Mission plans and instrument designs
- Science collaboration
- Instrument operations
- Virtual reality.

An important goal of the SSV-SVT research is to increase NASA's science visualization display, animation, recording, archiving, and video-distribution capability from its current NTSC resolution (640 samples x 480 lines x 8 bits of color), to HDTV resolution (1920 samples x 1080 lines x 24 bits of color).

Code SR SIS Program, TRL= 3-4; expected to achieve TRL=6 in 2004.

POC: Shigeru Suzuki

Satellite Orbit Analysis Program (SOAP) (JPL)

SOAP is an interactive simulation that employs three-dimensional animation to display the relative motions of satellites, ground stations, aircraft, ships, the Sun and the Moon. The

CHAPTER 4. NASA INFORMATION TECHNOLOGY RESEARCH AND DEVELOPMENT

positions and velocities of these moving platforms are calculated from user-defined initial conditions using embedded propagation algorithms. Users can build coordinate system hierarchies, which are then used to construct three-dimensional views, orient sensors, and define spacecraft altitudes. SOAP runs as a native application under Windows 95, 98 and NT. SOAP also runs on Power Macintosh computers and Sun Sparcstations running Open Windows or OSF/Motif. SOAP supports a rich set of user-defined animated graphical and textual displays. Three-dimensional perspective projections and parameterized rectangular projections can be built using platform positions and user-defined coordinate systems. These projections can contain detailed Earth and star maps with options for user-defined features. Satellite orbit trajectories, ground traces, Earth footprints, and sensor field of view (FOV) volumes may also be displayed. Many options exist for defining animated time-based variable plots and instantaneous data displays. Graphical output can be generated in a variety of formats. A report generation feature supports text file output of tabular simulation data in spreadsheet format. Visibility relationships between simulation objects are obtained using sensor FOV volumes having userspecified geometric constraints. A radio frequency communications model is also provided. Supported FOV geometries include sections of sphere, sections of cones, and polygonal solids. Each FOV volume is assigned a user-defined coordinate system for pointing and orientation and may be assigned to multiple platforms. Earth occlusion and other constraints may be taken into account when computing visibility status. Links and cues are used to indicate when visibility conditions are met.

POC: Charles Acton

Autonomous Feature Identification (AFT) and Data Compression (JPL)

Identifying common features in multiple images of surfaces and atmospheres is the most fundamental problem in executing autonomous planetary missions. The features are required to identify targets, determine spacecraft position, measure displacements, and compute wind velocity. The goal of the Autonomous Feature Identification and Data Compression task is to establish an operational Windows Interface for Nominal Displacement Selection (WINDS). WINDS will provide JPL with a feature identification, displacement measurement, velocity measurement, terrain analysis, atmospheric analysis and terrain/atmospheric animation capability. This capability will be implemented in the Multi-mission Image Processing Laboratory - Digital Image Animation Laboratory. WINDS will provide a test bed for planning autonomous missions. It will enable us to design, develop, test and validate algorithms intended for on-board implementation using the latest mission results and science models. WINDS will provide a fundamental atmospheric science analysis and visualization capability for use by the planetary science community, mission planners and mission operations personnel. Current systems use a human operator to identify features. This is expensive and time consuming, and therefore allows scientists and engineers to examine only a handful of the thousands of atmospheric images that exist. We plan to automate this process using a new program developed for correlating features in a series of atmospheric images.

SSV-SVT, Code SR SIS Program, TRL= 3-4; expected to achieve TRL=6 in 2004.

POC: Jean J. Lorre

VIZ (ARC)

 \checkmark

1

 \smile

5

. .

N.

 ∇

U

U

U

 $\overline{\mathbf{v}}$

1

5

-

E

 $\mathbf{\nabla}$

U

U U

VIZ is a software application that handles 3-D visualization and user interaction with an environment. It comes with a set of utilities including science analysis tools, planning tools for robotic control, and various utilities for telemetry/sequence replay and simulation display. It also provides animation capabilities. Viz is the latest version of the Autonomy and Robotics Area's developments of Virtual Environment for Vehicle Interfaces. Viz employs a client-server based architecture to allow the developer to rapidly tailor Viz to specific applications. It is designed to run as a rendering server to which clients connect in order to manipulate to the 3-D environment. In this way, the core of the 3-D functionality is isolated from other application specific issues. The default user interface for Viz exposes the application's basic functionality in an easy-to-use manner. The interface is divided into three main windows: the 3-D visualization window, the toolset window, and the display window. The 3-D visualization window renders the environment. It includes any 3-D object you load into Viz, such as photo-realistic terrain models and CAD models of the robotic system. Using the mouse in this window, you can navigate in the 3-D environment, look around, zoom onto a feature, popup different views, inspect the wireframe of the terrain, and perform operations on the environment or interact with the objects. On Silicon Graphics Octane and Onyx workstation, Viz can display the scene in stereo-mode, to give a 3D effect with the Stereographics glasses. The Toolset window allows you to access all the tools and functions of the Viz software package by clicking on the appropriate button. The Display window displays status information from the application to the user.

POC: Lawrence Edwards

The Web Interface for Telescience (WITS) (JPL)

WITS is an Internet-based tool that enables members of geographically-distributed science teams to participate in daily planetary lander and rover mission planning. WITS enables the viewing of down-linked images and results in various ways, terrain feature measurement and annotation, and the planning of daily mission activities. WITS is written in the Java language and is accessible by mission scientists and the general public via a Web browser. The public can use WITS to plan and simulate their own rover missions. WITS was used during the 1997 Mars Pathfinder mission primarily for public outreach and was evaluated as a science operations tool at JPL. WITS capabilities are being combined with rover control workstation capabilities to create an integrated tool for Mars Exploration Rover (MER) operations. Two MER rovers will land on Mars in January 2004.

4.5.7 Distributed Collaboration

The changes in technology are not only influencing the amount of data acquired, or the way data are analyzed, but they are also affecting the environment in which scientists are working. The world-wide internet connectivity makes it possible for scientists to communicate with each other easily. This ease of communication and the developments in complex instrumentation and theoretical models promote large collaborative efforts. At present the communication among the collaboration members is mostly via e-mail, ftp and voice-mail. No collaborative tools exist to effectively and intuitively facilitate the scientists in conducting their scientific investigations seamlessly in a distributed environment. We need a tool, in the spirit of Microsoft's Netmeeting,

that will give us the ability to communicate, but with the addition of data visualization and manipulation capabilities.

Science proposals are also developed in a distributed environment, and e-mail is at present the primary means of communicating ideas and changes to the proposal. E-mail is asynchronous, however, and a proposal preparation tool allowing simultaneous, multi-user access would be much more efficient.

Society as a whole is now becoming more and more mobile, and this change is also seen in the scientific community. Scientists are always on the move conducting their observations, going for meetings, etc. Simultaneously, observatories are changing operations strategy so that they can make opportunistic science possible. This implies that scientists have to interact and respond with observatory staff on short time scales. The present strategy is to respond via telephone and e-mail with minimal data available for decision making. The science community is not yet taking advantage of the new developments and capabilities of mobile devices, such as PDAs. Strategies and applications that will permit rudimentary analysis using PDAs should be developed so that scientists can respond in near real time independent of location.

Due to limited funding, observatories must work with smaller and smaller operations staff, even as instrument complexities and data volumes are increasing. We need to consider developments in computer science to generate tools that can provide intelligent support to scientists for science goal monitoring during operations. This is an important step before we can consider autonomous science event detection, which is considered strategically critical for future missions.

Certain observatory operations could be farmed out to the science community, thus reducing science operations costs. For example, detector calibration could be done by the scientists in the community, but tools are required that would make it easy for the results of such work to be integrated back into the main calibration strategy. This is easy in an environment where there are only a few people involved, but complex instruments need many more people and the coordination effort becomes an insurmountable impediment without intelligent tools for collaboration.

With the advent of Java, the first steps in developing collaborative proposal preparation tools have been taken. Two examples are the scientist's expert assistant and the visual observation layout tool. These tools are very rudimentary.

The scientist's expert assistant (SEA) comprises a set of software tools to guide scientists in developing valid observing programs, such as:

- A tool to visualize the field-of-view (visual target tuner)
- An exposure time calculator
- A tool that manages collections of observations
- A tool for target/telescope/instrument/detector simulations.

SEA can be leveraged by several user groups:

CHAPTER 4. NASA INFORMATION TECHNOLOGY RESEARCH AND DEVELOPMENT

- For observers to effectively determine how various parameters affect their data and their scientific objectives.
 - Phase 0 tools for initial framing of observations
 - Validate proposed observations ahead of time
 - New complex instruments are driving need for newer visualization tools
- For observatory staff to characterize and understand the telescope/ instrument/ detectors, facilitating better analysis of instruments with fewer calibrations.
- For the archive user to understand the quality and limitations of an archival image.

Innovations incorporated in SEA include:

- Single integrated suite of tools that can be used from observation planning (idea) to observation execution (data)
- Pluggable design allowing multiple disparate models and tools to be integrated into the SEA framework
- Support for multiple observatories and instruments
- New visualizations of data, including spectroscopic data
- Intuitive user interface and tools that are configurable by the end-user
- Generic, flexible data simulation capability that can be dynamically controlled by the end user interactively
- Integration and comparison of simulated images with historical archive images.

VOLT is also a Java application like SEA that helps automate the planning of observations, especially multi-wavelength observations by multiple observatories. This tool is developed to increase the scheduling probability of all observations. It can be used as a standalone tool or in tandem with SEA for a complete observation planning tools set. Volt has the same objectives as SEA. VOLT has been funded by the SOMO Technology Development Program. This tool can also be leveraged by observatory staff to help mission schedulers coordinate observations among various observatories.

4.5.8 Communication with Diverse Audiences

Knowledge management tools that permit communication among team members and coordination of documents (production, publishing and archiving) are commercially available. Few science organizations take advantage of these powerful tools. Such software is particularly useful for coordinating science results to report to management and to provide material for manipulation for public consumption. As an example, both managers and public affairs coordinators could have access to a document management system where scientists routinely post highlights with figures and images. While a manager may use the material in a different way than the public affairs coordinator, the scientist need only make the material available once; s/he needn't recreate the wheel each time there is a need-it-by-yesterday request for information. Private industry learned this lesson years ago: information technology has enabled businesses to

-

provide direct access to information by the consumer of the information, thus eliminating costs incurred in the preparation of reports by someone other than the end-consumer.

An area that could greatly benefit from further development of information technology tools and applications, however, is the communication of science to learners in both the formal and informal education communities. Advances in information technology have offered unprecedented opportunity for educators and learners to access scientific data and information, as well as expanding opportunities for participation in scientific investigations. IS has supported several technology initiatives to the furthering of formal education and lifelong learning, and has played a key role in supporting pioneering web-based educational applications.

Early in the development of the web, IS funded activities took advantage of the flexibility of the medium to provide up-to-date data and information with a timeliness that is simply impossible with textbooks. Such web-based educational sites capture student fascination with NASA's mission by providing information on current explorations. For example, Rice University, funded through HPCC, developed a digital museum by constructing interactive displays of real-time earth and space-science data. This interactive exhibit debuted at the Houston Museum of Natural Science and is now generally available for museums, schools, and individuals around the country. Similarly, the Lockheed Martin Solar and Astrophysics Laboratory, also funded through HPCC, offers the latest solar images, movies, science nuggets and variety of hands-on learning activities at the Yohkoh Public Outreach Project. These sites offer educational experiences that cannot be provided through traditional media.

NASA has also supported projects providing resources specifically for teachers to facilitate hands-on and minds-on inquiry-based learning. The Smithsonian Astrophysical Observatory's award-winning Everyday Classroom Tools, is an inquiry-based science curriculum for kindergarten through sixth grade (HPCC funded). This site provides end-to-end resources for teachers, including background materials to bring the teachers up to speed, carefully-developed Threads of Inquiry (lesson plans), and turn-key activities (Eyes on the Sky, Feet on the Ground: Activities for Students). Such full-service web sites for teachers are particularly effective, given the large number of teachers who teach science but have little or no science training.

Perhaps the most powerful impact to learning delivered by advances in information technology is the ability to remotely participate in scientific investigations. The Telescopes in Education (TIE) project at JPL, funded in part through OSS and Code FE, has been wildly successful in engaging the K-12 education community in real-time, hands-on, interactive astronomy activities. Hundreds of schools in the US, Australia, Canada, England, and Japan have participated in the TIE project, remotely controlling the 24-inch telescope at the Mount Wilson Observatory from their classrooms. The demand became so overwhelming that one telescope was not enough, and 24 other telescopes have been (or are now in the process of being) outfitted for remote use as TIE affiliates.

A second powerful example of remote participation approaches the subject from a different angle: at Carnegie Mellon University, the EventScope project, funded through Code FE, has developed a virtual-reality viewer integrated in a web-browser for remote exploration of NASA datasets. They include curriculum modules (e.g. for their Mars exploration, an inquiry-based lesson to explore the possibility of water on Mars using MOLA data) and assessment tools. Both of these examples put learners in the driver's seat for exploration of space science data.

4.6 IT Programs and their FY2001 and FY2002 Investments

Information technology research and development is funded by a variety of OSS and OAT programs. This section is intended to provide a summary of these programs and their investments. When evaluating the impact of these investments, it is important to place these investments in perspective. Information Technology is a very broad field that covers an extremely wide range of topics. Furthermore, much of this investment is in low and mid TRL research. Maturation of this research and the eventual infusion of the research into a mission can easily take 10 years within NASA since technology development is often frozen 5 years before launch for a NASA mission. The missions that we are conducting today are seeing the benefits of the investments over the last 5 to 10 years. To evaluate this benefit and compare it against the cost of the investment, it is necessary to look at the magnitude of this investment in the past not at its current level.

For each program, this section provides a brief overview, detailed funding information on their investments and information about changes for FY02. Note that many of these programs are undergoing significant changes from FY01 to FY02. For the purposes of this study, we have limited the scope of the assessment to those programs that either explicitly focus on the OSS needs or are cross-enterprise in nature. While work developed within other technology programs may also eventually benefit OSS, it is difficult to quantify and measure this since the impact is diffuse in nature. Furthermore, a comprehensive analysis of these investments was outside the scope of this assessment. For cross-enterprise programs, an assessment was also made of the percentage relevance to OSS to generate a weighted investment. The weighted investment dollars can be used to gain a rough estimate of the agencies IT investment relevant to OSS. The relevance measure is a qualitative assessment derived from either a detailed review of the tasks or made by the program manager. Thus, a rating of 70% means that 70% of the investment has some direct relevance to OSS. Note that for a single program, the sum of the relevance measure if applied to each enterprise would be greater than 100% since most of the tasks are relevant to more than one enterprise. At the end of this section, a brief description is provided on some of the other IT programs within the agency.

4.6.1 FY2001 Program

A brief summary of the investments for the programs discussed below is presented in Table 4-3. Two different columns are used to describe the FY01 investment. The first column is the total investment while the second column is weighted by the relevance of the various portions of the program to OSS for the cross-enterprise programs.

E72

Program	Enterprise	Investment (\$K)	Weighted Investment (\$K)
Thinking Systems (Space-based)	R	8,163	7,801
Intelligent Systems	R	32,000	22,526
HPCC	R,S,Y,F	77,203	37,370
SAIT	S	2,500	2,500
AISRP	S	2,500	2,500
Mars Technology Program	S	5,420	5,420
Interplanetary Network and Information Systems Technology Program	S,M	4,533	4,083
New Millennium Program	S	460	460
ISE/NGI	R	18,000	7,200
IT-Base	R	49,000	0
Total Investment (\$K)		199,779	89,860

Table 4-3. FY2001 IT Funding

Here is a brief key to the funding information that we have tried to provide for each program.

• Technology areas: breaks down the investments within the program into the five technology areas identified within this report.

J

- FY01 investment: total investment in FY01 by investment areas.
- Intended relevance to OSS: For cross-enterprise programs, this is a number from 0 to 1 to evaluate the percentage of direct relevance to OSS needs for each of the investment areas.
- FY01 investment adjusted for relevance: multiplies the FY01 dollars by the relevance to OSS to get a weighted investment.

Space-Based Thinking Systems Program

The Thinking Systems program has been part of the Cross-Enterprise Technology Development Program. This program was intended to address a broad range of agency cross-enterprise needs. It used to be run out of OSS although it was switched to OAT a few years ago. Over the last few years, this program has seen a significant reduction in the funds available within the program. FY01 is the last year of the program with the funds and tasks being transitioned into various different programs in FY02. The Thinking Systems element is being moved into the CICT program.

The Thinking Systems Program has historically addressed many of the same research areas as the new Intelligent Systems Program. In fact, it was the success of the Thinking Systems program in Remote Agent and through other projects that led in part to the development of the Intelligent Systems program. The Intelligent Systems program was sold as an augmentation to the existing investment in this area under the Thinking Systems element. For FY02 the tasks from the Thinking Systems program and the support for these tasks has been moved into the Intelligent Systems portion of the CICT program.

FY2001 funding for the Thinking Systems program is shown in Table 4-4.

Technology Areas	Investments (\$K)	Weighted relevance to OSS	Relevance weighted investment (\$K)
Highly Robust Autonomous Systems	4799	1	4,799
Software Engineering and Highly Reliable Software	884	1	884
Computing Communications and Distributed Systems	130	1	130
Virtual Mission Operations/Human Machine Systems Science Data Processing, Access, Analysis &	1208	0.7	846
Knowledge Discovery	1142	1	1,142
Other			
Total Investment (\$K)	8163		7,801

Table 4-4. FY2001 IT Funding by the Thinking Systems Program

Changes in FY02

 $\overline{\mathbf{\nabla}}$

V

U U

 $\mathbf{\nabla}$

 $\mathbf{\nabla}$

 $\overline{\mathbf{v}}$

 $\mathbf{\nabla}$

 \sim

 $\mathbf{\nabla}$

10

V

 ∇

IE

 $\overline{\checkmark}$

 • Integrated into CICT. FY02 continues funding competitively selected tasks in their last year.

Intelligent Systems

FY01 was the first full year of the Intelligent Systems Program managed by Ames research center. This program is a basic research program that is performing research in the areas of Automated Reasoning, Human-Centered Systems, Intelligent Data Understanding and Revolutionary Computing. While its focus is on TRL 1 through 3 technology, the program has spike investments that will mature selected technologies as high as TRL 6. In addition to investments within NASA, the IS program has been directed by OMB to build a broader research community that includes significant university participation. Close to 50% of the IS budget is spent on university directed research allocated through competitive selection. A primary enterprise has been identified for each of the program elements. Most of the spike investments that will mature technologies up to TRL 6 will use an application from this primary enterprise to help focus the research while it is maturing.

As shown in Table 4-5, the total funding for this program was \$32M in FY01 and it is expected to go up to \$49.4M in FY02. Of this amount, \$3M has been allocated to one of the new Research and Engineering Technology Institutes that are being started this year.

Technology Areas	Investment (\$K)	Weighted relevance to OSS	Investment adjusted for relevance (\$K)
Highly Robust Autonomous Systems Software Engineering and Highly	10,477	1	10,477
Reliable Software Computing Communications and	1,584	1	1,584
Distributed Systems Virtual Mission Operations/Human			0
Machine Systems Science Data Processing, Access,	8,173	0.4	3,269
Analysis & Knowledge Discovery	7,617	0.4	3,047
Other _	4,149	1	4,149
Total Investment (\$K)	32,000		22,526

T.L. 4 E	EX70001	IT En line	. h 4h 1	- tall: and C	
1 able 4-5.	F I 2001	II Funaing	g by the i	intemgent 5	ystems Program

Changes for FY02

- The IS budget is \$49.4M for FY02 and it is expected to increase to its full amount of \$67M for FY03 and beyond.
- The IS program is one of a number of programs that have been integrated into the CICT program in FY02. More details about this information is provided at the end of this section.

High Performance Computing and Communications (HPCC)

The HPCC program is a focused program in the area of high-end computing and networking. The bulk of the investments are in the TRL 4 to 6 range. In FY01, the OAT and Code Y investments was about \$22M while the OSS investment was about \$19M. The bulk of the OAT investment was focused on the needs of the OAT customers while the Code Y investment has about 50% relevance to OS S. All of the investment in this area falls under the computing, communications and distributed systems technology area. Table 4-6 shows the FY2001 funding for the HPCC program.

HPCC Level 2	Investing Code	Investment Amount (\$K)	Weighted OSS Relevance	Weighted relevance investment (\$K)	
Computational Aeroscience	R	23,403	0.0	0	
Learning Technologies Project	F	4,000	0.2	800	
NASA Research and Education Network	R, Y	3,100	0.25	770	
Earth and Space Sciences Project	Y	21,800	0.5	10,900	
Remote Exploration and Experimentation Project	S	24,900	1	24,900	
Total Investment (\$K)		77,203		37,370	

Table 4-6. FY2001 IT Funding by the HPCC Program

Changes in FY02

• Both OAT and OSS are terminating their portions of this program for FY02.

Mars Technology Program

The Mars Technology Program is intended to develop a broad range of technologies to meet the needs of the Mars Program. About 80% of the investment is focused directly on developing technology for the planned missions with the remaining 20% develops a broader set of technologies for longer term exploration plans. Of course, only a portion of this program is focused on information technology. A rough estimate of the funded tasks identified a total investment of about \$5.4M focused on IT as shown in Table 4-7. Since the Mars Program is a OSS program, all of the program is clearly relevant to the OSS needs.

Technology Areas	Investment (\$K)
Highly Robust Autonomous Systems	2,280
Software Engineering and Highly Reliable Software	1,740
Computing Communications and Distributed Systems	
Virtual Mission Operations/Human Machine Systems	1,400
Science Data Processing, Access, Analysis & Knowledge Discovery	
Total Investment (\$K)	5,420

Table 4-7. FY2001 IT Funding for the Mars Technology Program

Changes for FY02

• The Mars Technology Program is undergoing major changes due the postponement of Mars 07 to Mars 09. This has resulted in a total cut of \$5M0. Almost all of the IT investment has been eliminated due to this cut.

Other OSS Programs

In addition to the programs listed above, there are three other OSS programs that have investment in the IT area: AISRP, the Interplanetary Network and Information Systems Program, and New Millennium Program. We have not obtained any information about the funding for AISRP so not information is provided. The other two programs have limited investments in this area at the current time. Both programs are designed as mid to high TRL programs. The numbers are only included for one of these programs in Table 4-8.

Table 4-8. FY2001 IT Funding for the InterPlanetary Network and Information Systems Technology Program

InterPlanetary Network and Information Systems Technology Program	Investment (\$K)	Weighted OSS Relevance	Weighted relevance investment (\$K)
Code M Funded Activities	2578	0.82	2,128
OSS Funded	1955	1	1,955

IT-Base Program

In addition to the programs listed above OAT also has an investment of about \$46M in the Information Technology Base program. This program is a low-TRL program that has historically been focused on OAT IT needs. While much of the research may eventually be relevant to OSS, it has not been focused on their needs and as a result would only be diffusely relevant. Work within this area includes neuroengineering for adaptive control of damaged airplance, high reliability software, and knowledge management for advanced aero-dynamic simulation and wind tunnel data. Detailed information is not provided for the funding for this program.

4.6.2 FY2002 Program

As mentioned in each of the sections above, a number of major changes are occurring between FY01 and FY02. Here is a brief list of these changes:

• The OAT IT programs are all being combined into the CICT Program.

3

v v

V

U

S

- OAT has a new initiative called Engineering for Complex Systems. The funding for this program is \$28M for FY02. This is a cross-enterprise, mid-TRL program that has significant relevance to OSS. A significant portion of the program is in information technology investments.
- Both the OAT and OSS portions of the HPCC program have been terminated for FY02.
- The IT investments from the Mars Technology Program have been eliminated for FY02 due to major cuts to the program.
- The Intelligent Synthesis Environment program has been terminated for FY02.

The total impact of these changes is a decrease of about \$34M dollars between FY01 and FY02 for the OAT investments, with a corresponding reduction of about \$12M in OSS-relevant research (shown in Table 4-9).

Program	Enterprise	Investment (\$K)	Weighted Investment (\$K)
HPCC	R,S,Y,F	24,900	11,250
Mars Technology Program	S	6,000	6,000
Interplanetary Network and Information Systems Technology Program	S,M	4,119	3,669
New Millennium Program	S	1,546	1,546
Engineering for Complex Systems	R	13,400	7,500
Computing, Information and Communication Technology	R	115,615	47,681
Total Investment (\$K)	-	165,580	77,646

Table 4-9. FY2002 IT Funding

4.6.3 Scope of Assessment

There appears to be a large gap between the IT research funding identified above with relevance to OSS (together totaling about \$200M) and that suggested by HQ at the beginning of this study (upwards of \$250M). Moreover, the Technology Inventory Database lists over \$428M of tasks in Autonomy and Information Systems for FY01. It appears difficult to reconcile these 3 sets of numbers, but it should be clear that this report describes mainly the work represented by the smaller number (i.e., ~\$150M, excluding the \$49M from IT-Base).

T

5. Non-NASA IT R&D Programs (Scope, Drivers, Role)

どして

 $\mathbf{\nabla}$

 $\overline{\checkmark}$

 $\mathbf{\nabla}$ $\overline{\mathbf{\nabla}}$ $\overline{\mathbf{v}}$ $\overline{\mathbf{\nabla}}$ V $\mathbf{\nabla}$ $\overline{\nabla}$ \sim \checkmark $\overline{\mathbf{v}}$ $\overline{\mathbf{\nabla}}$ $\overline{\mathbf{v}}$ $\mathbf{\nabla}$ C $\mathbf{\nabla}$ U V $\overline{\mathbf{v}}$ $\overline{\mathbf{v}}$ $\overline{\mathbf{v}}$

.

Contents

<u>Page</u>

5.	Non	-NASA IT R&D Programs (Scope, Drivers, Role)	
	5.1	National Science Foundation	
	5.2	Defense and Advanced Research Projects Agency	
	5.3	Oracle	
	5.4	IBM Perspective on NASA IT Assessment	
	5.5	Perspective from Academia	

.

•

.

5. Non-NASA IT R&D Programs (Scope, Drivers, Role)

5.1 National Science Foundation (NSF)

NSF'S Directorate for Computer and Information Science and Engineering (CISE) has three goals:

- To enable the United States to uphold a position of world leadership in computing, communications, and information science and engineering
- To promote understanding of the principles and uses of advanced computing, communications, and information systems in service to society
- To contribute to universal, transparent, and affordable participation in an information-based society.

To achieve these goals, the CISE Directorate supports investigator-initiated research in all areas of computer and information science and engineering; helps develop and maintain cutting-edge national computing and information infrastructure for research and education in general; and contributes to the education and training of the next generation of computer scientists and engineers.

CISE activities are core to NSF's efforts in information technology, including the Information Technology Research Program. Several CISE programs directly relate to the aims of the NASA OSS Themes.

5.1.1 Overview of Relevant NSF CISE Programs

Robotics and Human Augmentation

Supports research fundamental to the design of machines and systems that implement some characteristics of intelligence, so that the machines can serve effectively to augment human activities. Research topics include machine sensing, perception, and action; automatic representation, reasoning, and planning for complex physical tasks involving temporal and spatial relationships; integration of sensing and modeling of task environments; hardware and algorithmic design of robotic systems, including micro- and nano-scale systems; communication and sharing of task control between human and machine and among machines; and linkage and cooperation among geographically-separated robotics resources.

Advanced Computational Research

Supports a range of enabling technologies needed to advance the state of the art in highperformance computing, and brings advanced computing and simulation capabilities to bear on fundamental problems throughout science and engineering. Technologies of particular interest include (1) data handling and visualization; (2) scalable systems; and (3) high-performance algorithms and applications.

Software Engineering and Languages

Supports fundamental research underlying the development and evolution of quality softwarebased systems. Projects may study or develop methods, processes, tools, or environments, taking a conceptual, experimental, or developmental approach, or may represent innovative work in the theory and design of programming languages, language semantics, and programming environments. Specific research topics include domain-specific languages for specification and design; constructive approaches to software design and evolution; issues of software modularity and composition; enhancement of confidence and quality; automating stages of software development; distributed and network environment issues, including distributed development and software security; and formal foundations for all aspects of software engineering and programming languages.

Networking Research

Focuses on the fundamental science and technology needed to facilitate the efficient high-speed transfer of information through networks and distributed systems. Projects funded range from network design and performance evaluation to middleware and software frameworks in support of applications running on top of networks and distributed systems. Projects may also address how networks and distributed systems interact with underlying communications technology and with other related disciplines. Research areas include high-speed, optical, wireless, and mobile networks; traffic control; resource management; quality of service; protocols; multicast; network security, design, and management; performance evaluation; network architectures; network systems; object-oriented frameworks for networks; agent-based networks; multimedia applications; and multiple-access protocols.

5.1.2 Overview of the NSF Information Technology Research (ITR) Program

The NSF ITR program is a five-year priority area for research at the intersection of information technology and the sciences. It began in FY 2000 as a \$90M, cross-Foundation program, and is funded at \$215M in the current (FY 2001) fiscal year. There are three sizes of research awards made in the program: small awards of up to \$500,000 total award, usually for individual investigators embarking on a new direction of multidisciplinary research involving information technology; medium awards of up to \$5M total award that typically funds collaborations across several disciplines; and center-level awards of up to \$15M total award to fund multidisciplinary, collaborative efforts that have significant impact on the larger community of scientists and the public as well. The program was developed in response to the Presidential Information Technology Advisory Committee suggesting to the President that the country was significantly under-invested in information technology research. In the final three years, the program is expected to grow beyond its current level and then be folded into continuing efforts across the Foundation.

Outcomes of the program are primarily new ideas, new research staff, and new, informationbased tools for the conduct of science. The Foundation's mission is at the beginning of the research life-cycle, meaning that transitions of research results into new products for both government and public use will rely on development elsewhere. The results of the ITR program are expected to seed transformations of both science and society at fundamental levels.

5.1.3 Potential for Collaboration with NSF ITR Program

The NASA OSS Theme needs are Autonomy, High Performance Computing. Highly-Reliable Software, and Simulation and Modeling. The ITR program vision for FY 2003 includes Enabling Research on Software and Hardware Systems, Augmenting Individuals and Transforming Society, and Scientific Frontiers of Information Technology. The call for proposals for FY 2002 is also structured to represent this vision. Within the theme of enabling research, proposals will be awarded in high-performance computing and reliable software. Within the theme on the Frontiers of IT, awards will be made in simulation and modeling across all of the sciences. The overlap between the NASA themes and the ITR themes affords significant opportunity to collaborate. Plans are currently being considered to collaborate on funding an ITR large proposal this fiscal year in the development of rovers to collect data on glaciations in Antarctica: A Mobile Sensor Web for Polar Ice Sheet Measurements, University of Kansas (0122520) \$5.49M, plus ~\$2M of NASA support. A brief description of this task follows. Although the immediate impact of sea level rise (from melting of polar ice sheets) may be less severe than other effects of global climate change, the long-term consequences can be much more devastating since nearly 60% of the world population lives in coastal regions. Understanding the interactions between the ice sheets, oceans and atmosphere is essential to quantifying the role of ice sheets in sea level rise. This research project involves the innovative application of information technology in the development and deployment of intelligent radar sensors for measuring key glaciological parameters. Information on near-surface internal layers will be used to estimate the average, recent accumulation rate, while the deeper layers provide a history of past accumulation and flow rates. A tracked vehicle and an automated snowmobile will be used to test and demonstrate the utility of an intelligent radar in glaciological investigations.

Collaborations can be developed between the two agencies by either transfer of money to NSF to assist in the costs of projects in which there is common interest or by each agency providing funds to the projects separately. Both mechanisms are currently in use between NSF and other agencies, e.g., DARPA and several institutes of the NIH. In either case, it is helpful to have a memorandum of understanding between the agencies and NSF that described the scope and mechanism of the arrangements. Such agreements are a prelude to either a joint solicitation for proposals or interagency co-funding of projects under existing programs or solicitations. These agreements are usually signed by senior management in each agency prior to entering into such joint activities.

5.1.4 Transition Issues for NSF ITR Program

The infusion of IT to customers and products is not a function of the National Science Foundation except as the technology provides tools for the conduct of science, such as infrastructure or data. The best example of this was the NSFNET, related networking technologies, and the first public web browser that effectively transitioned the ARPANET into the INTERNET and the World Wide Web. NSF-sponsored research normally does not transition into use until several years after NSF funding has ended.

There has been recently, a series of planning efforts to increase infrastructure support for science and engineering research across the Foundation. This is a type of research transition that directly

e e affects science and engineering research. As such, these efforts are directly in support of "customers" of the NSF, that is the community of scientists and educators. The recent NSF ITR Program announcement states that IT is essential for our economy, our research, our education, and many other areas of life. Critical national problems in health care, the environment, government operations, teaching and scholarship all require IT knowledge for their solution. The solicitation requests proposals that address fundamental research and education in IT; IT implications for individuals, society, and scholarship; or application areas at the intersection of IT and other science or engineering disciplines.

5.1.5 Summary of NSF ITR

- \$90M in 2000, ~\$215M in 2001 and ~\$215M in 2002
- NSF Technical Advisory Committee- "federal support for long-term research on IT has been dangerously inadequate"

Ś

- Why? boost to the discovery phase of sciences -sensing, data sharing, collaborating sharing of hypotheses
- What is IT? Multidisciplinary focus
 - CS, infrastructure, fundamental new theory as in biology
- Infusion of IT to products is not an NSF mission
- Collaboration opportunities
 - Research on architectures, scaling, robustness, embedded software
 - Research on multimodal-multilingual interaction, digital libraries, social impacts of IT, organizational IT, educational technology
 - Algorithms, databases, tools, modeling, visualization, applications in the sciences
- Existing MOU examples
 - Biocomputing MOU with DARPA
 - Neuroinformatics MOU with NIH
- Plans with NASA are currently being considered to collaborate on funding an ITR large proposal this fiscal year in development of rovers to collect data on glaciations in Antarctica
- Most larger ITR awards this FY are infrastructure research, e.g., "mobile sensor web for polar ice sheet measurements"

A high-level breakdown of NSF IT funding is shown in Figure 5-1.

5.1.6 Summary of NSF Computer and Information Science and Engineering

Advanced Computational Infrastructure and Research

Advanced Computational Infrastructure and Research provides access to, and support of, highend computing infrastructure and research for the national scientific community through the Partnerships for Advanced Computational Infrastructure program, and through the Advanced Computational Research program.

Advanced Networking Infrastructure and Research

Advanced Networking Infrastructure and Research is concerned with Advanced Networking Research (ANR) and Advanced Networking Infrastructure (ANI).

Computer-Communications Research (C-CR)

 $\mathbf{\nabla}$

U

U U

 ∇

U7

 $\mathbf{\nabla}$

--

5

U

-

57

e e

-

5

1

S

U U U

U

 $\mathbf{\nabla}$

U

U

U

9

Ø

e e

V

e e C-CR supports research in a broad array of areas including design automation; computer systems architecture; software engineering and languages, operating systems and compilers; theory of computing; numeric, symbolic, and geometric computation; communications; and signal processing systems.

Experimental and Integrative Activities (EIA)

EIA promotes the development of experimental computer and communications research, furthers the evolution of multidisciplinary research involving CISE and other disciplines, contributes to the creation of a diverse personnel pool, carries out exploratory and prototype projects crossing organizational boundaries, operates special international activities, and supports special studies and analyses on issues affecting CISE disciplines.

Information and Intelligent Systems (IIS)

IIS strives to increase the ability to use information for human ends by supporting research to improve the ability to generate, store, organize, locate, communicate, and store knowledge using new technologies. This recognizes that high quality content, its accessibility, and its usability are important benefits provided by new technology, and are complementary to bandwidth and disk space.

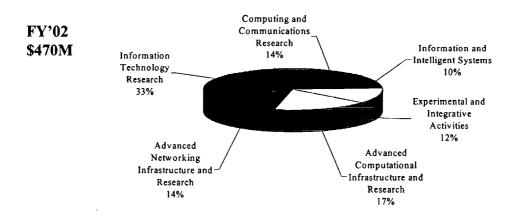


Figure 5-1. Computing and Information Science and Engineering Breakdown (includes ITR and other Information Technology Programs)

 \checkmark

U U

۲

1997

J

*

J

J

U

e v

1

U

S

9

y y

-

-

5.2 Defense and Advanced Research Projects Agency (DARPA)

DARPA is the technical change leader for the Department of Defense. Its mission is to promote revolutionary technical innovations to support our national security. Current DARPA research includes information technology, space, biological warfare, micro systems, and material research for our military forces to achieve full spectrum dominance. DARPA maintains a focus on high-risk research and unlike the services, it does not manage formal acquisition programs (i.e., as mandated by the DOD 5000-series policy documents). Thus, DARPA complements, but is not a substitute for, the service science and technology and acquisition organizations.

5.2.1 Information Technology Office Programs

Architectures and Design

Autonomous Negotiating Teams

The Autonomous Negotiating Teams program develops software technology to resolve timecritical constraints in logistics and mission planning, including integrated maintenance and mission planning to support the operation of Marine Attack Squadrons, real-time mission planning and dynamic replanning experiments for UCAV operation, and adaptive scanscheduling for electronic warfare platforms. (\$13.9 M)

Composable High Assurance Trusted Systems

The CHATS program is developing the tools and technology that will enable core systems and network services to protect themselves from the introduction and execution of malicious code and other attack techniques and methods. (\$7.4 M)

Control of Agent Based Systems

Information superiority in the modern battlefield requires the military to have the ability to rapidly assemble a set of disparate information systems into a coherently interoperating whole. This must be done without system redesign and may include interoperation with non-DoD governmental systems, systems separately designed by coalition partners, or with commercial-off-the-shelf and open-source systems not built to a pre-existing government standard. The CoABS program is building on the technology of run-time interoperability of heterogeneous systems to develop new tools for facilitating rapid system integration. (\$9.9 M)

DARPA Agent Markup Language

The DAML program is creating technologies that will enable software agents to identify, communicate with, and understand other software agents dynamically in a web-enabled environment. Agents, (software that runs without direct human control or constant supervision to accomplish goals specified by the user) can be used to collect, filter, and process information –

a crucial need of command and control intelligence, surveillance, and reconnaissance (\$15.9 M)

Dynamic Assembly for Systems' Adaptability, Dependability, and Assurance

The DASADA program is developing dynamic gauges or measures of component composability or interoperability that will enable software components from any source to support assured applications and reconfiguration. (\$10.9 M)

Model-Based Integration of Embedded Software

The MoBIES will establish composability of large embedded software applications for temporal, noise, synchronization, and dependability constraints. To do this we will use customizable frameworks and model-based integration technology. (\$12.9M)

Networked Embedded and Autonomous Software Technology

The NEST program is developing application-independent, customizable, and adaptable services for the real-time fine-grain distributed control of physical systems. The quantitative target is to build MEMS-based, dependable, real-time, embedded applications (services, protocol libraries) comprising 100 to 100,000 computing nodes. (\$11.0 M)

Polymorphous Computing Architectures

The PCA program is developing a revolutionary approach to implementing embedded computing systems that support reactive multi-mission, multi-sensor, and in-flight retargetable missions and reduce the time needed for payload adaptation, optimization, and verification from years to days to minutes. This program breaks the current development approach of hardware first and software last by moving beyond conventional computer hardware and software to flexible, polymorphous computing systems. (\$15.0 M)

Program Composition for Embedded Systems

PCES is creating new technology for programming embedded systems that will substantially reduce development and validation effort and improve the flexibility and confidence of the resulting software. The focus is on formal methods and languages for computer aspect weaving. (\$17.0 M)

Quorum

The Quorum program is developing advanced resource management, middleware, and operating systems technology that will allow mission-critical applications with widely varying characteristics to share a common pool of networked, commercial-off-the-shelf processors, while still meeting their real-time deadlines. This technology allows resources to be dynamically

T

 \checkmark

3

v u

allocated to the most critical applications when experiencing workload surges, failures, and threat or mission mode changes, while still ensuring that other applications receive acceptable quality of service.

(ends in FY01)

Taskable Agent Software Kit

The TASK program will extend the current scientific and mathematical foundations of agentbased computing with the goal of adding rigor to the engineering of agent-based systems. (\$6.9 M)

Advanced Processing and Storage

Bio-Computation Program

The Bio-Computation Program is exploring and developing computational methods and models at the bio-molecular and cellular levels for a variety of DoD and national security applications. The program is developing powerful, synthetic computations that can be implemented in bio-substrates and computer-aided analytical and modeling tools that predict and control cellular processes and systems of living cells. (\$16.0 M)

Data Intensive Systems

The Data Intensive Systems program is developing software and hardware technologies that will enable the full use of increased processing element capability and eliminate the under-utilization of system resources due to the restricted data flow and high latency found in current memory implementations.

(ends in FY01)

High Performance Computing Systems

The HPCS program will provide a new generation of economically viable high-productivity computing systems by implementing a holistic approach to high-end architectures and software tools and environments and addressing technical issues of performance, productivity, portability, and robustness.

(\$20.0 M)

Power Aware Computing/Communication

Energy and power management has now become a critical factor for future embedded and large scientific computing applications. The PAC/C program is developing an integrated software/ hardware power management technology suite comprised of novel techniques that may be applied at all levels of a system – from the chip to the full system. This will enable embedded computing systems to reduce energy requirements by a hundred- to a thousand-fold in such military applications ranging from hand-held computing devices to unmanned air vehicles. (\$16.0 M)

Quantum Information Science and Technology

The QuIST program is developing information technology devices and systems that leverage quantum effects and technologies for scalable, reliable, and secure quantum computing and communication. Quantum computers and communication systems are potentially much more capable and secure than today's systems and can serve DoD's increasing need for secure communication and computational power to meet the stringent requirements of military data and signal processing.

(\$9.0 M)

V

 \checkmark

V

-

U U

U

V

27

5

 $\mathbf{\nabla}$

V

0

ଟ ତ

V

U

 ∇

V

T

U

U U

U

 $\mathbf{\nabla}$

T

y U

Networks

Active Networks

The goal of the Active Networks program is to develop and test a protocol architecture that allows rapid and dependable creation, reconfiguration, and deployment of new networking services. Such deployment is not possible with today's existing networking infrastructure, which relies on a uniformly standardized software base. Active Networks will achieve this goal through the concept of SmartPackets, self-directed data units, which can direct their own processing and deliver new services to the interior network nodes. (\$9.8 M)

Gigabyte Applications

The Gigabyte Applications program is developing technologies for a highly robust, high-speed networking infrastructure in a heterogeneous environment. By extending high-bandwidth capability to wireless links, it will be possible to deploy high-speed networks with many hundreds-of-megabit- to gigabit-per-second capacity in remote tactical locations with no pre-existing fiber infrastructure.

(\$24.7 M)

Network Modeling and Simulation

The goal of Network Modeling and Simulation is to create tools that are trustworthy to predict with known accuracy network behavior at varying time scales and for different network sizes and composition. These tools, along with an appropriate on-line network measurement methodology to be developed in this program, will provide a basis for on-line network control, dramatically reducing the time and cost required for functions such as parameter tuning, fielding new and situation-specific protocols, and QoS provisioning. (\$9.9 M)

Next Generation Internet

DoD applications are highly bandwidth-intensive, and their demanding requirements cannot be met by the commercially-developed networking technologies that are optimized for webbrowsing and low data-rate data streaming. The Next Generation Internet program, ending this year, has developed the key technologies, both in hardware and software, to enable access to extremely high bandwidth. The program has deployed a national-scale SuperNet testbed that ties

J

J

together several dozen sites at multi-gigabit rates. (ends in FY01)

Sensor Networks

Small, miniaturized, low-cost sensors will become more capable and pervasive in future military systems to detect ground-moving targets and biological and chemical warfare agents, and for military operations in urban terrain. To fully utilize these sensor capabilities, we must develop software that can create an ad-hoc network of deployed sensor devices, and process information collected by the sensors for reconnaissance, surveillance, and tactical uses for the war fighter. The SensIT program is producing software that enables flexible and powerful sensing capabilities for networked micro-sensors.

(\$16.8 M)

Human-Computer Interactions

Communicator

The goal of the DARPA Communicator program is to develop and demonstrate "dialog interaction" technology that enables warriors to talk with computers. Information will be accessible on the battlefield or in command centers without ever having to touch a keyboard. The "Communicator" will be wireless and mobile, and will function in a networked environment.

(\$8.9 M)

Information Management

The IM program is: (1) developing repository technology to rigorously register, classify, and manage multimedia document streams; (2) integrating knowledge-based and statistical analysis techniques to extract critical information from large multi-source collections automatically; and (3) evaluating the potential of machine translation technology to support multilingual information analysis.

(ends in FY01)

Mixed Initiative Control of Automa-Teams

The MICA program will develop enabling technologies for applying the collective power of teamed automatons to representative military operations in the presence of human operators. MICA will develop the theory, algorithms, software, and modeling and simulation technologies to coordinate the multi-level planning, assessment, and operation of distributed semi-autonomous forces with collective objectives through the hierarchical application of systems and control theoretic methods.

(\$10.0 M)

Rapid Knowledge Formulation

At present, complex military problem-solving tasks are either performed entirely by human operations officers and intelligence analysts, or with minimal assistance by small knowledge

bases. The RKF project continues to develop methods to conduct rapid database searches, construct knowledge bases, and draw inferences for key information. The RKF program is enabling end-users to directly enter knowledge into knowledge bases and to create massive knowledge bases (106 axioms) in less than one year. It will allow artificial intelligence novices to directly grasp the contents of a knowledge bases and to compose formal theories without formal logic training.

(\$13.0 M)

Software-Enabled Control

The goal of the SEC program is to leverage increased processor and memory capacity to achieve higher performance and more reliable software control systems for mission system platforms. (\$19.3 M)

Translingual Information Detection, Extraction, and Summarization

The TIDES program is creating technology to enable English speakers to locate, access, and utilize network-accessible information in multiple languages without requiring knowledge of those languages.

(\$19.8 M)

Ubiquitous Computing

A grand challenge for information technology is bridging the gap between the physical and digital worlds. Computers should disappear into the background while information becomes ubiquitous. The Ubiquitous Computing program focuses on developing the underlying technologies to provide accessible, understandable, relevant information to mobile users, based on an understanding of the user's tasks and informational needs, to provide the warfighter with greater and more timely situational awareness – thereby increasing his survivability, lethality, and effectiveness.

(\$8.7 M)

Large Scale Applications – Robotics and Intelligence/Force Protection

Mobile Autonomous Robot Software

The MARS program is developing software technologies that can enable machine-learning strategies to automatically generate sophisticated robot behaviors such as autonomous navigation and real-time obstacle avoidance. These sensor-mediated behaviors will reduce the requirement for remote operator control for robots employed in tactically realistic environments including complex, dynamic environments such as urban combat battlespaces. (\$19.0 M)

Software for Distributed Robotics

The SDR program is developing robot software technologies to allow a single soldier to interact naturally with and intuitively control a large swarm of very small micro-robots performing a

collective task. (\$7.9 M)

Bio-Surveillance

The Bio-Surveillance program is developing, testing and demonstrating the technologies necessary for the early detection of a clandestine release of a bio-pathogen by monitoring non-traditional data sources.

(\$8.0 M)

Human Identification at a Distance

The HumanID is developing automated multi-modal surveillance technology for identifying humans at a distance using different biometrics techniques such as face and body parts identification, infrared and hyper-spectral imagery, gait and temporal human dynamics, non-imaging physiological based-biometrics, and remote iris scan. (\$15.9 M)

-

5.2.2 Potential Areas for Collaboration with NASA OSS

While DARPA's primary mission is to serve the needs of our military services and DoD components, these often coincide with the needs of other agencies. Particularly because of NASA's involvement in space, the overlap may be quite strong. Many of the NASA IT needs identified in the June symposium coincide with research being done at DARPA. However, since NASA is involved in only a small number of these programs to date, the research may not cover NASA requirements. The best way to explore the possibilities of joint efforts is to talk with the Program Managers, get a detailed understanding of what they are pursuing and not pursuing, discuss mutual areas of interest and possibilities, and look for flexibility in the programs' current schedules and funding to accommodate change and/or to participate in our conferences and research evaluations.

NASA OSS needs cover a broad spectrum of information technology. Each of the paragraphs that follow discusses some of the critical components and DARPA ITO and ISO research in that area.

One of the key components is the need for understanding how to build complex information systems. This includes the architecture and design of the algorithms, software and systems that drive our embedded and large scale applications. We need to move towards runtime assembly/integration/re-assembly of components. We need to be able to understand the functioning of the software through simulation models that allow us to tweak and adjust performance. And, we need to be able to thoroughly test the software to validate and verify its potential functioning. DARPA's efforts in this area are: for embedded system design, the MOBIES program; for networks, the Network Modeling and Simulation program; and for large-scale systems and system self-monitoring and self-healing, the DASADA program. More intense investigation into the architecture and design and simulation capabilities is currently under consideration.

NASA's onboard computing needs are somewhat addressed in DARPA's SensIT program, focused on processing information gathered by networks of small devices.

DARPA is addressing human computer interfacing with several lines of attack. The Communicator program is a wireless and mobile connection for Warfighters to control networked robotics. MICA is applying control theory to model and simulate multi-level planning for operations of human and autonomous teams.

Planning and scheduling needs are addressed as network resource management in QUORUM, reactive multi-mission support in embedded systems in PCA, power management research in PAC/C, and planning tools in ANTS.

Robotics initiatives in DARPA are split between two program offices, with ATO doing the predominantly hardware activities and ITO performing the software. Our two programs in ITO are the MARS for machine learning and sophisticated robot behavior, and the SDR for single-person control of large swarms of devices. Giving our autonomous systems high performance and reliable control at the edge of performance demands is the research undertaken by SEC. NEST focuses on the control of hundreds or thousands of embedded applications.

Our research for improving communication networks is focused in Active Networks for selfdirected data units; NGI for end-to-end transmission via TCP/IP on optical media at gigabytes/s; Quorum for resource management; and Gigabyte Applications for wireless and wired highbandwidth transmission.

5.2.3 DARPA Technology Transition

1

e v

V

U U

5

V

U

1

V

V

U

 \bigcirc

U U U

9 9 9 DARPA transition is a key focus area this year, with Special Assistant to the Director John Jennings the DARPA lead. He has initiated the document "Technology Transition from the DARPA", from which much of what follows is drawn.

What Is Technology Transition and Why Is It Difficult?

The challenge of transitioning new technologies into products and Services used by the final customer – that is, the weapon systems acquisition program office or warfighter – is a formidable task. Technology transition results in the insertion and fielding of a new or upgraded technology or capability into military equipment, software, or processes that support or are used by the warfighter. Within DOD, this typically refers to the transition or insertion of technology from an S&T program into a weapon system acquisition program. The technology transition process hinges on reducing the risk of a new technology to the point that it becomes more useful for the customer than an existing capability, or provides a leap-ahead capability that is worth the necessary investment.

A key reason technology transition is difficult is that it requires the collaboration of three diverse groups of individuals – researchers, acquisition program managers, and military users. Each group has a vital but unique job. For example, laboratory researchers are, by necessity, risk takers. Their job is to invent the breakthrough technologies of tomorrow that provide the warfighting edge for the military user. They may learn as much from success and they do from

failure. The acquisition or weapon system program manager is necessarily risk adverse, being charged to develop and field weapon systems on cost and within schedule that exhibit the performance requirements specified by the user. The user, or warfighter, wants the best performing system that overwhelms the threat with minimal casualties. Effective transition requires these communities to work together as a team, which is frequently a difficult issue. Some additional considerations that make transition of technology difficult include the following:

- Evolutionary versus Revolutionary Technology Development. Evolutionary improvements in stable technology such as microelectronic devices and information systems may occur relatively quickly, and DoD frequently takes advantage of the rapid turnover of changes in the commercial market. However, development of revolutionary new warfighting technologies that provide our forces the technological leap-ahead advantage on the battlefield (e.g., low observables, precision strike, and unmanned systems) may take many years to develop and mature in the laboratory environment. Such investments frequently provide dramatic war-winning payoffs, as evidenced by such programs as the F-l 17 stealth fighter, phased-array radars, uncooled infrared sensors, and unmanned air vehicles. With IT, a simple prototype may prove the concept, but it may takes years before it can be incorporated into real embedded or application systems for reliable performance.
- Complex Development Process. New technologies must be vetted, refined, and compete against other existing and new technologies for resources. Technologies require marketing champions to convince customers and senior DoD managers of the need to invest. These customers and managers change over time. Technology passes through various institutions for example, from a university laboratory, to a start-up company, to being used by a major manufacturer of defense systems, making the process difficult to track, monitor, and measure. Accordingly, the process is nonlinear and sometimes chaotic, rather than a pipeline that allows easy traceability from technology invention to fielding.
- Different Pathways to Transition. The manner in which one moves a technology closer toward the user depends on issues such as the type of technology, its maturity, the user, and competing technologies. For example, the next steps in transitioning a fundamental research 6.1 program in quantum computing is different than scaling up processes for MicroElectroMechanical devices in applied or advanced technology development programs. In the case of basic research programs, years of scientific research may be required in a research laboratory or university to understand, validate, and prove out the basic properties of a technology. Once proven, industry frequently provides the scale up or manufacturing knowledge to insert the prototype demonstrations in a system or subsystem.
- High Cost of Innovation and Change. While technical improvements are beneficial to organizations, they create risks, cost money, and disrupt operations. Hence, many organizations, not just military ones, often resist technology innovation because its insertion may lead to higher risk and costs. For a technology transition to be successful, the military customer and system integrator (e.g., contractor) must be supportive of its insertion, and it must demonstrate a greater return than the existing capability.

In addition to these challenges, DARPA's role, mission, and charter necessarily impose additional demands on the transition process. For example, technologies often take a very long time to mature because of DARPA's mission to pursue high-risk, high-payoff technologies. As an entrepreneurial technical organization, DARPA operates outside the requirements and acquisition system, but constantly seeks opportunities to sell new capabilities back to the Services and other Defense Agencies. It pursues a wide variety of technologies, many of which may have no natural home or existing niche in the Services. Periodically, DARPA creates revolutionary technology that provides great benefits, but the breakthrough technology may create great costs by making current equipment obsolete, and require major changes to ongoing doctrine, organizations and operations.

DARPA Approaches to Technology Transition

DARPA's primary mission requires it to focus its investments on revolutionary breakthroughs, rather than near-term technology demonstrations. However, DARPA uses a broad array of transition strategies to match the array of technologies that it promotes. DARPA has three thrusts to implement its technology transition process, as described below.

Building on What Works

Ú

 $\mathbf{\nabla}$

 $\mathbf{\nabla}$

 \mathbf{r}

 $\overline{}$

 ∇

 $\mathbf{\nabla}$

U

V

 ∇

2

U

V

5

 ∇

U

 $\mathbf{\nabla}$

 $\mathbf{\nabla}$

U

U

 ∇

9 9

•

Improved dialogue among researchers, acquisition program managers, and military users is an effective way to improve the transition of technology. DARPA continues to use technology transition strategies, many of which involve teaming with other organizations. Some of these strategies include:

- Jointly Funded Service-DARPA Programs. DARPA and a Service frequently team to commit funding to develop a technology for the Service. The different roles and capabilities of each organization are defined early on in the partnership. Assuming the technology can be properly developed, this is an effective mechanism for transition because the Service customer, or weapon system acquisition program, provides the technology pull. DARPA is currently funding a number of programs jointly with the Services. A major initiative is underway with the Army to collaborate on the Future Combat Systems demonstration program. In another example, the Navy and Air Force each has a joint effort with DARPA to develop an Unmanned Combat Air Vehicle.
- Joint Service-DARPA Program Office. DARPA and a Service establish a Joint Program Office in which control of the program shifts from DARPA to the Service over time. This keeps the Service firmly in touch with the project, shows evidence of Service buy-in, and greatly eases the turmoil that can occur when program management changes from one organization to another. The Global Hawk High-Altitude Endurance Unmanned Aerial Vehicle (HAE-UAV) was transitioned in such a manner. The HAE-UAV Joint Program Office, staffed primarily with DARPA personnel, initially managed this Advanced Concept Technology Demonstration. As the program matured, the mix changed to include more Air Force officers. These officers transitioned with the program as Air Force management moved to the Air Force Research Laboratory.
- Industrial Consortia. While the two methods above are well-suited to military hardware subsystem and system level projects, industrial consortia are effective in the development of component-level technologies that may have broad application in both commercial and military markets. DARPA pioneered many of these arrangements in the early 1990s, bringing together DoD and industry to work on problems of mutual interest using mutual investments. This method harnesses industry's self-interest in selling a technology to power

its transition. DARPA's involvement ensures that the technology develops in a way well suited for military applications.

y Y

Ð

Y

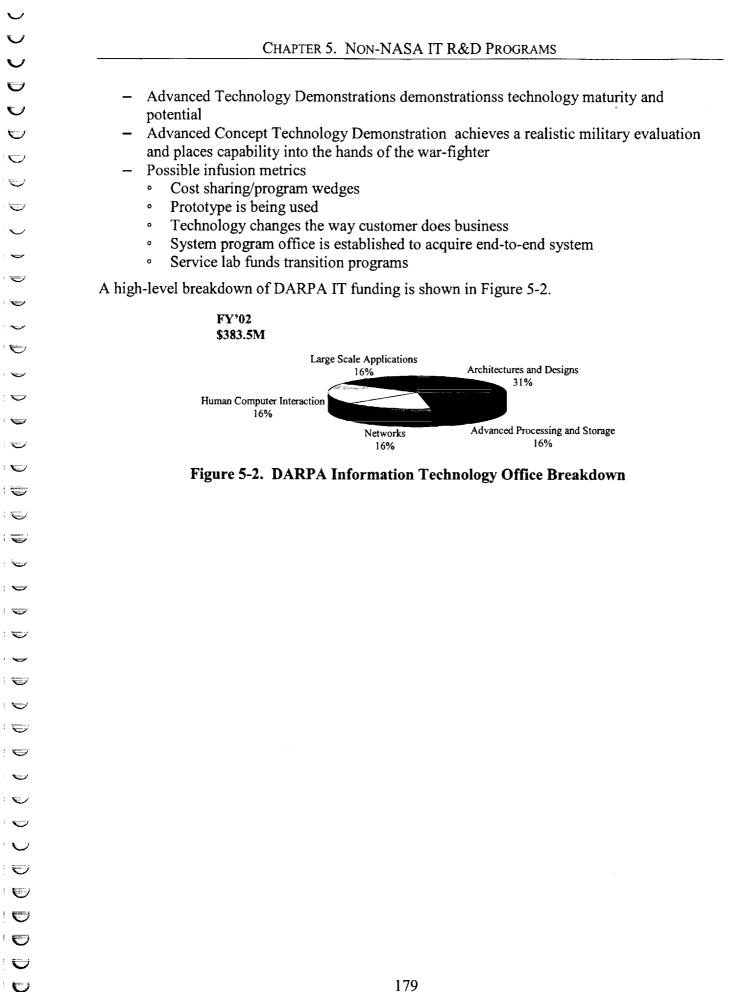
• Improved Understanding. DARPA is taking a close look at how its technologies have transitioned in the recent past. The goal is to improve its ability to transition through a better understanding of what transition strategies have worked better for which technologies and under what circumstances. DARPA is categorizing the successful transition of the 1990s, conducting case studies across the offices and fusing the inputs from our Program Managers and Office Directors to continue to refine our transition planning.

Informally, our Program Managers have accomplished significant transition by working directly with interested personnel from the Services, the intelligence agencies, and others related to military concerns. By identifying crusaders for technology, and engaging them early in the program formulation, the procurement write-up and evaluations, and throughout the program as unbiased observers and evaluators, we achieve significant military focus and identify strong transition paths for the program as it evolves. This allows for the proper planning and earmarking of funds to meet the transition needs, whether direct to the operational folks or through one of their labs. More formal paths are available through:

- Advanced Technology Demonstrations. ATDs demonstrate the maturity and potential of advanced technologies for enhanced military operational capability or cost effectiveness.
- Advanced Concept Technology Demonstrations. ACTDs are designed to rapidly transition emerging technology to the warfighter. The ACTDs place enough material in the hands of the war-fighter to achieve a realistic military evaluation and to provide a limited go-to-war contingency capability if the war-fighter chooses to use it. The ACTD program supports this residual equipment for two years after the demonstration and evaluation phase to ease the transition into the formal acquisition system.

5.2.4 Summary of DARPA IT Research Program

- Funding totals around \$383.5M/year for DARPA IT R&D
- Many of the NASA IT needs coincide with research being done at DARPA
- To date NASA is involved in only a small number of DARPA Programs
- System software engineering of complex information systems is a necessary part of IT R&D; also, the understanding the functioning of software through simulation models
- All aspects of autonomous systems R&D are being addressed
- DARPA has a special assistant to the Director for Technology Transition, John Jennings, DARPA lead
- Within DARPA three diverse groups must collaborate- researchers, acquisition PM & military users.
 - Friction between risk takers and risk-averse groups.
- Technology infusion approaches
 - Jointly funded and joint program office
 - Industrial consortia with joint funding



 \mathbf{O}

5.3 Oracle

5.3.1 Overview of Programs at Oracle

Oracle revenues in FY2001 were \$11B, split roughly equally across product licenses and service. About 75% of this comes from our Server business and 25% from our Applications business. We spent over \$1B on Research and Development, the great majority of which would, in NASA terms, be classified as Development and Engineering rather than as classical Research. Most of the research-like activities we undertake probably would be closer to Advanced Development.

We do have very active ongoing efforts in the Server arena. Some are spawned as a result of existing development efforts; others come from new product requirements. A partial list of focus areas includes:

- Improved operation: performance, scalability, reliability, availability, usability
- Extending DBMS technology: Internet file system, content management, web caching / searching
- New application development techniques: Java, XML, mobile operation, mid-tier application servers
- Other advanced features: clustered systems, analytic processing, security, directory management.

5.3.2 Opportunities for Collaboration

We believe there are many opportunities for Oracle-NASA interaction. Oracle is obviously a provider of commercial products (both platform and applications) as well as implementation services. Collaboration can also provide opportunities to learn together and to influence Oracle product development. We are also a practical source of knowledge on the how of software development. In summary, we can:

- Provide and implement Oracle products to be used as standard technology in ground-based systems for knowledge capture, development infrastructure, business management and operations support, and mission data capture/management/analysis
- Share our knowledge of how we plan, develop, test, deliver and sustain reliable, commercial software across a large-scale, geographically-dispersed development environment
- Share our insights of how new application design / partitioning architectures are evolving in the commercial world (thin client, mid-tier, database)
- Learn about NASA requirements and use these to influence advanced product development.
- Participate in the HDCC.

5.3.3 Technology Infusion Process

Technology infusion at Oracle is designed to be rapid. A new technology's initial incarnation usually takes less than one major version (18 months to 2 years) to become part of a released product. This comes about through a number of complementary forces and processes.

- Product managers and developers monitor research activities and maintain their university contacts. They also stay abreast of industry developments and competitive products. At Oracle, product management is closely aligned with development both practically and organizationally. Together they constitute *de facto* technology teams that all contribute to our various releases.
- We often drive emerging standards, and rapidly adopt those in areas relevant to our business. This actually has represented a shift in attitude over the past decade. By embracing standards, we can focus our innovation more tightly to competitive advantage and avoid reinventing technology with illusory added value.
- We are in continual contact with customers, who come with many unusual requirements and business needs. We intimately engage with customers who are developing a broad-range of Oracle-based applications, many of which are leading-edge. Our consulting arm is often involved in these implementations. Feedback to development is rapid in any case. On a more structured level, we foster a number of Customer Advisory Councils who provide requirements input as well as calibrate proposed features and enhancements. We complement this with focused Beta Test and Early Adopter programs, as well as the more broadly-based Technology Network and the Partner Program.
- Internal needs often kick off developments that ultimately turn into products. Examples include the Email Server, Files Online, and our emerging Software Configuration Management System. One tactic that we find exceptionally useful is to roll these out as an internal service offering across Oracle prior to external product launch.
- As a rule, new database and application server technologies are brought to market by becoming elements of an ever-growing server stack or platform. By so doing, new technologies benefit from the processes and infrastructure that allow us to mature our products as rapidly as possible. Re-use of a technology element is easier and often automatic just because it is bundled into an integrated platform. It then joins all the other elements of the stack as they fly 50,000 missions a day.
- One tactic that we use in Server development is to provide the framework for integration testing including new features starting from day one. We do not wait until functional completion of components to begin integrated testing. The assumption is made that new technology will be incorporated into a major product release as soon as possible and that the sooner integrated regression testing begins, the better.
- Oracle tends to be reluctant to acquire technology from outside. It is said that we would rather miss a good investment than execute a flawed one. So we would rather build rather than buy, but on occasion we have bought and infused both new and replacement components quickly. A recent such transitions was the rapid conversion to Apache as the basis of our Application Server.

5.3.4 Observations on NASA IT Assessment

Oracle development is a very new participant in collaborations such as the IT assessment. My observations will therefore not have much basis in history. With this caution, I offer three topics:

- Collaboration. A valuable aspect of the process is mission folks and IT providers working together. This is a close customer-supplier interaction that I hope would be an ongoing process. I know how much Oracle benefits from such intimacy; this should be no different for NASA. I have been particularly impressed by the tone of constructive dialogue and information sharing. There has not, however, been a similar emphasis on planning for cross-enterprise contacts, a key insight from the Ventura conference.
- Reusable Platform Development. The notion of reusability, especially for in-flight systems, seems to be at best weakly supported. The most I heard was that a given site would re-use technology it had developed for previous missions, but not that sites would contribute reusable components to NASA nor that the Agency would target investment towards developing and deepening a re-usable technology stack. A strategy by which a small fraction of mission funding could be designated for re-usable platform development and enrichment should be considered. This is as much a management challenge as it is a technical challenge; assuming shared risk seems difficult for engineers to accept. NASA's constraints may make this especially difficult. Motivating and rewarding both producers and consumers of re-usable platform technology across missions must start with an explicit top-down mandate to do so.

1925

• In-Flight Computational Power. A major barrier to the development of a re-usable platform stack for NASA in-flight systems is the exceptionally low computational horsepower and capacity available to run such a stack. I believe that many (risky?) design tradeoffs are sanctioned in order to work around this extreme set of constraints. Since even the most carefully designed general systems must consume more processing power than specialized systems, should a mission planner spend 5% to accommodate that generality or do 5% more science? Should the IT community specifically commission research and development to provide one or two decimal orders of magnitude more horsepower (at same power/space/mass) for in-flight systems? Does research for flight platform infrastructure improvement always take a distant back seat to science-related research?

5.3.5 Summary of Oracle IT Research Program

- Most research-like activities are closer to advanced development.
- Foster a number of Customer Advisory Councils who provide requirements.
 - This leads to focused beta test.
- Does not acquire technology from outside.

5.4 IBM Perspective on NASA IT Assessment

5.4.1 Introduction

The purpose of this report is to explain how IBM as a company, and the IBM Research Division in particular initiate, evaluate, and mature information technology projects, and to relate these IBM corporate processes to NASA's situation. The report was prepared by the author with consultation with IBM colleagues, but represents the views of the author, and does not convey any IBM corporate endorsements or commitments.

NASA's Office of Space Sciences has undertaken a review of the investments it makes in advanced information technology projects. One of the fundamental questions of the assessment is the relationship of IT investments and programs to missions. Since NASA Office of Space Sciences missions are never routine, and always require innovative engineering, the OSS IT program has a responsibility to provide many unique information management and computational services for end-to-end mission operations including planning, launch, flight, and science phases of missions.

5.4.2 Overview of the Research Division's Role in IBM and Its Processes

The IBM Research Division, comprised of eight laboratories worldwide, exists in IBM to support all other corporate divisions by infusion of new technologies into product and services streams; to bring about invention and innovation by working directly with customers that have wants and needs that align with IBM strategies and directions; and very importantly, to be distinguished for the quality of its science. The Research Division is global, with labs in Yorktown Heights NY, San Jose CA, Austin TX, Tokyo, Zurich, Beijing, Delhi, and Haifa. The smaller labs in Asia are mostly focused on issues related to linguist and language problems in the area. Austin is focused on hardware research, Almaden in San Jose emphasizes data management and all aspects of storage. The T.J. Watson labs in New York are very large, and have a comprehensive program. Tokyo and Zurich are also comprehensive.

The IBM Corporation as a whole invests about \$5B annually (From the IBM 2000 Annual Report) in company-wide Research, Development, and Engineering. Allocation of this budget is done in ways which are intended to allocate, track, and evaluate projects relative to overall corporate objectives. In this report, I focus on the Research Division's approach only.

The mission of the IBM Research Division is:

- Perform basic and applied research that is vital to IBM
- Be recognized for distinguished scientific accomplishments.

The Research Division's mission has a science emphasis that takes it beyond product development, and IBM has nurtured the dual mission of the Research Division by maintaining organizational distinctions between its research laboratories and its product development laboratories, notwithstanding the fact that research and product labs collaborate extensively. IBM research includes many disciplines, including engineering and physical sciences, and there is significant interdisciplinary interaction, both formal and informal. The Research labs maintain an active program of visitors, exchanges with universities, programs for students at all levels, and involvement in scientific publication, societies, and professional development.

While the mission of IBM Research has remained constant over time, the approach toward executing it has evolved as the company, and the information technology marketplace have evolved. Evolution over three decades is summarized below.

- 1970s. The division executed a corporately funded research agenda across a very broad range of problems and disciplines and transferred sufficiently mature research products into other IBM components.
- 1980s. The division moved to a methodology of more front-loaded technology transfer, where Research and IBM component jointly proposed, planned, executed, and most importantly, funded research programs called Joint Programs targeted toward the cooperating component's needs. This is a model of research focused on internal customer needs.
- 1990s. The division extended the customer focus to working with external IBM customers who brought leading edge challenges, or actively participated in the definition and development of new commercial technologies, or were willing to partner as early adopters of new ideas. At this point the model has shifted to greater focus on external customer needs.
- 2000s. The customer focus has become more entrepreneurial and includes activities that create commercial advantage or broadly change the game in the marketplace. This model is increasingly proactive and anticipatory relative to customer needs.

Customer focus defines this evolution for IBM Research strategy, while at the same time, the division has balanced its enduring commitments to basic research. Simultaneously with the evolution of the research mission, the nature of IBM has evolved so that the proportion of hardware and software, and services has changed to one where, today, services is the largest and fastest growing single component of the company. It is clear that as the services sector grows, IBM research will find itself called upon to provided innovation and technology leadership for the services sector.

Strategic Processes for Project Selection

The Research Division management is charged with positioning the research agenda and managing its portfolio so that the activities of the division remain vital to IBM's business objectives. The division has installed replicable, and reliable processes that facilitate a division-wide strategic plan, while also retaining significant individual incentive and freedom to innovate and excel. The next few paragraphs describe these processes.

- Global Technology Outlook. The capstone process is the IBM Research Global Technology Outlook. This is a division-wide effort to identify, track, and prioritize technology trends. It is produced annually. The purpose of the forecast is to identify technology areas where research or advanced concept demonstrations would be vital to IBM's business interests.
- Strategic Assessment. In light of the Global Technology Outlook, and other inputs, a management and strategy group defines and updates a multi-year Divisional strategy.

- Fall Plan. Each year, a fall planning process translates the strategic documents down to departmental and project levels, setting agendas and programs for the next calendar year.
- Execution and Tailoring. The projects that comprise the total fall plan are executed in ways that encourage continuous refinement, self-assessments, and opportunistic mid-course corrections. Project execution must balance between pursuit of new opportunity and delivery of expected outcomes. Some Research projects are linked with product lab development schedules. Others are linked with external customer constraints by requirements, cost, or schedule. Many projects are driven by time-to-market imperatives. Projects may be of short, multi-year, or continuous duration. For example, IBM research has long-standing groups that support the DB2 database engine components, the General Parallel File System, and speech recognition.
- Personal Business Commitments and Measurement. Every IBM employee makes a performance contract with his or her immediate manager regarding accomplishments for the coming year. These commitments, which for researchers, will normally align with projects, form the basis for annual measurements, which in turn are the basis for advancement and variable pay (a bonus system based on the division's total performance for the year.) Personal Business Commitments are assessed not simply on technical or professional achievement, but also on market impact, customer satisfaction, and contributions to IBM business success.

The combination of a customer-focused divisional strategy, and a demanding, incentivized measurement system drives technology infusion, because the entire annual cycle is serving vital IBM interests.

Technology Insertion

A second set of Research Division Processes is in place for bringing technology from the labs into the marketplace. Three approaches that are commonly used follow:

- End-to-End Lifecycle Partnerships. Certain key software products have a continuing relationship with the Research Division. Two examples are the DB2 Database engine and the General Parallel File System. In these cases the product owners and the research division from an enduring team where advanced development, and leap-ahead technical approaches are undertaken by Research in concert with the product owners marketing channels, and solution providers.
- Handoffs, Spinoffs, and Licensing. The division is continually seeking paths to market for research products. When a handoff to a marketing or product division occurs, it usually has been anticipated from the start. There are two interesting variants of technology handoffs that the division has utilized. One is to license the intellectual property, leaving market risk to the licensee. A second is to spin off a new company based on a technology or advanced service. IBM's patent server, originally a project focused around building high performance web sites, turned out to be viable as the foundation of a commercial venture, called Delphion.
- Push into Infrastructure. Many IBM Research contributions have been moved into a shared computing infrastructure. This is particularly true for technologies that contribute to the growth and refinement of the World Wide Web, Java, and XML frameworks. Improving infrastructure helps drive markets and create new opportunities for line-of-business

V

applications. In general, enriching infrastructure decreases complexity and costs of various line-of-business applications, and allows applications to be more responsive and resilient relative to specific customer needs.

In summary, the IBM Research Division incorporates an agile, responsive, continually refined planning process to select projects, emphasizes working directly with customers over the entire life of a project, and has multiple paradigms for maturing and transferring research products. The system in support of IBM vital business interests has built-in incentives for the staff, and is harmonized with the other basic research mission of IBM Research through a collegial, open intellectual environment.

5.4.3 Comparison with the NASA Advanced Information Technology Program

The following comparisons are based on the author's interactions with NASA staff during the IT assessment workshops. NASA OSS IT and IBM Research both have dual missions: fundamental research and applied research that is in support of the enterprise's vital interests.

In IBM's case, the focus is on its commercial customers, and that focus is systemically resolved by customer segmentation on the one hand, and IBM's lines of business on the other. It seems that OSS IT also has a customer segmentation, based roughly on mission planning, launch, and flight operations on the one hand, and the scientific community of interest surrounding each mission on the other. Accordingly, a customer-focused IT strategy can be more thoroughly matured and institutionalized, without compromising OSS long-range basic research interests.

In the next section, I will develop this idea in one direction suggested by an alignment with one of IBM Research's technology maturation paradigms.

ک

5.4.4 Perspective on NASA Technology Maturation

Because each NASA mission is unique, it is not surprising to find that the technology in support of a mission is vertically integrated. This does not exclude reuse, but the mission plan necessarily requires extensive tailoring and mission-specific hardware and software engineering. OSS IT products will provide segments to the mission integrator. Academia, contractors, and other government sources will provide other segments.

If multiple vertically-integrated missions are considered, it is apparent that horizontal threads or layers of commonality can be perceived. This leads directly to the concept of a shared IT infrastructure spanning many missions, where certain commonality and reuse can be exploited at lower layers, and mission-specific applications can be built on a common infrastructure.

This observation connects most directly with the third of the technology maturation paradigms discussed for IBM Research, namely pushing innovation into a common infrastructure to increase the value and decrease the complexity of mission-specific applications.

Such emphasis on mission infrastructure and common components is found in the November 2000 OSS Strategic Plan (pp. 18 and 19). Although the plan discusses technology in general, it applies to IT. In particular it defines three objectives:

- 1. Acquire new technology and approaches
- 2. Validate new technologies in space
- 3. Apply and transfer technology.

These objectives are resolved to activities that express both mission focus and visionary or anticipatory research, very like the IBM Research Division's twin objectives of performing research that is vital for the business and achieving distinction in basic research. The discussion of the strategic activities in the OSS plan brings out practical approaches very much like the maturation and continuous partnering approaches used in IBM Research Division project selection and execution.

5.4.5 Analysis of the NASA IT Assessment

The IT assessment is not unlike periodic corporate re-examination of goals, wants, and needs. In addition to the previous observations that bring out the idea of a possible focus on mission infrastructure, the following additional observations arise.

- NASA faces the challenge of being customer-focused in a situation where the Federal acquisition process modifies the direct, competitive marketplace in which a commercial enterprise operates. On the other hand the acquisition process can be tailored, especially in the concept exploration phase of new missions, to provide a structured opportunity for NASA to try new approaches initially in parallel and in competition with established approaches.
- NASA technologies, especially in support of scientific collaboration, appear to be a broader use within the Government, and intra-governmental partnering may provide greater payoff for IT.
- IT pervades everything NASA does and every aspect of a mission, supporting stratified, horizontal integration models.
- NASA's overarching requirement for reliable software is clearly of commercial interest, and OSS IT already is positioned as a pillar of excellence in this area.
- NASA's scientific data customers also are driving fundamental work in distributed supercomputing, which is also clearly of commercial interest.
- There are numerous IBM technologies, including microelectronics and hardware, that have *prima facie* applicability to OSS mission applications and to a general mission infrastructure. OSS is invited to pursue the possibilities of more detailed collaborations with IBM though the appropriate channels.

In conclusion, the position of NASA OSS IT within the NASA enterprise resembles in several relevant respects the position of the Research Division inside IBM, and as in IBM, there are numerous opportunities for partnered approaches to IT projects. Jointly conceived and executed projects are favored by the Division, and several success paths for them have been outlined in this report. Customer focus dominates the IBM approach to applied research. A corresponding methodology, including institutionalized, replicable process for selection and management of projects, based on mission partners and mission focus is applicable to OSS. As observed in

Section 3 of this report, IBM and OSS formulate very similar strategic objectives, and it appears that mutual exploration of management approaches to successfully executing such similar strategies might be useful to each organization.

5.4.6 Summary of IBM IT Research Program

- Research Division management is charged with positioning its research agenda and managing its portfolio so activities remain vital to IBM's business objectives.
- IBM has a process in place that facilitate a division-wide strategic plan, while retaining innovation:
 - Global Technology Outlook- identify, track and prioritize technology trends and is produced annually.
 - Strategic assessment- using the above document a management and strategy group defines and updates a multiyear strategy.
 - Fall Plan- Each year, a fall planning process translates the strategic document down to project levels setting program for next year.
 - Execution and tailoring Projects are executed in ways that gives continuous refinements, self-assessments, etc.
- Additional processes
 - End-to-end lifecycle partnerships a number of key product have a continuing relationship with research.
 - Handoffs, spin-offs and licensing Seeking paths to market research. Here someone else assumes the develop risk.
 - Push into Infrastructure research is moved into a shared computing infrastructure lessens the risk and allows application to be more responsive to specific customer needs.
- IBM's perspective on NASA IT assessment:
 - Technology is vertically integrated (each mission).
 - May want to look for horizontal threads or layers of commonality leading to possible shared IT infrastructure (spanning many missions).
- Intra-governmental partnering may provide greater payoff for IT.
- Some of NASA's IT research is driving commercial interest, e.g.,
 - IBM has great interest in NASA's unique expertise in reliable software.
 - Science analysis drives distributed supercomputing (clear commercial interest).
- IT within NASA is pervasive, which could support a horizontal integration model.
- OSS needs an institutionalized, replicable process for selection and management of projects, based on mission partners and mission focus.

5.5 Perspective from Academia (CMU, USC)

5.5.1 University Research in Information Technology

Success of the diverse missions of the NASA Space Science Enterprise depends on the effective and aggressive use of information technology. The Space Science missions have specialized and highly challenging requirements. In order to meet their objectives, Space Science missions require development of highly innovative and dependable IT solutions, and these generally involve highly demanding custom development efforts, careful incorporation off-the-shelf information technologies, and significant attention to management of the engineering and certification processes.

In the paragraphs below, we briefly summarize some of the core challenges in information technology that must be addressed in order for NASA Space Science to effectively undertake future missions. We then examine the process by which these technology challenges are addressed, broadly speaking, and the particular role of universities in addressing them. We then consider opportunities for NASA in engaging university researchers to accelerate both the advancement of these technologies areas and the enhancement of NASA's ability to assimilate the results of this effort.

5.5.2 Space Science Information Technology Needs

A particularly demanding sector of requirements relates to the various facets of reliability, construed broadly. In the absence of positive assurance of reliability for information technology subsystems, missions cannot launch. Because software is often used to embody the most complex algorithms and decision elements of systems, there can be great complexity and difficulty in developing the models needed to rigorously describe and analyze requirements. In addition, there can be significant difficulties in analysis and testing of implementations to ensure compliance: How can complete coverage be assured? How can asynchronous systems be tested? How can the testsets themselves be validated? The challenge is further complicated by the fact that information technology subsystems are themselves frequently used as a means to implement algorithms for detecting and responding to faults in other, physical, system elements.

Another demanding area of requirements is related to system autonomy. Space Science missions, in particular, often require traversal of huge distances, and the resulting communications latencies (or shadowing) may preclude positioning decision capability entirely on the ground. Autonomy meshes with reliability: How can autonomy be achieved in a way that both reduces the probability of mission failure and that does so in a way that this low probability of failure can be assured? Many of the challenges related to lifecycle and data management also mesh with reliability challenges: How can the development and management processes be streamlined while simultaneously enhancing reliability?

Most information technology systems in space are distributed systems, with multiple independent computing entities communicating with each other. Policies of determinism or strict master-slave communication patterns can facilitate modeling and assurance, and these policies are often adopted on this basis. But these policies can also be overly rigid from the standpoint of design and flexibility, and can compromise the ability to deliver advanced capabilities, particularly those related to autonomy and (perhaps ironically) reliability. More aggressive approaches are needed in order to provide sufficient levels of reliability assurance for distributed systems that employ asynchronous techniques in order improve performance, capability, or robustness.

One of the greatest areas of challenge in information technology is where people and computers meet, both in human-in-the-loop operations and in the processes of design and modeling. In operations: what are appropriate models for processes in which people are involved? How can reliability be enhanced in the design and validation of human interfaces? What are the architectural considerations in the design of effective human interfaces? How can human recognition capabilities be employed to design effective systems to manage and mine large amounts of scientific data? In design: what are the best design models to aid in understanding, for example of asynchronous activity, to ensure effective validation processes?

An additional area of challenge is the development of information technology infrastructure that cross-cuts multiple Space Science missions. Indeed, cost-effectively increasing the number of missions in a mission area (such as Mars Exploration or Sun-Earth Connection) often means developing particular capabilities that can be broadly applicable across missions. This improves affordability and can lower overall program risk, but it also raises a number of challenging issues: How, for example, does the benefit of spreading development and sustenance costs over multiple missions trade with the potential costs arising from genericity, including performance costs and potential impact on ability to develop particular mission-specific capabilities? Another issue relates to reliability: Does genericity increase or decrease the difficulty of providing assurance of dependability, and how do these assurance costs distribute between generic and mission-specific cases?

-

The point is, for Space Science, the extent the information technology challenge is magnified by the need to achieve increasingly aggressive functionalities, particularly relating to autonomous remote operation, while simultaneously improving reliability and reducing the cost and duration of engineering process.

5.5.3 IT Innovation Sources

NASA custom engineering is generally conducted by large commercial systems integrators and by major internal organizations and affiliated laboratories such as JPL. In addition, NASA acquires off-the-shelf technologies directly from major IT vendors. What is the role of universities in this picture? In order to consider this question, we must understand the means by which a large and specialized technology consumer such as NASA works with its suppliers to ensure its present and future needs will be met. When a major consumer such as the NASA Space Science Enterprise has demanding long-term technology requirements, it uses various mechanisms to engage with suppliers in order to ensure that the requirements can be feasibly addressed. This can include, for example, stimulating innovation, sponsoring development of underlying technologies, and developing measurement and evaluation methodologies.

This collaboration involves more than the immediate NASA contractors and suppliers, since those contractors and suppliers themselves acquire technology from external sources. For

example, a mission control system will include off-the-shelf commercial hardware, in the form of workstations, servers, and network appliances, as well as commercial software components including operating systems, servers, file systems, graphical toolkits, networking components, and so on. In addition, there will be custom software components and glue code that enables the components to be integrated in a way that is flexible and adaptable to evolution in both requirements and underlying technologies. The design of the overall system is influenced by practices and tools to support the engineering and evaluation processes, as well as by the matching of potential future trajectories for both the mission control system and its constituent elements. Some of these trajectories, such as the custom code, may be under the direct control of NASA and the prime contractor. Other trajectories can only be influenced, however, because the customer communities are much broader; these trajectories include, for example, the evolution of constituent components and the standards according to which they are interconnected.

NASA (and other mission agencies) long ago recognized that in order to effectively achieve the desired stimulus over the long term, they must work with multiple participants in this supply chain of components and technologies. This recognition is evident in the structure of participation in the broader IT community by NASA Space Science as well as other enterprises. Indeed, this is similar to the model long established at the Department of Defense, which includes DARPA, the Military Laboratories, and numerous other organizations.

In order to achieve a particular stimulus, for example related to the development of autonomous systems, appropriate points of leverage must be identified in this technology supply chain. It is well documented in numerous studies of organizations such as the National Research Council, the National Science Foundation, and the President's Information Technology Advisory Committee, as well as in privately developed reports, that federally funded academic research in information technology historically has been a principal leverage point with respect to innovation. The greatest direct influence of that innovation is on information technology vendors and end users. Integrators are also profoundly affected by this research activity, though through routes that are more indirect. These reports also provide evidence that, due to market incentives and other factors, research in universities and other publicly-funded laboratories will continue to be the major factor in long-term innovation and improvement of capability in information technology.

The Department of Defense, for example, develops its most technologically aggressive concepts by engaging university and laboratory research teams. If the concepts have promise and the risks of further development and scale-up are acceptable, then the DoD will stimulate collaboration among those research teams and commercial organizations. The DoD invests in the commercial participation in order to buy down the risk of their committing resources and developing underlying technological infrastructure, until a market can be established.

NASA manages in a similar way, stimulating appropriate collaborations in order to accelerate the transition of promising technologies to the point where they can be evaluated or applied in mission contexts. Indeed, the Technology Readiness Level gauge provides a management device to track progress in this maturation process.

5.5.4 The University Role in IT Innovation

It is noted in the report of the President's Information Technology Advisory Committee (PITAC) that the IT industry expends the bulk of its resources, both financial and human, on rapidly bringing products to market. The return-on-investment calculations made in industry generally preclude innovations that are fundamentally long-term in character or that have broad and non-specific impact. These include, for example, development of engineering practices that may lead to across-the-board improvements in reliability, or level of achievable autonomous capability, or in development of distributed systems, etc. This means that an assumption that industry will do it may, for broad areas of IT challenge, be incorrect, despite that seemingly rapid pace of industrial development. Universities and other research laboratories have a critical role in addressing these kinds of challenges, and in this regard their most natural alliance is with the mission organizations at the "top of the food chain" such as the NASA Enterprises. This is because it is in these organizations that the unmet needs are identified and best understood.

The IT-related innovation undertaken in universities may yield intellectual property that can be packaged, protected, and marketed. But more often, perhaps, the results are of a form in which the impact diffuses broadly into the technical community, and cannot be confined to a single sponsoring organization. In this latter case, it may be difficult for individual companies to make the case for investment in a basic technology, since the value obtained may spread widely -- including to competing companies -- and may possibly generate market uncertainty. Examples of such basic technologies include advances in the basic concepts of algorithm analysis, performance estimation and measurement techniques, programming language foundations, and the like. These areas are fundamental and of broad interest and long-term impact, but there is relatively little near-term competitive advantage for particular technical results to kept proprietary. This being said, many large vendors do invest in these areas, but often on a secondary rationale, for example to maintain a collaborative connection with a research group or to have closer access to educational programs and the personnel pipeline. The effect is that there are considerable collaborative relationships between basic researchers in universities and their counterparts in vendor organizations.

It is also important to note that when university researchers do develop protectable technologies, they can follow several possible routes to impact, most of which entail moving into the marketplace. One of the most common pathways, even in difficult economic times, is the creation of start-up companies that provide vehicles for packaging and proving a technology, and also evaluating the underlying value proposition in the marketplace. Successful start-up companies may be acquired by vendors or, less often, grow into vendors themselves. The vendor thus acquires the packaged intellectual property, as well as the experience, validation, and contacts with the early adopter customers. Another route is for the intellectual property to be packaged and marketed directly to vendors by a university.

Technology sources for system integrators and consultant organizations are generally vendors, and less often original innovators. Competitive advantage for an integrator often derives from predictability, risk management, and process. For this reason, integrators have been less likely, in the present environment, to develop close alliances with university and laboratory-based innovators.

Because of its long-term impact, often with broad socio-economic consequences, university research in information technology is primarily federally funded. Fundamental, exploratory, and generic research topics are typically addressed through sponsorship of the National Science Foundation. Such topics include fundamental algorithms, programming language foundations, new operating system concepts, basic research in networking and distributed computing methodologies, and many others. Mission agencies, on the other hand, must address particular technical challenges and to emphasized coupling innovation with validation and transition. Their research sponsorship, while potentially of long horizon, is generally focused around identifiable mission challenges.

57

 $\overline{\mathbf{v}}$

U

 \mathbf{r}

U

 $\mathbf{\nabla}$

7

9

1

E/

 ∇

 $\overline{\mathbf{v}}$

 ∇

 ∇

U

U

U

V

9 9

E7

For example, DoD is a major sponsor of research in computer and network security. But other agencies also sponsor research in computer security, and there is considerable variance of horizon and technical focus. For example, in recent years DoD has emphasized detection and remediation over prevention. Because there are communities of shared expertise and interest, individual agencies may take leadership in particular technical areas, even when other agencies have a stake. On the other hand, multiple agencies are involved in areas such as networking, high performance parallel algorithms, and real-time operating systems, for example. This diversity approach can have value in affording a mixed strategy for technical areas not well mapped, because a diversity of potential approaches can be taken to problem identification and solution development. Nonetheless, it is appropriate for some critical areas to explicitly identify a national lead agency.

It is important to note that universities are involved in nearly all areas of information technology research. Their critical position in the pipelines of both personnel and technologies forces them to address the full range of technical challenges and opportunities. The National Science Foundation information technology research portfolio covers nearly all areas of information technology research.

In addition, university researchers have built-in incentives to disseminate ideas and have them evaluated and appreciated by colleagues, since these are principal stepping stones to academic career advancement. This means that, roughly speaking, university research offers a built-in quality assurance mechanism. The principal drawback of this mechanism is that it may create incentives for researchers to avoid bold thinking and risky research directions that may not harmonize with conventional wisdom in a research community.

One area of particular challenge for university researchers is dealing with issues related to scale in engineering and experimentation. It can be difficult in a laboratory environment to replicate conditions of industry. For example, university researchers may find it difficult to gain access to a large and active industrial database of software source code, because that code may be the principal embodiment of valuable intellectual property or because of security concerns.

Finally, it is important to note that there are considerable variations in research management style among universities. Some university departments excel in theoretical single-investigator research, while others create incentives and offer infrastructure for collaborative efforts that involve experimental engineering.

5.5.5 Universities and NASA IT Research

In addition to IT efforts focused on the particular needs of an individual mission, NASA undertakes a range of information technology research programs that are designed to address multi-mission challenges of pressing concern in the NASA enterprises. NASA-wide IT research programs enable focusing of resources in order to develop communities of competency within the NASA IT research organization and within the affiliated research communities. Members of these communities are expert in the particular technical areas that may contribute to addressing the challenge, and they are also familiar with NASA mission challenges that motivate the IT research program. This familiarity is gained through interaction with NASA personnel and exposure to NASA problems. It can enable researchers to consider NASA challenges at the earliest stages of their work, and it also incentivizes them to employ NASA experience and artifacts in validating concepts as they are developed. This kind of approach can result in accelerating the process of advancement along the TRL scale.

When university researchers develop a result that has the potential to contribute to meeting a NASA mission requirement, NASA managers can then take various kinds of actions to inject that result into NASA's information technology supply chain, as described above. This can mean, for example, working with critical vendor organizations, collaborating with NASA engineering groups, engaging with integrators, participating in requirements formulation, consulting in development of evaluation methodologies, or undertaking other activity as appropriate to the particular technical result.

The most appropriate route of technology transition from researcher to NASA may be indirect. Consider, for example, several of the technologies for lightweight formal methods, such as model checking. The earliest transitions of technical results in model checking were to hardware vendors. This means that the chips acquired by NASA, its vendors, and integrators are likely to have more reliable designs. The technology transition connection between NASA and the researcher is thus indirect. But it is nonetheless efficient and leveraged, in the sense that the chip vendor is driven for competitive reasons to have reliable designs, and the costs of achieving that reliability are shared throughout the market for that chip. NASA investment in the underlying technologies accelerates the ability of a vendor to deliver higher levels of reliability in designs. If NASA developed a chip independently (as is often necessarily the case) then NASA would have to bear the entire cost. Another example of the indirection of the route is in the area of advanced testing strategies. A university researcher successfully developing new testing techniques may most effectively transition them to NASA through a tool vendor. The vendor thus bears the costs of packaging the techniques in a robust and usable form, and may have competitive incentives to bring the capability to market quickly.

5.5.6 Summary of Academia Perspective

- In order to meet their objectives, Space Science missions require development of highly innovative and dependable IT solutions, and these generally involve:
 - Highly demanding custom development efforts
 - Careful incorporation off-the-shelf information technologies
 - Significant attention to management of the engineering and certification processes

- Particularly demanding requirement areas:
 - Reliability
 - Autonomy (assumes significant need for reliability)
 - Where people and computers meet, both in human-in-the-loop operations and in the processes of design and modeling
- Several approaches to development are used for the long term
 - DoD employs university and lab research teams, then stimulates transfer to commercial organizations of promising concepts
 - NASA works with universities and vendors to transition technology to missions
- IT industry spends most of its resources bringing products to market rapidly (little long-term investments)
 - Thus not necessarily true that industry will do it
 - Similarly, if technology cannot be owned, industry may reduce investment
- University IT research is primarily federally funded (e.g., NSF)
- Sometimes several agencies are involved (e.g., computer/network security).

.

6. Implementation/Infusion Issues

U V

 \mathbf{r}


V

 $\overline{\mathbf{v}}$ $\mathbf{\nabla}$ U \smile ∇ \smile $\mathbf{\nabla}$ $\mathbf{\nabla}$ $\mathbf{\nabla}$ $\mathbf{\nabla}$ $\mathbf{\nabla}$ S $\mathbf{\nabla}$ $\mathbf{\nabla}$ $\mathbf{\nabla}$ U $\mathbf{\nabla}$ \sim $\mathbf{\nabla}$ $\mathbf{\nabla}$ $\mathbf{\nabla}$ V V V V V V $\mathbf{\nabla}$ $\mathbf{\nabla}$ V $\mathbf{\nabla}$ $\overline{\mathbf{v}}$ V

> 0 0 0

Contents

6.	Implementation/Infusion Issues		. 199
	6.1	ARC Perspective on Technology Infusion	199
	6.2	JPL Perspective on Technology Infusion	204
	6.3	GSFC Perspective on Technology Infusion	207
	6.4	Alliance Development Opportunities	210



6. Implementation/Infusion Issues

6.1 ARC Perspective on Technology Infusion

6.1.1 Background

 \mathbf{igsim}

 \mathbf{r}

 ∇

57

÷.,

5

5

57

U

Technology transfer is a difficult and complex process for any organization. Whether you are talking about IBM, Intel, Microsoft or the Department of Defense, creating a process that bridges the gap between research and the eventual productization of the ideas to impact an organization is challenging. To suggest NASA or more specifically the information technology investment within NASA has a unique problem in this area is naïve. Within private industry, one has to look no further than one has to look no further than the famed Xerox Palo Alto Research Center for an example of a vibrant research environment that had minimal impact on the funding organization despite the vast array of technological advances that occurred within the organization. The Palo Alto Research Center is a great example of the potential benefits that can be developed through a vibrant research program. However, it is also an example of how an ineffective strategy for harnessing these advances can result in less of an impact on the organization. At the same time, it also highlights how long it often takes for technological advancement to be widely accepted. The basic concept of a mouse and icon interface for a personal computer was demonstrated at the Palo Alto Research Center over 10 years before it came to market as part of the Macintosh operating system. Then it took another 10 years before it became common place on most desktop computers as part of Windows. Thus, in one of the most aggressive industries in terms of technology adoption, it took almost 20 years for a basic advance to have the broad impact that was first envisioned when the ideas were developed. Within NASA, electric propulsion took almost 20 years from the development of many of the initial concepts before the DS-1 flight experiment demonstrated the potential impact of this technology.

Of course, the difficulty of this process is all the more reason to apply a focused and concerted effort to try and address many of the challenges that exist. While it is challenging, many organizations have successfully addressed this challenge to transition fundamental ideas into a wide array of products that are in common use today. In most cases, successful transition of technology occurs through a variety of paths and processes. There is no one shoe that fits in all cases. In general, however, organizations that due well do so due to a clear and well defined process that helps to bridge the inherent gap along with an organizational commitment to bring these two sides together. If NASA is to accomplish many of the missions that it has envisioned for the future, it is critical for the organization to understand and manage this process. Within NASA, today's problem is all the more pronounced due to both fiscal restraints as well as the focus on faster, better, cheaper missions. This is because it becomes much harder for any one mission to accept the risk and cost of adopting new technology. As a result, it is not sufficient for any one mission to adopt technology and as a result all of the missions suffer in the long run.

To gain a deeper understanding of the problem and to make some concrete suggestions regarding how to address the problem, this write-up will go through a number of steps:

1. Problem identification – What makes this problem so difficult?

- 2. Example successes What are some examples where the process has worked?
- 3. Existing process Drawing from these examples, what is a description of the current process.

-

1

J

T

T

- 4. Lessons learned What are the shortcomings of these processes?
- 5. Recommendations What can be done to make the process work better?
- 6. Organizational structure What is the impact of the top-level organizational structure on technology transfer.

6.1.2 Problem Identification

The general problem of technology transfer is actually quite simple to understand. An inherent tension exists between the basic ideas that have potentially broad applicability and the maturation and instantiation of these ideas into a specific system or product that meets a clear need of a mission or customer. Furthermore, the most instantiated products only make limited use of technology. This is especially the case in the area of software systems. Thus, technology is only 10% to 20% of the solution. The rest of the solution requires good systems and software engineering development. This ratio leads to another aspect of the problem and that is the interests and objectives of the individuals who are involved in this process. Researchers often choose to focus their energies on broad strategic impact and often do not have the desire or the skill required to take these ideas and apply them within an integrated system. Similarly, mission engineers are often not motivated to adopt new technology that increases risk especially when they do not understand that technology in depth and are unsure what is required to mature this technology is don't understand that technology in depth and are unsure what is required to mature this technology so that it can be used within a larger system concept.

This characterization, however, is overly simplistic. In the end, both communities really share a common goal. Most researchers (at least the good ones) care deeply about the eventual impact of the ideas that they are developing. Similarly, people focused on a particular project would love to absorb innovations that provide greater capabilities to them while also paving the way for increased capabilities in the future.

Addressing this problem while leveraging the inherent desire of both sides to deliver increased capabilities leads to the following key challenges:

- Challenge 1 -- Matchmaking: How do you ensure that the technology being developed is meeting the needs of future missions and how do you connect a given mission with the appropriate technology that might meet their need? If technologies being developed are not meeting the key needs of a mission, then all other processes to help transition the technology are doomed to failure.
- Challenge 2 -- Broadening horizons: How do you get missions to consider classes mission concepts that are enabled by new technology?
- Challenge 3 -- Maturation and motivation: How do you motivate both the technologists and the end customers to meet in the middle so that technologies can be matured and integrated into larger system concepts.

6.1.3 Example of Success

U

 $\overline{\nabla}$

 $\mathbf{\nabla}$

U

C)

51

A number of examples exist where technology has been effectively transferred. To adequately address this topic, a much more in depth analysis of these and other successes as well as failures should be performed to understand what works and what doesn't. This write-up simply identifies a small number of successful examples so that we can draw on some of the lessons learned:

The Remote Agent Experiment demonstrated an integrated autonomy architecture as part of the New Millennium Deep Space One mission. This example is quite complex with many different phases of the project. It is both an example of a successful technology transfer activity as well as an example of some of the pitfalls that can be encountered. This experiment is well documented and there is not ample room within this document to analyze this experiment. Instead, I will identify a number of key features of the project that were critical to the eventual demonstration. Note that Remote Agent is a good example of a demonstration of what I will call system-level technology. By this, I mean that it is technology that is intimately intertwined into the system. In other words, the technology can not be viewed as a single module with well defined, simple and clearly understood interfaces into the rest of the system. Maturation and injection of system-level technology is particularly challenging.

- Lesson 1: Technology transfer is a full-contact sport. The successful demonstration of the technology required lots of hard work and partemering between people that understand the mission requirements and the technologists. Close day-to-day contact was required to successfully achieve the mission goals. In fact, one could say that one of the mistakes early on in the process was the inadequate integration between the flight software team and the autonomy technology team.
- Lesson 2: Technology transfer often requires an integrated project with shared objectives and a single lead.. The DS1 team was an integrated team that was working toward a fixed project schedule. Both technologists and mission engineers had shared objectives with a single project leader.
- Lesson 3: Full commitment is required on both sides of the team. During the flight experiment, various personnel came and went. However, there was a core group that remained throughout the project. The eventual success of the experiment depended upon the commitment of these personnel.

6.1.4 Existing Process

The example provided in the previous section provides anecdotal evidence of the type of success that has occurred in transferring IT technology into missions. While each of these cases are slightly different, in general, they can be used to help identify the existing process that is used for technology transfer. In general, there are three phases of the existing process:

Step 1: Technology portfolio selection – This phase of the process focuses on the selection of the research tasks that are funded by the various research programs. Both the IS program and the Cross Enterprise Technology Development Program performed this task through a staged process as follows:

1. Workshops/meetings with Enterprise and Center reps to identify their needs

- 2. Initial call for proposals in areas that match the enterprise needs
- 3. Quality review of the proposed or directed activities
- 4. Relevancy review by Enterprise representatives to help rank and select proposals.

While this process has not always been followed religiously, in general the portfolio selection is done through coordination with people who can represent the broad class of missions being considered by the enterprises. Note, however, that often the individuals who participate in these activities may not have the breadth to truly represent all of the needs of a particular enterprise. Since this phase depends upon personal communication, the biases and interests of the participants can skew the process.

Step 2: Insertion opportunity identification – This phase has occurred almost entirely through informal interaction and communication and people and programs. Thus, this phase has not had a well-defined structure that helps to bridge the gap between technologists and missions. Instead, this gap is bridged in isolated instances due to either the clear need of a mission for technology or through continued communication between the provider and people who are working with the consumer of the technology. For example, Remote Agent occurred because pressure was applied to the management at Ames and of the CETDP program to demonstrate the relevance of the technology that had been developed over the years. Similarly, the MER technology transition is occurring due to communication between the Mars Program and Ames research center.

Step 3: Technology insertion – In almost every case listed above, the maturation of the technology and eventual insertion occurred due to the participation of both the technologists and the end consumer in a coordinated project. The only way to hand off technology in the IT arena is usually through very close collaboration and coordination.

6.1.5 **Problems With the Existing Process**

While the existing process has worked in a number of cases, there are a number of shortcomings that must be addressed if we are to be more successful in creating a broad adoption of advanced IT technology within the agency. Some suggestions for improving the process are provided below:

6.1.6 Motivating Adoption of Innovation

One of the biggest problems within NASA for technology infusion is the existing mechanisms by which programs are managed. While there is good reason for this type of management, the result is sub-optimal in terms of technology adoption. In industry, technology adoption by the business units of a large corporation (e.g., IBM) from the organizations research divisions occurs because the product divisions are required to innovate if they are to stay competitive in the rapidly changing IT marketplace. Thus, an appropriate motto in many of these organizations might be innovate or die.

Unfortunately within today's NASA, the opposite is true. To understand why this is, lets look at the four key ways in which IT technology can impact a mission: mission enabling (without the

technology, the mission cannot be performed), cost reduction, risk reduction, or increased science return. Obviously, in the first case, a mission is adequately motivated to adopt new technology. Mars '09 is a good example of a mission of this class. The other three ways in which IT can impact a mission; however, lead to problems. This is due to the fact that any increase in risk is often shunned by the mission. This is because in today's fiscally restrained world, each individual mission is under tight constraints to deliver the mission with the available resources which are often limited. If a mission fails to meet this requirement, often the mission does not ever get off the ground. Good examples of this can be seen in the resent demise of many of the X-vehicles that have been developed by NASA. Of course, canceling a mission or even worse losing a mission is the worst possible scenario for a mission manager. As a result, the managers objective function is highly non-linear (in fact it is a step function) when you consider the impact of loosing the mission or being canceled. Thus, if a technology can increase science by 50%, often this benefit is not adequate to justify the inherent risk that the project manager is accepting. Note that risk is not just relevant once the mission is deployed. Risk is also an important element when it comes to cost and schedule. In the past, a mission manager could accept this risk since there was some flexibility in terms of cost when push came to shove. Thus, for increased science return some risk would be accepted since if the technology proved more problematic than expected the mission manager could always resort to other resources before canceling the mission or flying the mission without having sufficiently eliminated some of the risk within the mission.

To put this argument more succinctly, the value of the science returned for a mission rapidly decreases when viewed in comparison to any increased risk for the mission.

Of course, the problem with this equation is that the mission manager is making a decision that optimizes his reward but this results in a potentially sub-optimal decision for the theme, enterprise or agency. In other words, while adopting technology in one mission might not be warranted by that single mission, it might be warranted due to the potential benefits provided to other missions that are in the pipeline.

To address this problem, it is absolutely critical to find creative ways to motivate missions to act in a manner that is optimal for the overall agency/enterprise when it comes to adopting new technology. To do this, however, it is necessary for the enterprise/agency to accept some of the risk of this adoption in terms of budget flexibility for the mission manager in case things do not work out as expected.

6.1.7 Facilitating and Matchmaking

In the process described above, this was the portion of the existing process that often leaves much to be desired. To facilitate technology insertion, it is absolutely critical to have a more well definted process in which the missions can find out about what technology is out there. Unfortunately, doing this through some data base or other static medium is doomed to failure. This type of interaction needs to occur through regular personal interaction along with a deeper understanding of the specific mission needs.

6.2 JPL Perspective on Technology Infusion

6.2.1 Technology Infusion Models

Historically, several models for technology infusion have been utilized or proposed at JPL. This section summarizes these various models.

Over the Wall

In this technology infusion model, there is no pre-defined infusion path. Prototypes of new technology-based capabilities are developed and declared mature by technologists. These capabilities are promoted via demonstrations and other marketing activities. Because there is no prior linking of developed capabilities to mission needs, mission users will pick up new technologies promoted in this fashion only when a compelling (typically fortuitous) fit exists with mission needs or a user side champion spontaneously appears.

Onus on Technologists

Within this technology infusion model, technologists are expected to champion their technologies and technology programs are expected to fund the further development and tailoring of technologies to accomplish mission use. This approach potentially compromises the generality of the solutions achieved in prototypes. There is also the risk of diffusing technology program activities away from the longer-term strategic investments. Finally, this model is not a good general model for infusion because only a few technologists will be motivated and suitable for this type of championing activity.

Onus on Users

Under this model, missions conduct their own technology development activities against their own identified needs. Rarely will technology products developed this way have generality beyond the identified need and potential for multi-mission use. Also, rarely will technology products developed this way utilize or reflect the state-of-the-art, because of natural (and justified) conservatism on the part of the missions. This approach works only when a project has a sufficiently large development budget to enable these internal investments. In general, projects are not funded at the level required to enable this technology infusion model in the current NASA environment. Historically, most technology infusion into flight projects has occurred within this model.

The previous three infusion models have all appeared in JPL/NASA mission and program contexts, with different degrees of success. The following two models have begun to appear in part and are proposed as attempts to improve on prior successes.

Shared Onus

Under this proposed technology infusion model, there is shared responsibility for accomplishing infusion among the programs for technology development and missions. The goal is to coordinate different program activities to achieve coherence across the technology maturation lifecycle. For example, continuing funds for technologists may be made contingent on their

having users signed up to accept and co-fund the further development and tailoring of agreed-on technology products. Focused technology programs may be created and chartered to fund the bridging development between technology prototyping and mission use. Projects themselves may have portions of their budgets set aside for the purpose of accomplishing the final stages of infusion.

Peer-Level Coordination

Within this proposed technology infusion model, the activities of technologists and mission users are coordinated closely throughout the technology maturity lifecycle. Specifically, mission-experienced users inform technologists which capabilities are needed, with the implication that if technologists deliver on those capabilities, those products will indeed be infused and used on missions. Technologists inform users what range of solutions at the state-of-the-art are within reach, and extend the possibilities for the set of capabilities that can be brought within the state-of-the-practice. Coordination starts from the earliest road-mapping activities and continues with iterative re-evaluation and re-targeting until development is complete and infusion is achieved.

6.2.2 Assessment of Technology Infusion Models

Provided here is an assessment of the merits and overall success of the various technology infusion models described above.

- Over the wall. Success has been extremely hit-and-miss under this infusion model, which is really no model at all. Success is almost a random event, requiring the fortuitous, unplanned confluence of interest, need, and personalities.
- Onus on technologists. The success of this infusion model also has been hit-and-miss. Success requires highly motivated technologists to pursue infusion relentlessly. Success within this relatively narrow model may also compromise long-term investment goals within technology programs.
- Onus on users. This infusion model has been the most successful for achieving technology infusion for specific missions, but does not address long-term technology investment goals. This model is unsustainable in the current environment of significantly reduced project development budgets
- Shared onus. This infusion model can be viewed as a top-down (programmatic) approach, addressing some of the flaws and gaps in previous approaches. There will be a significant programmatic challenge associated with coordinating activities and applying resources across basic technology programs, focused technology programs and projects, all for the purpose of maturing technology in different phases of the lifecycle, toward a shared goal of development and infusion
- *Peer-level coordination*. This infusion model can be viewed as a bottom-up approach, addressing a complementary set of flaws and gaps in previous approaches. Experience shows that a key to coordination effectiveness is to achieve peer-level mutual respect. This happens naturally when the individuals involved are seen to be experts in their area who are capable of articulating their interests, priorities and goals. Once peer respect is achieved, motivation and determination become self-reinforcing, and the potential misunderstandings or even adversarial stances that occur under other infusion models can be swept aside. A

potential limiting factor under this infusion model is that mission and technology peers (workforce level) typically do not control resources.

6.2.3 Recommendations for Technology Infusion

- Adopt a combined shared onus / peer-level coordination technology infusion model. This combined model for technology infusion would include the best of the top-down and bottomup approaches. In particular, both the program level and the workforce level considerations for success are addressed in such an aggregate approach. This model would appear to align all required resources and expertise to achieve infusion success. The key to success is to coordinate activities across the technology maturation lifecycle.
- Create an explicit cross-apprenticing model for technologists and users. Some mission-side users of technologies and tools take an assignment on technology development teams, and some technologists take an assignment on mission development / delivery teams. There is long-term benefit in each community understanding and appreciating the contributions and challenges of the other community
- Mission formulation teams populated by both technologists and users. The goal of the mission formulation teams should be to identify which capabilities are missing and which technologies are missing. User-side champions for new capabilities and specific technological approaches can emerge early and naturally as part of these interactions. These teams should meet often to keep the set of mission concepts fresh and informed by both the science/mission and technology viewpoints. These teams create products that become inputs to mission and technology road-mapping activities.
- Mission and technology roadmaps should be jointly developed and owned. Mission
 roadmaps are traditionally owned by the theme technologists and the mission programs.
 Technology roadmaps are traditionally owned by the (basic and focused) technology
 programs. A more powerful approach is to conduct joint exercises to develop and cross-strap
 these roadmaps, especially with an eye to articulating technology infusion goals for near- and
 mid-term missions, to be jointly held and pursued by both types of programs.
- Funded activities need to be coordinated. Again, the key is to usefully couple the funded activities in the technology programs and mission programs to jointly realize shared infusion goals, in a planned, progressive fashion. The initial maturation of a technology occurs within the technology program. When successful, there is up-front agreement that the technology will be taken forward, with appropriate follow-on activities funded to do so. If a focused technology program is the next context, that program now takes the lead to coordinate with the mission customer, with another up-front agreement on what the additional maturation goals are. When those goals are also successfully met, the relevant mission program funds the remaining adaptation/insertion activities to achieve final infusion. Rather than a series of handoffs, this approach describes a set of defined, coupled, progressive activities. Infusion may fail of course, but in this model there is commitment to proceed as long as success is in sight.
- Dedicated technology infusion roles should be created. Because technology infusion is so hard, another ingredient for success can be the creation of specific roles dedicated to the prolonged task of achieving technology infusion. Technology programs should identify technology infusion engineers whose role is to initiate and track the early activities in a

technology infusion cycle. Ideal candidates are technologists who have the relevant research background and have had experience leading development teams. Later in the lifecycle, technology infusion engineers should appear in the project context, and have the same status as system engineers on projects. Ideal candidates are those with delivery experience who are champions for the capability realized via the technology. These infusion engineers are part of a larger infusion team that exists across the technology and mission programs and the projects.

6.2.4 Summary Lesson

E)

x 7

5

U

100

57

 ∇

57

 $\mathbf{\nabla}$

U

 $\mathbf{\nabla}$

If there is a most important lesson to draw from evaluating successful and unsuccessful models for technology infusion, it is the following: Technology infusion activities must be characterized by continuous mission user and technologist representation and interaction throughout the technology maturity lifecycle.

6.3 GSFC Perspective on Technology Infusion

6.3.1 Technology Infusion Impediments

Impediments to the successful infusion of new technologies into NASA mission systems fall into three main categories: technology provider shortcomings, technology user shortcomings, and technology infusion management shortcomings. This categorization is useful because it helps to focus the strategies needed to eliminate the impediments on the three major players in the technology infusion process.

6.3.2 Technology Provider Shortcomings

Technology Providers are technologists and R&D teams who identify, assess, evaluate, and prototype new and emerging technologies which may satisfy current or future needs of NASA technology users.

- Understanding of Mission Needs. There is a huge gap of understanding of mission needs by technology producers and inadequate customer focus by the technology providers. Strategies- increase communications and regular on-going interactions between these two groups; co-locate teams; establish "liaisons" between technology provider community and end user communities; better utilize NASA Technology Inventory.
- Communication with Users. There is inadequate ability by the technologists to communicate in terms meaningful to mission development teams/ target end users. Strategies- provide increased opportunities for the research community to interact with and work on a side-by-side basis with end users; appoint liaisons to serve as bridges between the two communities and to help each side understand the other and to describe the benefits the technology offers in context of user's needs or requirements; promote dissemination of results of Enterprise technologists (e.g. OSS's Technology Steering Group) to the technology provider community; proactively include target users on relevant reviews, demonstrations, etc, and seeking their feedback and concerns.

- Selection of Infusion Targets. There is inadequate or naïve consideration of infusion targets and infusion opportunities by technologists. Strategies- require technology development and infusion plans earlier in the technology project lifecycle; establish technology infusion champions to proactively seek and facilitate successful technology evaluation and infusion; utilize Enterprise roadmaps and technology needs plans more actively.
- Understanding of Operating Environment. There is unrealistic or incomplete understanding of the operating environment and the real problem by the technologists. Strategies- provide increased opportunities for the research community to interact with and work on a side-by-side basis with end users; co-locate teams; require technologists to identify target operating environment early in the technology lifecycle, understand the characteristics and limitations of it, and establish a technology maturation plan to address the challenges; involve end users early and often to specify performance requirements and operating environment issues and challenges.
- Overconfidence in Technology Readiness. There is inadequate maturity or overconfidence of technology; inadequate testing or other means to insure reliable software. Strategies-provide shared responsibility and accountability for estimation of resources required for technology infusion and validation; encourage (and possibly require) interaction between technology providers and mission system developers to jointly assess the technology readiness and maturity plan; require technologist to specify technology's performance and reliability.
- Risk Evaluation. There is inadequate capability by technologist to identify and retire risks associated with technologies. Strategies- increase knowledge of risk management strategies for operational systems; establish liaisons between technologists and users; increase communications between these technology providers and prospective users; require technologists to delineate risks that must be retired before incorporation into operational systems; develop validation plan and validation success criteria with target user.

6.3.3 Technology User Shortcomings

Technology Users are mission formulation teams, mission development teams, Principal Investigator (PI) teams, mission and science operation teams, and mission science users.

- Understanding of Technology Capabilities. There is a huge gap of understanding of technology capabilities by mission development teams/ target end users. Strategies-increased communications and regular on-going interactions between these two groups; co-locate teams; establish liaisons between technology provider community and end user communities; better utilize NASA Technology Inventory.
- Awareness of Emerging Technologies. There is inadequate awareness and understanding of emerging technologies by early mission formulation teams, mission development teams, and prospective end users. Strategies- provide seminars and technology forums to expose the target user community to emerging and existing technologies and their functional capabilities; increase acceptance of the use of existing technologies for achieving functional requirements; involve technology experts early in the mission formulation process (including in mission design centers) for inputs on emerging and available technologies.

- Understanding of Systems Environment. There is a myopic viewpoint of the problem and solutions to address it; regressive adherence on existing operating environments, architectures, systems, and components and systems. Strategies- increased communications and regular on-going interactions between these two groups; co-locate teams; establish "liaisons" between technology provider community and end user communities; encourage open consideration of all solutions and emerging technologies.
- Risk Evaluation. There is an unsubstantiated perception of risk by mission development teams/ target end users; Perception of risk associated with technologies by mission development teams / target end users. Strategies- establish liaisons between technologists and users; increase communications between these groups.

6.3.4 Technology Infusion Management Shortcomings

 ∇

U.

 $\mathbf{\nabla}$

 \mathbf{r}

 $\overline{\mathbf{v}}$

 $\mathbf{\nabla}$

 \sim

 ∇

 $\mathbf{\nabla}$

 ∇

U

0

57

5

U

 $\mathbf{\nabla}$

U

U

Ð

U

 $\mathbf{\nabla}$

U U

 $\mathbf{\nabla}$

Technology Infusion Managers are responsible for technology infusion planning and budgeting; for obtaining the personnel, facilities, and evaluation resources needed for technology infusion efforts; and for establishing the communication channels needed for successful technology infusion.

- Planning. There is inadequate, proactive planning for technology insertion. Strategies- use extended missions to validate technologies; host forums to communicate technology product capabilities; keep the NASA technology inventory up to date and inclusive of all NASA technologies under R&D; include technologists early in the mission lifecycle; proactively include target users/mission system developers on relevant reviews, demonstrations, etc, and seeking their feedback and concerns for technology infusion.
- Openness to All Solutions. There is inadequate appreciation and funding for innovative application of existing technologies-internally or externally developed-to meet existing technology challenges or to enhance current capabilities/systems. Brief description- priority often given to emerging, low-TRL, or "exciting" solutions over other more mundane or proven technologies by technologists; the opposite may hold true for the technology users community. Strategies- encourage full consideration of all technology solutions; increase information on existing and emerging technologies; increase use of NASA technology inventory.
- Resources and Budgeting. There is inadequate resources and flight opportunities for validating and maturing technologies in realistic environments. Strategies- establish increased resources for the validation and infusion of technologies.
- Communication. There is inadequate communication and interaction between technology researchers/R&D teams, infusion and maintenance teams, and end-users; Inadequate documentation of technology capabilities, software, and necessary documentation essential for the insertion and maintenance of software technologies. Strategies- require increased documentation of results and capabilities of technologies by technologists; encourage increased interaction between providers, users, and developers; emphasize joint collaborative efforts with parties from each side.
- Cost Estimation. There is inaccurate cost estimations for the technology development, infusion and maintenance; Inadequate consideration of "full cost of ownership" of technology; gross underestimate of cost/effort for technology maturation, infusion, and

maintenance of technology. Brief description- all too often the technology providers don't consider the complexity of the technology and the associated skills required to infuse a technology into an operational system and maintain it over the missions lifecycle. Strategies-encourage (require?) interaction between technology providers and mission system developers to jointly estimate the cost for technology development, infusion and maintenance

6.4 Alliance Development Opportunities

Some existing alliances were described in Sections 6.1 and 6.2 above (NSF and DARPA). Others were suggested in the remaining sections of Section 6. There is clearly much scope for coordinating IT research efforts among government agencies, but significantly increased planning and management would be required to make this effective. In particular, each agency has quite different mechanisms for Technology Infusion, and any proposed collaborative effort should address these issues first, since without defining a clear path to infusion within NASA, particularly for OSS missions, such collaboration is unlikely to be successful.

7. Recommendations

 $\mathbf{\nabla}$

 $\mathbf{\nabla}$

 \mathbf{v} \mathbf{r} ; **S** \sim i 🤝 W ' 🛡 U . E \sim 5 • \mathbf{E} .0 : U Ų . . • 🛡 • 😎 $\mathbf{\nabla}$ Ē •

Contents

Page

7.	Reco	ommendations	3
	7.1	Reported in Executive Summary	.3
	7.2	Comments from Outside NASA22	2
	7.3	Conclusion22	2

.

T

.

7. Recommendations

7.1 Recommendations Reported in Executive Summary

7.1.1 OSS User Group Perspective

This section identifies the views of the IT user community with respect to each task and suggests recommendations.

Objective 1. Perform a critical assessment of NASA's planned information technology R&D and its relevance to future OSS missions.

Finding 1. A substantial portion of NASA's current IT investment is relevant to future OSS missions and can be classified as follows:

- Directly relevant to OSS missions/ infusion path defined.
- Directly relevant to OSS missions/ infusion path uncertain.
- Diffusely beneficial to OSS missions/ infusion path defined.
- Diffusely beneficial to OSS missions/infusion path uncertain.
- Not relevant to OSS missions.

Much more work is necessary to categorize the current IT tasks sponsored by NASA into the classifications noted above. However, it is clear that only a small fraction of the IT products reviewed are directly relevant and seemingly ready for infusion. In addition, the majority of the relevant or beneficial IT R&D lacks a defined infusion path into OSS missions and/or lacks the mechanism or funding necessary to implement the infusion even when a customer is identified. Left unchanged, this will continue to severely discount the future value to OSS of even a well-aligned IT program.

Recommendation. Relevance or alignment of the IT program must be viewed in the context of the difficulties presented by technology infusion. (More complete recommendations regarding infusion follow Objective 3 below.)

Finding 2. There appear to be obvious and serious gaps between existing IT programs and mission needs in several areas, including processor technology, software reliability, and science data processing. And although OAT investments in IT have been, and are, significant, recent modifications to OSS programs have impacted the availability of technology funding for IT; for instance, IT for Exploration of the Solar System missions has been seriously impacted by FY02 cutbacks in the Mars Technology Program, Outer Planet Technology and the Remote Experimentation and Exploration Program.

Recommendation. Even with significant existing investments in IT, several IT areas may still require augmentations or other remediation in order to provide needed capabilities for future flight missions and to enable future applications such as autonomy.

Finding 3. The bulk of NASA OSS-relevant IT is focused on planetary exploration. Certainly these demanding applications call for some of the most exotic IT and thus attract the interest of those on the cutting edge of research. Reinforcing this, the opportunities for infusion of IT into planetary missions may have been greater than in other mission areas. There is evidence that

57

non-planetary IT challenges are thought more mundane and less promising areas of research. Customers in other themes are viewed as more resistant to the benefits of IT infusion. **Recommendation.** IT R&D should serve the needs of each division in OSS. Development geared toward solving IT problems in Sun-Earth Connection (SEC) and Astronomy and Physics (ASO/SEU) missions should be encouraged. Likewise, SEC, ASO, and SEU should plumb the potential payoff of IT infusion by refining IT requirements for their missions.

Finding 4. Continual repackaging of NASA's IT programs has hampered a sustained focus. These changes also make it more difficult to assess in detail the strategic alignment of the programs. Looking several years ahead, general OSS IT needs are likely to be reasonably stable and should allow for a consistent and predictable application of IT capability. **Recommendation.** To the extent possible, development in core areas of IT should be kept stable and sustained in order to allow time to mature adequately and ultimately to achieve mission infusion. IT, like any other technology, takes significant time to mature, and disruption of the supporting program(s) and/or funding not only interferes with development of the technology capability and personnel but also adversely affects the customer/provider.

Finding 5. In the course of the ITAS, IT providers repeatedly expressed a general desire to align their technology programs with strategic goals of OSS, but they also expressed difficulty in understanding and following changing needs. NASA's Technology Inventory and the OSS Strategic Technology Steering Group (TSG) database potentially provide capable mechanisms for alignment and assessment of technology programs. However, the granularity and quality of specific entries in the Technology Inventory and the TSG Database varies greatly and the records are not consistently maintained. Unfortunately, the shortcomings of these database tools lead some to dismiss their utility for learning of both technology development and strategic needs. Recommendation. Managers of technology programs, advanced mission studies, and theme technologists must take a more vigorous role in assuring the quality and integrity of the databases that presently support alignment and infusion of technology. We recommend that both OAT and OSS institute and enforce standards for the collection and categorization of mission and technology needs (e.g., as represented by the Technology Inventory and the TSG Database), and their timely maintenance. In OSS, we recommend greater ownership of the technology requirements by projects and programs. Owners of the two databases, or their equivalents, should consider twice-annual review and updating of data as a means of maintaining truly useful records.

-

Objective 2. Identify products that industry and other government agencies can best supply or perform.

Finding 1. Industry support to NASA programs in computer hardware, networking equipment, software and services is substantial. However, we find a number of unique, core OSS needs that require NASA technology leadership. These include reliable flight software, highly robust autonomous systems, space avionics for extreme environments, modeling and simulation of complex space science systems, and IT for science discovery and understanding. **Recommendation.** NASA should continue to rely on industry for IT products and services such as high-performance computing, networking, and ground communications, where the infrastructure and substantial investment resulting from the existence of a viable commercial

market will continue to set the pace for technology and product development. In almost all cases, NASA should continue to develop lasting capability in-house only where it cannot be reliably provided by the commercial sector.

Finding 2. By and large, OSS missions may not represent a highly lucrative market for industry IT development in and of themselves. However, there may be commercial spinoffs from successful cutting-edge development. Infusion of NASA-developed IT into the commercial sector should be encouraged as capabilities are developed. Such infusion to industry is critical as we rely heavily on several key aerospace providers for much of our flight hardware. *Recommendation.* NASA should develop and exercise viable plans for transferring successful NASA IT developments to industry, ensuring reliable future suppliers of IT products for NASA needs.

Finding 3. Basic research in IT is largely the province of academia and government (NSF, DARPA, NASA). Most development in the private sector is now tightly bound to product development, with some notable exceptions (e.g., Java).

Recommendation. NASA should explore expanded opportunities for collaboration and complementary development with NSF and DARPA, or other organizations that have large and/or productive IT programs.

Finding 4. Industry participants in the ITAS expressed surprise that NASA does not typically use software frameworks for large, complex development efforts.

Recommendation. Learning from industry's experience, NASA should consider approaches utilizing software frameworks for improving the development and level of infusion of new software developments into flight and ground system infrastructure.

Objective 3. Recommend a technology infusion strategy to make available the appropriate information technology to our missions.

Finding 1. Clearly, technology infusion is a complex technical and institutional issue, and the ITAS showed that NASA is not the only organization to struggle with infusion. Most of the successful infusion stories involve close cooperation between those developing IT and implementers usually at the same flight center.

Recommendation. The problem of infusion warrants further detailed, end-to-end study. Any such study should solicit the involvement of the major commercial providers for space systems, because ultimately they strongly influence the infusion of IT into space missions. The study should document past success stories and identify the specifics of a more proactive approach. Efforts should be directed toward promoting and sustaining closer collaboration between the IT research community and IT implementers at NASA flight centers.

Finding 2. The existing OSS technology programs for mid-TRL development are not sufficient to complete both development and infusion of the full spectrum of IT products. Flight projects, and even flight programs, typically have a short-term focus. They rationally concentrate scarce resources on a small number of key enabling technologies to the neglect of technology that is broadly beneficial. New Millennium Program, the only Enterprise-wide program addressing mid-TRL technology, funds only developments that require flight validation. The absence of a

 \mathbb{I}

mid-TRL program addressing IT infusion across all Enterprise Themes may contribute substantially to the low infusion of IT into missions.

Recommendation. Resources need to be committed to mid-TRL development and infusion, especially for technology with broad potential payoff to OSS. A balanced portfolio of technologies in development should include those whose infusion will enable strategic missions, and those that, while less critical, nevertheless greatly enhance future mission capabilities.

Finding 3. Market incentives play a dominant and critical role in the infusion of IT into commercial products. In some instances, successful companies cultivate intermediary infusion groups possessing an obsessive customer focus. Conversely, neither providers nor customers in the agency are infusion-driven, and few incentives exist to provide impetus to either community to effect successful mechanisms. In fact, there are often negative incentives in place; for example, a provider bias against development viewed as already mature, or a mission aversion to any technology development perceived as adding risk to a flight project.

Recommendation. Though not a profit-driven enterprise, NASA should explore incentives that promote IT infusion in the marketplace for applicability in the Agency, both for providers (promoting alignment) and for customers (promoting innovation).

Finding 4. The ITAS has brought customers and developers together and vastly improved their mutual understanding.

T

63

-

Recommendation. This achievement should be sustained and could lead to dramatically improved work selection (OAT) and infusion performance (OSS).

7.1.2 IT Provider Perspective

This section identifies the views of the IT providers with respect to each study objective and offers recommendations for rectifying identified shortcomings.

Objective 1. Perform a critical assessment of NASA's planned information technology R&D and its relevance to future OSS missions.

The study team performed a broad review of the OSS IT needs and the current R&D investment from both OAT and, to a limited degree, OSS. The report identifies many of the top-level IT requirements of the Themes and provides an in-depth description of the current applicable technologies being developed. At a high-level, there is good alignment between the OSS IT user requirements and the ongoing IT R&D activities. The study, however, did not review the ongoing investment in sufficient detail to make an in-depth assessment of this alignment. For convenience, the IT description was classified into the following five areas key to OSS missions: autonomy, reliable software, modeling and simulation, improved onboard computational resources, and science data analysis/knowledge discovery. However, completing a detailed mapping of IT needs to technologies and then prioritizing these technologies according to the highest priority needs will require additional analysis. This study team did not have sufficient resources to permit detailed mapping and assessment of ongoing tasks. It is important that future activities of this nature have appropriate scope and focus.

During the assessment, it was clear that the level of communication between the two primary organizations (OSS and OAT) needed improvement. There seemed to be a fair amount of

communication at the technical level, but this communication did not extend to high-level organizations. Furthermore, communication depended heavily on existing relationships between individuals as opposed to a more structured form of interaction. The level of communication at all levels improved significantly over the course of the assessment; this communication should continue to improve in the future.

 $\mathbf{\nabla}$

 $\overline{\nabla}$

51

 \sim

U

 $\mathbf{\nabla}$

 \mathbf{r}

 \bigtriangledown

 $\overline{\mathbb{C}}$

 $\overline{}$

 $\overline{\nabla}$

 ∇

 ∇

 \simeq

 \mathbf{r}

 $\overline{\nabla}$

U

บ บ บ **Finding 1.** In general, the alignment between the user needs and the IT investments was strongest in the area of Planetary Exploration (i.e., the Mars and Solar System Exploration Programs). Various information technologies can be viewed as either highly enhancing or enabling for many of the missions being considered by these programs. These missions provide compelling challenges that are effective at focusing the research and development activities of the IT programs. These technologies are also broadly applicable to the requirements of other OSS Themes; however, their needs may not be quite as compelling. For example, due to light-speed delays and bandwidth limitations, increased autonomy is essential for many deep space missions. Similar technology, however, is also applicable to reducing the development and operations costs for missions closer to Earth. Thus, certain autonomy technologies might first be infused into a planetary exploration mission and then later adopted for use in an Earth-orbiting observatory.

Recommendation. Additional interaction and communication is required to help ensure that the current IT investment is leveraged across all of the OSS Themes and is focused to meet their requirements.

Finding 2. The current OSS IT requirements are not clearly defined in a manner that is accessible to the technology development programs. Some of these requirements have been identified during the assessment; however, additional work is required to specify them adequately. The following recommendations identify two activities to help address this problem and improve the communication and interaction between OSS and OAT.

Recommendation A. Define roles and responsibilities — During the assessment, it became clear that the two organizations did not have a shared understanding of organizational roles and responsibilities. OSS and the OAT CICT and Engineering for Complex Systems (ECS) programs should generate a document that clearly delineates roles and responsibilities. In particular, it is important to define these with respect to the infusion of technologies into missions. Another key issue is to address the responsibility of the OAT program to address OSS unique low-TRL requirements. Currently, much of the OAT program attempts to focus on technologies that are cross-Enterprise in nature.

Recommendation B. Define a regular requirements specification and review process — OSS and the OAT CICT and ECS programs should agree upon a process for specifying requirements and assessing the relevance of the CICT investment to the OSS mission needs. OSS and OAT should perform a joint task-level review of the CICT program with respect to the OSS missions.

Objective 2. Identify products that industry and other government agencies can best supply or perform.

While the commercial sector is developing a number of technologies that are critical to future NASA missions, NASA also has a number of unique needs that currently are not being adequately addressed by the commercial sector. Examples include NASA's special needs in autonomy, highly-reliable software, modeling and simulation for virtual mission design, spaceborne computing, and knowledge discovery to assist in the scientific analysis of massive data sets. DARPA shares some of NASA's needs in these areas although there are key distinctions that will likely require different solutions.

The total DARPA investment for IT R&D in FY01 was \$383M while NSF's was \$470M. The DARPA investment tends to span a wider range of technology maturity with a clear focus on DOD's needs, while the NSF funding is focused heavily on basic research that has broad applicability.

Finding 1. The majority of the technology development work reviewed during the assessment seemed to focus on unique NASA needs. Some of these needs are clearly shared by other government agencies; however, in general the commercial sector is not addressing many of these needs.

J

-

9

Recommendation. Low-TRL research funded by NASA should continue to focus on unique NASA needs that are not being addressed by others. Due to the overlap between other government agencies and NASA in a few key areas, the two organizations should continue to identify where joint investment in activities can be leveraged.

Finding 2. NASA currently does not fully utilize state-of-the-practice information technologies available from the commercial sector. Often, these technologies can be particularly useful in streamlining operations and reducing costs. Application and infusion of these technologies, however, often require broad institutional commitment coupled with investments in infrastructure.

Recommendation. Activities designed to facilitate technology infusion into missions should include the broad technology spectrum and not focus solely on NASA-developed technologies. Furthermore, NASA should prioritize technology according to suitability and then apply resources to accomplish its infusion.

Objective 3. Recommend a technology infusion strategy to make available the appropriate information technology to our missions.

Technology transfer is a difficult and challenging process within any organization for a variety of reasons. One of the key factors is the cultural and organizational differences that separate the "researchers" who are interested in developing general concepts that have broad applicability and the "mission engineers" who are more interested in focused technologies that satisfy the mission-specific requirements. Bridging this divide is particularly challenging within NASA due to the long lead-time required to plan and execute a mission, coupled with a culture that is generally risk-averse.

The commercial partners that participated in the ITAS study highlighted the fact that effective technology transfer requires active management of the process to eliminate the separation that exists between these two communities and to develop a shared-onus/peer-level model of interaction between them.¹ There are three key components of this active management:

- 1) Both technology providers and mission developers need to be given appropriate incentives to enable an effective technology infusion process.
- 2) The development of technology must be appropriately focused on the strategic enterprise needs and not just the scientific objectives of the researcher.
- 3) Mission developers must incorporate knowledge of advanced capabilities early in the mission formulation process.

10

 $\mathbf{\nabla}$

 $\overline{\mathbf{v}}$

 ∇

 ∇

 $\overline{\mathcal{O}}$

 $\overline{\mathbf{v}}$

E

: e

: U

The following findings and recommendations highlight specific issues and ideas relating to the active management of the technology-transfer process.

Finding 1. Frequently, the long-term success of a program critically depends upon the adoption and infusion of technology that will enable and enhance future missions. However, principal investigators, mission managers, and program managers typically base their decisions upon local success criteria that are often sub-optimal when viewed from the Enterprise/Agency perspective. This is particularly true for technologies that are enhancing (as opposed to enabling), even though the total benefit of such technologies from a science-return perspective might be significant. Program formulation and management need to take a higher-level view of the entire program, as was done in the formulation of the current Mars program, to help ensure that technologies are infused when most appropriate throughout the program.

Recommendation. OSS should consider creative strategies that provide incentives for programs to adopt technologies and reward them when they leave a legacy for future missions. This should be viewed as a critical part of every program to ensure maximized science return across the entire Enterprise.

Finding 2. Information technologies often impact multiple aspects of the mission and hence must be considered early in the mission formulation and design process. Furthermore, it is a common practice for early mission formulation teams to base new mission designs (and success criteria) heavily on existing capabilities and technologies from prior mission designs without regard to emerging technologies.²

Recommendation A. Mission formulation teams should include senior-level individuals who are knowledgeable about the potential of information technology to enhance a mission. Including

¹ One possible approach to this problem is to have the research directly managed by the business units. In contrast, larger companies such as IBM have found that an organizational separation is important to ensure that the research activities focus on broader strategic goals that can be applied across the organization as opposed to the more focused tactical goals of an individual business unit. Thus, IBM actively manages the infusion process with an organizational structure that maintains some degree of separation between the business units and the research division. Their structure is similar to NASA's in this regard and has been critical to IBM's long-term success in the marketplace due to their continued development and adoption of advanced technology. This separation is particularly important within NASA due to the variations and pressures of the budgetary process.

² Information technology is often particularly disadvantaged in the formulation process since mission formulation teams typically comprise individuals that are more knowledgeable about traditional NASA technologies such as propulsion, power management, thermal regulation, etc.

information technologists in the mission formulation process will ensure that the missions are designed to maximize utilization of these technologies.

Recommendation B. Mission and technology roadmaps should be developed by mission representatives and technologists through joint exercises to ensure that the Agency investment is appropriately focused and leveraged. Mission roadmaps should be developed with an eye toward validating important technologies required for future missions, as the Mars and Origins programs have done successfully.

Finding 3. There is inadequate proactive planning for technology validation and insertion into missions. In particular, the reporting requirements levied on NASA programs actively discourage the identification of milestones that depend upon other programs. This motivates programs to be conservative with regard to activities that might creatively seek joint funding from multiple sources. However, such cross-program planning and coordination is critical to technology infusion success.

Recommendation. Activities in the technology programs and mission programs should be funded to realize shared infusion goals in a planned, coupled, progressive fashion, with a collective commitment to proceed as long as maturation success continues to be demonstrated. To significantly increase technology infusion success, OSS and OAT should establish such a collaborative approach that includes jointly-funded activities.

Finding 4. There is no well-defined and agreed-upon process within the Agency to assist in technology infusion. Furthermore, the roles and responsibilities of the different organizations and participants are not well-understood. While there are numerous examples of successful technology infusion, often these occurred due to the admirable efforts of a small number of individuals as opposed to an organizational structure that helped to facilitate the infusion. **Recommendation A.** The successful infusion of technology requires a commitment from senior program managers and project engineers and should be viewed as a critical part of their job responsibility. When appropriate, additional personnel can be used to assist them in this role to help ensure that there is adequate focus and attention paid to this important task. Technology programs should identify technology infusion engineers whose role is to initiate and track the early activities in a technology-maturation cycle. Later in the life cycle, technology infusion engineers.

Recommendation B. OSS and OAT should consider jointly sponsoring a focused activity to address some of the technology infusion challenges that exist in the Agency. This activity should provide very specific recommendations to address this problem more effectively.

7.1.3 Additional IT Provider Findings and Recommendations

In addition to the findings and recommendations for the three objectives defined within the ITAS charter, the assessment identified a number of other issues that require additional attention.

Software Infrastructure Support

Successful transition and demonstration of information technology often depends heavily upon the software environment in which it is demonstrated and integrated. The importance of software infrastructure has been highlighted by IBM, citing the benefit of common software architectures and infrastructures that can be used both in the development of technology and in the eventual flight missions. Such shared framework can facilitate the infusion process and allows for the amortization of investment in information technology maturation across multiple missions.

Finding. Software infrastructure and reuse are critical to the cost-effective deployment and infusion of advanced information technology.

Recommendation. OSS should consider how to support the development of common software frameworks such as the Mission Data System and the CLARAty rover software architecture. Success for such architectures requires equal parts institutional commitment and perceived value-added by customer projects and programs.

Onboard Computational Resource Improvement

All user participants agreed that it was very important to have future onboard processing power that is roughly equivalent to the capabilities currently available in COTS products within the commercial sector. Current investment in this area appears limited in FY02 and beyond.

Finding. One of the key needs within OSS is improved onboard computational resources for many of the missions that are currently being considered by OSS. *Recommendation.* OSS and OAT should work together to find a way to support this important area of work that has unique NASA applications.

Science Product Generation

Enterprise mission formulation teams and technologists frequently give inadequate forethought to mission requirements for science products and corresponding technology needs for data analysis and knowledge discovery. Understandably, much of their attention is focused on the formulation, implementation and operation of the instrument and spacecraft. The end-to-end information system is effectively the "central nervous system" for the mission. Yet, often there is only minimal information-systems engineering performed, especially with respect to the science end products.

Finding. There is inadequate emphasis on the IT aspects of science product generation and knowledge discovery during mission formulation.

Recommendation. The importance of end-to-end information-systems engineering and systemlevel IT capabilities should be emphasized early and throughout the mission life cycle. IT systems engineers and technologists should be included on mission formulation and design teams to facilitate thorough end-to-end analysis and preparation for effective science data product generation, analysis, and knowledge discovery.

Reliable Software Development

Finding. An emerging theme within OSS and across NASA is the need to produce highly reliable mission software. Addressing this challenge requires advances both in technology areas as well as the utilization of best-practices and well defined processes to help improve the reliability of software. IT as discussed within the scope of this report is making relevant contributions in the technology development area — for example formal methods for verifying

software, and architectures that can stabilize core software-based functionality for missions. Also, there are efforts underway to improve software best practices, particularly at the mission centers, with Agency endorsement and oversight. These process-improvement efforts toward reliable software are, however, outside the scope of this report.

Recommendation. The software process improvement efforts at the mission centers include, by design, provisions for infusing relevant software engineering tools and technologies into standardized tool chains and development environments as part of establishing institutional best software practices. By way of coordinating technology infusion efforts supportive of reliable software, the IT programs should establish explicit points-of-contact with the center software process improvement efforts.

7.2 Comments from Outside NASA

Representatives from commercial, academia, and other government agencies offered the following remarks.

Finding 1. Collaboration. (NSF) The overlap between the NASA themes and the NSF ITR themes affords significant opportunity to collaborate. (DARPA) Many of the NASA IT needs identified in the June symposium coincide with research being done at DARPA. (Oracle) We believe there are many opportunities for Oracle-NASA interaction. (IBM) NASA technologies, especially in support of scientific collaboration, appear to be a broader use within the Government. Customer focus dominates the IBM approach to applied research. A corresponding methodology, including institutionalized, replicable process for selection and management of projects, based on mission partners and mission focus is applicable to OSS. NASA faces the challenge of being customer-focused in a situation where the Federal acquisition process modifies the direct, competitive marketplace in which a commercial enterprise operates. **Recommendation A.** (NSF) Plans are currently being considered to collaborate with NASA on funding a NSF ITR large proposal on rovers to collect glaciations in Antarctica this fiscal year. Collaborations can be developed between the two agencies using established funding mechanisms.

Recommendation B. (DARPA) The best way to explore the possibilities of joint efforts is to talk with the program managers, get a detailed understanding of what they are pursuing and not pursuing, discuss mutual areas of interest and possibilities, and look for flexibility in the programs' current schedules and funding to accommodate change and/or to participate in our conferences and research evaluations. Improved dialogue among researchers, acquisition program managers, and users is an effective way to improve the transition of technology. **Recommendation C.** (NSF) A close customer-supplier interaction would be an ongoing process. **Recommendation D.** (IBM) Intra-governmental partnering may provide greater payoff for IT. **Recommendation E.** (IBM) IBM and OSS formulate very similar strategic objectives, and it appears that mutual exploration of management approaches to successfully executing such similar strategies might be useful to each organization.

Recommendation F.(IBM) The acquisition process can be tailored, especially in the concept exploration phase of new missions, to provide a structured opportunity for NASA to try new approaches initially in parallel and in competition with established approaches.

 $\mathbf{\nabla}$

 ∇

U

 \sim

 \sim

1.00

 \sim

 ∇

Ċ

' 🛡

· 🛡

 $\mathbf{\nabla}$

• 🖅

U

 $\mathbf{\nabla}$

 Finding 2. Requirements. (Oracle) A valuable aspect of the process is mission folks and IT providers working together. There has not, however, been a similar emphasis on planning for improved communication process among users and providers, a key insight from the Ventura conference. (Academia) NASA-wide IT research programs enable focusing of resources to develop communities of competency within the NASA IT research organization and within the affiliated research communities. Members of these communities are expert in the particular technical areas that may contribute to addressing the challenge, and they are also familiar with NASA mission challenges that motivate the IT research program. (IBM) If multiple vertically-integrated missions are considered, it is apparent that horizontal threads or layers of commonality can be perceived. This leads directly to the concept of a shared IT infrastructure spanning many missions, where certain commonality and reuse can be exploited at lower layers, and mission-specific applications can be built on a common infrastructure. This observation connects most directly with the third of the technology maturation paradigms discussed for IBM Research, namely pushing innovation into a common infrastructure to increase the value and decrease the complexity of mission-specific applications.

Recommendation A. (Oracle) Industry should have an opportunity to learn about NASA requirements and use these to influence advanced product development. A good start would be participation in the High-Dependability Computing Consortium (HDCC).

Recommendation B. (Academia) Interaction among NASA personnel and exposure to NASA problems will foster this familiarity. It can enable researchers to consider NASA challenges at the earliest stages of their work and also incentivize them to employ NASA experience and artifacts in validating concepts as they are developed. This kind of approach can result in accelerating the process of advancement along the TRL scale.

Recommendation C. (*IBM*) NASA may want to look for horizontal threads or layers of commonality leading to possible shared IT infrastructure (spanning many missions).

Finding 3. Products. (IBM) Some of NASA's IT research is driving commercial interest; e.g., requirement for reliable software and fundamental work in distributed supercomputing. (Oracle) The notion of reusability, especially for in-flight systems, seems to be at best weakly supported. The most I heard was that a given site would reuse technology it had developed for previous missions, but not that sites would contribute reusable components to NASA, nor that the Agency would target investment toward developing and deepening a reusable technology stack. This is as much a management challenge as it is a technical challenge; assuming shared risk seems difficult for engineers to accept. A major barrier to the development of a reusable platform stack for NASA in-flight systems is the exceptionally low computational horsepower and capacity available to run such a stack. I believe that many risky design tradeoffs are sanctioned in order to work around this extreme set of constraints. (Academia) The most appropriate route of technology transition from researcher to NASA may be indirect. If NASA developed a chip independently (as is often necessarily the case) then NASA would have to bear the entire cost. Recommendation A. (IBM) There are numerous IBM technologies, including microelectronics and hardware that have prima facie applicability to OSS mission applications and to a general mission infrastructure. OSS is invited to pursue the possibilities of more detailed collaborations with IBM.

Recommendation B. (Oracle) A strategy by which a small fraction of mission funding could be designated for reusable platform development and enrichment should be considered. Motivating and rewarding both producers and consumers of reusable platform technology across missions

must start with an explicit top-down mandate to do so.

Recommendation C. (Oracle) Study the implications of low computational capability and capacity to determine the feasibility of other approaches.

Recommendation D. (Academia) NASA should include evaluation of potential investments in the underlying technologies to determine if the ability of a vendor to deliver higher levels of reliability in designs could be accelerated.

7.3 Conclusion

Table 7-1 summarizes the above recommendations in a high-level form that enables comparison of the two perspectives and facilitates deriving actionable next steps. In closing, the team believes that the overall ITAS activity effectively brought together a broad community including diverse technology providers and mission representative consumers. The broad field of information technology is critical to many future NASA missions. The cost-effective development, maturation, and successful infusion of these technologies into missions will help increase science return, reduce cost, and retire risk for future OSS missions. However, achieving these goals will require closer coordination and collaboration among the organizational entities involved. We believe that this ITAS activity should simply mark the beginning of an ongoing improvement process facilitating this collaboration in order to assist the Agency in reaching farther in its scientific goals and objectives.

	IT-Provider	User	Outside
	Recommendations	Recommendations	Comments
			Comments
0	Improve alignment and leveraging	Improve alignment between IT R&D	
	between user needs and IT R&D for	and all OSS divisions, redressing	
J	all Themes (cf. Planetary).	perceived imbalance between	
EC		Planetary and others. Improve infusion aspects and	
	Improve requirements processes jointly between OAT and OSS;	alignment of IT program because	
	review CICT with respect to OSS	majority of relevant IT R&D lacks	
V	needs.	defined infusion path, severely	
E		discounting future value to OSS.	
	Develop shared understanding of		
1	OAT/OSS roles and responsibilities		
	re: specification, R&D, infusion		
	(particularly for "unique" low-TRL vs.		
	"cross-Enterprise" R&D.	Keep core areas of IT R&D stable	
		and sustained.	
		Address limitations of TSG and	
		Technology Inventory databases in	
		assisting alignment of IT program	
		with OSS strategic needs; enforce	
		greater ownership of technology	
		requirements by Programs/Projects.	
o	Continue to focus low-TRL R&D on	Encourage NASA technology	
В	NASA-unique needs; identify	leadership in unique core areas of	
J	leverage opportunities.	OSS needs in each of the five IT	
E		categories. Rely on industry for	
		HPCC, network and ground communications.	
	Infuse state-of-the-practice	Expand collaboration with other	· · · · · · · · · · · · · · · · · · ·
lv.	technologies from non-NASA IT R&D	government agency large IT	
E	(e.g., ops cost reduction); this may	programs.	
	require broad Agency commitment		
2	and infrastructure development to		
	focus on maturing/infusing mid-TRL		
	technologies.	Evened transfer of NACA stre	
1		Expand transfer of NASA s/w development to industry.	
			See Recommendations for Findings
			1, 2, and 3
-	Sponsor joint OAT/OSS activity to	Study end-to-end infusion and	
	better define infusion approach.	involve space industry.	
	Include IT-savvy people in	Promote and sustain closer	Recommendation 1C: Ongoing,
	formulation process and jointly	collaboration between IT R&D and	close customer-supplier interaction.
	develop mission/technology	flight implementers.	Recommendation 2B: Promote
T	roadmaps that validate required		interaction among NASA personnel
11	future technologies.		and expose them to NASA issues, to
Ň			consider NASA challenges at early
E			stages of work and employ NASA
3			experience in validating concepts.
ب			L

Table 7-1. Recommendations Common to Three Assessment Groups

U U

	IT-Provider	User	Outside
	Recommendations	Recommendations	Comments
B J E C	Couple technology and mission program funding to progressively realize shared goals, including success-based commitment; this requires OAT/OSS jointly-funded activities.	Commit resources to mid-TRL development, especially strategic and highly-enhancing technologies.	Recommendation 1F: Acquisition process can be tailored to provide structured opportunity for NASA to try new approaches in parallel and in competition with established approaches
V	Creatively reward successful strategic infusion at program level. Add responsibility for infusion to Senior Program Staff.	Explore incentives to infusion on both provider and consumer sides.	Recommendation 2B: Promote interaction among NASA personnel and expose them to NASA issues. Recommendation 3B: Fund reusable platform development and enrichment.
D	Support s/w infrastructure development (e.g., MDS/CLARAty) and amortize over multiple missions.	Develop s/w frameworks for rapid insertion of new s/w.*	Recommendation 2C: Look for horizontal threads/layers of commonality leading to shared IT infrastructure. Recommendation 3B: Fund reusable platform development and enrichment.
N A L	Improve onboard computational resources to match current COTS capabilities.	Augment flight processor technology to enable realization of IT improvements in computation, reliable s/w, and autonomy.*	Recommendation 3C: Study implications of low computational capability/capacity; determine feasibility of other approaches.
	Focus end-to-end information system engineering on science product/knowledge generation/analysis.		
	Create explicit POCs between s/w improvement process and technologies to increase s/w reliability.		Recommendation 3D: Determine if potential investments in technologies would accelerate ability of vendor to deliver higher reliability.
and the second	Follow-on ITAS activities to facilitate OAT/OSS collaboration and process improvement to maximize effectiveness of IT contributions.	Sustain the good effort begun by the ITAS process.*	See Finding 1 Recommendations.

* Included in report as part of Objective 3.


7

Appendices

Contents

		Page
Appendix 1.	Goals of the Study	
Appendix 2.	Workshop Information	
Appendix 3.	Mapping of Information Technologies to OSS Mission Challenges	251
Appendix 4.	DoD 5000 Model for Science/Technology Transition	
Appendix 5.	Acronym List	291

ς



Ũ $\mathbf{\nabla}$ $\overline{\mathbf{v}}$ \mathbf{U} $\overline{\mathbf{U}}$ $\mathbf{\hat{\mathbf{v}}}$. E ∇ F $\cdot oldsymbol{\cup}$ $: \mathbf{\nabla}$ $\mathbf{\nabla}$ \sim $\overline{\mathbf{\nabla}}$ $: \nabla$: 🛡 =V U $\mathbf{\nabla}$

 $: \smile$

.

Ţ

Appendix 1. Goals of the Study

Dear Mr. Peterson and Members of the IT Assessment Teams:

I was looking forward to participating in person at your conference this week, but regretfully my travel to Moscow to discuss Russia's participation in our Space Science Programs makes this impossible.

I write this to give you my welcome to this workshop and express my appreciation for your efforts.

NASA's Space Science Enterprise manages some of the most exciting, promising, and difficult programs in the country: the unique challenges we face will benefit greatly from the effective application of information technology and I am committed to insure that the investment that NASA is making in this field is focused on the most relevant issues.

Your workshop is critical toward this end, and I will rely on your work, analyses, and assessments to formulate the Space Science Enterprise posture with regard to information technology. Of special significance will be the following:

- 1) a critical assessment of planned information technology R&D activities and relevance to future OSS missions;
- 2) identification of products that industry and other government agencies can best supply or perform; and
- 3) a recommendation of a technology infusion strategy to make available the appropriate IT to our missions.

To be most useful to NASA, I would like to have your report in the Fall 2001. Thank you very much for your support and best wishes for a productive workshop.

Sincerely,

Dr. Edward J. Weiler Associate Administrator for Space Science Code S NASA HQ

. .

Appendix 2. Workshop Information

 $\mathbf{\nabla}$

 \mathbf{U} $\mathbf{\nabla}$ $\mathbf{\nabla}$ \sim $\mathbf{\nabla}$ $\mathbf{\nabla}$ $\mathbf{\nabla}$ ∇ : 🞔 . 10 V $\mathbf{\nabla}$ $\mathbf{\nabla}$ $: \smile$ \sim E $\cdot \mathbf{v}$ $: \mathbf{\nabla}$ U : 🗢 Ú • U $\overline{\nabla}$: 🛡 U 9

Contents

Page

A2.	Wo	rkshop Information	.235
	A2.1	Ventura Workshop (June 11-13, 2001)	. 235
	A2.2	GSFC Workshop (July 31-Aug 1, 2001)	. 243
	A2.3	ARC Workshop (September 6, 2001)	. 248
	A2.4	JPL Workshop (October 23, 2001)	.250

.

.

Appendix 2. Workshop Information

Three workshops were held to gather information and discuss study goals. These are described below:

A2.1 Ventura Workshop (June 11-13, 2001)

A2.1.1 Agenda

NASA Information Technology Assessment Meeting June 11-13, 2001 Sheraton Four Points Hotel, Ventura, CA Harbor View Room

The purpose of this study is to assess the state of relevant information technology being developed or planned in NASA, other government agencies, universities and industry and to identify gaps and provide recommendations in order to meet the needs of the OSS mission (beyond 2006) and their strategic vision.

Monday, June 11

2:00	Welcome & study objectives	Harley Thronson, NASA HQ
2:15	Introductions, agenda & meeting rules	John Peterson, JPL
3:00	Report outline, assignments & products	Norm Lamarra, JPL
3:30	Break	
3:45	OSS overview & theme area introductions	Harley Thronson, NASA HQ
4:15	Structure & Evolution of the Universe (SEU)	Tim VanSant, GSFC
5:00	Sun-Earth Connections (SEC)	Tim VanSant, GSFC
5:45	Close	

6:00 Happy Hour

APPENDIX 2. WORKSHOP INFORMATION

NASA Information Technology Assessment Meeting June 11-13, 2001 Sheraton Four Points Hotel, Ventura, CA Harbor View Room

-

.

Tuesday, June 12

8:00	Mars	Technology Program	Samad Hayati, JPL
8:1	0	In-Situ Exploration Missions	Richard Volpe, JPL
8:3	0	Spacecraft Simulation	Bob Balaram, JPL
8:5	0	Simulating Spacecraft Environments	Meemong Lee, JPL
9:1	0	Break	
9:3	0	Communication & Networks	Larry Bergman, JPL
9:5	0	Summary	Samad Hayati, JPL
10:00	Solar	System Exploration Mission Set	Erik Nilsen, JPL
		IT Requirement Process and Analysis	Jay Wyatt, JPL
11:30	Astror	nomical Search for Origins (ASO)	Rich Capps, JPL
12:30	Lunch		
1:30	Break	out session instructions	John Peterson, JPL
2:00	Break	out sessions meet	
5:00	Integr	ated perspective of cross-cutting challenges	Steve Prusha, JPL
5:0	0	Reliable Software	Eugene Tu, ARC Kirk Reinholtz, JPL
5:1	0	Highly Robust Autonomous Systems	Robert Morris, ARC Russell Knight. JPL
5:2	.0	Computing, Comm & Distributed Systems	Roger Lee, JPL John Ziebarth, ARC
5:3	0	Mission Design, Develop & Operate	Meemong Lee, JPL Dave Korsmeyer, ARC
5:40	Close		
6:30	Dinne	r at 71 Palm	

NASA Information Technology Assessment Meeting June 11-13, 2001 Sheraton Four Points Hotel, Ventura, CA Harbor View Room

Wednesday, June 13

8:00	ARC	T research overview	Dan Clancy, ARC
Autonomy		omy	Nicola Muscettola
	Highly	Reliable Software	Mike Lowry
	Collab	orative Assistant Technology	Dave Korsmeyer
	High-p	erformance Computing and Networking	John Ziebarth
	Humar	Centered Systems	Mike Shafto
10:15	Break		
10:30	JPL II	「Research	Rich Doyle, JPL
11:30	GSFC	IT Research	Joe Hennessy, GSCF
12:30	Lunch		
1:30	Break	out session instructions	John Peterson, JPL
2:00	Break	out sessions meet	
4:00	Integr	ated perspective of cross-cutting challenges	Steve Prusha, JPL
4:(00	Reliable Software	Eugene Tu, ARC Kirk Reinholtz, JPL
			,
4:1	10	Highly Robust Autonomous Systems	Robert Morris, ARC Russell Knight. JPL
4:2	20	Computing, Comm & Distributed Systems	Roger Lee, JPL John Ziebarth, ARC
4:3	30	Mission Design, Develop & Operate	Meemong Lee, JPL Dave Korsmeyer, ARC
4:40	Revie	w assignments, schedule & next meeting	John Peterson/Norm Lamarra, JPL
5:30	Close		

 \sim \cup Ú U $\mathbf{\nabla}$ $\mathbf{\nabla}$ \mathbf{U} $\mathbf{\nabla}$ \sim igodot $\overline{\nabla}$ \mathbf{r} $\mathbf{\hat{v}}$ $\overline{\mathbf{v}}$ $\mathbf{\nabla}$ V $\mathbf{\Theta}$ $\mathbf{\nabla}$ e $\overline{\frown}$ ∇ \mathbf{r} $\overline{\mathbf{v}}$ $\mathbf{\mathbb{U}}$ $\mathbf{\nabla}$ $\mathbf{\nabla}$ $\overline{\mathbf{\nabla}}$ $\mathbf{\nabla}$ $\mathbf{\nabla}$ $\overline{\mathbf{v}}$ $\overline{\mathbf{C}}$ $\overline{\smile}$ \bigtriangledown J U $\mathbf{\nabla}$ igodot \mathbf{r} 5 $\mathbf{\nabla}$

 \sim

A2.1.2 Attendance List

Attendance List - IT Study Group Sheraton Four Points/Ventura - June 11-13

Name/Title	Affiliation/Address	E-Mail
Tryg Ager	IBM	tryg@us.ibm.com
Dave Atkinson	JPL	dave.atkinson@jpl.nasa.gov
Deputy Technical Div. Mgr.	JFL	uave.atkinson@jpi.nasa.yov
Bob Balaram	JPL	j.balaram@jpl.nasa.gov
Larry Bergman, Section Mgr.	JPL	
		Larry.a.bergman@jpl.nasa.gov
Barry Boehm, Professor	USC Los Angeles, CA 90089-0781	Boehm@usc.edu
Guillaume Brat Computer Scientist	Kestrel Technologies NASA Ames, M/S 269-2 Moffett Field, CA 94035	brat@ptolemy.arc.nasa.gov
Rich Capps	JPL	richard.w.capps@jpl.nasa.gov
Daniel Clancy	Ames	dclancy@.arc.nasa.gov
Jim Cutts	JPL	james.a.cutts@jpl.nasa.gov
Chief Technologist	M/S 264-426	
Tom Cwik	JPL	Thomas.A.Cwik@jpl.nasa.gov
Technical Group Supvr.		- -
Eric De Jong, Chief Scientist	JPL	Eric.M.Dejong@jpl.nasa.gov
Rich Doyle Technical Div. Mgr.	JPL	Richard.j.doyle@jpl.nasa.gov
Maylene Duenas, Assoc. Dr. Strategic Dev.	NASA Ames	Mduenas@mail.arc.nasa.gov
Martin Feather	JPL	Martin.s.feather@jpl.nasa.gov
Mike Freeman	NASA Ames	mfreeman@mail.arc.nasa.gov
Anthony R. Gross	NASA Ames	agross@mail.arc.nasa.gov
Assoc. Dr.	M/S 200-6	
Samad Hayati, Manager MARS Technology Prog.	JPL	samad.a.hayati@jpl.nasa.gov
David Hardison Computer Engineer	Goddard	David.hardison@gsfc.nasa.gov
Joe Hennessy	Goddard	Jhenness@pop500.gsfc.nasa.gov
Associate Chief - IS Center		
Jason Hyon Deputy Manager - Sec. 389	JPL	Jason.hyon@jpl.nasa.gov
Jeffrey K. Jensen Sr. Mgr. Engineering Ops.	Boeing	Jeffrey.jensen@west.boeing.com
Matt Keuneke SEC Mission Technologist	JPL	Matthew.s.kenneke@jpl.nasa.gov
Bill Kneisly Client Manager	IBM 6710 Rockledge Dr. Bethesda, MD 20817	wkneisly@us.ibm.com
Russell Knight	JPL 126/347	russell.l.knight@jpl.nasa.gov
David Korsmeyer, Technical Area Mgr.	NASA Ames	dkorsmeyer@mail.arc.nasa.gov
Nand Lal	Goddard	nlal@pop900.gsfc.nasa.gov
Norm Lamarra	JPL	norman.m.lamarra@jpl.nasa.gov
Meemong Lee Technical Staff Member	JPL	meemong.lee@jpl.nasa.gov
Roger Lee	JPL	Roger.A.Lee@jpl.nasa.gov

7

Name/Title	Affiliation/Address	E-Mail
Michael Lowry	NASA Ames	mlowry@mail.arc.nasa.gov
ASE Area Lead, Sr. Computer	M/S 269-2	
Scientist	Moffett Field, CA 94035	
Kathy I. MacDonald	DARPA	kmacdonald@darpa.mil
Deputy Director, Information	3701 N. Fairfax Dr.	
Systems Office	Arlington, VA 22203-1714	
Bruce MacNeal, Mgr.	JPL	Bruce.e.macneal@jpl.nasa.gov
Technology Integration		
David Maluf	RAICS	maluf@email.arc.nasa.gov
Senior Scientist	NASA Ames	
Sanda Mandutianu	JPL	sanda.mandutianu@jpl.nasa.gov
Supervisor - Sec. 389		
Robert Morris	NASA Ames, M/S 269-2	morris@ptolemy.arc.nasa.gov
Computer Scientist	Moffett Field, CA 94035	
Nicola Muscettola	NASA Ames, M/S 269-2	mus@ptolemy.arc.nasa.gov
Erik Nilsen	JPL	Erik.n.nilsen@jpl.nasa.gov
Cynthia Null	NASA Ames M/S 262-11	cnull@mail.arc.nasa.gov
John Peterson	JPL	John.c.peterson@jpl.nasa.gov
John Pilat	Oracle	john.pilat@oracle.com
VP Software Engineering	500 Oracle Parkway, 4 op 12	
Server Technologies	Redwood Shores, CA 94065	
Rysszard Pisarski	Ames	rlp@ptolemy.arc.nasa.gov
Research Scientist		
Steve Prusha	JPL	stephen.l.prusha@jpl.nasa.gov
Joan Robinson-Berry	Boeing	joan.r.robinson-berry@boeing.com
Director, Engineering	2201 Seal Beach Blvd., MC SD-	,
Processes & Tools	56	
	Seal Beach, CA	
Al Sacks	JPL	sacks@jpl.nasa.gov
William Scherlis	Carnegie Mellon University	scherlis@cs.cmu.edu
Principal Scientist	School of Computer Science	
	5000 Forbes Ave.	
	Pittsburgh, PA 15213	
Troy Schmidt	JPL	Troy.j.schmidt@jpl.nasa.gov
Mike Shafto	NASA Ames	mshafto@mail.arc.nasa.gov
Project Mgr.	M/S 269-4	hisharto e manaro nasa.gov
Ben D. Smith	JPL	Benjamin.d.smith@jpl.nasa.gov
Thomas Starbird	JPL	Thomas.starbird@jpl.nasa.gov
Harley Thronson	NASA Headquarters	Hthronson@hg.nasa.gov
Director of Technology	Washington, DC	
Dr. Eugene L. Tu	NASA Ames	eltu@mail.arc.nasa.gov
Chief Tech. Offcr. & Acting	M/S 200-6	got
Deputy Dr., Info. Sciences &	Moffett Field, CA 94035	
Tech. Directorate		
Tim Van Sant	Goddard	jvansant@mscmail.gsfc.nasa.gov
Guilio Varsi	HQ	gvarsi@mail.hq.nasa.gov
Rich Volpe	JPL	volpe@helios.jpl.nasa.gov
John Wright	JPL - Section 388	John.r.wright@jpl.nasa.gov
Member Technical Staff		John
E. Jay Wyatt	JPL	e.jay.wyatt@jpl.nasa.gov
Information Systems	··· •	- Jay yan o jpin koongov
Information Systems		

Name/Title	Affiliation/Address	E-Mail
John Ziebarth	NASA Ames, M/S 258-5	ziebarth@nas.nasa.gov
Deputy Division Chief, NAS	Moffett Field, CA 94035	

A2.1.3 Goals

Theme Presentations:

Monday (June 11, 4:15-5:45): SEU, ASO Tuesday (June 12, 8:00-12:30): SEC, MEP, ESS

Each of the 5 OSS Themes will present a (very short) overview of their proposed "Mission Set", categorized into Near (01-03), Mid (04-05), and Far terms (06 and beyond) (see Workshop Breakouts). The presentation will focus on proposing a set of IT-related "Challenges" for those missions, expressed as enabling or enhancing capabilities (without necessarily referring to expected solutions) and need dates (e.g., for TRL 3 & 6). Theme technologists will likely arrange for their technology experts to present in specific sub-specialties.

كنست

IT Research Presentations:

Wednesday (June 13 8:00-12:30): ARC, JPL, GSFC

Each of the participating NASA Technology Providers will present a (very short) overview of their research programs. This will include identifying technology products and their estimated maturity timeline (e.g., TRL 3 & 6), estimated cost-phasing, and any already-known mappings to Mission Challenges. It is desired that the best-fit IT area (Reliable Software,...) is identified for each product, and that sufficient detail is provided on the products to enable mapping of Mission Challenges (identified during the breakout sessions on Monday) to products during the breakout sessions on Tuesday.

Breakout Sessions Tuesday (June 12 1:30-5:30)

Each of the OSS Themes will have presented a (very short) overview of their proposed "Mission Set" in the Near (01-03), Mid (04-05), and Far terms (06 and beyond) (see Workshop Presentations). This will include a proposed set of IT-related "Challenges" for those missions, expressed as enabling or enhancing capabilities, without necessarily referring to expected solutions.

The purpose of Tuesday's breakout session is to attempt to identify commonality of these challenges across the Themes. This session will be separated into the the top 4 IT Areas listed above, the first two led by ARC technologists (assisted by JPL), while the last two will be led by JPL technologists (assisted by ARC).

It is important that OSS Theme Technologists (and their supporting IT experts) split their time appropriately among each of the IT Area breakouts to ensure that their challenges are properly represented and understood by the participants in the relevant Areas. It is also an opportunity for Theme Technologists to interact with each other to help build a common vocabulary both in Mission Themes and IT Challenges.

The product from these breakout sessions should look like a (somewhat prioritized) list of IT Challenges, each with a timeline showing its applicability to (and need dates for) missions in any or all of the 4 Themes. A further product should be a consensus from the Themes on the definition of these Challenges to an appropriate level (deeper than a broad generality like "need for autonomous operations").

Breakout Sessions Wednesday (June 13 1:00-5:00)

 ∇

U U

 ∇

\$7

V

 ∇

 \mathbf{r}

9 9

 ∇

 \mathbf{r}

 $\overline{}$

 $\overline{\mathbf{v}}$

 ∇

 $\mathbf{\nabla}$

V

U

U

' U

' e

000

U U U Each of the participating NASA Technology Providers will have presented a (very short) overview of their research programs. This will include identifying technology products and their estimated maturity timeline, and any already-known mappings to Mission Challenges.

The purpose of Wednesday's breakout session (again grouped by IT Area) is to attempt to identify commonality of the Technology Products in each Area to the integrated Challenges (produced by Tuesday's breakouts). It is also an opportunity for Technology providers to identify related research from others, and for the Theme technologists to understand the goals and products enough to bridge the vocabulary gap. Again, the Theme Technologists should split their time appropriately among all Areas (even those that may initially appear less relevant) in order to ensure that their Challenges are being understood and addressed by the providers.

The product from these breakout sessions should look like a list of IT research Products, each with a timeline showing its applicability to the Mission Challenges. Some prioritization may also be possible, for example showing that particular products are "required" for more than one Challenge, if agreed by the Theme Technologists. Obvious "gaps" may be noted, either between technology readiness and mission need, or between mission need and technology availability.

It would be ideal if agreement could be reached between Theme Technologists and IT Providers on how the former can tell if a Product has effectively addressed the Challenge (e.g., what sort of testing or prototype demonstration would be necessary and convincing). A further product should be a consensus on the definition of the Products to an appropriate level (deeper than a broad generality like "provide autonomous operations").

Subsequent Workshop & Breakout Sessions

During the June workshop, it will likely become clear that significant misunderstandings still exist between the expressed Challenges and IT Products. The subsequent weeks will attempt to resolve these via iterative conversations between Study Team members and other participants, and the draft Study Report will be refined.

The team will then be ready to reconvene at a second short workshop, attended also by non-NASA participants from OGA, Industry, and Academia. This workshop will attempt to refine the product by exposing it to the larger context of national IT research, but starting from a point which represents at least a shared understanding of Challenges/Products for OSS. Ideally, this workshop will identify alignments of both with such national programs, investigate possible alliance opportunities, and expose obvious misalignments. Breakout Sessions will be organized to facilitate such interaction and capture the results.

T

Ŧ

T

-

Output from this workshop will complete the Study Team's report from this phase of the IT Assessment.

A2.2 GSFC Workshop (July 31-Aug 1, 2001)

A2.2.1 Agenda

Final Agenda

NASA Information Technology Assessment Meeting July 31 & August 1, 2001 Goddard Space Flight Center Bldg 32, East Campus Room E103

The overall purpose of this study is to assess the state of relevant information technology being developed or planned in NASA, other government agencies, universities and industry and to identify gaps and provide recommendations in order to meet the needs of the OSS mission (beyond 2006) and their strategic vision

A continuation of the June 11-13, 2001 workshop held in Ventura, CA

Tuesday, July 31

- 8:30 Welcome & study objectives
- 8:45 Goddard welcome & support
- 9:00 Introductions, agenda & updated schedule
- 9:30 Report assignments & accomplishments
- 10:00 Ed Weiler's ITA study perspective

Harley Thronson, NASA HQ Milt Halem, GSFC John Peterson, JPL Norm Lamarra, JPL Harley Thronson, NASA HQ

10:30 Break

Briefings from external communities

Each of the named participants below will present a very short overview of their programs; identify relevant products, when the products are expected to reach TRL 3 & 6 and any already-known mapping to OSS Mission Challenges.

- 10:45 NSF, Information Technology Research
- 11:15 IBM-Almaden
- 11:45 Proposed process & schedule for mapping of Information Technologies to OSS Mission Challenges

Gary Strong, NSF Tryg Ager, IBM

Steve Comford, JPL

John Pilat, Oracle

Barry Boehm, USC

Kathy MacDonald, DARPA

- 12:15 Lunch
- 1:15 DARPA, Information Technology Office
- 1:45 Oracle
- 2:15 University of Southern California
- 2:45 Break

Breakouts for mapping of non-NASA IT R&D Programs

The purpose of Tuesday's breakout session is to begin to identify the mapping of non-NASA IT research programs to the NASA OSS Mission Challenges and identify potential areas for external alignment or collaboration.

- 3:00 Discussion of use of DDP for Sections 3 & 5 (mapping Needs to Products)
- 4:00 Review & coordination meeting Meeting with IT area leads

7:00 Dinner at Chevy's

Final Agenda

NASA Information Technology Assessment Meeting July 31 & August 1, 2001 Goddard Space Flight Center Bldg 32, East Campus Room E103

Wednesday, August 1

Briefing from the Aerospace Technology Associate Administrator

- 8:30 Impact of Information Technology on
- NASA Programs 9:10 Q&A

Sam Venneri, NASA HQ

Steve Cornford JPL, all

Dan Clancy, ARC, all

9:15 The TSG Database

Tim Van Sant, GSFC

Briefings on mapping of IT to OSS Challenges and write-up status

Breakout teams present a detailed overview of their study product so far in each of the five major IT areas and the other three participating groups (OSS Theme Technologists, NASA IT researchers, and non-NASA IT researchers) to jointly validate the Study Product accomplishments.

9:30 **Reliable Software** Mike Lowry, ARC 10:30 Break Robert Morris, ARC 10:45 Highly Robust Autonomous Systems 11:30 Computing, Comm & Distributed Systems Roger Lee, JPL 12:15 Lunch Meemong Lee, JPL 1:15 Mission Design, Develop & Operate Susan Hoban, GSFC Science Data Processing & Analysis 1:45 2:15 Break General Discussion of Assessment process with Harley Thronson, John Peterson 2:30

4:30 Close

A2.2.2 Attendance List ITAS Workshop at Goddard - July 31 & August 1, 2001

Tryg Ager	IBM	410-796-2179	tryg@us.ibm.com
David Atkinson	JPL	818-393-2769	david.j.atkinson@jpl.nasa.gov
Barry Boehm	USC	213-740-8163	boehm@sunset.usc.edu
Guillaume Brat	Kestrel/Ames	650-604-1105	brat@ptolemy.arc.nasa.gov
Joe Bredekamp	HQ	202-358-2348	joe.bredekamp@hq.nasa.gov
Lisa Callahan	Goddard	301-286-1212	lisa.callahan@gsfc.nasa.gov
Dan Clancy	Ames	650-604-2257	dclancy@arc.nasa.gov
Robert Connerton	Goddard	301-286-3414	robert.connerton@gsfc.nasa.gov
Steve Cornford	JPL	818-354-1701	steven.cornford@jpl.nasa.gov
Jim Cutts	JPL	818-354-4120	james.a.cutts@jpl.nasa.gov
Eric DeJong	JPL	818-354-0302	eric.dejong@jpl.nasa.gov
Richard Doyle	JPL	818-354-9894	rdoyle@jpl.nasa.gov
Peter Durand	Oracle	703-364-2064	peter.durand@oracle.com
Martin Feather	JPL	818-354-1194	martin.s.feather@jpl.nasa.gov
Richard Fink	Goddard	301-286-2543	richard.I.fink@gsfc.nasa.gov
Michael Freeman	Ames	650-604-4705	mfreeman@mail.arc.nasa.gov
John Gardiner	Oracle	703-364-2129	john.gardiner@oracle.com
Anthony Gross	Ames	650-604-2727	agross@mail.arc.nasa.gov
Milt Halem	Goddard	301-286-5710	halem@gsfc.nasa.gov
Brantley Hanks	HQ	202-358-4650	bhanks@hq.nasa.gov
David Hardison	Goddard	301-286-8479	david.hardison@gsfc.nasa.gov
Mike Hinchey	Goddard	301-286-9057	mike.hinchey@gsfc.nasa.gov
Susan Hoban	Goddard	301-286-7980	susan.hoban@gsfc.nasa.gov
	Goddard	301-286-3120	peter.hughes@gsfc.nasa.gov
Peter Hughes	JPL	818-354-6211	jeffrey.jewell@jpl.nasa.gov
Jeff Jewel		301-330-1620	
Bill Kneisly	IBM		wkneisly@us.ibm.com
Russell Knight	JPL	818-393-5374	russell.knight@jpl.nasa.gov
Nand Lal	Goddard	301-286-7350	nand.lal@gsfc.nasa.gov
Norm Lamarra		818-393-1561	norman.m.lamarra@jpl.nasa.gov
Meemong Lee		818-354-2228	meemong.lee@jpl.nasa.gov
Roger Lee	JPL	818-354-5082	roger.a.lee@jpl.nasa.gov
Michael Lowry	Ames	650-604-3369	mlowry@mail.arc.nasa.gov
Kathy MacDonald	DARPA	703-696-7447	kmacdonald@darpa.mil
Henry McDonald	Ames	650-604-5111	hmcdonald@mail.arc.nasa.gov
Robert Morris	Ames	650-604-2974	morris@ptolemy.arc.nasa.gov
Cynthia Null	Ames	650-604-1260	cnull@mail.arc.nasa.gov
John Peterson	JPL	818-354-9855	john.c.peterson@jpl.nasa.gov
John Pilat	Oracle	650-506-6020	john.pilat@oracle.com
Linda Rosenberg	Goddard	301-286-0087	linda.rosenberg@gsfc.nasa.gov
Rick Schnurr	Goddard	301-209-0361	rick.schnurr@gsfc.nasa.gov
James Scott	CTA	301-581-3705	jim.scott@cta.com
Mike Shafto	Ames	650-604-6170	mshafto@mail.arc.nasa.gov
Gary Strong	NSF	703-292-4765	gstrong@nsf.gov
Harley Thronson	HQ	202-358-0362	hthronson@hq.nasa.gov
Tim Van Sant	Goddard	301-286-6024	john.t.vansant.1@gsfc.nasa.gov
Michael Van Steenberg	Goddard	301-286-7876	michael.e.vansteenberg@gsfc.nasa.gov
Giulio Varsi	HQ	202-358-0283	gvarsi@hq.nasa.gov
Sam Venneri	HQ	202-358-2920	svenneri@mail.hq.nasa.gov
Carol Williams, Sec.	JPL	818-354-9838	carol.j.williams@jpl.nasa.gov
Jay Wyatt	JPL	818-354-1414	e.j.wyatt@jpl.nasa.gov
John Ziebarth	Ames	650-604-2761	ziebarth@nas.nasa.gov

A2.2.3 Goals

External Presentations:

Tuesday (July 31, 10:00-11:45a): DARPA, NSF, IBM Tuesday (July 31, 1:00-3:00p): Oracle, Boeing, CMU, USC

Each of the Government agencies, Industry and Academic participants has agreed to describing their IT research programs within a text section of the Study Report (which is evolving during the period between the June and July workshops). Where possible, this text should identify when the products are expected to reach TRL 3 & 6, and any already-known mappings to OSS Mission Challenges (as discovered during the June Workshop or subsequent telecons). It is desired that the best-fit IT area (Reliable Software,...) is identified for each product or capability.

During the Tuesday presentations, each of the participants named above will present a (very short) overview of this text product (describing their IT research programs), perhaps highlighting technology-transfer examples of interest to Code S.

Wednesday (Aug 1, 8:00-10:00)

This Wednesday morning session is an opportunity for the Breakout Teams to present an overview of their product so far in each of the 4 major IT areas. They will thus present their view of the mapping of IT research in their IT area to the OSS Challenges. These presentations will also present the status of this write-up process.

Tuesday (July 31 3:30-5:30p)

During the earlier Tuesday presentations, each of the external participants named above will have presented a (very short) overview of their IT research programs, perhaps highlighting technology-transfer examples of interest to Code S.

The purpose of Tuesday's breakout session is to review this external input in the context of OSS Mission Challenges and NASA IT research programs (as presented at the June workshop and captured in the draft Study Report). This begins to identify the mapping of the non-NASA IT research programs to the NASA OSS Mission Challenges and identifies potential areas for external alignment or collaboration. We expect the non-NASA participants and the NASA Theme Technologists to split their time at the breakout sessions between the 4 IT areas.

The product from these breakout sessions should be an update to that already produced by the Study Team for the NASA mappings.

Wednesday (Aug 1, 10:30-12:30)

The Wednesday morning sessions will have presented an overview of the product from the Breakout Team in each of the 4 IT areas, mapping IT products (provided by the IT researchers) to OSS Challenges (provided by the Theme technologists). These presentations will also present the status of this write-up process.

The purpose of the last (Wednesday) breakout session is for the three participating groups (OSS Theme Technologists, NASA IT researchers, and non-NASA IT researchers) to jointly validate the Study Team product so far. This involves agreement from the Theme Technologists that

their needs have been properly represented and addressed by the IT providers, and agreement from the 2 groups of IT providers (NASA and non-NASA) that their products have been adequately represented and mapped to the OSS Challenges.

Once this product has been "validated", obvious "gaps" may then be noted, either between technology readiness and mission need, or between mission need and technology availability.

Subsequent Study Team Work

During the June workshop, it became clear that significant misunderstandings exist between the expressed Challenges and IT Products. We are attempting to address some of these via iterative conversations between Study Team members and other participants, as the evolving draft Study Report attempts to adequately represent the Mission Needs and relevant IT research programs.

During the July workshop, we expect to add external national perspective to these considerations, in order to help assess the status of IT research for Code S within NASA. The draft report represents a starting-point documenting a shared understanding of Mission Challenges/IT Products for OSS. Ideally, subsequent work will identify alignments of both with such national programs, investigate possible alliance opportunities, and address obvious internal misalignments. In addition NASA hopes to gain useful perspective on the technology-transfer process from relevant successful experiences outside NASA (i.e., OGA, Industry, Academia).

Other issues need to be addressed later. For example, it is desirable to reach agreement between Theme Technologists and IT Providers on how the former can tell when a Product will meet/has met met the Challenge effectively (e.g., what sort of testing or prototype demonstration would be necessary for the latter to convince the former).

The Study Team's report from this first IT Assessment will be finalized for presentation to HQ, expected sometime in August 2001.

A2.3 ARC Workshop (September 6, 2001)

A2.3.1 Agenda

Preliminary Agenda

NASA Information Technology Assessment Meeting September 6, 2001 Ames Research Center Bldg 269 Room 179

The overall purpose of this study is to assess the state of relevant information technology being developed or planned in NASA, other government agencies, universities and industry and to identify gaps and provide recommendations in order to meet the needs of the OSS mission (beyond 2006) and their strategic vision.

This workshop is a continuation of the June 11-13 workshop held in Ventura, CA and the July 31 and August 1 workshop held at the Goddard Space Flight Center.

Thursday, September 6

8:30 8:45	Ames welcome Introductions, agenda & meeting goals	Dan Clancy, ARC John Peterson, JPL
9:15	Report assignments & accomplishments	Norm Lamarra, JPL
9:45	Review mission vs IT challenges mapping	Tom Hamilton & Martin Feather by telecon
10:15	Break	
10:30	Infusion process from the Theme perspective	Jim Cutts, JPL

11:00 Infusion process from the IT R&D perspective Dan Clancy, ARC

11:30 Working Lunch (infusion process discussion) All

12:00-4:30 Workshop session for agreement on IT needs vs IT products matrix The goal of this session is for each IT area to get agreement on their matrix from the Theme representatives, specifically that:

1. I agree you have captured my needs and assigned them to phases properly

2. I understand the table entry mapping your products to my needs

3. I agree on the level of interest in that mapping (ex., high, medium or low)

Steve Cornford from JPL will be the facilitator for this session Each IT area is allocated a maximum of 45 minutes. 4:30 Next steps& schedule

John Peterson/Norm Lamarra, JPL

5:00 Close

 \sim

U

 $\mathbf{\nabla}$

 $\overline{\mathbf{U}}$ U $\mathbf{\nabla}$ $\overline{\mathbf{v}}$ ∇ 10 $\mathbf{\nabla}$ $\mathbf{\nabla}$ ' 👻 $\mathbf{\nabla}$ \sim $\mathbf{\nabla}$. – \smile $\overline{\nabla}$ $\mathbf{\nabla}$ $\overline{\mathbf{\nabla}}$ • 🤍 $\mathbf{\nabla}$ $\mathbf{\nabla}$

-

 $\overline{\mathbf{U}}$

 $\overline{\mathbf{v}}$

 $\mathbf{\nabla}$

A2.3.2 Attendance List

ITAS Workshop - Ames, September 6, 2001

Name	Affiliation	Phone No.	E-Mail Address
Dave Atkinson	JPL	818-393-2769	David.J.Atkinson@jpl.nasa.gov
Guillaume Brat	Kestrel/ARC	650-604-1105	brat@email.arc.nasa.gov
Rich Capps	JPL	818-354-0720	rcapps@jpl.nasa.gov
Dan Clancy	ARC	650-604-2257	dclancy@arc.nasa.gov
Jim Cutts	JPL	818-354-4120	james.a.cutts@jpl.nasa.gov
Eric DeJong	Caltech/JPL	818-354-0302	eric.dejong@jpl.nasa.gov
Mike Freeman	ARC	650-604-4705	mfreeman@mail.arc.nasa.gov
Anthony Gross	ARC	650-604-2727	agross@mail.arc.nasa.gov
Tom Hamilton	JPL	323-290-0246	hamiltongroup@mediaone.net
Peter Hughes	GSFC	301-286-3120	peter.hughes@gsfc.nasa.gov
Jason Hyon	JPL	818-354-0730	jason.hyon@jpl.nasa.gov
Norm Lamarra	JPL	818-393-1561	norm.lamarra@jpl.nasa.gov
Meemong Lee	JPL	818-354-2228	meemong.lee@jpl.nasa.gov
Roger Lee	JPL	818-354-5082	roger.a.lee@jpl.nasa.gov
Michael Lowry	ARC	650-604-3369	lowry@email.arc.nasa.gov
Piyush Mehrotra	ARC	650-604-5126	pmehrotra@arc.nasa.gov
Arthur Murphy	JPL	818-354-3480	arthur.j.murphy@jpl.nasa.gov
John Peterson	JPL	818-354-9855	john.peterson@jpl.nasa.gov
Steve Prusha	JPL	818-354-5323	stephen.l.prusha@jpl.nasa.gov
Chris Schwartz	GSFC/SEU	301-286-0172	chris.schwartz@gsfc.nasa.gov
Mike Shafto	ARC	650-604-6170	mshafto@mail.arc.nasa.gov
Tim Van Sant	GSFC	301-286-6024	john.t.vansant.1@gsfc.nasa.gov
Ben D. Smith	JPL	818-393-5371	Benjamin.D.Smith@jpl.nasa.gov
Giulio Varsi	NASA/JPL	202-358-0283	gvarsi@hq.nasa.gov
Jay Wyatt	JPL	818-354-1414	e.j.wyatt@jpl.nasa.gov
Jerry Yan	ARC	650-604-4381	jyan@mail.arc.nasa.gov

A2.3.3 Goals

The goal of this session is for each IT area to get agreement on their matrix from the Theme representatives, specifically that:

- 1. I agree you have captured my needs and assigned them to phases properly
- 2. I understand the table entry mapping your products to my needs
- 3. I agree on the level of interest in that mapping (ex., high, medium or low)

A2.4 JPL Workshop (October 23, 2001)

A2.4.1 Agenda

ITAS Final Workshop: Preliminary Agenda

Jet Propulsion Laboratory October 23, 2001 Bldg 126 - 112 Conference Room

9:00: Review workshop objectives and process

9:30: The first topic for discussion is the context for "assessment" of IT for Code S. Namely, how we represent the current status of IT given the novelty of this technology area, highlight recent successes, and how NASA's infusion process compares to other agencies. (Input on context is expected from the 3 Center IT leads by October 12 for discussion prior to the October 23rd meeting.)

10:00: Summarize results (into a few statements setting the stage for findings below)

10:15: The second topic for discussion is to address Ed Weiler's three IT assessment objectives and did we answer them fully. If not, why not? What can we say we accomplished?

10:45: Summarize results

11:00: The third topic for discussion relates to our findings and recommendations. Can we agree that we need to produce findings and recommendations within the report? If so, what are they? Take a cut at producing them within this session. And can we generally agree that these are our findings?

11:45: Summarize results

12:00: Break for lunch

1:00: The final topic for discussion is how the above topic results relate to the Theme findings and recommendations. We should first hear from the Themes on their "draft product" – i.e., objectives and outcome. After we hear from the Themes, we will open it up for discussion.

1:30: Summarize results

1:45: Present summarized results to Harley Thronson


2:30: Next steps and agree to a schedule for completing the report

3:00: Close

Appendix 3. Mapping of Information Technologies to OSS Mission Challenges

Contents

			Page
A3.	Ma	pping of Information Technologies to OSS Mission Challenges	253
	A3.1	The TSG Database and the NASA Technology Inventory	253
	A3.2	Mapping Missions to IT Challenges	254
	A3.3	Mapping IT Challenges to IT Areas	268



Appendix 3. Mapping of Information Technologies to OSS Mission Challenges

A3.1 The TSG Database and the NASA Technology Inventory

Currently, the primary mechanism for mapping Technologies and Products to Code S missions is the Technology Steering Group (TSG) Database. The TSG Database was created in February of 1999 by Code S for use by NASA, but primarily Code S. It is a relational database composed primarily of three files of Code S data.

- 1. Missions: Code S missions approved for development or planning by the theme science committees;
- 2. Requirements: The technology requirements for those missions developed by JPL and GSFC;
- 3. Products: The Technology being developed by NASA (currently a complete copy of the NASA Technology Inventory)

The database is in Filemaker Pro 5.0 or greater and is cross platform between MACs and PCs. Wayne Schober of JPL maintains the server. The mission entries and requirements for those missions are maintained by the four Code S theme technologists.

The access to the database is NASA-wide and there is a list of the people with password access that is currently about 70 people. It has primarily been a tool of the four Code S theme technologists and Steve Prusha's planning organization for Code S. However, NMP, Div 31, Team X, Code Q, Mars Planning and others have used it as a planning and data resource.

The current status is that the Missions, Requirements and Products Files are individually in good shape, but the links between the Requirements and the new 2001 Products need to be updated with about one third of the linking changed with new or dropped task developments in 2001. We are also in process of updating the technology taxonomy since the one used by the NASA Inventory is insufficient for practical use.

The database Products or Tasks underway for IT is only as strong as the NASA Inventory inputs made from the Centers. In some cases the ARC rolled up tasks into large chunks that do not allow much information on individual efforts. In like fashion, JPL and GSFC missions are loath to list Information Technology as a "REQUIREMENT" for them to perform a mission since they can usually find a work around with existing technology. However, the information in the database is enlightening.

A3.2 Mapping Missions to IT Challenges

DRAFT v2 of Missions-Needs mapping 8/22/01

Martin.S.Feather@Jpl.Nasa.Gov & Tom Hamilton <hamiltongroup@mediaone.net>

CHANGES SINCE 8/14/01 version:

MEP - refinement of needs, matrix updated; further updated 8/22/01
 SEU - information for remaining two missions added into matrix
 ASO - refinement of needs, matrix updated
 Overall: mappings shown as matrices with textual labels rather than as lists with numeric keys.

The information shown here is derived from the "Theme Technology Draft Writeups/IT Challenges" five subsections (ASO, SEU, MEP, ESS, SEC), links to which are on the page: https://eis.jpl.nasa.gov/ceegroup/ITAS/Report/index.html

In particular, we extracted information from the IT needs matrices/lists at the end of each of those subsections, and entered that information into Cornford et al's DDP tool.

Shown on the pages that follow are:

- The "Missions Tree" (tree-structured list of missions, following the structure of the textual descriptions and matrices of the aforementioned subsections).
- The "Needs Tree" (tree-structured list of IT needs as listed in the IT needs matrices/lists of the subsections); due to major differences between the ways the themes presented their IT needs, SEC, ESS and MEP have their own subtrees of needs, while ASO and SEU share the four needs Autonomy, High Performance, Computing, Highly Reliable Software, and Simulation and Modeling
- The "big picture" of all the mappings from missions to their needs, shown as one vast matrix.
- The individual matrices mapping each of the five mission themes to their IT needs.
- Concluding observations and suggestions

IJ $\overline{\mathbf{v}}$ $\mathbf{\nabla}$ $\overline{\mathbf{U}}$ U U V $\overline{\mathbf{U}}$ U T $\overline{\mathbf{\nabla}}$ ē ē Ē 5 V Ð $\mathbf{\nabla}$ ∇ ! 🔝 ! 😎 $\overline{\mathbf{\nabla}}$ T Ē O ē Ð ē

Missions Tree (all)

1:MEP - Mars Exploration Program 1.1:MER - Mars 2003 Lander 1.2:MRO - 2005 1.3:MSL - Mars Smart Lander 2009 (MSL'09) 1.4:Rend Valid 2007 1.5:MSR - Mars Sample Return 2011 1.6:Post 2011 2:SEU - Structure and Evolution of the Universe 2.1:GLAST 2.2:Constellation-X 2.3:OWL 2.4:ARISE 2.5:SPECS 2.6:MAXIM 2.7:LISA 2.8:Gen-x 2.9:ACCESS 3:ASO - Astronomical Search for Origins 3.1:How Did We Get Here? 3.1.1:HST - Hubble Space Telescope 3.1.2:SIRTF - Space Infrared Telescope Facility 3.1.3:NGST - Next Generation Space Telescope 3.1.4:SOFIA - Stratospheric Observatory for Infrared Astronomy 3.1.5: FUSE - Far Ultraviolet Spectroscopic Explorer 3.2: Are we alone? 3.2.1:Keck Interferometer 3.2.2:SIM - Space Interferometry Mission 3.2.3:TPF - Terrestrial Planet Finder 3.2.4:STARLIGHT 4:SEC - Sun-Earth Connection 4.1:Solar Terrestrial Probes 4.1.1 MMS - Magnetospheric Multiscale 4.1.2:GEC - Geospace Electrodynamic Connections 4.1.3:MagCon - Magnetospheric Constellation 4.2:Living With a Star Missions 4.2.1:SDO - Solar Dynamics Observatory 4.2.2:Sentinels 4.3:Strategic Missions 4.3.1:SP - Solar Probe 4.3.2:SPI - Solar Polar Imager 4.3.3:RAM - Reconnection and Microscale Probe 4.3.4:ISP - Interstellar Probe 4.4:GSRI 5:ESS - Exploration Solar System 5.1:Comet Nucleus Sample Return 5.2:Europa Missions 5.2.1:Europa Orbiter 5.2.2:Europa Lander 5.3:Neptune Orbiter 5.4: Mission to Pluto

 $\overset{\smile}{\smile}$

V V

w. V V V V U J V T V 9 V T T Y V V Ţ T Ţ V V T U Y V V

T

Needs Tree (all)


(Blue text denotes areas that may NOT be IT-related) 1:Autonomy
2:High Performance Computing
2.1:Pentium in space
2.2:Other?
3:Highly Reliable Software
4:Simulation and Modeling
4.1:Reliable simulation of zero-g performance, based on 1-g tests
4.2:Reliable simulation of impossible system level testing
4.3:Other?
5:SEC-identified-needs
5.1:Constellation control
5.2:Phased array antenna
5.3:On-board computation
5.4:Formation control
5.5:Aerodynamic stability and control
5.6:Automated calibration of constellation magnetometers
5.7:Fault tolerant avionics
5.8:Design manufacture and test tools
5.9:Ultra-low power C+DH subsystem
5.9.1:0.5 kg, 1.6W etc.
5.9.2:0.25kg, 0.8W etc.
5.10:Ground-based autonomy
5.11:X-band transponder
5.11.1:20kg, 20W, \$1.4M
5.11.2:10kg, 10W, \$700K
5.12:Orbit placement & determination
5.13:3-D models of solar sail interaction with solar wind/plasma environment
5.14:Ka-Band Frequency
5.15:Ka-Band SSPA
5.16:Pointing systems
5.17:Optical Communications
5.18:Ground telescopes
5.19:Space Laser
5.20:Avalanche Photodiodes
5.21:Space telescopes
5.22:Communications Testbed
5.23:Propagation Models
5.24:Continuous and Burst RF Systems
5.25:Feature/event Recognition

(continued on next page)

6:ESS-identified-needs
6.1:Autonomy & Control
6.1.1:S/W Systems for Low-Cost Ops
6.1.2:Safe Landing Systems
6.1.3:Intelligent Sensing
6.1.4:Rendezvous & Docking
6.1.5:Onboard Planning & Execution
6.1.6:Instrument Data Processing
6.1.7:Monitoring & Diagnosis
6.2: Guidance, Navigation & Control
6.2.1:Efficient Trajectory S/W
6.2.2:Continuous Low Thrust S/W
6.2.3:General Auto Nav
6.2.4:Continuous Low Thrust
6.2.5:Near Small Body
6.2.6:Near Planetary Ring
6.2.7:Rendezvous & Docking
6.2.8:Aerocapture/Aeroman.
6.2.9:Safe Landing
6.2.10:In-situ Vehicles
7:MEP-identified-needs
7.1:Space flight avionics
7.1.1:Shorten time for flight qualification
7.1.2:Enable use of COTS in space
7.1.3: Minimize cost of flight qualification
7.2:Flight and Ground Software
7.2.1:Ground-Flight migration
7.2.2:Support goal oriented behavior
7.2.3:Incorporation of legacy code
7.3:Ground and Onboard Autonomy
7.3.1:Collaborative software development
7.3.2:Collaborative ops environments
7.3.3:Effective insertion into flight
7.4:Simulation and Modeling
7.4.1: Multiple Mission Domain Modeling
7.4.2:Lifecycle Capability
7.4.3:Usability
7.4.4:Validation

U U

! **E** e ۱ **(** ÷ $\mathbf{\nabla}$ $\overline{\mathbf{\nabla}}$; **e** E \mathbf{r} U Ð $\overline{\mathbf{v}}$ \Box



7

-

y V

Y

V

U U

U

9

V

T

T

-

U

J

U

V

J

J

y s

ariannea, 79.2		N	Autonon	[-]High		Highly	[-]Simula	tion and I	Modeling
		N		Pentium in space	Other?		Reliable simulatio of zero-g perform based	Reliable simulatio of impossil system level testing	
Msns	Msns	Ŀ	0	0	0	0	0	0	0
÷	GLAST	0				'Highly			
-	Constella	0	11¢			'Highly			
- -	OWL	0				'Highly	1		
	ARISE	0			'Highly	'Highly	1		
	SPECS	0				'Highly			
	MAXIM	0			'Highly	'Highly			
1	LISA	0			'Highty	'Highly			
	Gen-x	0				'Highly			
	ACCESS	0				'Highly			

SEU - Structure and Evolution of the Universe: missions and their needs

Red = Enabling Yellow = Highly Enhancing Green = Enhancing

1.	SEU MISSIONS
	2.1:GLAST
	2.2:Constellation-X
	2.3:OWL
	2.4:ARISE
	2.5:SPECS
	2.6:MAXIM
	2.7:LISA
	2.8:Gen-x
	2.9:ACCESS

SEU NEEDS 1:Autonomy 2:High Performance Computing 2.1:Pentium in space 2.2:Other? 3:Highly Reliable Software 4:Simulation and Modeling 4.1:Reliable simulation of zerog performance, based on 1-g tests 4.2:Reliable simulation of impossible system level testing 4.3:Other?

Note: SEU and ASO originally related their missions to the needs 1,2,3 & 4. Subsequently, ASO refined needs 2 and 4 further into ASO-specific needs, namely 2.1, 4.1 and 4.2.

We introduced the "Other?" categories 2.2 & 4.3 to retain the record of SEU needs. It would be desirable to replace "Other?" with the SEU specific needs, if different from ASO's, or share them when the same (e.g., if SEU also needed "Pentium in space" as its High Performance Computing need).

			<u> N</u>	Autonon	[-]High	r	Highty	[-]Simulation a	nd Modeling	·
			N		Pentium in space	Other?		Reliable simulation of zero-g performance, based on 1-g tests	Reliable simulation of impossible system level testing	Other?
Mäns	Msns	Msns	Ic	0	0	0	0	0	0	0
		HST - Hubble	0		_					
	[-]How	SIRFT -	0							
	Did We Get	NGST - Next	0				'Highly			
	Here?	SOFIA -	0							
		FUSE - Far	0							
		Keck	0				T			
	[-]Are	SIM - Space	0				'Highly			
	we alone?	TPF -	0				'Highly			
		STARLIGHT	0							

ASO - Astronomical Search for Origins: missions and their needs

2. ASO MISSIONS

3.1: How Did We Get Here? 3.1.1:HST - Hubble Space Telescope 3.1.2:SIRFT - Space Infrared **Telescope Facility** 3.1.3:NGST - Next Generation Space Telescope 3.1.4:SOFIA - Stratospheric Observatory for Infrared Astronomy 3.1.5: FUSE - Far Ultraviolet Spectroscopic Explorer 3.2: Are we alone? 3.2.1:Keck Interferometer 3.2.2:SIM - Space Interferometry Mission 3.2.3:TPF - Terrestrial Planet Finder 3.2.4:STARLIGHT

Red = Enabling Yellow = Highly Enhancing Green = Enhancing

J

1

ASO NEEDS

1:Autonomy 2:High Performance Computing 2.1:Pentium in space 2.2:Other?

3:Highly Reliable Software

4:Simulation and Modeling 4.1:Reliable simulation of zero-g performance, based on 1-g tests 4.2:Reliable simulation of impossible system level testing 4.3:Other?

Note: SEU and ASO originally related their missions to the needs 1,2,3 & 4. Subsequently, ASO refined needs 2 and 4 further into ASO-specific needs, namely 2.1, 4.1 and 4.2. We introduced the "Other?" categories 2.2 & 4.3 to retain the record of SEU needs.

SEC - Sun-Earth Connection: missions and their needs

			N							1					-h Hittowalded Malinea		Bhatantini)
					Phased array antenna	On boar compifi	Formatic control	Aerodyn stability and	Automat calibrati of constelli	Fault tolerant avlonics	Design manufac and test tools	[-]Ultra-) power C subsyste		Ground-I autonom			Orbit placense &
<u></u>			L													1	
			N									0.5 kg, 1.6W etc,	0.25kg, 0.8W etc.		20kg, 20W, \$1.4M	10kg, 10W, \$700K	
Msns	Msris	Msus	Te	0	0	0	0	0	0	0	0	0	0	0	0	0	0
	[-]Solar	MMS -	0	'Highly													1
	Terrestri		0		· · · · · ·		'Highly	'Highly									
		MagCon -	0						Highly	'Highly			'Highly			'Highly	
		SDO - Solar	0										[I
	With a	Sentinels	0										ļ				Ļ
		SP - Solar	0										ļ				I
		SPI - Solar	0										Ļ				↓
	Missions		0							10.00 .0.0				· · · · ·		[
	GSRI	ISP -	0							Highly			<u> </u>			 	
	UNKU		10		L								I				

mente mintara			N	[-ISEC-id	entified-n	eeds											
				orba placeme &		Ka-Band Frequen		Pointing systems				Avalanci Photodic			Propaga Mode is		Feature Recogn
			¥														
Isiis	Msns	Msns	Te	0	0	0	0	0	0	ō	0	0	0	0	0	0	0
	[·]Solar	MMS -	0									1				·	-
	Terrestri		0														
	Probes	MagCon -	0														
			0														
		Sentinels	0														
		SP - Solar	0														
1	-)Strate(SPI - Solar	0														
	Missions		0														
		ISP -	0														
	gspi		0									1					

Red = Enabling
Yellow = Highly Enhancing
Green = Enhancing

 $\overline{}$

T Y J • V T Y J V T Y J V 7 V V V T V ¥ T V V V V V Y 7 1

SEC MISSIONS	SEC NEEDS
4.1:Solar Terrestrial Probes	5.1:Constellation control
4.1.1:MMS - Magnetospheric	5.2:Phased array antenna
Multiscale	5.3:On-board computation
4.1.2:GEC - Geospace	5.4:Formation control
Electrodynamic Connections	5.5:Aerodynamic stability and
4.1.3:MagCon - Magnetospheric	control
Constellation	5.6:Automated calibration of
4.2:Living With a Star Missions	constellation magnetometers
4.2.1:SDO - Solar Dynamics	5.7: Fault tolerant avionics
Observatory	5.8:Design manufacture and test
4.2.2:Sentinels	tools
4.3:Strategic Missions	5.9:Ultra-low power C+DH
4.3.1:SP - Solar Probe	subsystem
4.3.2:SPI - Solar Polar Imager	5.9.1:0.5 kg, 1.6W etc.
4.3.3:RAM - Reconnection and	5.9.2:0.25kg, 0.8W etc.
Microscale Probe	5.10:Ground-based autonomy
4.3.4:ISP - Interstellar Probe	5.11:X-band transponder
4.4:GSRI	5.11.1:20kg, 20W, \$1.4M
	5.11.2:10kg, 10W, \$700K
	5.12:Orbit placement &
	determination
	5.13:3-D models of solar sail
	interaction with solar wind/plasma
	environment
	5.14:Ka-Band Frequency
	5.15:Ka-Band SSPA
	5.16:Pointing systems
	5.17:Optical Communications
	5.18:Ground telescopes
	5.19:Space Laser
	5.20:Avalanche Photodiodes
	5.21:Space telescopes
	5.22:Communications Testbed
	5.23:Propagation Models
	5.24:Continuous and Burst RF
	Systems
	5.25:Feature/event Recognition

								ويورينه والمراب الرابية الم	
			[-]Autono	omy & Cor	ntrol	·			
			S/W Systems for Low COst Ops	Safe Landing Systems	Sensing	Rendezv &	Onboard Planning & Executio	instrum: Data	Monitorii & Diagnosi
	Comet	19: 55% 8:542.241			144 <u></u>				
	[-]Europa	Europa Orbiter	'Highly Enhanciı						
	Missions	Europa Lander							8
	Neptune								
	Mission								
	Titan Organics				'Highly Enhancil				'Highly Enhancii
	Saturn Ring							'Highly Enhancii	
_	 Venus								'Highly

ESS - Exploration of the Solar System: missions and their needs

 $\widetilde{\mathbf{U}}$

じ
し

 \mathbf{r} $\overline{\mathbf{\nabla}}$ U : 🗢 \mathbf{r} E $\overline{\mathbf{v}}$ Ð e $\overline{\mathbf{v}}$

ē

10

		[-]ESS-id	entified-n	eeds							
1		[-]Guidan	ice, Navig	ation & C	ontrol	•• • • •			<u>.</u>		
		Efficient Trajecto S/W	Continuc Low Thrust	General Auto Nav	Continuc Low	Near Small Body	Near Planetar Ring	Rendezv &	Aerocap	Safe Landing	in-situ Vehicle:
Cornet			'Highly					'High ly			
[-]Europa	Europa Orbiter										
Missions	Europa Lander	'Highly Enhanciı									
Neptune			'Highly								
Mission				1							
Titan Organics			'Highly Enhancir								
Saturn Ring			'Highly Enhanciı								
Venus			'Highly								

Red = Enabling Yellow = Highly Enhancing Green = Enhancing

J W U J T T T $\mathbf{\nabla}$

ESS MISSIONS

5.1:Comet Nucleus Sample Return
5.2:Europa Missions

5.2.1:Europa Orbiter
5.2.2:Europa Lander

5.3:Neptune Orbiter
5.4:Mission to Pluto
5.5:Titan Organics Explorer
5.6:Saturn Ring Orbiter
5.7:Venus Surface Sample Return

ESS NEEDS

6:ESS-identified-needs 6.1:Autonomy & Control 6.1.1:S/W Systems for Low COst Ops 6.1.2:Safe Landing Systems 6.1.3:Intelligent Sensing 6.1.4:Rendezvous & Docking 6.1.5: Onboard Planning & Execution 6.1.6:Instrument Data Processing 6.1.7: Monitoring & Diagnosis 6.2: Guidance, Navigation & Control 6.2.1:Efficient Trajectory S/W 6.2.2:Continuous Low Thrust S/W 6.2.3:General Auto Nav 6.2.4:Continuous Low Thrust 6.2.5:Near Small Body 6.2.6:Near Planetary Ring 6.2.7:Rendezvous & Docking 6.2.8:Aerocapture/Aeroman. 6.2.9:Safe Landing

6.2.10:In-situ Vehicles

MEP - Mars Exploration Program: missions and their needs

U U

 \sim

U Ð ' 🔛 U $\mathbf{\nabla}$ • • 😎 Ð V : 🛡 :5 :5 ∇ •

.		Needs	[-]MEP-id	entified-n	ieeds											
		Needs	[·]Space	[-]Space flight avionics						[-]Ground and Onboard Autonomy			[-]Simulation and Modeling			
		Needs		use of COTS in		Ground-I migratio	oriented	incorpor of legacy	software	ops	- mini	Mission	Lifecycle Capa bilii	Usability	Validatio	
	Msns	Totals	D	0	0	0	0	0	0	0	D	0	0	0	0	
<u>9</u> 4	MER -	0			-											
en [-]mef	MRO - 2005	0								and the second second second second						
	MSL - Mars	0	'Highly Enhancii	'Highly Enhancir	'Highly Enhancit	'Highly Enhancii	'Highly Enhanciı	'Highly Enhancir	'Highly Enhanciı	'Highly Enhanciı	'Highly Enhancia	'Highly Enhanciı	'Highly Enhanciı	'Highly Enhancii	'Highly Enhanc i r	
	Rend	0	'Highly	'Highly	'Highly	'Highly	'Highly	'Highty								
	MSR -	0					· · · · · · · · · · · · · · · · · · ·									
	Post	0														

MEP MISSIONS 1.1:MER - Mars 2003 Lander 1.2:MRO - 2005	Red = Enabling Yellow = Highly Enhancing Green = Enhancing
1.3:MSL - Mars Smart Lander 2007	
(MSL'07) 1.4:Rend Valid 2007	
1.5:MSR - Mars Sample Return 2011	
1.6:Post 2011	
MEP NEEDS	
7:MEP-identified-needs	
7.1:Space flight avionics	
7.1.1:Shorten time for flight qualification	
7.1.2:Enable use of COTS in space	
7.1.3:Minimize cost of flight qualification	
7.2:Flight and Ground Software	
7.2.1:Ground-Flight migration	
7.2.2:Support goal oriented behavior	
7.2.3:Incorporation of legacy code	
7.3:Ground and Onboard Autonomy	
7.3.1:Collaborative software development	
7.3.2:Collaborative ops environments	
7.3.3:Effective insertion into flight	
7.4:Simulation and Modeling	
7.4.1:Multiple Mission Domain Modeling	
7.4.2:Lifecycle Capability	
7.4.3:Usability	
7.4.4:Validation	

Observations and Suggestions

The "ideal" mapping would expand each theme to approximately the same level of detail. This would facilitate the task of recognizing when the same needs appear in different theme's missions. It is likely that some further refinement of at least some of the themes' needs is warranted to move closer to this goal.

Specifically, further refinement will let us distinguish among variants of what are currently lumped together as a single need. For example, the needs "Autonomy" and "Highly Reliable Software" are both rather high level. A (potentially) useful distinction to make would be between "hard real time" needs (e.g., Orbit Insertion; Entry-Descent-Landing) when a correct response is needed very rapidly, and less pressing (but no less critical) needs (e.g., Guidance, Navigation and Control during cruise) when time pressures are not as great, and fallback to "safe mode" is always an option. Mars theme textual writeups do present information to this finer level of detail, but we have not "mined" the information from that text.

One goal of this is to see when there is, and when there is not, overlap between different missions needs, even across different mission theme areas. E.g., a need for feature recognition may be held by both a Mars surface rover to assist its movement, and an orbiter to assist its filtering of huge volumes of data down to an "interesting" subset.

Discussions suggest there is likely to be uncertainty in these future missions, to the extent that a need might escalate from "Enhancing" all the way to "Enabling" if the mission objectives become sufficiently aggressive. An example would be the comparison between (say) a Mars '09 rover mission with modest levels of science return expected, vs. a highly ambitious Mars '09 rover mission with vastly increased levels of science return expected. Autonomy might be "Enhancing" for the former, but absolutely "Enabling" for the latter.

Our suggestion here is to consider listing each alternative as a separate mission (Mars '09 modest; Mars '09 ambitious), which would allow the different scoring of needs relative to these two different mission profiles. Alas, this is more work, but it does serve one of the purposes of this whole exercise, which is to show more clearly the contribution that IT could make – if with autonomy it is possible to get 5 times the science return of a mission without, then autonomy is equivalent to reducing mission cost by a factor of 5.

The MEP portion of the matrix (n.b., for MEP missions in this document, orbiters are not included) dramatically exhibit the escalation of needs from "Enhancing" through "Highly Enhancing" to "Enabling", as the missions become further in the future.

The SEC portion of the matrix shows little in the way of needs in more than one mission, which suggests that either this theme has a set of very different missions – so different that their needs don't overlap, or that the refinement into needs isn't quite at the right level of abstraction to make overlap visible.

The ESS portion of the matrix shows considerable sharing of needs by multiple missions, and the needs list itself is illustrative of what we think is the level of detail the mapping exercise should be based on.

ASO's refinement of needs into ASO specific ones now allows other themes to examine them, and decide whether they too have the same specific needs, or something in the same category, but not identical. E.g., ASO missions have a need for a "Pentium in space". Do other theme's missions have need of the same level of computing performance, or do they have need of significantly more? Or significantly less?

Table A3-1 depicts a portion of the matrix mapping of the themes to the IT challenges.

 $\mathbf{\nabla}$

マリ

 $\mathbf{\Theta}$

 Θ

 $\mathbf{\nabla}$

 $\mathbf{\nabla}$

 \smile


 \mathbf{r} $\mathbf{igar{U}}$ $\mathbf{\nabla}$ \mathbf{r} \sim U $\overline{\mathbf{v}}$ \bigtriangledown \mathbf{r} $\mathbf{\nabla}$ \mathbf{E} \bigtriangledown ∇ $\mathbf{\overline{\nabla}}$ $\mathbf{\nabla}$ \mathbf{r} ∇ $\mathbf{\nabla}$ S $\mathbf{\nabla}$ ${ }$ $oldsymbol{
u}$ $\mathbf{\nabla}$. 6 ∇ $\mathbf{\nabla}$ $\mathbf{\nabla}$ Ś \mathbf{r} \mathbf{U} U

				High		1			SEC-
	, , ,	Autonomy	High Performance Computing	Performance Computing	Highly Reliable Software	Simulation and Modeling	Simulation and Modeling	Simulation and Modeling	identified- needs
			Pentium in space	Other?		Other?	Reliable simulation of zero-g performance; based on 1-g tests	Reliable simulation of impossible system level testing	Constellation control
MEP	MER - Mars 2003 Lander								
MEP	MRO - 2005								
MEP	MSL - Mars Smart Lander 2007 (MSL'07)								
MEP	Rend Valid 2007								
SEU	GLAST	*Enhancing		*Enhancing	*Highly Enhancing	*Enhancing			
SEU	Constellation-X	*Enhancing		*Enhancing	*Highly Enhancing	*Enhancing			
SEU	OWL	*Enabling		*Enabling	*Highly Enhancing	*Enabling			
SEU	ARISE	*Enabling		*Highly Enhancing	*Highly Enhancing	*Enabling			
SEU	SPECS	*Enabling		*Enabling	*Highly Enhancing	*Enabling			
SEU	MAXIM	*Enabling		*Highly Enhancing	*Highly Enhancing	*Enabling			1
SEU	LISA	*Enabling		*Highly Enhancing	*Highly Enhancing	*Enabling			
SEU	Gen-x	*Enabling		*Enabling	*Highly Enhancing	*Enabling			
SEU	ACCESS	*Enhancing		*Enhancing	*Highly Enhancing	*Enhancing			
ASO	HST - Hubble Space Telescope				*Enhancing				
ASO	SIRFT - Space IR Telescope Facility	·····			*Enhancing				
ASO	NGST - Next Generation Space Telescope		*Enhancing		*Highly Enhancing		*Enhancing	*Enhancing	
ASO	SOFIA - Stratospheric Observatory for Infrared Astronomy		*Enhancing		*Enhancing		*Enhancing	*Enhancing	
ASO	SIM - Space Interferometry Mission				*Highly Enhancing				
ASO ASO	TPF - Terrestrial Planet Finder STARLIGHT	*Enhancing	*Enhancing	[*Highly Enhancing *Enhancing		*Enabling *Enabling	*Enabling *Enabling	
SEC	MMS - Magnetospheric Multiscale								*Highly Enhancing
SEC	GEC - Geospace Electrodynamic Connections								

Table A3-1. Sample of Themes Mapped to IT Challenges

A3.3 Mapping IT Challenges to IT Areas

The Theme users constructed a mapping between the IT categories and the OSS Themes, where yellow represents enhancing, green represents enabling, and blank represents an unidentified mapping.



A3.3.1 Reliable Software

Theme needs for reliable software were mapped as shown in the following matrices.

					SEC	Reliable Soft	ware Needs					
	Launch	Const	elletion Contro	ellation Control		Control	Constellation Calibration	Ground Ope			Feature & Event Recog.*	Cost Schedule
RELIABLE SOFTWARE PRODUCTS		On-board Target selection and observation scheduling	Constellation reconfig	Health mgmt	Position estimation and control	Distributed Coord		Automated sequence generation	Target selection and re- targeting	Health Mgmt		
MANAGING COMPLEXITY: Architecture	3	2	2	2								4
MANAGING COMPLEXITY: Software Process	4						2					4
SYNTHESIS: Design	2				<u> </u>							3
SYNTHESIS: Program	1	5		5	3						5	4
SYNTHESIS: Certification	4		3								1	
VERIFICATION & VALIDATION: Behavior	5	5	5	3		3	3	5	4	9.8. S	5	4
VERIFICATION & VALIDATION: Autonomy	1	5	5	5	5	3	3	5	5	5	5	4
ERROR RECOVERY: Runtime Monitoring	4	4	5	3	3	5	5		3	3	4	

-3 7 J 0.5/440 9 C) 9 -12 J Ú J U

				ASC	Reliable Software	Needs			
	Launch	Orbit Insertion	Automated observation scheduling	On-orbit construction	On-orbit Maintenance Repair	Health Management	Robust Execution	Distributed decision making	Cost Schedule
RELIABLE SOFTWARE PRODUCTS									
MANAGING COMPLEXITY: Architecture	3	3		Sec. 1. 1. 1.	and the second			2	4
MANAGING COMPLEXITY: Software Process	4	4		the factor of the			1		4
SYNTHESIS: Design	2	2		a nativita na a					3
SYNTHESIS: Program									4
SYNTHESIS: Certification		4		la a contratione		······			1
VERIFICATION & VALIDATION: Behavior	5	4						5	4
VERIFICATION & VALIDATION: Autonomy			4	200	이 아이 물람을	5	5	5	4
ERAOR RECOVERY: Runtime Monitoring	4	4		10000	a an	5	5	5	

* onboard science/sensor fusion can be key factor in distributed decisions about science results & opportunities

		ESS Reliable Software Needs											
	Launch	Entry, Descent, & Landing	Orbit Insertion	intelligent Sensing	Rendevous Docking	Onboard Planning and Execution	Instrument Data Processing	Monitoring and diagnosis	Cost Schedule				
RELIABLE SOFTWARE PRODUCTS													
MANAGING COMPLEXITY: Architecture	3	3	3	2	[5	1		4				
MANAGING COMPLEXITY: Software Process	4	4	4		1		2		4				
SYNTHESIS: Design	2	2	2			Γ		J	3				
SYNTHESIS: Program		5	5	5	3	1	4	1	4				
SYNTHESIS: Certification	4	5	5					ĺ					
VERIFICATION & VALIDATION: Behavior	5	5	5	4	3	5		5	4				
VERIFICATION & VALIDATION: Autonomy		5		5	3	5		5	4				
ERROR RECOVERY: Runtime Monitoring	4	4	4	4	3	5	1	5					

						MEP Reliable	Software Ne						
RELIABLE SOFTWARE PRODUCTS	Leunch	Entry, Descent, & Landing	Orbit Insertion	Robust reconfigurable avionics	Goel oriented behavior	Auto'd Path Planning	Target tracking	Resource Mgmt (internet state set)	Ground Ope	Onboard Science Analysis	Env. Char.	Obstacle detect & evoid	Cost Schedule
MANAGING COMPLEXITY: Architecture	3	3	2	5				5			I		5
MANAGING COMPLEXITY: Software Process	4	4	4	2		14 - 19 J.					L		4
SYNTHESIS: Design	2	2	2		2								3
SYNTHESIS: Program		5	5	5					5	6	6	6	4
SYNTHESIS: Cartification	4	\$	5	5									
VERIFICATION & VALIDATION: Bahavior	5	5	5	5	5	 i ≥ Vel 1 			5	5			4
VERIFICATION & VALIDATION: Autonomy	14 - 19 A				4	8		19. 11. 5 . 1	8	8			4
ERROR RECOVERY: Runtime Monitoring	4	4	4	1			5	5		4			

Rationale for Spreadsheet Matrix for Reliable Software

The rows of the matrix correspond to capabilities in reliable computing (as opposed to specific products). These capabilities are: managing complexity (using either architecture or software process); synthesis (at the following levels: design, program, and certification); verification and validation (for both behavioral properties and autonomous systems); and error recovery (which consists only of run-time monitoring).

We use the mission needs of all four themes (SEC, ESS, ASO, and MEP) as headings for the columns of the matrix. In some cases, we merged some needs. We also added columns for needs where software reliability can have a big impact, e.g., cost/schedule, or flight phases such as launch.

Each entry is a number from 1 to 5 indicating what impact we think a specific reliable computing technology can have for a specific need (the higher the number the bigger the impact). Blank entries can signify that either we don't think we have capabilities that can help for that specific need or there is no use for any reliable computing technology for that theme need.

We now describe the entries for each theme. Note that all reliable computing techniques can have a significant impact on cost and schedule (across mission themes) since it can help reduce development time and testing.

SEC

The columns for SEC are for launch capabilities (not listed as a theme need), constellation control (on-board target selection and observation scheduling), formation control (position estimation and control as well as distributed coordination), constellation calibration, ground operations (consisting of automated sequence generation, target selection and re-targeting, and health management), feature and event recognition, and finally cost and schedule (not listed in theme needs).

We do not think autonomy will have a great impact on launch capabilities. Therefore, we believe that launch can better benefit from good software process, behavioral V&V, and run-time monitoring. Design-level synthesis as well as architecture may help gain a better handle on the software module interactions.

Constellation control can greatly benefit from V&V techniques, program synthesis, and run-time monitoring, because it is likely to involve non-deterministic behaviors and a large amount of autonomy software. Runtime monitoring can provide a safety net at run-time. Software architecture could help sort out high-level design issues and partition the system to increase the efficiency of V&V.

We think that V&V techniques have the best chances of impacting (positively) formation control, constellation calibration, and ground operations. Program synthesis can also help for position estimation because of its ability to quickly generate software prototypes. Feature and event recognition will also mostly benefit from V&V, but it can also greatly benefit from the program synthesis capabilities for data analysis software.

ESS

For ESS, we added three flight phases (launch, entry/descent/landing, and orbit insertion). We believe that almost all reliable computing techniques can have an impact for these phases, V&V for autonomy being the exception (because we do not believe much autonomy is required except for precision landing). The complexity of the software for these phases is such that architecture and process can have a significant impact, especially if they are coupled with behavioral V&V. Program synthesis (for state estimation) can also play an important role, and finally, run-time monitoring is always useful as a safety net to catch out-of-range data (see Mars Lander failure).

Most of the other needs listed (i.e., intelligent sensing, rendezvous docking, on-board planning and execution, and monitoring and diagnosis) will mostly benefit from good V&V techniques (both behavioral and autonomy) and from error recovery capabilities. Architecture can also play a big role in managing complexity of onboard planning systems. Instrument data processing can greatly benefit from the work on program synthesis for data analysis.

ASO

For ASO we added only two flight phases (launch and orbit insertion), and we think that those phases can mainly benefit from architecture, software process, and mostly behavioral V&V, and run-time monitoring. Design-level synthesis can also play an enhancing role.

We really don't see what role reliable computing can play in on-orbit construction, maintenance and repair. However, health management, robust execution, and distributed decision making can all greatly benefit from V&V (especially V&V for autonomy since autonomy is likely to be heavily used to fulfill these needs).

MEP

We've added three flight phases for MEP; and the impact of reliable computing for these phases is the same for ESS. It also seems obvious that robust reconfigurable avionics can greatly benefit from V&V, architecture (for both studying module interaction and helping V&V), and also from program synthesis for avionics.

Goal-oriented behavior will mostly benefit from behavioral V&V, and to a slightly less extent from autonomy V&V since autonomous systems are likely to be used to achieve this capability. Similarly, since automated path planning, target tracking, resource management, ground operations, and on-board science analysis will rely heavily on autonomous systems, they will greatly benefit from autonomy V&V and run-time monitoring. Ground ops and on-board science analysis can also greatly benefit from the work on program synthesis for data analysis. This is also the case for environment characterization, while obstacle detection and avoidance can benefit from program synthesis for state estimation.

Finally, architecture techniques can have a great impact on resource management because it helps decomposing and studying a system into meaningful components.

A3.3.2 Highly-Robust Autonomous Systems

Theme needs for autonomous systems were mapped as shown in the following matrices.

				SEC	Autonomy N	eeds				
		Constellation Control		Formation Control		Constellation Calibration				Feature & Event Recog.
AUTONOMY PRODUCTS	On-board Target selection and observation scheduling*	Constellation reconfig	Constellation health mgmt		Distributed coord		Automated seugence generation	and re-	Health	
PLANNING & SCHEDULING	5			I	[1	4	4		5
DISTRIBUTED P&S	5	5	3 (onboa	ard recovery)	3	3	5			5
ROBUST EXECUTION	4	5	3 (onboa	urd recovery)	5	5				4
HEALTH MONITOR & DIAGNOSIS			5	l l					5	
MACHINE LEARNING/PATTERN RECOGNITION	5					? (instr feed	back)			5
MACHINE VISION				Γ		1				
ONBOARD MANEUVER PLANNING & EXECUTION		5		5		(products?)				
AUTONOMY ARCHITECTURES	2	2	2							

			ASO Autono	omy Needs		
	Automated		On-orbit			Distributed
	observation	On-orbit	maintenace		Robust	decision
	scheduling	construction	and Repair	Management	Execution	making
AUTONOMY PRODUCTS						
PLANNING & SCHEDULING	4					
DISTRIBUTED P&S			6.52766.233			5
ROBUST EXECUTION					5	?
HEALTH MONITOR & DIAGNOSIS		4		5		?
MACHINE LEARNING/PATTERN RECOGNITION						5*
MACHINE VISION						
ONBOARD MANEUVER PLANNING & EXECUTION						?
AUTONOMY ARCHITECTURES			$\frac{3 3 3 12}{2 3 12} \frac{10 3 1 }{10 3 1 } 10$			2

			E	SS Autonomy	Needs		
	SW Systems for low- cost ops	Safe Landing Systems	Intelligent Sensing	Rendevous and Docking	Onboard Planning and Execution	Instrument Data Processing	Monitoring and diagnosis
AUTONOMY PRODUCTS							
PLANNING & SCHEDULING	5	2	5		5		
DISTRIBUTED P&S			5	3	5		
ROBUST EXECUTION			4	3	5	1	
HEALTH MONITOR & DIAGNOSIS	5	4					5
MACHINE LEARNING/PATTERN RECOGNITION			5			5 (data	mining)
MACHINE VISION		5					
ONBOARD MANEUVER PLANNING & EXECUTION				(products?)	3		
AUTONOMY ARCHITECTURES	5	2	2		2		

						M	P Autonomy	Needs		
AUTONOMY PRODUCTS	Robust and reconfigur able avionics	Goal oriented behavior	Auto'd Path Planning	Target tracking	Resource Mgmt (internal state est)	Robust Exec	Ground System Automati on	Localizati on	Health Mgmt	On-board Science Analysis
PLANNING & SCHEDULING		4	producte?				5			5
DISTRIBUTED P&S		5	a i							5
ROBUST EXECUTION	5	1		5		5				4
HEALTH MONITOR & DIAGNOSIS					5		5		5	
MACHINE LEARNING/PATTERN RECOGNITION		1	(33) $(-(-4)(3)$ $(-(-7))$				5	5 (canal)		5
MACHINE VISION			Harris (1999) Harris (1999)							
ONBOARD MANEUVER PLANNING & EXECUTION										
AUTONOMY ARCHITECTURES	5		diset injuri		5					

9

تھ

A3.3.3 Computing, Communications, and Distributed Systems

In order to facilitate discussion of the products of this section, each of the general product categories has been broken down into subcategories of related products.

Onboard Computing: Hardware

Rad-hard processors

• RAD750 (JPL)

FPGAs

• Ultra-Low Power Radiation Tolerant Reconfigurable FPGAs (LaRC)

- Rad-Hard reconfigurable Field Programmable Gate Array (GSFC)
- Adaptive Computing (GSFC)

Advanced Technologies

- Quantum Computing (JPL)
- Evolvable Hardware (JPL)
- Miniaturized semiconductor electronic and optoelectronic devices (ARC).

Onboard Computing: Software

Operating Systems

• Flight Linux (GSFC)

Frameworks

• MDS (JPL)

Formation Flying

- Agent Based Software for the Autonomous Control of Formation Flying Spacecraft (GSFC)
- Autonomous Command & Control for Formation Flight (Formation Control) (GSFC)
- Formation Flying Control (JPL)
- Distributed Optical Sensor-based Control (JPL)
- Self Organizing Spacecraft (JPL)
- High-Precision Positioning and Alignment for Spacecraft Formation Flying (GSFC)

Ground Computing

Parallel and distributed systems

- Supercomputing testbed (ARC)
- Information Power Grid (ARC)

Supercomputing Simulations, Tools and Libraries

- MLPlib (Ames)
- HPCC/ESS Parallel Adaptive Mesh Refinement (JPL)
- HPCC/ESS Commodity Building Block Testbed (GSFC)
- Exploratory Computing Environment (ARC)
- Advanced System Design Tools (ARC)

Advanced Concepts

• Gilgamesh (JPL)

273

 ∇

• High Performance Information Technology Integration (JPL)

Space Communications

Higher Frequencies (Ka-band, optical)

- Ka-Band Ground Terminal Technology Demonstration (GSFC)
- Ka-band Spacecraft Amplifier (JPL)
- Ka Band Experiments (JPL)
- Optical Ground Systems (JPL)

Larger Apertures

• Very Large Array Antenna (JPL)

Coding/Compression

- Channel Coding and Decoders (JPL)
- Channel Coding Research (GSFC)
- Data Compression (JPL)
- High Performance Data Compression (GSFC)

Tranceivers

- Software Reconfigurable Transceiver Technologies (JPL)
- Low Power Tranceiver (GSFC)

Mars Telecom

• Mars Telecom Proximity Payload (JPL)

Space Networks

- IP Infrastructure for Distributed Space Systems (GRC)
- Space Data Direct Delivery to Multiple Clients (GRC)
- Ad Hoc Networks in Space and Surface Systems (GRC)
- High-Throughput Distributed Spacecraft Networking (GRC)
- Cooperative Communications for Remote Exploration (JPL)
- Protocols for Ad-hoc Networks (JPL)
- Constellation Infrared Communication (GSFC)
- Next Generation Space Internet Communications Services (JPL)
- Operating Missions as Nodes on the Internet (GSFC)
- Technologies for Space Internet Services (GRC)

• Onboard Network Routing (GRC)

Ground Communications

Networking

- Gigabit Networking (ARC)
- Advanced Multicast (ARC)
- Hybrid Networking (GRC)

Quality of Service

- Adaptive Middleware for End-to-End QoS (ARC)
- Network Quality of Service (ARC)

Security

• ISOWan (JPL)

Theme needs for computing, communications, and distributed systems were mapped as shown in the following matrix.

	ASO	SEU	MEP	ESS	SEC
Onboard hardware					
Rad-hard processors	4	4	5	5	4
FPGAs	3	5	4	3	4
Bio/Nano/Quantum	1	3	3	0	1
Onboard software					
Operating Systems	?	3	4	4	3
Frameworks	?	4	5	4	?
Formation Flying	?	5	2	0	5
Ground Computing					
Parallel and Dist. Systems	1	1	1	1	1
Supercomputing Tools	1	1	3	1	1
Processor-in-Memory	0	1	3	1	1
Space Communications					
Coding/compression	3	5	3	5	3
Space Networks	1	3	3	0	3
Ground Communications					
Networking	0	1	1	2	1
Quality of Service	0	1	1	2	1
Security	0	1	1	2	1

Note: These numbers (1 for lowest relevance, 5 for highest relevance) were agreed by consensus of the 5 Theme users at the ARC workshop on September 6, 2001, but represent only "high-level" relative interest in the areas as understood by the Theme users.

Needs not addressed:

• IT for design and manufacture of large numbers of microsats.

A3.3.4 Virtual Mission Lifecycle

This section provides a mapping between the VML IT products presented in the Section 4.4 and the needs expressed by the theme leads. The mapping in this section was developed in two steps:

Summarize the IT needs with respect to the lifecycle phases - The IT needs listed in this section is a summary of the break-out sessions at the July ITAS workshop in Ventura county California. Based on the request by the theme representatives, the discussion was organized with respect to four major lifecycle phases; concept design, formulation (detailed design), implementation (development combined with integration and test), and operation (launch, operation, and analysis). In addition to the lifecycle phases of a mission, the IT needs that apply to effective program management of multiple missions were addressed. The IT needs are categorized in two levels, lifecycle level and theme group level.

Map the products that enable the capabilities – For each IT product presented in the Section 4.4, its relevance to the IT needs was evaluated for five lifecycle phases with four theme groups per lifecycle phase. Each center lead defined a relevance metric and applied it to his/her center's products to represent their applicability to the 20 need entries (5 lifecycle phases * 4 theme groups/lifecycle phase). The mapping provides the level of relevance per each need entry and the range of relevance over the theme areas (single theme vs. cross-theme) and the lifecycle phases (single lifecycle phase vs. multiple-lifecycle phases).

The mapping shows four types of mapping groups, theme-specific & lifecycle-specific, themegeneric & lifecycle specific, theme-specific & lifecycle-generic, and theme-generic & lifecyclegeneric. However, there is a strong desire by all theme groups as well as many IT developers to transform the current discontinuous lifecycle phases into a continuous, coordinated lifecycle via modeling and simulation (i.e., virtual lifecycle).

Program Management (LP0)

In the past, each flight project carried out the entire lifecycle without any infrastructure support. With the cheaper, better, and faster mission lifecycle initiative, each theme area plans the future missions so that they collectively achieve the ultimate theme goal with incremental validation. The IT needs that address multi-mission lifecycle infrastructure development are summarized here.

- MEP (G1)
 - Lifecycle-tracking H/W and S/W models
 - Common parameter naming
 - Cross comparison of simulation and experiment
 - Hierarchical parameterization of physics/performance of systems, subsystems, component, and parts
 - Collaborative engineering systems and trace-ability of requirements among multiple design teams
- ESS (G2)
 - Knowledge management system for missions

• SEC (G3)

J

 $\overline{\nabla}$

 \checkmark

 $\overline{}$

 $\mathbf{\nabla}$

 $\mathbf{\nabla}$

 \mathbf{r}

 $\overline{\mathbf{\nabla}}$

V

 $\overline{\mathbf{v}}$

U

U

 \sim

U.

U

Ś

 $\overline{\mathbf{v}}$

Ð

T

U V

U

U

U

U

 ∇

U

 ∇

 ∇

 ∇

U U

- No input
- ASO/SEU (G4)
 - No input

Concept Design Phase (LP1)

The IT needs of this phase focuses on low-fidelity design trade space composition for rapid exploration of design options.

- MEP
 - Low fidelity device and system modeling and simulation
- ESS
 - Design trade tools
 - Design for human system teaming
- SEC
 - Common knowledge models and definitions
 - Train-purpose mission lifecycle knowledge capture
 - Lifecycle-tracking knowledge models (decision trace)
- ASO/SEU
 - Data vs. science vs. system performance trade space composition
 - Semi-autonomous system design tool

Formulation Phase (LP2)

The IT needs of this phase focuses on detailed design analysis, end-to-end design verification and validation, and high-fidelity mission system model generation.

- MEP
 - High fidelity device and system models
 - Performance vs Resource usage analysis
 - Operation risk analysis
 - Site property modeling and simulation

• ESS

- Safe landing simulation tools
- In-situ operation design tools
- Risk assessment tools and models
- Mission sequence simulation and assessment
- S/W design verification and validation
- SEC
 - Multi system constellation design
 - Mission planning tools for constellations

- Operation scenario-based mission analysis
- Lifecycle-wide risk/cost/performance simulation tools
- Design for constellation communication
- Collective operation models
- ASO/SEU
 - Instrument system modeling and simulation
 - Mission operation model
 - Mission performance model
 - Spacecraft system models and simulation

Implementation Phase (LP3)

The IT needs of this phase focuses on concurrent engineering of development and test for incremental validation of system implementation.

- MEP
 - Collaborative S/W development environment (open source?)
- ESS
 - No input
- SEC
 - Automated group calibration of instruments and systems
 - Instrument calibration tools
 - Efficient pre-launch testing and verification
- ASO/SEU
 - Verification and validation of autonomous systems

Operation Phase (LP4)

The IT needs of this phase focuses on ensuring spacecraft system health, lowering operation cost, and improving science return.

- MEP
 - Automated ground operation
- ESS
 - Simulation-based operation training
 - Opportunistic science planning/retargeting
 - Monitoring and diagnosis
 - Supervised operation
 - Low-cost long-term ground operation
- SEC
 - Control and operations for constellation systems
 - Coordinated data measurements and acquisition

- Autonomous ground operation
- Team operations
- On-board error recovery
- Monitoring and Diagnosis

• ASO/SEU

- Instrument anomaly detection and mission plan adaptation
- Target tracking
- Resource planning tools
- Ground/On-board observation coordination
- Semi-autonomous/autonomous operation processes.

Needs vs. Products

Theme needs for virtual mission lifecycles were mapped as shown in the following matrix.

ı

	LO				L1		ſ		L2				L3	<u> </u>			L4			
	G	G	G	G	G1	G2	G3	G4	G1	G2	G3	G4	G1	G2	G	G	G	G	G	G
	1	2	3	4	_	~-		— ·		~-					3	4	1	2	3	4
P11	3	3							3	3							5	5		11
P12		<u> </u>			1				4	4	4	4					[[
P13	5	5			1				5	5	5	5				3	5	5	5	
P14	5	5			3	1	3		2				1				4	4	3	
P15	1	2			2	1	2	1	3		1	İ	4		1		5	5	5	1
P16	1	2			2	3	4	3	3	2	3	1	4		2		5	5	5	4
P21									5	5										
P22									3			5								
P23	1																5	5	5	5
P24	1				2	1	2	4	3	5	5	5	4		4	4	5	4	5	5
P25	1				3	2	2	3	5	5	5	5	4		5	5	2	3	4	5
P31									5	5						3				
P32						[5	5	4	4			1	3	5	5	5	5
P33									5	5		L				3			L	ļ
P34	3				3			3	5	4	3	5					4			4
																l				
P41													4	ļ	4			ļ		
P42					<u> </u>				5				5		ļ		ļ		ļ	ļ
P43					<u> </u>	l			5			ļ				<u> </u>	5		ļ	
	L											ļ			ļ	ļ	l	ļ		
P51	1				2	2	2	3	5	5	5	5	4	l	4	3	3	4	5	4
P52	1				3 5	2	2	3	4	5	5	5	5		4	3	2	3	3	2
P53	2	2			5	5	4	3	4	5	5	5	4	l	4	4	1	4	5	4
P54	1				3 2 2	3	2	3	4	4	4	4	5		3	3	2	3	4	4
P55	1				2	3	2	3	3	5	4	4	5	ļ	3	2	4	3	4	4
P56	1					ļ			3	2	1	1	4		ļ	ļ	5	4	3	4
P57	1	L			4	<u> </u>		ļ	5	2	1	1	3	L	ļ		2	2	1	3
	ļ			ļ	L	 	ļ		ļ	ļ		ļ			ļ			ļ		ļļ
P61						ļ	<u> </u>		L	<u> </u>		. <u> </u>	5		<u> </u>	<u> </u>	5	\vdash	L	\vdash
P62	1	ļ			2	3	2	4	3	5	5	5	4	ļ	4	4	5	4	4	5
P63	ļ	L				ļ	L		L			<u> </u>			<u> </u>	-	- <u>-</u>	3	5	3
P64	L	ļ		L	<u> </u>	ļ	ļ		<u> </u>		2	3	2	ļ	4	3	3	4	4	5
P65		L		 .			<u> </u>	-		 	3					ļ	2	2	4	5
P66	5	5			ļ	2	4	3			1	1			ļ	<u> </u>		ļ		<u>├</u> ┫
P67	3	3		L	L	2	1		L		L	L		I	L			l	I	

In this matrix, the five lifecycle phases are represented as LP0. LP1, LP2, LP3, and LP4. Under Each phase, the five themes are represented in four groups, MEP (G1), ESS (G2), SEC (G3), and ASO/SEU (G4). The relevance is ranked in five levels where the levels indicate very low (1), low (2), medium (3), high (4), and very high (5). The evaluation scores were provided by the IT leads of each center representing the IT developers.

Need List

- Lifecycle Phase
 - L0: Program management
 - L1 : Concept Design
 - L2 : Formulation Phase
 - L3 : Implementation Phase
 - L4: Operation Phase
- Theme Groups
 - G1: Mars Exploration Program
 - G2: Earth & Space Science
 - G3: Sun Earth Connection
 - G4: ASO/SEU

Product List

- P11: SPICE Ancillary Information System
- P12: Sax/Luthor
- P13: Intelligent Mission Model Agents
- P14: QUORUM
- P15: Science Organizer
- P16: CIP
- P21: ROAM (Rover Operation Analysis Model)
- P22: COMP (Complex Optics Modeling and Prescription)
- P23: TFP (Telecom Forcast-Prediction)
- P24: Livingston
- P25: Java PathFinder (JPF)
- P31: DSENDS (Dynamics Simulator for Entry, Descent and Surface Landing)
- P32: Ripples-MicroHelm
- P33: ISHTAR
- P34: Programmable Virtual Mission (PVM)
- P41: Avionics System Analysis Testbed
- P42: Terrain Server & Rover FSW Analysis
- P43: Simulated Science Scenario

- P51: OFM (Operator Function Model)
- P52: OFAN

 \sim

 \sim

 $\mathbf{\nabla}$

U

 $\mathbf{\nabla}$

Ś

 \odot

 ∇

U U

 $\overline{\mathbf{v}}$

 ∇

 $\mathbf{\nabla}$

: **V**

 $\mathbf{\nabla}$

 \mathbf{r} Ð ! **E** $\overline{\nabla}$ ' 🞔 ∇ $\overline{\mathbf{v}}$ $\mathbf{\nabla}$ $\mathbf{\Theta}$: 😇 ! **E** U . ' **U**

- P53: Brahms
- P54: APEX
- P55: CATS(Crew Activity Tracking System)
- P55: Super Resolution Display
- P57: ShowTime 2.0
- P61: WITS (Web Interface for Tele-Science)
- P62: Next-Generation Remote Agent Planner
- P63: Spacecraft Emergency Response
- P64: Instrument Remote Control (IRC)
- P65: Science Expert Assistant (SEA)
- P66: Virtual System Design Environment (VSDE)
- P67: Mission Data Warehousing & Mining.

A3.3.5 Science Data Processing, Access, Analysis, and Knowledge Discovery

Theme needs for science data processing, access, analysis, and knowledge discovery were mapped as shown in the following matrix.

	ASO	SEU	MEP	ESS	SEC
Data & Meta Data Format					
Standards	3	5	3	3	5
Interfaces	5	3	5	5	3
Science Data Processing					
On Board Science	5	3	5	5	3
Adaptive Processing	5	1	3	3	3
Data Management					
Distributed Architecture	5	2	5	5	3
Storage Technology	5	2	5	5	2
Large Scale Data Repository	5	2	5	5	3
Visualization & Simulation					
Large Scale Model/Simulation	3	3	5	5	3
Interactive Visualization	3	3	5	5	3
Data Mining					
Knowledge Discovery	5	3	5	5	3
Content-based search tools	5	2	5	5	2
Information Management					
Knowledge Management	4	1	4	5	2
Distributed Collaboration	2	2	2	3	2
Communication with diverse	2	2	2	2	2
audiences					

Note: These numbers (1 for lowest relevance, 5 for highest relevance) were not presented at the ARC workshop on Sep 6, 2001. These numbers thus only reflects IT personnel's view on its relevance.

In order to facilitate discussion of the products of this section, each of the general product categories has been broken down into subcategories of related products.

Data and Meta Data Format

- Standards
 - Standards for Petabyte-Sized Archives/Prototyping (GSFC)
 - Onboard Summarization and Spacecraft-Initiated Operations Technology (JPL)
 - teXtagger: Automated XML Tagging of Natural Language Text (ARC)
 - Development of a Space Science Data System Federation Interoperability Substrate (GSFC)
- Interfaces
 - IAEP SPICE Core Task (JPL)
 - Java Based Information Exchange Support System (GSFC)

Science Data Processing

- Onboard Science
 - Data Compression (JPL)
 - Onboard Science Analysis (ARC)
 - Autonomous Landmark-based Spacecraft Navigation System (JPL)
 - Onboard Pattern Recognition for In Situ Science: Detecting and prioritizing Rover Science Opportunities (JPL)
 - Region-of-Interest Data Compression with Prioritized Buffer Management (JPL)
 - Autonomous Feature Identification and Data Compression WINDS (JPL)
 - Real-Time Data Processing Onboard Remote Sensor Platforms (GSFC)
 - Onboard Instrument Data Processing on a Reconfigurable Processor (GSFC)
- Adaptive Processing
 - Low Cost Science Processing with PC Clusters (GSFC)
 - MDS Architecture Based Software Frameworks for EDL Applications (JPL)
 - Adapting Coordination and Cooperation Strategies in Teams (ARC)
 - Onboard Instrument Data Processing on a Reconfigurable Processor (GSFC)
 - Context-Model Based Data Typing and Data Compression Techniques for Space Applications (GSFC)

Data Management

- Distributed Architecture
 - Advanced Space and Ground Systems; Tracking & Data Acquisition Future Systems Applications (GSFC)
 - Object Oriented Data Technology (JPL)
 - Distributed Object-Based Frameworks (GSFC)

- Advanced Space and Ground Systems; Tracking & Data Acquisition Future Systems Applications (GSFC)
- A Distributed Environment for Onboard Planning and Scheduling (GSFC)
- Storage Technology
 - Data Distribution and Archiving Technology (JPL)
 - Mass Storage Scalability Analysis (GSFC)
- Large Scale Active Data Repository
 - A Distributed Database of On-Line Astronomy Preprints and Documents (GSFC)
 - Digital Sky Virtual Observatory (JPL)
 - Standards for Petabyte-Sized Archives/Prototyping (GSFC)

Visualization & Simulation

- Large Scale Model/Simulation
 - Computational Aerosciences Computing Testbeds (ARC)
 - Cosmic Microwave Background Data Analysis Tools (GSFC)
 - Model Based Planetary Analysis (JPL)
- Interactive Visualization
 - Interactive Space Science Visualization (JPL)
 - WebWinds: A Java-based Environment for the Interactive Display and Analysis of Scientific Data (GSFC)
 - WebTheme: Visualization and Analysis of Texual Information from the World Wide Web (GSFC)
 - 3-D Characterization and Progressive Transmission of Geological Surfaces on Mars (JPL)

Data Mining

- Knowledge Discovery
 - Reusable Pattern Recognizers for Solar Imagery (JPL)
 - Onboard Science Analysis and Knowledge Discovery (JPL)
 - Knowledge Discovery Support System (JPL)
- Content-based search tools/agents
 - Product Model Development using Data Warehousing and Data Mining Tools and Methods (ARC)
 - Automated Reasoning Research and Experimentation (JPL)
 - Remote Agent for Interferometry (JPL)
 - Resource Management for Real-Time Adaptive Agents (GSFC)
 - Content-Based Metadata System: A Workbench to Prototype Data Mining Concepts (GSFC)

Information Management

Knowledge Management

- Web-Based Knowledge Management Services for Vehicle Design (ARC)
- ScienceOrganizer: Knowledge Management for Distributed Science Teams (ARC)
- Scientists Expert Assistant (GSFC)
- Distributed Collaboration
 - ScienceOrganizer: Knowledge Management for Distributed Science Teams (ARC)
 - Model Analysis and Synthesis Infrastructure (GSFC)
 - Development of a Space Science Data System Federation Interoperability Substrate (GSFC)

Appendix 4. DoD 5000 Model for Science/Technology Transition


し し し し

 $\mathbf{\nabla}$

 $\mathbf{\nabla}$ $\mathbf{\nabla}$ \mathbf{r} U \mathbf{r} V $\mathbf{\nabla}$ $\mathbf{\nabla}$ $\overline{\mathbf{v}}$ $\mathbf{\nabla}$ $\mathbf{\nabla}$ $\overline{\mathbf{v}}$ $\mathbf{\nabla}$ Ð $\overline{\mathbf{v}}$ V ∇ $\mathbf{\nabla}$ V \mathbf{r} U $\mathbf{\nabla}$ $\overline{\mathbf{v}}$ Ø ∇ • Ð $\mathbf{\nabla}$ $\overline{\mathbf{v}}$ Ð e $\overline{\mathbf{v}}$

Contents

			Page
A4.	DoI) 5000 Model	. 287
	A4.1	What is the New DoD 5000 Model?	287
	A4.2	What are the Key Elements to Achieve Technology Transition for Affordability?	.288
	A4.3	What are Some Guidelines for Technology Transition?	288
	A4.4	What are the Key DoD Initiatives to Improve Technology Transition?	288
	A4.5	Summary	290
	A4.6	References	290



Appendix 4. DoD 5000 Model for Science/Technology Transition

DoD 5000 discusses "Rapid and Effective Transition from Science and Technology to Products." This approach requires the Science and Technology (S&T) community to understand and respond to the time-phased requirements of the Users of the technology. It also requires the systems acquisition community to plan for initial system capability and incremental introduction of new technology and hence, to have an intimate knowledge of the readiness of the technology for transition.

A4.1 What is the New DoD 5000 Model?

The goal of the new DoD 5000 model is a significant reduction in technology cycle time and cost, while increasing the ability to incrementally introduces new technologies to military systems. This evolutionary acquisition process provides risk mitigation by allowing phased integration of technologies into the product. Open systems architecture or the application of common components across multiple systems is also addressed as an enabling practice to increase affordability and facilitate evolutionary development.

DoD 5000.2 further clarifies the responsibilities that relate to transition which are: supporting the use of commercial technologies and dual use technology development; advising program managers of new developments and providing technical advice throughout the acquisition process; and conducting and evaluating technology assessments to determine technology maturity for transition.

DoDD 5000.1

- Rapid Transition From S&T to Products
- Emphasis on Affordability

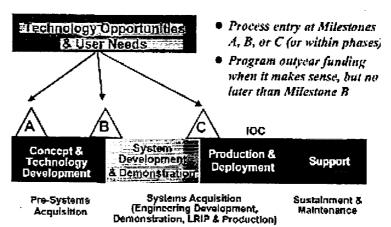
DoDI 5000.2

- Focus on S&T Solutions in Pre-Acquisition
- Use Mechanisms with User & Acquisition Customer to Ensure Transition

DoD 5000.2-R

 Establish Technology Readiness Levels for Critical Technologies

THE 5000 MODEL



The S&T Role in Evolutionary Acquisition

DoD 5000.2-R requires the major system acquisition program manager to identify critical technologies and conduct technology assessments prior to milestone decision points B and C to assess technology maturity. Inherent in this process is the use of a technology readiness level (TRL) for each crucial technology.

The implementation of the new DoD 5000 model will yield increased connectivity, visibility and communication among the S&T community, the acquisition community and the users – all of which are important for effective transition and affordability. Technology transition for affordability is the process of inserting critical technology into military systems to provide an effective weapon and support system – at the "best value" as measured by the warfighter. "Best value" refers to increased performance as well as reduced costs of development, production, acquisition, and life-cycle operations.

A4.2 What are the Key Elements to Achieve Technology Transition for Affordability?

- Identify the Customer The S&T manager must understand the "real needs" and requirements of the customer for the technology.
- Team with the Customer The S&T manager has to ensure technical attributes, schedules, costs and other warfighter needs can be reasonably met.
- Consider Affordability Early On The earlier affordability is considered, the more effectively the S&T manager can influence the life cycle costs and the affordability of products for insertion into military systems.
- Plan for Transition The S&T manager will most successfully transition technology by working closely with the customer to plan for accepting and implementing the technology.

A4.3 What are Some Guidelines for Technology Transition?

It is important for the S&T community to be aware of system needs and to make 'choices' that favorably affect the utility and supportability of the final product. While the primary role of S&T managers is to develop technology not yet fully recognized or accepted by the acquisition community and warfighters, the S&T manager must also consider affordability and transition as R&D proceeds.

One of the best practices to achieve technology transition for affordability is for the customer – that is the DoD weapon system program office or systems integrator – to be involved *early on* in the development and planned transition of technology. The S&T manager must obtain management support to meet affordability goals; develop and execute a training plan; establish and track affordability metrics; and, develop a transition strategy.

A4.4 What are the Key DoD Initiatives to Improve Technology Transition?

Army – The Army is placing emphasis on Advanced Technology Development Programs to help speed the maturation, assessment, and transition of advanced technologies through demonstrations conducted with the user. The tool for this transition process is the Master Plan (MP), and executive level document required for the Program Manager (PM) to ensure program success.

Technology Readiness Levels are being implemented as a measure of technology maturity and its readiness to transition to the next acquisition phase. Inclusion of TRLs not only in the weapon systems programs, but in all aspects of S&T technology development, ensures the Army S&T community, PM offices and industry have a *common* understanding of the exit criteria for program transition.

Future Combat Systems is the Army's highest priority Transformation Campaign Plan program. The Army and DARPA seek greater technological innovation and will leverage each other's investments in advanced technologies.

Navy – The Navy has invested in 12 Future Naval Capabilities (FNC) that represent the highest priority clusters of technology needs of acquisition programs and operating forces. By emphasizing on 12 capabilities, the Navy will ensure that the most critical needs are above critical mass and ready for transition and ultimately into operational status.

The Navy's Chief Technology Officer is the senior advocate for the movement of technology, identifying emerging technologies of interest and mediating the transition of technology between the provider and the acquisition program. This office matches acquisition program needs with technology opportunities; provides independent, system-oriented technology assessments; and develops policies to improve utilization of technology.

Responding to top-level requirements for affordability, the Navy's Corporate S&T Board designated reduction of Total Ownership cost an FNC. The Navy has converged on a strong life cycle cost reduction S&T program that is fleet integrated, product focused and project oriented.

Air Force – The Commander, Air Force Research Laboratory (AFRL) has published an affordability letter that requires the use of Integrated Product & Process Development on all transition programs, the calculation of return-on-investment and tools and training to implement affordability metrics.

An Affordability Council has been formed with members from each of the AFRL technology directorates. The council identifies and shares best practices, reviews progress of affordability programs, develops affordability strategy and implementation plans, and monitors and supports the implementation of the S&T Affordability Program strategy.

An Applied Technology Council has been established to provide a forum to facilitate the timely and affordable transition of technology to improve warfighting capabilities. This council reviews all TRL 6.3 program candidates, assesses warfighter support and provides a plan and funding for Technology Transition.

DARPA – DARPA programs address affordability as one metric in the set of metrics and exit criteria guiding each high risk, high payoff technology program. The relative emphasis of cost in each program depends on the desires of the transition partner and the program's technological maturity. Aggressive cost targets are often established in DARPA programs to reduce the life cycle cost of military systems to which the technology is being transitioned. One mechanism DARPA uses to improve affordability is through the use of conventional commercial-off-the-shelf components and processes.

The challenge of transitioning new technologies into products and services used by the final customer – that is, the weapon system acquisition program office or warfighter – is a formidable task. The success of the technology transition process hinges on reducing the risk of a new technology to the point that it becomes more useful for the customer than an existing capability, or provides a leap-ahead capability that is worth the necessary investment.

: 😌

DUSD(S&T) Office of Technology Transition – The DUSD(S&T) Office of Technology Transition provides several programs that are facilitating integration of commercial and military technologies into DoD weapon systems. These programs are developing dual use technologies, leveraging commercial technology for application to DoD products, establishing production capacity and promoting technology exchange between DoD and the private sector.

A4.5 Summary

Technology transition is the process of inserting critical technology into military systems to provide an effective weapon and support system at the best value, as agreed to by the developer, acquisition manager, user and maintainer.


Science and technology transition requires strong partners. From the service laboratories, we need a stable, long-term investment. From DARPA we need high risk, high payoff technology development. From universities, we need new ideas and basic research and knowledge. And from industry, we need innovation and creativity leading to competitive and affordable operational products and services. All together this will yield a maximum national security payoff.

A4.6 References

- 1. Technology Transition for Affordability A Guide for S&T Program Managers, April 2001
- Transitioning S&T Programs Defense Systems Acquisition Management Course, June 20, 2001
- 3. Department of Defense Directive, Number 5000.1, October 23, 2000
- 4. Report to Congressional Committees, Technology Transition from the DARPA, June 2001
- 5. Transitioning DARPA Technology, May 2001

 \cup $\overline{\mathbf{v}}$ U \mathbf{v} \sim $\mathbf{\nabla}$ \mathbf{r} V $\overline{\mathbf{\nabla}}$ $\mathbf{\nabla}$ $\overline{\mathbf{v}}$ V V $\mathbf{\nabla}$ $\overline{\mathbf{v}}$ $\mathbf{\nabla}$ $\mathbf{\nabla}$ Ψ $\mathbf{\nabla}$ \mathbf{v} $\overline{\mathbf{v}}$ • $\mathbf{\nabla}$ \mathbf{v} ' E ē $\mathbf{\nabla}$





Appendix 5. Acronym List

U	AI	Artificial Intelligence		
\mathbf{U}	AISRP	Applied Information Systems Research Program		
U	ARC	NASA Ames Research Center		
	ASO	Astronomical Search for Origins/Astrobiology		
	ATLO	Assembly, Test, and Launch Operations		
	AU	Astronomical unit		
U	CICT	Computing, Information, and Communication Technology		
\mathbf{v}	CISE	Computer Information Science and Engineering		
	CLARAty	Coupled Layer Architecture for Robotics Autonomy		
	CMM	Capability Maturity Model		
	CMU	Carnegie Mellon Unversity		
	COTS	Commercial-off-the-shelf		
$\mathbf{\nabla}$	CSMISS	JPL Center for Space Mission Information and Software Systems		
	DARPA	Defense and Advanced Research Projects Agency		
	DoD	U. S. Department of Defense		
	DSN	Deep Space Network		
U	ECS	EOSDIS Core System		
	EDL	Entry, Descent, and Landing		
E	EOS	Earth Observing System		
	EOSDIS	EOS Data and Information System		
	FY	Fiscal Year		
$\mathbf{\nabla}$	GN&C	Guidance, Navigation, and Control Global Positioning System		
	GPS	NASA Goddard Research Center		
V	GRC GSFC	NASA Goddard Research Center NASA Goddard Space Flight Center		
U	HDCC	High-Dependability Computing Consortium		
	HPCC	High Performance Computing and Communications		
V	HST	Hubble Space Telescope		
U	I/F	Interface		
	I/O	Input/output		
	IPN-ISD	InterPlanetary Network and Information Systems Program		
	ISE	Intelligent Synthesis Environment		
-	П	Information Technology		
	ITAS	Information Technology Assessment Study		
U	ITR	NSF Information Technology Research Program		
	IV&V	Independent Verification and Validation		
	JPL	Jet Propulsion Laboratory		
-	LWS	Living With a Star Program		
	MAV	Mars Ascent Vehicle		
$\mathbf{\nabla}$	MCO	Mars Climate Orbiter		
	MDS	Mission Data System		

MER	Mars Exploration Rover
MIPS	Million instructions per second
MOU	Memorandum of Understanding
MPF	Mars Pathfinder
MPL	Mars Polar Lander
MSL	Mars Smart Lander
MTP	Mars Technology Program
MTP	Mars Technology Program
NGI	Next Generation Internet
NIH	U.S. National Institute of Health
NMP	New Millennium Program
NSF	National Science Foundation
OAT	NASA Office of Aerospace Technology
OGA	Other Government Agency
OSS	NASA Office of Space Science
R&D	Research and Development
SAIT	Space science Applications of Information Technology
RF	Radio frequency
SEC	Sun-Earth Connection
SEP	Solar Electric Power
SEU	Structure and Evolution of the Universe
SLOC	Lines of source code
SSE	Solar System Exploration
TPF	Terrestrial Planet Finder
TRL	Technology Readiness Level
UML	Unified Modeling Language
USC	University of Southern California
V&V	Validation and Verification
VML	Virtual Mission Lifecycle
WITS	Web Interface for Tele-Science

REPORT D	Form Approved OMB No. 0704-0188							
and maintaining the data needed, and completing	ng and reviewing the collection of information is burden, to Washington Headquarters Servi	 Send comments regarding this bu ces, Directorate for Information Operation 	instructions, searching existing data sources, gathering arden estimate or any other aspect of this collection of tions and Reports, 1215 Jefferson Davis Highway, Suite on DC 20503					
1. AGENCY USE ONLY (Leave blank)	2. REPORT DATE March 2002	3. REPORT TYPE AND DATE JPL Publication						
4. TILE AND SUBTILE Information Technology Asse	essment Study - Full Report		5. FUNDING NUMBERS C NAS7-1407					
в. алтнов(s) John Peterson, editor	· ·							
7. PERFORMING ORGANIZATION NAME(S) AN	D ADDRESS(ES)		8. PERFORMING ORGANIZATION					
Jet Propulsion Laboratory California Institute of Techno 4800 Oak Grove Drive Pasadena, CA 91109-8099			REPORT NUMBER JPL Publication 02-03					
9. SPONSORING / MONITORING AGENCY NAM	IE(S) AND ÁDDRESS(ES)	· · · · · · · · · · · · · · · · · · ·	10. SPONSORING / MONITORING AGENCY REPORT NUMBER					
National Aeronautics and S Washington, DC 20546-000								
11. SUPPLEMENTARY NOTES			· ·					
12a. DISTRIBUTION / AVAILABILITY STATEME	NT		12b. DISTRIBUTION CODE					
subject category: 99	DISTRIBUTION:	Nonstandard						
AVAILABILITY: NASA CASI (301) 6	21-0390							
13. ABSTRACT (Maximum 200 words) A team was formed to assess NASA Office of Space Science (OSS) information technology research and development activities. These activities were reviewed for their relevance to OSS missions, for their potential for using products better supplied by industry or other government agencies, and for recommending an information technology) IT infusion strategy for appropriate products for OSS missions. Assessment scope and methodology are presented. IT needs and interests for future OSS missions and current NASA IT research and development (R&D) are discussed. Non-NASA participants provide overviews of some of their IT R&D programs. Implementation and infusion issues and the findings and recommendations of the assessment team are presented.								
14. SUBJECT TERMS			15. NUMBER OF PAGES					
IT, OSS, R&D, Technology Info Development, IT R&D	usion, Office of Space Science,	Research and	300 16. PRICE CODE					
17. SECURITY CLASSIFICATION OF REPORT	8. SECURITY CLASSIFICATION OF THIS PAGE	19. SECURITY CLASSIFICATION OF ABSTRACT	20. LIMITATION OF ABSTRACT					
Unclassified	Unclassified	Unclassified JPL 2659 5799 FF4	Unlimited # Standard Form 298 (Rev. 2-89) Prescribed by ANSI Std. 2-39-18					

A REAL PROPERTY AND A REAL PROPERTY.

1

Ξ

_

.