






Thermal Analysis of Next Generation Space Telescope (NGST) Mirrors During Optical Testing in the X-Ray Calibration Facility (XRCF)

September 2001

Tim Page NASA/MSFC Steven Sutherlin Raytheon ITSS/SvT MSFC Group

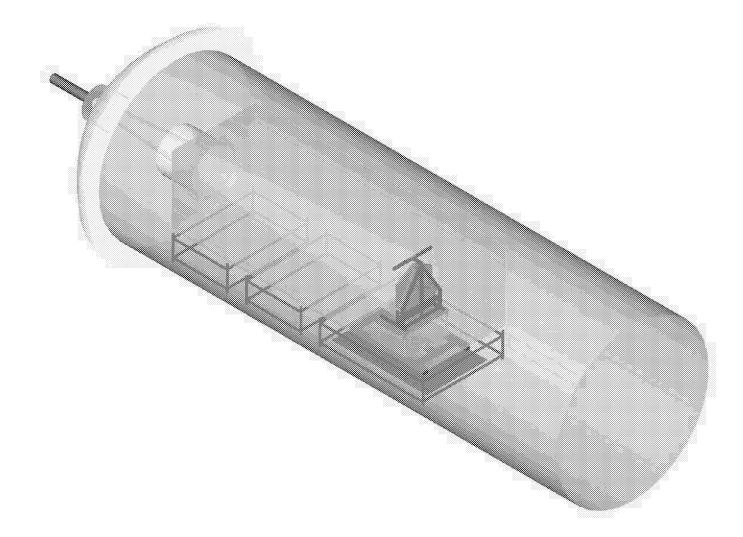
NGST Spacecraft Concept



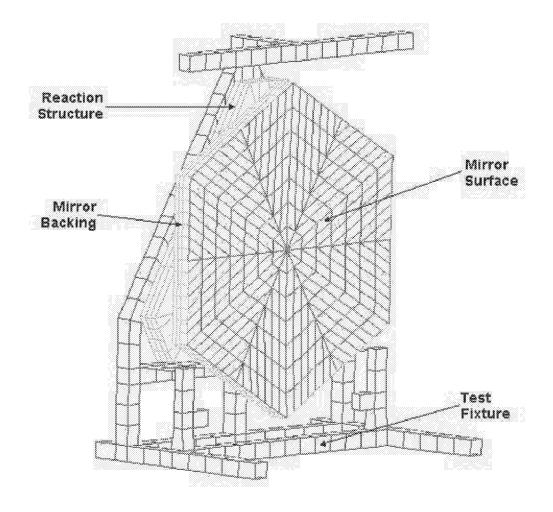
NGST Mirror Development Testing

- The NGST program and industry partners are developing extremely light-weight mirror designs.
- NGST development mirrors are being tested at MSFC.
- Target temperature for development mirror testing is 35 K.
- Conduction and radiation are not sufficient to conduct thermal vacuum testing in a reasonable time.
- Helium gas is injected into the vacuum chamber to accelerate temperature transitions during testing.
- Free-molecular conduction can be modeled by adapting present thermal analysis techniques.


NGST Mirror in the XRCF



NGST Test Article



NGST Development Mirror



Knudsen Number

Knudsen Number	$\mathrm{Kn} = \lambda / L_e$	Ratio of Mean Free Path to Characteristic Dimension
Mean Free Path	$\lambda = \frac{\mu}{p} \sqrt{\frac{\pi R_u T}{2g_c M}}$	μ = Gas Viscosity p = Gas Absolute Pressure R_u = Universal Gas Constant T = Gas Absolute Temperature M = Gas Molecular Weight
Characteristic Dimension	$L_e = 4V/A_w$	V = Enclosure Volume $A_w =$ Enclosure Surface Area

Heat transfer and flow regimes are defined in terms of the Knudsen number.

ContinuumKn < 0.01Mixed0.01 < Kn < 0.30Free-molecularKn > 0.30

Free-Molecular Conduction

The radiation heat transfer between two gray surfaces may be represented by:

$$Q = \sigma F_e F_{12} A_1 (T_2^4 - T_1^4).$$

Similarly, the free-molecular conduction between the two surfaces may be represented by:

$$Q = G p F_a F_{12} A_1 (T_2 - T_1), \text{ in which}$$
$$G = \frac{\gamma + 1}{\gamma - 1} \sqrt{\frac{g_c R_u}{8\pi MT}}$$
$$p = \text{Gas Absolute Pressure and}$$

 R_u = Universal Gas Constant M = Gas Molecular Weight T = Pressure Gauge Absolute Temperature

 F_a = Accommodation Coefficient Factor.

Accommodation Coefficient

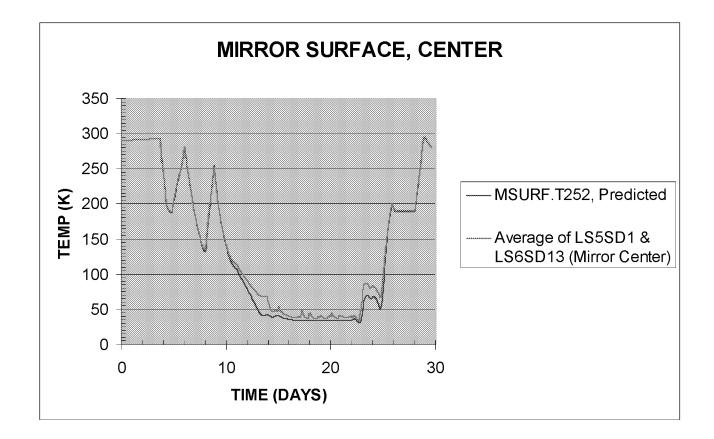
The Accommodation Coefficient, \mathbf{a} , is analogous to the Emissivity, $\mathbf{\varepsilon}$, and its value depends on the specific gas/surface combination and the surface temperature. It represents the degree of approach of the gas molecules to thermal equilibrium with the bounding surfaces.

Accommodation Coefficients for Gases of Interest

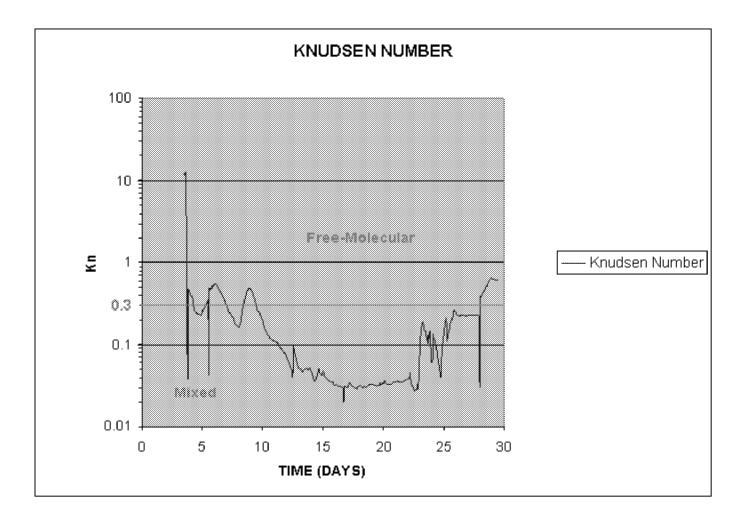
Temp. (K)	He	Air	Ne	H_2
20	0.59	1.00	1.00	0.97
78	0.42	1.00	0.83	0.53
300	0.29	0.8-0.9	0.66	0.29

 F_a , the Accommodation Coefficient Factor, is analogous to the Emissivity Factor, F_e . All expressions for F_e may be applied directly by substituting **a** for $\boldsymbol{\varepsilon}$.

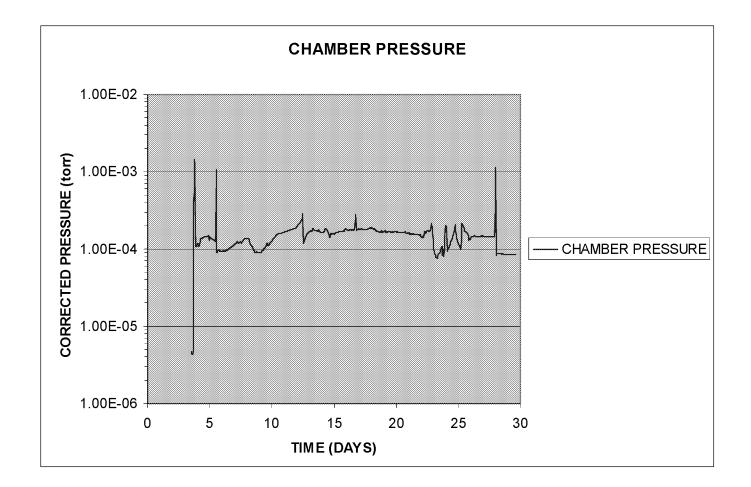
Results



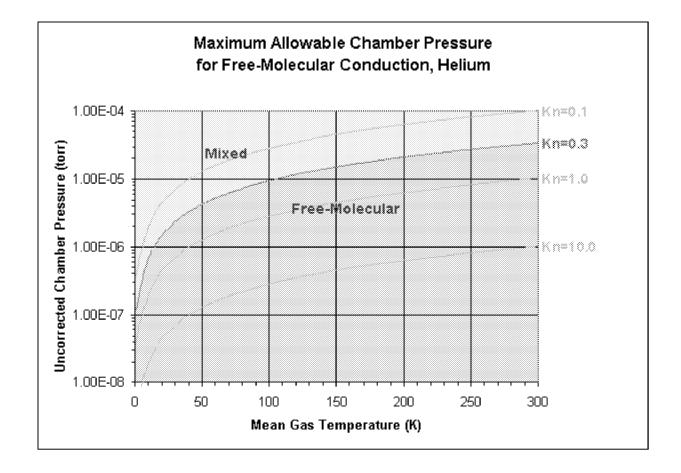
Results



Results



Recommendations



References

- 1. Randall F. Barron, *Cryogenic Heat Transfer*, Taylor & Francis, 1999, pp. 243 257.
- 2. Steven Sutherlin, *The Composite Optics, Inc. (COI) Development Mirror Thermal Analysis Final Report*, MG-01-498, May 30, 2001.