### NASA/TM-2002-211994



# Ternary Precursors for Depositing I-III-VI<sub>2</sub> Thin Films for Solar Cells Via Spray CVD

K.K. Banger Ohio Aerospace Institute, Brook Park, Ohio

J.A. Hollingsworth Washington University, Saint Louis, Missouri

M. H.-C. Jin Ohio Aerospace Institute, Brook Park, Ohio

J.D. Harris and S.A. Duraj Cleveland State University, Cleveland, Ohio

M. Smith and D. Scheiman Ohio Aerospace Institute, Brook Park, Ohio

E.W. Bohannan and J.A. Switzer University of Missouri at Rolla, Rolla, Missouri

W.E. Buhro Washington University, St. Louis, Missouri

A.F. Hepp Glenn Research Center, Cleveland, Ohio Since its founding, NASA has been dedicated to the advancement of aeronautics and space science. The NASA Scientific and Technical Information (STI) Program Office plays a key part in helping NASA maintain this important role.

The NASA STI Program Office is operated by Langley Research Center, the Lead Center for NASA's scientific and technical information. The NASA STI Program Office provides access to the NASA STI Database, the largest collection of aeronautical and space science STI in the world. The Program Office is also NASA's institutional mechanism for disseminating the results of its research and development activities. These results are published by NASA in the NASA STI Report Series, which includes the following report types:

- TECHNICAL PUBLICATION. Reports of completed research or a major significant phase of research that present the results of NASA programs and include extensive data or theoretical analysis. Includes compilations of significant scientific and technical data and information deemed to be of continuing reference value. NASA's counterpart of peerreviewed formal professional papers but has less stringent limitations on manuscript length and extent of graphic presentations.
- TECHNICAL MEMORANDUM. Scientific and technical findings that are preliminary or of specialized interest, e.g., quick release reports, working papers, and bibliographies that contain minimal annotation. Does not contain extensive analysis.
- CONTRACTOR REPORT. Scientific and technical findings by NASA-sponsored contractors and grantees.

- CONFERENCE PUBLICATION. Collected papers from scientific and technical conferences, symposia, seminars, or other meetings sponsored or cosponsored by NASA.
- SPECIAL PUBLICATION. Scientific, technical, or historical information from NASA programs, projects, and missions, often concerned with subjects having substantial public interest.
- TECHNICAL TRANSLATION. Englishlanguage translations of foreign scientific and technical material pertinent to NASA's mission.

Specialized services that complement the STI Program Office's diverse offerings include creating custom thesauri, building customized databases, organizing and publishing research results . . . even providing videos.

For more information about the NASA STI Program Office, see the following:

- Access the NASA STI Program Home Page at http://www.sti.nasa.gov
- E-mail your question via the Internet to help@sti.nasa.gov
- Fax your question to the NASA Access Help Desk at 301–621–0134
- Telephone the NASA Access Help Desk at 301–621–0390
- Write to: NASA Access Help Desk NASA Center for AeroSpace Information 7121 Standard Drive Hanover, MD 21076

## NASA/TM—2002-211994



# Ternary Precursors for Depositing I-III-VI<sub>2</sub> Thin Films for Solar Cells Via Spray CVD

K.K. Banger Ohio Aerospace Institute, Brook Park, Ohio

J.A. Hollingsworth Washington University, Saint Louis, Missouri

M. H.-C. Jin Ohio Aerospace Institute, Brook Park, Ohio

J.D. Harris and S.A. Duraj Cleveland State University, Cleveland, Ohio

M. Smith and D. Scheiman Ohio Aerospace Institute, Brook Park, Ohio

E.W. Bohannan and J.A. Switzer University of Missouri at Rolla, Rolla, Missouri

W.E. Buhro Washington University, St. Louis, Missouri

A.F. Hepp Glenn Research Center, Cleveland, Ohio

National Aeronautics and Space Administration

Glenn Research Center

# Acknowledgments

We gratefully acknowledge the NASA Glenn Research Center for financial support cooperative agreement NCC3–947.

Trade names or manufacturers' names are used in this report for identification only. This usage does not constitute an official endorsement, either expressed or implied, by the National Aeronautics and Space Administration.

Available from

NASA Center for Aerospace Information 7121 Standard Drive Hanover, MD 21076 National Technical Information Service 5285 Port Royal Road Springfield, VA 22100

# TERNARY PRECURSORS FOR DEPOSITING I-III-VI<sub>2</sub> THIN FILMS FOR SOLAR CELLS VIA SPRAY CVD

K.K. Banger Ohio Aerospace Institute Brook Park, Ohio 44142

J.A. Hollingsworth Washington University Saint Louis, Missouri 63130

M. H.-C. Jin Ohio Aerospace Institute Brook Park, Ohio 44142

J.D. Harris and S.A. Duraj Cleveland State University Cleveland, Ohio 44115

M. Smith and D. Scheiman Ohio Aerospace Institute Brook Park, Ohio 44142

E.W. Bohannan and J.A. Switzer University of Missouri at Rolla Rolla, Missouri 65409

W.E. Buhro Washington University Saint Louis, Missouri 63130

A.F. Hepp National Aeronautics and Space Administration Glenn Research Center Cleveland, Ohio 44135

#### **Abstract**

The development of thin-film solar cells on flexible, lightweight, space-qualified substrates provides an attractive cost solution to fabricating solar arrays with high specific power (W/kg). Thin-film fabrication studies demonstrate that ternary single source precursors (SSP's) can be used in either a hot or cold-wall spray chemical vapour deposition (CVD) reactor, for depositing CuInS<sub>2</sub>, CuGaS<sub>2</sub> and CuGaInS<sub>2</sub> at reduced temperatures (400 to 450 °C), which display good electrical and optical properties suitable for photovoltaic (PV) devices. X-ray diffraction studies, energy dispersive spectroscopy (EDS)

and scanning electron microscopy (SEM) confirmed the formation of the single phase CIS, CGS, CIGS thin-films on various substrates at reduced temperatures.

#### 1. Introduction

Photovoltaic modules based on I-III-VI<sub>2</sub> ternary chalcopyrite absorber layers, have been the focus of intense investigation for over two decades. The use of chalcopyrite absorbers are highly appealing since their bandgaps correlate well to the maximum photon power density in the solar spectrum for both terrestrial (AM 1.5), and space applications (AM0), while displaying long term stability and excellent radiation tolerance [1–4]. Additionally, by adjusting the percent atomic composition of either Ga for In and/or S for Se, the bandgap can be tuned from 1.0 to 2.4 eV, thus permitting the fabrication of multijunction solar cells [5]. One of the key technical issues outlined in the 2001 US Photovoltaic roadmap is the need to develop low cost, high throughput manufacturing for high-efficiency thin film solar cells. Thus, an important step for device fabrication for high specific power (WKg<sup>-1</sup>) thin film solar cells, is deposition onto flexible lightweight substrates. A novel approach is the use of ternary I-III-VI<sub>2</sub> single source precursors (SSP's) in a spray chemical vapour deposition (CVD) process. Although, a rich and diverse array of binary SSP's [6–8] are reviewed and tested, the number of known ternary SSP's is still limited, as is their use in deposition processes [7]. Hence, in this paper we highlight recent advances, summarizing a highly promising technique for thin film growth, via molecular design of ternary SSP's for use in various spray CVD processes.

#### 2. Experimental

The SSP's are synthesized based on a modification of the procedure reported by Kanatzidis [9,10]. Films were deposited on conventional soda-lime, corning 7059 slides, Si(100), and Si(111) substrates. Thin films of CuGaS<sub>2</sub> and CuGa<sub>x</sub>In<sub>y</sub>S<sub>2</sub> were deposited using [{PPh<sub>3</sub>}<sub>2</sub>Cu(SEt)<sub>2</sub>In(SEt)<sub>2</sub>] **1** and the new Ga analogue **2**, which was not fully characterized [11] in a custom-made horizontal hot-wall spray CVD reactor [9,12,14], whereas films of CuInS<sub>2</sub> were deposited using [{PBu<sub>3</sub>}<sub>2</sub>Cu(SEt)<sub>2</sub>In(SEt)<sub>2</sub>] **3** in a custom-made vertical cold wall spray CVD reactor [13]. The CuGaS<sub>2</sub> deposition was conducted using a 0.011 M mixed toluene/methylene bromide solution (86 vol % toluene) (1.3 mmol; 1.10 g); substrate temperature of 450±5 °C with an Ar carrier-gas flow rate of 4.0 L/min [11]. The Cu(In,Ga)S<sub>2</sub> deposition was conducted with similar deposition parameter used for CuGaS<sub>2</sub> above except, a 0.01 M toluene solution of the In **1** and Ga **2** SSP's in an attempt to achieve a ratio of In<sub>0.75</sub>Ga<sub>0.25</sub>. Films were characterized by optical transmission spectroscopy (Perkin Elmer, Lambda-19, Cary 5 UV-VIS-NIR spectrophotometer), scanning electron microscopy-EDS (Hitachi S-3000N), X-ray diffraction (Philips PW3710 : Cu Kα, 1.541 Å) and Van der Pauw four point probe system (Bio-Rad HL5500PC). Reported SEM-EDS measurements are accurate to ±3%.

#### 3. Results and Discussion

We have previously reported the preparation and utility of ternary SSP's to the semiconductor CuInS<sub>2</sub> in a horizontal hot wall spray CVD process [9,12,14]. We now report, the preparation of ternary SSP for the fabrication of thin-film CuGaS<sub>2</sub>, in addition, the versatility of ternary SSP's in a spray CVD process is demonstrated by their use in either a hot and cold wall reactors of either horizontal or vertical configuration (Fig.1). Spray CVD studies utilizing the new Ga SSP in a toluene/CH<sub>2</sub>Br<sub>2</sub> solution

afforded well-adhered, visually smooth and optically transparent dense thin film exhibiting a pink-green surface tint. X-ray diffraction (XRD) analysis confirmed the film to be 112 oriented, tetragonal single phase CuGaS<sub>2</sub> (Fig. 2). The 220/204 reflections and the 312/116 reflections were split consistent with the tetragonal distortion of the crystal lattice [15]. Lattice parameters a and c were calculated from X-ray d spacings,  $(1/d^2 = 1/a^2 (h^2 + k^2) + l^2 1/c^2$ ; where h, k, and l are the Miller indices of individual reflections [16]), Table 1. Comparison of the data collected from the CuGaS<sub>2</sub> thin film shows they are in good agreement with the JCPDS reference values for single-crystal CuGaS<sub>2</sub> and with those reported in literature [17].

SEM images reveal the films are dense with an average grain size of 410 nm, with a columnar grain structure (Fig. 3(c) to (d)). The surface microstructure consisted of faceted grains many of which exhibited a trigonal shape (Fig. 3(a) to (b)), which occurs as a result of close-packed intersecting (112) faces of the chalcopyrite lattice. These are the lowest surface-energy faces and typically control chalcopyrite morphology [8,18,19].

The resistivity for the  $CuGaS_2$  thin film samples deposited at 450 °C on fused silica were determined using the four-point probe method [20] and found to be 15.6(4)  $\Omega$ ·cm, which is comparable to those reported in literature [20,21]. The optical bandgap of the films were determined from the derivative of the optical transmittance data (Fig. 4), which correlates well with the reported direct band gap of  $CuGaS_2$ ,  $E_g = 2.43$  eV [22].

Initial studies using a homogeneous toluene solution of the two ternary SSP's 1 (0.0075 M) and 2 (0.0025 M) for fabrication of an alloy film Cu(In:Ga)S<sub>2</sub> was also investigated [11]. Although a thinfilm was deposited, composition and microstructure varied along the length of the thin film. XRD reflections representing the 112 planes were broad and complicated by the presence of an unidentified reflection in that region. The 220/204 planes was represented by a single unresolved reflection that yielded an average grain size of ~40 nm. The relative contribution of Ga and In to the multinary structure was determined by comparing the 2-theta values for this reflection in the multinary pattern to those in the patterns of the ternary end-members, CuInS<sub>2</sub> and CuGaS<sub>2</sub> (Fig. 5(f)). The composition of each metal was assumed to vary linearly with 2-theta from 100% In to 100% Ga based on Vegard's Law. The tetragonal splitting was neglected in the CuGaS<sub>2</sub> pattern by averaging the 2-theta values for the 220 and the 204 reflections. The atomic percent of Ga in the film was found to increase along the length of the film (front to rear), (Fig. 5). A uniform composition over large areas was not achieved and none of the compositions were close to the expected In<sub>0.75</sub>Ga<sub>0.25</sub> ratio. The variation in film composition is understandable since the Ga derivative decomposed at higher temperatures then its In analogue. Therefore, using two SSP's with matching thermal profiles can provide an effective means for depositing multi-ternary films.

The flexibility of the SSP's in a spray CVD has been further demonstrated by their use in a cold wall vertical CVD reactor [13]. The XRD data obtained from the film grown using  $[\{PBu_3\}_2Cu(SEt)_2In(SEt)_2]$  3 in a cold-wall reactor revealed the typical tetragonal chalcopyrite CuInS<sub>2</sub> phase with a 112 preferred orientation. The band-gap for the film grown form the liquid precursor, derived from a plot of  $(\alpha E)^2$  versus E (Fig. 6), was found to be ~1.46 eV. Although annealing the film showed a shift to a higher gradient band edge, it was found to have minimal effect on the observed

bandgap. SEM-EDS analysis showed the  $CuInS_2$  thin-film to be near stoichiometric with atomic percents for Cu, In, and S as 26, 24, and 50 ( $\pm 3\%$ ), respectively.

### 4. Summary

The versatility of the ternary SSP's is clearly demonstrated by the preparation of various multi-ternary semiconductors. Spray CVD using SSP's is a mild, simple, clean, and scalable technique for depositing CuME<sub>2</sub> (E= VI, M= III) thin-films at reduced temperatures. Although tests for the deposition of the wide bandgap alloy Cu(Ga:In)S<sub>2</sub>, led to a non-homogenous film composition, it is evident the use of two SSP's with similar thermal profiles, consistent film stoichiometry can be achieved. Spray CVD in conjunction with SSP design provides a proof-of-concept for a high manufacturability process. The work reported here on the molecular design of SSP's for their use in a spray CVD process although still in its infancy, undoubtedly shows it as a mass producible, cost effective method for fabricating commercial thin film PV devices.

#### References

- [1] M. Contreras, B. Egaas, K. Ramanathan, J. Hiltner, A. Swartzlander, F. Hasoon, N. Rommel, Progress in Photovoltaics 7 (1999) 311.
- [2] D. Hoffman, T. Kerslake, A.F. Hepp, R. Raffaelle XVII Space PV Res. & Tech. Conf., Cleveland, OH, USA (2001).
- [3] H.W. Schock, R. Noufi, Progress in Photovoltaics 8 (2000) 151.
- [4] H.W. Schock, K. Bogus, Eds. J. Schmid, H.A. Ossenbrink, P. Helm, H. Ehmann, E.D. Dunlop, Proc. 2<sup>nd</sup> World Conf. On Photovolt. Energy Conf., E.C. Joint Res. Center, Luxembourg, (1998) 3586.
- [5] D. Tarrant, J. Ermer, Proc. 23<sup>rd</sup> IEEE Photovoltaic Spec. Conf., Louisville, KY, USA, (1993) 372.
- [6] M. Krunks, V. Mikli, O. Bijakina, H. Hebane, A. Mere, T. Varema, E. Mellikov, Thin Solid Films 361–2 (2000) 61.
- [7] A.C. Jones, P. O'Brien, CVD of Compound Semiconductors: Precursors Synthesis, Development & Application VCH Press, (1997).
- [8] T.T. Kodas, M.J. Hampden-Smith, The Chemistry of Metal CVD VCH, Weinheim (1994) 475.
- [9] K.K. Banger J.E. Harris, J.E. Cowen, A.F. Hepp, Thin Solid Films 403–404 (2002) 390.
- [10] W. Hirpo, S. Dhingra, A.C. Sutorik, M.G. Kanatzidis, J. Am. Chem. Soc. 115 (1993) 1597.
- [11] J.A. Hollingsworth, Chemical routes to nanocrystallite and thin-film III-VI and I-III-VI semiconductors, Doctoral Thesis, Washington University (1999).
- [12] J.D. Harris, D.G. Hehemann, J. Cowen, A.F. Hepp, R.P. Raffaelle, J. Hollingsworth, Proc. 28<sup>th</sup> IEEE Photovoltaic Spec. Conf., Anchorage, AK, USA, (2000) 563.
- [13] M.H.-C. Jin, K.K. Banger, J.D. Harris, J. Cowen, A.F. Hepp, 29<sup>th</sup> IEEE Photovoltaic Spec. Conf., New Orleans, LA, USA (2002).
- [14] J.A. Hollingsworth, A.F. Hepp, W.E. Buhro, Chem. Vap. Deposition 5 (1999) 105.
- [15] D. Albin, R. Noufi, J. Tuttle, J. Goral, S.H. Risbud, J. Appl. Phys. 64 (1988) 4903.
- [16] J.W. Edington, Practical Electron Microscopy in Materials Science, Van Nostrand Reinhold, NY (1976).
- [17] H.S. Soliman, J. Phys. D: Appl. Phys. 31 (1998) 1516.
- [18] R. Scheer, K. Diesner, H.J. Lewerenz, Thin Solid Films 268 (1995) 130.

- [19] A.K. Jena, N.C. Chaturvedi, Phase Transformation in Materials, Prentice Hall, NJ (1992).
- [20] Resistivity determined by using the equation  $\rho = R_s t$ , (t = film thickness). B. Tell, J.L. Shay, H.M. Kasper, J. Appl. Phys. 43 (1972) 2469.
- [21] V. Sudarsan, S.K. Kulshreshtha, Mat. Chem. & Phys. 49 (1997) 146.
- [22] J.E. Jaffe, A. Zunger, Phys. Rev. B: Condens. Matter 28 (1983) 5176.

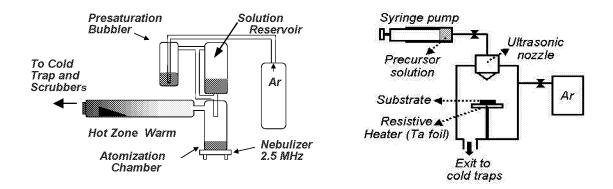


Fig. 1 Schematic of horizontal hot wall and vertical cold wall spray CVD reactors.

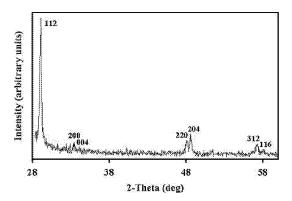


Fig. 2 XRD pattern XRD of spray-CVD grown CuGaS<sub>2</sub> film on Si(111). Reflections correspond to those reported for Gallite in JCPDS reference # 25-0279




Fig. 3 SEM of CuGaS<sub>2</sub> films deposited by spray CVD. a) surface view. b) Surface view; 30° tilt showing triangular shape characteristic of 112-oriented crystals. c) and d) edge views showing roughly columnar crystal-growth pattern.

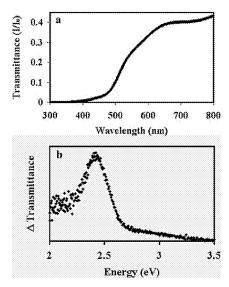


Fig. 4 a) Transmittance vs. wavelength for  $CuGaS_2$  thin film; (I = transmitted, Io= incident power; b) Plot of the derivative of the transmission data vs. energy.

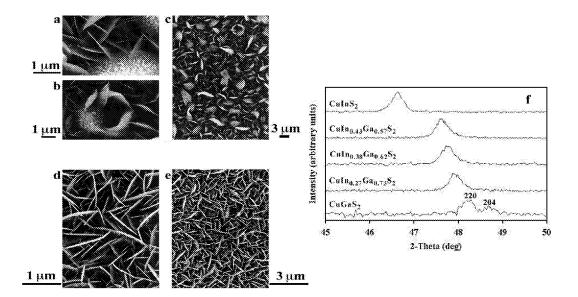


Fig. 5 SEM images of the alloy film showing the variation in microstructure with composition. a–c) Film deposited in the first centimeter:  $CuIn_{0.43}Ga_{0.57}S_2$ . d and e) Film deposited in the last centimeter:  $CuIn_{0.27}Ga_{0.73}S_2$ . f) XRD spectra highlighting the 220/204 reflections of a  $CuGaS_2$  film (bottom;  $T_s = 450$  °C), a  $CuInS_2$  film (top;  $T_s = 400$  °C) and alloy films having  $In_xGa_y$  contents in the range:  $In_{0.43}Ga_{0.57} - In_{0.27}Ga_{0.73}$  (on fused silica).

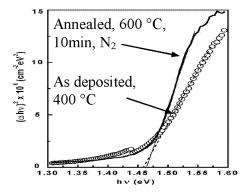


Fig. 6 A plot of  $(\alpha E)^2$  vs. E for the film grown in the cold-wall reactor,  $(\alpha$  is an absorption coefficient estimated from the optical transmittance data and E is a photon energy).

Table 1. Comparison of thin-film and single-crystal CuGaS2 lattice parameters, a and c, c/a, and the distortion parameter x. The d spacing of the 220 reflection was used to calculate a, and the d spacing of the 112 reflection was used with the calculated lattice parameter a to determine c. (x = 2 - c/a, given that a hypothetical c/a ratio of 2 would result in the absence of any tetragonal distortion)

a (Å)	c (Å)	a/c	X	Thin film fabrication method
5.353	10.495	1.9606	0.0394	Spray-CVD
5.35	10.48	1.959	0.0410	Evaporated film [14]
5.351	10.484	1.9593	0.0407	JCPDS card 25-0297: Single-crystal from the elements

	DOCUMENTATION PA	, GL	OMB No. 0704-0188
gathering and maintaining the data needed, collection of information, including suggestio Davis Highway, Suite 1204, Arlington, VA 2	and completing and reviewing the collection of in ns for reducing this burden, to Washington Head 2202-4302, and to the Office of Management and	formation. Send comments regard quarters Services, Directorate for I d Budget, Paperwork Reduction Pr	F - 1
AGENCY USE ONLY (Leave blank	December 2002	3. REPORT TYPE AND	D DATES COVERED chnical Memorandum
4. TITLE AND SUBTITLE	December 2002		5. FUNDING NUMBERS
Ternary Precursors for De Spray CVD	positing I-III-VI $_2$ Thin Films for S	Solar Cells Via	WU-755-A4-01-00
6. AUTHOR(S)			W 0-733-A4-01-00
	sworth, M. HC. Jin, J.D. Harris, man, J.A. Switzer, W.E. Buhro, an		
7. PERFORMING ORGANIZATION	8. PERFORMING ORGANIZATION		
National Aeronautics and John H. Glenn Research C Cleveland, Ohio 44135—	E-13665		
9. SPONSORING/MONITORING AG	GENCY NAME(S) AND ADDRESS(ES)		10. SPONSORING/MONITORING
			AGENCY REPORT NUMBER
National Aeronautics and Washington, DC 20546–	NASA TM—2002-211994		
Cleveland State University		ohannan and J.A. Switze	er, University of Missouri at Rolla, Responsible person, A.F. Hepp,
organization code 5410, 2	16–433–3835.		12b. DISTRIBUTION CODE
organization code 5410, 2  12a. DISTRIBUTION/AVAILABILITY Unclassified - Unlimited	16-433-3835. Y STATEMENT		
organization code 5410, 2  12a. DISTRIBUTION/AVAILABILITY  Unclassified - Unlimited  Subject Categories: 25 and	16–433–3835.  / STATEMENT  d 44 Distribu		
organization code 5410, 2  12a. DISTRIBUTION/AVAILABILITY Unclassified - Unlimited Subject Categories: 25 and Available electronically at http	16–433–3835.  7 STATEMENT  d 44 Distribution://gltrs.grc.nasa.gov	ution: Nonstandard	
organization code 5410, 2  12a. DISTRIBUTION/AVAILABILITY Unclassified - Unlimited Subject Categories: 25 and Available electronically at <a href="https://html.ncb.nlm.ncb.nl&lt;/td&gt;&lt;td&gt;16–433–3835.  7 STATEMENT  d 44 Distribution://gltrs.grc.nasa.gov om the NASA Center for AeroSpace Inf&lt;/td&gt;&lt;td&gt;ution: Nonstandard&lt;/td&gt;&lt;td&gt;&lt;/td&gt;&lt;/tr&gt;&lt;tr&gt;&lt;td&gt;organization code 5410, 2  12a. DISTRIBUTION/AVAILABILITY Unclassified - Unlimited Subject Categories: 25 and Available electronically at &lt;a href=" htt<="" https:="" td=""><td>16–433–3835.  Y STATEMENT  d 44 Distributed by Dist</td><td>ormation: Nonstandard formation, 301–621–0390.  Fight, space-qualified suit (W/kg). Thin-film fabries a hot or cold-wall spranduced temperatures (40 W) devices. X-ray diffract M) confirmed the formatical contents.</td><td>bstrates provides an attractive cost cation studies demonstrate that ay chemical vapour deposition (CVD) 0 to 450 °C), which display good</td></a>	16–433–3835.  Y STATEMENT  d 44 Distributed by Dist	ormation: Nonstandard formation, 301–621–0390.  Fight, space-qualified suit (W/kg). Thin-film fabries a hot or cold-wall spranduced temperatures (40 W) devices. X-ray diffract M) confirmed the formatical contents.	bstrates provides an attractive cost cation studies demonstrate that ay chemical vapour deposition (CVD) 0 to 450 °C), which display good
organization code 5410, 2  12a. DISTRIBUTION/AVAILABILITY Unclassified - Unlimited Subject Categories: 25 and Available electronically at <a href="https://htt&lt;/td&gt;&lt;td&gt;16–433–3835.  Y STATEMENT  d 44 Distributed by the NASA Center for AeroSpace Inferds  film solar cells on flexible, lightweat arrays with high specific power ursors (SSP's) can be used in either InS2, CuGaS2, and CuGaInS2 at referties suitable for photovoltaic (P'scanning electron microscopy (SE)&lt;/td&gt;&lt;td&gt;ormation: Nonstandard formation, 301–621–0390.  Fight, space-qualified suit (W/kg). Thin-film fabries a hot or cold-wall spranduced temperatures (40 W) devices. X-ray diffract M) confirmed the formatical contents.&lt;/td&gt;&lt;td&gt;bstrates provides an attractive cost cation studies demonstrate that ay chemical vapour deposition (CVD) 0 to 450 °C), which display good ction studies, energy dispersive tion of the single phase CIS, CGS,&lt;/td&gt;&lt;/tr&gt;&lt;tr&gt;&lt;td&gt;organization code 5410, 2  12a. DISTRIBUTION/AVAILABILITY Unclassified - Unlimited Subject Categories: 25 and Available electronically at &lt;a href=" http:="" http<="" https:="" td=""><td>16–433–3835.  Y STATEMENT  d 44 Distributed by the NASA Center for AeroSpace Inferds  film solar cells on flexible, lightweat arrays with high specific power ursors (SSP's) can be used in either InS2, CuGaS2, and CuGaInS2 at referties suitable for photovoltaic (P'scanning electron microscopy (SE)</td><td>eight, space-qualified suiter a hot or cold-wall spraduced temperatures (40 W) devices. X-ray diffraction of the formation of the formation of the formation.</td><td>bstrates provides an attractive cost cation studies demonstrate that ay chemical vapour deposition (CVD) 0 to 450 °C), which display good ction studies, energy dispersive tion of the single phase CIS, CGS,</td></a>	16–433–3835.  Y STATEMENT  d 44 Distributed by the NASA Center for AeroSpace Inferds  film solar cells on flexible, lightweat arrays with high specific power ursors (SSP's) can be used in either InS2, CuGaS2, and CuGaInS2 at referties suitable for photovoltaic (P'scanning electron microscopy (SE)	eight, space-qualified suiter a hot or cold-wall spraduced temperatures (40 W) devices. X-ray diffraction of the formation of the formation of the formation.	bstrates provides an attractive cost cation studies demonstrate that ay chemical vapour deposition (CVD) 0 to 450 °C), which display good ction studies, energy dispersive tion of the single phase CIS, CGS,
organization code 5410, 2  12a. DISTRIBUTION/AVAILABILITY Unclassified - Unlimited Subject Categories: 25 and Available electronically at			

REPORT DOCUMENTATION PAGE

Form Approved