

A Massive X-ray Outflow From The Quasar PDS 456

J.N. Reeves^{1,2,3}, P.T. O'Brien³, M.J. Ward³

ABSTRACT

We report on XMM-Newton spectroscopic observations of the luminous, radio-quiet quasar PDS 456. The hard X-ray spectrum of PDS 456 shows a deep absorption trough (constituting 50% of the continuum) at energies above 7 keV in the quasar rest frame, which can be attributed to a series of blue-shifted K-shell absorption edges due to highly ionized iron. The higher resolution soft X-ray grating RGS spectrum exhibits a broad absorption line feature near 1 keV, which can be modeled by a blend of L-shell transitions from highly ionized iron (Fe XVII – XXIV). An extreme outflow velocity of $\sim 50000 \text{ km s}^{-1}$ is required to model the K and L shell iron absorption present in the XMM-Newton data. Overall, a large column density ($N_H = 5 \times 10^{23} \text{ cm}^{-2}$) of highly ionized gas ($\log \xi = 2.5$) is required in PDS 456. A large mass outflow rate of $\sim 10 M_\odot \text{ year}^{-1}$ (assuming a conservative outflow covering factor of 0.1 steradian) is derived, which is of the same order as the overall mass accretion rate in PDS 456. This represents a substantial fraction ($\sim 10\%$) of the quasar energy budget, whilst the large column and outflow velocity place PDS 456 towards the extreme end of the broad absorption line quasar population.

Subject headings: galaxies: active — quasars: individual:PDS 456 — X-rays: galaxies

1. Introduction

PDS 456 is a luminous, but low redshift ($z = 0.184$) radio-quiet quasar identified in 1997 (Torres et al. 1997). The optical and infra-red spectra (Simpson et al. 1999) show broad Balmer and Paschen lines (e.g. $H\beta$ FWHM 3000 km s^{-1}), strong Fe II, a hard (de-reddened) optical continuum ($f_\nu \propto \nu^{-0.1 \pm 0.1}$), and one of the strongest ‘big blue bumps’ of any AGN (Simpson et al. 1999, Reeves et al. 2000). PDS 456 has a de-reddened, absolute blue magnitude of $M_B \approx -27$

¹Laboratory for High Energy Astrophysics, Code 662, NASA Goddard Space Flight Center, Greenbelt Road, Greenbelt, MD 20771, USA.

²Universities Space Research Association

³X-ray and Observational Astronomy Group; University of Leicester; Leicester LE1 7RH; United Kingdom

(Simpson et al. 1999), making it at least as luminous as the radio-loud quasar 3C 273. Indeed PDS 456 is the most luminous known AGN in the local Universe ($z < 0.3$), its luminosity being more typical of quasars at $z=2-3$, at the peak of the quasar luminosity function.

PDS 456 was first detected as the X-ray source RXS J172819.3-141600 in the *ROSAT* All Sky Survey (Voges et al. 1999). Subsequent *ASCA* and *RXTE* and *BeppoSAX* observations showed that it was highly X-ray variable (Reeves et al. 2000, 2002), requiring that the X-ray source was very compact (< 3 Schwarzschild radii) and accreting with a unusually high efficiency (between 6% and 41%), close to the limit for a maximal Kerr black hole (Thorne 1974). The X-ray spectrum of PDS 456, obtained by *ASCA* and *RXTE* also appeared to be unusual for a quasar. A strong edge like feature was present in the iron K-shell band, either due to a highly ionized absorber or reflector, whilst absorption towards the soft X-ray band was also observed (Reeves et al. 2000). An *XMM-Newton* AO-1 observation of PDS 456 was subsequently scheduled, in order to obtain high signal to noise spectra of both the iron K-shell complex with the EPIC detectors and a high resolution spectrum of the soft X-ray absorber with the *XMM-Newton* RGS (Reflection Grating Spectrometer). We report on the X-ray spectra obtained through the *XMM-Newton* observations of PDS 456, which reveal evidence for a massive outflow, with a velocity of ~ 50000 km s $^{-1}$. A previous paper (Reeves et al. 2002) discussed in detail the X-ray variability during the *XMM-Newton* observation and a simultaneous week long *BeppoSAX* observation.

2. The X-ray Observations

PDS 456 was observed by *XMM-Newton* on 2001 February 26th with a duration of 40 ks. Data were taken with the EPIC-pn detector (Struder et al. 2001) in Full Window Mode and with the EPIC-MOS detector (Turner et al. 2001) in Large Window mode. The data was reduced using version 5.3 of the XMM-SAS. All time intervals were included, as the observation contained no background flares. Data were selected using event patterns 0-12 (for the MOS) and pattern 0-4 (for the pn) and only good X-ray events were included. The spectra were extracted from circular source regions of 40'' radius, whilst background spectra were extracted from an offset circle, close to PDS 456, but free of any background sources. Response matrices and ancillary response files were generated using the SAS tasks RMFGEN and ARFGEN respectively. RGS spectra were also reduced using the pipeline SAS script RGSPROC.

Background subtracted spectra were fitted using XSPEC v11.2, including data over the energy ranges 0.4 to 12 keV for the EPIC-pn and 0.4 keV to 10 keV for the co-added EPIC-MOS spectrum. A Galactic absorption column of $N_H = 2 \times 10^{21}$ cm $^{-2}$ (Dickey & Lockman 1990) was included in all the fits. A single absorbed power-law fit (photon index, $\Gamma = 2.0$) to both MOS and PN data is clearly inadequate (reduced $\chi^2 = 10$). Figure 1 shows the data/model ratio to this power-law, a

strong soft excess is observed below 1 keV and a large drop in counts is observed above 7 keV in the iron K-shell band. The MOS and pn spectra are consistent in spectral shape, except below 0.5 keV where there is a small divergence in spectral slope.

3. The Ionized Absorber in PDS 456

Initially, to model the iron K-shell band, the data were fitted from 2-12 keV (or 2-10 keV for EPIC-MOS), so that the effects of the large soft excess are negligible. As the EPIC-pn data contained significantly more counts than the EPIC-MOS at the highest energies, we proceeded to fit the EPIC-pn data only. The ratio spectrum above 2 keV to a power-law fitted over the 2-5 keV range (i.e. outside of the iron K band) is shown in the inset to Figure 1. A strong deficit of counts occurs above 7 keV, where one would expect to observe K-shell absorption edges from highly ionized iron. Indeed a simple Galactic absorbed power-law produced a poor fit ($\chi^2/dof = 1001/746$, null hypothesis probability 9×10^{-10}).

Adding three absorption edges between 7 and 10 keV significantly improves the fit ($\chi^2/dof = 739/740$), modeling the broad Fe absorption feature present in the X-ray spectrum. The energies (in the quasar rest frame) and optical depths of the edges are then; $E = 9.3 \pm 0.1$ keV, $E = 8.5 \pm 0.2$ keV and $E = 7.6 \pm 0.3$ keV with $\tau = 0.56 \pm 0.11$, $\tau = 0.26 \pm 0.11$, $\tau = 0.24 \pm 0.08$ respectively. The breadth of the absorption feature suggests that a wide range of ionizations may be present, whilst the depth of the feature implies a column of gas of $N_H \sim 10^{24} \text{ cm}^{-2}$. Note that the upper limit to a narrow (i.e. unresolved) Fe emission line (in the energy range 6.4 - 6.97 keV) is < 12 eV, implying that the solid angle subtended by the absorber must be small ($\Omega < 0.5$ steradian). Note that an extreme broad iron $K\alpha$ emission line from an accretion disk cannot model the shape of the spectrum from 2-12 keV. If one attempts to model the spectrum with a Fe line profile from an extremal Kerr black hole (e.g. Laor 1991), the physical parameters required are unphysical (disk emissivity R^{-10} , inclination= 90° , equivalent width > 1 keV), because the line is (unsuccessfully) attempting to model the broad absorption dip above 7 keV with the blue-wing of the line profile.

To obtain a more physical representation of the Fe K-shell absorber, we used a grid of models generated by the XSTAR photoionization code (Kallman et al. 1996) to fit the EPIC-pn data above 2 keV. Solar elemental abundances were assumed, whilst a turbulence velocity of 1000 km s^{-1} was used. A one zone photoionization model was adopted, with the column density (N_H), ionization parameter (ξ), partial covering fraction (f) and outflow velocity (v_{out}) as free parameters. An effective hydrogen column density (for a solar abundance H/Fe ratio) of $5.7^{+2.0}_{-2.5} \times 10^{23} \text{ cm}^{-2}$ is required, together with an ionization parameter of $\log \xi = 2.5 \pm 0.3$ and a partial covering fraction of $\sim 60\%$, whilst the power-law continuum steepens to $\Gamma = 2.40 \pm 0.05$. At this ionization state most of the absorption is due to Fe XVII - Fe XXIV (i.e. where the L-shell is partially filled). The

best fit spectrum modeled by XSTAR is shown in Figure 2 (panel a), the depth and energy of the absorption feature being well matched, whilst the partial covering warm absorber also models the convex spectral curvature (through the increase in opacity at lower energies due to iron L-shell absorption) present in the EPIC-pn data between 2-6 keV. Overall, the fit statistic for this model is excellent ($\chi^2/dof = 717/740$).

Importantly a large outflow velocity of 47000 km s^{-1} (90% confidence limits, $36000 \text{ km s}^{-1} - 82000 \text{ km s}^{-1}$) is needed to model the spectrum. Although the exact outflow velocity is not well constrained by the EPIC-pn data alone, a significant outflow velocity is still required. Figure 2(b) illustrates this point, if one fixes the absorber velocity to zero, then the model fit becomes poor as the iron K edges then lie at a significantly lower energy than is observed in the EPIC data. Indeed if one tries to increase the energy of the model absorption feature by increasing the ionization state of the absorber (so that He and H-like iron dominates), the result is a worse fit still, partly because the absorption edge feature becomes weaker (as a significant fraction of iron becomes fully ionized) and also because the most prominent absorption features are now the strong $K\alpha$ and $K\beta$ absorption lines due to Fe XXVI which are not present in the actual *XMM-Newton* data (Figure 2c). Thus a significant outflow velocity is *required* by the data, indeed one can place a conservative lower-limit (at 99.9% confidence) on the velocity of 24000 km s^{-1} (or $\sim 0.08c$).

3.1. The soft X-ray RGS Spectrum of PDS 456

Extrapolation of the hard X-ray spectrum to lower energies (down to 0.4 keV), leaves clear residuals in the EPIC MOS and pn data (e.g. Figure 1). A strong soft excess is present below 1 keV, whilst residuals due to an additional absorber may also be present in the soft X-ray band. To investigate this at higher spectral resolution, we used data available from the Reflection Grating Spectrometer (RGS) below 2 keV. The most noticeable feature present is a broad absorption trough observed between 12-15 Å (see Figure 3). The feature is highly significant, being detected at $> 99.99\%$ confidence. When parameterized by a simple broad Gaussian shaped absorption line, the best fit parameters (in the quasar rest frame) are $E = 1.07 \pm 0.02 \text{ keV}$ with an equivalent width of $26 \pm 10 \text{ eV}$ and a velocity width of $9000 \pm 3000 \text{ km s}^{-1}$.

As in the previous section, we used our grid of photoionization models to characterize the properties of the absorbing gas, apparent in the RGS spectrum. A lower column density ($N_H \sim 5 \times 10^{22} \text{ cm}^{-2}$) is required to fit the data, whilst both a similar ionization parameter ($\log \xi = 2.6 \pm 0.5$) and outflow velocity (with $v_{\text{out}} = 57000_{-10000}^{+8000} \text{ km s}^{-1}$) are needed, as per the fits to the EPIC-pn data. Partial covering is not required in the RGS fits. The photon index obtained ($\Gamma = 2.4$, after correcting for absorption) is consistent with the EPIC-pn data, whilst a soft blackbody component (with $kT_{BB} = 80 \pm 6 \text{ eV}$) is also needed in the fit. The lower column density derived from the RGS

fit indicates that the absorber is patchy and thus is likely to be located quite close to the X-ray source. Thus we see a higher (partially covered) column along the line of sight towards the hard X-ray continuum, whilst the column towards the soft X-ray continuum is lower.

Inspection of the best-fit photoionization model implies that a blend of L-shell transitions from Fe XVII – Fe XXIV as well as K-shell absorption from Ne IX/X is responsible for the broad absorption feature at 12-15 Å. A weak Ly- α absorption line due to O VIII may also be present at 19 Å. The outflow velocity derived appears robust, due to the positioning of the broad absorption feature. If one fixes the absorber velocity at zero in the quasar rest-frame, then the Fe L-shell absorption *in the model* is located at energies below the observed absorption trough, whilst increasing the ionization of the absorber only serves to significantly weaken the soft X-ray absorber (as all the iron L-shell electrons are then removed from their ions).

4. Discussion

X-ray spectroscopy of PDS 456 with *XMM-Newton* has revealed a high column density ($N_{\text{H}} = 5 \times 10^{23} \text{ cm}^{-2}$), highly ionized ($\log \xi = 2.5$) warm absorber, its main signature being a series of K and L shell absorption edges and lines due to iron in the ionization range Fe XVII – Fe XXIV. Crucially, a near relativistic outflow velocity is required, of the order 50000 km s^{-1} . This velocity is similar to the actual systemic velocity of PDS 456 (at $z = 0.184$), which means that it is possible that the absorber is actually located nearby at $z = 0$ (i.e. with no net outflow). However we consider it extremely unlikely that such a high column, highly ionized absorber could occur by chance along the local line of sight. Furthermore, although the Galactic column towards PDS 456 is moderately high ($N_{\text{H}} = 2 \times 10^{21} \text{ cm}^{-2}$), this *neutral* absorption does not contribute towards the features seen in the iron K and L-shell bands, and in any event has been accounted for in all our modeling. Therefore we consider it highly probable that the absorber is local to PDS 456 itself.

4.1. A Massive Outflow in PDS 456

The combination of a large column density, high ionization and a fast outflow velocity in PDS 456 indicates that the absorber is located close to the quasar central engine and that its mass outflow rate is unusually large. A *maximum* distance to the absorber can be calculated on the condition that its thickness (ΔR) cannot exceed its distance (R), i.e. $\Delta R/R < 1$. This requires that $R < 10^4 R_g$ (where $R_g = GM/c^2$) for a black hole mass of $10^9 M_{\odot}$ for PDS 456, thus it is located within the BLR. One likely possibility is that the absorber arises through a disk driven outflow or wind. The exact origin of these winds and the mechanism responsible for driving them (radiation

and/or magnetic) is unclear. For Broad Absorption Line (BAL) QSOs, line driven winds have been proposed (e.g. Murray et al. 1995, Proga, Stone & Kallman 2000) as well as centrifugal driving along open magnetic field lines (e.g. Bottorff et al. 1997).

Using conservation of mass, the outflow rate (\dot{M}_{out}) for an outflow subtending a solid angle of Ω steradian with a constant velocity v_{out} is given by:-

$$\dot{M}_{\text{out}} = \Omega n r^2 v_{\text{out}} m_p$$

where n is the density, r the distance from the X-ray source and m_p the proton mass. Now the ionization parameter ξ is defined as $\xi = L_X / n r^2$, so we can obtain:-

$$\dot{M}_{\text{out}} = \Omega v_{\text{out}} m_p L_X / \xi$$

From the observations, the hard X-ray luminosity of PDS 456 (above 2 keV) is $\sim 10^{45}$ erg s $^{-1}$, the ionization parameter is $\xi \sim 1000$, whilst $v = 50000$ km s $^{-1}$. From the lack of any iron K line emission it is likely that the outflow subtends a solid angle of < 0.5 steradian. However even for a conservative value of 0.1 steradian, the mass outflow rate derived is $\dot{M}_{\text{out}} = 8 \times 10^{26}$ g s $^{-1}$ or $\sim 10 M_{\odot}$ year $^{-1}$. An absolute lower limit of $\sim 5 M_{\odot}$ year $^{-1}$ is obtained using the 99.9% confidence lower bound on the outflow velocity of $v_{\text{out}} = 25000$ km s $^{-1}$. PDS 456 is an extremely luminous quasar with a bolometric luminosity of $L_{\text{bol}} \sim 10^{47}$ erg s $^{-1}$ and a black hole mass of $10^9 M_{\odot}$ assuming accretion occurs near the Eddington limit (Simpson et al. 1999; Reeves et al. 2000). The mass accretion rate for PDS 456, given by $\dot{M} = L_{\text{bol}} / \eta c^2$, is $\sim 20 M_{\odot}$ year $^{-1}$, for an efficiency of $\eta = 0.1$. Thus it seems likely the outflow rate is of the same order as the mass accretion rate in PDS 456. Similarly the kinetic output of the outflow in PDS 456 is large, about 10^{46} erg s $^{-1}$ corresponding to 10% of the bolometric output of the quasar.

The high velocity also implies that the outflow is likely to be driven from the accretion disk at a fairly small radius. For a Keplerian disk, the launch radius for the outflow is simply $R_{\text{out}} = c^2 / v_{\text{esc}}^2 R_g$, where v_{esc} is the escape velocity of the material. Assuming that $v_{\text{esc}} \sim v_{\text{out}}$ (although some acceleration of the matter will probably occur), this implies that the outflow in PDS 456 is launched from a radius of $\sim 40 R_g$ (about 10^{16} cm for a $10^9 M_{\odot}$ black hole).

PDS 456 appears to be in a small but growing group of AGN to show extreme absorption properties in the iron K-shell band. The lensed BAL quasar APM 08279+5255 has been found to exhibit iron K absorption lines and/or edges (Chartas et al. 2002, Hasinger, Schartel & Komossa 2002) in both *Chandra* and *XMM-Newton* observations. A similar absorber has also been reported in another BAL quasar PG 1115+080 (Chartas, Brandt, & Gallagher 2003). The outflow velocities in these cases are similar to PDS 456, in the range $0.1c - 0.4c$. Given this apparent association between high velocity X-ray outflowing gas and the UV BALs, one may predict to see BAL like features in the UV spectrum of PDS 456. Indeed a *HST-STIS* spectrum of PDS 456 (O'Brien et

al. 2003, in preparation) reveals that there may be cooler gas present in the outflow; a BAL is seen in Lyman- α with an outflow velocity of 12000 – 22000 km s⁻¹, whilst the C IV emission line is also blue-shifted by ~ 5000 km s⁻¹. Thus PDS 456 may just reside at the extreme end of the BAL quasar population (e.g. Turnshek et al. 1988; Weymann et al. 1991).

Similar highly ionized X-ray outflows have recently been discovered in the non-BAL radio-quiet quasars PG 1211+143 (Pounds et al. 2003a) and PG 0844+349 (Pounds et al. 2003b), suggesting that these properties are not unique (but are probably related) to UV identified BAL quasars. We also note that strong iron K absorption has also been observed in the NLS1s 1H 0707-495 and IRAS 13324-3809 (Boller et al. 2002, 2003) and also in some X-ray binaries (e.g. GRS 1915+105, Lee et al. 2002; GX 13+1, Sidoli et al. 2002; X 1624-490, Parmar et al. 2002). In the quasars PDS 456, PG 1211+143 and PG 0844+349, the X-ray columns are near to 10²⁴ cm⁻², the outflow velocities measured are $\sim 0.1c$, whilst the ionizations are also similar ($\xi \sim 10^3$). Using PG 1211+143 as an example, King & Pounds (2003) have recently demonstrated, for radiatively driven outflows, that objects accreting near to the Eddington rate are likely to contain massive ($\dot{M}_{\text{out}} \sim \dot{M}_{\text{edd}}$) Compton-thick winds. Indeed when the outflow rate is of the same order as the accretion rate (as is the case in PDS 456), the flow can become optically thick at $\sim 10 - 100R_g$. This can account for both the high columns and velocities of the X-ray outflows, as well as provide a natural source of thermalized photons for the UV and soft X-ray excesses observed in these quasars.

However other scenarios are possible, for instance Reeves et al. (2002) recently used a magnetic flare model to explain the rapid X-ray variability in PDS 456, through coherent flaring events occurring when the accretion rate is close to Eddington. Indeed it is conceivable that the outflowing matter in PDS 456 is the ejecta associated with these flares. Interestingly the output of the magnetic events ($\sim 10^{46}$ erg s⁻¹) in PDS 456 is very similar to the kinetic power of the outflow, so this scenario seems energetically plausible. Overall the extreme properties of the outflow in PDS 456 seem linked to its high accretion rate (e.g. Reeves et al. 2000), which appears to drive the energetics of its unusually massive outflow.

5. Acknowledgments

This paper is based on observations obtained with XMM-Newton, an ESA science mission with instruments and contributions directly funded by ESA Member States and the USA (NASA). We thank Ken Pounds and Andrew King for their discussions and Kim Page for performing additional spectral fits. James Reeves thanks the Leverhulme Trust for their support.

REFERENCES

- Boller, Th., Tanaka, Y., Fabian, A.C., Brandt, W.N., Gallo, L., Anabuki, N., Haba, Y., Vaughan, S. 2003, MNRAS, in press (astro-ph/0305239)
- Boller, Th., et al. 2002, MNRAS, 329, 1
- Bottorff, M.C., Korista, K.T., Shlosman, I., & Blandford, R.D. 1997, ApJ, 479, 200
- Chartas, G., Brandt, W.N., & Gallagher, S.C. 2003, ApJ, submitted
- Chartas, G., Brandt, W.N., Gallagher, S.C., & Garmire, G.P. 2002, ApJ, 579, 163
- Dickey, J.M., & Lockman, F.J. 1990, ARA&A, 28, 215
- Hasinger, G., Schartel, N., & Komossa, S. 2002, ApJ, 573, L77
- Kallman, T., Liedahl, D., Osterheld, A., Goldstein, W., & Kahn, S. 1996 ApJ, 465, 994
- King, A., & Pounds, K.A. 2003, MNRAS, submitted (astro-ph/0305541)
- Laor, A. 1991, ApJ, 376, L90
- Lee, J., Reynolds, C.S., Remillard, R., Schultz, N., Blackman, E.G., & Fabian, A.C. 2002, ApJ, 567, 1102
- Murray, N., Chiang, J., Grossman, S.A., & Voit, G.M. 1995, ApJ, 451, 498
- Parmar, A., Oosterbroek, T., Boirin, L., & Lumb, D. 2002, A&A, 386, 910
- Pounds, K.A., Reeves, J.N., King, A., Page, K., & O'Brien, P.T. 2003a, MNRAS, in press (astro-ph/0303603)
- Pounds, K.A., King, A., & Page, K. 2003b, MNRAS, submitted
- Proga, D., Stone, J.M., & Kallman, T. 2000, ApJ, 543, 686
- Reeves, J.N., Wynn, G., O'Brien, P.T., & Pounds, K.A. 2002, MNRAS, 336, L56
- Reeves, J.N., O'Brien, P.T., Vaughan, S., Law-Green, D., Ward, M., Simpson, C., Pounds, K.A., & Edelson, R. 2000, MNRAS, 312, L17
- Sidoli, L., Parmar, A., Oosterbroek, T., & Lumb, D. 2002, A&A, 385, 940
- Simpson, C., Ward, M., O'Brien, P.T., & Reeves, J.N. 1999, MNRAS, 303, L23

- Struder, L., et al. 2001, A&A, 365, L18
- Thorne, K.S. 1974, ApJ, 191, 507
- Torres, C.A.O., et al. 1997, ApJ, 488, L19
- Turner, M.J.L., et al. 2001, A&A, 365, L27
- Turnshek, D.A., Grillmair, C.J., Foltz, C.B., & Weymann, R.J. 1988, ApJ, 325, 651
- Voges, W., et al. 1999, A&A, 349, 389
- Weymann, R.J., Morris, S.L., Foltz, C.B., & Hewett, P.C. 1991, ApJ, 373, 23

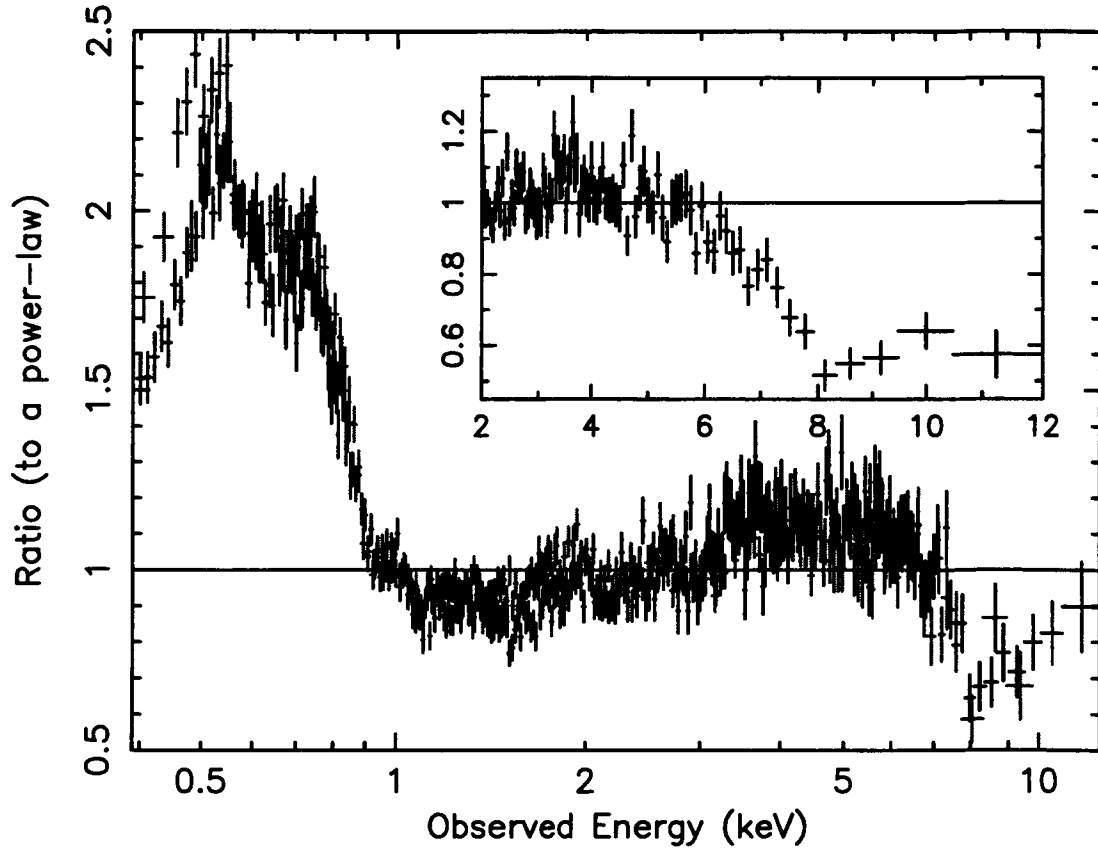


Fig. 1.— Ratio of the broad band X-ray spectrum of PDS 456 to a simple Galactic absorbed power-law model (with $\Gamma = 2.0$). EPIC-pn data are plotted in black, EPIC-MOS in gray. A clear soft X-ray excess is observed below 1 keV, as well as a large decrease in counts above 7 keV. The inset plots the data/model ratio to a power-law fit to the 2-12 keV EPIC-pn spectrum in greater detail. A 50% drop in counts above the iron K-shell band is observed. Note the energy scale is plotted in keV in the observed frame.

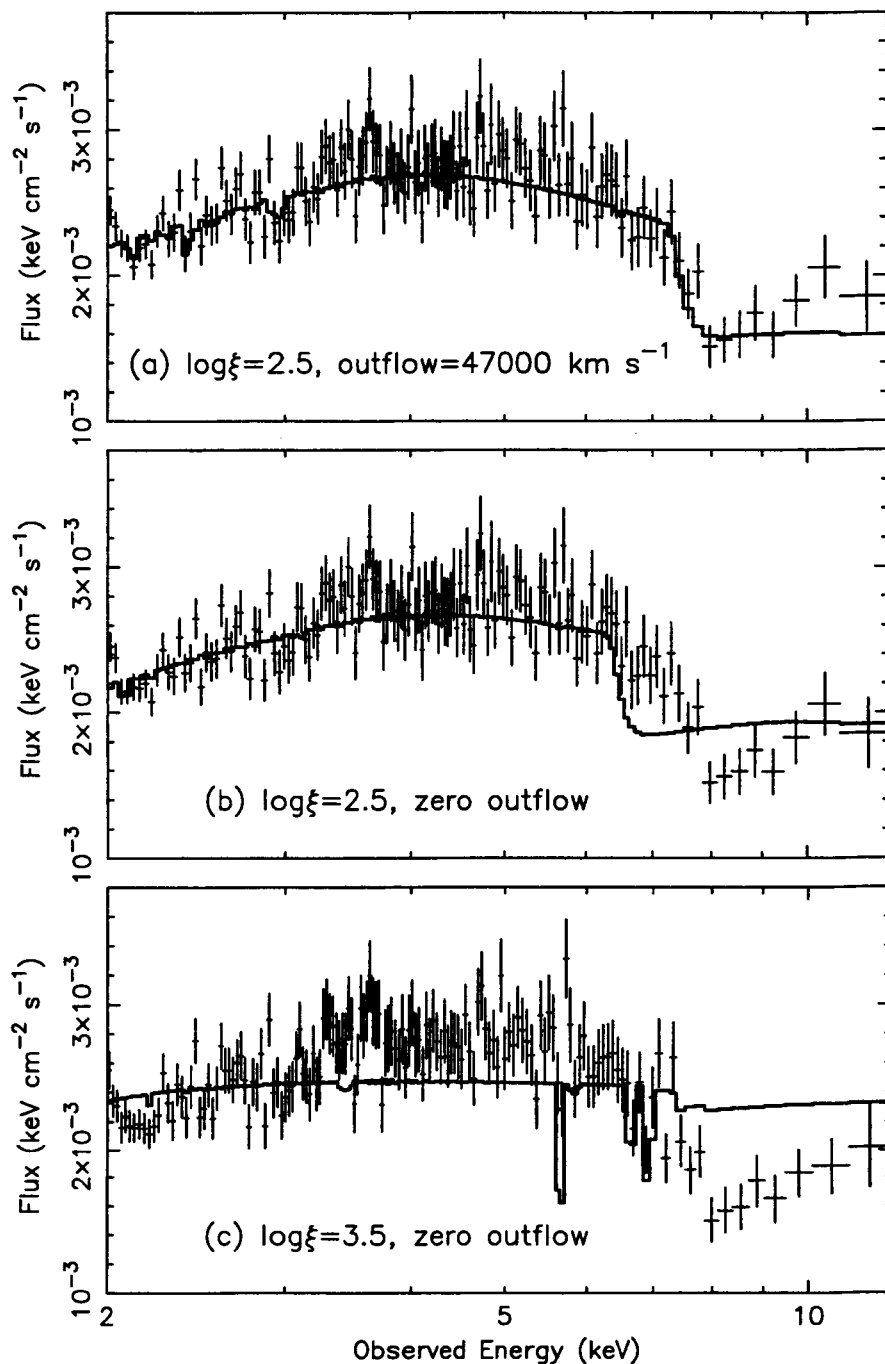


Fig. 2.— Warm absorber fits to the EPIC-pn data of PDS 456 using the XSTAR photoionization code. (a) shows the best fit model (solid line) fitted to the EPIC-pn data (crosses), which requires an outflow velocity of $\sim 50000 \text{ km s}^{-1}$ and an ionization parameter of $\log \xi = 2.5$; (b) shows the same model, but with no outflow velocity, resulting in a significantly worse fit; (c) the same model, but with no outflow and a higher ionization parameter of $\log \xi = 3.5$. At this high ionization the model cannot reproduce the shape of the iron K-shell absorption seen in PDS 456.

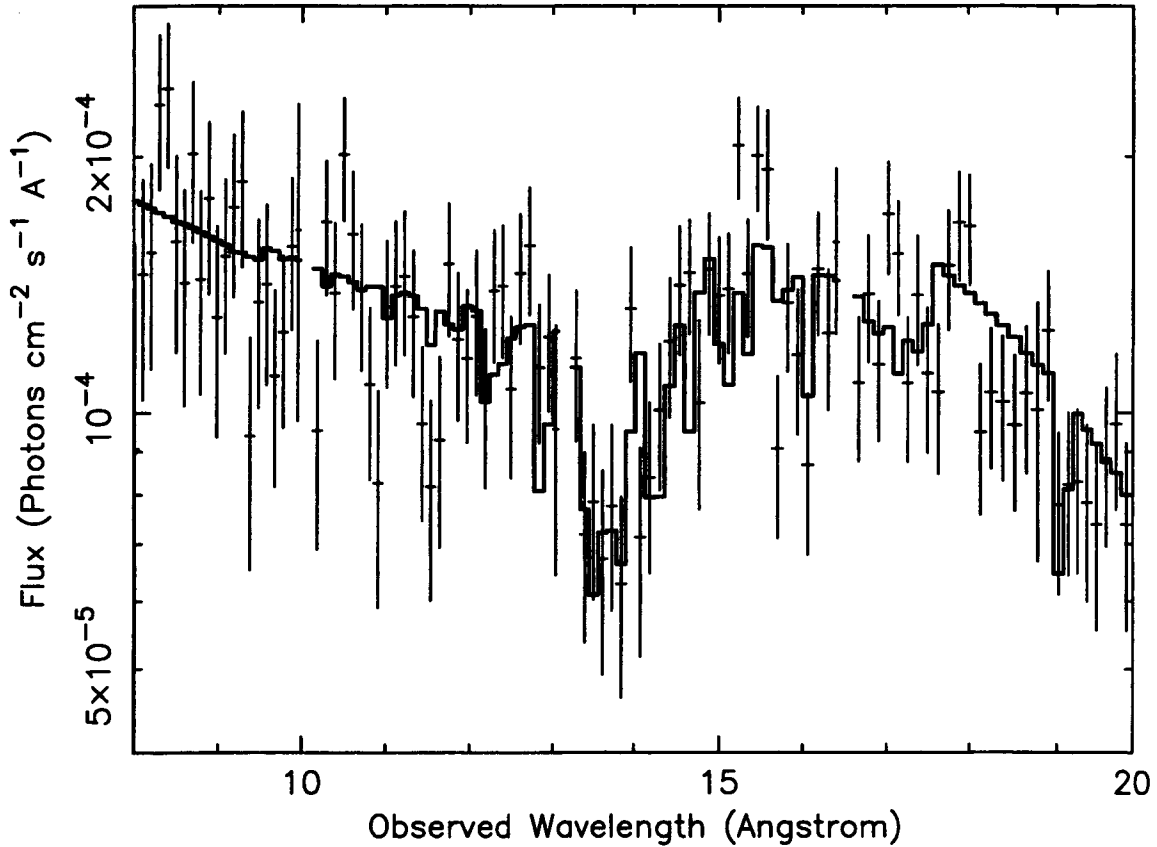


Fig. 3.— XMM-Newton RGS-2 spectrum of PDS 456, the data points are shown as crosses. A strong absorption trough is present at 12–15 Å, observed frame. The best fit photoionization model (solid line) is superimposed on top of the data points, a high outflow velocity of ~ 50000 km s⁻¹ is required for the absorber. Note due to a malfunctioning chip, RGS-1 does not containing data in the 12–15 Å range and thus is not plotted. Most of the opacity of the absorber results from L-shell transistions of iron in the ionization range Fe XVII – Fe XXIV.