Applying STAMP in Accident Analysis¹

Nancy Leveson, Mirna Daouk, Nicolas Dulac, and Karen Marais; MIT, Cambridge, MA, U.S.A.

Keywords: Accident analysis, systems theory models, systems dynamics

Abstract

Accident models play a critical role in accident investigation and analysis. Most traditional models are based on an underlying chain of events. These models, however, have serious limitations when used for complex, socio-technical systems. Previously, Leveson proposed a new accident model (STAMP) based on system theory. In STAMP, the basic concept is not an event but a constraint. This paper shows how STAMP can be applied to accident analysis using three different views or models of the accident process and proposes a notation for describing this process.

Introduction

Most accident investigation and analysis rests on the use of event-chain models, i.e., the accident causation is described as a chain of failure events and human errors that led up to the actual loss event. Such models are limited in their ability to handle system accidents (arising from dysfunctional interactions among components and not just component failures), software-related accidents, complex human decision-making, and system adaptation or migration toward an accident over time [1,2].

In response to the limitation of event chain models, models based on systems theory have been proposed for use in accident analysis (see, for example Rasmussen [3]). STAMP (Systems-Theoretic Accident Modeling and Processes) is one such model that has been recently proposed [2]. Previously, only a description of the theoretical model underlying STAMP has been published. This paper shows how STAMP can be used in accident analysis and suggests notations that might be appropriate for representing and communicating the process leading to the accident.

The next section briefly describes STAMP. Then its application to a complex socio-technical accident is illustrated by applying it to the bacterial contamination of a water system in Walkerton Ontario in May 2000 where 2300 people became ill (in a town of 4800) and seven died [4].

Brief Description of STAMP

Accident models based on system theory consider accidents as arising from the interactions among system components and usually do not specify single causal variables or factors [5]. In STAMP, accidents are conceived as resulting not from component failures, but from inadequate control or enforcement of safety-related constraints on the design, development, and operation of the system. Safety is viewed as a *control problem*: accidents occur when component failures, external disturbances, and/or dysfunctional interactions among system components are not adequately handled. In the Space Shuttle *Challenger*, for example, the O-rings did not adequately control propellant gas release by sealing a tiny gap in the field joint. In the Mars Polar Lander loss, the software did not adequately control the descent speed of the spacecraft—it

,

¹ This research was partially supported by NASA grant NAG2-1843 and NSF ITR grant CCR-0085829.

misinterpreted noise from a Hall effect sensor as an indication the spacecraft had reached the surface of the planet.

Accidents such as these, involving engineering design errors, may in turn stem from inadequate control over the development process, i.e., risk is not adequately managed in the design, implementation, and manufacturing processes. Control is also imposed by the management functions in an organization—the *Challenger* accident involved inadequate controls in the launch-decision process, for example—and by the social and political system within which the organization exists. The role of all of these factors must be considered in accident analysis.

While events reflect the *effects* of dysfunctional interactions and inadequate enforcement of safety constraints, the inadequate control itself is only indirectly reflected by the events—the events are the *result* of the inadequate control. The control structure itself, therefore, must be examined to determine why the controls were inadequate to maintain the constraints on safety behavior and why the events occurred—for example, why the designers arrived at an unsafe design and why management decisions were made to launch despite warnings that it might not be safe to do so.

Systems are viewed, in this approach, as interrelated components that are kept in a state of dynamic equilibrium by feedback loops of information and control. A system is not treated as a static design, but as a dynamic process that is continually adapting to achieve its ends and to react to changes in itself and its environment. The original design must not only enforce appropriate constraints on behavior to ensure safe operation, but it must continue to operate safely as changes and adaptations occur over time. Accidents then are viewed as the result of flawed processes involving interactions among system components, including people, societal and organizational structures, engineering activities, and physical system components.

STAMP is constructed from three basic concepts: constraints, hierarchical levels of control, and process models. These concepts, in turn, give rise to a classification of control flaws that can lead to accidents. Each of these is described very briefly here; for more information see [2].

The basic concept in STAMP is not an event, but a constraint. In systems theory and control theory, systems are viewed as hierarchical structures where each level imposes constraints on the activity of the level below it—that is, constraints or lack of constraints at a higher level allow or control lower-level behavior [6]. Safety-related constraints specify those relationships among system variables that constitute the non-hazardous or safe system states—for example, the power must never be on when the access door to the high-voltage power source is open; pilots in a combat zone must always be able to identify potential targets as hostile or friendly; and the public health system must prevent the exposure of the public to contaminated water.

Instead of viewing accidents as the result of an initiating (root cause) event in a series of events leading to a loss, accidents are viewed as resulting from interaction among components that violate the system safety constraints. The control processes that enforce these constraints must limit system behavior to the safe changes and adaptations implied by the constraints. This definition of accidents fits both classic component failure accidents as well as system accidents.

Besides constraints and hierarchical levels of control, a third basic concept in STAMP is that of process models. Any controller—human or automated—must contain a model of the system being controlled. Accidents, particularly system accidents, frequently result from inconsistencies between the model of the process used by the controllers (both human and automated) and the actual process state; for example, the software does not know the plane is on the ground and raises the landing gear or the pilot thinks a friendly aircraft is hostile and shoots a missile at it.

When there are multiple controllers and decision makers, system accidents may also involve inadequate coordination of control actions and unexpected side effects of decisions or actions, again often the result of inconsistent process models. For example, two controllers may both think the other is making the required control action. Communication plays an important role here. Leplat suggests that accidents are most likely in *boundary* or *overlap* areas two or more controllers control the same process [5].

Starting from this definition of accidents in terms of inadequate control over system development and operations, control flaws can be classified and used during accident analysis or accident prevention activities to assist in identifying all the factors involved in the accident:

1. Inadequate Enforcement of Constraints (Control Actions)

- 1.1 Unidentified hazards
- 1.2 Inappropriate, ineffective, or missing control actions for identified hazards
 - 1.2.1 Design of control algorithm (process) does not enforce constraints
 - Flaw(s) in creation process
 - Process changes without appropriate change in control algorithm (asynchronous evolution)
 - Incorrect modification or adaptation
 - 1.2.2 Process models inconsistent, incomplete, or incorrect (lack of linkup)
 - Flaw(s) in creation process
 - Flaws(s) in updating process (asynchronous evolution)
 - Time lags and measurement inaccuracies not accounted for
 - 1.2.3 Inadequate coordination among controllers and decision makers (boundary and overlap areas)

2. Inadequate Execution of Control Action

- 2.1 Communication flaw
- 2.2 Inadequate actuator operation
- 2.3 Time lag

3. Inadequate or missing feedback

- 3.1 Not provided in system design
- 3.2 Communication flaw
- 3.3 Time lag
- 3.4 Inadequate sensor operation (incorrect or no information provided)

In the rest of this paper, we show how STAMP can be applied to accident analysis using three different views or models of the accident process. A water contamination accident is used as an example.

The Water Contamination Accident

The accident occurred in May 2000 in the small town of Walkerton, Ontario, Canada [4]. Some contaminants, largely E. coli O157:H7 and Campylobacter jejuni entered the Walkerton water system through a well of the Walkerton municipal water system.

The Walkerton water system was operated by the Walkerton Public Utilities Commission (WPUC). Stan Koebel was the WPUC's general manager and his brother Frank its foreman. In May 2000, the water system was supplied by three groundwater sources: Wells 5, 6, and 7. The water pumped from each well was treated with chlorine before entering the distribution system.

The source of the contamination was manure that had been spread on a farm near Well 5. Unusually heavy rains from May 8 to May 12 carried the bacteria to the well. Between May 13

and May 15, Frank Koebel checked Well 5 but did not take measurements of chlorine residuals, although daily checks were supposed to be made. Low chlorine levels are a sign contaminants are overwhelming the disinfectant capacity of the chlorination process. Well 5 was turned off on May 15.

On the morning of May 15, Stan Koebel returned to work after having been away from Walkerton for more than a week. He turned on Well 7, but shortly after doing so, he learned a new chlorinator for Well 7 had not been installed and the well was therefore pumping unchlorinated water directly into the distribution system. He did not turn off the well, but instead allowed it to operate without chlorination until noon on Friday May 19, when the new chlorinator was installed.

On May 15, samples from the Walkerton water distribution system were sent to A&L Labs for testing according to the normal procedure. On May 17, A&L Labs advised Stan Koebel that samples from May 15 tested positive for E. coli and total coliforms. The next day (May 18) the first symptoms of widespread illness appeared in the community. Public inquiries about the water prompted assurances by Stan Koebel that the water was safe. By May 19 the scope of the outbreak had grown, and a pediatrician contacted the local health unit with a suspicion that she was seeing patients with symptoms of E. coli.

The Bruce-Grey-Owen Sound (BGOS) Health Unit (the government unit responsible for public health in the area) began an investigation. In two separate calls placed to Stan Koebel, the health officials were told that the water was ``okay." At that time, Stan Koebel did not disclose the lab results from May 15, but he did start to flush and super-chlorinate the system to try to destroy any contaminants in the water. The chlorine residuals began to recover. Apparently, Mr. Koebel did not disclose the lab results for a combination of two reasons: he did not want to reveal the unsafe practices he had engaged in from May 15-17 (i.e., running Well 7 without chlorination), and he did not understand the serious and potentially fatal consequences of the presence of E. coli in the water system. He continued to flush and super-chlorinate the water through the following weekend, successfully increasing the chlorine residuals. Ironically, it was not the operation of Well 7 without a chlorinator that caused the contamination; the contamination instead entered the system through Well 5 from May 12 until it was shut down on May 15.

On May 20, the first positive test for E. coli infection was reported and the BGOS Health Unit called Stan Koebel twice to determine whether the infection might be linked to the water system. Both times, Stan Koebel reported acceptable chlorine residuals and failed to disclose the adverse test results. The Health Unit assured the public that the water was safe based on the assurances of Mr. Koebel.

That same day, a WPUC employee placed an anonymous call to the Ministry of the Environment (MOE) Spills Action Center, which acts as an emergency call center, reporting the adverse test results from May 15. On contacting Mr. Koebel, the MOE was given an evasive answer and Mr. Koebel still did not reveal that contaminated samples had been found in the water distribution system. The Local Medical Officer was contacted by the health unit, and he took over the investigation. The health unit took their own water samples and delivered them to the Ministry of Health laboratory in London (Ontario) for microbiological testing.

When asked by the MOE for documentation, Stan Koebel finally produced the adverse test results from A&L Laboratory and the daily operating sheets for Wells 5 and 6, but said he could not produce the sheet for Well 7 until the next day. Later, he instructed his brother Frank to revise the Well 7 sheet with the intention of concealing the fact that Well 7 had operated without a

chlorinator. On Tuesday May 23, Stan Koebel provided the altered daily operating sheet to the MOE. That same day, the health unit learned that two of the water samples it had collected on May 21 had tested positive for E. coli.

Without waiting for its own samples to be returned, the BGOS health unit on May 21 had issued a boil water advisory on local radio. About half of Walkerton's residents became aware of the advisory on May 21, with some members of the public still drinking the Walkerton town water as late as May 23. The first person died on May 22, a second on May 23, and two more on May 24. During this time, many children became seriously ill and some victims will probably experience lasting damage to their kidneys as well as other long-term health effects. In all, seven people died and more than 2300 became ill.

Looking only at these proximate events, it appears that this is a simple case of incompetence, negligence, and dishonesty by WPUC employees. In fact, the government argued at the Inquiry that Stan Koebel and the Walkerton PUC were solely responsible for the outbreak and that they were the only ones who could have prevented it. In May 2003, exactly three years after the accident, Stan and Frank Koebel were arrested for their connection to the loss.

A STAMP analysis, however, provides a much more informative and useful understanding of the accident and what might be changed to prevent future repetitions (besides simply firing or arresting the Koebel brothers). In fact, the stage for the accident had been set over a large number of years by actions at all levels of the socio-technical system structure—an example of how complex socio-technical systems can migrate toward an accident. In this case as in many others, degradation in the water safety control structure had occurred over time, without any particular single decision to do so but simply as a series of decisions that moved the public water system slowly toward a state of high risk where any slight error or deviation from the normal could lead to a major accident. Degradation of the safety control structure may be related to asynchronous evolution [5], where one part of a system changes without the related necessary changes in other parts. Changes to subsystems may be carefully designed, but consideration of their effects on other parts of the system, including the control aspects, may be neglected or inadequate. Asynchronous evolution may also occur when one part of a properly designed system deteriorates.

Vicente and Christoffersen [7] have used the Walkerton accident to test the explanatory adequacy of Rasmussen's framework for risk management in a dynamic society [3]. While the Rasmussen approach does add analysis at multiple organizational levels, it does this in essence by adding event chains at each level (physical, system, operator, management, government) with links between the chains. In this paper, we use the same accident to illustrate how a pure systems theory model, i.e., STAMP, can be used to analyze the Walkerton accident and to show how three views or models of the accident can be used to explain it.

The first step in creating a STAMP analysis is to identify the system hazards, the system safety constraints, and the control structure in place to enforce the system safety constraints, as shown in the next section. Each component of the socio-technical control structure will have safety constraints relevant to the particular functions of the component. Together, the safety constraints on all the components must be adequate to enforce the overall system safety constraints.

We show the dynamic aspects of accidents in two ways. The first shows the changes in the static safety control structure over time. These models are essentially a series of static snapshots of the control structure, and they do not show the dynamic processes in effect that led to the changes.

For the latter, we use system dynamics models. At this point in the analysis, it is possible to examine the proximate events and their relationship with the safety control structure.

The third modeling effort provides an overall explanation of the accident. This model contains a summary of the other models: for each of the control components, it shows the inadequate control actions and decisions and the factors (using the STAMP classification shown above) that led to the accident. This final summary model provides the information necessary to make recommendations to prevent future accidents arising from the same inadequate controls over safety.

The Socio-Technical Water Safety Control Structure

Figure 1 shows the basic Ontario water quality safety control structure. For space reasons, we consider only the changes to the safety control structure over time, but a complete root cause analysis of the accident would also need to consider the decisions made during the water system design that contributed to the accident.

The general system hazard related to the accident is public exposure to E. coli or other health-related contaminants through drinking water. This hazard leads to the following system safety constraint:

The safety control structure must prevent exposure of the public to contaminated water.

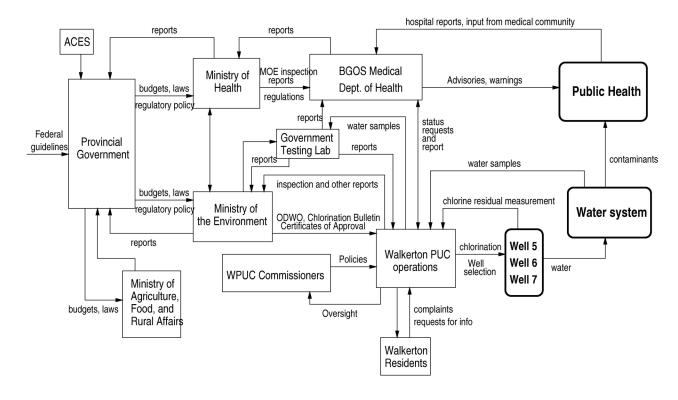
- Water quality must not be compromised.
- Public health measures must reduce risk of exposure if water quality is compromised (e.g., boil water advisories).

These general constraints must be enforced by requirements and constraints on the entire control structure. The Canadian federal government (not shown in the figure) is responsible for establishing a nationwide public health system and ensuring it is operating effectively. Federal guidelines are provided to the provinces, but responsibility for water quality is primarily delegated to the individual provinces.

The Ontario government is responsible for regulating and overseeing the safety of Ontario's drinking water. It does this by providing budgets for the ministries involved, in this case the Ministry of the Environment (MOE), the Ministry of Health (MOH) and the Ministry of Agriculture, Food, and Rural Affairs, and by passing laws and adopting government policies affecting water safety.

The Ministry of Agriculture, Food, and Rural Affairs is responsible for regulating agricultural activities with potential impact on drinking water sources. In fact, there was no watershed protection plan to protect the water system from agricultural runoff. Instead, the Ministry of the Environment was responsible for ensuring that the water systems could not be affected by such runoff.

The Ministry of the Environment (MOE) has primary responsibility for regulating and for enforcing legislation, regulations, and policies that apply to the construction and operation of municipal water systems. Guidelines and objectives are set by the MOE, based on Federal guidelines. They are enforceable through Certificates of Approval issued to public water utilities operators, under the Ontario Water Resources Act. The MOE also had legislative responsibility for building and maintaining water treatment plants.



Safety Requirements and Constraints:

Federal Government

• Establish a nationwide public health system and ensure it is operating effectively.

Provincial Government

- Establish regulatory bodies and codes of responsibilities, authority, and accountability Provide adequate resources to regulatory bodies to carry out their responsibilities. Provide oversight and feedback loops to ensure that provincial regulatory bodies are doing their job adequately. Ensure adequate risk assessment is conducted and effective risk management plans

Ministry of the Environment

- Ensure that those in charge of water supplies are competent to carry out their
- responsibilities.

 Perform inspections and surveillance. Enforce compliance if problems found.

 Perform hazard analyses to identify vulnerabilities and monitor them.

 Perform continual risk evaluation for existing facilities and establish new controls

- Perform continual risk evaluation for schooling and schooling and in execution and in execution and schooling are the execution in execution and operation of municipal water systems.

 Establish certification and training requirements for water system operators.

ACES

· Provide stakeholder and public review and input on ministry standards

Ministry of Health

Ensure adequate procedures exist for notification and risk abatement if water quality is compromised.

Government Water Testing Labs

Provide timely reports on testing results to MOE, PUC, and and Medical Dept. of Health

WPUC Commissioners

· Oversee operations to ensure water quality is not compromised.

WPUC Operations Management

Monitor operations to ensure that sample taking and reporting is accurate and adequate chlorination is being performed.

WPUC Operations

- Measure chlorine residuals.
 Apply adequate doses of cholorine to kill bacteria.

BGOS Medical Department of Health

- Provide oversight of drinking water quality. Follow up on adverse drinking water quality reports. Issue boil water advisories when necessary.

Figure 1 - The Basic Water Safety Control Structure. Lines going into the left of a box are control lines. Lines from or to the top or bottom of a box represent information, feedback, or a physical flow. Rectangles with sharp corners are controllers while rectangles with rounded corners represent plants.

The Ministry of the Environment had two guidelines related to water safety. Note that guidelines, unlike regulations, are not legally binding. The Chlorination Bulletin required water systems to treat well water with sufficient chlorine to inactivate any contaminants in the raw water and to sustain a chlorine residual of 0.5 mg/L of water after 15 minutes of contact time. The Ontario Drinking Water Objectives (ODWO) provided further guidelines on the operation of public water systems, including a requirement for the water testing laboratories, which were almost all government run, to report adverse test results directly to the MOE and to the local Medical Officer of Health (part of the MOH). The Medical Officer of Health could then decide whether to issue a boil water advisory.

The MOE was also responsible for public water system inspections and drinking water surveillance, for setting standards for certification of municipal water systems, and for continuing education requirements for operators to maintain competence as knowledge about water safety increased.

The Ministry of Health supervises local Health Units, in this case, the Bruce-Grey-Owen-Sound (BGOS) Department of Health, run by local Officers of Health in executing their role in protecting public health. The BGOS Medical Dept. of Health receives inputs from various sources, including hospitals, the local medical community, the Ministry of Health, and the WPUC, and in turn is responsible for issuing advisories and alerts if required to protect public health. Upon receiving adverse water quality reports from the government testing labs or the MOE, the local public health inspector in Walkerton would normally contact the WPUC to ensure that follow-up samples were taken and chlorine residuals maintained.

The public water system in Walkerton is run by the Walkerton Public Utilities Commission (WPUC), which operates the wells and is responsible for chlorination and for measurement of chlorine residuals. Oversight of the WPUC is provided by elected WPUC Commissioners. The Commissioners were responsible for establishing and controlling the policies under which the PUC operated, while the general manager (Stan Koebel) and staff were responsible for administering these policies in operating the water facility.

This then is the basic water safety control structure. The next step in the STAMP analysis is to examine the changes in this structure leading to the accident.

Changes in the Safety Control Structure Leading Up to the Accident

The water safety control structure started out with some weaknesses that were mitigated by the presence of other controls. As the other controls weakened or disappeared over time, the entire socio-technical system moved to a state where a small change in the operation of the system or in the environment (in this case, unusually heavy rain) could lead to a tragedy. Almost all the information about the accident that follows is from the official Walkerton Inquiry report [4] or from a magazine article about the tragedy by a local farmer [8]. Where possible the facts in each of these reports were checked with other sources.

Walkerton Well 5 was built in 1978 and issued a Certificate of Approval by the MOE in 1979. Despite potential problems—the groundwater supplying the well was recognized as being vulnerable to surface contamination—no explicit operating conditions were imposed at the time (missing control action). Well 5 was a very shallow well: all of its water was drawn from an area between 5m and 8m below the surface. More significantly, the water was drawn from an area of bedrock, and the shallowness of the soil overburden above the bedrock along with the fractured and porous nature of the bedrock itself made it possible for surface bacteria to make its way to Well 5.

Although the original Certificate of Approval for Well 5 did not include any special operating conditions, over time MOE practices changed (*asynchronous evolution*). By 1992, the MOE had developed a set of model operating conditions for water treatment and monitoring that were routinely attached to new Certificates of Approval for municipal water systems. There was no effort, however, to determine whether such conditions should be attached to existing certificates, such as the one for Well 5 (*missing control action*).

The ODWO was amended in 1994 to require the continuous monitoring of chlorine residuals and turbidity for wells supplied by a groundwater source that was under the direct influence of surface water (as was Walkerton's Well 5). Automatic monitoring and shutoff valves would have mitigated the operational problems at Walkerton and prevented the deaths and illness associated with the E. coli contamination in May 2000 if the requirement had been enforced in existing wells. However, at the time, there was no program or policy to review existing wells to determine whether they met the requirements for continuous monitoring (control action omission). In addition, MOE inspectors were not directed to notify well operators (like the Koebel brothers) of the new requirement nor to assess during inspections if a well required continuous monitoring (missing control action). Stan and Frank Koebel lacked the training and expertise to identify the vulnerability of Well 5 themselves and to understand the resulting need for continuous chlorine residual and turbidity monitors.

Operating conditions should theoretically have been imposed by the municipality, the Walkerton Public Utilities Commissioners, and the manager of the WPUC. The municipality left the operation of the water system to the WPUC (*inadequate control actions*). The WPUC Commissioners, who were elected, became over the years more focused on the finances of the PUC than the operations (*asynchronous evolution*). They had little or no training or knowledge of water system operations or even water quality itself (*inadequate mental models*). Without such knowledge and with their focus on financial issues, they gave all responsibility for operations to the manager of the WPUC (Stan Koebel) and provided no other operational oversight.

The operators of the Walkerton water system did not intentionally put the public at risk. Stan Koebel and the other WPUC employees believed the untreated water was safe and often drank it themselves at the well sites (*inadequate mental models*). Local residents also pressed the WPUC to decrease the amount of chlorine used because they objected to the taste of chlorinated water (*hazardous inputs*, *inadequate control*).

Although Mr. Koebel knew how to operate the water system mechanically, he lacked knowledge about the health risks associated with a failure to properly operate the system and of the importance of following the MOE requirements for treatment and monitoring. This incorrect mental model was reinforced when over the years he received mixed messages from the MOE about the importance of several of its own requirements.

Before 1993, there were no mandatory certification requirements for water system operators or managers. Stan and Frank Koebel were not qualified to hold their positions within the WPUC, but they were certified in 1993 through a grandfathering scheme based solely on experience. They were not required to take a training course or to pass any examinations (*missing and inadequate control actions*).

After the introduction of mandatory certification in 1993, the MOE required 40 hours of training a year for each certified operator. Stan and Frank Koebel did not take the required amount of training, and the training they did take did not adequately address drinking water safety. The

MOE did not focus the training on drinking water safety and did not enforce the training requirements (*missing control action*).

The Koebel brothers and the Walkerton commissioners were not the only ones with inadequate training and knowledge of drinking water safety. Evidence at the Inquiry showed that several environmental officers in the MOE's local office were unaware that E. coli was potentially lethal and their mental models were also incorrect with respect to other matters essential to water safety.

Without regulations or oversight or enforcement of safe operating conditions, and with inadequate mental models of the safety requirements, operating practices have a tendency to change over time in order to optimize a variety of goals that conflict with safety. In the case of Walkerton, this change began almost immediately. The Inquiry report says that many improper operating practices had been going on for years before Stan Koebel became manager. He simply left them in place. These practices, some of which went back 20 years, included misstating the locations at which samples for microbiological testing were taken, operating wells without chlorination, making false entries in daily operating sheets, failing to measure chlorine residuals daily, failing to adequately chlorinate the water, and submitting false annual reports to the MOE (inadequate "actuator" operation, incorrect feedback).

All of these weaknesses in the control over the Walkerton (and other municipalities) water quality might have been mitigated if the source of contamination of the water had been controlled. A weakness in the basic water control structure was the lack of a government watershed and land use policy for agricultural activities that can impact drinking water sources. In fact, at a meeting of the Walkerton town council in November 1978 (when Well 5 was constructed), MOE representatives suggested land use controls for the area around Well 5, but the municipality did not have the legal means to enforce such land use regulations because the government of Ontario had not provided the legal basis for such controls.

Walkerton is at the heart of Ontario's Bruce County, a major farming area. Whereas the existing water quality infrastructure and physical well designs were able to handle the amount of manure produced when farms typically produced 50 or 60 animals at a time, the increase in factory farms (each of which might have 1200 hogs) led to runoff of agricultural contaminants and put pressure on the drinking water quality infrastructure (*asynchronous evolution*). At the time of the accident, the county had a population of only 60,000 people, but had 163,000 beef cattle and 100,000 hogs. A single 1200 hog factory farm can produce as much waste as 60,000 people and the entire animal population in the county at that time produced as much waste as 1.6 million people. This animal waste is spread on the fields adjacent to the farms, which cannot absorb such massive quantities of manure. Contamination of the groundwater and surrounding waterways is the result. At the same time, the spreading of manure had been granted a long-standing exemption from EPA requirements (*inadequate control actions*).

Annual reports of the Environment Commissioner of Ontario for the four years before the Walkerton accident included recommendations that the government create a groundwater strategy. A Health Canada study stated that the cattle counties of Southwestern Ontario, where Walkerton is located, are high-risk areas for E. coli infections. The report pointed out the direct link between cattle density and E. coli infection, and showed that 32 percent of the wells in rural Ontario showed fecal contamination. Dr. Murray McQuigge, the Medical Officer of Health for the BGOS Health Unit (and the man who handled the Walkerton E. coli outbreak) warned in a memo to local authorities that ``poor nutrient management on farms is leading to a degradation of the quality of ground water, streams, and lakes." Nothing was done in response to these warnings (ignored feedback).

The control structure quickly started to degrade even further in effectiveness with the election of a conservative provincial government in 1995. A bias against environmental regulation and red tape led to the elimination of many of the government controls over drinking water quality. A Red Tape Commission was established by the provincial government to minimize reporting and other requirements on government and private industry. At the same time, the government disbanded groups like the Advisory Committee on Environmental Standards (ACES), which reviewed ministry standards including those related to water quality. At the time of the Walkerton contamination, there was no opportunity for stakeholder or public review of the Ontario clean water controls (feedback loops eliminated).

Budget and staff reductions by the conservative government took a major toll on environmental programs and agencies (although budget reductions had started before the election of the new provincial government). The MOE budget was reduced by 42% and 900 of the 2400 staff responsible for monitoring, testing, inspection, and enforcement of environmental regulations were laid off. The official Walkerton Inquiry report concludes that the reductions were not based on an assessment of the requirements to carry out the MOE's statutory requirements nor on any risk assessment of the potential impact on the environment or, in particular on water quality. After the reductions, the Provincial Ombudsman issued a report saying that cutbacks had been so damaging that the government was no longer capable of providing the services that it was mandated to provide. The report was ignored.

In 1996, the Water Sewage Services Improvement Act was passed, which shut down the government water testing laboratories, downloaded control of provincially owned water and sewage plants to the municipalities, eliminated funding for municipal water utilities, and ended the provincial Drinking Water Surveillance Program, under which the MOE had monitored drinking water across the province (controls and feedback loops eliminated).

The ODWO directed testing labs to report any indications of unsafe water quality to the MOE and to the local Medical Officer Of Health. The latter would then decide whether to issue a boil water advisory. When government labs conducted all of the routine drinking water tests for municipal water systems throughout the province, it was acceptable to keep the notification protocol in the form of a guideline under the ODWO rather than a legally enforceable law or regulation. However, the privatization of water testing and the exit of government labs from this duty in 1996 made the use of guidelines ineffective in ensuring necessary reporting would occur. At the time, private environmental labs were not regulated by the government. No criteria were established to govern the quality of testing or the qualifications or experience of private lab personnel, and no provisions were made for licensing, inspection, or auditing of private labs by the government (*inadequate controls*). In addition, the government did not implement any program to monitor the effect of privatization on the notification procedures followed whenever adverse test results were found (*inadequate control algorithm and missing feedback loop*).

At the time of privatization in 1996, the MOE sent a guidance document to those municipalities that requested it. The document strongly recommended that a municipality include in any contract with a private lab a clause specifying that the laboratory directly notify the MOE and the local Medical Officer of Health about adverse test results. There is no evidence that the Walkerton PUC either requested or received this document (*communication flaw*).

After laboratory testing services for municipalities were assumed by the private sector in 1996, the MOH Health Unit for the Walkerton area sought assurances from the MOE's local office that the Health Unit would continue to be notified of all adverse water quality results relating to

community water systems. It received that assurance, both in correspondence and at a meeting of representatives from the two agencies.

In 1997, the Minister of Health took the unusual step of writing to the Minister of the Environment requesting that legislation be amended to ensure that the proper authorities would be notified of adverse water test results. The Minister of the Environment declined to propose legislation, indicating that the ODWO dealt with the issue. On several occasions, officials in the MOH and the MOE expressed concerns about failures to report adverse test results to local Medical Officers of Health in accordance with the ODWO protocol. But the anti-regulatory culture and the existence of the Red Tape Commission discouraged any proposals to make notification legally binding on the operators or municipal water systems and private labs.

The testing laboratory used by Walkerton in May 2000, A&L Canada Laboratories East, was unaware of the notification guideline in the ODWO (communication flaw). In fact, they considered test results to be confidential and thus improper to send to anyone but the client, in this case, the WPUC manager Stan Koebel (incorrect process model). The MOE had no mechanism for informing private laboratories of the existing guidelines for reporting adverse results to the MOE (missing control channel).

Another important impact of the 1996 law was a reduction in the MOE water system inspection program (*degradation of feedback loop*). The cutbacks at the MOE negatively impacted the number of inspections, although the inspection program had other deficiencies as well.

The MOE inspected the Walkerton water system in 1991, 1995, and 1998. At the time of the inspections, problems existed relating to water safety. Inspectors identified some of them, but unfortunately two of the most significant problems—the vulnerability of Well 5 to surface contamination and the improper chlorination and monitoring practices of the PUC—were not detected (*inadequate actuator operation*). Information about the vulnerability of Well 5 was available in MOE files, but inspectors were not directed to look at relevant information about the security of water sources and the archived information was not easy to find (*inadequate control algorithm*). Information about the second problem, improper chlorination and monitoring practices of the WPUC, was there to be seen in the operating records maintained by the WPUC. The Inquiry report concludes that a proper examination of the daily operating sheets would have disclosed the problem. However, the inspectors were not instructed to carry out a thorough review of operating records (*inadequate control*).

The 1998 inspection report did show there had been problems with the water supply for years: detection of E. coli in treated water with increasing frequency, chlorine residuals in treated water at less than the required 0.5 mg/L, non-compliance with minimum bacteriological sampling requirements, and not maintaining proper training records.

The MOE outlined improvements that should be made, but desperately short of inspection staff and faced with small water systems across the province that were not meeting standards, it never scheduled a follow-up inspection to see if the improvements were in fact being carried out (inadequate control, missing feedback loop). The Inquiry report suggests that the use of guidelines rather than regulations had an impact here. The report states that had the Walkerton PUC been found to be in non-compliance with a legally enforceable regulation, as opposed to a guideline, it is more likely that the MOE would have taken stronger measures to ensure compliance—such as the use of further inspections, the issuance of a Director's Order (which would have required the WPUC to comply with the requirements for treatment and monitoring), or enforcement proceedings. The lack of any follow-up or enforcement efforts may have led the

Koebel brothers to believe the recommendations were not very important, even to the MOE (flawed mental model).

The WPUC Commissioners received a copy of the 1998 inspection report but did nothing beyond asking for an explanation from Stan Koebel and accepting his word that he would correct the deficient practices (*inadequate control*). They never followed up to make sure he did (*missing feedback*).

The mayor of Walkerton and the municipality also received the report but they assumed the WPUC would take care of the problems. When the local Walkerton public health inspector read the report, he filed it, assuming that the MOE would ensure that the problems identified were properly addressed. Note the *coordination problems* here in an area of *overlapping control*. Both the MOE and the local public health inspector should have followed up on the 1998 inspection report, but there was no written protocol instructing the public health inspector on how to respond to adverse water quality reports or inspection reports. The MOE also lacked such protocols. The Province's water safety control structure had clearly become ineffective.

A final important change in the safety control structure involved the drinking water surveillance program in which the MOE monitored drinking water across the province. In 1996, the Provincial government dropped E. coli testing from its Drinking Water Surveillance Program. The next year, the Drinking Water Surveillance Program was shut down entirely (*feedback loop eliminated*). At the same time, the provincial government directed MOE staff not to enforce dozens of environmental laws and regulations still on the books (*control algorithms eliminated*). Farm operators, in particular, were to be treated with understanding if they were discovered to be in violation of livestock and waste-water regulations. By June, 1998, the Walkerton town council was concerned enough about the situation to send a letter directly to the Premier (Mike Harris), appealing for the province to resume testing of municipal water. There was no reply.

MOE officials warned the government that closing the water testing program would endanger public health. Their concerns were dismissed. In 1997, senior MOE officials drafted another memo that the government *did* heed. This memo warned that cutbacks had impaired the Ministry's ability to enforce environmental regulations to the point that the Ministry could be exposed to lawsuits for negligence if and when an environmental accident occurred. In response, the Provincial government called a meeting of the Ministry staff to discuss how to protect itself from liability, and it passed a Bill ("The Environmental Approvals Improvement Act") that, among other things, prohibited legal action against the government by anyone adversely affected by the Environment Minister's failure to apply environmental regulations and guidelines.

Many other groups warned senior government officials, ministers, and the Cabinet of the danger of what it was doing, such as reducing inspections and not making the notification guidelines into regulations. The warnings were ignored. Environmental groups prepared briefs. The Provincial Auditor, in his annual reports, criticized the MOE for deficient monitoring of groundwater resources and for failing to audit small water plants across the province. The International Joint Commission expressed its concerns about Ontario's neglect of water quality issues, and the Environmental Commissioner of Ontario warned that the government was compromising environmental protection, pointing specifically to the testing of drinking water as an area of concern.

In January 2000 (three months before the Walkerton accident), staff at the MOE's Water Policy Branch submitted a report to the Provincial government warning that "Not monitoring drinking water quality is a serious concern for the Ministry in view of its mandate to protect public health."

The report stated that a number of smaller municipalities were not up to the job of monitoring the quality of their drinking water. It further warned that because of the privatization of the testing labs, there was no longer a mechanism to ensure that the MOE and the local Medical Officer of Health were informed if problems were detected in local water systems. The Provincial government ignored the report.

The warnings were not limited to groups or individuals. Many adverse water quality reports had been received from Walkerton between 1995 and 1998. During the mid to late 1990s, there were clear indications that the water quality was deteriorating. In 1996, for example, hundreds of people in Collingswood (a town near Walkerton) became ill after cryptosporidium (a parasite linked to animal feces) contaminated the drinking water. Nobody died, but it should have acted as a warning that the water safety control structure had degraded. Between January and April of 2000 (the months just prior to the May E. coli outbreak), the lab that tested Walkerton's water repeatedly detected coliform bacteria—an indication that surface water was getting into the water supply. The lab notified the MOE on five separate occasions. The MOE in turn phoned the WPUC, was assured the problems were being fixed, and let it go at that (inadequate control). The MOE failed to inform the Medical Officer of Health, as by law it was required to do (communication flaw). One of the reasons for the delay in issuing a boil water advisory when the symptoms of E. coli contamination started to appear in Walkerton was that the latest report in the local Health Unit's files of any problems with the water was over two years old (incorrect mental model). In May 2000, Walkerton changed its testing lab to A&L Canada who, as noted above, did not know about the reporting guidelines.

The Walkerton Inquiry report notes that the decisions to remove the water safety controls in Ontario or to reduce their enforcement were taken without an assessment of the risks or the preparation of a risk management plan. The report says there was evidence that those at the most senior levels of government who were responsible for the decisions considered the risks to be manageable, but there was no evidence that the specific risks were properly assessed or addressed.

All of these changes in the Ontario water safety control structure over time led to the modified control structure shown in Figure 2. One thing to notice in comparing Figure 1 and Figure 2 is the disappearance of many of the feedback loops. When the models are shown on a computer, graphics can be used to illustrate and assist in understanding the changes in the control structure over time.

Dynamic Process Model

As we have seen, the system's defenses or safety controls may degrade over time due to changes in the behavior of the components of the safety control loop. The reasons for the migration of the system toward a state of higher risk will be system specific and can be quite complex. In contrast to the usually simple and direct relationships represented in event chain accident models, most accidents in complex systems involve relationships between events and human actions that are highly non-linear, involving multiple feedback loops. The analysis or prevention of these accidents therefore requires an understanding not only of the static structure of the system (the *structural complexity*) and of the changes to this structure over time (the structural *dynamics*), but also the dynamics behind these changes (the *behavioral* or *dynamic complexity*). The previous section presented an approach to describing and analyzing the static safety control structure and how to use that to describe the changes to that structure that occur over time. This section presents a way to model and understand the dynamic processes behind the changes to the static

control structure and *why* it changed over time, potentially leading to ineffective controls and unsafe or hazardous states.

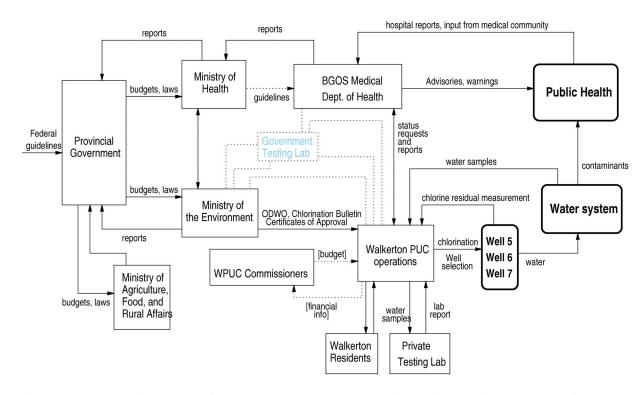


Figure 2 - The Basic Water Safety Control Structure at the Time of the Accident. Dotted lines represent communication, control, or feedback channels that had disappeared or become ineffective.

The approach proposed uses the modeling techniques of system dynamics. The field of system dynamics, created at MIT in the 1950's by Jay Forrester, is designed to help decision makers learn about the structure and dynamics of complex systems, to design high leverage policies for sustained improvement, and to catalyze successful implementation and change. Drawing on engineering control theory and the modern theory of nonlinear dynamical systems, system dynamics involves the development of formal models and simulators to capture complex dynamics and to create an environment for organizational learning and policy design.

These ideas are particularly relevant when analyzing system accidents. The world is dynamic, evolving, and interconnected, but we tend to make decisions using mental models that are static, narrow, and reductionist. Decisions that might appear to have no effect on safety—or even appear to be beneficial—may in fact degrade safety and increase risk. Using system dynamics, one can, for example, understand and predict instances of policy resistance or the tendency for well-intentioned interventions to be defeated by the response of the system to the intervention itself. A companion paper submitted to this workshop presents archetypical system dynamic models often associated with accidents.

Figure 3 shows a system dynamics model for the Walkerton accident. The basic structures in the model are variables, stocks (represented by rectangles), and flows (double arrows into and out of stocks). Lines with arrows between the structures represent causality links, with a positive

polarity meaning that a change in the original variable leads to a change in the same direction in the target variable. Similarly, a negative polarity means that a change in the original variable leads to a change in the opposite direction of the target variable. Double lines across a link represent a delay. Delays introduce the potential for instabilities in the system.

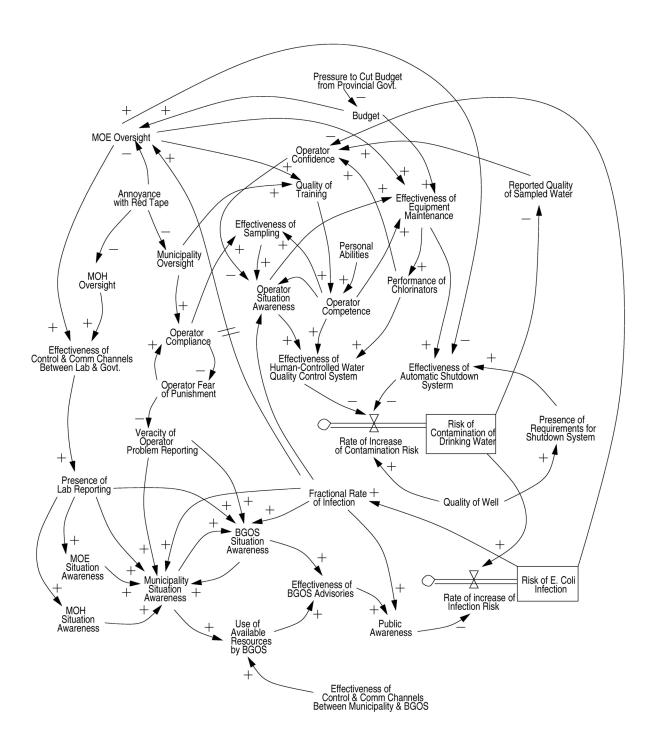


Figure 3 - A Systems Dynamics Model for the Walkerton Water Contamination Accident

Modeling the entire system dynamics is usually impractical. The challenge is to choose relevant subsystems and model them appropriately for the intended purpose. STAMP provides the guidance for determining what to model when the goal is risk management. In the example provided, we focused primarily on the organizational factors, excluding the physical processes allowing the mixing of manure with the source water. Depending on the scope or purpose of the model, different processes could be added or removed.

In complex systems, all dynamics, despite their complexity, arise from two types of feedback loops [9]: positive (reinforcing) and negative (balancing). In system dynamics terms, degradation over time of the safety control structure, as represented by reinforcing loops, would lead inevitably to an accident, but there are balancing loops, such as regulation and oversight that control those changes. In Ontario, as feedback and monitoring controls were reduced, the mental model of the central government leaders and the ministries responsible for water quality about the current state of the water system became increasingly divorced from reality. A belief that the water quality controls were in better shape than they actually were led to disregarding warnings and continued reduction in what were regarded as unnecessary regulation and red tape.

Accidents occur when the balancing loops do not adequately overcome the influences degrading the safety controls. Understanding why this degradation occurred (why risk increased) is an important part of understanding why the accident occurred and learning how to prevent repetitions in the future, i.e. how to set up more effective safety control structures. It is also an important part of identifying when the socio-technical system is moving toward a state of unacceptable risk.

Our Walkerton model includes a number of exogenous variables (pressure to reduce the size of government and cut budgets, attempts to reduce business and government red tape, etc.) that act as levers on the behaviors of the system. When these variables are changed without any consideration of the dynamics of the system being modeled, the effectiveness of the safety control structure can deteriorate progressively, with few if any visible signs. For instance, the attempts to reduce red tape decreased the oversight of the ministries and municipalities. This decrease in oversight in turn had a negative effect on the control and communication channels between the government and the laboratories performing water quality analyses. Eventually, the laboratories stopped reporting the results of the tests. Because of this lack of reporting, the Walkerton municipality was much slower to realize that the water was contaminated, leading to a delay in the mobilization of the resources needed to deal with the contamination, and the effectiveness of the advisories issued was thus greatly diminished, increasing the risk of infection in the population.

Accident investigations often end with blame being assigned to particular individuals, often influenced by legal or political factors. The system dynamics models, on the other hand, can show how the attitude and behavior of individuals is greatly affected by the rest of the system and how and why such behavior may change over time. For instance, operator competence depends on the quality of training, which increases with government oversight but may decrease over time without such oversight due to competing pressures. An operator's fear of punishment, which in this case led Stan Koebel to lie about the adverse water quality test reports, is balanced by compliance with existing rules and regulations. This compliance, in turn, is directly influenced by the extent of government oversight and by the government's response to similar behavior in the past.

Note that even though the STAMP analysis of the Walkerton water system contamination provided thus far has not yet even gotten to the point where most accident investigations start—

the proximate events to the loss—it is clear that the system was in a state where the risk of an accident was very high and a lot of different scenarios (or triggers) could have led to a tragedy. Most of the information required to understand the reasons for this accident (or at least the context in which it happened and why it was likely to occur) are outside the usual proximate chain of events used to describe the cause of an accident and to identify a "root cause."

Summary Accident Analysis (Causal Analysis)

At this point it is now possible to show the proximate events and see how they combined with the inadequate safety control structure at the time to lead to the Walkerton E. coli contamination. A STAMP analysis interprets the events not in terms of a causal chain but in terms of the implications and feedback relationships on the safety control structure. For space reasons, we will not repeat a description of the events nor show them on the control structure.

The final model, the summary accident analysis, consists of a description of the inadequate control actions by each of the components in the water safety control structure and the reasons for these actions using the accident factors in STAMP (e.g., flawed mental models, lack of coordination among controllers, inadequate control algorithms or inadequate execution of acceptable control algorithms, missing feedback loops, etc.). The Appendix contains the final accident analysis model for the Walkerton accident.

The final accident summary, along with the systems dynamics model, provides the information necessary for devising recommendations and changes that do not simply fix symptoms but eliminate the root causes (the inadequate control structure) of the accident. Despite the government's argument that the accident was solely due to actions by Stan Koebel and the WPUC, after the accident many recommendations and changes were made to fix the problems noted here including establishing regulatory requirements for agricultural activities with potential impacts on drinking water sources, updating of standards and technology, improving current practices in setting standards, establishing legally enforceable regulations rather than guidelines, requiring mandatory training for all water system operators and requiring grandfathered operators to pass certification examinations within two years, developing a curriculum for operator training and mandatory training requirements specifically emphasizing water quality and safety issues, adopting a province-wide drinking water policy and a Safe Drinking Water Act, strictly enforcing drinking water regulations, and committing sufficient resources (financial and otherwise) to enable the MOE to play their role effectively.

Conclusions and Future Work

The Walkerton Inquiry report did an excellent job, which is why the information was available to create the STAMP models. Most accident reports do not dig as deeply into the root causes of the accident. STAMP was developed to assist in determining what questions should be asked during investigations to maximize the learning process.

The use of a systems-theoretic accident model like STAMP does not lead to identifying single causal factors or variables. It will thus not be terribly satisfying to those focused on finding someone or something to blame. It does, however, a much better job than chain of events models in providing information about the changes that are needed to prevent accidents in the future, particularly changes to the organizational structure and to engineering design, manufacturing, and operations.

Our future goals are to add more sophisticated human error and decision making models to STAMP, to apply the model to hazard analysis and accident prevention, and to explore the implications for new approaches to risk assessment and risk management. We are also working on tool support for graphically displaying and animating the models (including simulating the system dynamics models) and for providing assistance in creating them.

References

- 1. Leveson, Nancy G. (1995) Safeware: System Safety and Computers, Addison-Wesley.
- 2. Leveson, Nancy G. (2003) A New Accident Model for Engineering Safer Systems, to appear in *Safety Science*, Elsevier Science Ltd.
- 3. Rasmussen, Jens (1997) Risk Management in a Dynamic Society: A Modeling Problem, *Safety Science*, Vol. 27, No. 2/3, Elsevier Science Ltd., pp. 183–213.
- 4. O'Connor, Dennis R. (2002) Report of the Walkerton Inquiry, Ontario Ministry of the Attorney General.
- 5. Leplat, Jacques (1987) Occupational Accident Research and Systems Approach, in Jens Rasmussen, Keith Duncan, and Jacques Leplat (eds.) New Technology and Human Error, John Wiley & Sons, New York, pp. 181–191.
- 6. Checkland, Peter (1981) Systems *Thinking, Systems Practice*, John Wiley & Sons, New York.
- 7. Vicente, Kim and Christoffersen, K. (2003) The Walkerton E. coli Outbreak: A Test of Rasmussen's Framework for Risk Management in a Dynamic Society, *Theoretical Issues in Ergonomics Science*, in press.
- 8. Diemer, Ulli (2000) The Poisonous Legacy of Ontario's Environment Cutbacks, *Canada Dimension Magazine*, July-August
- 9. Sterman, John (2000) Business Dynamics, Mc-Graw Hill.

Biographies

Nancy Leveson, MIT; Cambridge, MA, U.S.A.; telephone +1.617.258.0505; <u>leveson@mit.edu</u>; Dr. Leveson is Professor of Aeronautics and Astronautics and also Professor of Engineering Systems at MIT.

Mirna Daouk, MIT; Cambridge, MA, U.S.A.; <u>daouk@mit.edu</u>; Ms. Daouk is a Ph.D. student at MIT in the Department of Aeronautics and Astronautics.

Nicolas Dulac, MIT; Cambridge, MA, U.S.A.; telephone +1.617.258.0505; <u>ndulac@mit.edu</u>; Mr. Dulac is a Ph.D. student at MIT in the Department of Aeronautics and Astronautics

Karen Marais, MIT; Cambridge, MA, U.S.A.; telephone +1.617.258.0505; <u>karenm@mit.edu</u>; Ms. Marais is a doctoral candidate at MIT in the Department of Aeronautics and Astronautics.

APPENDIX -Summary of Accident Causal Factors

Provincial Government

Safety Requirements and Constraints:

- Establish regulatory bodies and codes of responsibilities, authority, and accountability for the province.
 Provide adequate resources to regulatory bodies to carry out their responsibilities.
 Provide oversight and feedback loops to ensure that provincial regulatory bodies are doing their job adequately.
 Ensure adequate risk assessment is conducted and effective risk management plan is in place.
- Enact legislation to protect water quality.

Context in Which Decisions Made:

- Anti-regulatory culture.
- Efforts to reduce red tape

Inadequate Control Actions:

- No risk assessment or risk management plan created to determine extent of known risks, whether risks should be assumed, and if assumed,
- whether they could be managed.

 Privatized laboratory testing of drinking water without requiring labs to notify MOE and health authorities of adverse test results.

 (Privatizing without establishing adequate governmental oversight)

 Relied on guidelines rather than legally enforceable regulations.
- No regulatory requirements for agricultural activities that create impacts on drinking water sources.
- Spreading of manure exempted from EPA requirements for Certificates of Approval
- Water Sewage Services Improvement Act ended provincial Drinking Water Surveillance program
- No accreditation of water testing labs (no criteria established to govern quality of testing personnel, no provisions for licensing, inspection, or auditing by government). Disbanded ACES.
- Ignored warnings about deteriorating water quality.
- No law to legislate requirements for drinking water standards, reporting requirements, and infrastructure funding
- Environmental controls systematically removed or negated.

No monitoring or feedback channels established to evaluate impact of changes

Ministry of the Environment

Safety Requirements and Constraints:

- Ensure those in charge of water supplies are competent to carry out their responsibilities. Perform inspections and enforce compliance if problems found.

 Perform hazard analyses to provide information about where vulnerabilities are and monitor them.
- Perform continual risk evaluation of existing facilities and establish new controls if necessary.
- Establish criteria for determining whether a well is at risk.
- Establish feedback channels for adverse test results. Provide multiple paths so that dysfunctional paths cannot prevent reporting.
- Enforce legislation, regulations, and policies applying to construction and operation of municipal water systems.
- Establish certification and training requirements for water system operators.

Context in Which Decisions Made:

- Critical information about history of known vulnerable water sources not easily accessible.
- Budget cuts and staff reductions

Inadequate Control Actions:

- No legally enforceable measures taken to ensure that concerns identified in inspections are addressed. Weak response to repeated violations uncovered in periodic inspections.
- Relied on voluntary compliance with regulations and guidelines.
- No systematic review of existing certificates of approval to determine if conditions should be added for continuous monitoring.

- Did not retroactively apply new approvals program to older facilities when procedures changed in 1992.

 Did not require continuous monitoring of existing facilities when ODWO amended in 1994.

 MOE inspectors not directed to assess existing wells during inspections.

 MOE inspectors not provided with criteria for determining whether a given well was at risk. Not directed to examine daily operating sheets. Inadequate inspections and improperly structured and administered inspection program.
- Approval of Well 5 without attaching operating conditions or special monitoring or inspection requirements
- Approval of well a will obtain a tataching operating continuous of special monitoring of inspection requirements.

 No followup on inspection reports noting serious deficiencies.

 Did not inform Walkerton Medical Officer of Health about adverse test results in January to April 2000 as required to do. Private labs not informed about reporting guidelines.

 No certification or training requirements for grandfathered operators.

 No enforcement of continuing training requirements.

 Inadequate training of MOE personnel.

Mental Model Flaws:

- Incorrect model of state of compliance with water quality regulations and guidelines.
- Several local MOE personnel did not know E. coli could be fatal.

Feedback:

Did not monitor effects of privatization on reporting of adverse test results.

Coordination:

Neither MOE nor MOH took responsibility for enacting notification legislation.

Ministry of Health

Safety Requirements and Constraints:

Ensure adequate procedures exist for notification and risk abatement if water quality is compromised.

Inadequate Control Actions:

No written protocol provided to local public health inspector on how to respond to adverse water quality or inspection reports.

Local (BGOS) Medical Dept. of Health

Safety Requirements and Constraints:

- Provide oversight of drinking water quality. Follow up on adverse drinking water quality reports. Issue boil water and other advisories if public health at risk.

Context in Which Decisions Made:

- Most recent water quality reports over 2 years old.
- Illness surfacing in communities outside Walkerton
- E. coli most commonly spread through meat.

Inadequate Control Actions:

- Advisory delayed.
- Advisory should have been more widely disseminated.
 Public health inspector did not follow up on 1998 Walkerton inspection report.

Mental Model Flaws:

- Thought were receiving adverse water quality reports after privatization. Unaware of reports of E. coli linked to treated water source.
- Thought Stan Koebel was relaying the truth.

Coordination:

Assumed MOE was ensuring inspection report problems were resolved.

A&L Canada Laboratories

Safety Requirements and Constraints:

Provide timely and accurate reports on testing results to MOE, WPUC, and Medical Dept. of Health (MOH)

Inadequate Control Actions:

• Did not follow provincial guidelines and inform MOE and MOH of adverse test results.

Mental Model Flaws:

- Did not know about reporting guidelines; Considered results to be proprietary.

WPUC Commissioners

Safety Requirements and Constraints:

Oversee operations to ensure water quality is not compromised.

Context in Which Decisions Made:

- Elected officials
- No training or educational requirements.

Inadequate Control Actions:

- Relied on Stan Koebel to identify and resolve any concerns related to operation of the water supply. Did not monitor to ensure problems fixed. Did not establish, oversee, nor enforce policies and practices for operating the Walkerton public water system. Concentrated only on financial matters.

Mental Model Flaws:

- Little knowledge of water safety and operation of system.; Unaware of improper treatment and monitoring practices of WPUC operators.

Walkerton PUC Operations Management

Safety Requirements and Constraints:

- Monitor operations to ensure that sample taking and reporting is accurate and adequate chlorination is being performed.
- Keep accurate records.
- Update knowledge as required.

Context in Which Decisions Made:

- Complaints by citizens about chlorine taste in drinking water.
- Improper activities were established practice for 20 years.
- Lacked adequate training and expertise.

Inadequate Control Actions:

- Inadequate monitoring and supervision of operations
- Adverse test results not reported when asked.
- Problems discovered during inspections not rectified. Inadequate response after first symptoms in community
- Did not maintain proper training or operations records.

Mental Model Flaws:

- Believed sources for water system were generally safe. Thought untreated water safe to drink.
- Did not understand health risks posed by underchlorinated water.
- Did not understand risks of bacterial contaminants like E. coli.
- Did not believe guidelines were a high priority.

Local Operations

Safety Requirements and Constraints:

- Apply adequate doses of chlorine to kill bacteria. Measure chlorine residuals.

Context in Which Decisions Made:

Lacked adequate training.

Inadequate Control Actions:

- Did not measure chlorine residuals on most days. Only started measuring in 1998. Made fictitious entires for residuals in daily operating sheets.
- Misstated locations from which samples had been collected.
- Did not use adequate doses of chlorine.
- Did not take measurements of chlorine residuals for Well 5 between May 13 and May 15 (after symptoms of problems appeared).
- Operated Well 7 without a chllorinator.

Mental Model Flaws:

- Inadequate training led to inadequate understanding of job responsibilities.
- Thought convenience was acceptable basis for sampling.

Physical Process

Context: Greatly increased farm operations. Well 7 Well 5 Design Flaw: **Design Flaw:** Shallow location No chlorinator installed Fractured and porous bedrock provides route from surface to aquifer Minimal overburden provides little natural filtration Unusually heavy rains transport manure spread on fields Farm