

# Improved Design Formulae for Buckling of Orthotropic Plates under Combined Loading

Paul M. Weaver<sup>1</sup>

*University of Bristol, Bristol, England BS8 1TR, United Kingdom*

Michael P. Nemeth<sup>2</sup>

*NASA Langley Research Center, Hampton, VA, 23681-2199*

**Simple, accurate buckling interaction formulae are presented for long orthotropic plates with either simply supported or clamped longitudinal edges and under combined loading that are suitable for design studies. The loads include 1) combined uniaxial compression (or tension) and shear, 2) combined pure inplane bending and 3) shear and combined uniaxial compression (or tension) and pure inplane bending. The interaction formulae are the results of detailed regression analysis of buckling data obtained from a very accurate Rayleigh-Ritz method.**

## Nomenclature

$D_{ij}$	=	flexural stiffnesses of classical laminated-plate theory
$R_i$	=	critical load ratio or critical ratio of buckling coefficients
$K$	=	buckling coefficient
$N_x$	=	axial compression stress resultant
$N_{xy}$	=	shear stress resultant
$N_b$	=	stress resultant for maximum axial compression under bending
$\beta$	=	nondimensional orthotropic material parameter defined by Eq. (6)
$\delta, \gamma$	=	nondimensional flexural anisotropy parameters defined by Eq. (9)

subscripts

$x, b, s$  = axial compression, bending or shear, respectively

$i$  =  $x, b$  or  $s$

superscripts

$m$  = exponent in interaction formula

## I. Overview

There remains a need for utilizing materials more efficiently in aircraft and spacecraft. For example, a small (e.g. 1%) weight saving for a wing skin material provides significant fuel savings over the lifetime of the aircraft. Similarly, the cost of placing structural weight in orbit is approximately \$10,000/lb. For structural members that are stiffness critical, the use of laminated-composite structures and the development of the corresponding refined buckling design formulae may possibly lead to significant weight savings. One structural member that is common in many aerospace structures is the flat plate. Often, for laminated-composite plates subjected to combined loads, buckling interaction data, and simple design formulae, do not exist and these members are designed by using the interaction formulae for isotropic plates.<sup>1-3</sup> This approach, when overly conservative, leads to a significant weight penalty. In contrast, when this approach is nonconservative, a significant impact to schedule may result. In this

---

<sup>1</sup> Reader, ACCIS, Department of Aerospace Engineering, Queen's Building 2.39, University Walk. Member

<sup>2</sup> Senior Research Engineer, Structural Mechanics and Concepts Branch, Mail Stop 190, Associate Fellow

paper, a first step toward refined buckling interaction formulae for laminated-composite plates is presented. Specifically, refined buckling interaction formulae that have been obtained by using an accurate Rayleigh-Ritz analysis, and recently obtained bounds on the stiffness properties of composite materials, are presented for long orthotropic rectangular plates subjected to combined loads. It is important to note that results for long plates are applicable to plates of finite length for which the length-to-width ratio is approximately  $> 3$ . For some cases, results for long plates provide a meaningful lower bound to the well-known buckling curves for finite-length plates that are plotted as a function of the length-to-width ratio. As such, the results presented herein are of practical importance. The combined-load cases include uniaxial compression (or tension) and shear (Fig. 1), pure bending and shear (Fig. 2), and uniform compression (or tension) and pure bending (Fig. 3). The results presented indicate the possibilities for significant weight savings. A description of the analysis and highlights of the key results are presented subsequently.

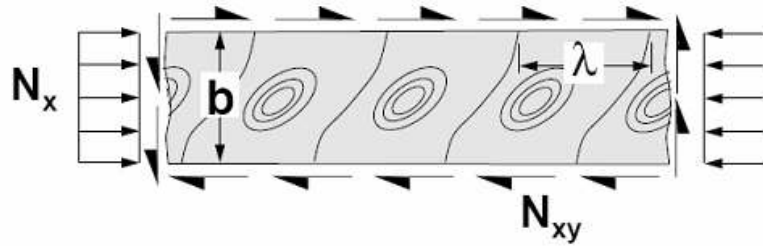
## II. Background

Regarding combined uniaxial tension or compression and shear loads, the following interaction formula was derived by Chwalla<sup>4</sup> and also independently by Stowell and Schwartz<sup>5</sup>

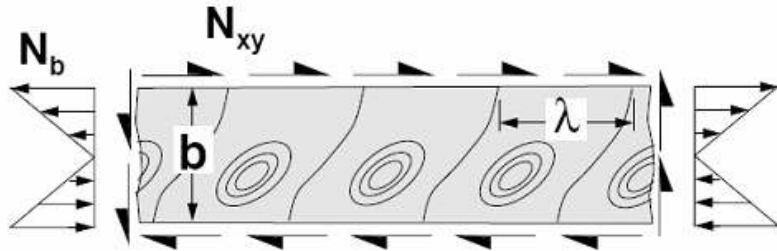
$$R_x + R_s^2 \leq 1 \quad (1)$$

for long isotropic plates. In this equation, and others that follow herein,  $R$  represents the ratio of critical load for the combined-loading state to critical value of the corresponding load acting alone. The subscripts  $x$  and  $s$  refer to the axial and shear load, respectively. Stowell and Schwartz used an energy method to compute buckling coefficients for long isotropic plates and found that Eq. (1) gives excellent correlation, to within 1%, with their numerical results. In addition, this excellent correlation was obtained for simply supported and clamped boundary conditions. However, they found increasingly worse correlation for progressively increasing axial tension. These findings have been confirmed in the current work.

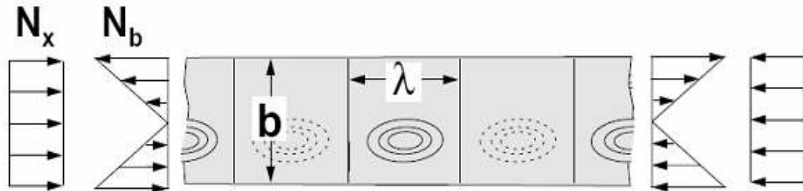
Timoshenko,<sup>6</sup> Way,<sup>7</sup> and Johnson and Buchert<sup>8</sup> produced buckling data for long isotropic plates subjected to combined pure inplane bending and shear loads. The first two authors presented their results with the interaction formula



**Figure 1. Buckle pattern of long orthotropic plate under combined axial compression and shear loads.**



**Figure 2. Buckle pattern of long orthotropic plate under combined pure inplane bending and shear loads.**



**Figure 3. Buckle pattern of long orthotropic plate under combined axial compression and pure inplane bending loads.**

$$R_b^2 + R_s^2 \leq 1 \quad (2)$$

where the subscript  $b$  refers to pure inplane bending. These authors claim Eq. (2) gives acceptable accuracy for both simply supported and clamped boundary conditions. This claim was assessed in the present study and it was found that Eq. (2) gives a conservative estimate of buckling load to within an accuracy of 20% for isotropic plates. Because Johnson and Buchert presented their results as buckling-coefficient charts, the accuracy is difficult to assess.

For the case of combined uniaxial tension or compression and pure inplane bending loads, Noel<sup>9</sup> produced buckling-coefficient design charts whilst Stüssi et. al.<sup>10</sup> presented their results as

$$R_x + R_b^2 \leq 1 \quad (3)$$

The accuracy of Eq. (3) was also assessed in the present study for long isotropic plates with simply supported or clamped boundary conditions. For axial compression loads, the accuracy of Eq. (3) is within 2% of the corresponding analysis results obtained in the present study, but for progressively larger axial tension loads Eqn. (3) becomes increasingly conservative and may underestimate buckling loads by 10%.

It is relevant to note that the three buckling interaction formulae, Eqs. (1-3), fit the general form

$$\sum_{i=1}^n R_i^{m_i} \leq 1 \quad (4)$$

where  $i$  represents a particular loading component,  $n$  is the number of different loading components, and the index on the exponent  $m$  indicates that it is a function of loading type. Although Eq. (4) has been applied in an empirical fashion to approximate the buckling response under combined loading, there is some underlying theoretical foundation for its use. Equation (4) has its roots in Dunkerley's formula<sup>11</sup> and indeed simplifies to this formula when  $m_i = 1$  for all loading types. Dunkerley empirically derived his expression to obtain the overall natural frequency of a system of vibrating entities. Dunkerley's formula was later shown to provide a theoretical lower bound on overall natural frequency by Jeffcott.<sup>12</sup> The interaction formulae for natural frequencies were later applied to the buckling of flat plates under combined loading.<sup>4-10</sup> Furthermore, Murray<sup>13</sup> showed that Eq. (4), with  $m_i = 1$ , provides a lower bound to the buckling load of a long, flat, isotropic plate under combined loading. This conclusion was based upon prior work by Schaeffer<sup>14</sup> who had shown that the response surface, defined in terms of  $R_i$  ratios for an isotropic plate, is convex. As such, one might expect  $m_i > 1$  to provide a better correlation with buckling response because a response surface with greater convexity is created. In contrast, values of  $m_i < 1$  provide a concave response surface.

The empirical formulae presented in Eqs. (1-3) were derived by curve fitting numerical data for isotropic plates. The current work focuses on establishing values for the exponent  $m_i$  in Eq. (4) for long orthotropic plates, where  $m_i > 1$ , in a similar manner. In particular, a general form for the interaction formula given by

$$R_x^{m_x} + R_b^{m_b} + R_s^{m_s} \leq 1 \quad (5)$$

was investigated in which any two permutations of the three loading components previously described were considered. To be useful in design, equations such as Eqs. (1-5) must be validated across the feasible design space. This type of validation does not appear to have been done for plates made of laminated-composite materials.

Recently, buckling formulae were presented for long orthotropic plates subjected to each single component of the combined-loading cases considered herein and with simply supported or clamped boundary conditions.<sup>15</sup> It was shown that the buckling coefficients are a monotonically increasing function of one nondimensional parameter,  $\beta$ , given by

$$\beta = \frac{(D_{12} + 2D_{66})}{(D_{11}D_{22})^{1/2}} \quad (6)$$

where  $D_{ij}$  are flexural stiffnesses of classical laminated-plate theory. It was further shown that  $\beta$  has a well-defined range of values given by

$$-1 < \beta < 3 \quad (7)$$

with the further limitation that  $\beta > 0$  for presently known material systems. Generally,  $\beta$  takes its smallest values for cross-ply laminates and its maximum value for angle-ply laminates with 45-deg ply angles. Also,  $\beta = 1$  for isotropic materials and monotonically approaches  $\beta = 1$  for quasi-isotropic lay-ups as the number of plies increases.<sup>16</sup> Therefore, it is possible to produce validated interaction formulae, of the type indicated in Eq. (4), for a broad class of laminated plates by curve fitting results from numerical buckling analyses over the range  $0 < \beta < 3$ .

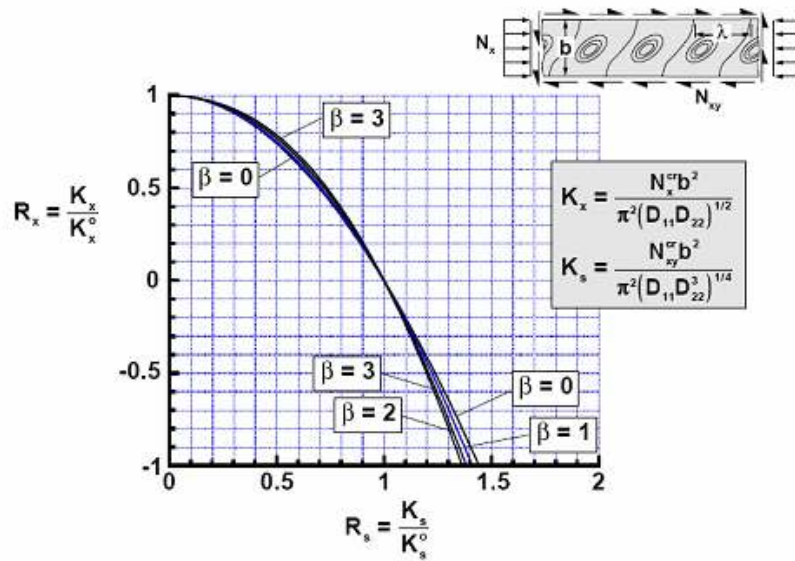


Figure 4. Generic buckling interaction curves for long orthotropic plates subjected to uniaxial compression or tension and shear loads.

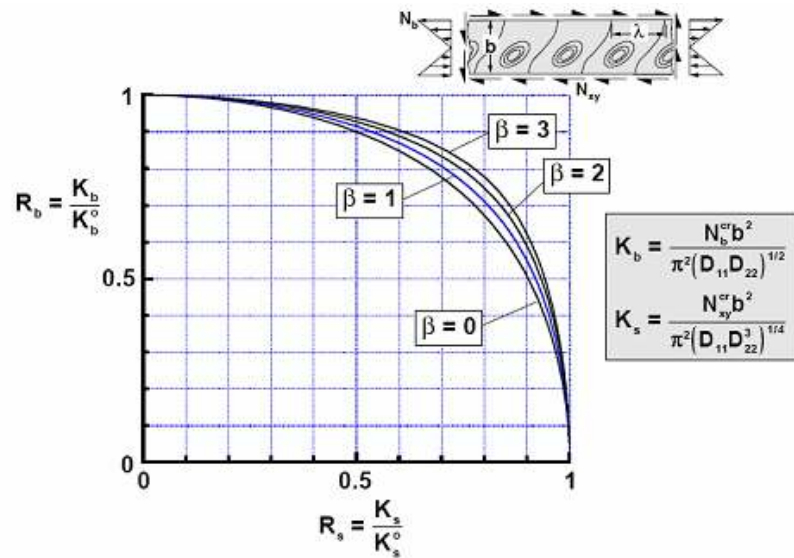


Figure 5. Generic buckling interaction curves for long orthotropic plates subjected to pure inplane bending and shear loads.

### III. Approach and Discussion of Results

The approach used in the present paper to obtain buckling interaction formulae for infinitely long orthotropic plates is based on the fact that the buckling coefficients are functions of only  $\beta$  and the particular loading and boundary conditions. This fact is illustrated in Figs. 4, 5, and 6 for plates subjected to axial compression or tension and shear, pure inplane bending and shear, and axial compression or tension and pure inplane bending loads, respectively. The results shown in these figures were obtained by using the nondimensional Rayleigh-Ritz method for infinitely long anisotropic plates developed and used extensively by Nemeth.<sup>16-22</sup> The ordinate and abscissa values in each of Figs. 4-6 correspond to ratios of the buckling coefficients. Buckling coefficients with the superscript “o” correspond to values associated with the implied single-component loading condition. The negative values of the buckling coefficient ratios shown in Figs. 4 and 6 correspond to axial tension loads. Four curves are shown in each figure that correspond to values of  $\beta = 0, 1, 2$ , and 3. In addition, it is noted that only two quadrants of the buckling response are shown in Figs. 4 and 6 because of symmetry of the buckling response of orthotropic plates under reversal of shear and pure inplane bending loads. Similarly, only one quadrant of the response is shown in Fig. 5. Points on and to the left of each curve correspond to stable equilibrium configurations.

The results in Figs. 4-6 indicate that the buckling interaction curves vary with  $\beta$  for each combined loading case considered, as expected. The greatest variation is exhibited by the plates subjected to pure inplane bending and shear loads and the least variation occurs for combined compression or tension and pure inplane bending. Overall, the results in these figures led to use of the general buckling interaction formula given by Eq. (5), except with each exponent being a different linear function of the nondimensional parameter  $\beta$ . A linear function for each exponent was used to provide the simplest function that fits the analytical results to within a practical 5% difference. Furthermore, the exponents chosen were required to degenerate to the interaction formulae for long isotropic plates given by Eqs. (1-3). Finally, expressions for the exponents  $m_x$ ,  $m_b$ , and  $m_s$  were determined by a least squares fit to the numerical solutions obtained by using the nondimensional Rayleigh-Ritz method. Sample results obtained in the present study are shown in Figs. 7-9 for simply supported plates with  $\beta = 3, 2, 1$  and 0. The thick solid line in these figures correspond to the numerical solutions obtained by using the nondimensional Rayleigh-Ritz method and the thin solid line with the circular symbols represent the corresponding curve fit. Dashed lines in the figures represent the corresponding isotropic-plate solution described previously herein and are included to illustrate potential pitfalls of their application to laminated-composite plates.

As a result of the studies used to obtain Figs. 7-9, the following interaction formulae were derived

$$\begin{aligned} R_x + R_s^{1.9+0.1\beta} &\leq 1 \\ R_b^{\frac{13.8+\beta}{6}} + R_s^{\frac{12+\beta}{6}} &\leq 1 \\ R_x + R_b^2 &\leq 1 \end{aligned} \quad (8)$$

The formulae have been found to be valid for long orthotropic plates with either simply supported or clamped edge conditions. It is demonstrated in Figs. 7-9 that the existing isotropic interaction formulae may be up to 20% conservative for combined compression and shear loads and that for combined pure inplane bending and shear loads the degree of conservatism may be 25%. The modified interaction formulae, developed herein, show accuracies to within 5% of the Rayleigh-Ritz method, irrespective of loading combination, material system, or lay-up. However, the case of axial tension or compression and pure inplane bending loads exhibits very little variation with orthotropy and, as a result, the formula for isotropic plates is sufficient for this loading case.

The formulae given by Eqs. (7) may also be applicable to symmetrically laminated-composite plates for which anisotropies associated with coupling between membrane and bending action (characterized by the [B] matrix) and coupling between pure bending and twisting action (characterized by  $D_{16}$  and  $D_{26}$ ) are negligible. It has been shown in Refs. 16-22 that the importance of neglecting flexural anisotropy on the buckling of long plates can be assessed by using the nondimensional parameters

$$\delta = \frac{D_{26}}{\sqrt[4]{D_{11}D_{22}^3}}, \gamma = \frac{D_{16}}{\sqrt[4]{D_{11}^3D_{22}}} \text{ and } \beta = \frac{D_{12} + 2D_{66}}{\sqrt{D_{11}D_{22}}}. \quad (9)$$

However, the results presented in Refs. 16-22 indicate that the importance of neglecting flexural anisotropy also depends substantially on loading conditions and boundary conditions. As a result, specific values of  $\delta$  and  $\gamma$ , defined by Eq. (9), for which Eqs. (8) remain valid requires an in-depth study that is beyond the scope of the present paper.

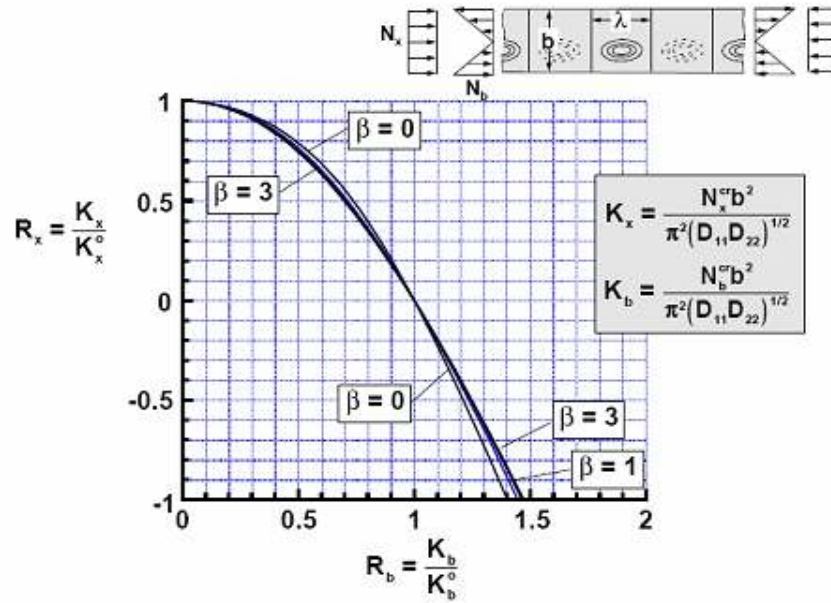

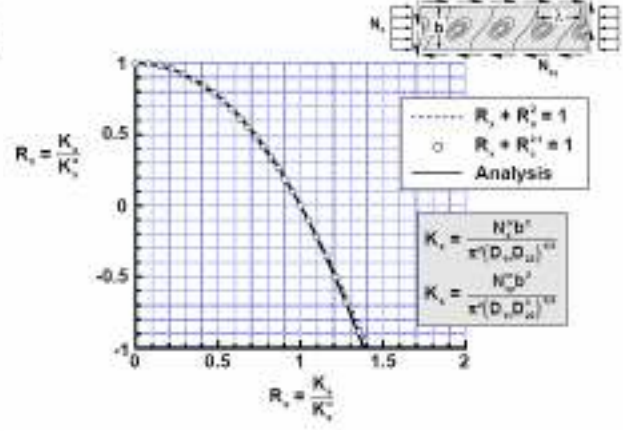


Figure 6. Generic buckling interaction curves for long orthotropic plates subjected to uniaxial compression or tension and pure inplane bending loads.

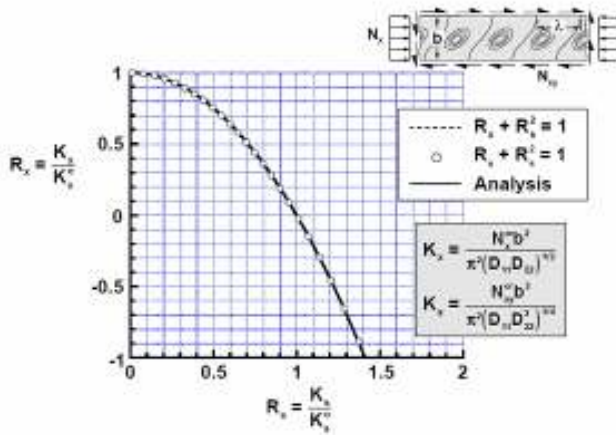
$\beta=3$



$\beta=2$



$\beta=1$



$\beta=0$

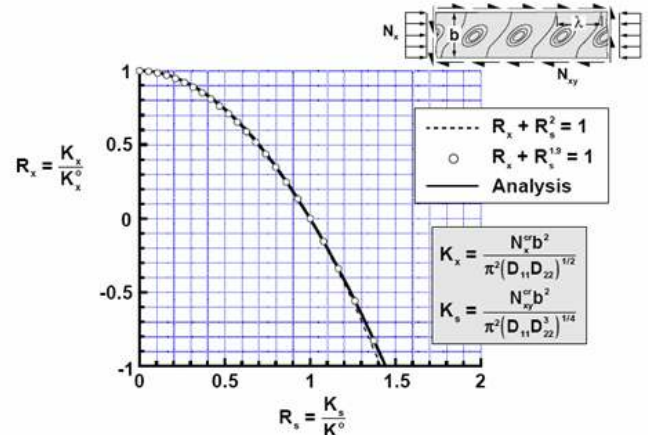


Figure 7. Curve fit of generic buckling interaction curve for long simply supported orthotropic plates with  $\beta=3, 2, 1$  and  $0$  and subjected to uniaxial compression or tension and shear loads.



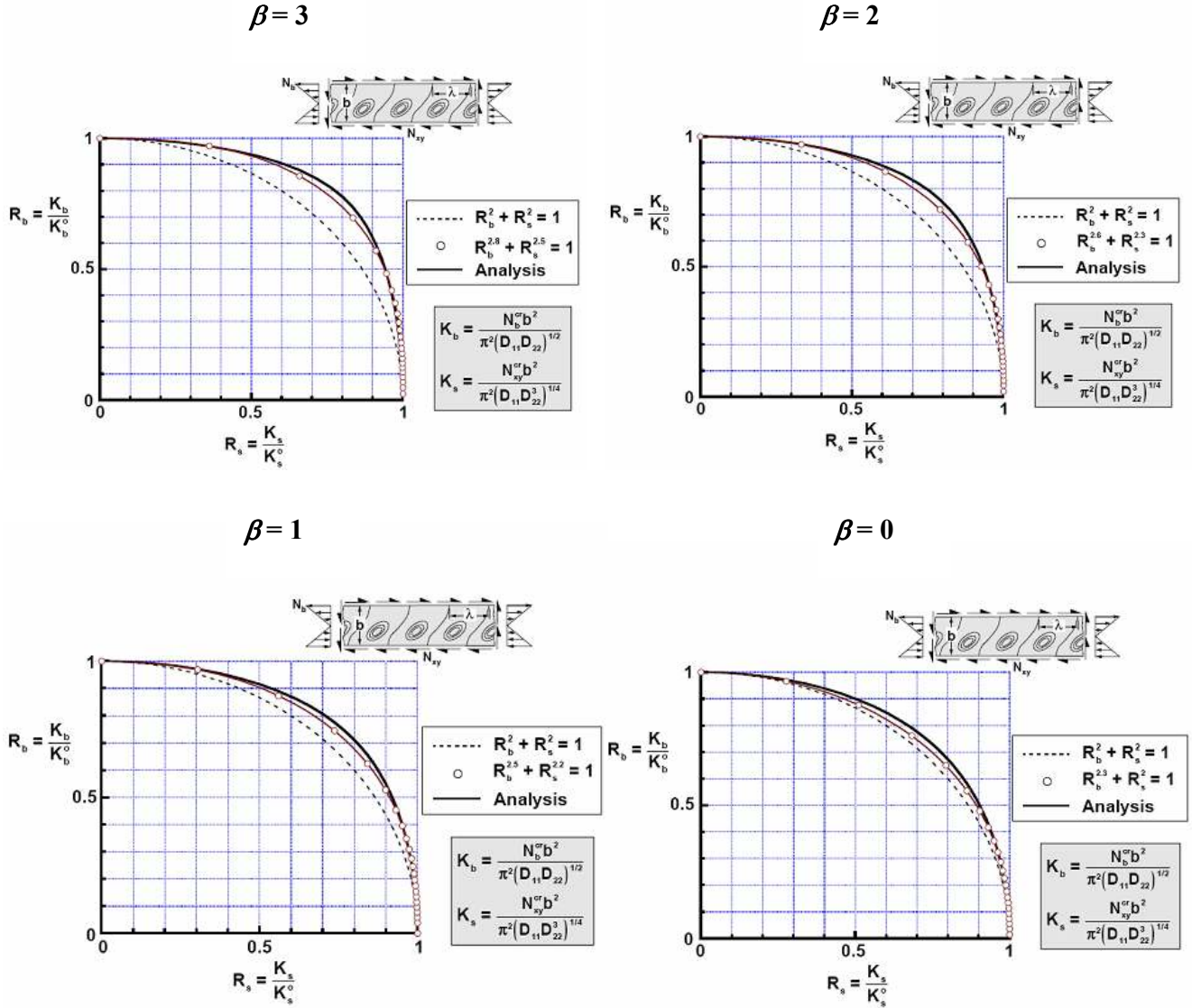


Figure 8. Curve fit of generic buckling interaction curve for long simply supported orthotropic plates with  $\beta = 3, 2, 1$  and  $0$  and subjected to pure inplane bending loads and shear loads.



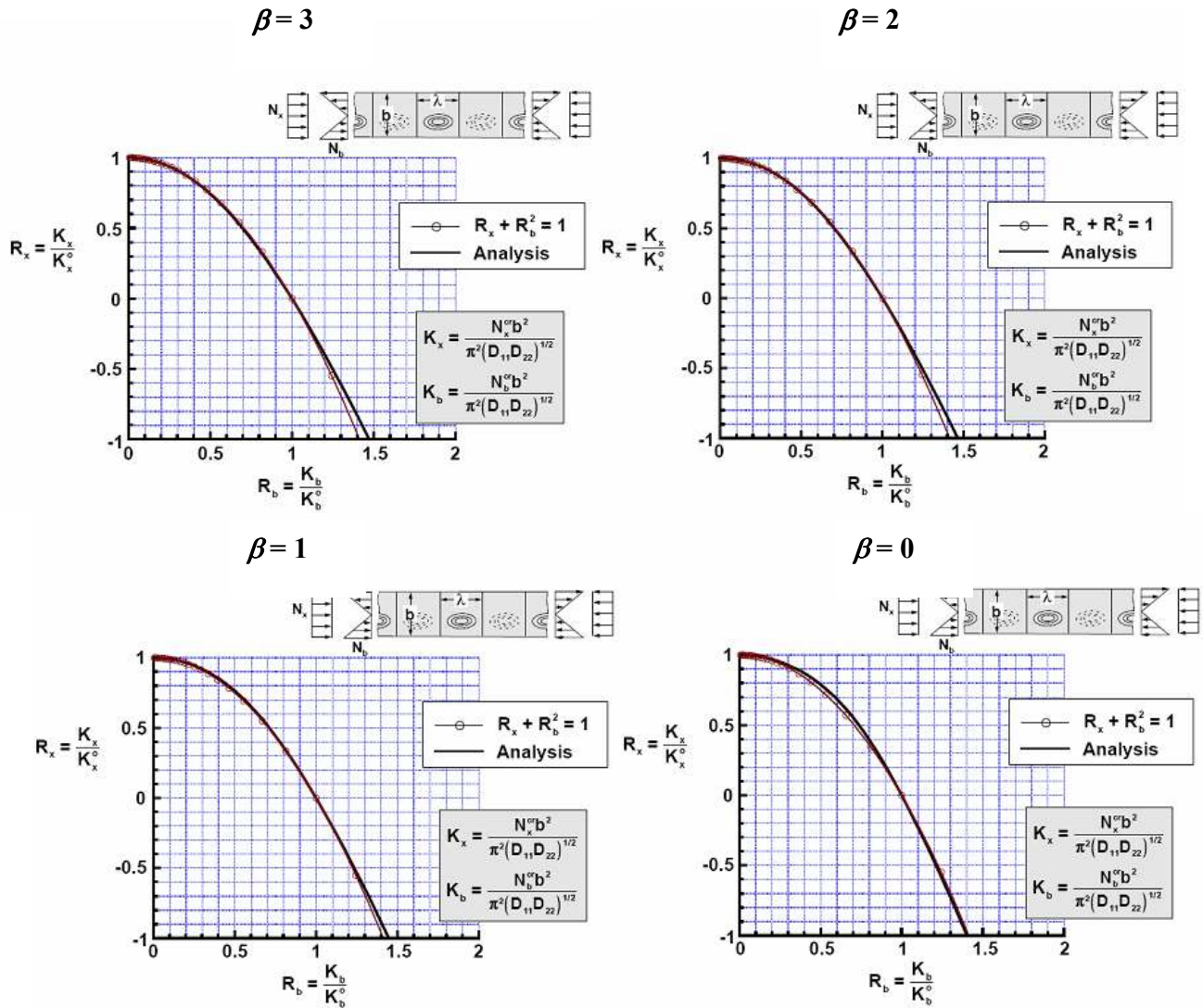


Figure 9. Curve fit of generic buckling interaction curve for long simply supported orthotropic plates with  $\beta = 3, 2, 1$  and  $0$  and subjected to uniaxial compression (or tension) loads and pure inplane bending loads.

#### IV. Conclusion

Buckling interaction formulae have been derived for long orthotropic plates with simply supported or clamped edges and subjected to combined loading. Loading combinations include uniaxial tension or compression and shear, pure inplane bending and shear, and uniaxial tension or compression and pure inplane bending loads. These new formulae are an extension of the well-known formulae for isotropic plates that are sometimes applied erroneously to orthotropic and more general symmetrically laminated composite plates. The results demonstrate the accuracy of the new formulae, compared with highly accurate results obtained by using a Rayleigh-Ritz analysis method. As such, the new formulae will facilitate high-quality rapid design and optimization studies, and should be of great interest to designers and engineers.

#### References

- <sup>1</sup>Gerard, G. and Becker, H., "Handbook of Structural Stability, Part I-Buckling of Flat Plates", NACA TN 3781, 1957.
- <sup>2</sup>Bulson, P.S. The Stability of Flat Plates, Elsevier, New York, 1969.
- <sup>3</sup>Lekhnitskii, S. G. Anisotropic Plates, Gordon and Breach, 1968.
- <sup>4</sup>Chwalla, E. "Beitrag zur Stabilitätstheorie des Stegbleches vollwandiger Trager", Der Stahlbau, 9, 1936, pp. 161-166.
- <sup>5</sup>Stowell, E. Z. And Schwartz, E. B. "Critical Stress for an Infinitely Long Plate with Elastically Restrained Edges under Combined Shear and Direct Stress", NACA WR-L-340, 1943.
- <sup>6</sup>Timoshenko, S.P. "Stability of Webs of Plate Girders", Engineering ,238, 1935, p. 207.
- <sup>7</sup>Way, S. "Stability of Rectangular Plates under Shear and Bending Forces", Journal of Applied Mechanics, 3, No. 4 Dec 1936, p A.131.
- <sup>8</sup>Johnson Jr., A. E. and Buchert, K. P. "Critical Combinations of Bending, Shear and Transverse Compressive Stresses for Buckling of Infinitely Long Flat Plates, NACA TN 2536, 1951.
- <sup>9</sup>Noel, R. G. "Elastic Stability of Simply Supported Flat Rectangular Plates under Critical Combinations of Longitudinal Compression, and Lateral Compression". J. Aero. Sci. 19 (12), Dec. 1952, pp. 829-834.
- <sup>10</sup>Stüssi, F., Kollbrunner, C. F. and Wanzensried, H. "Ausbeulen rechteckiger Platten unter Druck, Biegung un Druck mit Biegung". Mitt. Nr .26 aus Inst. Baustatik, E.T.H. Zurich. Leeman, Zurich, 1953.
- <sup>11</sup>Dunkerley, S. "On the Whirling and Vibration of Shafts", Phil. Trans. Roy. Soc. Lon. Part A, 185, 1894, pp. 279-360.
- <sup>12</sup>Jeffcott, H. H. "The Periods of Lateral Vibration of Loaded Shafts. The Rational Derivation of Dunkerley's Empirical Rule for Determining Whirling Speeds", Pro. Roy. Soc. Lon. Series A, 95 (666), 1918, pp. 106-115.
- <sup>13</sup>Murray, N.W. Introduction to the Theory of Thin-Walled Structures, Clarendon Press, Oxford, 1984.
- <sup>14</sup>Schaefer, H. "Beitrag zur Berechnung des kleinsten Eigenwertes eindimensionaler Eigenwertprobleme", Zeitsch. Fur angew. Math. Mech., Heft 14, 1934, p. 367.
- <sup>15</sup>Weaver, P. M. and Nemeth, P.M. "Bounds on Flexural Properties and Buckling Response for Symmetrically Laminated Composite Plates", to be published by J. of Eng. Mech., Nov 2007.
- <sup>16</sup>Nemeth, M. P., "Buckling Behavior of Long Symmetrically Laminated Plates Subjected to Combined Loadings," NASA TP 3195, Washington DC, May 1992.
- <sup>17</sup>Nemeth, M. P., "Importance of Anisotropy on Buckling of Composite-Loaded Symmetric Composites Plates," AIAA Journal 24(11), 1986, p. 1831.
- <sup>18</sup>Nemeth, M. P., "Buckling of Symmetrically Laminated Plates with Compression, Shear, and In-Plane Bending," AIAA Journal 30(12), 1992, pp. 2959-2965.
- <sup>19</sup>Nemeth, M. P., "Buckling Behavior of Long Anisotropic Plates Subjected to Combined Loads," NASA TP 3568, Washington DC, November 1995.
- <sup>20</sup>Nemeth, M. P., "Buckling Behavior of Long Symmetrically Laminated Plates Subjected to Shear and Linearly Varying Axial Edge Loads," NASA TP 3659, Washington DC, July 1997.
- <sup>21</sup>Nemeth, M. P., "Buckling Behavior of Long Anisotropic Plates Subjected to Fully Restrained Thermal Expansion," NASA TP-2003-212131, Washington DC, February 2003.
- <sup>22</sup>Nemeth, M. P., "Buckling Behavior of Long Anisotropic Plates Subjected to Restrained Thermal Expansion and Mechanical Loads," Journal of Thermal Stresses 23, 2000, pp. 873-916.