

Laser Sounder for Global Measurement of CO₂ Concentrations in the Troposphere from Space

Haris Riris, James B. Abshire, Graham Allan*, Xiaoli Sun, S. Randy Kawa, Jian-Ping Mao**, Mark Stephen, Emily Wilson, Michael A. Krainak

NASA-Goddard Space Flight Center Science and Technology Directorates
Codes 690, 610, and 554, Greenbelt MD 20771

James.Abshire@gsfc.nasa.gov

*Sigma Space Inc., NASA Goddard Code 694, Greenbelt MD 20771

** - RSIS Inc. 1651 Old Meadow Road McLean VA 22102

Abstract: We report progress in assessing the feasibility of a new satellite-based laser-sounding instrument to measure CO₂ concentrations in the lower troposphere from space.

INTRODUCTION

CO₂ measurements from ice cores show that atmospheric CO₂ concentrations are higher now than they have been in the past 400,000 years. It is becoming increasingly important to understand the nature and processes of the CO₂ sinks, on a global scale, in order to make predictions of future atmospheric composition. Accurate measurements of tropospheric CO₂ abundance with global-coverage, 300 km spatial and monthly temporal resolution are needed to quantify processes that regulate CO₂ storage by the land and oceans [1].

The NASA Orbiting Carbon Observatory (OCO) is the first space mission focused on atmospheric CO₂ for measuring total column CO₂ and O₂ by detecting the spectral absorption in reflected sunlight. The OCO mission is a key first step, and will yield important new information about atmospheric CO₂ distributions. However there are unavoidable limitations imposed by its measurement approach. These include best accuracy only during daytime at moderate to high sun angles, interference by cloud and aerosol scattering, and limited signal from CO₂ variability in the lower tropospheric CO₂ column. The recent NRC Decadal Survey for Earth Science [2] has recommended addressing these un-met needs in a laser-based CO₂ measuring mission called ASCENDS.

We have been in developing a laser technique for the remote measurement of the tropospheric CO₂ concentrations from orbit [3-6]. Our initial goal is to demonstrate a lidar technique and instrument technology that will permit

measurements of the CO₂ column abundance in the lower troposphere from aircraft at the few ppm level. Our final goal is to develop a space instrument and mission approach for active CO₂ measurements. This would allow continuous measurements of CO₂ mixing ratio from orbit, both day and night, over land and ocean surfaces, and under realistic atmospheric scattering conditions.

APPROACH

Previous and some ongoing efforts to develop laser instruments for measuring atmospheric CO₂ have used the 4.88 μm [7] and 2 μm [8-11] bands. Our approach is to use the 1570nm band and a dual channel laser absorption spectrometer (ie DIAL lidar used an altimeter mode), which continuously measures at nadir from a near polar circular orbit (Figure 1).

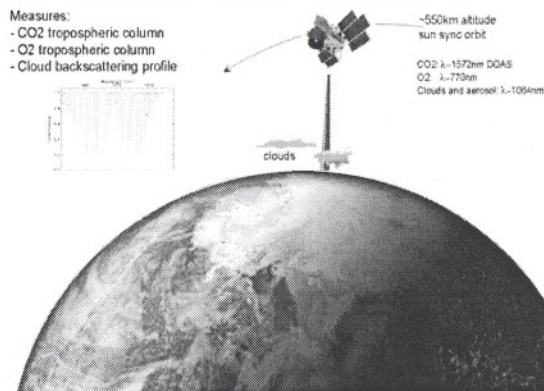


Figure 1- Measurement concept for space-based CO₂ Sounder.

It uses several tunable fiber laser transmitters allowing simultaneous measurement of the absorption from a CO₂ absorption line in the 1570 nm band [12] and O₂ extinction in the oxygen A-band, and aerosol backscatter in the same measurement path. It directs the narrow co-aligned laser beams from the instrument's lasers toward nadir, and measures the energy of the laser echoes reflected from land and water surfaces. During the measurement the lasers are tuned on- and off- a selected CO₂ line near 1572 nm and a region near 765 nm O₂ lines in the Oxygen A-band at kHz rates.

The lasers are a MOPA architecture using tunable diode seed lasers and fiber amplifiers, and have spectral widths much narrower than the gas absorption lines. The receiver uses a 1-m diameter telescope and photon counting detectors [13], and measures the background light and energies of the laser echoes from the surface along with scattering from any clouds and aerosols in the path. The gas extinction and column densities for the CO₂ and O₂ gases are estimated from the ratio of the on- and off-line signals via the differential optical absorption technique. Pulsed laser signals and time gating are used to isolate the laser echo signals from the surface, and to exclude photons scattered from clouds and atmospheric aerosols.

The 1570 nm CO₂ band [13] shown in Figure 2 is well suited for this measurement.

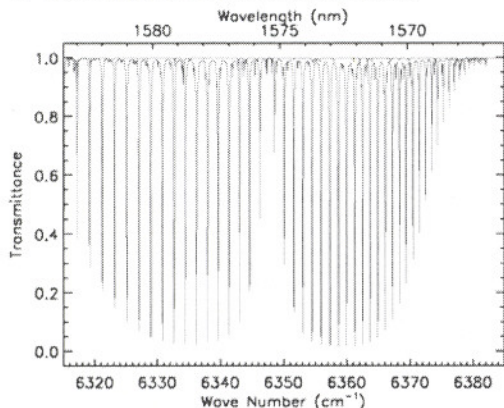


Figure 2 – 2-way atmospheric absorption from space for the 1570 nm CO₂ band (from HITRAN).

It is largely free from interference, has absorption lines with the needed temperature insensitivity and strengths [14], and is within the spectral range of high power lasers and sensitive photon counting detectors.

Our technique uses the on-line wavelengths tuned to the sides of the gas absorption line. This exploits the atmospheric pressure broadening of the gas lines to weight the measurement sensitivity to the atmospheric column below 5 km. This maximizes sensitivity to CO₂ changes in the boundary layer where variations caused by surface sources and sinks are largest. Simultaneous measurements of O₂ column are planned using a selected region in the Oxygen A-band. Laser altimetry and atmospheric backscatter profiles are also measured simultaneously, which permits determining the surface height and measurements made to thick cloud tops and through aerosol layers.

The laser sounder approach has some fundamental advantages over measurements with passive sensors using reflected sunlight. It measures gas absorption in a common nadir/zenith path and the narrow laser divergence produces small laser footprints. The laser sources allow measurements in sunlight and darkness allowing global coverage. It can measure continuously over the ocean, to cloud tops and through broken clouds. The lasers are pulsed and potential measurement errors from scattering from clouds and aerosols are greatly reduced by using time gating in the receiver. Nonetheless, the optical absorption change due to a few ppm change in CO₂ is quite small, <1%, which makes achieving measurement sensitivity and stabilities challenging. Signal-to-noise ratios and measurement stabilities of > 700:1 are needed to allow CO₂ mixing ratio estimates at the few ppm level.

We have calculated several characteristics of the technique, and have demonstrated key aspects of the laser, detector and receiver approaches in the laboratory. We have also measured O₂ in an absorption cell, and CO₂ over 206 and 400m long open horizontal paths [6] using a breadboard version of the sensor

(Figures 3, 4). We will describe more details of the approach and our measurements in the talk.

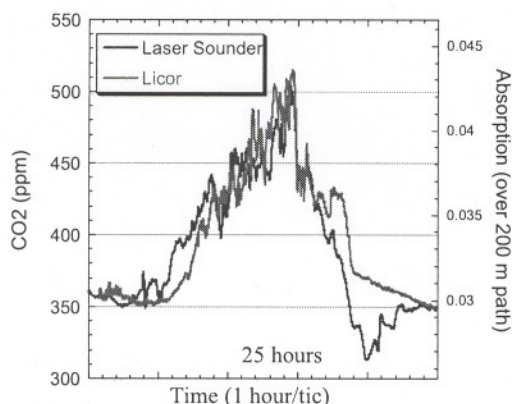


Figure 3 – Previous measurements of CO₂ made with breadboard sensor from lab over 206 m horizontal path over 25 hr time span. Time of year was July, with surrounding vegetation fully active.

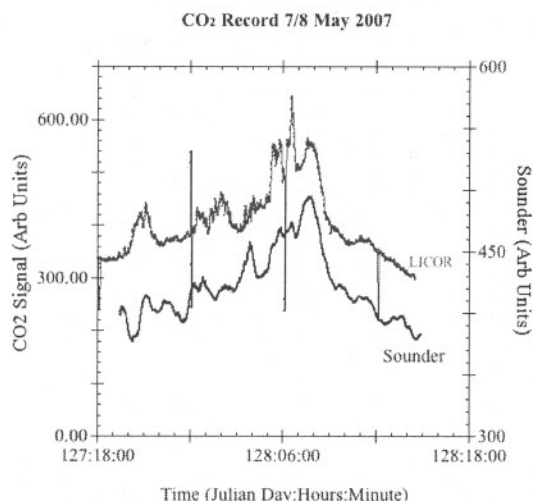


Figure 4 – Recent measurements of CO₂ made with improved breadboard sensor from lab over 405 m horizontal path over 24 hr time span. Time of year was May, with surrounding vegetation partially active.

ACKNOWLEDGEMENTS

This work is supported by the NASA ESTO IIP program and by the NASA-Goddard IRAD program.

REFERENCES

1. R.J. Engelen et al., *J. of Geophysical Res.-Atmospheres* **106** (D17): 20055 (2001).
2. National Research Council, "Earth Science and Applications from Space: National

Imperatives for the Next Decade and Beyond," Jan. 2007, available from <http://www.nap.edu/>.

3. J.B. Abshire, et al., "Laser Sounder Technique for Remotely Measuring Atmospheric CO₂ Concentrations", *Eos Trans. AGU*, **82**(47), *Fall Meet. Suppl.*, Abstract GC32A-0221, December 2001.
4. M.A. Krainak, et al., "Measurements of atmospheric CO₂ over a horizontal path using a tunable-diode-laser and erbium-fiber-amplifier at 1572 nm," *CLEO '03*, June 2003.
5. J.B. Abshire, et al., "Laser Sounder for Global Measurement of CO₂ Concentrations in the Lower Troposphere from Space: Progress," *Fall AGU 2004*, Paper SF43A-0783, December 2004.
6. J.B. Abshire et al., "Laser Sounder for Global Measurement of CO₂ Concentrations in the Troposphere from Space," *2007 EGU General Assembly*, Abstract 2007-A-10014, Vienna Austria, April 2007.
7. J.L. Bufton et al., *Appl. Optics* **22** (17), 2592 (1983).
8. N. Sugimoto et al., *Appl. Optics* **32** (33), 6827 (1993).
9. Ismail, S., et al., "A 2-micron DIAL system for profiling atmospheric CO₂", *International Laser Radar Conference, Proceedings*, (2002).
10. Ismail, S. et al., "Technology development for tropospheric profiling of CO₂ and ground-based measurements", *International Laser Radar Conference, Proceedings*, (2004)
11. Koch, G., et al., "Coherent differential absorption lidar measurements of CO₂", *Appl. Opt.*, **43**(26), 5092, (2004)
12. J. Henningsen et al., *J. Mol. Spectrosc.* **203** (1), 16 (2000).
13. X. Sun et al., *CLEO 2002*, paper CFF3 (2002).
14. J. Mao et al., "Sensitivity Studies for a Space-based CO₂ Laser Sounder Development", *2007 EGU General Assembly*, Abstract 2007-A-11150, Vienna Austria, April 2007.