

Effect of Upper-Cycle Temperature on the Load-biased, Strain-Temperature Response of NiTi

Santo Padula II¹, Raj Vaidyanathan², Darrell Gaydos³, Ronald Noebe¹, Glen Bigelow¹ and Anita Garg⁴

¹N.A.S.A. Glenn Research Center, 21000 Brookpark Rd., Cleveland, OH, USA 44135;


²University of Central Florida, 4000 Central Florida Blvd., Orlando, FL, USA 32816;

³Ohio Aerospace Institute, 22800 Cedar Point Rd., Cleveland, OH, USA 44142;

⁴University of Toledo, 2801 West Bancroft Ave., Toledo, OH, USA 43606

Abstract

Over the past decade, interest in shape memory alloy based actuators has increased as the primary benefits of these solid-state devices have become more apparent. However, much is still unknown about the characteristic behavior of these materials when used in actuator applications. Recently we have shown that the maximum temperature reached during thermal cycling under isobaric conditions could significantly affect the observed mechanical response of NiTi (55 wt% Ni), especially the amount of transformation strain available for actuation and thus work output. This investigation extends that original work to ascertain whether further increases in the upper-cycle temperature would produce additional improvement in the work output of the material, which has a stress-free A_f of 113 °C, and to determine the optimum cyclic conditions. Thus, isobaric, thermal-cycle experiments were conducted in the aforementioned alloy at various stress levels from 50-300 MPa using upper-cycle temperatures of 165, 200, 230, 260, 290, 320 and 350 °C. The data indicated that the amount of applied stress influenced the transformation strain available in the system, as would be expected. However, the maximum temperature reached during the thermal excursion also plays a role in determining the transformation strain, with the maximum transformation strain being developed by thermal cycling to 290 °C. In situ, neutron diffraction showed that the differences in transformation strain were related to differences in martensite texture within the microstructure when cycling to different upper-cycle temperatures. Hence, understanding this effect is important to optimizing the operation of SMA-based actuators and could lead to new methods for processing and training shape memory alloys for optimal performance.



Effect of Upper-Cycle Temperature on the Load-biased, Strain-Temperature Response of NiTi

Santo Padula II, Darrell Gaydosh, Ronald Noebe, Glen Bigelow, Anita Garg
N.A.S.A. Glenn Research Center

and

Raj Vaidyanathan, Shipeng Qiu
University of Central Florida



Interest in SMAs as an Enabling Technology

Wing Tip




Variable
Camber LE/TE



Future Applications?


Reconfigurable
Rotor Blade




Aerogurney

2010

2016



Variable
Turbine



Variable Area
Fan Nozzle



Rotor Deployable Tab



Variable Geometry Chevron



Purpose of this Work

Determine if any differences in macroscopic strain would result if the highest temperature reached during a thermal cycle of the actuator is varied.

Use constant-stress, thermal-cycling experiment

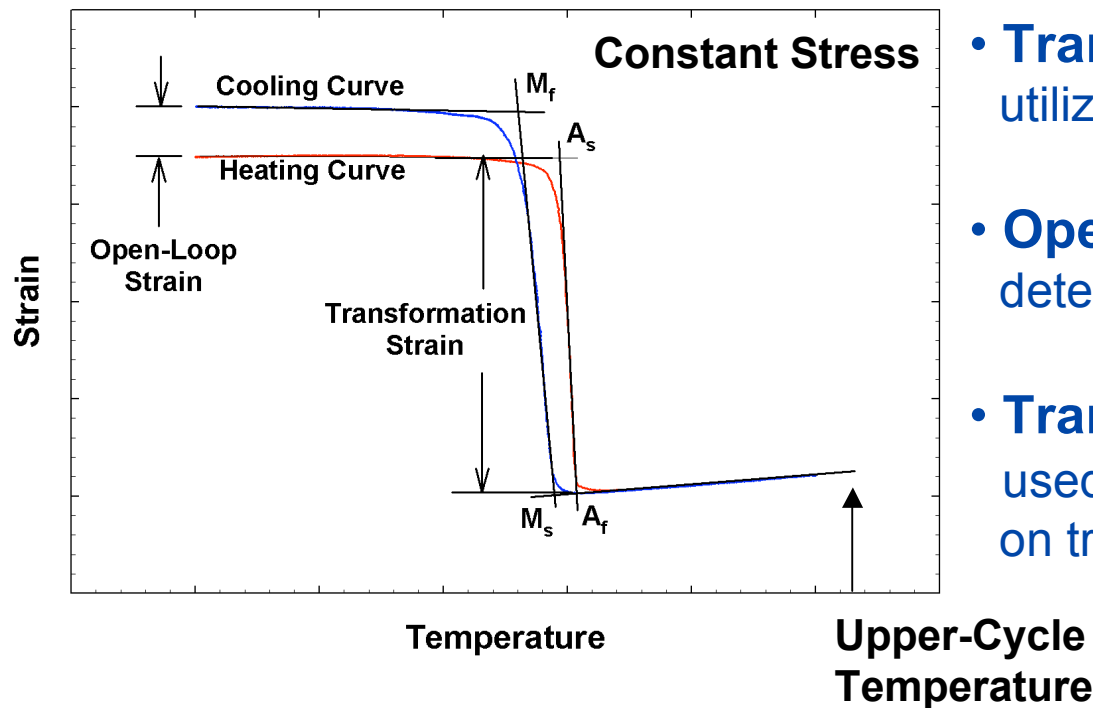
- Change the highest temperature reached during the thermal cycle (Upper-Cycle Temperature)
- Assess effects of temperature change on observed response:
 - ✓ Absolute strain levels
 - ✓ Transformation strain
 - ✓ Open-Loop strain
 - ✓ Transformation temperatures

Use select *in-situ*, neutron diffraction experiments

- Understand underlying mechanisms associated with any observed differences



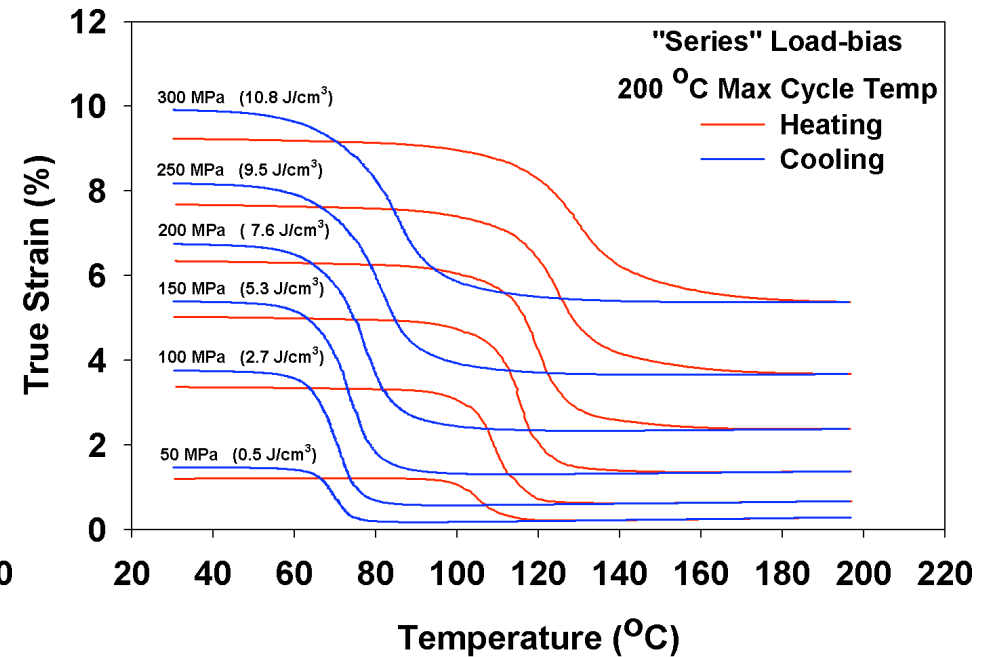
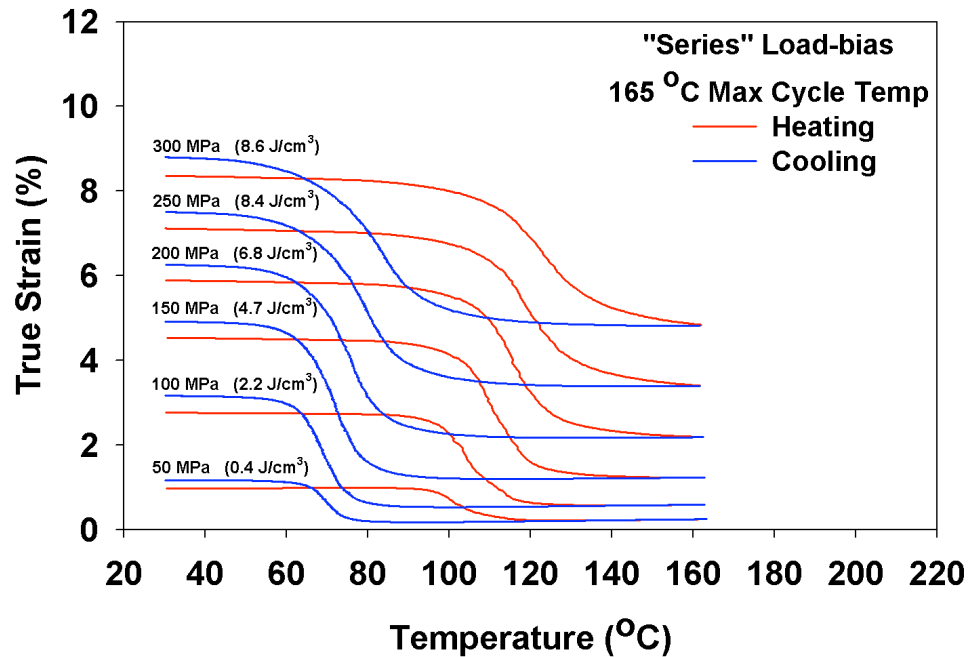
Parameters Assessed from Constant-Stress, Thermal-Cycle Experiment ("Load-Bias" Experiment)



- **Transformation strain** – directly utilized to determine work capability
- **Open-Loop strain** – used to determine dimensional stability
- **Transformation temperatures** – used to assess effect of stress on transformation



Upper-Cycle Temperature Influences “Load-bias” Response

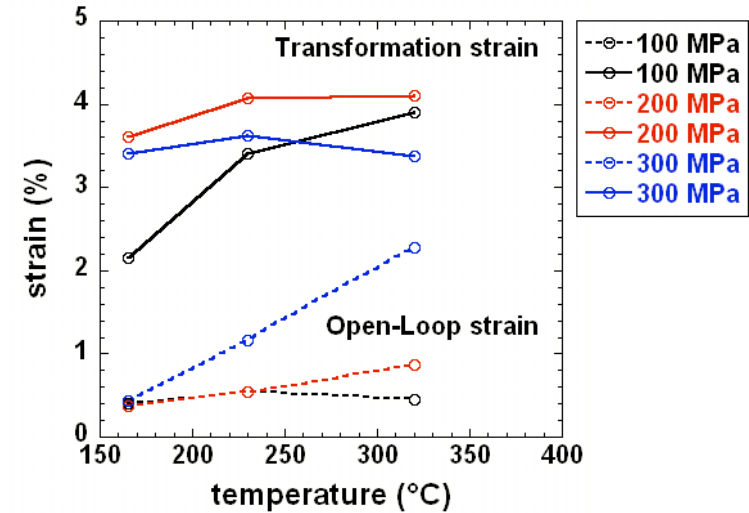
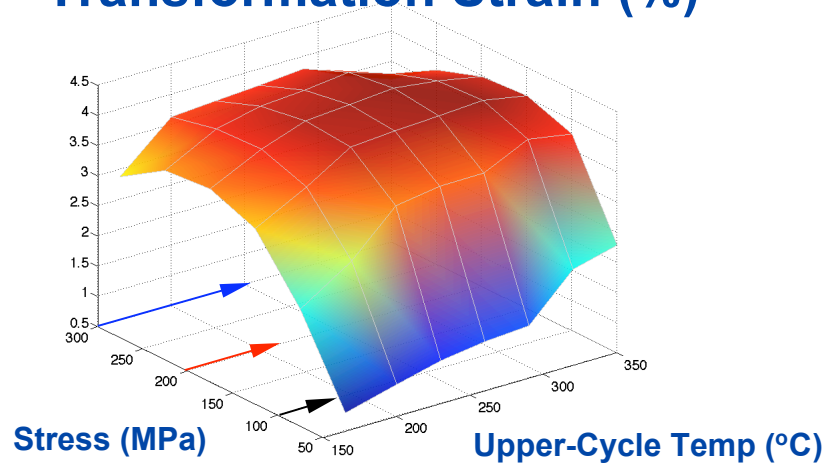


- ✓ Alters the absolute end levels, especially at the higher stresses
- ✓ Has an effect on open-loop strain at the higher stresses

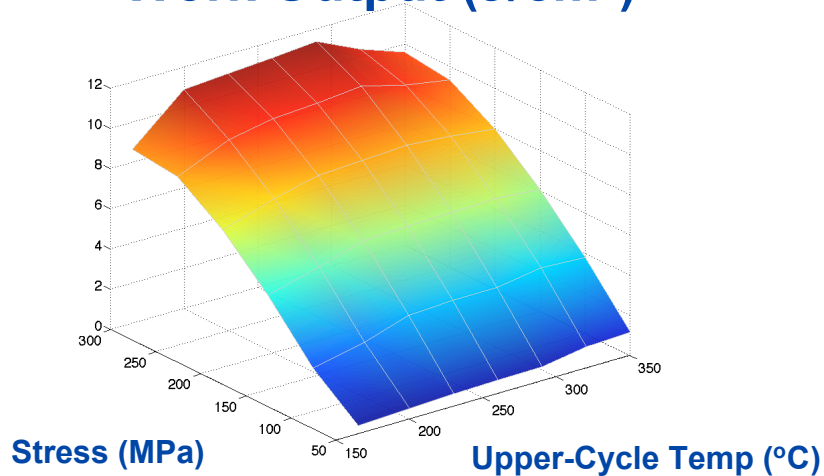


Stress and Upper-Cycle Temperature Influence Stroke and Dimensional Stability

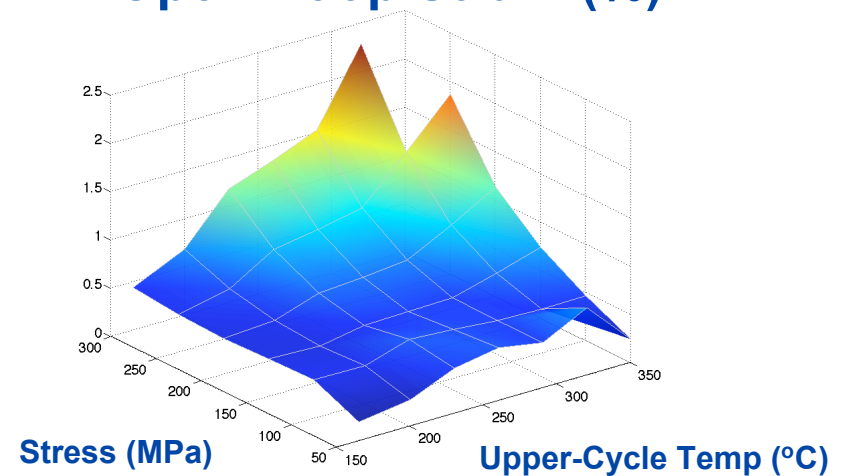
Transformation Strain (%)



Work Output (J/cm³)



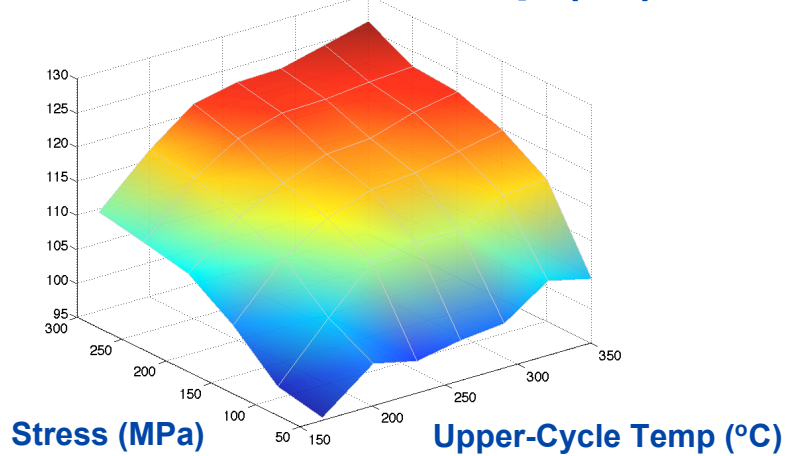
Open-Loop Strain (%)



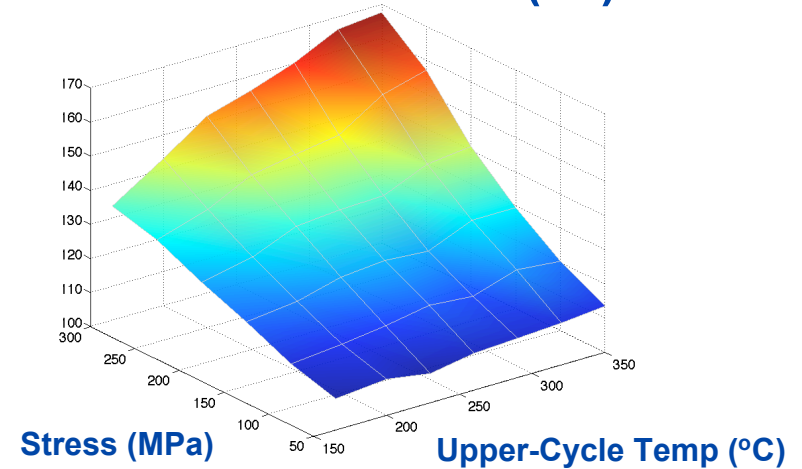


Stress and Upper-Cycle Temperature Affect Transformation Temperatures

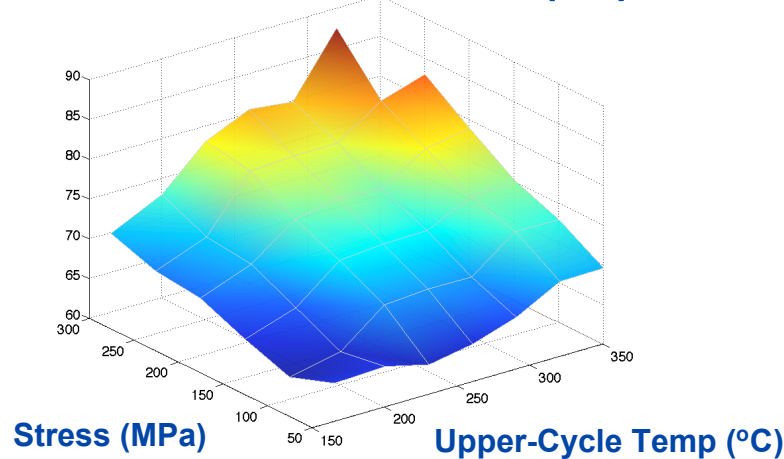
Austenite Start Temp (°C)



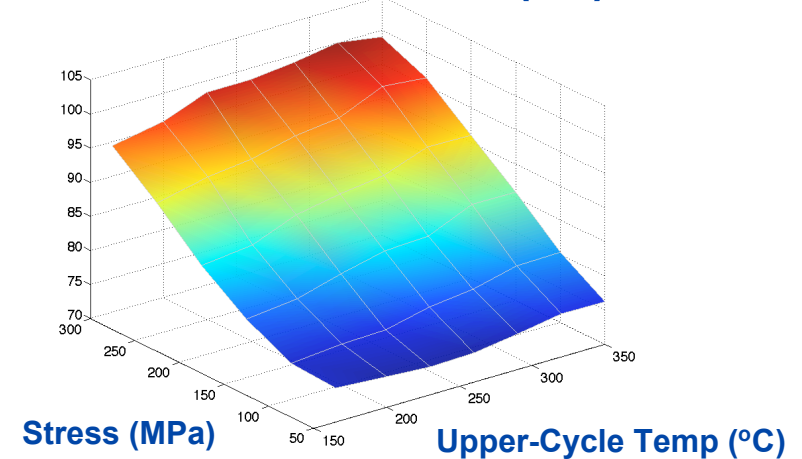
Austenite Finish (°C)



Martensite Finish (°C)



Martensite Start (°C)





Commonly Understood

Stress →

Affected Properties

- ✓ Absolute strain level
- ✓ Transformation strain
- ✓ Open-Loop strain
- ✓ Transformation temperatures

Not Commonly Understood

Upper-Cycle Temperature



What is causing the observed behavior?

- ✓ Microstructure Changes
- ✓ Throughout Bulk (Not Just Surface)
- ✓ In-situ



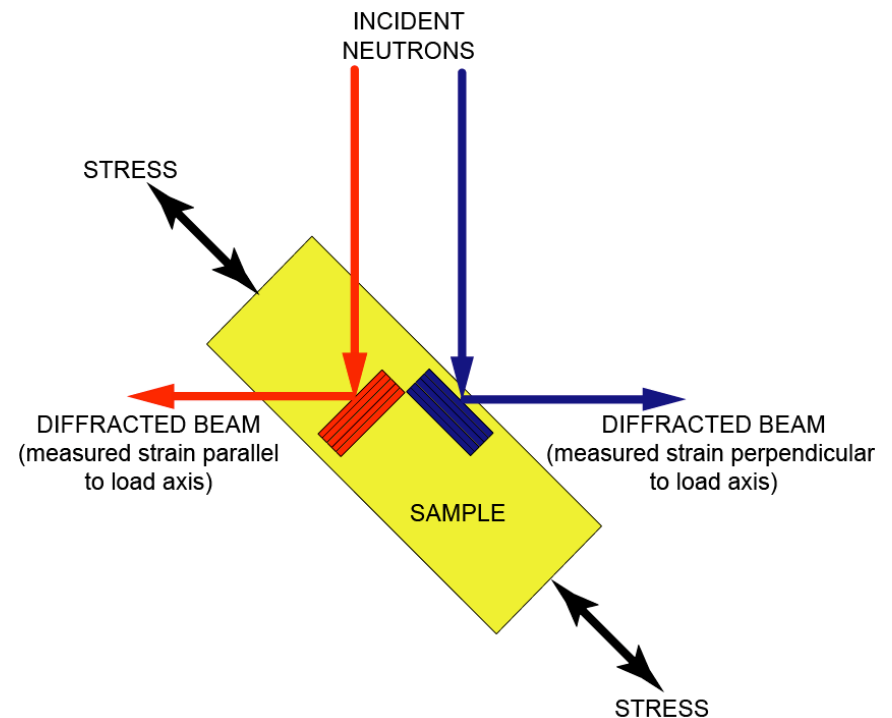

Neutron Diffraction



In-situ Neutron Diffraction

Performed select constant-stress, thermal-cycling experiments:

- Stress Levels: 100, 200 and 300 MPa
- Upper-cycle Temperatures: 165, 230 and 320 °C

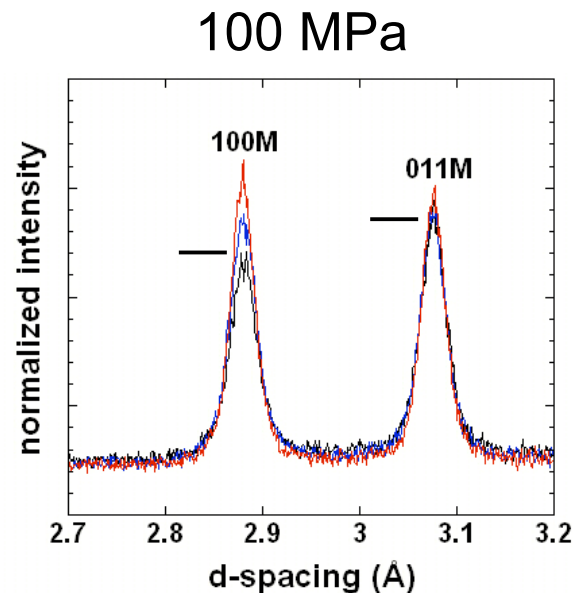
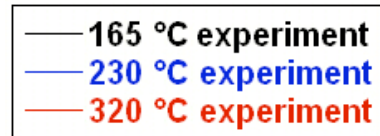


SMARTS at Los Alamos National Laboratory
(**S**pectrometer for **M**aterials **R**esearch at **T**emperature and **S**tress)



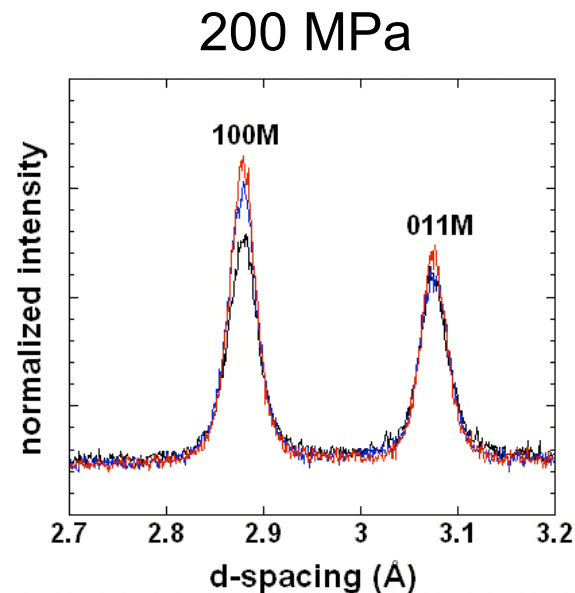
Stress and Upper-Cycle Temperature Affect Martensite Texture

(Determined by looking at changes in 100M/011M peak ratios)

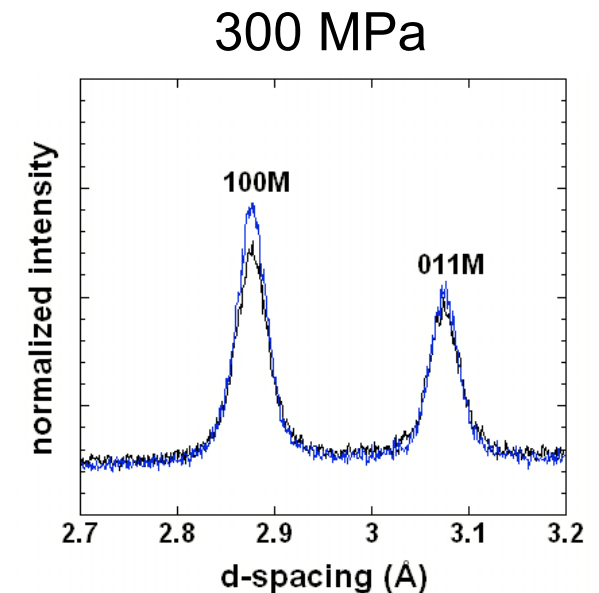


100M/011M
Ratios

0.83
0.94
1.07



1.11
1.34
1.32

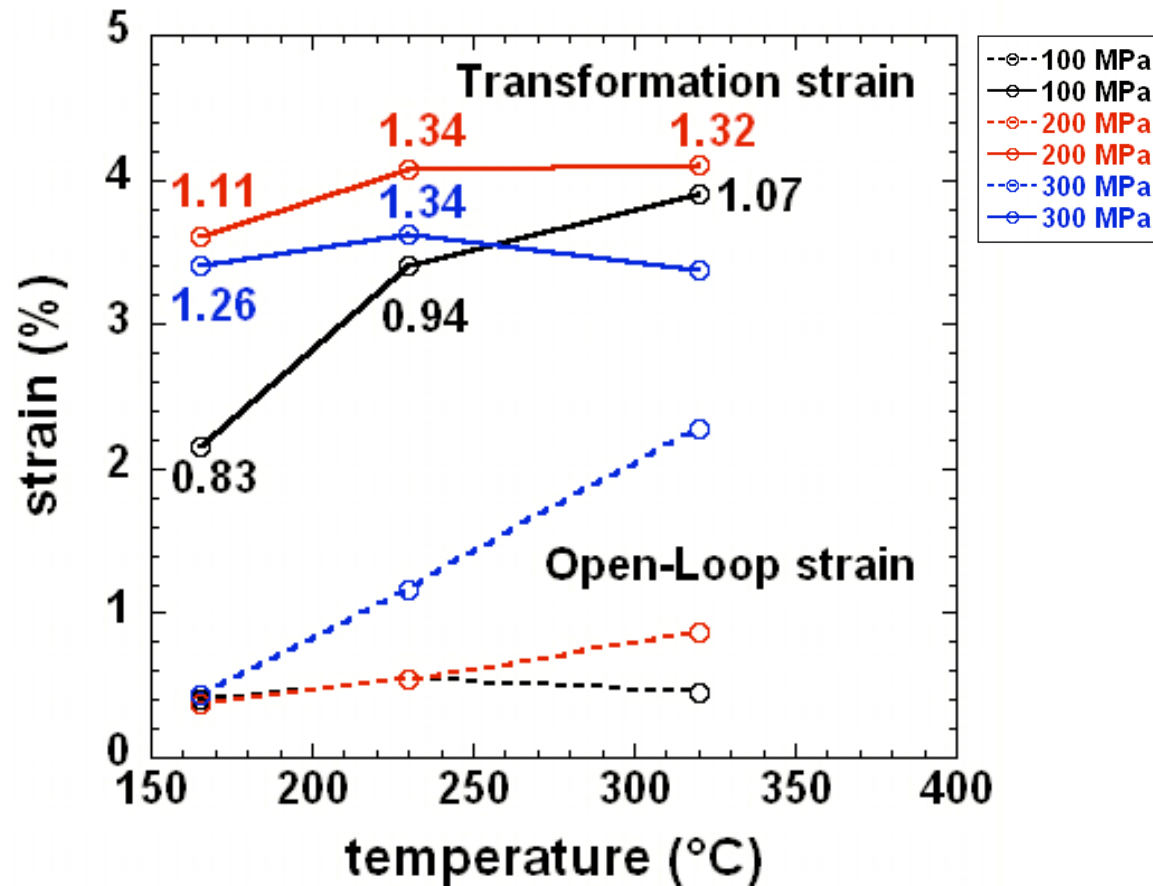


1.26
1.34
Specimen broke



Stress and Upper-Cycle Temperature Play Separate Roles in Influencing Properties

- ✓ Both affect texture “evolution” of martensite
- ✓ High stresses lead to increased dimensional instability



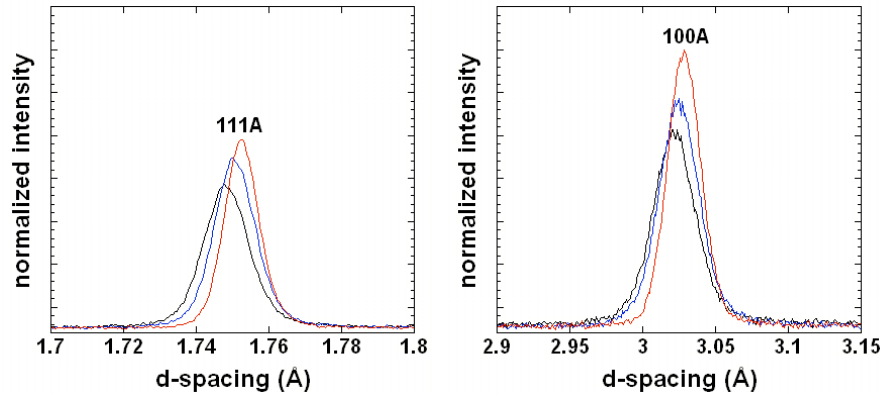


Changes Occur within “Austenite” State

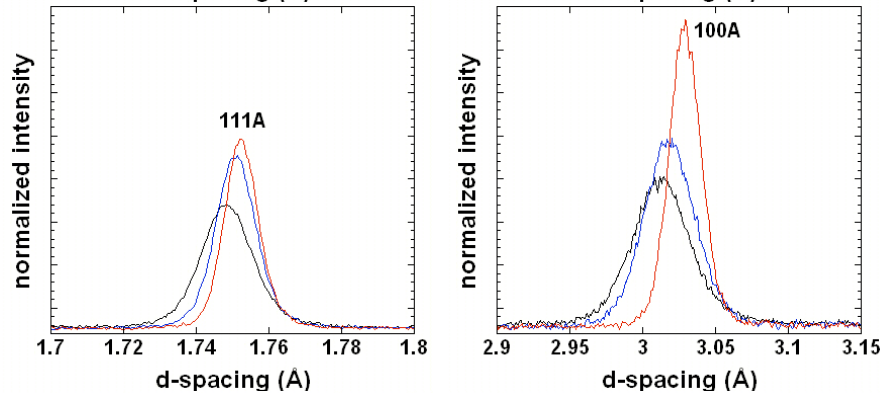
- ✓ Texture evolution @ higher temperature
- ✓ Retained martensite present @ higher stress levels
- ✓ Internal strain changing with temperature

— 165 °C experiment
— 230 °C experiment
— 320 °C experiment

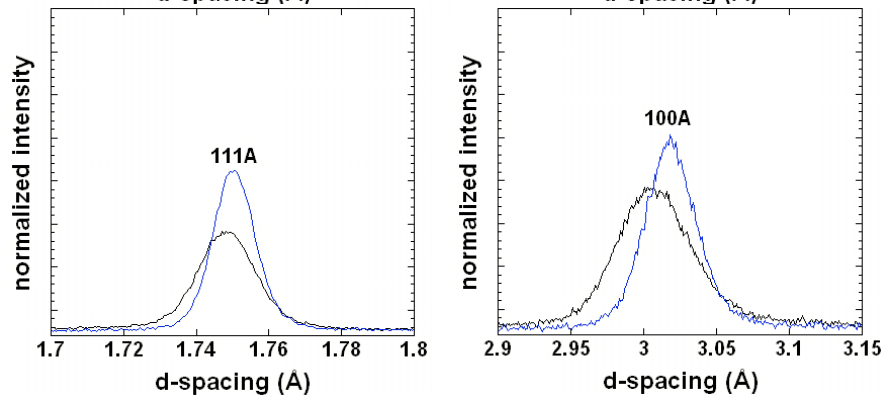
100 MPa



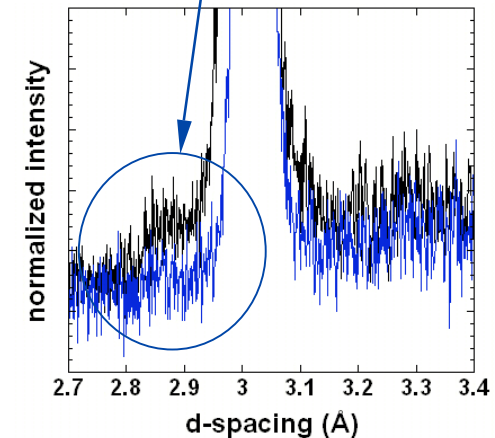
200 MPa



300 MPa



Evidence of retained martensite @ 300 MPa






Summary

- ***Upper-Cycle Temperature and Applied Stress*** affect observed macroscopic strain through changes in texture (both of the martensite and austenite phases)
- ***Stress and Temperature*** also influence other observed properties including the transformation temperatures of the material
- ***In-situ Neutron Diffraction*** plays a key role in helping us understand the complex microstructural developments that lead to observed response



Questions



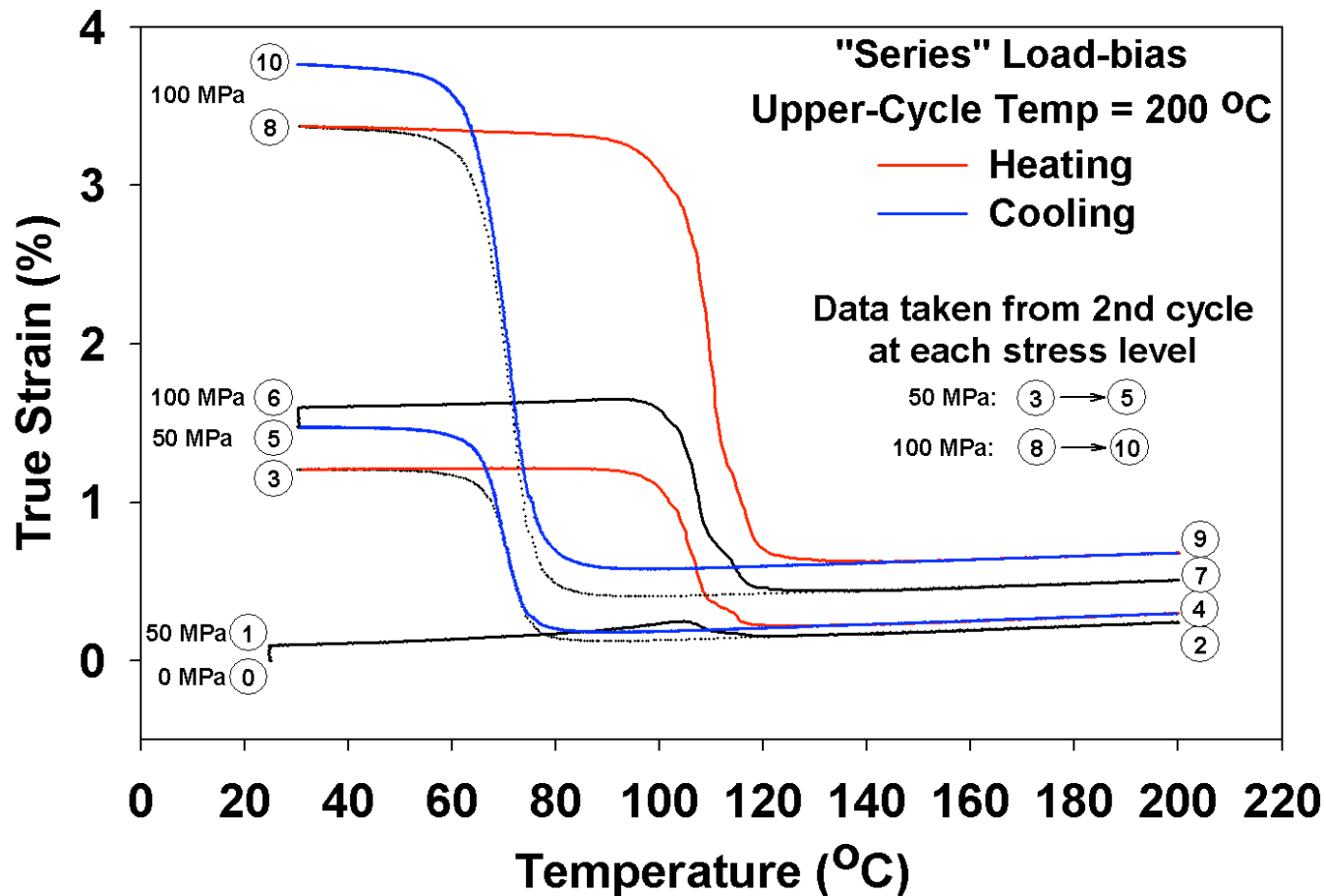


Questions





Constant-Stress, Thermal-Cycle Experiment ("Load-bias" Experiment)



- Load applied in martensite state (convenience/probable method for real actuators)
- Any # of Cycles @ each stress level (typically 2 for exploratory work)
- Multiple stress levels run on same specimen (so-called "series" test)