

High-Order Energy Stable WENO Schemes

Nail K. Yamaleev*

North Carolina A&T State University, Greensboro, 27411, USA

Mark H. Carpenter†

NASA Langley Research Center, Hampton, VA 23681, USA

A third-order *Energy Stable Weighted Essentially Non-Oscillatory* (ESWENO) finite difference scheme developed by Yamaleev and Carpenter was proven to be stable in the energy norm for both continuous and discontinuous solutions of systems of linear hyperbolic equations. Herein, a systematic approach is presented that enables “energy stable” modifications for existing WENO schemes of any order. The technique is demonstrated by developing a one-parameter family of fifth-order upwind-biased ESWENO schemes; ESWENO schemes up to eighth order are presented in the appendix. New weight functions are also developed that provide (1) formal consistency, (2) much faster convergence for smooth solutions with an arbitrary number of vanishing derivatives, and (3) improved resolution near strong discontinuities.

Nomenclature

a	=	constant wave speed
$d^{(r)}$	=	target value for w arising from stencil $S_{(r)}$
\mathcal{D}	=	matrix defining the discrete derivative operator
\mathcal{D}_{ad}	=	artificial dissipation matrix operator
\mathcal{D}_{skew}	=	skew-symmetric portion of derivative matrix
\mathcal{D}_{sym}	=	symmetric skew-symmetric portion of derivative matrix
\bar{D}	=	energy-stable derivative operator
\mathcal{D}_1	=	discrete undivided difference operator
f	=	continuous flux function (linear or nonlinear)
$\hat{f}_{j+1/2}$	=	discrete flux function built at position $j + 1/2$
\bar{f}	=	projection of continuous flux onto grid (linear or nonlinear)
f'	=	derivative of the flux function
$h(x)$	=	numerical flux function implicitly defining $f(x)$
j	=	grid index
\mathcal{P}	=	symmetric positive definite matrix defining discrete norm
\mathcal{Q}	=	skew-symmetric matrix defining dispersive portion of derivative
\mathcal{R}	=	symmetric matrix defining dissipative portion of derivative
$\mathcal{S}_L, \mathcal{S}_R$	=	Stencil shifted one cell to the left, right
u	=	solution

*Associate Professor, Department of Mathematics, E-mail: nkyamale@ncat.edu, Member AIAA.

†Senior Research Scientist, Computational Aerosciences Branch, E-mail: mark.h.carpenter@nasa.gov, Member AIAA.

$w^{(r)}$	=	Weight function for stencil $S_{(r)}$
$w^{(r)}$	=	Weight function for stencil $S_{(r)}$, everywhere in the computational domain
x	=	spatial coordinate
α_r	=	solution dependent component of weight function arising from stencil $S_{(r)}$
$\beta^{(r)}$	=	classical smoothness indicator for stencil r
δ	=	nonzero parameter used to prevent division by zero (ESWENO)
Δx	=	grid spacing
ϵ	=	nonzero parameter used to prevent division by zero (WENO)
λ_0^5	=	diagonal matrix resulting from elemental decomposition of 5th-order \mathcal{R}
λ_{i0}	=	local component resulting from elemental decomposition of \mathcal{R}
$\bar{\lambda}_{i0}$	=	strictly positive local dissipation term
σ_5	=	fifth-order solution dependent component of weight function
$\tilde{\sigma}_5$	=	fifth-order solution dependent function proposed by Borges et al. ⁸
φ	=	parameter in one parameter family of 5th-order schemes

I. Introduction

A new, third-order weighted essentially nonoscillatory scheme (called *Energy-Stable* WENO) has recently been proposed and developed by the authors of the present paper.¹ In reference,¹ we prove that the third-order ESWENO scheme is energy stable, that is, stable in an L_2 energy norm, for systems of linear hyperbolic equations with both continuous and discontinuous solutions. Stability is explicitly achieved (by construction) by requiring that the ESWENO scheme satisfies a *nonlinear* summation-by-parts (SBP) condition at each instant in time. Thus, L_2 strict stability is attained without the need for a total variation bounded (TVB) flux reconstruction or a large-time-step constraint,²³ and.⁴ Herein, we generalize and extend the third-order ESWENO methodology¹ to an arbitrary order of accuracy. Similar to the third-order ESWENO scheme, the new families of higher order (up to eighth order) ESWENO schemes are provably stable in the energy norm and retain the underlying WENO characteristics of the background schemes. Numerical experiments demonstrate that the new family of ESWENO schemes provides the design order of accuracy for smooth problems and delivers stable essentially nonoscillatory solutions for problems with strong discontinuities.

Another issue that is addressed in this paper is the consistency of the new class of ESWENO schemes. The consistency of any WENO-type scheme fully depends on a proper choice of the weight functions. On one hand, for smooth solutions the weights should provide a rapid convergence of the WENO scheme to the corresponding underlying linear scheme. On the other hand, the weights should effectively bias the stencil away from strong discontinuities. The high-order upwind-biased WENO schemes with conventional smoothness indicators that are presented in reference² are too dissipative for solving problems with a large amount of structure in the smooth part of the solution, such as direct numerical simulations of turbulence, or aeroacoustics.^{5,6} Furthermore, as has been shown in references⁷ and,⁸ the classical weight functions of the fifth-order WENO scheme fail to provide the design order of convergence near smooth extrema, where the first derivative of the solution becomes equal to zero. New approaches are proposed in references⁷ and⁸ to improve the error convergence near the critical points. Although these new weight functions recover the fifth order of convergence of the WENO scheme near smooth extrema, the problem persists if the first- and second-order derivatives vanish simultaneously.⁸ An attempt to resolve this loss of accuracy is presented in reference.⁸ This proposed resolution provides only a partial remedy for the problem; the same degeneration in the order of convergence occurs if at least the first three derivatives become equal to zero. To fully resolve this problem, we propose new weights to provide faster error convergence than those presented in reference,⁸ and impose some constraints on the weight parameters to guarantee that the WENO and ESWENO schemes are design-order accurate for sufficiently smooth solutions with an arbitrary number of vanishing derivatives.

This paper is organized as follows. In section 2, energy estimates for the continuous and corresponding discrete wave equations are presented. In section 3, we present a one-parameter family of fifth-order WENO

schemes; one value of the parameter yields a central scheme that converges with sixth-order accuracy. In section 4, we present a systematic methodology for constructing ESWENO schemes of any order and demonstrate the methodology by transforming the family of WENO schemes presented in section 3, into a family of fifth-order ESWENO schemes. In section 5, we analyze the consistency of the new class of ESWENO schemes and we derive sufficient conditions for the weights functions that ensure that the ESWENO schemes are design-order accurate regardless of the number of vanishing derivatives in the solution. The tuning parameters in the weight functions are also optimized. In section 6, we present numerical experiments that corroborate our theoretical results. We summarize and draw conclusions in section 7.

II. Energy Estimates

Consider a linear, scalar wave equation

$$\begin{aligned} \frac{\partial u}{\partial t} + \frac{\partial f}{\partial x} &= 0, \quad f = au, \quad t \geq 0, \quad 0 \leq x \leq 1, \\ u(0, x) &= u_0(x) \end{aligned} \quad (1)$$

where a is a constant and $u_0(x)$ is a bounded piecewise continuous function. Without loss of generality, assume that $a \geq 0$, and further assume that the problem is periodic on the interval $0 \leq x \leq 1$. Applying the energy method to equation (1) leads to

$$\frac{d}{dt} \|u\|_{L_2}^2 = 0 \quad (2)$$

where $\|\cdot\|_{L_2}$ is the continuous L_2 norm. Thus, the continuous problem defined in equation (1) is neutrally stable.

We now develop using mimetic techniques (see¹ or⁹) a class of discrete spatial operators that is neutrally stable or dissipative. The continuous target operator used for this development is the following singular perturbed wave equation:

$$\begin{aligned} \frac{\partial u}{\partial t} + \frac{\partial f}{\partial x} &= \sum_{n=1}^N (-1)^{n-1} \frac{\partial^n}{\partial x^n} \left(\mu \frac{\partial^n u}{\partial x^n} \right), \quad f = au, \quad t \geq 0, \quad 0 \leq x \leq 1, \\ u(0, x) &= u_0(x), \end{aligned} \quad (3)$$

where $\mu = \mu(u)$ is a non-negative C^∞ function of u . As before, we assume that equation (3) is subject to periodic boundary conditions. Our goal is to match each spatial term in equation (3) with an equivalent discrete term that maintains neutral stability (or dissipates) of the discrete energy norm.

We begin by showing that the terms on the right-hand side of equation (3) are dissipative thereby ensuring stability. Multiplying equation (3) by u and integrating it over the entire domain yields

$$\frac{1}{2} \frac{d}{dt} \|u\|_{L_2}^2 + \frac{1}{2} au^2 \Big|_0^1 = \sum_{n=1}^N \int_0^1 (-1)^{n-1} u \frac{\partial^n}{\partial x^n} \left(\mu \frac{\partial^n u}{\partial x^n} \right) dx. \quad (4)$$

Integrating each term on the right-hand side by parts and accounting for periodic boundary conditions yields the following energy estimate:

$$\frac{d}{dt} \|u\|_{L_2}^2 = -2 \sum_{n=1}^N \int_0^1 \mu(u) \left(\frac{\partial^n u}{\partial x^n} \right)^2 dx \leq 0. \quad (5)$$

All the perturbation terms included in equation (3) provide dissipation of energy.

Turning now to the discrete case, we define a uniform grid $x_j = j\Delta x$, $j = \overline{0, J}$, with $\Delta x = 1/J$. On this grid, we define a flux $\bar{\mathbf{f}} = a\bar{\mathbf{u}}$ and its derivative $\bar{\mathbf{f}}_x = a\bar{\mathbf{u}}_x$, where $\bar{\mathbf{u}} = [u(x_0, t), \dots, u(x_J, t)]^T$ and $\bar{\mathbf{u}}_x = [u_x(x_0, t), \dots, u_x(x_J, t)]^T$ are projections of the continuous solution and its derivative onto the

computational grid. Next, we define a p th-order approximation for the first-order derivative term in equation (1) as

$$\frac{\partial \bar{\mathbf{f}}}{\partial x} = D\bar{\mathbf{f}} + O(\Delta x^p) . \quad (6)$$

Placing a mild restriction on the generality of the derivative operator (see¹ or⁹), the matrix D can be expressed in the following form:

$$\begin{aligned} D &= P^{-1}[Q + R] & ; & \quad Q + Q^T = 0 \\ R &= R^T & ; & \quad \mathbf{v}^T R \mathbf{v} \geq 0 \\ P &= P^T & ; & \quad \mathbf{v}^T P \mathbf{v} > 0 \end{aligned} \quad (7)$$

for any real vector $\mathbf{v} \neq \mathbf{0}$. By choosing the matrix R as a discrete analog of the dissipation operator in equation (3), we have

$$R = \sum_{n=1}^N D_1^n \Lambda [D_1^n]^T , \quad (8)$$

where Λ is a diagonal positive semidefinite matrix and D_1 is the difference matrix

$$D_1 = \begin{bmatrix} & \ddots & & 0 \\ & -1 & 1 & \\ 0 & & & \ddots \end{bmatrix} .$$

By using the SBP operators [eqs. (6)–(8)], the semi-discrete counterpart of equation (1) becomes

$$\frac{\partial \mathbf{u}}{\partial t} + P^{-1} Q \mathbf{f} = - \sum_{n=1}^N P^{-1} D_1^n \Lambda [D_1^n]^T \mathbf{f} , \quad (9)$$

where $\mathbf{f} = a\mathbf{u}$, $\mathbf{u} = [u_0(t), u_1(t), \dots, u_J(t)]^T$ is the discrete approximation of the solution u of equation (1), and Q and Λ are nonlinear matrices (i.e., $Q = Q(\mathbf{u})$ and $\Lambda = \Lambda(\mathbf{u})$). To show that the above finite-difference scheme is stable, the energy method is used. Multiplying equation (9) with $\mathbf{u}^T P$ yields

$$\frac{1}{2} \frac{d}{dt} \|\mathbf{u}\|_P^2 + a \mathbf{u}^T Q \mathbf{u} = -a \sum_{n=1}^N ([D_1^n]^T \mathbf{u})^T \Lambda [D_1^n]^T \mathbf{u} , \quad (10)$$

where $\|\cdot\|_P$ is the P norm (i.e., $\|\mathbf{u}\|_P^2 = \mathbf{u}^T P \mathbf{u}$). Adding equation (10) to its transpose yields

$$\frac{d}{dt} \|\mathbf{u}\|_P^2 + a \mathbf{u}^T (Q + Q^T) \mathbf{u} = -2a \sum_{n=1}^N ([D_1^n]^T \mathbf{u})^T \Lambda [D_1^n]^T \mathbf{u} . \quad (11)$$

If we account for periodic boundary conditions and the skew-symmetry of Q , then the second term on the left-hand side vanishes, and the energy estimate becomes

$$\frac{d}{dt} \|\mathbf{u}\|_P^2 = -2a \sum_{n=1}^N ([D_1^n]^T \mathbf{u})^T \Lambda [D_1^n]^T \mathbf{u} \leq 0 . \quad (12)$$

The right-hand side of equation (12) is nonpositive because the diagonal matrix Λ is positive semidefinite [$\mathbf{v}^T \Lambda \mathbf{v} \geq 0$ for all real \mathbf{v} of length $(J+1)$] and $a \geq 0$; thus the stability of the finite-difference scheme given by equation (9) is assured. This result can be summarized in the following theorem:

Theorem 1. *The approximation [eq. (9)] of the problem [eq. (1)] is stable if equations [(6)–(8)] hold.*

Remark 1. Despite the fact that the initial boundary value problem [eq. (1)] is linear, the finite-difference scheme [eq. (9)] constructed for approximation of equation (1) is nonlinear, because the matrices Q and Λ (and in principle P) are assumed to depend on the discrete solution \mathbf{u} .

Remark 2. The only constraints that are imposed on the matrix Q and the diagonal matrix Λ are the skew-symmetry of the former and positive semidefiniteness of the later. No other assumptions have been made about a specific form of the matrices Q and Λ to guarantee the stability of the finite-difference scheme [eq. (9)].

Remark 3. The discrete operators that are defined by equations [(6)–(8)] are similar in form to those that are used for conventional SBP operators (See refs.^{9,10}). What is new, however, is the fact that the matrices Q and Λ depend on \mathbf{u} .

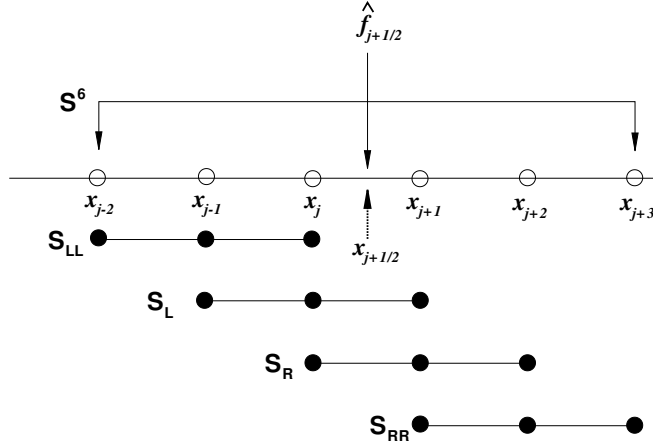


Figure 1. Extended six-point stencil S^6 , and corresponding candidate stencils S_{LL} , S_L , S_R , and S_{RR} for one-parameter family of fifth-order WENO schemes.

Next, a new one-parameter family of fifth-order WENO schemes is developed, and then is used as the starting point in the development of a family of “energy-stable” WENO schemes. Great care is exercised in the developing the WENO schemes to ensure that design-order accuracy is achieved in the vicinity of smooth extrema.

III. Fifth- and Sixth-order WENO Schemes

Any conventional high-order WENO finite-difference scheme for the scalar one-dimensional wave equation (1) can be written in the following semidiscrete form:

$$\frac{du_j}{dt} + \frac{\hat{f}_{j+\frac{1}{2}} - \hat{f}_{j-\frac{1}{2}}}{\Delta x} = 0. \quad (13)$$

For the fifth-order WENO scheme that is presented in reference,² the numerical flux $\hat{f}_{j+\frac{1}{2}}$ is computed as a convex combination of three third-order fluxes defined on the following three-point stencils: $S_{LL} = \{x_{j-2}, x_{j-1}, x_j\}$, $S_L = \{x_{j-1}, x_j, x_{j+1}\}$, and $S_R = \{x_j, x_{j+1}, x_{j+2}\}$. (See figure 1.) Note that this set of stencils is not symmetric with respect to the $(j + \frac{1}{2})$ point; thus, the fifth-order WENO scheme is biased in the upwind direction. A central WENO scheme can be constructed from the conventional fifth-order WENO scheme by including an additional downwind candidate stencil $S_{RR} = \{x_{j+1}, x_{j+2}, x_{j+3}\}$, so that

the collection of all four stencils is symmetric with respect to point $(j + \frac{1}{2})$.^a The WENO flux, constructed in this manner, is given by

$$\hat{f}_{j+\frac{1}{2}} = w_{j+1/2}^{LL} f_{j+1/2}^{LL} + w_{j+1/2}^L f_{j+1/2}^L + w_{j+1/2}^R f_{j+1/2}^R + w_{j+1/2}^{RR} f_{j+1/2}^{RR}, \quad (14)$$

where $f_{j+1/2}^{(r)}$, $r = \{LL, L, R, RR\}$ are third-order fluxes defined on these four stencils:

$$\begin{pmatrix} f_{j+1/2}^{LL}(u_{j+1/2}) \\ f_{j+1/2}^L(u_{j+1/2}) \\ f_{j+1/2}^R(u_{j+1/2}) \\ f_{j+1/2}^{RR}(u_{j+1/2}) \end{pmatrix} = \frac{1}{6} \begin{pmatrix} 2 & -7 & 11 & & 0 \\ & -1 & 5 & 2 & \\ & & 2 & 5 & -1 \\ 0 & & & 11 & -7 & 2 \end{pmatrix} \begin{pmatrix} f(u_{j-2}) \\ f(u_{j-1}) \\ f(u_j) \\ f(u_{j+1}) \\ f(u_{j+2}) \\ f(u_{j+3}) \end{pmatrix} \quad (15)$$

and w^{LL} , w^L , w^R , and w^{RR} are weight functions that are assigned to the four stencils S_{LL} , S_L , S_R , and S_{RR} , respectively. The terms w^{LL} , w^L , w^R , and w^{RR} in equation (14) are nonlinear weight functions. These have both preferred values that are derived from an underlying linear scheme as well as solution-dependent components. The preferred values are given by

$$d^{LL} = \frac{1}{10} - \varphi; \quad d^L = \frac{6}{10} - 3\varphi; \quad d^R = \frac{3}{10} + 3\varphi; \quad d^{RR} = \varphi, \quad (16)$$

where φ is a parameter. The convergence rate of the scheme [eqs. (13)–(16)] with the preferred values $w^{(r)} = d^{(r)}$ and $r = \{LL, L, R, RR\}$ is greater than or equal to 5 for all values of the parameter φ in equation (16). For the specific value $\varphi_c = \frac{1}{20}$, the fifth-order term vanishes and the convergence rate increases to 6. The classical fifth-order upwind-biased WENO scheme of Jiang and Shu is obtained for $\varphi = 0$.

The weight functions w^{LL} , w^L , w^R , and w^{RR} needed in equation (14) are given by

$$w_{j+\frac{1}{2}}^{(r)} = \frac{\alpha_r}{\sum_l \alpha_l}, \quad (17)$$

where

$$\alpha_r = d^{(r)} \left(1 + \frac{\tau_p}{\epsilon + \beta^{(r)}} \right), \quad r = \{LL, L, R, RR\}, \quad (18)$$

and $\epsilon \leq O(\Delta x^2)$. The functions $\beta^{(r)}$ are the classical smoothness indicators. [See equation (59) for the general expression.] For fifth-order schemes, they are given by

$$\begin{aligned} \beta^{LL} &= \frac{13}{12} (u_{j-2} - 2u_{j-1} + u_j)^2 + \frac{1}{4} (u_{j-2} - 4u_{j-1} + 3u_j)^2 \\ \beta^L &= \frac{13}{12} (u_{j-1} - 2u_j + u_{j+1})^2 + \frac{1}{4} (u_{j-1} - u_{j+1})^2 \\ \beta^R &= \frac{13}{12} (u_j - 2u_{j+1} + u_{j+2})^2 + \frac{1}{4} (3u_j - 4u_{j+1} + u_{j+2})^2 \\ \beta^{RR} &= \frac{13}{12} (u_{j+1} - 2u_{j+2} + u_{j+3})^2 + \frac{1}{4} (-5u_{j+1} + 8u_{j+2} - 3u_{j+3})^2. \end{aligned} \quad (19)$$

The τ_p also varies with discretization order; the expression for τ_5 is given by

$$\tau_5 = \begin{cases} (-f_{j-2} + 5f_{j-1} - 10f_j + 10f_{j+1} - 5f_{j+2} + f_{j+3})^2, & \text{for } \varphi \neq 0 \\ (f_{j-2} - 4f_{j-1} + 6f_j - 4f_{j+1} + f_{j+2})^2, & \text{for } \varphi = 0 \end{cases} \quad (20)$$

Expressions for the fourth-, seventh-, and eighth-order WENO schemes appear in the appendix.

^aThe above approach to constructing central WENO schemes is proposed in reference.⁶ In general, central high-order WENO schemes that are built in this manner, are unstable when unresolved features or strong discontinuities exist in the computational domain. The generalized energy-stable methodology presented in the next section guarantees the stability of the even order approximations while maintaining their nonoscillatory properties.

The WENO mechanics expressed in equations (17)–(20) represents a significant departure from the mechanics used in the original algorithm by Jiang and Shu.² For example, equation (18) replaces the expression

$$\alpha_r = \frac{d^{(r)}}{(\epsilon + \beta^{(r)})^2} \quad (21)$$

that is used in the weight functions given in reference.² Furthermore, $\epsilon \leq O(\Delta x^2)$ replaces $\epsilon = O(10^{-6})$ in.² Equations (17)–(20) more closely resemble the weight and smoothness indicators proposed by Borges et al. in⁸ There are differences, however, in how the parameters τ_p and ϵ are chosen; differences motivated by the following observations.

Borges et al.⁸ proposes the following function $\tilde{\tau}_5$:

$$\tilde{\tau}_5 = |\beta^{LL} - \beta^R| \quad (22)$$

and a fixed value for the parameter ϵ . Although the above weights and smoothness indicators [eqs. (17)–(19)] with the value of $\tilde{\tau}_5$ given by equation (22) significantly outperform the conventional weights of Jiang and Shu² for both continuous and discontinuous solutions, three remaining shortcomings include:

1. The value of $\tilde{\tau}_5$ given by equation (22) is not smooth because an absolute value function is used, which may reduce accuracy at points where $\beta^{LL} - \beta^R$ changes sign.
2. This approach currently does not generalize to WENO schemes with design orders other than 5. For example, neither $\tilde{\tau}_6 = |\beta^{LL} - \beta^R|$ nor $\tilde{\tau}_6 = |\beta^{LL} - \beta^{RR}|$ provides the design order of accuracy for the central sixth-order WENO scheme.
3. Near critical points where f' , f'' , and f''' vanish simultaneously, the modified weights [eqs. (17)–(19), and (22)] fail to provide the design order of convergence for the fifth-order WENO scheme if no constraints are imposed on the parameter ϵ other than $\epsilon > 0$. An example that demonstrates this property is presented in Section 6.1.

Selecting τ_5 in equation (20) to be a quadratic function of the fifth-degree undivided difference defined on the entire six-point stencil, circumvents the first, and second drawbacks encountered when using the scheme suggested in reference⁸. Indeed, τ_5 is a C^∞ function in its arguments, and can readily be generalized to WENO schemes of order p by choosing τ_p to be the p th-degree undivided difference that is defined on the entire $(p+1)$ -point stencil. In contrast to the $\tilde{\tau}_5$ found in reference,⁸ which is of order $O(\Delta x^5)$ for smooth solutions, the proposed function τ_5 as given by equation (20) is of order $O(\Delta x^8)$ and $O(\Delta x^{10})$ for $\varphi = 0$ and $\varphi \neq 0$, respectively; thus much faster convergence of the fifth- and sixth-order WENO schemes to the corresponding underlying linear schemes is achieved.^b

A remedy for the third shortcoming requires an additional modification to the approach proposed in reference.⁸ Both the fifth- and sixth-order WENO schemes with the new weights that are given by equations (17)–(20) are design-order accurate for smooth solutions, including points at which the first- and second-order derivatives of the solution vanish simultaneously. However, if all derivatives up to fourth are equal to zero, then the fifth- and sixth-order WENO schemes locally become only third-order accurate. To fully resolve this issue, the constraint $\epsilon \leq O(\Delta x^2)$ is imposed herein.

Equations (13)–(20) describe a new family of fifth-order WENO schemes. The primary difference between existing WENO schemes and this new family, is in the stencil biasing mechanics described by equations (17)–(20). Detailed theoretical justifications for the choice of τ_p and ϵ used in equations (17)–(20) are presented in sections 5.2, 5.3. There, and again in the results section, it is shown that these parameters provide fast convergence of the new WENO and ESWENO schemes to the corresponding underlying linear schemes for smooth solutions, and deliver improved shock-capturing capabilities near unresolved features.

^bThe conventional fifth-order WENO scheme that corresponds to $\varphi = 0$, does not include the downwind stencil S_{RR} ; therefore, the fourth-degree undivided difference built on the available five-point stencil, is included in equation (20). This approach to handle the narrow stencil encountered with $\varphi = 0$, also generalizes to other orders of accuracy.

IV. A General Approach to Constructing High-Order Energy-Stable Schemes

Algorithm (1) transforms an existing WENO scheme into an ESWENO scheme that is characterized by the following four properties: 1) a bounded energy estimate for arbitrary nonsmooth initial data, 2) conservation, 3) design order accuracy for sufficiently smooth data, and 4) discontinuity (shock) capturing capabilities that are similar to those of the base WENO scheme.

Algorithm 1 (Transformation from WENO to ESWENO).

-
-
- 1: Express the base WENO derivative operator as matrix D .
 - 2: Decompose D into symmetric and skew-symmetric components as $D = D_{sk} + D_{sym}$.
 - 3: Add an artificial dissipation operator D_{ad} such that the modified symmetric matrix $D_{sym} + D_{ad}$ is positive semidefinite.
 - 3a: Form the decomposition $D_{sym} = \sum_{i=0}^s [D_1^i] \Lambda_i [D_1^i]^T$,
 $2s + 1$ is the bandwidth of the matrix D .
The existence of this decomposition is established in the appendix.
 - 3b: Modify the diagonal terms of Λ_i such that they are smoothly positive.
One such approach is
$$(\bar{\lambda}_i)_{j,j} = \frac{1}{2} \left[\sqrt{(\lambda_i)_{j,j}^2 + \delta_i^2} + (\lambda_i)_{j,j} \right] \quad (23)$$
where δ_i , $0 \leq i \leq s$ are small positive constants that may depend on Δx .
 - 3c: Form the symmetric, positive semidefinite matrix
$$D_{ad} = P^{-1} \sum_{i=0}^s [D_1^i] \bar{\Lambda}_i [D_1^i]^T \quad (24)$$
 - 4: Form the energy-stable operator
$$\bar{D} = D + D_{ad} \quad (25)$$
-
-

By construction, algorithm (1) is applicable to 1-D periodic schemes of any order and produces a modified scheme that automatically satisfies the first and second properties: bounded energy estimate and conservation (See reference¹ for details.) Likewise, as shown in the next section, the additional terms added in the ESWENO formulation do not degrade the formal accuracy of the original WENO discretization (property three). However, the degree to which the two formulations differ for unresolved data is not clear. Thus, the properties of the new ESWENO scheme must be tested to ensure it retains the desirable properties of the original formulation.

ESWENO Schemes of Fifth- and Sixth-order

We now apply algorithm (1) to the one-parameter family of fifth-order WENO schemes [eqs. (17)–(20)] for the scalar 1-D wave equation (1) with $a \geq 0$. Combining equation (15) with equation (14) and substituting the resulting WENO flux $\hat{f}_{j+\frac{1}{2}}$ into equation (13) produces a stencil for the j th grid point of the form

$$D_{j,k}^5 = \frac{1}{6\Delta x} \left(\begin{array}{c|c|c|c|c|c|c} 0 & 2w_{j+1/2}^{LL} & -7w_{j+1/2}^{LL} & 11w_{j+1/2}^{LL} & 0 & 0 & 0 \\ 0 & 0 & -1w_{j+1/2}^{LL} & 5w_{j+1/2}^{LL} & 2w_{j+1/2}^L & 0 & 0 \\ 0 & 0 & 0 & 2w_{j+1/2}^R & 5w_{j+1/2}^R & -1w_{j+1/2}^R & 0 \\ 0 & 0 & 0 & 0 & 11w_{j+1/2}^{RR} & -7w_{j+1/2}^{RR} & 2w_{j+1/2}^{RR} \\ -2w_{j-1/2}^{LL} & 7w_{j-1/2}^{LL} & -11w_{j-1/2}^{LL} & 0 & 0 & 0 & 0 \\ 0 & 1w_{j-1/2}^L & -5w_{j-1/2}^L & -2w_{j-1/2}^L & 0 & 0 & 0 \\ 0 & 0 & -2w_{j-1/2}^R & -5w_{j-1/2}^R & 1w_{j-1/2}^R & 0 & 0 \\ 0 & 0 & 0 & -11w_{j-1/2}^{RR} & 7w_{j-1/2}^{RR} & -2w_{j-1/2}^{RR} & 0 \end{array} \right) \begin{pmatrix} f(u_{j-3}) \\ f(u_{j-2}) \\ f(u_{j-1}) \\ f(u_j) \\ f(u_{j+1}) \\ f(u_{j+2}) \\ f(u_{j+3}) \end{pmatrix} \quad (26)$$

with k on the interval $j - 3 \leq k \leq j + 3$. An explicit expression for the differentiation matrix D^5 follows immediately from equation (26).

The derivative matrix D^5 is now decomposed into symmetric and skew-symmetric parts as

$$D^5 = D_{skew}^5 + D_{sym}^5 .$$

As with the third-order case (ref.¹), the skew-symmetric component of D^5 and the norm, take the forms

$$D_{skew}^5 = P^{-1} Q_5 \quad ; \quad Q_5 + Q_5^T = 0 \quad ; \quad P = \Delta x I .$$

while the matrix D_{sym}^5 is expressed as

$$D_{sym}^5 = P^{-1} \left(D_1^3 \Lambda_3^5 [D_1^3]^T + D_1^2 \Lambda_2^5 [D_1^2]^T + D_1^1 \Lambda_1^5 [D_1^1]^T + D_1^0 \Lambda_0^5 [D_1^0]^T \right) . \quad (27)$$

The matrices Λ_j^5 are diagonal with expressions for the j th element defined by

$$(\lambda_3^5)_{j,j} = \frac{1}{6} \left[w_{j+5/2}^{LL} - w_{j+1/2}^{RR} \right] \quad (28)$$

$$(\lambda_2^5)_{j,j} = \frac{1}{12} \left[\begin{array}{c} +w_{j+3/2}^{LL} - 4w_{j+5/2}^{LL} + w_{j+3/2}^L \\ -w_{j+1/2}^R + 4w_{j-1/2}^{RR} - w_{j+1/2}^{RR} \end{array} \right] \quad (29)$$

$$(\lambda_1^5)_{j,j} = \frac{1}{12} \left[\begin{array}{ccc} & 3w_{j+1/2}^{LL} & -5w_{j+3/2}^{LL} & +2w_{j+5/2}^{LL} \\ & +w_{j+1/2}^L & -w_{j+3/2}^L & \\ & +w_{j-1/2}^R & -w_{j+1/2}^R & \\ -2w_{j-3/2}^{RR} & +5w_{j-1/2}^{RR} & -3w_{j+1/2}^{RR} & \end{array} \right] \quad (30)$$

$$(\lambda_0^5)_{j,j} = \frac{1}{2} \left[\begin{array}{c} -w_{j-1/2}^{LL} - w_{j-1/2}^L - w_{j-1/2}^R - w_{j-1/2}^{RR} \\ +w_{j+1/2}^{LL} + w_{j+1/2}^L + w_{j+1/2}^R + w_{j+1/2}^{RR} \end{array} \right] = 0 \quad (31)$$

Because $\sum_r w_i^{(r)} = 1$, Λ_0^5 is always equal to zero, and is not included in D_{ad}^5 . The sign of the diagonal terms $(\lambda_i^5)_{j,j}$, $i = 1, 2, 3$, could be either positive or negative; thus, the conventional fifth- and sixth-order WENO schemes may become locally unstable. If we define $(\bar{\lambda}_i^5)_{j,j}$, $i = 1, 2, 3$, to be smoothly positive

$$(\bar{\lambda}_i^5)_{j,j} = \frac{1}{2} [\sqrt{(\lambda_i^5)_{j,j}^2 + \delta_i^2} + (\lambda_i^5)_{j,j}] ,$$

then the additional artificial dissipation operator becomes $\bar{D}_{ad}^5 = P^{-1} \sum_{i=1}^s [D_1^i] (\bar{\Lambda}_i^5) [D_1^i]^T$, and the resulting energy-stable scheme is obtained by adding the additional dissipation term to the original WENO scheme. That is,

$$\bar{D}^5 = D^5 + \bar{D}_{ad}^5 . \quad (32)$$

By construction, D^5 satisfies all of the conditions of Theorem 1, thereby providing stability of the fifth- and sixth-order ESWENO schemes that are defined by equation (32).

V. Consistency Analysis

V.A. Necessary and Sufficient Conditions for Consistency of WENO Schemes

We now derive the necessary and sufficient conditions for the weight functions $w_i^{(r)}$ for a family of p th-order WENO schemes to attain the design order of accuracy. Similar conditions have been obtained for the conventional fifth-order WENO scheme in reference.⁷ With the same approach discussed in section 3 for $p = 5$, a one-parameter family of p th-order WENO fluxes can be constructed by using a convex combination of $(s + 1)$ fluxes $f_i^{(r)}$ of s th order as

$$\hat{f}_{j\pm 1/2} = \sum_r w_{j\pm 1/2}^{(r)} f_{j\pm 1/2}^{(r)} , \quad (33)$$

with

$$f_{j\pm 1/2}^{(r)} = h(x_{j\pm 1/2}) + \sum_{l=s}^p c_l^{(r)} \Delta x^l + O(\Delta x^{p+1}), \quad (34)$$

where $h(x)$ is the numerical flux function that is implicitly defined as

$$f(x) = \frac{1}{\Delta x} \int_{x-\frac{\Delta x}{2}}^{x+\frac{\Delta x}{2}} h(\eta) d\eta \quad (35)$$

and $c_l^{(r)}$ are constants that do not depend on Δx .

The corresponding p th-order WENO operator that approximates the first-order spatial derivative is given by

$$[D^p \mathbf{f}]_j = \frac{\hat{f}_{j+1/2} - \hat{f}_{j-1/2}}{\Delta x} = \frac{\sum_r \left(w_{j+1/2}^{(r)} f_{j+1/2}^{(r)} - w_{j-1/2}^{(r)} f_{j-1/2}^{(r)} \right)}{\Delta x}, \quad (36)$$

where $[\cdot]_j$ is a j th component of a vector, the index r in equation (36) sweeps over all $(s+1)$ stencils, and $w^{(r)}$ is a nonlinear weight function that is assigned to the corresponding s -point stencil S_r . For sufficiently smooth solutions, the weights $w^{(r)}$ approach their preferred values $d^{(r)}$, so that the WENO operator converges to the target linear operator D^{Target} as

$$[D^{\text{Target}} \mathbf{f}]_j = \frac{f_{j+1/2}^{\text{Target}} - f_{j-1/2}^{\text{Target}}}{\Delta x} = \frac{\sum_r \left(d^{(r)} f_{j+1/2}^{(r)} - d^{(r)} f_{j-1/2}^{(r)} \right)}{\Delta x}, \quad (37)$$

where $d^{(r)}$ is a one-parameter family of constants chosen to ensure p th-order convergence of the target operator to the exact value of the first-order derivative at x_j . That is,

$$[D^{\text{Target}} \mathbf{f}]_j = \frac{\partial f}{\partial x} \Big|_{x=x_j} + O(\Delta x^p). \quad (38)$$

The coefficients $d^{(r)}$ for one-parameter families of linear target schemes up to eighth order are given in the appendix. All target linear schemes in the family are $(2s-1)$ th-order accurate, except one central scheme, which is $(2s)$ th-order accurate.

Subtracting equation (37) from equation (36) and using equation (34), we have

$$\begin{aligned} [D^p \mathbf{f}]_j - [D^{\text{Target}} \mathbf{f}]_j &= \frac{\sum_r \left[(w_{j+1/2}^{(r)} - d^{(r)}) f_{j+1/2}^{(r)} - (w_{j-1/2}^{(r)} - d^{(r)}) f_{j-1/2}^{(r)} \right]}{\Delta x} \\ &= \frac{1}{\Delta x} \sum_r \left[(w_{j+1/2}^{(r)} - d^{(r)}) h^{(r)}(x_{j+1/2}) - (w_{j-1/2}^{(r)} - d^{(r)}) h^{(r)}(x_{j-1/2}) \right] \\ &\quad + \sum_{l=s}^p \sum_r \Delta x^{l-1} c_l^{(r)} \left[(w_{j+1/2}^{(r)} - d^{(r)}) - (w_{j-1/2}^{(r)} - d^{(r)}) \right] + O(\Delta x^p) \end{aligned} \quad (39)$$

From equation (39) it immediately follows that to retain p th-order accuracy, the weights of the WENO operator D^p should satisfy the following necessary and sufficient conditions:

$$\begin{aligned} \sum_r \left[w_{j\pm 1/2}^{(r)} - d^{(r)} \right] &= O(\Delta x^{p+1}) \\ \sum_r c_s^{(r)} \left[(w_{j+1/2}^{(r)} - d^{(r)}) - (w_{j-1/2}^{(r)} - d^{(r)}) \right] &= O(\Delta x^{p-s+1}) \\ \dots \\ \sum_r c_p^{(r)} \left[(w_{j+1/2}^{(r)} - d^{(r)}) - (w_{j-1/2}^{(r)} - d^{(r)}) \right] &= O(\Delta x) \end{aligned} \quad (40)$$

Here, we use the following properties of $h(x)$ and $d^{(r)} : f'(x) = \frac{h(x_{j+1/2}) - h(x_{j-1/2})}{\Delta x}$, and $\sum_r d^{(r)} = 1$.

By construction, the weights [eq. (17)] are normalized such that $\sum_r w_{\cdot}^{(r)} = 1$; thus, the first constraint in equation (40) is satisfied identically. To simplify the analysis, especially for $f(x)$ with an arbitrary number of vanishing derivatives, we hereafter use the following sufficient condition on $w_{\cdot}^{(r)}$ for the conventional WENO scheme to attain p th-order accuracy:

$$w_{\cdot}^{(r)} - d^{(r)} = O(\Delta x^{p-s+1}) . \quad (41)$$

This constraint is a direct consequence of the necessary and sufficient conditions [eq. (40)].

V.B. Sufficient Conditions for Consistency of ESWENO Schemes

In this section, we show that the conditions [eq. (41)] and the constraints on δ_i in equation (23):

$$\delta_i = O(\Delta x^{p-2i+1}) , \quad 1 \leq i \leq s , \quad (42)$$

guarantee that the energy-stable modifications of the conventional p th-order WENO scheme (see section 4) preserve the design order of the original scheme. As follows from equation (25), the ESWENO operator consists of two terms: one is the original WENO operator and the other is the additional artificial dissipation operator D_{ad} that is given by equation (24). As shown in the previous section, the WENO operator is p th-order accurate if equation (41) holds. Hence, we need only show that $D_{ad}\mathbf{f} = O(\Delta x^p)$.

Let us prove this conjecture for the one-parameter family of fifth-order ESWENO schemes that is presented in Section 4.1. Note that the term $P^{-1}D_1^3\Lambda_0[D_1^3]^T$ in equation (27) is identically equal to zero because of the normalization $\sum_r w_{\cdot}^{(r)} = 1$; it need not be included in D_{ad} . Thus, the additional artificial dissipation term is given by

$$D_{ad}\mathbf{f} = P^{-1}D_1\bar{\Lambda}_1[D_1]^T\mathbf{f} + P^{-1}D_1^2\bar{\Lambda}_2[D_1^2]^T\mathbf{f} + P^{-1}D_1^3\bar{\Lambda}_3[D_1^3]^T\mathbf{f} \quad (43)$$

$$\bar{\lambda}_i = \frac{1}{2} \left[\sqrt{\lambda_i^2 + \delta_i^2} + \lambda_i \right] , \quad i = 1, 2, 3 \quad (44)$$

where λ_i is a j th diagonal element of the matrix Λ_i . For simplicity, we have omitted the superscript 5 and the subscript (j, j) in this section.

First, we evaluate the terms λ_1 , λ_2 , and λ_3 that are defined by equations (28-30). To simplify the derivation, the sufficient conditions [eq. (41)] for the one-parameter family of fifth-order ESWENO schemes is rewritten in the following form:

$$w_{\cdot}^{(r)} - d^{(r)} = \left(\varphi - \frac{1}{20} \right) O(\Delta x^3) + O(\Delta x^4) . \quad (45)$$

In equation (45), the stencil width s of each reconstruction polynomial is equal to 3, and the order p of this family of schemes is equal to 5 if $\varphi \neq \frac{1}{20}$ or 6 if $\varphi = \frac{1}{20}$. As follows from equation (45), the stiffer constraint on the weights should be imposed to obtain sixth-order accuracy.

Replacing $w_{\cdot}^{(r)}$ in λ_2 with the corresponding preferred values $d^{(r)}$ and using equations (16) and (29), for any value of the parameter φ yields

$$\frac{1}{12} [d^{LL} - 4d^{LL} + d^L - d^R + 4d^{RR} - d^{RR}] \equiv 0 . \quad (46)$$

Subtracting equation (46) from equation (29) and taking into account equation (45) yields

$$\begin{aligned} \lambda_2 &= \frac{1}{12} \left[(w_{j+3/2}^{LL} - d^{LL}) - 4(w_{j+5/2}^{LL} - d^{LL}) + (w_{j+3/2}^L - d^L) \right. \\ &\quad \left. - (w_{j+1/2}^R - d^R) + 4(w_{j-1/2}^{RR} - d^{RR}) - (w_{j+1/2}^{RR} - d^{RR}) \right] \\ &= \left(\varphi - \frac{1}{20} \right) O(\Delta x^3) + O(\Delta x^4) . \end{aligned} \quad (47)$$

By comparing equations (29) and (30), one can see that λ_1 is at least one order higher than that of λ_2 because of an additional cancellation that occurs within each group of terms that is associated with the same stencil. For example, expanding all of the terms w_{\cdot}^{LL} in equation (30) about x_j yields

$$3w_{j+1/2}^{LL} - 5w_{j+3/2}^{LL} + 2w_{j+5/2}^{LL} = -2 \left. \frac{\partial w^{LL}}{\partial x} \right|_{x_j} \Delta x + O(\Delta x^2), \quad (48)$$

which gives an extra factor $O(\Delta x)$ compared with the corresponding terms w_{\cdot}^{LL} in equation (30): $w_{j+3/2}^{LL} - 4w_{j+5/2}^{LL} = O(1)$. The same conclusion can be drawn for the other groups of terms that are associated with the L , R , and RR stencils in equation (30), which leads to

$$\lambda_1 = \left(\varphi - \frac{1}{20} \right) O(\Delta x^4) + O(\Delta x^5). \quad (49)$$

Applying the same procedure to λ_3 yields

$$\begin{aligned} \lambda_3 &= \frac{1}{6} (d^{LL} - d^{RR}) + \frac{1}{6} \left[(w_{j+5/2}^{LL} - d^{LL}) - (w_{j+1/2}^{RR} - d^{RR}) \right] \\ &= \frac{1}{6} \left(\frac{1}{10} - 2\varphi \right) + \left(\varphi - \frac{1}{20} \right) O(\Delta x^3) + O(\Delta x^4). \end{aligned} \quad (50)$$

To evaluate each term in equation (43), we consider three cases: 1) $|\lambda_i| \gg \delta_i > 0$, 2) $\lambda_i = O(\delta_i)$, and 3) $|\lambda_i| \ll \delta_i$, $i = 1, 2, 3$. If we assume that $|\lambda_i| \gg \delta_i > 0$, then equation (44) can be expanded as follows:

$$\bar{\lambda}_i = \frac{|\lambda_i| + \lambda_i}{2} + \frac{\delta_i^2}{4|\lambda_i|}, \quad (51)$$

which yields

$$\bar{\lambda}_i = \begin{cases} \lambda_i, & \text{if } \lambda_i > 0 \\ \delta_i, & \text{if } \lambda_i = 0 \\ \frac{\delta_i^2}{4|\lambda_i|}, & \text{if } \lambda_i < 0 \end{cases}, \quad (52)$$

where the higher order terms have been omitted. Because equation (52) has been derived under the assumption that $|\lambda_i| \gg \delta_i > 0$, we can immediately conclude that $|\lambda_i| \gg \delta_i \gg \frac{\delta_i^2}{4|\lambda_i|}$. Therefore, we only need consider that

$$\bar{\lambda}_i = \lambda_i, \quad (53)$$

which provides the lowest order of convergence for the term $D_1^i \bar{\lambda}_i [D_1^i]^T \mathbf{f}$. If we substitute equation (53) in equation (43) and use equations (47, 49, 50), then the additional ESWENO dissipation term becomes

$$\begin{aligned} D_{ad} \mathbf{f} &= \left[\left(\varphi - \frac{1}{20} \right) O(\Delta x^3) + O(\Delta x^4) \right] D_1 [D_1]^T \mathbf{f} \\ &+ \left[\left(\varphi - \frac{1}{20} \right) O(\Delta x^2) + O(\Delta x^3) \right] D_1^2 [D_1^2]^T \mathbf{f} \\ &+ \left[\frac{\frac{1}{10} - 2\varphi}{6\Delta x} + \left(\varphi - \frac{1}{20} \right) O(\Delta x^2) + O(\Delta x^3) \right] D_1^3 [D_1^3]^T \mathbf{f} \end{aligned} \quad (54)$$

If we take into account that $D_1^i [D_1^i]^T \mathbf{f} = O(\Delta x^{2i})$, then $D_{ad} \mathbf{f}$ can be recast as

$$D_{ad} \mathbf{f} = \left(\varphi - \frac{1}{20} \right) O(\Delta x^5) + O(\Delta x^6). \quad (55)$$

From equation (55) we see, that the additional dissipation term is at least fifth-order accurate for all values of the parameter φ . The fifth-order term vanishes for $\varphi = \frac{1}{20}$; for this value the order increase by one to sixth-order.

The second case can be considered in a similar manner. Substituting $\lambda_i = O(\delta_i)$, $i = 1, 2, 3$, in equation (43) yields

$$\begin{aligned} D_{ad} \mathbf{f} &= \frac{O(\delta_1)}{\Delta x} D_1 [D_1]^T \mathbf{f} + \frac{O(\delta_2)}{\Delta x} D_1^2 [D_1^2]^T \mathbf{f} + \frac{O(\delta_3)}{\Delta x} D_1^3 [D_1^3]^T \mathbf{f} \\ &= O(\delta_1 \Delta x) + O(\delta_2 \Delta x^3) + O(\delta_3 \Delta x^5). \end{aligned} \quad (56)$$

To guarantee that the ESWENO dissipation term is p th-order accurate, the following constraints should be imposed on δ_i :

$$\begin{aligned}\delta_1 &= O(\Delta x^{p-1}) \\ \delta_2 &= O(\Delta x^{p-3}) \\ \delta_3 &= O(\Delta x^{p-5}),\end{aligned}\tag{57}$$

where p is equal to 5 for $\varphi \neq \frac{1}{20}$ or 6 for $\varphi = \frac{1}{20}$. Note that the constraints [eq. (57)] are fully consistent with those that are given by equation (42). The third case, $|\lambda_i| \ll \delta_i$, is similar to the second one and results in the same constraints [eq. (57)] on δ_i ; therefore the third case is not presented here.

Remark 4. Note that δ_i , $i = 1, 2, 3$, are user-defined parameters; therefore, the conditions [eq. (42)] can always be met.

Remark 5. Although only fifth- and sixth-order ESWENO schemes have been analyzed in this section, the same procedure is directly applicable to the additional ESWENO schemes presented in the appendix. Thus, we can conclude that if equations (41) and (42) hold, then all the ESWENO schemes that are considered in this paper are design-order accurate.

V.C. Consistency of the ESWENO scheme with New Weights

The new weight functions for the one-parameter family of p th-order WENO and ESWENO schemes are given by

$$w^{(r)} = \frac{\alpha_r}{\sum_l \alpha_l}, \quad \alpha_r = d^{(r)} \left(1 + \frac{\tau_p}{\epsilon + \beta^{(r)}} \right),\tag{58}$$

where $\beta^{(r)}$ are the classical smoothness indicators:

$$\beta^{(r)} = \sum_{l=1}^{s-1} \Delta x^{2l-1} \int_{x_{j-\frac{1}{2}}}^{x_{j+\frac{1}{2}}} \left(\frac{d^l q_r(x)}{d^l x} \right)^2 dx,\tag{59}$$

$q_r(x)$ is an $(s-1)$ th-degree reconstruction polynomial that is defined on a stencil S_r , and ϵ is a small positive parameter that can depend on Δx . In equation (58), τ_p is defined by

$$\tau_p = (V < x_{j-s+1}, \dots, x_{j+s} >)^2, \text{ for } \varphi \neq 0\tag{60}$$

$$\tau_p = (V < x_{j-s+1}, \dots, x_{j+s-1} >)^2, \text{ for } \varphi = 0\tag{61}$$

where $V < x_{j-s+1}, \dots, x_{j+s} >$ is the p th-degree, undivided difference. Note that for the original WENO schemes of Jiang and Shu,² which correspond to $\varphi = 0$, the entire stencil includes only $(2s-1)$ points; therefore, the highest degree of undivided differences that can be constructed on this stencil is $2s-2$, rather than $2s-1$, which is used for the other schemes in this one-parameter family. In particular, $w^{(r)}$, $\beta^{(r)}$, and τ_5 for the fifth- and sixth-order WENO and ESWENO schemes are given by equations (17)–(20). Another scheme that requires special consideration is the central ESWENO scheme, which is obtained by setting $\varphi = \varphi_c$, so that it is one order higher than that of the other schemes in the family.

First, we present a truncation error analysis for the entire one-parameter family of p th-order ESWENO schemes, except for the two schemes that correspond to $\varphi = 0$ and $\varphi = \varphi_c$. We demonstrate that the new weights that are defined by equations (58)–(60) satisfy the sufficient condition [eq. (41)] for smooth solutions with any number of vanishing derivatives if the following constraint is imposed on the parameter ϵ in equation (58):

$$\epsilon \geq O(\Delta x^{p+s-1}) > 0,\tag{62}$$

where p is a design order of the scheme and $(s-1)$ is a degree of the corresponding reconstruction polynomials.

If we assume that all of the required derivatives are continuous and use the properties of the Newton divided differences, then the Taylor series expansions of $\beta^{(r)}$ and τ_p ($\varphi \neq 0$) at x_j are given by

$$\beta^{(r)} = f'^2 \Delta x^2 + O(\Delta x^3),\tag{63}$$

$$\tau_p = (f^{(p)})^2 \Delta x^{2p} + O(\Delta x^{2p+1}) , \quad (64)$$

where f' and $f^{(p)}$ are the first- and p th-order derivatives of f at x_j . For example, for the family of fifth-order WENO schemes, these expansions are

$$\begin{aligned} \beta^{LL} &= f'^2 \Delta x^2 + \left(\frac{13}{12} f''^2 - \frac{2}{3} f' f''' \right) \Delta x^4 + \left(-\frac{13}{6} f'' f''' + \frac{1}{2} f' f'''' \right) \Delta x^5 + O(\Delta x^6) \\ \beta^L &= f'^2 \Delta x^2 + \left(\frac{13}{12} f''^2 + \frac{1}{3} f' f''' \right) \Delta x^4 + O(\Delta x^6) \\ \beta^R &= f'^2 \Delta x^2 + \left(\frac{13}{12} f''^2 - \frac{2}{3} f' f''' \right) \Delta x^4 + \left(\frac{13}{6} f'' f''' - \frac{1}{2} f' f'''' \right) \Delta x^5 + O(\Delta x^6) \\ \beta^{RR} &= f'^2 \Delta x^2 + \left(\frac{13}{12} f''^2 - \frac{11}{3} f' f''' \right) \Delta x^4 + \left(\frac{13}{3} f'' f''' - 5 f' f'''' \right) \Delta x^5 + O(\Delta x^6) \end{aligned} \quad (65)$$

$$\tau_5 = \left(f^{(5)} \right)^2 \Delta x^{10} + O(\Delta x^{11}) , \quad \text{for } \varphi \neq 0 . \quad (66)$$

We first consider a case with $f'(x_j) \neq 0$. Substituting equations (63) and (64) in equation (58) and accounting for equation (62) yields

$$\frac{\tau_p}{\epsilon + \beta^{(r)}} = O(\Delta x^{2p-2}) (1 - O(\Delta x^{p+s-3})) , \quad (67)$$

which leads to

$$w^{(r)} = d^{(r)} + O(\Delta x^{2p-1}) . \quad (68)$$

Note that the order of convergence of $w^{(r)}$ to its preferred value is $2p - 1$ rather than $2p - 2$. The main reason for such “superconvergence” is the additional cancellation that occurs because the leading truncation error terms of all of the smoothness indicators are identical to each other if $f' \neq 0$, as can be seen in equation (63). Equations (67) and (68) are valid only for $p \geq 3$ and are not applicable to the third-order WENO and ESWENO schemes that correspond to $\varphi = 0$. The detailed analysis of these third-order schemes ($\varphi = 0$) is presented in reference.¹ By comparing equation (68) with equation (41), we can immediately conclude that the new weights satisfy the sufficient condition [eq. (41)], ensuring that both the WENO and ESWENO schemes are design-order accurate. Furthermore, for schemes of order 3 ($\varphi \neq 0$) or higher, the weights converge to their preferred values at a rate that is significantly faster than that given by the sufficient condition (41). The result is a much faster rate of convergence for both the ESWENO and WENO schemes to the corresponding target linear schemes, even on coarse and moderate grids.

The next issue that is addressed is the convergence of the ESWENO schemes near the critical points at which the first-order and higher order derivatives of the flux approach zero. Let x_c be a critical point at which the flux function is sufficiently smooth and at which its derivatives of order up to n_{vd} th are equal to zero. That is,

$$f'(x_c) = \dots = f^{(n_{vd})}(x_c) = 0 , \quad f^{(n_{vd}+1)}(x_c) \neq 0 .$$

In contrast to the previous case for which $f' \neq 0$, the leading truncation error terms of the smoothness indicators at the critical point are not equal to each other; thus, no additional cancellation occurs. For any number of vanishing derivatives, the following inequalities always hold:

$$\epsilon \geq O(\Delta x^{p+s-1}) \gg O(\Delta x^{2p}) \geq \tau_p ,$$

which yields

$$\frac{\tau_p}{\epsilon + \beta^{(r)}} \ll 1 . \quad (69)$$

By using equation (69), the weights can be recast as

$$w^{(r)} = \frac{d^{(r)} + d^{(r)} \frac{\tau_p}{\epsilon + \beta^{(r)}}}{1 + \sum_l \frac{\tau_p}{\epsilon + \beta^{(l)}}} = d^{(r)} + O\left(\frac{\tau_p}{\epsilon + \beta^{(r)}}\right) , \quad (70)$$

where we use $\sum_r d^{(r)} = 1$. For any number of vanishing derivatives, we have

$$\frac{\tau_p}{\epsilon + \beta^{(r)}} \leq \frac{\tau_p}{\epsilon} \leq \frac{O(\Delta x^{2p})}{O(\Delta x^{p+s-1})} = O(\Delta x^{p-s+1}) . \quad (71)$$

From equation (71) we see that $w^{(r)}$ converges to $d^{(r)}$ at the rate of $O(\Delta x^{p-s+1})$ or higher and satisfies the sufficient condition (41).

As mentioned at the beginning of this section, the two schemes that correspond to $\varphi = 0$ and $\varphi = \varphi_c$ require special consideration. Using the same procedure that is outlined above, we can easily show that if the parameter ϵ satisfies the constraints

$$\begin{aligned} \epsilon &\geq O(\Delta x^{3s-4}) , & \text{for } \varphi = 0 \\ \epsilon &\geq O(\Delta x^{3s-3}) , & \text{for } \varphi = \varphi_c , \end{aligned} \quad (72)$$

then the corresponding ESWENO schemes are design-order accurate regardless of the number of vanishing derivatives of the solution. The constraints [eq. (72)] are derived using the following relations between the order of the scheme and the degree of the reconstruction polynomials:

$$\begin{aligned} p &= 2s - 1, & \text{for } \varphi = 0 \\ p &= 2s, & \text{for } \varphi = \varphi_c . \end{aligned}$$

Also, note that if no constraint is imposed on ϵ except that it must be strictly positive, then the order of convergence of the p th-order WENO and ESWENO schemes with the new weights may deteriorate from p to s . Indeed, for a sufficiently large number of vanishing derivatives n_{vd} , $\beta^{(r)}$ and τ_p may become of the same order. For example, for the family of fifth-order schemes ($\varphi \neq 0$), this type of degeneration occurs at $n_{vd} = 4$. If $f' = f'' = f''' = f'''' = 0$, $f^{(5)} \neq 0$, and $\epsilon \leq O(\Delta x^{10})$, which *does not* satisfy the condition given in equation (62), then equations (65) and (66) lead to

$$\frac{\tau_5}{\epsilon + \beta^{(r)}} = \frac{O(\Delta x^{10})}{O(\Delta x^{10}) + O(\Delta x^{10})} = O(1) . \quad (73)$$

As a result, the weights are of order $O(1)$ and the fifth-order WENO and ESWENO schemes locally degenerate to third order.

Remark 6. In reference,⁸ the following modification of the weight functions given in equations (17)–(19), and (22) is proposed to recover the fifth-order rate of convergence if $n_{vd} \leq 2$:

$$w^{(r)} = \frac{\alpha_r}{\sum_l \alpha_l}, \quad \alpha_r = d^{(r)} \left[1 + \left(\frac{\tau_5}{\epsilon + \beta^{(r)}} \right)^m \right] , \quad (74)$$

where $m = 2$. However, the modified weights [eq. (74)] still experience the same degeneration in accuracy near critical points for any choice of the parameter m if $n_{vd} \leq 6$. We demonstrate this with the following “thought” experiment. First, build a polynomial of degree 7 (or higher) such that at least 6 derivatives vanish at a single point. Next, connect this polynomial to a constant polynomial at the point where the derivatives of the first polynomial vanish. The solution to equation (1) is then a six times continuously differentiable function everywhere on the combined piecewise polynomials. Note that the underlying linear scheme is fifth-order accurate in this case. If we assume that the LL stencil is located completely in the constant part of the solution (i.e. $f_{j-2} = f_{j-1} = f_j$) while the other two stencils include points from the polynomial part of the solution, then we have $\beta^{LL} = 0$, $\beta^L \neq 0$, and $\beta^R \neq 0$. As a result, $\tau_5 = |\beta^{LL} - \beta^R| = \beta^R$. If no constraint is imposed on ϵ , then we can always choose ϵ such that $\beta^R \gg \epsilon \rightarrow 0$ on any given grid, which yields

$$w^{(R)} - d^{(R)} = O\left(\frac{\tau_5}{\epsilon + \beta^R}\right)^m = O\left(\frac{\beta^R}{\epsilon + \beta^R}\right)^m = O(1) - O\left(\frac{\epsilon}{\beta^R}\right) \rightarrow O(1),$$

This leads to $w^R = O(1)$ and, consequently, to a loss of the design order of accuracy. Note that this problem persists regardless of the choice of m in equation (74).

Remark 7. The parameter ϵ is user-defined, and therefore, the sufficient conditions [eqs. (62) and (72)] can always be satisfied.

Remark 8. Equations (62) and (72) do not provide sharp estimates for the parameter ϵ , which can be weakened if additional information regarding the number of vanishing derivatives is available a priori. Note, however, that the constraints [eqs. (62) and (72)] guarantee the design order of convergence of the corresponding WENO and ESWENO schemes for smooth solutions with an arbitrary number of vanishing derivatives.

The last issue that we discuss in this section concerns discontinuous and unresolved solutions. To successfully emulate the ENO strategy, a stencil for which the solution is discontinuous is eliminated from the approximation by effectively nullifying the corresponding weight that is associated with this stencil. Let a discontinuity be located inside a stencil S_r , while the solution is smooth in all other stencils. We can easily verify that $\tau_p = O(1)$, because τ_p involves all points of the entire stencil including those that contain the discontinuity. Therefore, the weight $w^{(r)}$ can be evaluated as

$$w^{(r)} = \frac{d^{(r)} \left[1 + \frac{O(1)}{\epsilon + O(1)} \right]}{O(1) + \sum_{l \neq r} \frac{O(1)}{\epsilon + O(\Delta x^2)}} = \frac{O(1)}{O(1) + \frac{O(1)}{\epsilon + O(\Delta x^2)}} = O(1) [\epsilon + O(\Delta x^2)] \quad (75)$$

Based on the above equation, to reduce the influence of ϵ on the solution near the discontinuity, the parameter ϵ should satisfy the following constraint:

$$\epsilon \leq O(\Delta x^2) . \quad (76)$$

Indeed, if equation (76) is met, then $w^{(r)}$ is of the order $O(\Delta x^2)$ and has the same order of magnitude as it would have if $\epsilon = 0$. Hence, the parameter ϵ must be bounded not only from below by equations (62) and (72), but also from above by equation (76).

Another consideration that can help us optimally select the parameter ϵ is the manner in which the WENO and ESWENO schemes handle small-amplitude oscillations. Consider a solution that contains small-amplitude spurious oscillations

$$f = f_s + \delta f, \quad (77)$$

where f_s is a smooth component and δf is a nonsmooth, high-frequency component of the solution. By substituting equation (77) in equation (59) and assuming that the contribution of the smooth component is negligibly small, we have

$$\beta^{(r)} = O(\delta f^2) .$$

As follows from equation (58), if $\epsilon \gg O(\delta f^2)$, then the denominator $\epsilon + \beta^{(r)}$ is dominated by ϵ , and these spurious oscillations cannot be detected by the ESWENO dissipation mechanism. However, if $\epsilon \leq O(\delta f^2)$, then the weights begin to deviate from their preferred values, which increases dissipation in those stencils containing spurious oscillations.

From these considerations it follows that the lower bound of the constraints on ϵ given by equations (62), (72), and (76) should be used (1) to obtain the design order of convergence at the smooth parts of the solutions, (2) to effectively damp high-frequency spurious oscillations, and (3) to provide good shock-capturing capabilities near strong discontinuities. Therefore, in our numerical experiments, we use

$$\epsilon = \begin{cases} O(\Delta x^{3s-4}) , & \text{for } \varphi = 0 \\ O(\Delta x^{3s-3}) , & \text{for } \varphi = \varphi_c \\ O(\Delta x^{3s-2}) , & \text{otherwise} \end{cases} \quad (78)$$

where $s - 1$ is the degree of the reconstruction polynomials. With the above selection of ϵ , all spurious oscillations of amplitude $O(\epsilon^{1/2})$ and higher are suppressed by the ESWENO dissipation mechanism. The same conclusions can be drawn for the WENO schemes with the new weights given by equations (58)–(61).

VI. Numerical Results

We now assess the performance of the fourth-, fifth-, and sixth-order ESWENO schemes with the new weights and compare them with the conventional WENO counterparts. For all of the numerical experiments that are presented, the parameters ϵ of the ESWENO weight functions and the parameters δ_i of the additional artificial dissipation operator are chosen based on equations (78) and (42) with two minor modifications. First, to preserve the scale invariance of the original WENO schemes, the physical grid spacing Δx in

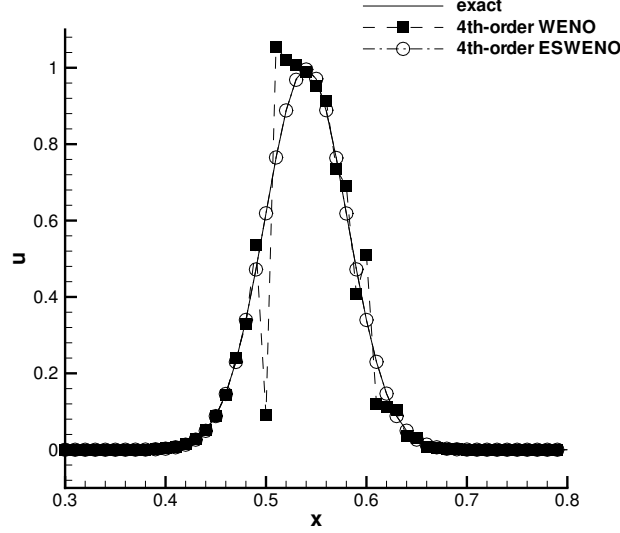


Figure 2. Solutions obtained with fourth-order WENO and ESWENO schemes on 101-point grid for linear wave equation with initial condition [eq. (81)] at $t = 0.04$.

equations (42) and (78) is replaced with $\Delta\xi$, where $\Delta\xi = 1/J$ and J is the total number of grid cells. Second, as follows from equation (58), the parameter ϵ should be scaled consistently with $\beta^{(r)}$. In regions where the solution is smooth, for the third- and fourth-order WENO and ESWENO schemes, $\beta^{(r)}$ approximates $f'^2 \Delta\xi^2$. For the fifth- and sixth-order schemes, $\beta^{(r)}$ approximates the linear combination of the same first-order derivative term and a second-order derivative term that is proportional to f''^2 . The same pattern persists for higher order schemes as well. In the vicinity of discontinuities, $\beta^{(r)}$ is of the order $O(f^2)$. If we take into account the above considerations, for all test problems considered the parameter ϵ is set to

$$\epsilon = \begin{cases} C\Delta\xi^{3s-4}, & \text{for } \varphi = 0 \\ C\Delta\xi^{3s-3}, & \text{for } \varphi = \varphi_c \\ C\Delta\xi^{3s-2}, & \text{otherwise} \end{cases} \quad (79)$$

$$C = \max_{\xi \neq \xi_d} \left(\|f_0^2\|, \|f_0'^2\|, \dots, \left\| \left(f_0^{(s-1)} \right)^2 \right\| \right),$$

where $f_0 = f[u_0(\xi)]$ is the initial flux, $u_0(\xi)$ is the initial condition, $f_0^{(s-1)}$ is the $(s-1)$ th-order derivative of f_0 with respect to ξ , $s-1$ is the degree of the reconstruction polynomials, ξ_d is a set of points at which the solution is discontinuous, and $\|\cdot\|$ is a norm in which the solution is sought. The scaling factor C in equation (79) can easily be evaluated because it depends only on the initial condition for which the locations of all discontinuities are known a priori. Note that the parameter ϵ is calculated once and the same value is used over the entire time interval of integration; thus the computational cost does not increase.

In accordance with equation (23), the parameter δ_i should be scaled consistently with λ_i . Because λ_i is a linear combination of the weights with each being of the order $O(1)$, the scaling factor of δ_i is set equal to one, which leads to

$$\delta_i = \Delta\xi^{p-2i+1}. \quad (80)$$

Equations (79) and (80) eliminate the ambiguity in determining the parameters ϵ and δ_i for the ESWENO schemes; thus, the equations for ϵ and δ_i are free of tuning parameters. Furthermore, equations (79) and (80) are fully consistent with the sufficient conditions [eqs. (42) and (78)] and allow the ESWENO schemes to be invariant when the spatial and time variables are scaled by the same factor. Note that the parameter ϵ for the conventional WENO schemes of Jiang and Shu is set to 10^{-6} as recommended in.² In accordance with the recommendations of Borges et al.,⁸ the parameter ϵ for the fifth-order WENO scheme with the weights given by equations (17)–(19), and (22), which is referred as WENO-Z, is set to 10^{-40} .

The time derivative for all steady test problems is approximated by using a third-order total variation diminishing (TVD) Runge-Kutta method that is developed in reference,¹¹ while unsteady problems are integrated by using a fourth-order low-storage Runge-Kutta method (ref.¹²). To reduce the fourth-order temporal error component and make it consistent with the spatial error of fifth- and sixth-order schemes, the time step in global grid refinement studies is reduced by a factor of $2^{6/4}$ for each doubling of the number of grid points in space. The Courant-Friedrich-Levy (CFL) number has been set to 0.3 and 0.6 for the steady and unsteady test problems, respectively.

VI.A. Scalar Linear Wave Equation

We begin by verifying that the new class of ESWENO schemes provide the design order of convergence for smooth problems, including local extrema. To check this property, we consider equation (1) with $a = 1$ and the following initial condition:

$$u_0(x) = e^{-300(x-x_c)^2}, \quad (81)$$

where x_c is 0.5. The computational domain for this test problem is set to $0 \leq x \leq 1$. Numerical solutions are calculated on a sequence of globally refined uniform grids and advanced in time up to $t = 1$, which corresponds to one period in time.

First, we show that the conventional fourth-order WENO scheme is unstable for this smooth problem; however, the corresponding ESWENO is stable, and its solution is in excellent agreement with the exact solution, as shown in Figure 2. To make the conventional fourth-order WENO scheme stable, a smoothness

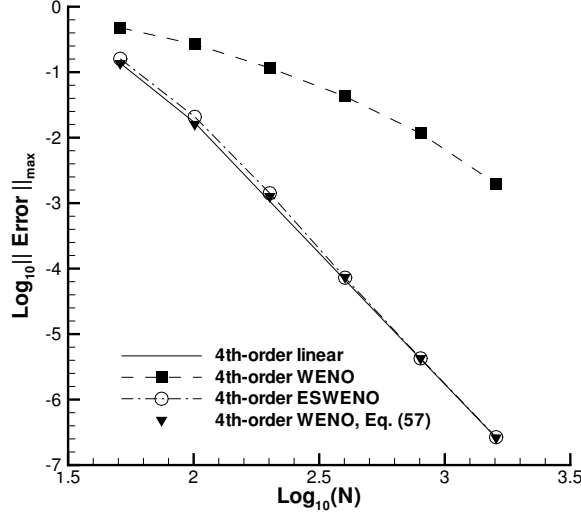


Figure 3. L_∞ error norms obtained with the fourth-order linear, WENO, and ESWENO schemes for linear wave equation with initial condition given in equation (81).

indicator that corresponds to the downwind stencil has been modified as follows:

$$\bar{\beta}^R = \left[\frac{(\beta^L)^k + (\beta^C)^k + (\beta^R)^k}{3} \right]^{1/k}, \quad (82)$$

where k is a constant that is greater than 1. Note that $\bar{\beta}^R$ is a C^∞ function of its arguments and approaches $\max(\beta^L, \beta^C, \beta^R)$ as $k \rightarrow \infty$. In contrast to equation (82), a modified smoothness indicator $\bar{\beta}^R = \max(\beta^L, \beta^C, \beta^R)$ that is proposed in reference⁶ is a nonsmooth function of β^L , β^C and β^R , which may lead to the degeneration of the design order of accuracy and is more prone to spurious oscillations near unresolved features and strong discontinuities. For $k \rightarrow \infty$, the downwind smoothness indicator that is given by equation (82) prevents the corresponding weight w^R from being larger than the lesser of the other two weight functions; thus, the stencil is biased in the upwind direction near unresolved features. In smooth regions, all three smoothness indicators are of the same order, and the weights approach their preferred values of $w^L = \frac{1}{6}$, $w^C = \frac{2}{3}$, and $w^R = \frac{1}{6}$, which provides the design order of accuracy. For all of the numerical experiments that are presented herein, the parameter k in equation (82) is equal to 4.

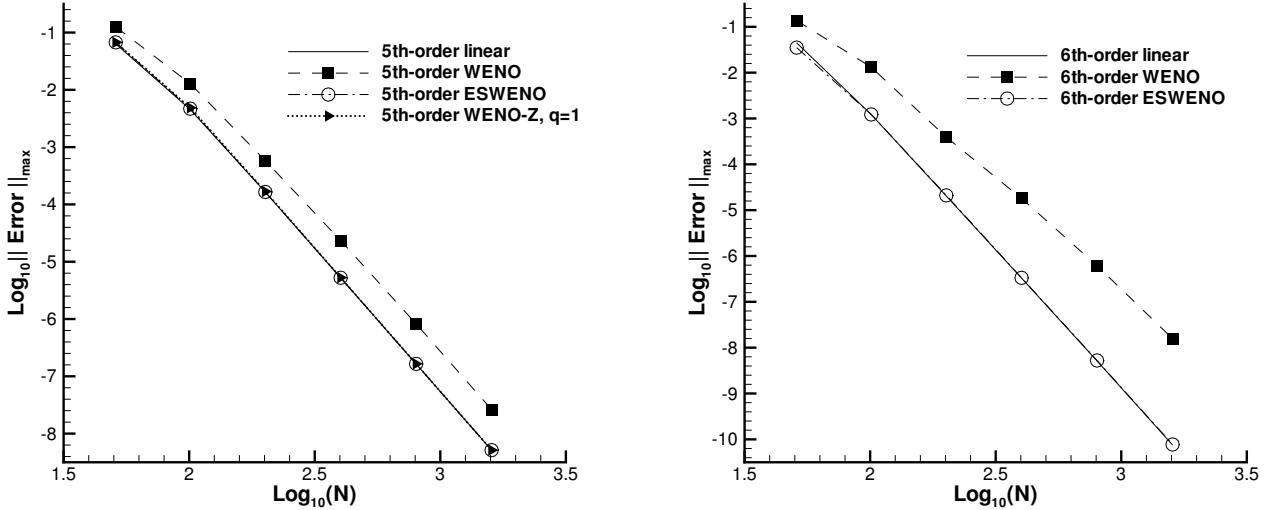


Figure 4. L_∞ error norms obtained with the fifth- and sixth-order linear, WENO, WENO-Z, and ESWENO schemes for linear wave equation with initial condition given in equation (82).

Figure 3 shows the L_∞ error norms that are obtained with the fourth-order WENO and ESWENO schemes, and the corresponding underlying linear schemes. As shown in Figure 3, the fourth-order ESWENO scheme is significantly more accurate than the conventional fourth-order WENO scheme. The L_∞ error that is obtained with the fourth-order ESWENO scheme is slightly higher than that obtained with the corresponding linear scheme on coarse meshes and reaches its theoretical limit starting at $J = 201$ grid points. The maximum error occurs at the peak of the Gaussian pulse indicating that the ESWENO scheme is design-order accurate at the smooth extrema. In contrast to the ESWENO scheme, the conventional WENO scheme demonstrates only a third-order convergence rate, even on the finest mesh with $J = 1601$, and is two to three orders of magnitude less accurate on moderate and fine meshes.

If the new weights [eqs. (58) and (59)] are used instead of their conventional counterparts, then the design order of convergence of the fourth-order central WENO scheme is recovered, as shown in figure 3. Moreover, the fourth-order WENO scheme with the new weights provides slightly better accuracy on coarse meshes than the corresponding ESWENO scheme. This result is not surprising because the ESWENO scheme has the additional dissipation term [eq. (24)], which guarantees the stability. In general, if a WENO scheme with the new weights is stable, then it is slightly less dissipative than the corresponding ESWENO counterpart. For all of the problems that are considered, however, the results obtained with the conventional WENO schemes with the weights given by equations (58) and (59) are practically indistinguishable from those of the corresponding ESWENO schemes; therefore these results are not presented hereafter.

The L_∞ error norms that are obtained with the fifth-order WENO-Z scheme and the fifth- and sixth-order WENO and ESWENO schemes for the same test problem are depicted in figure VI.A. Similar to the

fourth-order case, the conventional sixth-order central WENO scheme is unstable. This problem is avoided by using the same upwinding technique that is outlined earlier. For the sixth-order central WENO scheme, the modified smoothness indicator that corresponds to the most downwind stencil is given by

$$\bar{\beta}^{RR} = \left[\frac{(\beta^{LL})^k + (\beta^L)^k + (\beta^R)^k + (\beta^{RR})^k}{4} \right]^{1/k}. \quad (83)$$

Both the fifth-order WENO-Z and fifth- and sixth-order ESWENO schemes are equal in accuracy to the corresponding underlying linear schemes, as shown in Figure VI.A. Although the fifth-order WENO scheme exhibits the design-order convergence rate, its L_∞ error norm is nearly an order of magnitude larger than those of the corresponding fifth-order WENO-Z and ESWENO schemes. In contrast to that of the sixth-order ESWENO scheme, the L_∞ error that is obtained with the conventional sixth-order WENO scheme shows only fifth-order convergence and is quite far from the theoretical limit (represented by the corresponding sixth-order central linear scheme). Note that the WENO-Z schemes of fourth- and sixth-order are currently unavailable in the published literature and therefore are not presented herein.

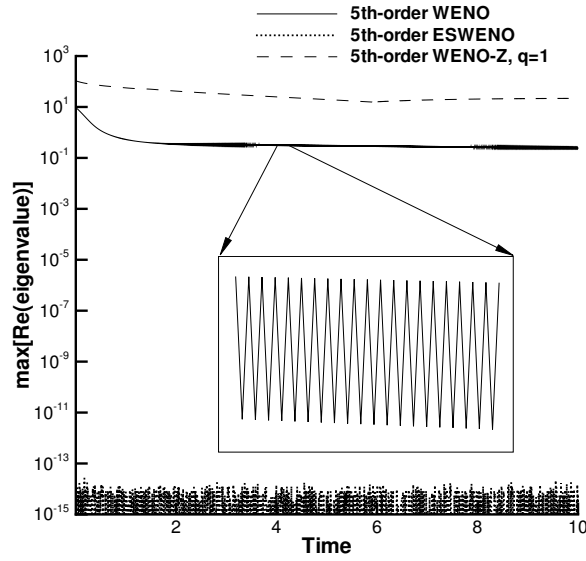


Figure 5. Time histories of rightmost eigenvalue of symmetric part of fifth-order WENO and ESWENO operators for Gaussian pulse problem.

As we have proven in sections 2 and 4.1, for the linear convection equation (1) with piecewise continuous initial conditions, the family of ESWENO schemes is stable in the energy norm. The sufficient condition for stability is the negative semidefiniteness of $-\frac{1}{2}(\bar{D} + \bar{D}^T)$, where \bar{D} is the ESWENO discrete operator. This property implies that all eigenvalues of the symmetric portion of the ESWENO operator are nonpositive. In contradistinction to the ESWENO scheme, the symmetric portion of the WENO operator may have positive eigenvalues. (See section 4.1.) Note that the same conclusion can be drawn for the fifth-order WENO-Z scheme (ref.⁸), whose derivative operator is identical to that of the conventional WENO scheme with the modified weights [eqs. (17)–(19), and (22)] which vary in the interval from 0 to 1 near the unresolved features. These properties of the WENO, WENO-Z, and ESWENO schemes are shown in figure 5, which gives the time histories of the rightmost eigenvalue of the symmetric portion of the operators computed on a 201-point grid. The rightmost eigenvalue of the ESWENO operator $-\frac{1}{2}(\bar{D} + \bar{D}^T)$ is equal to zero up to the order of the round-off error, while the symmetric part of the conventional fifth-order WENO and WENO-Z operators have positive eigenvalues of order $O(10^{-1})$ and $O(10)$, respectively. (See figure 5.) This results from the fact that the symmetric portion of these WENO-type operators is not negative semidefinite, if unresolved features exist in the computational domain. Note that the presence of the positive eigenvalues *does not* imply that

the fifth-order WENO and WENO-Z schemes are globally unstable because these eigenvalues correspond to different grid points at different moments of time.

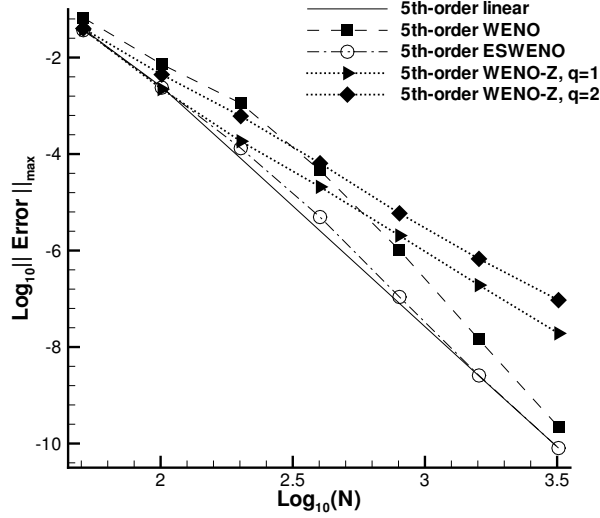


Figure 6. L_∞ error norms obtained with fifth-order linear, WENO, WENO-Z, and ESWENO schemes for linear wave equation with initial conditions given in equation (84) at $t = 1$.

The superiority of the ESWENO schemes with the new weights compared with the conventional and modified WENO counterparts, becomes evident when a more challenging problem is considered. In the previous test problem, the initial condition [eq. (81)] has the critical point at which $f' = 0$ and $f'' \neq 0$ (i.e., the number of vanishing derivatives is $n_{vd} = 1$). As shown in section 5.3, the fifth-order WENO-Z scheme that was developed by Borges et al.⁸ fails to recover the design order of convergence if $n_{vd} \geq 6$ for an arbitrary choice of the parameter m in equation (74). We now demonstrate this property for $n_{vd} \geq 3$. Consider equation (1) with the following initial condition:

$$u_0(x) = \begin{cases} z^{18} - 14z^{16} + 69z^{14} - 175z^{12} + 259z^{10} \\ -231z^8 + 119z^6 - 29z^4 + 1, & \text{for } |z| \leq 1 \\ 0 & \text{otherwise} \end{cases} \quad (84)$$

where $z = 5(x - 0.5)$ and $0 \leq x \leq 1$. The above function is six times continuously differentiable and has three critical points: one at $x = 0.5$ with $n_{vd} = 3$ (i.e., $f'(0.5) = f''(0.5) = f'''(0.5) = 0$ and $f''''(0.5) \neq 0$) and the remaining two at $x = 0.3$ and 0.7 with $n_{vd} = 6$. If we compare the L_∞ error norms computed with the fifth-order linear, WENO, WENO-Z, and ESWENO schemes at $t = 1$, (see fig. 6), we see that the situation changes dramatically as compared with the previous test problem. As expected, the WENO-Z scheme fails to deliver fifth order convergence, while the ESWENO scheme is fifth-order accurate and provides practically the same error convergence as the underlying linear scheme. This result is not surprising because the parameter ϵ for the WENO-Z scheme is set to 10^{-40} , as suggested in reference.⁸ As a result, at a point $x = 0.5 + \Delta x$ the weights become of order $O(1)$. Thus, if we use equations [(65), (22), and (74)] with $\epsilon = 0$ and take into account that for the polynomial in equation (84), $f' = O(\Delta x^3)$, $f'' = O(\Delta x^2)$, $f''' = O(\Delta x)$, and $f'''' = O(1)$ at $x = 0.5 + \Delta x$, then we have

$$w^{(r)} - d^{(r)} = O\left(\left[\frac{|\frac{13}{3}f''f''' - f'f''''|\Delta x^5}{f'^2\Delta x^2 + (\frac{13}{3}f'^2 - f'f''')\Delta x^4}\right]^m\right) = \left(\frac{O(\Delta x^8)}{O(\Delta x^8)}\right)^m = O(1). \quad (85)$$

As follows from the above estimate, the WENO-Z scheme fails to recover fifth order convergence regardless of the choice of the parameter m in equation (74). Our numerical results corroborate this conclusion. Figure

6 shows that increasing the exponent m in equation (74) results in an even larger deterioration in accuracy. In contrast to the WENO-Z scheme, the conventional fifth-order scheme of Jiang and Shu² converges at the design order and begins to approach the theoretical limit on the finest meshes. The main reason for such a behavior is the choice of the parameter ϵ , which is set to 10^{-6} . As the grid is refined, $\beta^{(r)} \rightarrow 0$, the denominator in equation (21) is dominated by ϵ , and the weights approach their preferred values.

VI.B. The 1-D Euler Equations

In reference,¹ the third-order ESWENO scheme is proved to be energy-stable for a system of linear hyperbolic equations with periodic boundary conditions. This result can be directly extended to the class of higher order ESWENO schemes that are presented in this paper. For nonlinear conservation laws with nonperiodic boundary conditions, a similar proof for the high-order ESWENO schemes is not currently available. Nevertheless, we would like to test how the new schemes perform for the system of the quasi-1-D Euler equations, which are given by

$$\mathbf{U} = \begin{bmatrix} \rho \\ \rho u \\ E \end{bmatrix}, \quad \mathbf{F} = \begin{bmatrix} \rho u \\ \rho u^2 + P \\ (E + P)u \end{bmatrix}, \quad \mathbf{G} = -\frac{A_x}{A} \begin{bmatrix} \rho u \\ \rho u^2 \\ (E + P)u \end{bmatrix} \quad (86)$$

$$P = (\gamma - 1) \left(E + \frac{\rho u^2}{2} \right),$$

where $A = A(x)$ is the cross-sectional area of a quasi-1-D nozzle and $\gamma = 1.4$. As has been shown in reference,¹ the ESWENO reconstruction must be implemented in local characteristic fields to guarantee the stability of the ESWENO scheme for systems of hyperbolic conservation laws. In the present analysis, both the WENO and ESWENO reconstructions are based on the Lax-Friedrichs flux splitting. See reference¹ for further details.

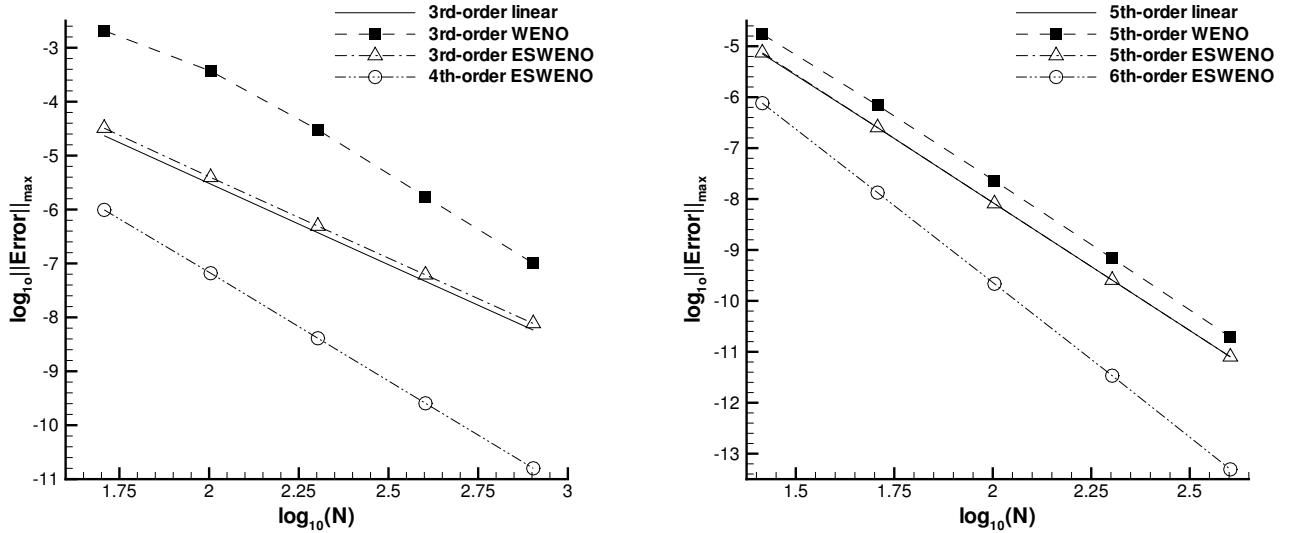


Figure 7. L_∞ error norms obtained with the third- and fourth-order and fifth- and sixth-order linear, WENO, and ESWENO schemes for the subsonic quasi-1-D nozzle problem.

For the 1-D Euler equations, the preferred biasing of the stencil in the upwind direction, given by equations (82) and (83), is used for the central fourth- and sixth-order WENO and ESWENO schemes to suppress spurious oscillations near strong discontinuities. In the ESWENO case, these oscillations can also

be eliminated by increasing the coefficient in front of the $D_1 \Lambda_1 D_1^T$ term in the artificial dissipation operator. However, this approach is more dissipative and also reduces the maximum CFL number for which the scheme remains stable. For the test problems that are presented in this section, the results obtained with the fifth-order WENO-Z scheme are practically indistinguishable from those of the fifth-order ESWENO scheme; therefore the WENO-Z results are not presented hereafter.

To verify that the new ESWENO schemes are design-order accurate for hyperbolic systems, we consider the steady-state isentropic flow through a quasi-1-D nozzle with the following cross-sectional area: $A(x) = 1 - 0.8x(1 - x)$, $0 \leq x \leq 1$, as a test problem. The inflow Mach number is set to 0.5 and the pressure at $x = 1$ is assumed to be equal to that at $x = 0$. Under these conditions, the flow is fully subsonic, and the solution is smooth. Global grid-refinement studies for the third-, fourth-, fifth-, and sixth-order WENO and ESWENO schemes are presented in figure 7.

The L_∞ error norms that are obtained with the third- and fourth-order ESWENO schemes exhibit the design order of convergence. On the finest mesh with $J = 801$, the fourth-order ESWENO solution is approximately three and four orders of magnitude more accurate than those of the third-order ESWENO and WENO schemes, respectively. As shown in figure 7, the fifth-order ESWENO scheme provides the same accuracy as its underlying linear scheme, thereby exhibiting the perfect error convergence for this test problem. Although the conventional fifth-order WENO scheme exhibits the design order of convergence, its L_∞ error norm is larger by a factor of 3 than that obtained with ESWENO counterpart. Similar to the fourth-order case, the central sixth-order ESWENO scheme converges at the design-order rate on both coarse and fine meshes, thus providing significantly more accurate solutions than both fifth-order schemes.

Remark 9. For this problem, the conventional central fourth- and sixth-order WENO schemes do not converge to a steady-state solution even with the upwinding mechanisms [eqs. (82) and (83)] turned on. The primary reason for this tendency is the presence of positive eigenvalues in the spectrum of the symmetric part of the conventional WENO operator.

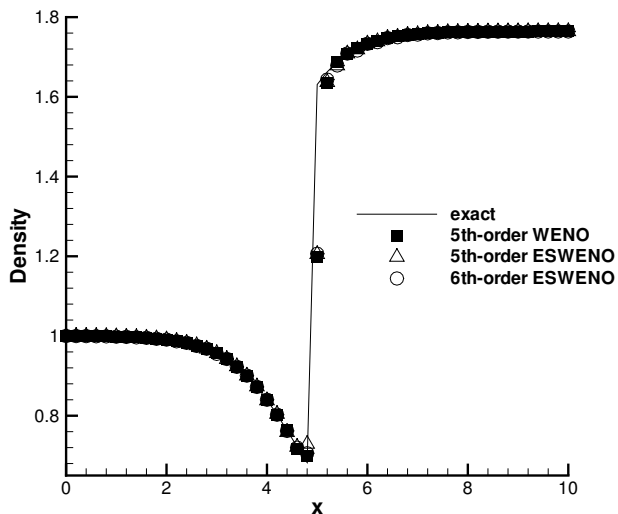


Figure 8. Comparison of fifth-order WENO and ESWENO schemes for steady transonic flow through quasi-1-D nozzle.

The next test problem is the steady transonic flow through a quasi-1-D nozzle with the following cross-sectional area:

$$A(x) = 1.398 + 0.347 \tanh(0.8x - 4), \quad 0 \leq x \leq 10.$$

The Mach number at $x = 0$ is 1.5, and the outflow conditions have been chosen so that the shock is located at $x = 5$. Density profiles are calculated using the fifth-order WENO and fifth- and sixth-order ESWENO schemes on a 51-point grid and are compared with the exact solution in figure 8. For all schemes, the

captured shock is smeared over two grid cells, and the numerical solutions are essentially nonoscillatory and agree quite well with the exact solution. Note that the fifth- and sixth-order ESWENO schemes converge to the steady-state solution an order of magnitude faster than the conventional fifth-order WENO scheme; this result again indicates the presence of unstable modes that are generated by the positive eigenvalues of the WENO dissipation operator.

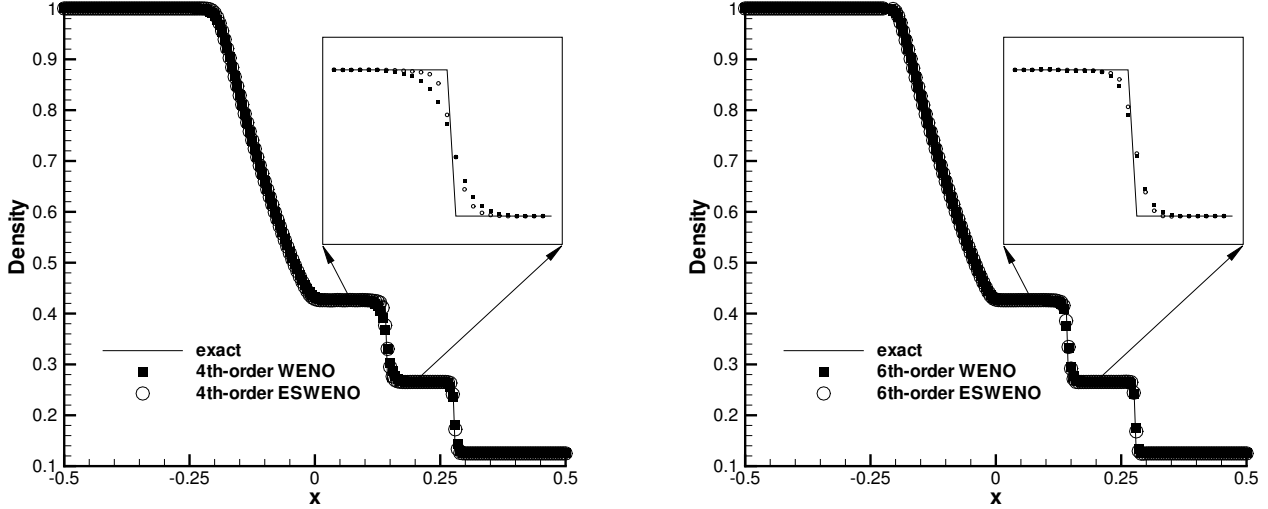


Figure 9. Density profiles computed with the fourth-order and sixth-order WENO and ESWENO schemes on a uniform grid with 201 points for the Sod problem at $t = 0.16$.

The last two problems considered are standard unsteady problems for testing shock-capturing schemes. The first problem is the Riemann problem with the initial conditions proposed by Sod:¹³

$$(\rho, u, P) = \begin{cases} (1, 0, 1) & \text{if } -0.5 \leq x < 0 \\ (0.125, 0, 0.1) & \text{if } 0 \leq x \leq 0.5 \end{cases}.$$

The numerical solutions that are computed with both fourth- and sixth-order WENO and ESWENO schemes are essentially nonoscillatory, as one can see in figure 9. Note, however, that the fourth- and sixth-order ESWENO schemes provide better resolution near the contact discontinuity and the shock as compared with the conventional WENO schemes.

We conclude this section by presenting the numerical results that are obtained with WENO and ESWENO schemes for the shock entropy-wave interaction problem. The solution of this benchmark problem contains both strong discontinuities and smooth structures, and is well suited for testing high-order shock-capturing schemes. The governing equations are the time-dependent 1-D Euler equations [eq. (86)] with $\mathbf{G} = \mathbf{0}$, subject to the following initial conditions:

$$(\rho, u, p) = \begin{cases} (3.857134, 2.629369, 10.33333), & \text{if } -5 \leq x < -4 \\ (1 + 0.2 \sin 5x, 0, 1), & \text{if } -4 \leq x \leq 5. \end{cases} \quad (87)$$

The governing equations are integrated in time up to $t = 1.8$. The exact solution to this problem is not available. Therefore, a numerical solution that is obtained with the conventional fifth-order WENO scheme on a uniform grid with $J = 4001$ grid points is used as a reference solution.

Numerical solutions that are computed with the fourth-, fifth-, and sixth-order WENO and ESWENO schemes on a 301-point grid at $t = 1.8$ are compared with the “exact” reference solution in figure 10. Both the WENO and ESWENO solutions are free of spurious oscillations. The fourth-order WENO scheme is the most dissipative among the considered schemes and has the worst resolution in a region just upstream

of the moving shock. The fourth-order ESWENO scheme provides better resolution of the high-frequency oscillations behind the shock. However, the wave amplitudes are much lower than those that are computed with the fifth- and sixth-order schemes. Again, the fifth- and sixth-order ESWENO solutions are more accurate than those of the corresponding WENO schemes. Both ESWENO schemes resolve the smooth extrema quite well, and the solutions are essentially nonoscillatory near the captured shock.

VII. Conclusions

A systematic methodology is developed to construct *Energy Stable* weighted essentially nonoscillatory (ESWENO) finite-difference schemes of arbitrary order, and is used to construct ESWENO schemes based on the WENO schemes that are presented in references² and⁶. The new ESWENO schemes differ from the conventional WENO schemes by the addition of a nonlinear artificial dissipation term of special form. The additional term is design-order accurate for smooth solutions, including smooth extrema, and guarantees that the ESWENO scheme is stable in the L_2 -energy norm for both continuous and discontinuous solutions of hyperbolic systems; for the conventional WENO scheme, an energy estimate is not available. The distinctive feature of the new class of ESWENO schemes is that the spectrum of the symmetric part of the ESWENO operator is always located in the left half-plane, while the symmetric part of the WENO operator has positive eigenvalues; thus, the conventional WENO schemes may become locally unstable.

New weight functions are also developed, guided by newly derived sufficient conditions guaranteeing design order accuracy for arbitrary WENO schemes; sufficient conditions that are valid regardless of the number of vanishing solution derivatives. A truncation error analysis is used to optimize the weight functions, so that the new ESWENO schemes satisfy the sufficient conditions for accuracy and provide essentially nonoscillatory solutions for problems with strong discontinuities. Numerical experiments confirm that the high-order ESWENO schemes with the new weights are significantly more accurate than conventional WENO schemes of the same order, and demonstrate excellent shock-capturing capabilities.

VIII. Appendix

VIII.A. Existence of Symmetric Decomposition

The following lemma establishes the existence of the decomposition $D_{sym} = \sum_{i=0}^s [D_1^i] \Lambda_i [D_1^i]^T$. The lemma provides an algorithm to decompose a matrix of arbitrary bandwidth $2s + 1$ into the sum of two matrices: one that can be expressed as one term of the desired symmetric form, and one of bandwidth $2(s - 1) + 1$.

Lemma 1. Define E_s to be an N -dimensional, symmetric, *bidiagonal* matrix with the subdiagonal elements $e_{s+1,1}, e_{s+2,2}, \dots, e_{N-1,N-s-1}, e_{N,N-s}$. The parameter s is the offset from the main diagonal. Further, define B_{s-1} to be an N -dimensional, symmetric, *banded* matrix of bandwidth $2(s - 1) + 1$ with elements that are functions of the matrix E_s . The matrices E_s and B_{s-1} satisfy the following relationship:

$$E_s = (-1)^s [D_1^s] \Lambda_s [D_1^s]^T + B_{s-1} \quad .$$

with $\Lambda_s = \text{diag}[e_{s+1,1}, e_{s+2,2}, \dots, e_{N-1,N-s-1}, e_{N,N-s}, \mathbf{0}_s^T]$ and $\mathbf{0}_s$ is a zero vector of dimension s .

Proof: A proof by induction is not included herein. One step of the algorithm can be verified immediately by inspection.

A simple example illustrates Lemma 1. Define the 5×5 matrices E_2 , D_{15} , and B_1 such that $E_2 = (-1)^2 [D_{15}^2] \Lambda_2 [D_{15}^2]^T + B_1$ and

$$E_2 = \begin{pmatrix} 0 & 0 & a & 0 & 0 \\ 0 & 0 & 0 & b & 0 \\ a & 0 & 0 & 0 & c \\ 0 & b & 0 & 0 & 0 \\ 0 & 0 & c & 0 & 0 \end{pmatrix} ; \quad D_{15} = \begin{pmatrix} 1 & 0 & 0 & 0 & -1 \\ -1 & 1 & 0 & 0 & 0 \\ 0 & -1 & 1 & 0 & 0 \\ 0 & 0 & -1 & 1 & 0 \\ 0 & 0 & 0 & -1 & 1 \end{pmatrix}$$

$$\Lambda_2 = \begin{pmatrix} a & 0 & 0 & 0 & 0 \\ 0 & b & 0 & 0 & 0 \\ 0 & 0 & c & 0 & 0 \\ 0 & 0 & 0 & 0 & 0 \\ 0 & 0 & 0 & 0 & 0 \end{pmatrix} ; \quad B_1 = \begin{pmatrix} a & -2a & 0 & 0 & 0 \\ -2a & 4a+b & -2(a+b) & 0 & 0 \\ 0 & -2(a+b) & a+4b+c & -2(b+c) & 0 \\ 0 & 0 & -2(b+c) & b+4c & -2c \\ 0 & 0 & 0 & -2c & c \end{pmatrix}$$

Remark 10. Lemma 1 can be used recursively, beginning with the outermost s diagonal and working inward, to establish that $D_{sym} = \sum_{i=0}^s [D_1^i] \Lambda_i [D_1^i]^T$. Each step generates a new symmetric matrix with a bandwidth that is equal to 2 less than the previous value until only a diagonal matrix remains. Thus, the algorithm terminates after $s + 1$ steps with the desired decomposition.

Remark 11. This recursive algorithm works for nonperiodic matrices in multiple spatial dimensions.

VIII.B. ESWENO Schemes of Third- and Fourth-Order

Based on equation (13), $\hat{f}_{j+\frac{1}{2}}$ defined for a third- or fourth-order WENO scheme is

$$\hat{f}_{j+\frac{1}{2}} = w_{j+1/2}^L f_{j+1/2}^L + w_{j+1/2}^C f_{j+1/2}^C + w_{j+1/2}^R f_{j+1/2}^R \quad (88)$$

where w^L , w^C , and w^R are weight functions that are assigned to each respective stencil. The second-order linear fluxes: $f_{j+1/2}^{(r)}$, defined in equation (88) for $r = \{L, C, R\}$, are

$$\begin{pmatrix} f^L(u_{j+1/2}) \\ f^C(u_{j+1/2}) \\ f^R(u_{j+1/2}) \end{pmatrix} = \frac{1}{2} \begin{pmatrix} -1 & 3 & 0 & 0 \\ 0 & 1 & 1 & 0 \\ 0 & 0 & 3 & -1 \end{pmatrix} \begin{pmatrix} f(u_{j-1}) \\ f(u_j) \\ f(u_{j+1}) \\ f(u_{j+2}) \end{pmatrix} \quad (89)$$

The terms w^L , w^C , and w^R are the nonlinear weight functions that are given by equations (58) and (59) with

$$\tau_3 = \begin{cases} (-f_{j-1} + 3f_j - 3f_{j+1} + f_{j+2})^2, & \text{for } \varphi \neq 0 \\ (f_{j-1} - 2f_j + f_{j+1})^2, & \text{for } \varphi = 0 \end{cases}$$

(See ref.¹ for further details). These weight functions have preferred values that are derived from underlying linear schemes, as well as solution-dependent components. The preferred values are given by the formulae

$$d^L = \frac{1}{3} - \varphi ; \quad d^C = \frac{2}{3} ; \quad d^R = \varphi , \quad (90)$$

where φ is a parameter. The convergence rate of equation (13), with the preferred weight values that are given in equation (88), is equal to 3 for all values of the parameter φ except $\varphi_c = \frac{1}{6}$, for which the convergence rate is 4.

Combining equation (89) with equation (88) and substituting the resulting WENO flux $\hat{f}_{j+\frac{1}{2}}$ into equation (13) produces a stencil for the j th grid point of the form

$$D_{j,k}^3 = \frac{1}{2\Delta x} \begin{pmatrix} 0 & -w_{j+1/2}^L & 3w_{j+1/2}^L & 0 & 0 \\ 0 & 0 & w_{j+1/2}^C & w_{j+1/2}^C & 0 \\ 0 & 0 & 0 & 3w_{j+1/2}^R & -w_{j+1/2}^R \\ w_{j-1/2}^L & -3w_{j-1/2}^L & 0 & 0 & 0 \\ 0 & -w_{j-1/2}^C & -w_{j-1/2}^C & 0 & 0 \\ 0 & 0 & -3w_{j-1/2}^R & w_{j-1/2}^R & 0 \end{pmatrix} \begin{pmatrix} f(u_{j-2}) \\ f(u_{j-1}) \\ f(u_j) \\ f(u_{j+1}) \\ f(u_{j+2}) \end{pmatrix} \quad (91)$$

with k on the interval $j - 2 \leq k \leq j + 2$.

Simplifying D^3 using the expression

$$w_{\cdot}^C = 1 - w_{\cdot}^L - w_{\cdot}^R$$

yields expressions for a single row of the D^3 matrix of the following form

$$D_{j,k}^3 = \frac{1}{2\Delta x} \begin{pmatrix} \vdots \\ 0 \\ w_{j-1/2}^L \\ -2w_{j-1/2}^L - w_{j+1/2}^L + w_{j-1/2}^R - 1 \\ w_{j-1/2}^L + 2w_{j+1/2}^L - 2w_{j-1/2}^R - w_{j+1/2}^R \\ -w_{j+1/2}^L + w_{j-1/2}^R + 2w_{j+1/2}^R + 1 \\ -w_{j+1/2}^R \\ 0 \\ \vdots \end{pmatrix}^T \quad (92)$$

The derivative matrix D^3 is now decomposed into symmetric and skew-symmetric parts

$$D^3 = D_{skew}^3 + D_{sym}^3 \quad .$$

As with the fifth-order case, the skew-symmetric component and the norm of D^3 take the forms

$$D_{skew}^3 = P^{-1}Q_3 \quad ; \quad Q_3 + Q_3^T = 0 \quad ; \quad P = \Delta x I \quad .$$

while the matrix D_{sym}^3 is expressed as

$$D_{sym}^3 = P^{-1} \left(D_1^2 \Lambda_2^3 [D_1^2]^T + D_1^1 \Lambda_1^3 [D_1^1]^T + D_1^0 \Lambda_0^3 [D_1^0]^T \right) \quad (93)$$

where Λ_j^3 is a diagonal matrix with the expressions for the j th element defined by

$$(\lambda_2^3)_{j,j} = \frac{1}{4} \left[w_{j+3/2}^L - w_{j+1/2}^R \right] \quad (94)$$

$$(\lambda_1^3)_{j,j} = \frac{1}{4} \left[-w_{j+3/2}^L + w_{j+1/2}^L - w_{j+1/2}^R + w_{j-1/2}^R \right] \quad (95)$$

$$(\lambda_0^3)_{j,j} = \frac{1}{2} \left[-w_{j-1/2}^L - w_{j-1/2}^C - w_{j-1/2}^R + w_{j+1/2}^L + w_{j+1/2}^C + w_{j+1/2}^R \right] = 0 \quad . \quad (96)$$

If we define $(\bar{\lambda}_i^3)_{j,j}$, $i = \overline{1,2}$, to be smoothly positive, then

$$(\bar{\lambda}_i^3)_{j,j} = \frac{1}{2} \left[\sqrt{(\lambda_i^3)_{j,j}^2 + \delta_i^2} - (\lambda_i^3)_{j,j} \right] ,$$

and the additional artificial dissipation operator is given by

$$\bar{D}_{ad}^3 = P^{-1} \sum_{i=1}^2 [D_1^i] (\bar{\Lambda}_i^3) [D_1^i]^T ,$$

The resulting energy-stable scheme is obtained by adding the additional dissipation term to the corresponding conventional WENO scheme as

$$\bar{D}^3 = D^3 + \bar{D}_{ad}^3 \quad .$$

VIII.C. ESWENO Schemes of Seventh- and Eighth-order

The $\hat{f}_{j+\frac{1}{2}}$, defined for the seventh- and eighth-order WENO schemes, is

$$\begin{aligned}\hat{f}_{j+\frac{1}{2}} &= w_{j+1/2}^{LL} f_{j+1/2}^{LL} + w_{j+1/2}^L f_{j+1/2}^L + w_{j+1/2}^C f_{j+1/2}^C \\ &+ w_{j+1/2}^R f_{j+1/2}^R + w_{j+1/2}^{RR} f_{j+1/2}^{RR},\end{aligned}\quad (97)$$

where w^{LL} , w^L , w^C , w^R , and w^{RR} are weight functions that are assigned to each respective stencil, and are given by equations (58) and (59) with

$$\tau_7 = \begin{cases} (f_{j-3} - 7f_{j-2} + 21f_{j-1} - 35f_j + 35f_{j+1} - 21f_{j+2} + 7f_{j+3} - f_{j+4})^2, & \text{for } \varphi \neq 0 \\ (-f_{j-3} + 6f_{j-2} - 15f_{j-1} + 20f_j - 15f_{j+1} + 6f_{j+2} - f_{j+3})^2, & \text{for } \varphi = 0 \end{cases}$$

The fourth-order linear fluxes $f_{j+1/2}^{(r)}$ for $r = \{LL, L, C, R, RR\}$, which are used in equation (97) are defined as

$$\begin{pmatrix} f^{LL}(u_{j+1/2}) \\ f^L(u_{j+1/2}) \\ f^C(u_{j+1/2}) \\ f^R(u_{j+1/2}) \\ f^{RR}(u_{j+1/2}) \end{pmatrix} = \frac{1}{12} \begin{pmatrix} -3 & 13 & -23 & 25 & 0 & 0 & 0 & 0 \\ 0 & 1 & -5 & 13 & 3 & 0 & 0 & 0 \\ 0 & 0 & -1 & 7 & 7 & -1 & 0 & 0 \\ 0 & 0 & 0 & 3 & 13 & -5 & 1 & 0 \\ 0 & 0 & 0 & 0 & 25 & -23 & 13 & -3 \end{pmatrix} \begin{pmatrix} f(u_{j-3}) \\ f(u_{j-2}) \\ f(u_{j-1}) \\ f(u_j) \\ f(u_{j+1}) \\ f(u_{j+2}) \\ f(u_{j+3}) \\ f(u_{j+4}) \end{pmatrix} \quad (98)$$

The derivative matrix D^7 is now decomposed into symmetric and skew-symmetric parts as

$$D^7 = D_{skew}^7 + D_{sym}^7.$$

As with the fifth-order case, the skew-symmetric component of D^7 takes the form

$$D_{skew}^7 = P^{-1} Q_7; \quad Q_7 + Q_7^T = 0; \quad P = \Delta x I.$$

The scheme converges with seventh-order accuracy if the weights are equal to their preferred values

$$d_{\cdot}^{LL} = \frac{1}{35} - \varphi, d_{\cdot}^L = \frac{12}{35} - 8\varphi, d_{\cdot}^C = \frac{18}{35}, d_{\cdot}^R = \frac{4}{35} + 8\varphi, d_{\cdot}^{RR} = \varphi \quad (99)$$

and with eighth-order accuracy for the specific value $\varphi_c = \frac{1}{70}$.

The D_{sym}^7 can be simplified into the form

$$\begin{aligned}D_{sym}^7 &= P^{-1} \left(D_1^4 \Lambda_4^7 [D_1^4]^T + D_1^3 \Lambda_3^7 [D_1^3]^T + D_1^2 \Lambda_2^7 [D_1^2]^T \right. \\ &\quad \left. + D_1^1 \Lambda_1^7 [D_1^1]^T + D_1^0 \Lambda_0^7 [D_1^0]^T \right)\end{aligned}\quad (100)$$

where Λ_j^7 is a diagonal matrix with expressions for the j th element defined by

$$(\lambda_4^7)_{j,j} = \frac{1}{8} [w_{j+7/2}^{LL} - w_{j+1/2}^{RR}] \quad (101)$$

$$\begin{aligned}(\lambda_3^7)_{j,j} &= \frac{1}{24} [\\ &\quad + w_{j+5/2}^{LL} - 9w_{j+7/2}^{LL} + w_{j+5/2}^L \\ &\quad - w_{j+1/2}^R + 9w_{j-1/2}^{RR} - w_{j+1/2}^{RR}]\end{aligned}\quad (102)$$

$$\begin{aligned}
(\lambda_2^7)_{j,j} = \frac{1}{24} [& +2w_{j+3/2}^{LL} - 11w_{j+5/2}^{LL} + 9w_{j+7/2}^{LL} \\
& +2w_{j+3/2}^L - 2w_{j+5/2}^L \\
& -w_{j+1/2}^C + w_{j+3/2}^C \\
& +2w_{j-1/2}^R - 2w_{j+1/2}^R \\
& -9w_{j-3/2}^{RR} + 11w_{j-1/2}^{RR} - 2w_{j+1/2}^{RR}]
\end{aligned} \tag{103}$$

$$\begin{aligned}
(\lambda_1^7)_{j,j} = \frac{1}{24} [& +6w_{i+1/2}^{LL} - 13w_{i+3/2}^{LL} + 10w_{i+5/2}^{LL} - 3w_{i+7/2}^{LL} \\
& +3w_{i+1/2}^L - 4w_{i+3/2}^L + w_{i+5/2}^L \\
& +w_{i-1/2}^C - w_{i+3/2}^C \\
& -w_{i-3/2}^R + 4w_{i-1/2}^R - 3w_{i+1/2}^R \\
& +3w_{i-5/2}^{RR} - 10w_{i-3/2}^{RR} + 13w_{i-1/2}^{RR} - 6w_{i+1/2}^{RR}]
\end{aligned} \tag{104}$$

$$\begin{aligned}
(\lambda_0^7)_{j,j} = \frac{1}{2} [& -w_{i-1/2}^{LL} - w_{i-1/2}^L - w_{i-1/2}^C - w_{i-1/2}^R - w_{i-1/2}^{RR} \\
& +w_{i+1/2}^{LL} + w_{i+1/2}^L + w_{i+1/2}^C + w_{i+1/2}^R + w_{i+1/2}^{RR}] = 0 .
\end{aligned} \tag{105}$$

If we Define $(\bar{\lambda}_i^7)_{j,j}$, $i = \overline{1,4}$, to be smoothly positive as

$$(\bar{\lambda}_i^7)_{j,j} = \frac{1}{2} [\sqrt{(\lambda_i^7)_{j,j}^2 + \delta_i^2} - (\lambda_i^7)_{j,j}] ,$$

the additional artificial dissipation operator is given by

$$\bar{D}_{ad}^7 = P^{-1} \sum_{i=1}^4 [D_1^i] (\bar{\lambda}_i^7) [D_1^i]^T ,$$

and the resulting energy-stable scheme is obtained by adding the additional dissipation term to the corresponding conventional WENO scheme as

$$\bar{D}^7 = D^7 + \bar{D}_{ad}^7 .$$

References

- ¹Yamaleev, N. K. and Carpenter, M. H., "Third-order energy stable WENO scheme," AIAA Paper 2008-2876, 2008.
- ²Jiang, G. and Shu, C.-W., "Efficient implementation of weighted ENO schemes," *J. Comput. Phys.*, Vol. 126, 1996, pp. 202-228.
- ³Jiang, G. and Yu, S.-H., "Discrete shocks for finite difference approximations to scalar conservation laws," *SIAM J. Numer. Anal.*, Vol. 35, No. 2, 1998, p. 749.
- ⁴Qiu, J.-M. and Shu, C.-W., "Convergence of Godunov-type schemes for scalar conservation laws under large time steps," to appear in *J. Comput. Phys.*
- ⁵Wang, Z. J. and Chen, R. F., "Optimized weighted essentially nonoscillatory schemes for linear waves with discontinuity," *J. Comput. Phys.*, Vol. 174, 2001, pp. 381-404.
- ⁶Martin, M. P., Taylor, E. M., Wu, M., and Weris, V. G., "A bandwidth-optimized WENO scheme for the effective direct numerical simulation of compressible turbulence," *J. Comput. Phys.*, Vol. 220, 2006, pp. 270-289.
- ⁷Hendrick, A. K., Aslam, T. D., and Powers, J. M., "Mapped weighted essentially non-oscillatory schemes: Achieving optimal order near critical points," *J. Comput. Phys.*, Vol. 207, 2005, pp. 542-567.
- ⁸Borges, R., Carmona, M., Costa, B., and Don, W. S., "An improved weighted essentially non-oscillatory scheme for hyperbolic conservation laws," *J. of Comput. Phys.*, Vol. 227, 2008, pp. 3191-3211.
- ⁹Carpenter, M. H., Nordström, J., and Gottlieb, D., "A stable and conservative interface treatment of arbitrary spatial accuracy," *J. Comput. Phys.*, Vol. 148, 1999, pp. 341-365.
- ¹⁰Kreiss, H. O. and Scherer, G., "Finite element and finite difference methods for hyperbolic partial differential equations," *Mathematical Aspects of Finite Elements in Partial Differential Equations*, Academic Press, New York, 1974.
- ¹¹Shu, C.-W., "Total-variation-diminishing time discretizations," *SIAM J. Sci. Stat. Comput.*, Vol. 9, 1988, p. 1073.
- ¹²Kennedy, C. A., Carpenter, M. H., and Lewis, R., "Low-storage, explicit Runge-Kutta schemes for the compressible Navier-Stokes equations," *Appl. Numer. Math.*, Vol. 35, No. 3, 2000, pp. 177-219.
- ¹³Sod, G. A., "A survey of several finite difference methods for systems of nonlinear hyperbolic conservation laws," *J. Comput. Phys.*, Vol. 43, 1978, pp. 1-31.

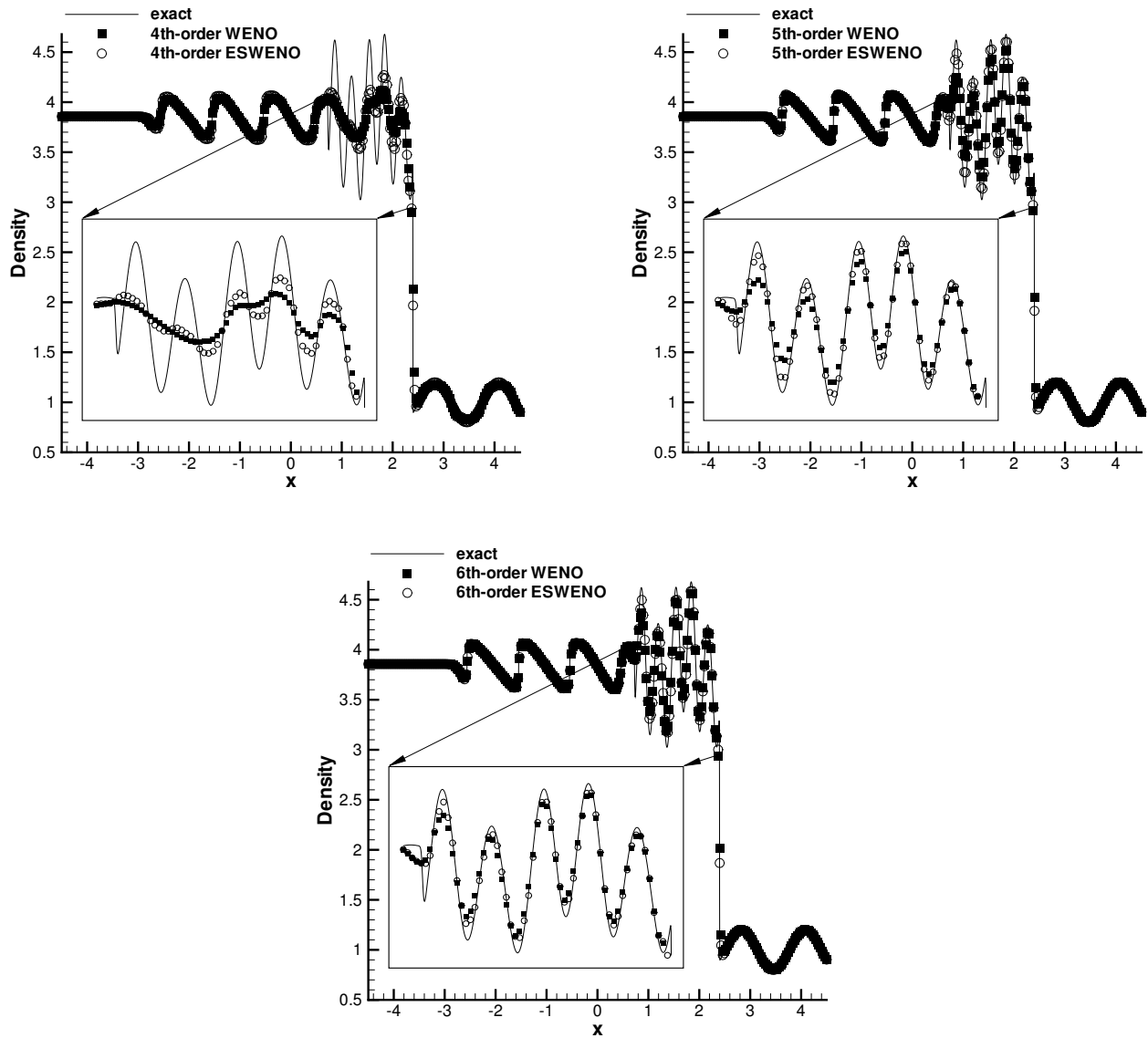


Figure 10. Density profiles computed with the fourth-order (top left), fifth-order (top right), and sixth-order (bottom) WENO and ESWENO schemes on uniform grid with 301 grid points for density sine wave/shock-interaction problem.