Crew Health Care System (CHeCS) Design Research, Documentations, and Evaluations

Bethany M. Clement¹ Georgia Institute of Technology, Atlanta, GA 30332

The Crew Health Care System (CHeCS) is a group within the Space Life Science Directorate (SLSD) that focuses on the overall health of astronauts by reinforcing the three divisions – the Environmental Maintenance System (EMS), the Countermeasures System (CMS), and the Health Maintenance System (HMS). This internship provided opportunity to gain knowledge, experience, and skills in CHeCS engineering and operations tasks. Various and differing tasks allowed for occasions to work independently, network to get things done, and show leadership abilities. Specific exercises included reviewing hardware certification, operations, and documentation within the ongoing Med Kit Redesign (MKR) project, and learning, writing, and working various common pieces of paperwork used in the engineering and design process. Another project focused on the distribution of various pieces of hardware to off-site research facilities with an interest in space flight health care. The main focus of this internship, though, was on a broad and encompassing understanding of the engineering process as time was spent looking at each individual step in a variety of settings and tasks.

Nomenclature

ALSP	=	Advanced Life Support Pack					
AMP	=	Ambulatory Medical Pack					
BME	=	Biomedical engineer					
CCPK	=	Crew Contamination Protection Kit					
CDR	=	Critical Design Review					
CHeCS	=	Crew Health Care Systems					
CMO	=	Crew Medical Officer					
CMP	=	Convenience Medical Pack					
CMRS	=	Crew Medical Restraint System					
CDCA		Common Data Collection Application					
EMTP	=						
FDA	=	Food and Drug Administration					
FFQ	=	Food Frequency Questionnaire					
HASP	=						
HMS	=	• • • •					
IFEP	=	In-Flight Examination Program					
ΙΟ	=						
ISP	=	IV Supply Pack					
ISS	=						
IV	=	_ *					
JSC	=	Johnson Space Center					
MDP	=	Medical Diagnostics Pack					
MEC	=						
MOB	=						
MKR	=						
MSP	=	Medical Supply Pack					
11151	_	Medical Supply Lack					

¹ Undergraduate Student Research Intern (USRP), Space Life Sciences Directorate, SD411, Johnson Space Center, Georgia Institute of Technology

MTP	= Minor Treatment	Pack
NASA	 National Aeronaut 	tics and Space Administration
OMP	= Oral Medications	Pack
PDA	= Pre-Delivery Asse	essment
PDR	= Preliminary Desig	n Review
PEP	 Physicians Equipr 	nent Pack
PIA	= Pre-Installation As	ssessment
QAS	= Quality Assurance	e Specialist
QE	= Quality Engineer	
RFID	= Radio Frequency 1	Identification
RSP	= Respiratory Suppo	ort Pack
SLSD	= Space Life Scienc	e Directorate
STS	= Shuttle Transport	System
TIMP	 Topical and Inject 	able Medications Pack
TPS	 Task Performance 	Sheet
USC	= University of Sout	thern California
USRP	= Undergraduate Stu	dent Research Program
		-

I. Introduction

The Space Life Sciences Directorate (SLSD) is charged with the task of optimizing the crew's overall health. This directorate is broken into three systems each of which focus on certain aspects of this overall goal. (Fig. 1) The Countermeasures System (CMS) provides the equipment and protocols for the performance of daily exercise to counteract the effects of living in a microgravity environment. The Environmental Health Subsystem (EHS) monitors the atmosphere for any contamination within crew and station activities and monitors the water quality and radiation levels. The Health Maintenance System (HMS) provides in-flight preventive medicine, diagnostic and therapeutic care, and routine treatment for the majority of medical conditions expected to be encountered onboard the International Space Station (ISS). Also within the SLSD is the group termed the Crew Health Care System (CHeCS). Their task is to fulfill the overall mission of crew health care by reinforcing each of the three levels of an astronaut's care.

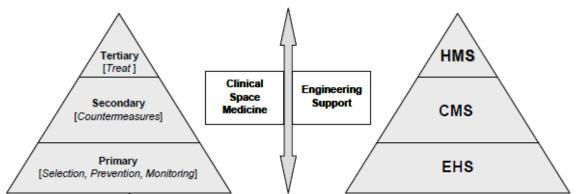


Figure 1: SLDS function¹. Engineering support provided by CHeCS sustains the primary, secondary and tertiary levels of care in SLDS

The projects involved in this internship were mainly contained within the tertiary level of this SLSD hierarchy, the Health Maintenance System (HMS) and included assisting with the final implementations of the Medical Kit Redesign (MKR), and creating and updating various databases used within HMS and CHeCS.

II. Description of Projects

This internship fully demonstrated the agility and versatility of the SLSD directorate. Within 15 weeks, numerous projects were continued, started, completed, and ended. From supplying documentation assistance for the Medical Kit Redesign (MKR) project and helping in various hardware distributions to providing feedback on the new Common Data Collection Application and getting to work hands-on in the off-site Wyle labs, this internship has provided a continuous and extensive view of the engineering process and has shown that the SLSD is very proficient in its determination to supply the needed item or service and quickly move on to the subsequent task.

A. Medical Kit Redesign (MKR)

For over 10 years, HMS division has been maintaining crew health with the use of various packs stowed aboard the ISS housed within the CHeCS rack. (Fig. 2) Until this year, these packs included the Advanced Life Support Pack (ALSP), the Ambulatory Medical Pack (AMP), Crew Contamination Protection Kit (CCPK), Crew Medical Restraint System (CMRS), Respiratory Support Pack (RSP), the HMS Ancillary Support Pack (HASP), and a few other hardware and software items.



Figure 2: CHeCS rack aboard the ISS. Houses medical hardware and software.

The ALSP provided the necessary equipment to save the life of a crewmember with equipment for Advanced Cardiac Life Support (ACLS) and Basic Trauma Life Support (BTLS) protocols. Contents included an airway supply subpack, an emergency surgery subpack, an IV administration subpack, a drug subpack, and blood pressure cuffs.

The AMP was a non-emergency pack and could be thought of as more of a first aid kit. It had the supplies to analyze blood samples, treat minor wounds, and perform dental checks.

The CCPK provides protection for the crew from exposure to environmental contaminants with supplies such as the eyewash.

The CMRS (Fig. 3) was and continues to be used to stabilize a patient in any event where restraint is required. This makes it easier for patient transport, stabilizes the spine, and is a means of electrical isolation for defibrillation use.




Figure 3: Crew Medical Restrain System (CMRS).

The RSP provides low flow 100% oxygen to the patient via the AMBU bag found in the ALSP.

The HASP provided resupply for the previously mentioned units. It contained items such as saline, battery packs, and ultrasound gel.

Throughout the years since the ALSP, AMP, and HASP were designed, medical standards have changed which constituted a change in overall design; within the Medical Kit Redesign (MKR) process, operational efficiency and easy of resupply were optimized. Of the items mentioned above, only the CCPK, CMRS, and RSP remain. The nine

redesigned kits are as follows: Convenience Medications Pack (CMP), Oral Medications Pack (OMP), Topical and Injectable Medications Pack (TIMP), Medical Diagnostics Pack (MDP), Minor Treatment Pack (MTP), Medical Supply Pack (MSP), IV Supply Pack (ISP), Physicians Equipment Pack (PEP), and Emergency Medical Treatment Pack (EMTP). (Fig. 4)

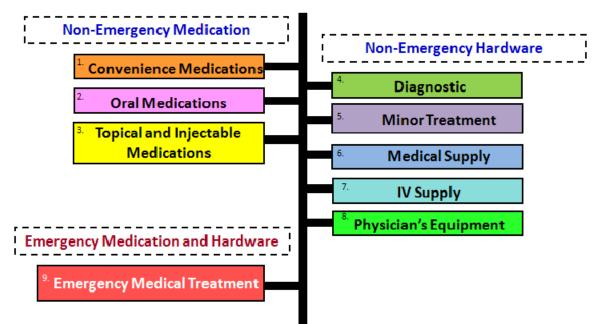


Figure 4: Medical Kit Categorization¹. Divided into Non-Emergency Medication, Non-Emergency Hardware, and Emergency Medication and Hardware

The Non-Emergency Medication packs include the CMP, OMP, and TIMP. The CMP holds the medications that are used most frequently by the crew members. The OMP and TIMP contain pertinent medications that are used less frequently by the crew.

The MDP, MTP, MSP, ISP, and PEP are packs considered to hold Non-Emergency Hardware. This hardware is used to perform check-ups, diagnose problems, and treat minor wounds. The MDP holds electronic equipment used to diagnose the health of the crew members. Items include blood pressure cuffs, a stethoscope, a tonometer, and many other items. The MTP is easily compared to the former AMP as it contains treatments for minor wounds, catheters, and dental and surgical tools. The MSP contains items needed for medical treatment such as gauze, bandages, and syringes. The ISP contains IV fluid, pumps, catheters, and other materials needed for IV administration. The PEP is for physician Chief Medical Officer (CMO) use only. It contains several kits to aid with diagnosis that only a trained individual is capable of handling.

The EMTP is for use under emergency situations and is used to sustain life. This kit is comparable to the ALSP as it included items such as the AMBU bag, certain medications, and intraosseous (IO) infusion devices.

The softgoods portion of each pack is 14.25 inches wide by 16.25 inches tall by either 3 or 4 inches tall, depending on the proposed contents of each kit. Inside each kit are five horizontal strips of 1 inch wide Velcro on both the left and right sides and a vertical strip down the middle (Fig. 5). The various items in each kit are fastened inside by applying the Velcro attachment to the back of each item.



Figure 5: Inside view of the new med kit design

The portion of the project covered in this internship consisted of the final steps in the engineering process – testing, design verification, design documentation, and design review. All of the hardware devices – found primarily in the MDP – required testing and design verification in the form of functional tests, and, as a final means of quality assurances, a Pre-Delivery/Pre-Installation Assessment (PDA/PIA) review. A Quality Engineer (QE) performs these various tests along with a technician who is involved in the project. The functional tests are performed throughout the process of the project so that if changes are needed, they can be implemented early on in the progression.

Before any assessments can be performed though, these various documents have to be drawn up by the members of the project's team and opened by the QE. This step, design documentation, was also witnessed within the span of this internship. In order to carry out a needed task involving any piece of equipment relating to the Med Kits, a Task Performance Sheet (TPS) was required. (Fig. 6)

A TPS is used at NASA for a variety of purposes including (but not limited to) documentation of procedures relating to inspection, and functional testing, transfer of hardware, classification changes (downgrades), and defining the status of the hardware within the Quality Assurance Record Center $(QARC)^2$. A TPS is filled out in order to explain in detail the steps each party involved must take in order to successfully and safely complete the task. Within this project, TPSs were worked for the packing process, the functional tests of the hardware within the kits, the downgrade of unused items to be used in the training kits, and in the PDA/PIA reviews.




Figure 6: Task Performance Sheet (TPS)

Another form of documentation within this project was photographs. (Fig. 7) Photos were taken to keep a record of the packing process, each individual packed and labeled item, the labeled softgood containers as well as the configuration of the items within each kit. These photos were compiled, labeled, sorted and stored on the CHHIPS share drive so as to be viewable to the various team members.

NASA USRP Internship - Final Report



Figure 7: Examples of photo documentation of the Med Kits

These photos, along with all of the Med Kit certification documentation needed to be reviewed by Russian customs so that the Med Kits could be shipped. In order for non-JSC employees to view these documents, they had to be export controlled. This required the completion of form JSC1724 or the JSC Export Control Request and Approval Worksheet.

The addition of Radio Frequency Identification (RFID) tags was another task involved in this project. After determining the feasibility of implementation, tags were designed and then fabricated by the decal lab. (Fig. 8)



Figure 8: RFID tag drawing

The tags were placed on certain items within the Med Kits. (Fig 9) These items were decided based on medical privacy, and the importance of the need of inventory. Items with the RFID tags are now able to be inventoried by an RFID reading machine by a simple procedure of allowing the device to scan the area – in this case, the appropriate Med Kit.



Figure 9: Example of RFID tag in Med Kit

In order to review the work, a PDA/PIA is performed when all drawings and documents have been released. This assessment verifies the basic functions of the equipment as well as the functional requirements. This process is also used to verify that the equipment is built in line with the released drawings and packing document. A crew review is also performed to ensure that the products are in line with what crew members are expecting and with what they are comfortable with. (Fig. 10)



Figure 10: Crew review of the Med Kits

For any type of hardware to fly, it must be certified which involves flight-readiness testing and paperwork to document the analysis. Certification of the med kits was completed on March 23, 2011. Once that was complete, the kits were shipped to Russia. They arrived in Moscow on March 30th and were then shipped to Baikonur in order to be loaded on the Progress vehicle where they were launched on April 27th as a part of 42P. In June, the kits will be unpacked and the crew will do a medical contingency drill so that the new kits can be considered operational. The old kits (AMP, ALSP, and HASP) will be discarded in a trash burn over the Indian Ocean sometime during the summer of 2011.

B. Updating databases

A database is simply a system intended to organize, store, and retrieve large amounts of data easily. Within any project the use of these are very practical and constructive. In order to ensure the most accurate data at all times, databases must be updated periodically. Throughout the course of this internship, several different databases needed to be revised. The databases included records of open and closed paperwork within the HMS project code, medicines being supplied in the Med Kits, and supplies in the astronaut's personal IMAKs.

In a government job, paperwork is used at all times to track and keep record of all actions taken with hardware or software. Open paperwork means that the task described has not been completed or documented as completed. If paperwork gets forgotten or lost, it can only cause more work and cost in the future so the desired end result for each piece of paperwork is ultimately closure. In order to keep track of each document that is open within HMS, a database was created. Now, information such as the document name, number, description, initiation date, and point of contact (POC) are held within this database making it ready for any search that comes its way.

These databases are useful for not just for inventory but for cross-checking against other databases. For instance, after updating the database of Med Kit medicines and the IMAK supply list, they were compared against one another for redundancies. Any superfluous items could be removed from one of the two packs, therefore reducing the weight and size of the packs.

-			Distanto	-					_	100		1	_	
					0001-00120-01									-
_	_		_	_	FAA, PLUE, TP	4.ONT			-	-	-	-		_
										1				
	044	1000	No.		The set of the set of the least sector is the set of the least of the sector is the set of the set	States	(AP administry over at 2 hos				-			
		Personal Second		-	Contraction to the specific Read-any logan Fact, A(F) administration to the second off anti-merippine	Of a Process and process Of a Process of Control of the Process of	(10 ⁴ administrative operation of 2 from	-	1,610		-		Minete (Mine	
stanting Part	14	2005, 17 per	140101-005	ine.										
		Paratition	Maxwell	404										
-	15495	(1993)	1014/10175- 90		Data - Michael Lainagens & (198) Antiset for (1971) - or enters	-	OF statements and the				-		-	
	~	Peopleting Support Face	Markets	-	NP second sec.	19614-002796		*	*10.00		-		-	
-	40	1740	1.000 X	-	Public second testing on 1918 a 17 autors descends incompanying and the a 17 autors last sample 12 bits of calles when on to 2006 a 20 article of the sample of the	Tria Table and Market Dis Table and Arrestor	Finite convertings and first and Faustration can prime at the set of law, Barren company and had to be spinor CAP. The processing spinor of Arm. The processing spinor of Arm.	-			-		Marshe (Here	
-	6.P	APC	1.1-0394 31	April (1999)	Public teaching including on TR1 & TRECTOR Annual, Browning in TR1 & TRECTOR Mining Browning in TR1 & TRECTOR Mining and Annual including in the DRITE teaching in the other interests interaction and	THE PACE and REAL	Tart was CAP Transaction and the enterpoint of the same in the same field included in the same providence for the technical same and 1.05 memory and all tables and the same providence for the technical same and 1.05	-	10.0		-		-	
-	1	ti Manana Are	-	867.94	The section 2ndoction is a care provi formation is an on back proceeding with the secting of these proceed in maction care (P46) 4000-4000(-	These rank are recipied and little active to part of the original sector of the sector of the original theory active to the sector of the ranks active to the sector of the sector part of the sector				44.		10,000,0000	1.0
1	-	Campor Igrapi Campa Linese	-	nene	Canadra and a famous franking on only memory of the famous and the famous and the second second second	PANELIN	MIC Independent Income La FS CARP and the first income on First,	*1100			-		-	
	Test	a faite Barray Fast	9,3+12991 ef		During the longitude energy of it Figure 7901 (10) 2010 (L. Longi Recovered Red Figure 2014) prostillation (address on a completing status)	-	Hill one education's PRO(3, pr.) Bits The of district allocations with the Indeed into homogeneous and Safetygeneous	**	1.01		-		-	
***		ing last	similar o	-	Territoria di collipsatori Calcale accentigo economico di la 1916 11600 di angli di collectori al	*14783051000	Variation de la Carata	-					Inchand	•
***	- 10	Auto Domen		-	Restore on high to be write departing of REDWIND and all REDWIN. Conceptions to be dealers in large contents to be intraministic and the set of the SER international processing the set of the SER international set of the set of the set of the set of the set of the		The cashe description, I'p the children. Cases of Record Role of paper work.	rane					-	

Figure 11: Example of an HMS database

C. Hardware Disbursement

Research for NASA is not limited to the JSC campus or the NASA community. Collaboration has developed with other research facilities. During the course of this internship, the established connection between JSC and the University of Southern California (USC) Department of Aeronautical Engineering was carried on. Hardware was requested by this organization to support planetary surface exploration. After the loan agreement was written and signed, an IV pump, extra tubing, and a saline bag were shipped to USC by on-site shipping. They will be using the IV pump to conduct research evaluating through-the-suit IV administration.

Ties have also been established with the Food and Drug Administration (FDA) to have some hardware loaned. The hardware they are requesting would serve as educational tools and would demonstrate how ground based medicine influenced the technological development of space hardware. The loan agreement for this transfer of property was written and sent to the appropriate people where we await the signatures before the hardware can be sent. This medical hardware that has flown in space will be exhibited at the FDA White Oaks Maryland location to showcase how hardware used by astronauts in orbit is regulated by the FDA. The hardware delivered them includes an IV Infusion Pump, a Portable Clinical Blood Analyzer (PCBA), an Automated External Defibrillator (AED), and a Zoll Defibrillator.

III. Conclusion

The central focus of this internship was the overall comprehension and implementation of the engineering process. Throughout the internship, a great variety of tasks were assigned and completed which gave the student a broad overview of the design process.

Allowed to sit in on budget meetings, and System Requirements Reviews (SRR), the student got to see the managerial perspective of an engineering process. Asked to complete paperwork, run errands, and assist in various tasks within the engineering team, the student was allowed to view the same process from the perspective of the contractors and engineers within a project.

This internship also allowed the student to learn skills that will prove useful in future careers. Time management, organization, working efficiently, teamwork, the ability and willingness to ask for needed help – these are all skills that the student will be able to take with her from this internship experience as she moves on in life.

Acknowledgments

Author Bethany Clement would like to thank mentor Gwyn Smith for providing knowledge and guidance throughout the internship. Author would also like to thank co-mentors: Baraquiel Reyna, Michelle Urbina, Geoffrey Coen, Melinda Hailey, Stephen Huppman, Tracie Conn, Wendy Phillips, Jasmin Lindo, Patty Meyer, and Curt Wiederhoeft for assisting with the Medical Kit Redesign, and Hardware Distribution. Clement would also like to thank intern program coordinators Veronica Seyl and Courtney Crooks.

References

¹Reyna, B., Urbina, M., "ISS Medical Kit Critical Design Review (CDR) and Summary Presentation" NASA, 2010 ²Altemus, S., "Task Performance Sheet (TPS)" NT-CWI-001, NASA, 2011

³Gonzalez, S., "Health Maintenance System (HMS) Hardware Research, Design, and Collaboration" NASA, 2010