

Decoding mode-mixing in black-hole merger ringdown

Bernard J. Kelly^{1,2} and John G. Baker³

¹*CRESST & Gravitational Astrophysics Laboratory,*

NASA/GSFC, 8800 Greenbelt Rd., Greenbelt, MD 20771, USA

²*Department of Physics, University of Maryland, Baltimore County,*

1000 Hilltop Circle, Baltimore, MD 21250, USA

³*Gravitational Astrophysics Laboratory, NASA Goddard Space Flight Center, 8800 Greenbelt Rd., Greenbelt, MD 20771, USA*

(Dated: December 13, 2012)

Optimal extraction of information from gravitational-wave observations of binary black-hole coalescences requires detailed knowledge of the waveforms. Current approaches for representing waveform information are based on spin-weighted spherical harmonic decomposition. Higher-order harmonic modes carrying a few percent of the total power output near merger can supply information critical to determining intrinsic and extrinsic parameters of the binary. One obstacle to constructing a full multi-mode template of merger waveforms is the apparently complicated behavior of some of these modes; instead of settling down to a simple quasinormal frequency with decaying amplitude, some $|m| \neq \ell$ modes show periodic bumps characteristic of mode-mixing. We analyze the strongest of these modes – the anomalous $(3,2)$ harmonic mode – measured in a set of binary black-hole merger waveform simulations, and show that to leading order, they are due to a mismatch between the *spherical* harmonic basis used for extraction in 3D numerical relativity simulations, and the *spheroidal* harmonics adapted to the perturbation theory of Kerr black holes. Other causes of mode-mixing arising from gauge ambiguities and physical properties of the quasinormal ringdown modes are also considered and found to be small for the waveforms studied here.

PACS numbers:

I. INTRODUCTION

Since the first successful simulation of black-hole binaries (BHBs) through late inspiral, merger, and ringdown in 2005 [1–3], theoretical interest has centered on the resulting gravitational waveforms. A crucial tool in waveform studies has been the analysis of the radiation wave pattern in spherical harmonic components. This decomposition is useful both in the physical interpretation of the radiation, and in structuring the waveform information content for the development of approximate analytic or empirical encodings.

The self-consistency of results for the dominant quadrupole waveforms across numerical codes was quickly established [4, 5], enabling rapid study of the basic characteristics of mergers [6–13]. Researchers soon began to build analytic template models compatible with these numerical results as well as with the post-Newtonian (PN) at earlier times, to provide relatively quick waveforms for specified BHB source masses and spins [14–16]. While expected to be sufficient for *detection* of BHB mergers, quadrupole-only templates will not lock down most of the intrinsic (masses, spin magnitudes & directions) and extrinsic (sky position, phase) BHB system parameters. To gain an understanding of these parameters requires a richer template bank, one that includes all of the relevant angular modes of the signal [17–20].

Working with a spherical harmonic basis of spin-weight $s = -2$ [21, 22], several studies [23–27] have found that after the dominant quadrupole ($\ell = 2, m = \pm 2$) modes, the next most important modes tend to be the higher $m = \pm \ell$ modes: $(3, \pm 3)$, $(4, \pm 4)$, etc., though odd- m

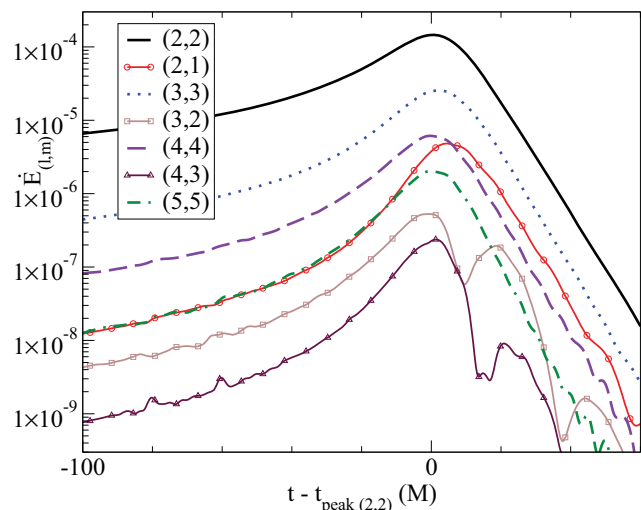


FIG. 1: Gravitational-wave luminosity from the merger and ringdown of a nonspinning black-hole binary of mass ratio 4:1, decomposed by harmonic mode.

modes are sometimes suppressed by symmetry. We have also seen, however, that certain $m < |\ell|$ modes can be important. Prominent amongst these are the $(2, \pm 1)$ and $(3, \pm 2)$ modes. Figure 1 shows the radiative power for the most important modes in the case of the merger of a 4:1 nonspinning BHB. Here we see that the $(2, 1)$ mode has actually overtaken the $(5, 5)$ mode in importance by merger time.

A key feature of BHB mergers exposed through the spherical harmonic decomposition waveform studies is

the rather clean separation of the sometimes complicated mix of signal frequencies, achieved by angular mode decomposition. Even when typical observers would measure complicated wave shapes combining several frequency harmonics, these harmonics largely reduce to slowly evolving sinusoids in each spherical harmonic component mode. To a very good approximation, this structure holds consistently through the inspiral, merger, and ringdown [23, 28–30]. This pattern of *frequency separation* is extremely convenient in allowing relatively simple encodings of the waveform information in analytic models.

Partly because of these properties, angular-mode decomposition has become a standard approach to comparing waveform simulations with each other, with analytic post-Newtonian calculations, and with developing empirical waveform template models. These uses of the decomposition technique have elevated its significance from its beginning as an interpretive convenience to its current status as an essential component of how we quantitatively understand gravitational-wave signals. Thus we must be aware of the possibility that artifacts of arbitrary choices in the details of the decomposition procedure may interfere with our quantitative understanding of the waveforms themselves.

Such concerns are particularly notable when we see unusual features in the decomposed waveforms seeming to violate the *a posteriori* expectation of clean separation of frequencies. Several authors [7, 25, 26] **[BJK: who else?]** have noted that the $(3, 2)$ mode in particular typically seems to break from this simple pattern, showing unusual post-merger features that require investigation and resolution before a useful model can be developed. In some of the earliest merger simulations, Buonanno *et al.* [7] already noted the presence in the post-merger “ringdown” $(3, 2)$ mode of both $(3, 2)$ and $(2, 2)$ quasinormal-mode (QNM) frequencies.

In this paper, we investigate these $(3, 2)$ -mode anomalies, with a survey of 3D numerical simulations of the merger of various comparable-mass BHBs with non-precessing spins, exploring a range of possible “causes”. We find that the dominant part of the measured mode-mixing that underlies the anomalous effect can be attributed to our use of spherical harmonics rather than the *spheroidal* harmonics expected by Teukolsky perturbation theory.

The remainder of this paper is laid out as follows: In Section II, we review the numerical evidence for mode-mixing in existing $(3, 2)$ evolutions, and show how well it is captured by a simple two-mode phenomenological model for the ringdown waveform segment. In Section III, we discuss general models for why mode-mixing should be expected, including effects of coordinate distortions in the radiation extraction spheres, and of ill-adapted harmonic basis functions in the radiation decomposition. In Section IV, we introduce our set of expanded numerical evolutions, arranged into “equivalence classes” of common end-state Kerr spins, which we analyze in Sec-

tion V, fitting the measured contributions of two-mode models to our models. We conclude in Section VI with discussion on the application of these results to more general late-merger-ringdown models, such as the *implicit rotating source* model of Refs. [25, 26]. We present a detailed description of our selection of equivalence classes of binaries in B.

II. BUMPS IN NUMERICAL $(3, 2)$ MODES

The first gravitational waveforms extracted from numerical simulations were the dominant $(2, \pm 2)$ modes, whose early-inspiral behavior was expected to match the quadrupole radiation predicted by quasi-Newtonian and post-Newtonian theory. Once these had been shown to be robust and universal across codes [4, 5], some groups turned their attention to the subdominant modes. When Baker *et al.* [25] looked at a set of mergers of nonspinning black-hole binaries with mass ratios in the range 1:1 to 6:1, they noted that one of the leading subdominant modes, $(3, 2)$, showed an unusual bumpiness just after merger over a range of parameter space. This bumpiness manifested in both the frequency and amplitude, and appeared to persist with both increased resolution and extraction radius, thus constituting a robust pattern of excursions from the frequency separation dominating the $\ell = m$ modes. More recent work by Kelly *et al.* [26] shows the same anomaly in equal-mass binaries with non-precessing spins (i.e., the spins are aligned/anti-aligned with the orbital angular momentum). Meanwhile, Buonanno *et al.* [7] report that an accurate fit of the $(3, 2)$ mode for the ringdown stage of effective-one-body (EOB) waveforms requires the addition of the fundamental $(2, 2)$ quasinormal frequency.

Examples of these more complicated waveform features are shown in Fig. 2, where we plot waveform frequency (top panel) and amplitude (bottom panel) of the measured $(3, 2)$ mode for the merger of a nonspinning 4:1 binary, as well as for the mergers of several other BH configurations with the same final dimensionless spin ($\alpha_f \approx 0.475$). We also mark the expected real QNM $(2, 2)$ and $(3, 2)$ frequencies, ω_{22} and ω_{32} for a Kerr black hole of this spin. From the time of peak amplitude ($t = 0$ here) until the waveforms start to degrade around $60M$ later, the frequency seems to oscillate around one or other of these two QNM frequencies, rather than locking onto the higher ω_{32} , as for other modes. These oscillations appear in the strain h and its time-derivatives; we choose to study strain-rate, $\dot{h}(t)$, waveforms, which we decompose into modes $\dot{h}_{(\ell, m)}(t) = |\dot{h}_{(\ell, m)}| \exp(i\varphi_{(\ell, m)})$, with instantaneous frequencies $\dot{\varphi}_{(\ell, m)}$.

We can model the more complicated ringdown waveform features by expressing the $(2, 2)$ mode as a pure QNM ringdown, and the measured $(3, 2)$ mode as a lin-

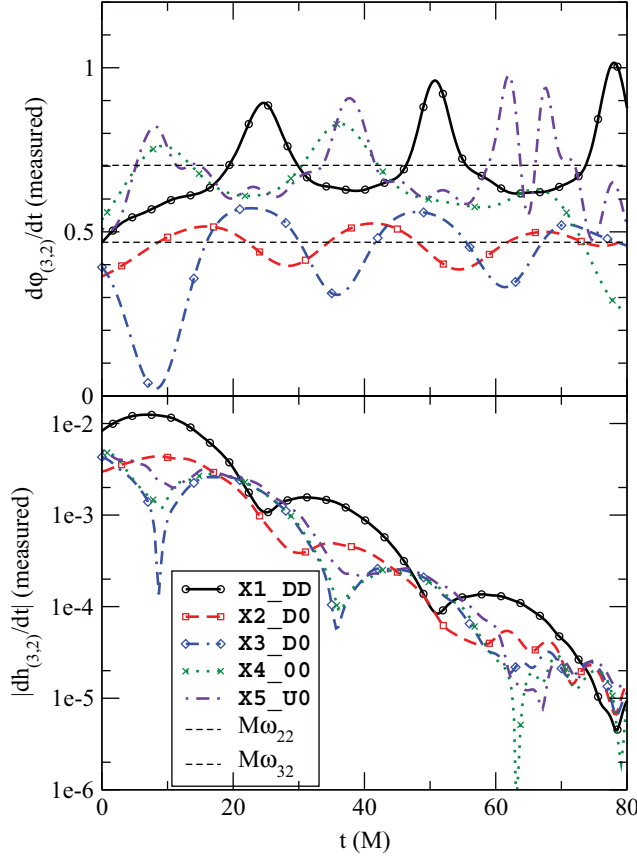


FIG. 2: Post-merger frequency [top panel] and amplitude [bottom panel] of the numerically measured (3,2) mode for a set of “4:1-equivalent” evolutions, resulting in a final black hole with dimensionless spin $\alpha_f \approx 0.475$, matching that of a 4:1 nonspinning binary merger. The data sets have been shifted in time so that $t = 0$ corresponds to peak amplitude of the dominant (2,2) mode. The two dashed (black) horizontal lines in the top panel mark the fundamental QNM frequencies ω_{22} (lower) and ω_{32} (higher) for a Kerr hole of the same final spin.

ear combination of QNM ringdowns:

$$\dot{h}_{(2,2)}^{\text{model}} = A_{22}e^{i(\sigma_{22}t + \delta_{22})}, \quad (1)$$

$$\dot{h}_{(3,2)}^{\text{model}} = A_{32}e^{i(\sigma_{32}t + \delta_{32})} + \rho_{32}A_{22}e^{i(\sigma_{22}t + \delta_{22})}. \quad (2)$$

Here $\sigma_{\ell m} \equiv \omega_{\ell m} + i/\tau_{\ell m}$ is the full complex QNM frequency, and $\rho_{32} \equiv \rho_0 \exp(i\zeta)$ is a constant complex-valued parameter indicating the mixing of the (2,2) QNM mode into the measured (3,2) mode. The modeled (3,2) mode frequency and amplitude are then:

$$\dot{\varphi}_{(3,2)}^{\text{model}}(t) = \omega_{32} + \frac{\varepsilon(t)^2 \Delta_R}{F(t)} - \frac{\varepsilon(t) [\Delta_R \cos(\Delta_R t + \delta) + \Delta_I \sin(\Delta_R t + \delta)]}{F(t)}, \quad (3)$$

$$|\dot{h}_{(3,2)}^{\text{model}}(t)| = A_{32}e^{-t/\tau_{32}} \sqrt{F(t)}. \quad (4)$$

where $F(t) \equiv 1 + 2\varepsilon(t) \cos(\Delta_R t + \delta) + \varepsilon(t)^2$, $\Delta_R \equiv \omega_{32} - \omega_{22}$, $\Delta_I \equiv 1/\tau_{32} - 1/\tau_{22}$, $\varepsilon(t) \equiv \rho_0 A_{22}/A_{32} \exp(\Delta_I t) \equiv \varepsilon_0 \exp(\Delta_I t)$, and $\delta \equiv \delta_{32} - \delta_{22} - \zeta$.

For a given mass and spin, the QNM frequencies, ω_{22} and ω_{32} , and the damping times, τ_{22} and τ_{32} , are values known from black hole perturbation theory. Typically, $\tau_{22} \approx \tau_{32}$, so that Δ_I is somewhat smaller than Δ_R , allowing a beat-like effect to persist over several cycles. Fixing these leaves just two free parameters for the frequency: $\varepsilon_0 \equiv \rho_0 A_{22}/A_{32}$, the initial ratio of contributing amplitudes, and δ , the initial phase difference, as well as one more amplitude parameter, A_{32} .

Evidently, the characteristic shape of the modeled (3,2) mode frequency plots will depend on the relative magnitude of the modal contributions: for $\varepsilon_0 \ll 1$, the frequency will oscillate (approximately) sinusoidally about ω_{32} ; for $\varepsilon_0 \gg 1$, the oscillation will be about ω_{22} ; for intermediate values, the oscillatory shape will be more complex. In the left panel of Fig. 3, we demonstrate these shapes for a Kerr hole of spin $\alpha_f = 0.475$, the same 4:1 end-state spin as in Fig. 2. Similarly, the right panel shows the corresponding modal amplitude shape for the same end-state hole. Again, the most extreme bumps in amplitude occur when the (2,2) and (3,2) modes have comparable amplitude contributions ($\varepsilon_0 \sim 1$). These theoretical curves should be compared with the numerically measured mixing in Fig. 2.

III. POSSIBLE CAUSES OF MODE-MIXING

The bumpy features seen in the measured (3,2) mode are a clear exception to the general rule that each angular mode encodes sinusoidal waves with just one slowly evolving frequency component, the phenomenon we refer to as *frequency separation*. In Fig. 3, we showed that a combination of the fundamental (3,2) and (2,2) quasinormal-mode frequencies produces similar features. More generally, there are indications that such mixing occurs among other modes, especially other higher-order $m = 2$ modes, which likewise seem prone to coupling to the dominant mode. Here we ask the basic question: is this mode-mixing a fundamental property of the radiation, or some kind of an artifact, and if so, what kind?

We consider various hypotheses to explain this mode-mixing effect violating our empirical frequency separation rule. The first, which we label *physical mixing*, is simply that the frequency separation rule does not physically hold to sufficiently high precision; that is we are perhaps seeing a nonlinear effect in the radiation-generation process underlying the (3,2) mode. Under this assumption, no choice of fixed or slowly evolving angular basis could be expected to yield the kind of frequency separation we see in other cases. Near the merger where nonlinear physics is dominant, it is difficult to make any strong argument for expecting frequency separation. Indeed, we would be surprised to *not* find violations of this assumption as we probe beyond the first few orders of

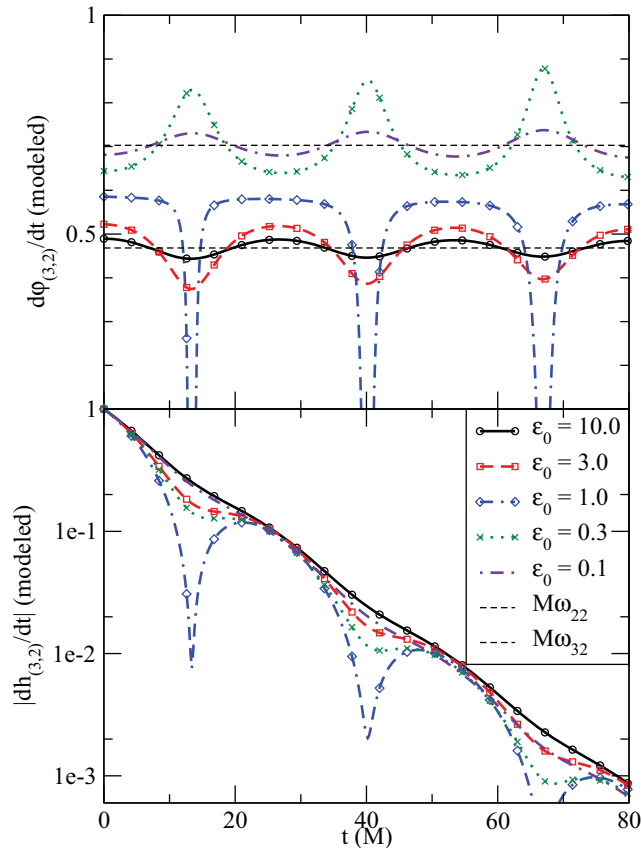


FIG. 3: Possible shapes from equations (3)-(4) for the modeled (3,2) mode frequency [top panel] and amplitude [bottom panel] resulting from a merger with an $\alpha_f = 0.475$ endpoint. All curves assume zero phase difference δ , and overall amplitude is arbitrarily scaled to unity at $t = 0$. As with figure 2, the two dashed (black) horizontal lines in the top panel mark the fundamental QNM frequencies ω_{22} (lower) and ω_{32} (higher) for a Kerr hole of the same final spin.

magnitude in waveform precision.

In the linear ringdown dynamics where this investigation is focused, some degree of physical frequency separation can be expected, based on the separability of the Teukolsky equation, which describes small distortions of a stationary black-hole spacetime. The scale of physical linear mode-mixing can be quantified by careful consideration of quasinormal modes.

The alternative hypothesis is that the mixing is an artifact of our analysis, arising from choices that we make in setting up the angular mode decomposition. Perhaps our basis is not quite optimal, but we can find some other basis in which we more precisely recover frequency separation. Indeed, given the freedom available in selecting such a representation, we have little grounds for supposing that our first guess would be optimal. Here we consider two classes of choices in how to represent the space of gravitational radiation waveforms, which, in the full

sense, has angular and retarded-time dimensions.

The first choice we make is in how we define the spheres on which angular harmonic decomposition will be conducted. Within the structure of asymptotically flat spacetimes, gauge freedom in the choice of constant-retarded-time spheres can yield a frequency-dependent mode-mixing effect in the decomposed waveforms. This ambiguity arises from the freedom to re-parameterize the proper-time coordinate, the so-called “supertranslations” subgroup of the Bondi-Metzner-Sachs gauge group for outgoing radiation. We describe this possibility of *supertranslation gauge mixing* in more detail below. We may generally expect that mode-mixing of this sort will be most evident in the late merger, where wavelengths are shortest.

The next choice we make is in choosing the family of angular basis functions on the extraction spheres. In this case, the mixing arises if our chosen family of modal basis functions used for radiation extraction differs from the optimal one in which frequency separation is best approximated. It is common to apply a spin-weighted spherical-harmonic basis, but a different choice may be motivated for the ringdown signals. Indeed, the separation of the Teukolsky equation is not achieved in a spin-weighted spherical harmonic basis, but in a spin-weighted *spheroidal*-harmonic basis. Informally it is sometimes [BJK: cite for this?] assumed that this difference explains the sort of waveform phenomena we consider, though this has not been demonstrated. We label this effect *angular-basis mixing*.

In the next subsections, we consider these possible mixing effects in detail, preparing for a quantitative study of the evidence for these effects in numerical data in Section V.

A. Gauge Effects

To understand the effect we are calling *supertranslation gauge mixing*, we must make a brief detour to describe the gauge freedom in the representation of an outgoing radiation field approaching future null infinity in an asymptotically flat spacetime. Consider such a spacetime in standard retarded-time coordinates $\{u, r, \theta, \phi\}$. Scaled by r , the outgoing radiation field propagates outward on null rays labeled by u, θ , and ϕ . Each polarization component can thus be described by a function of these variables. The Bondi-Metzner-Sachs (BMS) [31, 32] group describes gauge transformations among these variables of the form

$$\theta' = \theta'(\theta, \phi), \quad \phi' = \phi'(\theta, \phi), \quad u' = K(\theta, \phi)(u - \alpha(\theta, \phi)),$$

where $(\theta, \phi) \rightarrow (\theta', \phi')$ is a conformal transformation on a constant- u sphere with conformal factor K .

For concreteness in the context of numerical relativity simulations, we note that it is common to make these gauge choices by specifying an “extraction sphere” located sufficiently far from the source where radiation field

calculations are realized. The effect of one class of BMS transformations, amounting to rotations of the extraction sphere, has been identified as an important concern when the choice of axis is not fixed by symmetry [33–36]. However, the simulations in this study involve nonprecessing mergers, with no ambiguity in defining the orientation of the extraction sphere.

But what happens if we make a small radial perturbation of the extraction sphere? It is clear that sufficiently small distortions of larger extraction spheres would have negligible impact on the intrinsic geometry of the sphere. The gauge effects of such distortions are described by a subset of the BMS transformations, known as *supertranslations*, with $\theta' = \theta$, $\phi' = \phi$, and $K = 1$.

Now consider the effect of a supertranslation on a gravitational waveform $\psi(u, \theta, \phi)$. Here we will make the additional assumption that $\alpha(\theta, \phi)$ is sufficiently small that we can approximate the effect of the supertranslation by

$$\psi(u', \theta, \phi) \approx \psi(u, \theta, \phi) + \alpha(\theta, \phi) \frac{\partial}{\partial u} \psi(u, \theta, \phi), \quad (5)$$

and we can expand the supertranslation in terms of (scalar) spherical harmonics:

$$\alpha(\theta, \phi) = \sum_{LM} b_{LM} {}_0Y_L^M(\theta, \phi). \quad (6)$$

Then from (5), the measured radiation modes will be perturbed as follows:

$$\psi_{\ell m}(u') \approx \psi_{\ell m}(u) + \sum_{\ell' m'} C_{\ell m \ell' m'} \frac{\partial}{\partial u} \psi_{\ell' m'}(u), \quad (7)$$

where

$$\begin{aligned} C_{\ell m \ell' m'} &= \sum_{LM} b_{LM} \oint {}_0Y_L^M {}_{-2}Y_{\ell'}^{m'} {}_{-2}Y_{\ell}^{m*} d\Omega \\ &= \sum_{LM} b_{LM} \left[\frac{(2L+1)(2\ell'+1)}{4\pi(2\ell+1)} \right]^{1/2} \\ &\quad \times \langle L, 0, \ell', 2 | \ell, 2 \rangle \langle L, M, \ell', m' | \ell, m \rangle. \end{aligned} \quad (8)$$

In this paper we focus on mixing from the dominant mode, $(\ell' = 2, m' = 2)$, with another $m = 2$ mode, fixing these values. For these cases the Clebsch-Gordan selection rules require that $M = 0$ and $\ell - 2 \leq L \leq \ell + 2$. Then our mixing coefficient takes the form

$$C_{\ell 2 2 2} = \sum_L b_{L0} \left[\frac{5(2L+1)}{4\pi(2\ell+1)} \right]^{1/2} \langle L, 0, 2, 2 | \ell, 2 \rangle^2. \quad (9)$$

For example, complete expansions for $\ell = 3$ and $\ell = 4$ would yield

$$\begin{aligned} C_{3222} &= \sqrt{\frac{5}{7\pi}} \frac{1}{132} \left(22\sqrt{3}b_{10} + 33\sqrt{5}b_{20} + 22\sqrt{7}b_{30} \right. \\ &\quad \left. + 22b_{40} + \sqrt{11}b_{50} \right), \\ C_{4222} &= \sqrt{\frac{5}{\pi}} \frac{1}{4004} \left(143\sqrt{5}b_{20} + 286\sqrt{7}b_{30} + 702b_{40} \right. \\ &\quad \left. + 91\sqrt{11}b_{50} + 14\sqrt{13}b_{60} \right). \end{aligned}$$

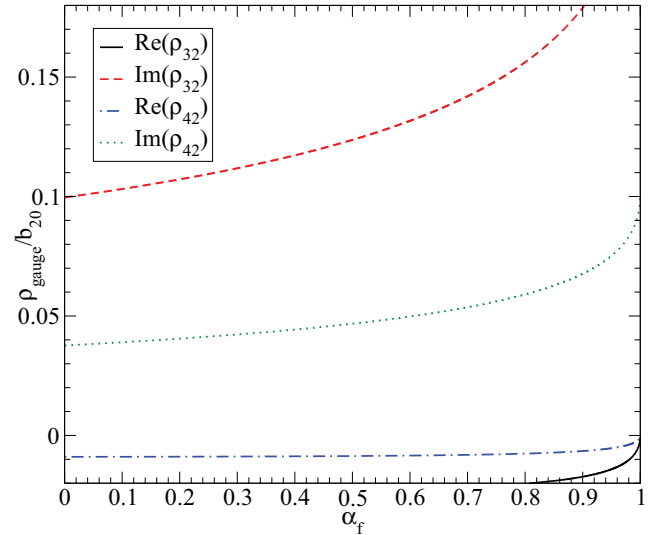


FIG. 4: Real and imaginary parts of $\rho_{\text{gauge},32}$ and $\rho_{\text{gauge},42}$ (for $b_{20} = 1$) for post-merger Kerr BHs of dimensionless spin α_f (and corresponding fundamental $(2, 2)$ QNM frequency $M_f \sigma_{22}$).

The shape of the distorted extraction sphere is determined by the coefficients b_{L0} : for real α , we need the b_{L0} also to be real. The reality of the Clebsch-Gordan coefficients then implies that $C_{\ell 2 2 2}$ is also real.

The other ingredient in the waveform-mode perturbation (7) is the derivative w.r.t. u on the right-hand side:

$$\partial_u \psi_{\ell' m'}(u) = \partial_u \left(A(u) e^{i\varphi(u)} \right) = \left(\frac{\dot{A}}{A} + i\dot{\varphi} \right) \psi_{\ell' m'}(u).$$

After merger, the effective coefficient $\left(\frac{\dot{A}}{A} + i\dot{\varphi} \right)$ will asymptote to a constant complex number:

$$\left(\frac{\dot{A}}{A} + i\dot{\varphi} \right) \rightarrow -\frac{1}{\tau_{\ell' m'}} + i\omega_{\ell' m'} = i\sigma_{\ell' m'}.$$

This implies a simple, QNM-driven leakage from the $(2, 2)$ mode into higher- ℓ modes. Collecting terms, and working with the strain-rate \dot{h} , during ringdown we have

$$\begin{aligned} \dot{h}_{(\ell, 2)}^{\text{gauge}} &\approx \dot{h}_{(\ell, 2)} + iC_{\ell 2 2 2} \sigma_{22} \dot{h}_{(2, 2)} \\ &= \dot{h}_{(\ell, 2)} + \rho_{\text{gauge}, \ell 2} \dot{h}_{(2, 2)}. \end{aligned} \quad (10)$$

In Fig. 4, we show the real and complex parts of the leakage parameters $\rho_{\text{gauge},32}$ and $\rho_{\text{gauge},42}$ for the sweep of end-state spins α_f , assuming an unchanging scaling $b_{20} = 1$ (and all other $b_{L0} = 0$). The value of b_{20} is not physical, but gauge, and may differ between any two waveform determinations. The most important property we note is that the BMS leakage coefficients are nearly pure-imaginary at any fixed b_{20} and any spin α_f .

B. Angular Basis Effects

Another possible path to mixing arises from considering what quasinormal-mode (QNM) frequencies actually represent. QNMs were discovered by Teukolsky in the context of the perturbation theory of Kerr black holes [37]. In developing this theory, Teukolsky worked with a background Kerr black hole in a very specific coordinate system due to Boyer & Lindquist [38].¹

A perturbed Kerr black hole will ring down to quiescence through the emission of gravitational waves. These waves will have characteristic frequencies $\omega_{\ell m}$ and damping times $\tau_{\ell m}$ given by the hole's QNM spectrum.² While the primary aim of QNM analysis is to determine the set of allowed complex frequencies $\sigma_{\ell m} \equiv \omega_{\ell m} + i/\tau_{\ell m}$, these frequencies are tied to the radial and angular eigenfunctions arising from the separation of the perturbation equations. These angular eigenfunctions are the spin-weighted *spheroidal* harmonics, $_{-2}\mathcal{Y}_{\ell}^m(M\alpha\sigma; \theta, \phi) \equiv _{-2}S_{\ell}^m(M\alpha\sigma; \cos\theta)e^{im\phi}$.³

Numerical waveform extraction from binary mergers, on the other hand, typically decomposes the waveforms onto the more generally motivated basis of spin-weighted *spherical* harmonics $_{-2}Y_{\ell}^m(\theta, \phi)$, which correspond to a spheroidal harmonic basis with $M\alpha\sigma = 0$: $_{-2}Y_{\ell}^m(\theta, \phi) \equiv _{-2}\mathcal{Y}_{\ell}^m(0; \theta, \phi)$ [37]. Without an obvious nontrivial choice for $M\alpha\sigma$ over the course of the evolving simulation which applies at all times, for all modes, decomposing with $M\alpha\sigma \rightarrow 0$ seems a natural choice. Here we consider an alternative choice, $M\alpha\sigma \rightarrow M_f\alpha_f\sigma_{22}$. Using this basis requires knowing the final Kerr state (M_f, α_f) of the merger before the decomposition can be applied, and the additional task of numerically computing the basis functions (see Appendix A). Still this basis is not optimal for the subdominant modes. This unavoidable sub-optimality is discussed further in the next subsection. The distinction between the spheroidal and spherical harmonics may be expected to yield the appearance of mode-mixing in the numerical waveform results even if we have eliminated the gauge freedom noted in the last section by optimal correspondence with a suitably perturbed Boyer-Lindquist coordinate system.

To estimate the apparent mode-mixing from this basis mismatch, we can calculate the overlaps between the spheroidal harmonics (for a particular $M\alpha\sigma$) and the spherical harmonics. That is, we want to know the coefficients $s_{\ell'\ell m}$ in

$$_{-2}\mathcal{Y}_{\ell}^m(M\alpha\sigma; \theta, \phi) = \sum_{\ell'=2}^{\infty} s_{\ell'\ell m} _{-2}Y_{\ell'}^m(\theta, \phi). \quad (11)$$

We describe our calculation of the $_{-2}\mathcal{Y}_{\ell}^m$ in Appendix A. To determine the overlaps $s_{\ell'\ell m}$, we decompose the properly normalized spheroidal harmonic against the spherical harmonics in the usual way:

$$\begin{aligned} s_{\ell'\ell m} &= \oint d\Omega _{-2}\mathcal{Y}_{\ell}^m(M_f\alpha_f\sigma_{22}; \theta, \phi) _{-2}Y_{\ell'}^m(\theta, \phi)^* \\ &= \int_{-1}^1 dx _{-2}S_{\ell}^m(M_f\alpha_f\sigma_{22}; x) _{-2}S_{\ell'}^m(0; x)^*. \end{aligned}$$

Now consider the idealized case where a physical ringdown signal is the simple combination of the fundamental (2, 2), (3, 2), and (4, 2) quasinormal modes (we omit $M\alpha\sigma$ arguments for brevity):

$$\begin{aligned} \dot{h}(t, r, \theta, \phi) &= \sum_{\ell}^4 \mathcal{H}_{\ell 2}(t, r) _{-2}\mathcal{Y}_{\ell}^2(\theta, \phi) \\ &\approx \sum_{\ell'}^4 \dot{h}_{\ell' 2}(t, r) _{-2}Y_{\ell'}^2(\theta, \phi). \end{aligned} \quad (12)$$

If we make the reasonable assumption that mixing $\ell \neq \ell'$ products can be ignored for subdominant modes, then the measured spherical harmonic ringdown modes are approximately:

$$\begin{aligned} \dot{h}_{(2', 2)}^{\text{basis}}(t, r) &\approx s_{2' 22} \mathcal{H}_{22}(t, r), \\ \dot{h}_{(\ell', 2)}^{\text{basis}}(t, r) &\approx s_{\ell' \ell 2} \mathcal{H}_{\ell 2}(t, r) + \rho_{\text{basis}, \ell 2} \dot{h}_{2' 2}(t, r). \end{aligned} \quad (13)$$

Here, the mixing coefficients are

$$\rho_{\text{basis}, \ell 2} \equiv \frac{s_{\ell' 22}}{s_{2' 22}}. \quad (14)$$

In Fig. 5, we plot the coefficients $\rho_{\text{basis}, 32}$ and $\rho_{\text{basis}, 42}$, evaluated at $M\alpha\sigma = M_f\alpha_f\sigma_{22}$, where σ_{22} is the fundamental QNM frequency of the (2, 2) mode for a Kerr hole of mass M_f and dimensionless spin α_f . Note that (a) there is no ambiguity in overall scale for these coefficients (unlike the BMS-derived coefficients of the last section), and (b) they are strongly real-dominated.

C. Physical mixing

The discussion above exposes artifacts that arise from waveform decomposition using ordinary spin-weighted spherical harmonic functions. Here we ask whether, even with extraction spheres in the Boyer-Lindquist gauge, another decomposition using spin-weighted spheroidal harmonic functions can avoid mode-mixing.

The question is non-trivial. Although each leading-order quasinormal ringdown mode exhibits angular dependence described by *some* kind of spin-weighted spherical harmonic angular function, they are not mutually given by the *same* kind of spin-weighted spherical harmonic angular functions, since each has its own distinct quasinormal frequency $\sigma_{\ell m}$, and consequently a distinct

¹ Teukolsky theory can be reformulated on other backgrounds; see, e.g., [39].

² We omit the principal quantum number n , assuming that we are dealing with the slowest-damped fundamental ($n = 0$) QNM.

³ Here we use the symbol σ to denote a generic *complex* frequency. $\sigma_{\ell m}$ is a specific eigenvalue of the Kerr background.

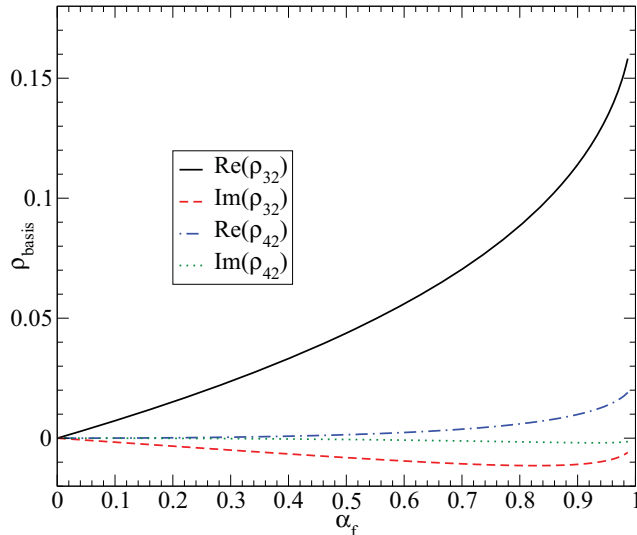


FIG. 5: Real and imaginary parts of the mixing coefficients $\rho_{\text{basis},32}$ and $\rho_{\text{basis},42}$ for post-merger Kerr BHs of dimensionless spin α_f (and corresponding fundamental $(2,2)$ QNM frequency $M_f\sigma_{22}$). At the zero-spin limit $\alpha_f \rightarrow 0$, the leakage vanishes.

preferred basis as labeled by $M\alpha\sigma = M_f\alpha_f\sigma_{\ell m}$. We must choose some particular orthonormal basis for the decomposition, and that basis cannot be simultaneously optimal for each mode.

That the spheroidal harmonics associated with different QNM frequencies are not perfectly orthogonal has been demonstrated for high-spin Kerr holes by Berti *et al.* [40]. To quantify this for a general end-state spin α_f , we define new overlaps $t_{\ell'\ell}$, between spheroidal harmonics associated with different $m = 2$ QNM frequencies:

$$t_{\ell'\ell} = \oint d\Omega {}_{-2}\mathcal{Y}_{\ell'}^2(M_f\alpha_f\sigma_{\ell'2}) {}_{-2}\mathcal{Y}_{\ell}^2(M_f\alpha_f\sigma_{\ell'2})^*. \quad (15)$$

Figure 6 shows the magnitude of these overlaps for $\ell = 2$ (upper panel) and $\ell = 3$ (lower panel), and several values of ℓ' . From these plots, we see that the spheroidal harmonics for different $M\alpha\sigma$ are not orthogonal, but show mixing by as much as $\approx 4\%$ for high spins (though the maximum overlaps occur at sub-maximal spins, as noted by [40]). The overlaps are also greatest for “nearest neighbor” modes: $\ell = \ell' \pm 1$. For example, if we decomposed a waveform, including a non-trivial $(2,2)$ QNM, in the spheroidal basis corresponding to the $(3,2)$ mode ringdown frequency, then the corresponding curve in Fig. 6 would represent a mixing coefficient analogous to those in the previous subsections. There is no choice of orthonormal basis that will avoid all such mode mixing. In this sense, the angular non-orthogonality of the quasinormal mode implies a form of physical mode-mixing, meaning that we can not perfectly isolate the QNM frequencies by any choice of angular basis.

Fortunately it seems that the most evident mixing in-

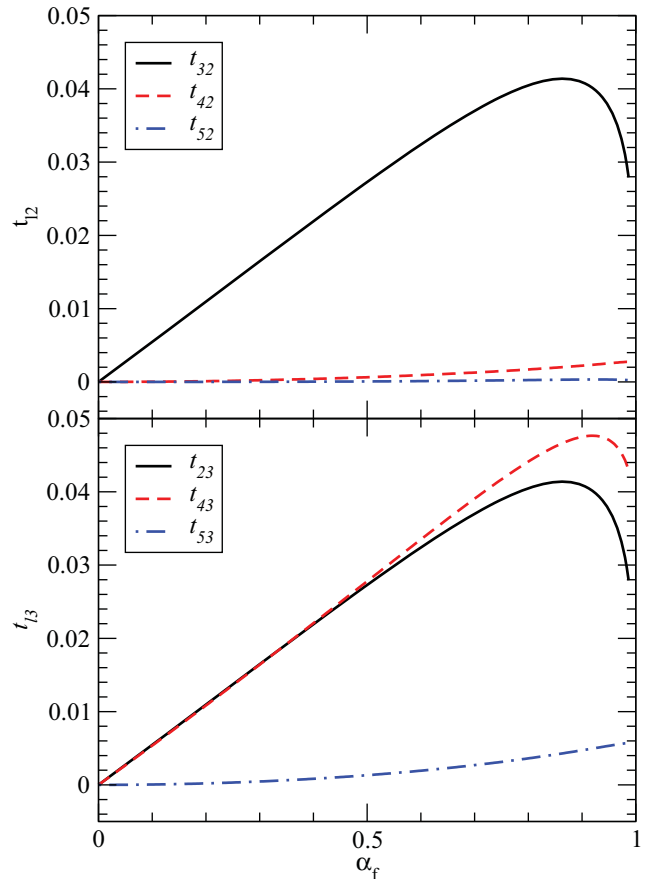


FIG. 6: [Top panel] Magnitude of overlap $t_{\ell'2}$ between ${}_{-2}\mathcal{Y}_{\ell'}^2$, evaluated at $M\alpha\sigma = M_f\alpha_f\sigma_{22}$ and ${}_{-2}\mathcal{Y}_{\ell}^2$, evaluated at $M\alpha\sigma = M_f\alpha_f\sigma_{\ell'2}$. [Bottom panel] Same for overlap $t_{\ell'3}$ between ${}_{-2}\mathcal{Y}_{\ell'}^2$ and ${}_{-2}\mathcal{Y}_{\ell}^2$. By definition, $|t_{32}| = |t_{23}|$.

volves the dominant $(2,2)$ mode frequency bleeding into higher- ℓ modes. With that assumption we may still eliminate most physical mixing by choosing the basis compatible with this dominant quasinormal mode. If we decompose with the basis labeled by $M\alpha\sigma = M_f\alpha_f\sigma_{22}$ then the orthogonality of this particular basis will completely prevent the $(2,2)$ quasinormal mode from mixing in to any other decomposed modal waveform component. In this way we can eliminate any “physical mixing” of the particular form described in Section II. Mixing among subdominant modes, or mixing of subdominant modes into the decomposed $(2,2)$ waveform component will still occur at some level, but this is a smaller effect, which we do not focus on in this paper.

IV. SIMULATIONS

To investigate the mixing in a systematic way, we have surveyed several existing simulations of aligned-spin binaries, as well as carrying out new short simulations

with the Goddard **Hahndo1** evolution code. We choose our new black-hole binary (BHB) configurations in several groups of “merger-equivalent” classes, as described in B. The initial parameters for all these simulations, old and new, are presented in Table I. In Fig. 7, we show the distribution of these configurations as plots in the two-dimensional configuration-spaces $\{\alpha_1, \alpha_2\}$ and $\{\alpha_1, q\}$, where $q \equiv M_1/M_2 > 1$ is the mass ratio, and $\alpha_A \equiv S_A/M_A^2$ is the dimensionless spin parameter of hole A , with physical values restricted to $\alpha_A \in [-1, 1]$. Many of the longer and higher-resolution evolutions have appeared in previous publications [25, 26]. Since our primary interest here is strictly in the late-merger regime, newer evolutions begin only a few orbits before merger.

A. Numerics

The initial momenta of the newer evolutions were chosen by integrating the post-Newtonian equations of motion, as outlined in [42, 43], with spin contributions to the Hamiltonian adapted from [44–48], and the flux from [49]. Note that we did not attempt to reduce the eccentricity through tuning the initial momenta.

The new evolutions use the **Hahndo1** code paired with the “Curie” release of the Einstein Toolkit [50], incorporating the Cactus Computational Toolkit [51] and the **Carpenter** mesh-refinement driver [52].

In all cases, the initial data are of the standard Brandt-Brügmann puncture type [53], using the Bowen-York [54] prescription for extrinsic curvature that exactly satisfies the momentum constraint. We solve the remaining Hamiltonian constraint using the **TwoPunctures** spectral code [55].

To evolve these initial data, we employ the BSS-NOK 3+1 decomposition of Einstein’s vacuum equations [56–58], with the alternative conformal variable $W \equiv e^{-2\phi}$ suggested in [59–61], constraint-damping terms suggested in [62], and the dissipation terms suggested in [63, 64]. Our gauge conditions are the specific 1+log lapse and Gamma-driver shift described in [65], which constitute a variant of the now-standard “moving punctures” approach [2, 3]. Our spatial derivatives use sixth-order-accurate differencing stencils, with the exception of advection derivatives, where we use fifth-order-accurate mesh-adapted differencing (MAD) [66]. Our time-integration is performed with a fourth-order Runge-Kutta algorithm.

B. Waveform Extraction

We extract the gravitational waveforms from the simulations through the radiative Weyl scalar ψ_4 [28]. This is evaluated throughout the grid, and interpolated onto a set of coordinate spheres at extraction radii $r \in [40M, 90M]$. Over each sphere, the interpolant is inte-

grated against the set of spin-weighted spherical harmonics $_{-2}Y_\ell^m(\theta, \phi)$, up to $\ell = 5$.

In the extraction region, the grid spacing is between $M/2$ and $2M$, depending on the central resolution of the simulation. This is generally too coarse to resolve higher-frequency (and higher- m) modes with accuracy. Even for the dominant, relatively low-frequency, $(2, \pm 2)$ modes, dissipation effects are visible that spoil the $1/r$ extrapolation near and after merger. For this reason, we have used an r -extrapolation scheme that includes an explicit dissipative term in the amplitude of each mode:

$$A_{\ell m}(r) = a_{-1}r + a_0 + a_2r^{-2}, \quad \varphi_{\ell m}(r) = b_0 + b_2r^{-2}.$$

We have found this extrapolation procedure to be robust only for the higher-resolution simulations in this paper.

As a result, a waveform-derived quantity f will have errors due to finite extraction radius and finite resolution. For this paper, we make a very conservative error estimate by adding uncertainties linearly:

$$\Delta f = \Delta_r f + \Delta_h f.$$

For the finite- r error, we assume an uncertainty equal to the difference between the coefficient from the r -extrapolated highest-resolution data and that measured from the largest finite- r data at the same resolution. For finite-resolution error, we use the difference between the same-extraction-radius data at the coarse and fine resolutions as our estimate of the error in the fine-resolution result. For many configurations, we only have a single resolution available and the r -extrapolation is not reliable at this resolution. For these, we adopt a conservative overall error estimate by taking the average error from comparable two-resolution configurations⁴ and multiplied it by 1.5. For amplitudes, this was a relative error, while for phase measurements, it was the absolute error.

V. ANALYSIS OF WAVEFORMS

Using the ringdown data from all the simulations in Section IV, we performed least-squares fits to the real part of the strain-rate $(2, 2)$ and $(3, 2)$ waveforms, using the forms of equations (1)–(2). Our fit is over the window $t \in [20, 55]$, where $t = 0$ is the time of peak $(2, 2)$ mode amplitude. By starting $20M$ after peak amplitude, we ensure that we are in the linear ringdown regime; by stopping at $55M$, we avoid the low-amplitude degradation seen in late-ringdown waveforms. As the tabulated version of the results would be excessively long, we present our raw results purely graphically.

⁴ By “comparable”, we mean configurations that used the same numerical executable and grid structure, and whose lower-resolution version matched that of the single-resolution configurations.

TABLE I: Physical and numerical parameters of the initial data for all the runs presented. $m_{1,p}$ and $m_{2,p}$ are the bare puncture masses of the two pre-merger holes. r_0 is the initial coordinate separation, while P_{0t} and P_{0r} are the initial transverse and radial components of the Bowen-York linear momentum. M_{ADM} is the total energy of the initial data, while the total infinite-separation mass of the system is estimated by the sum of the initial ADM masses of the individual holes [41]. We have found that for all cases here, this differs from the sum of apparent-horizon masses (calculated at times between $t = 100$ and 200), by less than a tenth of a percent.

run name	$m_{1,p}$	$m_{2,p}$	S_{1z}	S_{2z}	r_0	P_{0t} ($\times 10^2$)	P_{0r} ($\times 10^4$)	M_{ADM}	$\sum_i M_{\text{ADM},i}$
X1_UU	0.301805	0.301805	0.2	0.2	8.20	10.32	0.00	0.988459	1.000804
X1_uu	0.454575	0.454575	0.1	0.1	10.21	9.25	9.17	0.99223	1.002768
X1_00	0.487231	0.487231	0.0	0.0	11.00	9.01	7.09	0.990514	1.000050
X1_UD	0.301805	0.301805	0.2	-0.2	11.00	9.01	7.09	0.990024	0.999222
X1.5_00	0.581359	0.380645	0.0	0.0	7.12	11.75	29.17	0.987252	1.000000
X1.75_00	0.619237	0.345598	0.0	0.0	7.42	11.01	24.10	0.988129	1.000000
X2_00	0.649344	0.314904	0.0	0.0	7.00	11.00	0.00	0.987939	1.000000
X2_DU	0.648662	0.265507	-0.066666667	0.066666667	10.00	8.52	7.63	0.990951	1.000009
X2.5_00	0.699349	0.269501	0.0	0.0	7.40	9.79	20.53	0.989664	1.000000
X3_00	0.738687	0.237505	0.0	0.0	8.88	7.88	8.96	0.991673	1.000000
X4_00	0.790000	0.189000	0.0	0.0	8.47	6.96	0.00	0.992912	1.000310
X5_U0	0.822007	0.157080	0.065083333	0.0	8.68	5.91	4.88	0.993733	1.000000
X3_d0	0.731667	0.237705	-0.087566063	0.0	9.06	7.84	8.76	0.99187	1.000000
X2_d0	0.587677	0.317821	-0.210380889	0.0	8.44	9.93	16.53	0.989967	1.000000
X1_DD	0.390411	0.390411	-0.159125	-0.159125	11.98	8.84	1.20	0.990453	0.998786
X5_00	0.824897	0.157031	0.0	0.0	8.67	5.97	5.85	0.993827	1.000000
X6_00	0.848615	0.133064	0.0	0.0	7.55	5.84	6.94219	0.994008	1.000000
X5_D0	0.822405	0.156318	-0.052232639	0.0	8.09	6.32	7.00085	0.993556	1.000000
X4_D0	0.778549	0.188766	-0.1213184	0.0	8.57	7.04	7.78076	0.992926	1.000000
X3_D0	0.692530	0.237756	-0.21614625	0.0	9.17	7.93	8.80172	0.99219	1.000000
X2_DD	0.531347	0.260245	-0.277766667	-0.069441667	10.72	8.56	7.81844	0.992008	1.000000

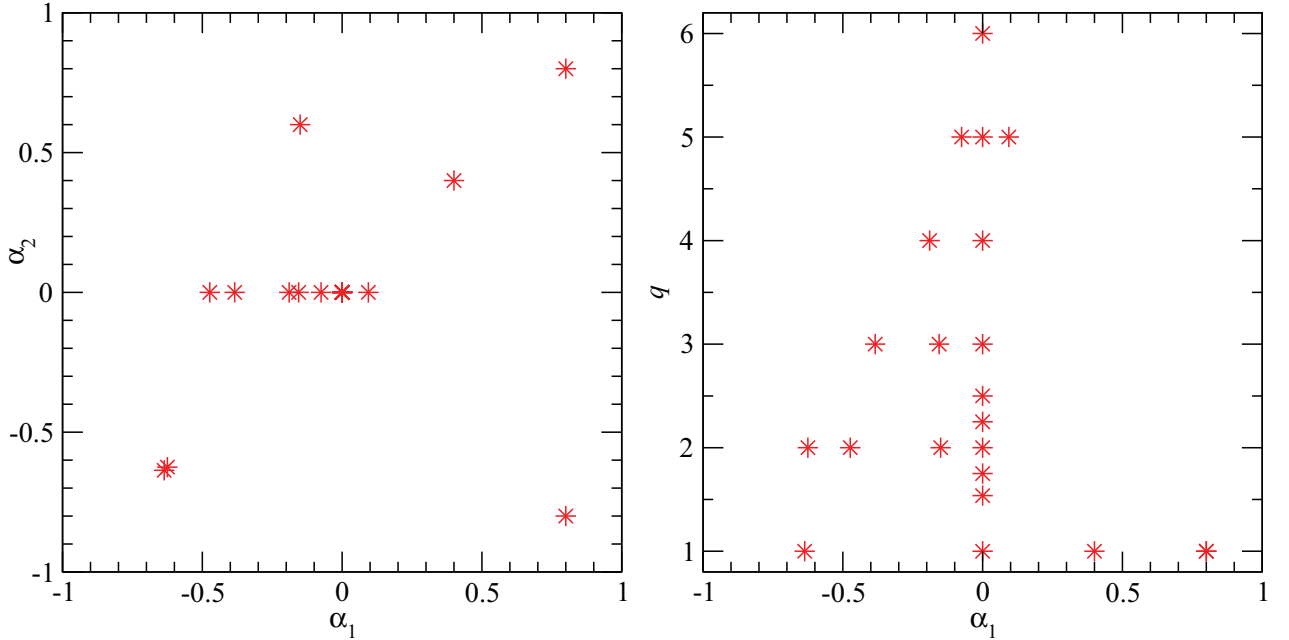


FIG. 7: Simulated configurations from Table I, represented as points in two-dimensional $\{\alpha_1, \alpha_2\}$ -space [left panel] and $\{\alpha_1, q\}$ -space [right panel]. Note that some points are associated with multiple simulations.

We begin by showing the nature of the complex numerical “leakage parameter” derived from the ratio of fitted parameters from the measured (2,2) and (3,2) modes during ringdown, using (1)-(2):

$$\rho_{\text{num},32} \equiv \frac{\rho_{32} A_{22} e^{i(\sigma_{22}t + \delta_{22})}}{A_{22} e^{i(\sigma_{22}t + \delta_{22})}}. \quad (16)$$

Figure 8 shows the real and imaginary parts of this leakage for all configurations presented in this paper, as a function of the dimensionless spin α_f of the post-merger hole.

A. Comparing Hypotheses

In Section III we discussed two possible causes for mode-mixing effects of the form

$$\dot{h}_{(\ell,2)}^{\text{model}} = A_{\ell 2} e^{i(\sigma_{\ell 2}t + \delta_{\ell 2})} + \rho_{\ell 2} A_{22} e^{i(\sigma_{22}t + \delta_{22})}, \quad (17)$$

described in Section II. If the mixing is caused by BMS supertranslation gauge ambiguity, then we would expect nearly pure imaginary $\rho_{\ell 2}$. On the other hand, if the mixing derives from the distinction between spheroidal and spherical harmonic angular functions, then we expect predominantly real $\rho_{\ell 2}$ of a quantified size. In Fig. 8 we see that the argument of $\rho_{\text{num},32}$ is close to zero, within error bars for most cases, making $\rho_{\text{num},32}$ predominantly real, consistent with the spheroidal harmonic hypothesis. The largest deviations from zero are also those with the largest uncertainties arising from the QNM fit process.

The analysis of Section III A suggests that a change of supertranslation gauge would give rise to mode-mixing coefficients with a numerically significant imaginary part in the measured waveform. Since the imaginary part of $\rho_{\text{num},32}$ is so small, any supertranslation gauge effects are negligible at the level of interest here. We can estimate the degree of gauge constraint implied by a null measurement of this effect. From the bottom panel of Fig. 8, one sees that the imaginary component of the mixing coefficient $\rho_{\text{num},32}$ is constrained to values within ± 0.02 in almost all cases. If we generously assumed that all of this imaginary mixing was caused by gauge distortion of the extraction sphere, by comparison with Fig. 4, we would conclude that the amplitude of the distortion (b_{20} specifically) would have to be smaller than about $0.2M$, suggesting a remarkable level of supertranslation gauge optimality in these simulations.

B. Testing the Spheroidal Leakage Model

We have seen that the numerical results for the complex argument of ρ_{32} are consistent with the spherical-spheroidal mixing hypothesis, but this hypothesis also makes quantitative predictions for the magnitude $|\rho_{32}|$. In the top panel of Fig. 9, we plot the magnitude of $\rho_{\text{num},32}$ as a function of α_f . We overlay these points

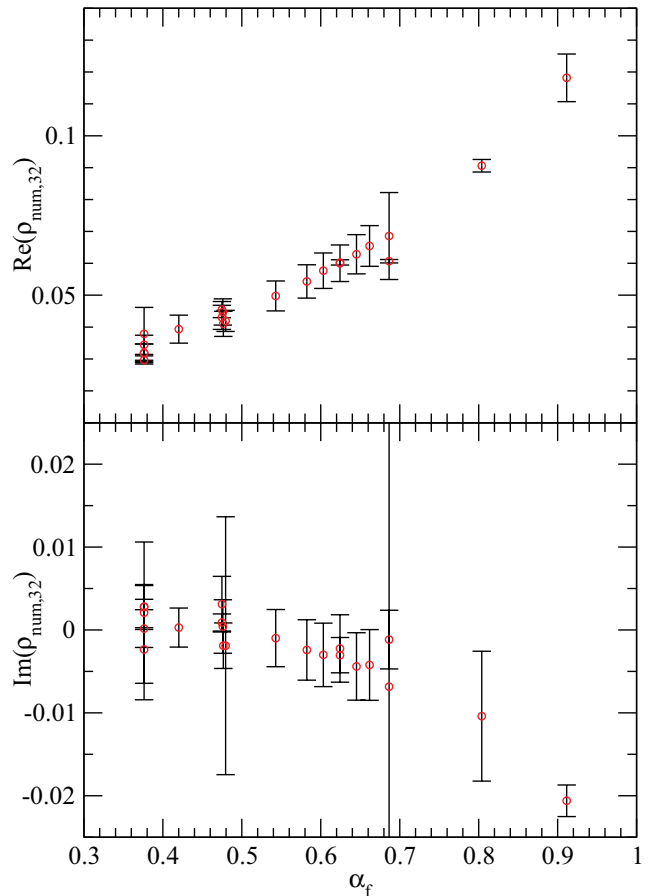


FIG. 8: Real [top panel] and imaginary [bottom panel] parts of complex leakage parameter $\rho_{\text{num},32}$ (16), shown as a function of α_f , the dimensionless spin of the post-merger hole for all runs, indicating that in almost all cases, the leakage parameter is predominantly real.

with the magnitude of the leakage coefficients $\rho_{\text{basis},32}$ (14) plotted in Fig. 5 (blue solid curve). From the close fit, it appears that the leakage is in fact dominated by this spheroidal/spherical harmonic mismatch. That is, even though the post-merger background coordinate system should not be expected to closely resemble the Kerr-Boyer-Lindquist slicing assumed by Teukolsky’s perturbative work, nevertheless, this expected warping is not as important as our choice of harmonic basis functions.

The bottom panel of Fig. 9 shows the complex amplitude of the equivalent parameter $\rho_{\text{num},42}$ governing the leakage of the (2,2) mode into the measured (4,2) mode. Although this is also consistent with expectations from angular-basis mixing (blue solid curve), the relative errors swamp the numerical data, and higher-resolution numerics will be needed to establish the relation unambiguously.

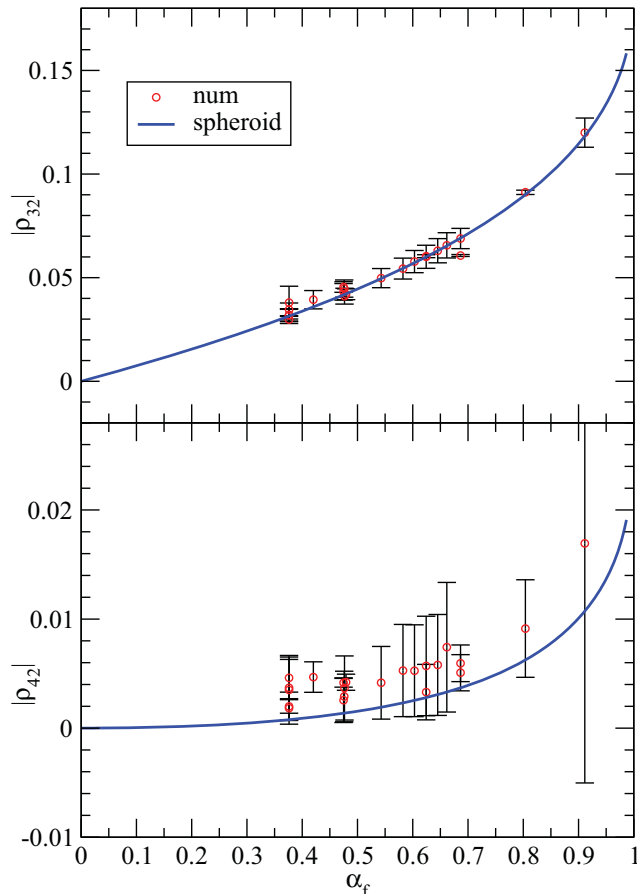


FIG. 9: [Top panel] Amplitude of measured $(2,2) \rightarrow (3,2)$ leakage parameter $\rho_{\text{num},32}$ as a function of α_f , the dimensionless spin of the post-merger hole for all runs. The curve is the theoretical ratio $\rho_{\text{basis},32}$ due to spheroidal-spherical leakage. [Bottom panel] Same for $(2,2) \rightarrow (4,2)$ leakage ratio $\rho_{\text{num},42}$.

C. Finding the Residual $(3,2)$ Mode Amplitude

If we regard the measured $(3,2)$ mode as the combination of a “true” $(3,2)$ mode $A_{32} \exp(i\sigma_{32}t + \delta_{\ell 2})$ and a piece of the $(2,2)$ mode, we may ask whether we can model the residual $(3,2)$ contribution. When looking at the entire suite of simulations, it is difficult to see a distinct pattern in these true $(3,2)$ amplitudes. However, it is instructive to carry out a particular slice in configuration space.

In Fig. 10, we show a subset of the $(3,2)$ amplitudes formed by the mergers of nonspinning binaries, with mass ratio $q \equiv M_1/M_2 \in \{1.0, 6.0\}$. Error bars in this plot have been estimated in the same way as for Fig. 9. Clearly the high- q behavior seems to decay to some constant amplitude, while there is some local minimum around $\eta = 0.21$ (between $q = 2$ and $q = 2.25$), indicating that perhaps at this mass-ratio, the $(3,2)$ QNM is hardly excited at all.

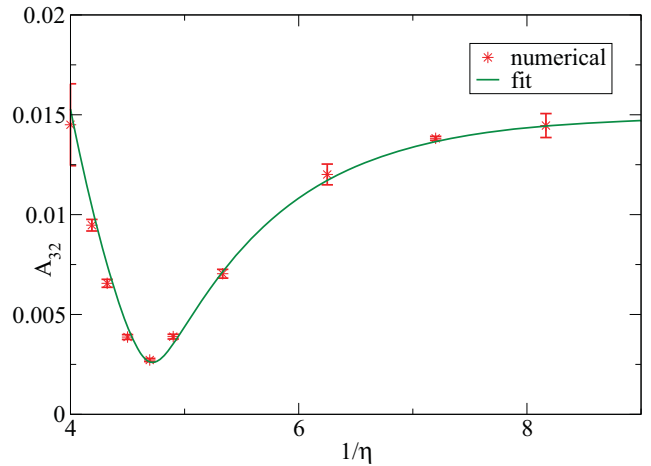


FIG. 10: Corrected amplitude A_{32} of the $(3,2)$ strain-rate mode for nonspinning binaries with mass ratio $q \in \{1.0, 6.0\}$. The solid (green) curve is a fit to these points of the functional form (18).

We also present an empirical fit to this data of the functional form

$$A_{32}(\eta) = \sqrt{(a - b e^{-\lambda/\eta})^2 + c^2}, \quad (18)$$

where the parameters take the values $a = 0.0147 \pm 0.0002$, $b = 1.5 \pm 0.1$, $c = 0.0026 \pm 0.0002$, and $\lambda = 0.98 \pm 0.02$. Fits of this form are expected to be useful for generating merger template waveforms for the subdominant modes.

VI. DISCUSSION

In this paper, we have investigated “bumps” measured in the merger-ringdown portion of certain gravitational-radiation angular waveform modes from the numerical simulation of the coalescence of black-hole binaries (BHBs). These bumpy modes appear to contain significant contributions from the dominant $(2,2)$ mode, indicating some kind of mode-mixing at work.

We have considered three classes of effects that may contribute to mode-mixing in numerically extracted and decomposed merger-ringdown waveforms. These are: gauge effects, arising from supertranslation gauge freedom for outgoing radiation in general asymptotically flat spacetimes (see Sec. III A); angular-basis effects, relating to a choice between spin-weighted spherical or quasi-normal-mode-adapted spheroidal harmonic bases (Sec. III B); and physical quasinormal-mode mixing effects that are independent of any representation changes (Sec. III C).

We have identified and analyzed the measured mode-mixing bumps in the most prominent of the bumpy gravitational waveform modes — $\ell = 3, m = 2$ — measured from a set of numerical evolutions of aligned-spin BHB mergers. Our analysis has allowed us to distinguish

between the contributions of our three mode-mixing effects. We find that the angular-basis effects dominate. Although other kinds of effects may be present – like the frequency-dependent gauge supertranslations discussed in Section III A – they cannot be seen clearly here with the level of accuracy available from our current simulations.

In this way our analysis further codifies the results from the ringdown stage of the aligned-spin mergers. This was originally prompted by our work on a multi-mode waveform model based on the *implicit rotating source* (IRS) picture of black-hole merger [25, 26]. In this model, the dominant and leading sub-dominant waveform modes from binary mergers were seen to share a common *rotational phase*, with a corresponding rotational frequency that increased monotonically through inspiral and merger, plateauing during ringdown. The corresponding mode amplitudes could be modeled by a simple, few-parameter functional form that depends on the frequency function, with a single well-defined peak. Attempting to extend this to the (3, 2) mode proved problematic, as the measured mode was no longer monotonic in frequency, or single-peaked in amplitude.

More broadly, we expect our results to provide guidance in the ongoing effort of combining results of analytic and numerical relativity studies toward the goal of a fully developed family of efficient and accurate black-hole merger waveforms. Because the comparison of waveform models is typically conducted mode by mode in decomposed form, the issues we have studied may lead to unnecessarily spurious features in particular waveform representations.

We estimate, for instance, that supertranslation gauge changes that would effectively distort the shape of arbitrarily large waveform-extraction spheres on scales of order M_f or smaller would be sufficient to qualitatively influence the mode-mixing features focused on in this study. The absence of such effects is itself intriguing, suggesting that we have achieved nearly optimal choice of supertranslation gauge. Our near-optimal spheroidal harmonic basis is consistent with quasinormal-mode distortions of Kerr space-time in the Boyer-Lindquist coordinate system. That we see negligible supertranslation mode-mixing suggests that the outer regions of our numerical space-times asymptotically approach distorted Kerr in Boyer-Lindquist coordinates faster (in powers of $1/r$) than the asymptotic approach to perturbed Minkowski spacetime. This seems plausible, based on our choice of numerical gauge, which approximates maximal time slicing and $\tilde{\Gamma}^i = 0$ spatial coordinates. The latter condition will yield spatially isotropic coordinates where possible.

Nonetheless, it seems that we have been lucky to stumble onto a near-optimal representation as other incompatible gauge choices may also be reasonable in the numerical simulation context. In continued pursuit of higher-precision waveform comparisons and higher-fidelity analytic models (see, e.g., the NR-AR project [67]), we ex-

pect such considerations to grow in significance. (They may also be crucial in studies of how the pre-merger BHB configuration is encoded in the relative amplitude of different quasi-normal modes during ringdown; see, e.g. [68].) Similarly we find that physical mode-mixing among the quasinormal modes will prevent any orthonormal representation from fully separating frequencies at sufficiently high precision.

Acknowledgments

The new numerical evolutions performed for this paper were carried out on the machine *Pleiades* at NASA’s Ames Research Center. The work was supported by NASA grant 09-ATP09-0136. The authors thank James van Meter and Jeremy Schnittman for useful comments.

Appendix A: Calculating Spheroidal Harmonics

As there are no closed-form solutions for the $_{-2}\mathcal{Y}_\ell^m$, we must proceed numerically. While setting up the popular continued-fraction method for computing the QNM frequencies of a Kerr BH, Leaver [69] presents the following power-series expansion for the polar-angle function $_{-2}S_\ell^m(M\alpha\sigma; \cos\theta)$, due originally to Baber & Hassé [70] (we specialize here to $s = -2$):

$$_{-2}S_\ell^m(M\alpha\sigma; x) = e^{M\alpha\sigma x} (1+x)^{|m+2|/2} (1-x)^{|m-2|/2} \times \sum_{n=0}^{\infty} a_n (1+x)^n, \quad (\text{A1})$$

where the expansion coefficients a_n are determined up to an overall scaling — the value of a_0 — by the same recurrence relations that yield the QNM frequencies. For our desired Kerr spin α_f , we first determine the (complex) fundamental QNM frequency of the (2, 2) mode, $M_f\sigma_{22}$. Next, assuming $a_0 = 1$, we use the recurrence relations from [69] to determine the a_n (in practice, we truncate the series at $n = 14$). Requiring that

$$\int_{-1}^1 dx |_{-2}S_\ell^m(M_f\alpha_f\sigma_{22}; x)|^2 = 1$$

then fixes a_0 , supplying the correct normalization of the a_n .

Appendix B: Kerr-Equivalent Black-Hole Binaries

The end-point of any merger of BHBs in vacuum is expected to be a single Kerr black hole, parameterized by two numbers, the mass M_f and spin angular momentum $\vec{S}_f = \alpha_f M_f^2$. These should satisfy the global conservation rules:

$$M_f = M_{\text{ADM}} - E_{\text{rad}}, \quad (\text{B1})$$

$$\vec{S}_f = \vec{J}_{\text{ADM}} - \vec{J}_{\text{rad}}, \quad (\text{B2})$$

where M_{ADM} and \vec{J}_{ADM} are the Arnowitt-Deser-Misner (ADM) energy and total angular momentum of the initial data, and E_{rad} and \vec{J}_{rad} are the energy and angular momentum emitted in gravitational radiation during the course of the evolution.

Fixing the initial separation of the binary, and taking its total mass to be $M = M_1 + M_2$ ($> M_{\text{ADM}}$ for any finite initial separation), and assuming zero eccentricity, the black-hole binary will have seven free parameters: $\{q, \vec{S}_1, \vec{S}_2\}$, where $q \equiv M_1/M_2 > 1$ is the mass ratio, and \vec{S}_A are the spin angular momentum vectors of the two holes. However, the end-state has just two parameters: $\{M_f, \vec{S}_f\}$, so there must be a large degeneracy in the initial parameters.

Viewing the BHB coalescence as a kind of simple particle interaction, Boyle *et al.* [71] used symmetry arguments to restrict the possible end-states of the BHB merger. This is the basis of end-state formulae by Tichy & Marronetti [72]. Other models have been developed by Buonanno *et al.* [73], Lousto *et al.* [74], Barausse & Rezzolla [75, 76] and others.

In the case of initially orbit-aligned spins, the initial parameter space is three-dimensional: $\{q, S_1, S_2\}$. We use the simplest applicable formulas for the achieved end-state for an aligned-spin system. The end-state mass formula we take from Eq. (5) of [74]:

$$M_f = 1 - \eta E_{\text{ISCO}} - E_2 \eta^2 - E_3 \eta^3 - \frac{\eta^2}{(1+q)^2} [E_S(\alpha_2 + q^2 \alpha_1) + E_\delta(1-q)(\alpha_2 - q\alpha_1) + E_A(\alpha_2 + q\alpha_1)^2 + E_D(\alpha_2 - q\alpha_1)^2], \quad (\text{B3})$$

where $\eta \equiv M_1 M_2 / (M_1 + M_2)^2 = q / (1+q)^2$ is the *symmetric mass ratio* of the binary, and the fitting parameters are:

$$E_{\text{ISCO}} = 1 - \frac{\sqrt{8}}{3} + 0.103803\eta + \frac{(q(1+2q)\alpha_1 + (2+q)\alpha_2)}{36\sqrt{3}(1+q)^2} + \frac{5(q\alpha_1 - \alpha_2)^2}{162\sqrt{2}(1+q)^2},$$

$$E_2 = 0.341, \quad E_3 = 0.522, \quad E_S = 0.673,$$

$$E_\delta = -0.36, \quad E_A = -0.014, \quad E_D = 0.26.$$

For the final spin, one model with just enough com-

plexity for our data sets here was given by [75, 76]⁵:

$$\alpha_f = \tilde{\alpha} + s_4 \eta \tilde{\alpha}^2 + s_5 \eta^2 \tilde{\alpha} + t_0 \eta \tilde{\alpha} + 2\sqrt{3}\eta + t_2 \eta^2 + t_3 \eta^3, \quad (\text{B4})$$

where $\tilde{\alpha} \equiv (q^2 \alpha_1 + \alpha_2) / (q^2 + 1)$ and the coefficients $\{s_4, s_5, t_0, t_2, t_3\}$ are:

$$s_4 = -0.1229 \pm 0.0075, \quad s_5 = 0.4537 \pm 0.1463,$$

$$t_0 = -2.8904 \pm 0.0359, \quad t_2 = -3.5171 \pm 0.1210,$$

$$t_3 = 2.5763 \pm 0.4833.$$

TABLE II: Final mass and spin of the post-merger Kerr BH, as measured by radiation balance (M_f , α_f), and as predicted by phenomenological equations (B3)-(B4) ($M_{f,\text{RIT}}$, $\alpha_{f,\text{AEI}}$). The final two columns give the percentage relative error between the measured and predicted values, which never exceeds 1.6 % for the mass and 2.1 % for the spin.

run name	M_f	α_f	$M_{f,\text{RIT}}$	$\alpha_{f,\text{AEI}}$	δM_f (%)	$\delta \alpha_f$ (%)
X1_JU	0.9156	0.9053	0.9287	0.9112	1.43	0.65
X1_uu	0.9393	0.8119	0.9391	0.8038	0.03	0.99
X1_00	0.9520	0.6886	0.9497	0.6865	0.24	0.31
X1_JD	0.9505	0.6839	0.9359	0.6865	1.54	0.38
X1.5_00	0.9558	0.6664	0.9534	0.6644	0.25	0.30
X1.75_00	0.9588	0.6475	0.9565	0.6452	0.24	0.35
X2_00	0.9614	0.6254	0.9596	0.6244	0.19	0.17
X2_DU	0.9610	0.6120	0.9559	0.6244	0.54	2.02
X2.5_00	0.9671	0.5833	0.9654	0.5824	0.18	0.16
X3_00	0.9716	0.5432	0.9702	0.5429	0.15	0.07
X4_00	0.9782	0.4780	0.9812	0.4748	0.31	0.68
X5_JU	0.9816	0.4741	0.9773	0.4748	0.44	0.15
X3_D0	0.9737	0.4735	0.9720	0.4760	0.18	0.52
X2_D0	0.9683	0.4704	0.9649	0.4765	0.35	1.31
X1_dd	0.9646	0.4825	0.9674	0.4786	0.30	0.81
X5_00	0.9826	0.4186	0.9821	0.4202	0.06	0.37
X6_00	0.9857	0.3718	0.9854	0.3762	0.02	1.18
X5_D0	0.9834	0.3736	0.9791	0.3762	0.44	0.68
X4_D0	0.9803	0.3728	0.9791	0.3762	0.13	0.91
X3_D0	0.9762	0.3697	0.9739	0.3762	0.23	1.75
X2_DD	0.9718	0.3788	0.9729	0.3762	0.11	0.71

Using these formulae, we have constructed a set of configurations, which we present in Table I, grouped by final Kerr spin.

-
- [1] F. Pretorius, Phys. Rev. Lett. **95**, 121101 (2005), arXiv:gr-qc/0507014.
 - [2] M. Campanelli, C. O. Lousto, P. Marronetti, and Y. Zlochower, Phys. Rev. Lett. **96**, 111101 (2006), arXiv:gr-qc/0511048.
 - [3] J. G. Baker, J. M. Centrella, D.-I. Choi, M. Koppitz, and J. R. van Meter, Phys. Rev. Lett. **96**, 111102 (2006), arXiv:gr-qc/0511103.
 - [4] J. G. Baker, M. Campanelli, F. Pretorius, and Y. Zlo-

- chower, Class. Quantum Grav. **24**, S25 (2007), arXiv:gr-qc/0701016.
- [5] M. D. Hannam, S. Husa, J. G. Baker, M. Boyle, B. Brüggmann, T. Chu, E. N. Dorband, F. Herrmann, I. Hinder, B. J. Kelly, et al., Phys. Rev. D **79**, 084025 (2009), arXiv:0901.2437 [gr-qc].
- [6] M. Campanelli, C. O. Lousto, and Y. Zlochower, Phys. Rev. D **74**, 041501(R) (2006), arXiv:gr-qc/0604012.
- [7] A. Buonanno, G. B. Cook, and F. Pretorius, Phys. Rev.

- D **75**, 124018 (2007), arXiv:gr-qc/0610122.
- [8] M. Boyle, D. A. Brown, L. E. Kidder, A. H. Mroué, H. P. Pfeiffer, M. A. Scheel, G. B. Cook, and S. A. Teukolsky, Phys. Rev. D **76**, 124038 (2007), arXiv:0710.0158 [gr-qc].
- [9] M. A. Scheel, M. Boyle, T. Chu, L. E. Kidder, K. D. Matthews, and H. P. Pfeiffer, Phys. Rev. D **79**, 024003 (2009), arXiv:0810.1767 [gr-qc].
- [10] J. A. González, U. Sperhake, and B. Brügmann, Phys. Rev. D **79**, 124006 (2009), arXiv:0811.3952 [gr-qc].
- [11] C. O. Lousto, H. Nakano, Y. Zlochower, and M. Campanelli, Phys. Rev. Lett. **104**, 211101 (2010), arXiv:1001.2316 [gr-qc].
- [12] J. M. Centrella, J. G. Baker, B. J. Kelly, and J. R. van Meter, Rev. Mod. Phys. **82**, 3069 (2010), arXiv:1010.5260 [gr-qc].
- [13] I. Hinder, Class. Quantum Grav. **27**, 114004 (2010), invited paper from Numerical Relativity and Data Analysis (NRDA) 2009, Albert Einstein Institute, Potsdam, arXiv:1001.5161 [gr-qc].
- [14] P. Ajith, M. D. Hannam, S. Husa, Y. Chen, B. Brügmann, E. N. Dorband, D. Müller, F. Ohme, D. Pollney, C. Reisswig, et al., Phys. Rev. Lett. **106**, 241101 (2011), arXiv:0909.2867 [gr-qc].
- [15] Y. Pan, A. Buonanno, L. T. Buchman, T. Chu, L. E. Kidder, H. P. Pfeiffer, and M. A. Scheel, Phys. Rev. D **81**, 084041 (2010), arXiv:0912.3466 [gr-qc].
- [16] L. Santamaría, F. Ohme, P. Ajith, B. Brügmann, E. N. Dorband, M. D. Hannam, S. Husa, P. Mösta, D. Pollney, C. Reisswig, et al., Phys. Rev. D **82**, 064016 (2010), arXiv:1005.3306 [gr-qc].
- [17] K. G. Arun, B. R. Iyer, B. S. Sathyaprakash, and S. Sinha, Phys. Rev. D **75**, 124002 (2007), arXiv:0704.1086 [gr-qc].
- [18] K. G. Arun, B. R. Iyer, B. S. Sathyaprakash, S. Sinha, and C. Van Den Broeck, Phys. Rev. D **76**, 104016 (2007), arXiv:0707.3920 [astro-ph].
- [19] M. Trias and A. M. Sintes, Class. Quantum Grav. **25**, 184032 (2008), 12th GWDW (Gravitational Wave Data Analysis Workshop), arXiv:0804.0492 [gr-qc].
- [20] S. T. McWilliams, J. I. Thorpe, J. G. Baker, and B. J. Kelly, Phys. Rev. D **81**, 064014 (2010), arXiv:0911.1078 [gr-qc].
- [21] J. N. Goldberg, A. J. MacFarlane, E. T. Newman, F. Rohrlich, and E. C. G. Sudarshan, J. Math. Phys. **8**, 2155 (1967).
- [22] Y. Wiaux, L. Jacques, and P. Vanderghenst, J. Comp. Phys. **226**, 2359 (2007), arXiv:astro-ph/0508514.
- [23] E. Berti, V. Cardoso, J. A. González, U. Sperhake, M. D. Hannam, S. Husa, and B. Brügmann, Phys. Rev. D **76**, 064034 (2007), arXiv:gr-qc/0703053.
- [24] E. Berti, V. Cardoso, J. A. González, U. Sperhake, and B. Brügmann, Class. Quantum Grav. **25**, 114035 (2008), arXiv:0711.1097 [gr-qc].
- [25] J. G. Baker, W. D. Boggs, J. M. Centrella, B. J. Kelly, S. T. McWilliams, and J. R. van Meter, Phys. Rev. D **78**, 044046 (2008), arXiv:0805.1428 [gr-qc].
- [26] B. J. Kelly, J. G. Baker, W. D. Boggs, S. T. McWilliams, and J. M. Centrella, Phys. Rev. D **84**, 084009 (2011), arXiv:1107.1181 [gr-qc].
- [27] Y. Pan, A. Buonanno, M. Boyle, L. T. Buchman, L. E. Kidder, H. P. Pfeiffer, and M. A. Scheel, Phys. Rev. D **84**, 124052 (2011), arXiv:1106.1021 [gr-qc].
- [28] J. G. Baker, M. Campanelli, and C. O. Lousto, Phys. Rev. D **65**, 044001 (2002), arXiv:gr-qc/0104063.
- [29] J. G. Baker, M. Campanelli, C. O. Lousto, and R. Takahashi, Phys. Rev. D **65**, 124012 (2002), arXiv:astro-ph/0202469.
- [30] J. G. Baker, J. M. Centrella, D.-I. Choi, M. Koppitz, and J. R. van Meter, Phys. Rev. D **73**, 104002 (2006), arXiv:gr-qc/0602026.
- [31] H. Bondi, M. G. J. van der Burg, and A. W. K. Metzner, Proc. R. Soc. London Ser. A **269**, 21 (1962).
- [32] R. K. Sachs, Proc. R. Soc. London Ser. A **270**, 103 (1962).
- [33] P. Schmidt, M. D. Hannam, S. Husa, and P. Ajith, Phys. Rev. D **84**, 024046 (2011), arXiv:1012.2879 [gr-qc].
- [34] R. O'Shaughnessy, B. Vaishnav, J. Healy, Z. Meeks, and D. M. Shoemaker, Phys. Rev. D **84**, 124002 (2011), arXiv:1109.5224 [gr-qc].
- [35] R. O'Shaughnessy, J. Healy, L. London, Z. Meeks, and D. M. Shoemaker, Phys. Rev. D **85**, 084003 (2012), arXiv:1201.2113 [gr-qc].
- [36] P. Schmidt, M. D. Hannam, and S. Husa (2012), arXiv:1207.3088 [gr-qc].
- [37] S. A. Teukolsky, Phys. Rev. Lett. **29**, 1114 (1972).
- [38] R. H. Boyer and R. W. Lindquist, J. Math. Phys. **8**, 265 (1967).
- [39] M. Campanelli, G. Khanna, P. Laguna, J. A. Pullin, and M. P. Ryan, Class. Quantum Grav. **18**, 1543 (2001), arXiv:gr-qc/0010034.
- [40] E. Berti, V. Cardoso, and M. Casals, Phys. Rev. D **73**, 024013 (2006), Erratum: ibid. **73**, 109902(E) (2006), arXiv:gr-qc/0511111.
- [41] B. D. Baker (2002), arXiv:gr-qc/0205082.
- [42] S. Husa, M. D. Hannam, J. A. González, U. Sperhake, and B. Brügmann, Phys. Rev. D **77**, 044037 (2008), arXiv:0706.0904 [gr-qc].
- [43] M. Campanelli, C. O. Lousto, H. Nakano, and Y. Zlochower, Phys. Rev. D **79**, 084010 (2009), arXiv:0808.0713 [gr-qc].
- [44] A. Buonanno, Y. Chen, and T. Damour, Phys. Rev. D **74**, 104005 (2006), arXiv:gr-qc/0508067.
- [45] T. Damour, P. Jaranowski, and G. Schäfer, Phys. Rev. D **77**, 064032 (2008), arXiv:0711.1048 [gr-qc].
- [46] R. A. Porto and I. Z. Rothstein, Phys. Rev. Lett. **97**, 021101 (2006), arXiv:gr-qc/0604099.
- [47] J. Steinhoff, S. Hergt, and G. Schäfer, Phys. Rev. D **77**, 081501(R) (2008), arXiv:0712.1716 [gr-qc].
- [48] J. Steinhoff, S. Hergt, and G. Schäfer, Phys. Rev. D **78**, 101503(R) (2008), arXiv:0809.2200 [gr-qc].
- [49] L. Blanchet, A. Buonanno, and G. Faye, Phys. Rev. D **74**, 104034 (2006), Errata: ibid. **75**, 049903(E) (2007); **81**, 089901(E) (2010), arXiv:gr-qc/0605140.
- [50] F. Löffler, J. Faber, E. Bentivegna, T. Bode, P. Diener, R. Haas, I. Hinder, B. C. Mundim, C. D. Ott, E. Schnetter, et al., Class. Quantum Grav. **29**, 115001 (2011), arXiv:1111.3344 [gr-qc].
- [51] *Cactus computational toolkit home page*, <http://www.cactuscode.org>.
- [52] *Carpets: Adaptive Mesh Refinement for the Cactus Framework*, <http://www.carpetscode.org/>.
- [53] S. R. Brandt and B. Brügmann, Phys. Rev. Lett. **78**, 3606 (1997), arXiv:gr-qc/9703066.
- [54] J. M. Bowen and J. W. York Jr., Phys. Rev. D **21**, 2047 (1980).
- [55] M. Ansorg, B. Brügmann, and W. Tichy, Phys. Rev. D **70**, 064011 (2004), arXiv:gr-qc/0404056.
- [56] T. Nakamura, K.-I. Oohara, and Y. Kojima, Prog. Theor.

- Phys. Suppl. **90**, 1 (1987).
- [57] M. Shibata and T. Nakamura, Phys. Rev. D **52**, 5428 (1995).
 - [58] T. W. Baumgarte and S. L. Shapiro, Phys. Rev. D **59**, 024007 (1998), arXiv:gr-qc/9810065.
 - [59] J. R. van Meter, in *From Geometry to Numerics* (Institut Henri Poincaré, Paris, 2006), <http://luth2.obspm.fr/IHP06/workshops/geomnum/slides/vanmeter.pdf>.
 - [60] W. Tichy and P. Marronetti, Phys. Rev. D **76**, 061502(R) (2007), arXiv:gr-qc/0703075.
 - [61] P. Marronetti, W. Tichy, B. Brügmann, J. A. González, and U. Sperhake, Phys. Rev. D **77**, 064010 (2008), arXiv:0709.2160[gr-qc].
 - [62] M. D. Duez, S. L. Shapiro, and H.-J. Yo, Phys. Rev. D **69**, 104016 (2004), arXiv:gr-qc/0401076.
 - [63] H.-O. Kreiss and J. Oliger, *Methods for the approximate solution of time dependent problems*, no. 10 in GARP Publications Series (World Meteorological Organization and International Council of Scientific Unions, Geneva, 1973).
 - [64] P. Hübner, Class. Quantum Grav. **16**, 2823 (1999), arXiv:gr-qc/9903088.
 - [65] J. R. van Meter, J. G. Baker, M. Koppitz, and D.-I. Choi, Phys. Rev. D **73**, 124011 (2006), arXiv:gr-qc/0605030.
 - [66] J. G. Baker and J. R. van Meter, Phys. Rev. D **72**, 104010 (2005), arXiv:gr-qc/0505100.
 - [67] *The numerical relativity and analytical relativity (NRAR) collaboration*, <https://www.ninja-project.org/doku.php?id=nrar:home>.
 - [68] I. Kamaretsos, M. D. Hannam, and B. S. Sathyaprakash, Phys. Rev. Lett. **109**, 141102 (2012), arXiv:1207.0399 [gr-qc].
 - [69] E. W. Leaver, Proc. R. Soc. London Ser. A **402**, 285 (1986).
 - [70] W. G. Baber and H. R. Hassé, Mathematical Proceedings of the Cambridge Philosophical Society **31**, 564 (1935).
 - [71] L. Boyle and M. Kesden, Phys. Rev. D **78**, 024017 (2008), arXiv:0712.2819 [astro-ph].
 - [72] W. Tichy and P. Marronetti, Phys. Rev. D **78**, 081501(R) (2008), arXiv:0807.2985 [gr-qc].
 - [73] A. Buonanno, L. E. Kidder, and L. Lehner, Phys. Rev. D **77**, 026004 (2008), arXiv:0709.3839 [astro-ph].
 - [74] C. O. Lousto, M. Campanelli, Y. Zlochower, and H. Nakano, Class. Quantum Grav. **27**, 114006 (2010), arXiv:0904.3541 [gr-qc].
 - [75] L. Rezzolla, E. Barausse, E. N. Dorband, D. Pollney, C. Reisswig, J. Seiler, and S. Husa, Phys. Rev. D **78**, 044002 (2008), arXiv:0712.3541 [gr-qc].
 - [76] E. Barausse and L. Rezzolla, Astrophys. J. **704**, L40 (2009), arXiv:0904.2577 [gr-qc].