

ALL STREET, ST

## NASA Fixed Wing Project: Green Technologies for Future Aircraft Generations

Dr. Rubén Del Rosario, Project Manager Mr. John Koudelka, Deputy Project Manager Dr. Rich Wahls, Project Scientist Dr. Nateri Madavan, Deputy Project Scientist

Progress Towards N+3 Technologies in NASA's Fixed Wing Project AIAA SciTech 2014 January 12-17, 2014 National Harbor, MD

www.nasa.gov

## **NASA Subsonic Transport System Level Metrics**



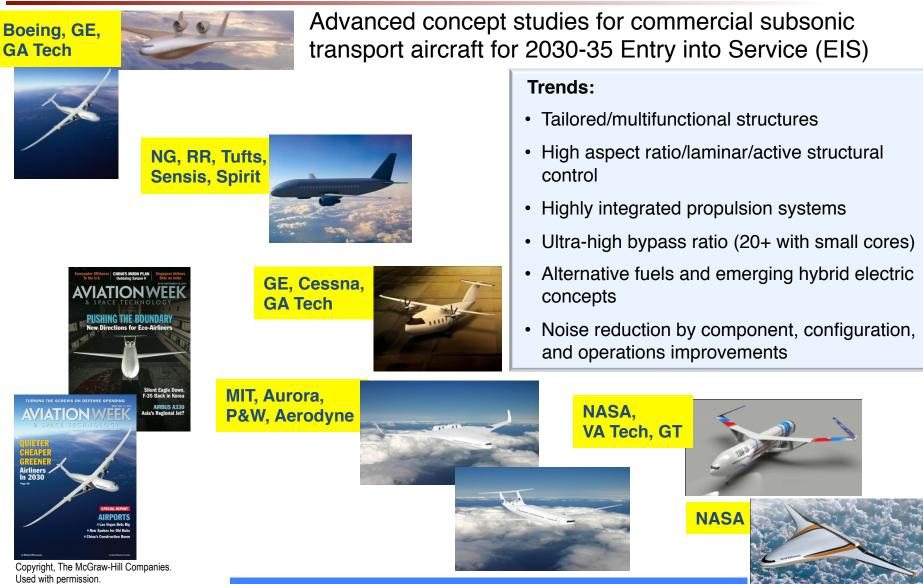
Verdendered Verden				v2013.1
1. Energy Efficiency 2. Environmental Compatibility	TECHNOLOGY BENEFITS*	TECHNOLOGY GENERATIONS (Technology Readiness Level = 4-6)		
		N+1 (2015)	N+2 (2020**)	N+3 (2025)
	Noise (cum margin rel. to Stage 4)	-32 dB	-42 dB	-52 dB
	LTO NOx Emissions (rel. to CAEP 6)	-60%	-75%	-80%
	Cruise NOx Emissions (rel. to 2005 best in class)	-55%	-70%	-80%
	Aircraft Fuel/Energy Consumption <sup>‡</sup> (rel. to 2005 best in class)	-33%	-50%	-60%
	<ul> <li>* Projected benefits once technologies are matured and implemented by industry. Benefits vary by vehicle size and mission. N+1 and N+3 values are referenced to a 737-800 with CFM56-7B engines, N+2 values are referenced to a 777-200 with GE90 engines</li> <li>** ERA's time-phased approach includes advancing "long-pole" technologies to TRL 6 by 2015</li> <li>CO2 emission benefits dependent on life-cycle CO2e per MJ for fuel and/or energy source used</li> </ul>			

‡ CO2 emission benefits dependent on life-cycle CO2e per MJ for fuel and/or energy source used

Research addressing revolutionary far-term goals with opportunities for near-term impact

# N+3 Advanced Vehicle Concept Studies Summary

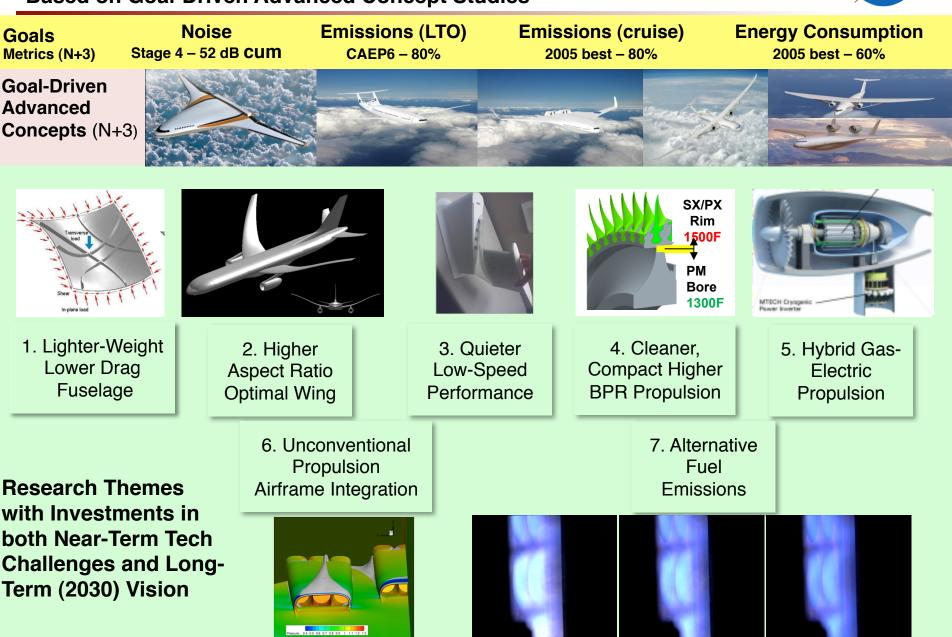




### Advances required on multiple fronts...

# **Fixed Wing Project Research Themes**

**Based on Goal-Driven Advanced Concept Studies** 



# Lighter-Weight, Lower-Drag Fuselage

### **Objective**

Explore and develop structural technology concepts enabled by emerging advanced manufacturing capability to directly reduce aircraft operating empty weight

### **Technical Areas and Approaches**

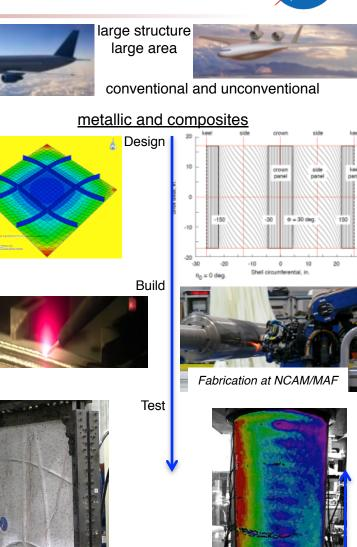
Tailored Load Path Structure

- Curvilinear, metallic stiffeners
- Tow-steered carbon fiber

### **Benefit/Pay-off**

- 15% fuselage structural weight reduction relative to conventional composite structure
- Validated design methodology can be applied immediately and will be applicable to future designer materials for greater benefit







# **Higher Aspect Ratio Optimal Wing**



### **Objective**

Explore and develop aerodynamic, structural, and control technologies to expand the optimal wing system drag vs. weight design trade space for reduced energy consumption

### **Technical Areas and Approaches**

#### **Tailored Load Path Structure**

Passive aeroelastic tailored structures

#### Active Structural Control

- Distributed control effectors, robust control laws
- Actuator/sensor structural integration

#### Aerodynamic Shaping

- Low interference external bracing
- Passive wave drag reduction concepts

#### Active Flow Control


- Transonic drag reduction; mechanically simple high-lift

#### Adaptive Aeroelastic Shape Control

Continuous control effector(s) for mission-adaptive optimization

### **Benefit/Pay-off**

- 20% wing structural weight reduction
- Wave drag benefits tradable for weight or other parameters
- Concepts to control and exploit structural flexibility
- Optimal AR increase up to 50% for cantilever wings, 100% for braced wings



# TC2.1: Truss-Braced Wing: Wing Weight Uncertainty

(Boeing SUGAR N+3 Phase 2 NRA)

#### Problem

Conceptual design of Truss-Braced Wing (TBW) SUGAR High configuration during the N+3 phase 1 study showed that the TBW had significant potential to contribute to meeting NASA N+3 goals but also highlighted a significant uncertainty in the wing weight estimate.

### Objective

Refine the SUGAR High configuration and reduce the uncertainty in estimates of the potential benefits of TBW technology with specific focus on reducing wing weight uncertainty.

### Approach

Create a detailed finite element model (FEM) of SUGAR High configuration to provide a higher fidelity weight estimate of the concept and validate the FEM via a transonic aeroservoelastic test in the LaRC/Transonic Dynamics Tunnel (TDT)

#### Results

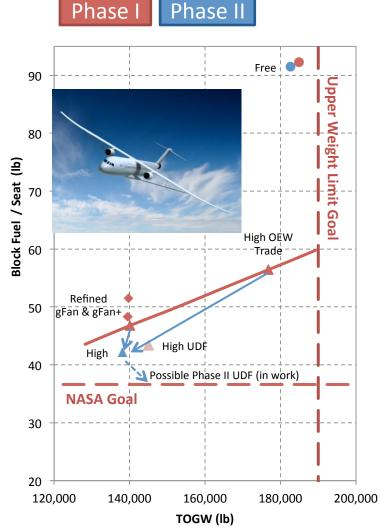
FEM completed and provides the higher fidelity wing weight estimates desired. 1) SUGAR High fuel burn significantly improves, 2) SUGAR High fuel burn over Refined SUGAR gets better, and 3) an unducted fan variant of SUGAR High may approach the N+3 goal.

### Significance

The TBW concept remains a viable, multidisciplinary concept to reduce transport aircraft energy consumption. The FEM provides the basis for a TDT test to validate the structural model and gives confidence to begin planning for a high-fidelity aerodynamic design/ analysis targeted at a low-interference truss integration.

POCs: Marty Bradley (Boeing), Erik Olson (LaRC)





# **Quieter Low-Speed Performance**

### **Objective**

Explore and develop aero-structural-acoustic technologies to directly reduce perceived community noise with minimal or no impact on performance

### **Technical Areas and Approaches**

#### Airframe Noise

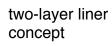
- Flap and slat noise reduction concepts
- Landing gear noise reduction concepts


#### Acoustic Liners and Duct Propagation

– Multi-degree-of-freedom, low-drag liners


### **Benefit/Pay-off**

- 12 dB cum noise reduction
- Liner and non-active-flow-control high-lift system technology have early insertion potential





flap/slat noise reduction concepts



cove filler assembly

element

main



# **Test of Advanced MDOF Liner**

### Objective

Develop design processes and liner technology implementations to address aft directed broadband noise.

#### Approach

A novel variable impedance and variable depth liner designed at LaRC and tested in GRC's Advanced Noise Control Fan (ANCF) rig. Liner manufactured by Hexcel Corporation. A conventional two-degrees of freedom liner served as the benchmark.

#### Results

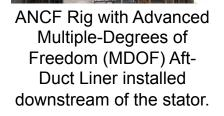
Results indicate improved broadband performance for the variable impedance liner. Valuable insights have been gained for follow-on high-speed testing (TRL 5).

#### Significance

Increased confidence in design tools and the efficacy of the variable depth liner concept.

**Research Team:** Dan Sutliff (GRC), Michael Jones (LaRC), Douglas Nark (LaRC)

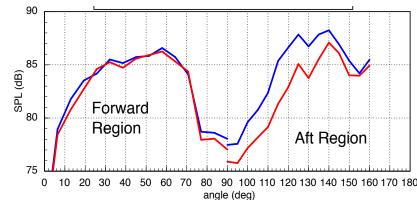
Fixed Wing Project Fundamental Aeronautics Program





Line

Preliminary Far-field Directivity Results Broadband SPL (2.5 to 3.5 BPF) Adv. MDOF Liner Follows Anticipated Trends in Aft Noise Reduction Compared To Hard-Wall





9

## **Cleaner, Compact, Higher Bypass Ratio Propulsion** Low NOx, Fuel Flexible Combustors



### **Objective**

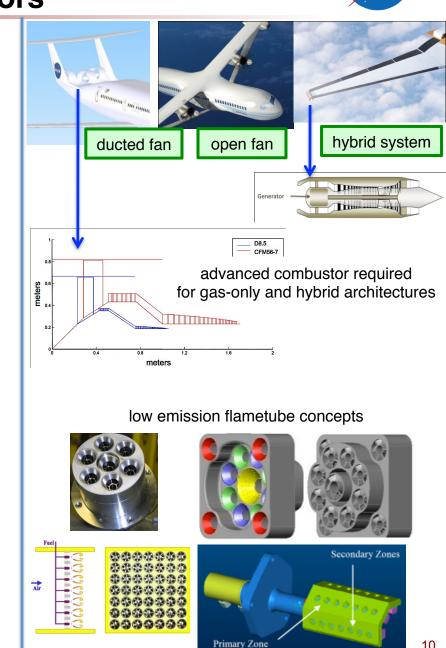
Explore and develop technologies to directly enable efficient, clean-burning, fuel-flexible combustors compatible with high OPR (50+) gas-turbine generators

### **Technical Areas and Approaches**

- **Fuel-Flexible Combustion** 
  - Injection, mixing, stability

### **Benefit/Pay-off**

- Low emissions: NOx reduction of 80% at cruise and 80% below CAEP6 at LTO and reduced particulates
- Compatible with thermally efficient, high OPR (50+) gas generators
- Compatible for gas-only and hybrid gas-electric architectures
- Compatible with ducted or unducted propulsors



## Cleaner, Compact, Higher Bypass Ratio Propulsion Compact, High OPR Gas Generator



### **Objective**

Explore and develop material, aerodynamic, and control technologies to enable compact gas-turbine generators with high thermal efficiency to directly reduce fuel consumption

### **Technical Areas and Approaches**

#### Hot Section Materials

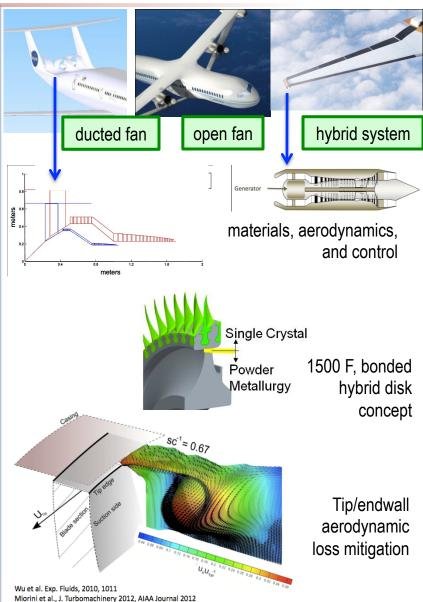
- 1500F disk & coatings
- 1500F capable non-contacting seal

#### **Tip/Endwall Aerodynamics**

- Minimize losses due to short blades/vanes
- Minimize cooling/leakage losses

### Benefit/Pay-off

- Advanced compact gas-generator core architecture and component technologies enabling BPR 20+ growth by minimizing core size
- Thermally efficient, high OPR (50+) engines



## **Compressor Tip Clearance/Endwall Flow Research** (Johns Hopkins U. & Purdue U.)

#### Objective

Gain physical insights into loss mechanisms associated with large compressor tip clearance gaps to guide and test loss mitigation concepts.

### Approach

Obtain detailed data and CFD simulations for tight and increased tip clearance gaps to measure performance impact and loss mechanisms. Johns Hopkins University (JHU) rig made of acrylic operating in Nal mixture renders casing and blades optically transparent. This is a unique capability.

#### Results


All hardware fabricated and installed. Data acquisition in progress.

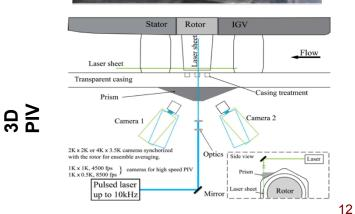
#### Significance

Mitigating tip clearance loss of aft stages of small high pressure compressor will enable higher bypass ratio fans and increased thermal efficiency.

**Research team:** Prof. Nicole Key (Purdue), Mark Celestina (GRC), Prof. Joe Katz (JHU), Chunill Hah (GRC)

Fixed Wing Project Fundamental Aeronautics Program





PURDU

JHU (optically transparent)

Stator



## **Turbine Tip Clearance/Endwall Flow Research** (Honeywell, Pratt & Whitney, Naval Academy)

### **Objective**

Gain physics insight of large tip clearance gap leakage flow losses and hub seal cavity hot-gas re-ingestion to minimize loss and cooling flow requirements.

### Approach

Obtain detailed data and CFD simulations for increasing tip clearance gaps and tip treatments to measure performance impact and loss mechanisms. Understand impact of seal cavity design parameters on minimizing hot gas reingestion and cooling requirements.

#### **Results**

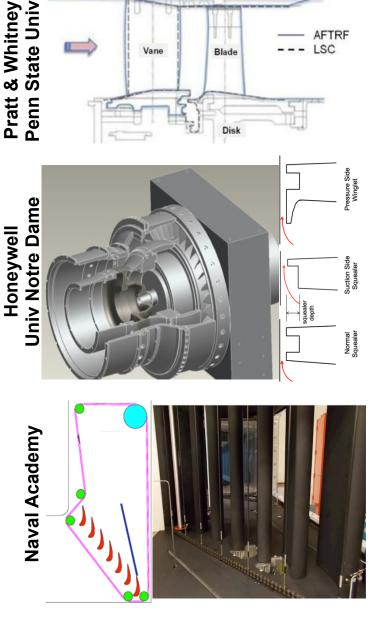
All hardware fabricated and installed. Data acquisition in progress.

### Significance

Mitigating tip clearance/endwall loss of smaller gas generator turbine stages will enable increased fan bypass ratio and improved thermal efficiency.

**Research team:** J. Christophel (P&W), Ashlie McVetta (GRC), M. Malak (Honeywell), Phil Poinsatte (GRC), R. Volino (Naval Academy), David Ashpis (GRC)







# **Hybrid Gas-Electric Propulsion**

### **Objective**

Explore and develop electric system materials and increase the power density of an electric motor contributing to game-changing hybrid gas-electric propulsion

### **Technical Areas and Approaches:**

### **Electric System Materials**

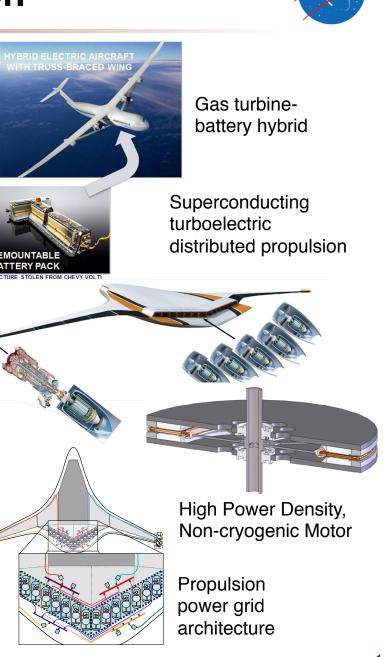
- Low ac loss superconducting materials
- Multifunctional structures integrating power system

### **Electric Components**

- High power density superconducting motor
- High power density non-cryogenic motor

### Benefit/Pay-off:

- Will help enable the paradigm shift from gas to hybrid gas-electric propulsion
- Hybrid gas-electric propulsion will help reduce energy consumption, emissions, and noise



### High Fidelity Sizing Model for Superconducting Rotating Machines for Turboelectric Propulsion Design" (AML NRA)

#### Objectives

- Accurate predictions of weights and efficiencies of superconducting machines
- Higher fidelity AC loss models for superconducting stators

#### Approach

- Replace current sheet field approximations with exact field calculations
- Develop AC loss models for combined pulsating and rotating magnetic fields
- With DoE, build new AC loss facility at CAPS/FSU to validate the loss models

#### **Results**

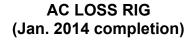
New fully superconducting motor model developed incorporating AC losses from rotating fields, pulsating fields and transport current


#### Significance

Much greater confidence in the design of fully superconducting motors. New loss models and AC loss facility will guide future superconductor motor development

**Research team:** Gerald Brown (Lead) & Jeff Trudell (GRC); Advanced Magnet Lab (AML); Univ. of Houston (Partners) **Other Partners:** Center for Advanced Power Systems (CAPS); Department of Energy (DoE); Florida State University (FSU)

MOTOR WINDINGS & FIELD CALCULATIONS







## Unconventional Propulsion Airframe Integration Integrated BLI Systems



### **Objective**

Explore and develop technologies to enable highly coupled, propulsion-airframe integration that provides a net vehicle system-level energy efficiency benefit

### **Technical Areas and Approaches**

### Aerodynamic Configuration

Novel configurations and installations

### **Distortion-Tolerant Fan**

 Integrated inlet/fan design robust to unsteady and non-uniform inflow

#### **Propulsion Airframe Aeroacoustics**

Noise shielding of integrated installations


### **Benefit/Pay-off**

- Demonstrates a net system-level benefit for BLI propulsion system integration; applicable and beneficial to a variety of advanced vehicle concepts
- Distortion-tolerant fan technology and acoustics characterization relevant to near-term, conventional short-duct installations

Fixed Wing Project Fundamental Aeronautics Program

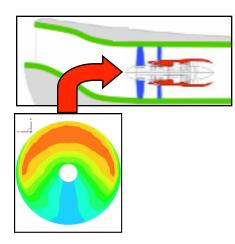


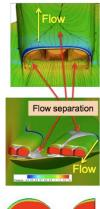
boundary-layer ingestion for drag reduction





distortion tolerance required for net vehicle system benefit







# MIT D8 Model Test in the 14x22 SWT

#### Objective

Experimentally assess the benefits of boundary layer ingestion (BLI) for the D8 configuration.

### Approach

Obtain experimental data at simulated cruise conditions for the podded and integrated configurations and complement that dataset with computational analysis.

#### Results

Collected force and moment data, rake surveys of the engine inlet and exit, surface pressures, and surface tuft visualization. Preliminary results indicate a 20-25 drag count reduction for the integrated configuration. This equates to an electrical power savings on the fans of about 5-8%.

### Significance

Preliminary results are aligned with design assumptions of D8 configuration

**Research Team:** MIT/PW/Aurora Team; Greg Gatlin (LaRC) Shishir Pandya (ARC)

Fixed Wing Project Fundamental Aeronautics Program Aviation Week Article September 30, 2013

Direct comparison of podded and integrated configurations







## **Alternative Fuel Emissions at Cruise**

### **Objectives**

Explore the potential of alternative fuels to reduce the impact of aviation on air quality and climate, and their impact on performance


### **Technical Areas & Approaches**

**Emission & Performance Characterization** 

- Flight tests
- Ground tests
- Laboratory tests

### Benefit/Pay-off

- Will dramatically reduce the impact of aviation on the environment (gaseous, particulates, and contrails)
- Will support standard-setting organizations by providing important and timely data

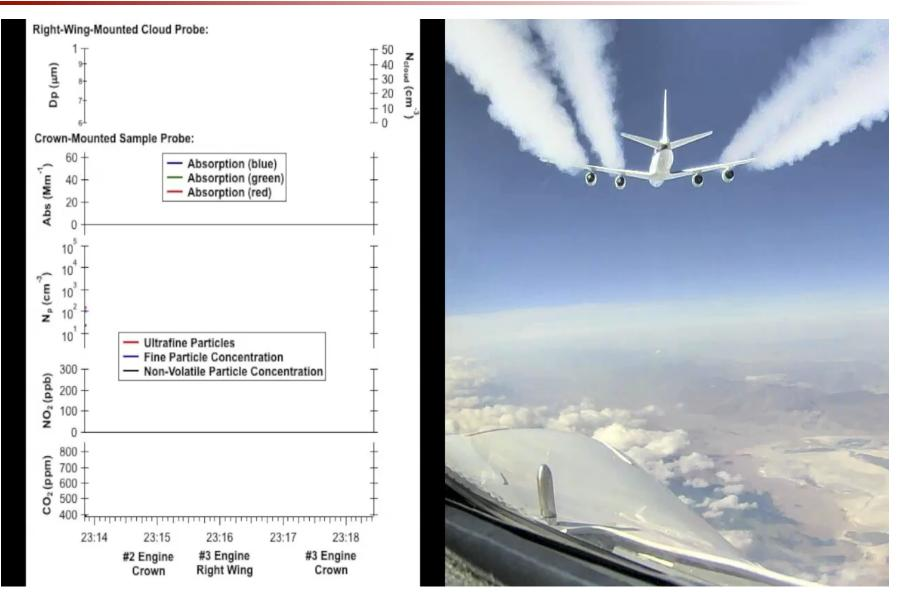




F-T/JP-8 Blend

### **ACCESS 1 Flight Test**





#### **Fixed Wing Project**

Team Leads: Brian Beaton (Integ. Mgr, LaRC); POCs: Bruce Anderson (LaRC); Dan Bulzan (GRC); Gary Martin (DFRC) 19 Fundamental Aeronautics Program

# **Major Fixed Wing Activities for FY2014**



- Acquire X-56A flight vehicle from AF after shakedown flight tests and work on developing advanced and open (non-proprietary) control capability
- Conduct ACCESS-2 flight tests using biofuels and International Partnership
- Conduct FAST-MAC 2.5 NTF test
- Conduct Truss-Braced Wing Aeroservoelastic Test with Boeing at LaRC TDT
- Conduct additional PAI/BLI Aerodynamic Tests on MIT/D8 concept at LaRC 14x22
- Optimize passive aeroelastically-tailored CRM wing with AR 14
- Complete final design of **distortion-tolerant fan** for embedded engines and prepare for testing in GRC 8x6 tunnel in FY15
- Solicit and award next round of NRA awards

# **Concluding Remarks**

- Addressing the environmental challenges and improving the performance of subsonic aircraft
- Undertaking and solving the enduring and pervasive challenges of subsonic flight
- Understanding and assessing the game changers of the future
- Nurturing strong foundational research in partnership with industry, academia, and other Government agencies

### Technologies, Concepts, and Knowledge







## Electron Beam Freeform Fabrication: Changing the way we build airplanes







F