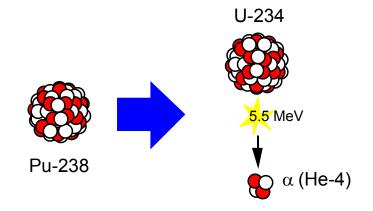
# Space Fission Power and Propulsion

presented by

Michael G. Houts, PhD Michael.houts@nasa.gov

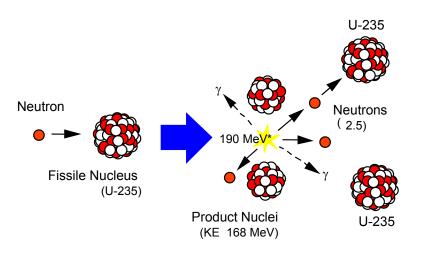


# **Basics of Nuclear Systems**



Heat Energy = 0.023 MeV/nucleon (0.558 W/g Pu-238) Natural decay rate (87.7-year half-life)

- Long history of use on Apollo and space science missions
  - 44 RTGs and hundreds of RHUs launched by U.S. during past 4 decades
- Heat produced from natural alpha (a) particle decay of Plutonium (Pu-238)
- Used for both thermal management and electricity production




- Heat Energy = 0.851 MeV/nucleon
- Controllable reaction rate (variable power levels)
- Used terrestrially for over 70 years
  - Fissioning 1 kg of uranium yields as much energy as burning 2,700,000 kg of coal
- One US space reactor (SNAP-10A) flown (1965) Former U.S.S.R. flew 33 space reactors
- Heat produced from neutron-induced splitting of a nucleus (e.g. U-235)
  - At steady-state, 1 of the 2 to 3 neutrons released in the reaction causes a subsequent fission in a "chain reaction" process
- Heat converted to electricity, or used directly to heat a propellant



### **Fission Introduction**

- Creating a fission chain reaction is conceptually simple
  - Requires right materials in right geometry
- Good engineering needed to create safe, affordable, useful fission systems
- 1938 Fission Discovered
- 1939 Einstein letter to Roosevelt
- 1942 Manhattan project initiated
- 1942 First sustained fission chain reaction (CP-1)
- 1943 X-10 Reactor (ORNL), 3500 kWt
- 1944 B-Reactor (Hanford), 250,000 kWt
- 1944-now Thousands of reactors at various power levels





#### **Fission is Highly Versatile with Many Applications**

- Small research reactors
  - Examples include 2000 kWt TRIGA reactor recently installed in Morocco (< \$100M)</li>
- Advanced, high-power research reactors and associated facilities
  - Examples include the US Fast Flux Test, EBR-II, ATR, HFIR
- Commercial Light Water Reactors 1,371,000 kWe (3,800,000 kWt)
- Space reactors
  - SNAP-10A 42 kWt / 0.6 kWe
  - Soviet reactors typically 100 kWt / 3 kWe (some systems >150 kWt)
  - Cost is design-dependent







Figure II-92. SNAP 10A Flight System



#### Fission is Highly Versatile with Many Applications (continued)

- Naval Reactors
  - Hundreds of submarines and surface ships worldwide
- Production of medical and other isotopes
- Fission Surface Power
  - Safe, abundant, cost effective power on the moon or Mars
- Nuclear Thermal Propulsion
  - Potential for fast, efficient transportation throughout inner solar system
- Nuclear Electric Propulsion
  - Potential for efficient transportation throughout solar system
- Highly advanced fission systems for solar system exploration

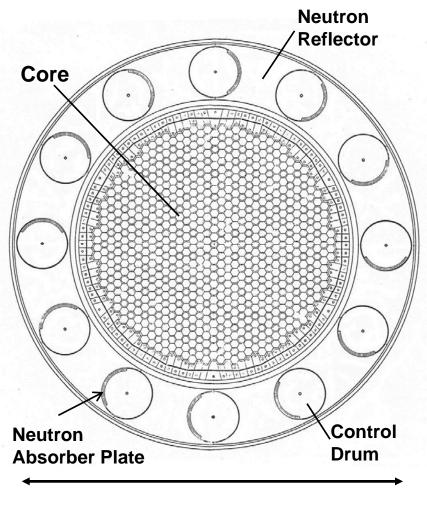








### **Typical Space Fission System Operation**

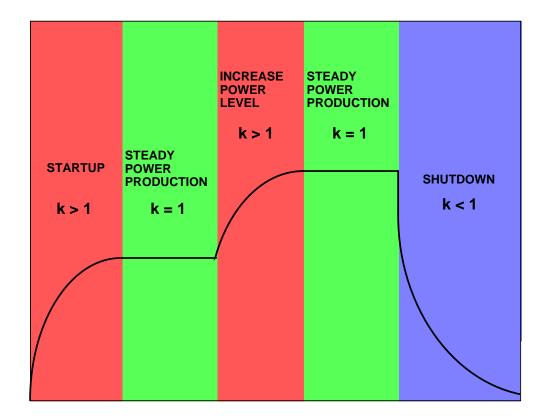


~1.0 m

- System power controlled by neutron balance
- Average 2.5 neutrons produced per fission
  - Including delayed
- Constant power if 1.0 of those neutrons goes on to cause another fission
- Decreasing power if < 1.0 neutron causes another fission, increasing if > 1.0
- System controlled by passively and actively controlling fraction of neutrons that escape or are captured
- Natural feedback enables straightforward control, constant temperature operation
- 200 kWt system burns 1 kg uranium every 13 yrs
- 45 grams per 1000 MW-hr



### **Control of Reactor Conditions**



Time (not to scale)

$$k \equiv \text{Multiplication Factor}$$

$$= \frac{\text{Production Rate}}{\text{Loss Rate}} = \frac{N(t+l_n)}{N(t)}$$


$$< 1 \quad (\text{subcritical, } dN/dt < 0)$$

$$= 1 \quad (\text{critical, } dN/dt = 0)$$

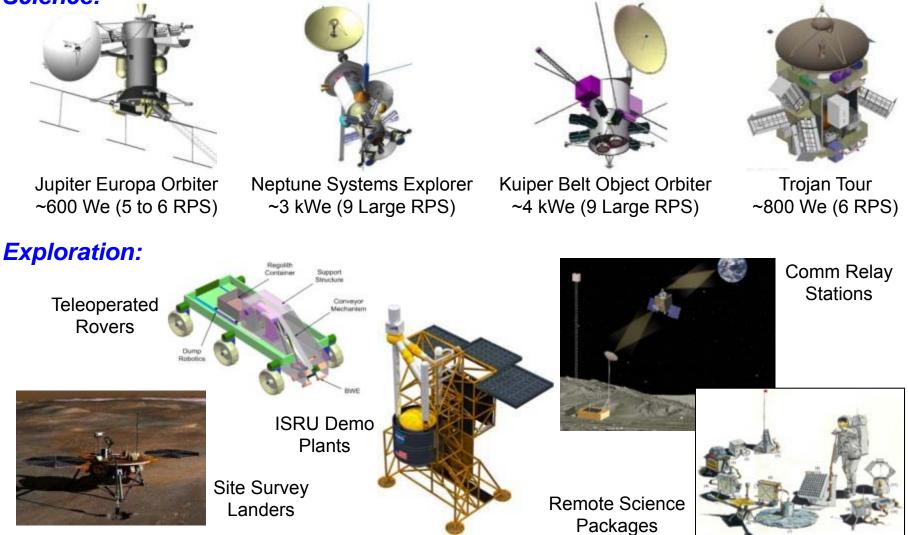
$$> 1 \quad (\text{supercritical, } dN/dt > 0)$$

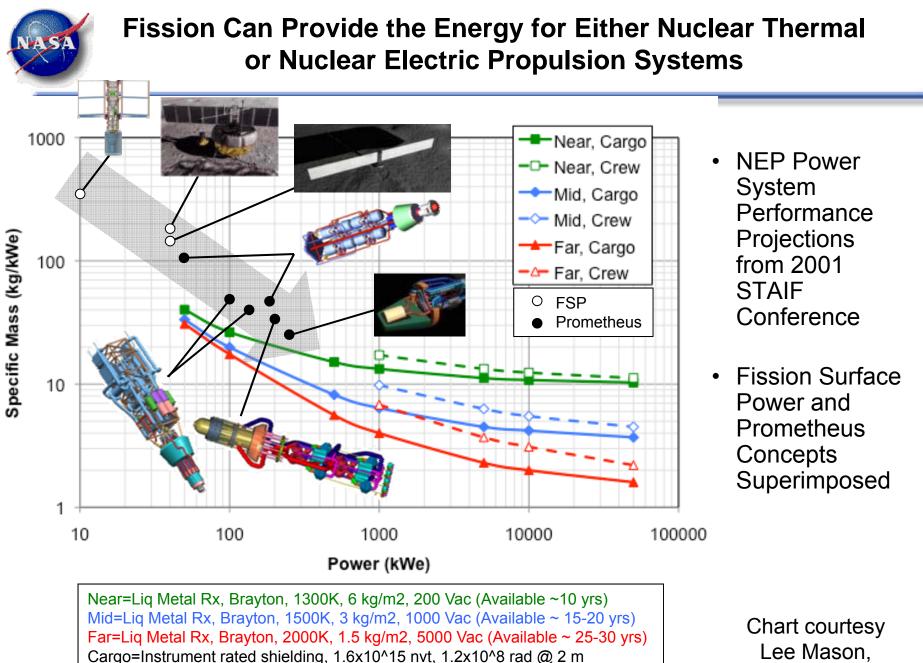


Safe, Compact, Near-Term Fission Power Systems Could Help Enable Higher Power Fission Propulsion Systems



#### Science:



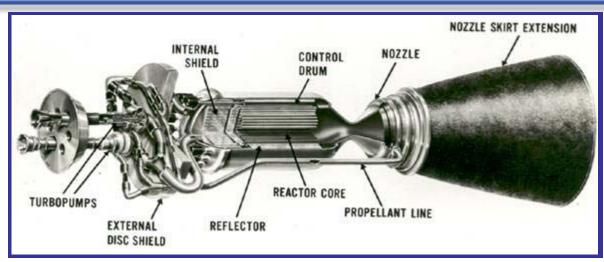


Crew=Human rated shielding, 5 rem/yr @ 100 m, 7.5° half angle

Lee Mason. NASA GRC



#### NASA is Currently Funding an "Advanced Exploration Systems" Project Investigating Nuclear Thermal Propulsion (NTP)



- Nuclear thermal propulsion (NTP) is a fundamentally new capability
  - Energy comes from fission, not chemical reactions
  - Virtually unlimited energy density
- Initial systems will have specific impulses roughly twice that of the best chemical systems
  - Reduced propellant (launch) requirements, reduced trip time
  - Beneficial to near-term/far-term missions currently under consideration
- Advanced nuclear propulsion systems could have extremely high performance and unique capabilities
- A first generation NTP system could serve as the "DC-3" of space nuclear power and propulsion

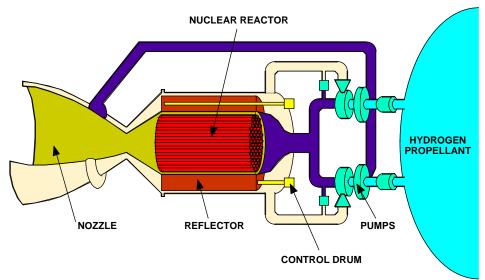







# **How Does NTP Work?**

- Propellant heated directly by a nuclear reactor and thermally expanded/accelerated through a nozzle
- Low molecular weight propellant typically Hydrogen
- Thrust directly related to thermal power of reactor: 50,000 N ≈ 225 MW<sub>th</sub> at 900 sec
- Specific Impulse directly related to exhaust temperature: 830 1000 sec (2300 - 3100K)
- Specific Impulse improvement over chemical rockets due to lower molecular weight of propellant (exhaust stream of O2/H2 engine runs much hotter than NTP)



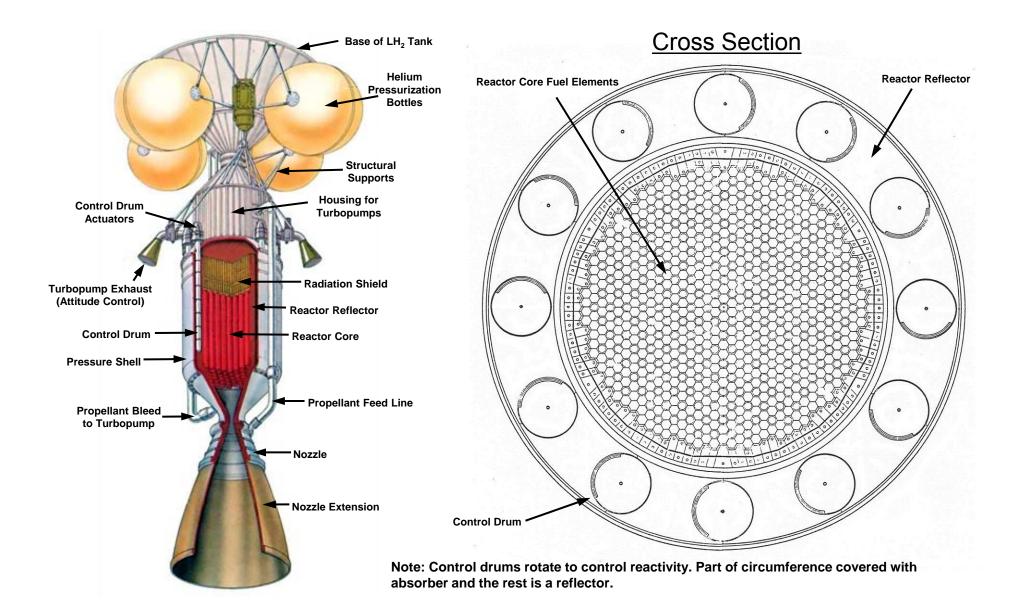
Major Elements of a Nuclear Thermal Rocket



NERVA Nuclear Thermal Rocket Prototype

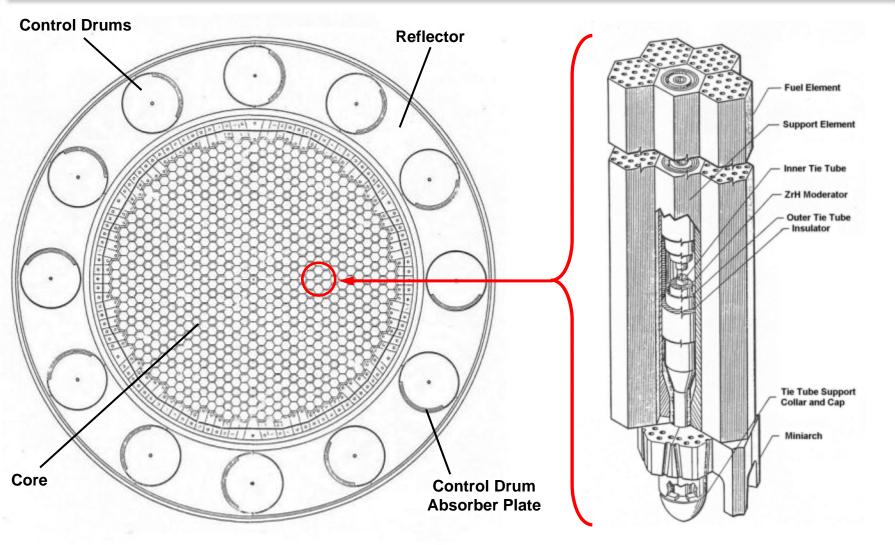


### Nuclear Engine For Rocket Vehicle Applications (NERVA)





### **NCPS Builds on Previous NTP Engine Designs / Tests**



**NERVA Reactor Cross Section** 

**Fuel Segment Cluster** 



### A Vision for NASA's Future ...

President John F. Kennedy ...

First, I believe that this nation should commit itself to achieving the goal, before this decade is out, of landing a man on the Moon and returning him safely to the Earth....

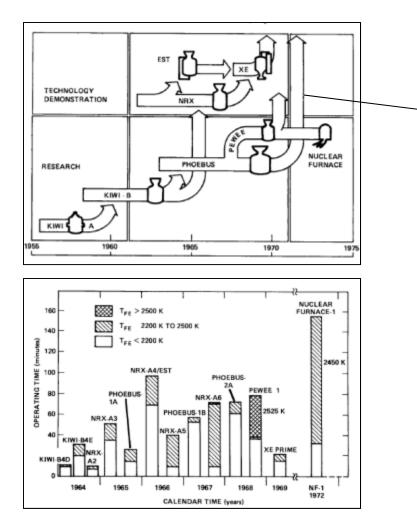
Secondly, an additional 23 million dollars, together with 7 million dollars already available, will accelerate development of the Rover nuclear rocket. This gives promise of some day providing a means for even more exciting and ambitious exploration of space, perhaps beyond the Moon, perhaps to the very end of the solar system itself.




Excerpt from the 'Special Message to the Congress on Urgent National Needs' President John F. Kennedy Delivered in person before a joint session of Congress May 25, 1961



#### Leverage the highly successful Rover/NERVA program (1955-1973) and more recent programs










### PHOEBUS NUCLEAR ROCKET ENGINE

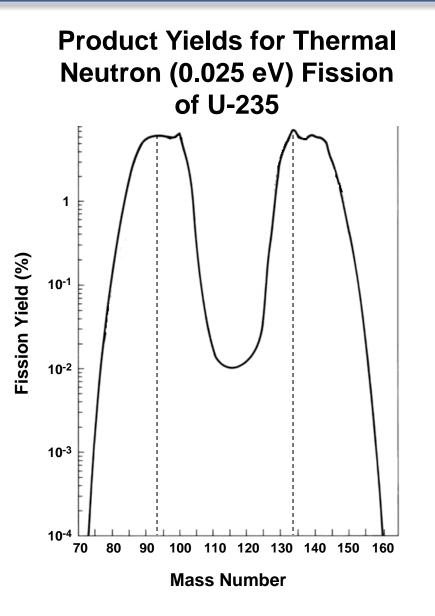


The most powerful nuclear rocket engine ever tested (Phoebus 2a) is shown during a highpower test. The reactor operated for about 32 minutes, 12 minutes at power levels of more than 4.0 million kilowatts.



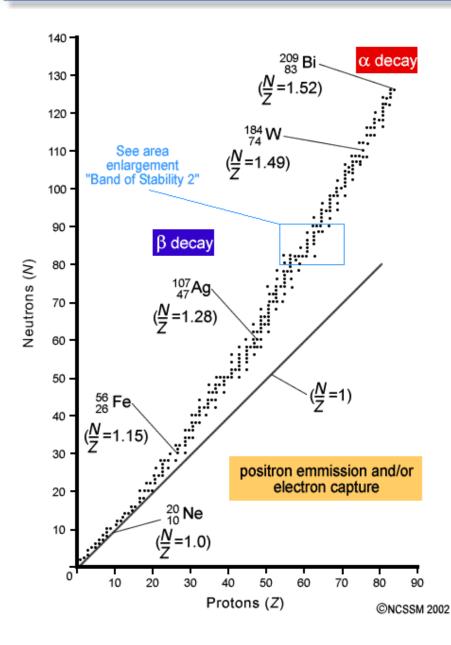
# **Fission Products**

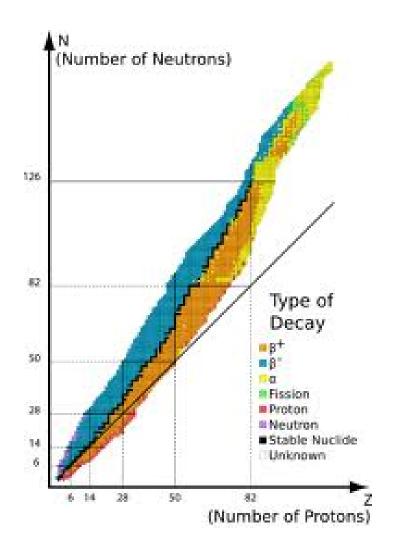
- Fission events yield bimodal distribution of product elements.
- These products are generally neutron-rich isotopes and emit beta and gamma particles in radioactive decay chains.
- Most products rapidly decay to stable forms a few, however, decay at slow rates or decay to daughter products which have long decay times.
- Example fission products of concern:
  - -Strontium-90 (28.8-year half-life)
  - -Cesium-137 (30.1-year half-life)
- Isotope amounts decrease by factor of 1,000 after 10 half-lives and 1,000,000 after 20 halflives.
- Decay power 6.2% at t=0 (plus fission from delayed neutrons), 1.3% at 1 hour, 0.1% at 2 months (following 5 years operation).





# **Fission Products**





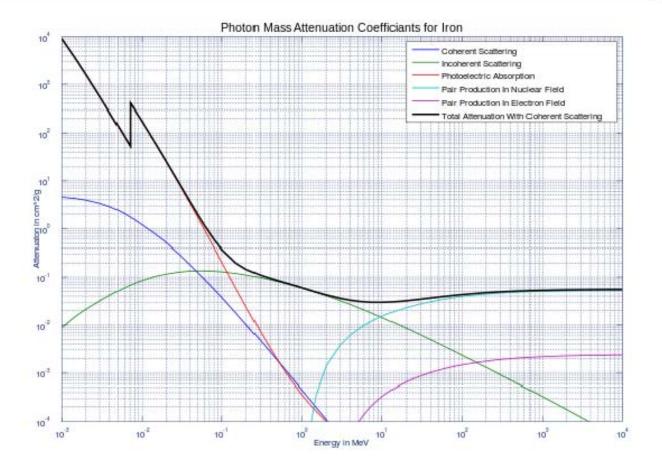


# **Gamma Radiation Shielding**

- $I/I_{o} = (B)e^{-\mu/\rho(x\rho)}$
- I = intensity
- $I_o$  = initial intensity
- B = Buildup Factor

e = 2.71828

- μ = linear attenuationcoefficient
- $\rho$  = density
- $\mu/\rho$  = mass attenuation coefficient
- X = shield thickness



http://physics.nist.gov/PhysRefData/XrayMassCoef/tab3.html



Mass Attenuation Coefficient ( $\mu/\rho$  cm<sup>2</sup>/g) of AI, Fe, W, and U at 1.0, 3.0, and 8.0 MeV

	Al	Fe	W	U
1.0 MeV	0.0615	0.0600	0.0618	0.0790
3.0 MeV	0.0354	0.0362	0.0408	0.0445
8.0 MeV	0.0244	0.0299	0.0447	0.0488

Shield design must also take into account "buildup", inelastic neutron scatter, gammas from neutron capture, geometry, thermal management, radiation damage, and other factors.



Use hydrogenous material to slow neutrons.

Optimal Design – Avoid Capture Gammas, Gammas From Inelastic Scatter

<sup>6</sup>Li and <sup>10</sup>B capture neutrons with no significant gamma radiation released.

Water is a great neutron shield, borated water a little better still!



Measure of the probability of a particular neutron-nucleus interaction.

Property of the nucleus and the energy of the incident neutron.

```
Symbolized "\sigma", common unit is "barn" = 1.0 x 10<sup>-28</sup> m<sup>2</sup>
```

```
Neutron Flux = nv = \Phi

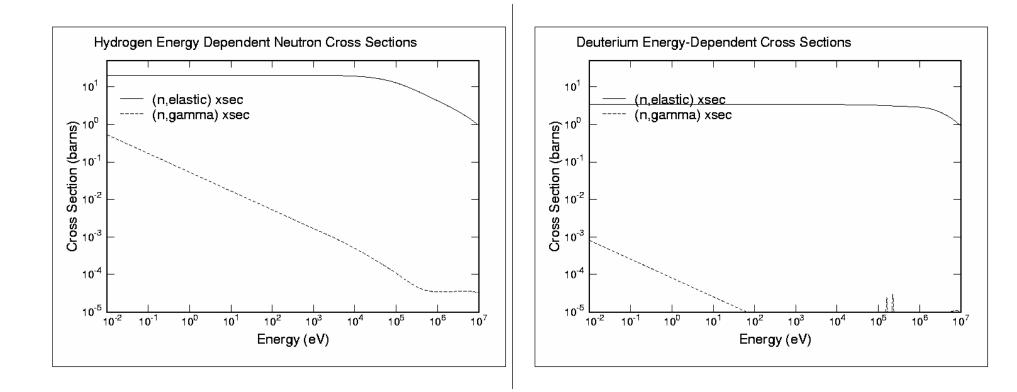
n = neutrons / m3

v = neutron speed (m/s)
```

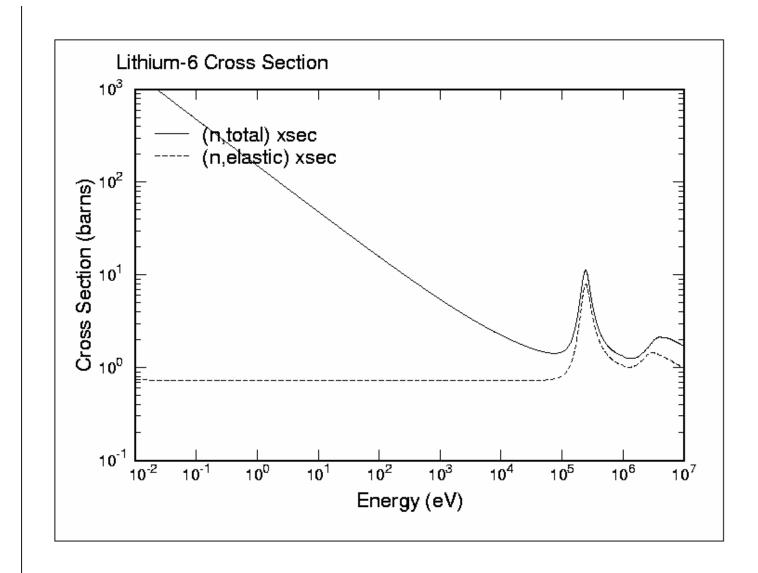
```
Reaction rate = \Phi N \sigma
N = nuclei / m<sup>3</sup>
\Phi = neutron flux (neutrons / m<sup>2</sup>-s)
\sigma = cross section (m<sup>2</sup>)
```



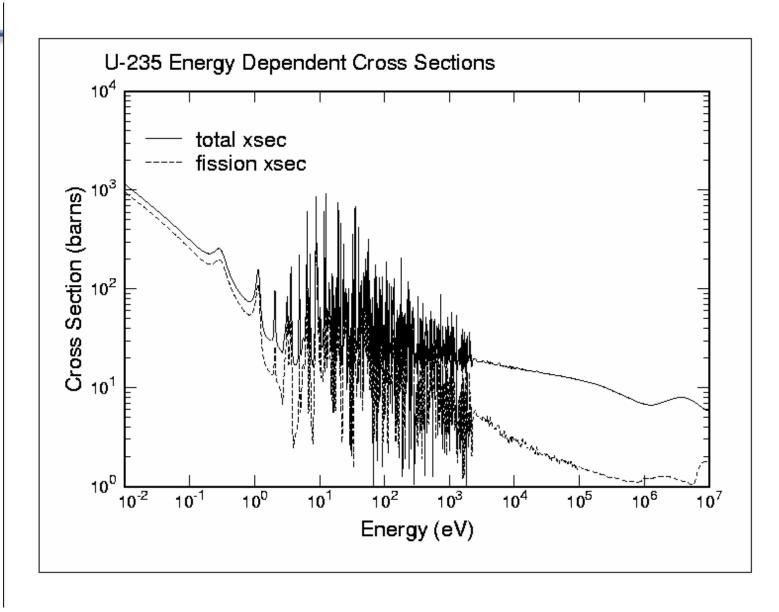
### Comparison of Hydrogen and Deuterium Cross Sections



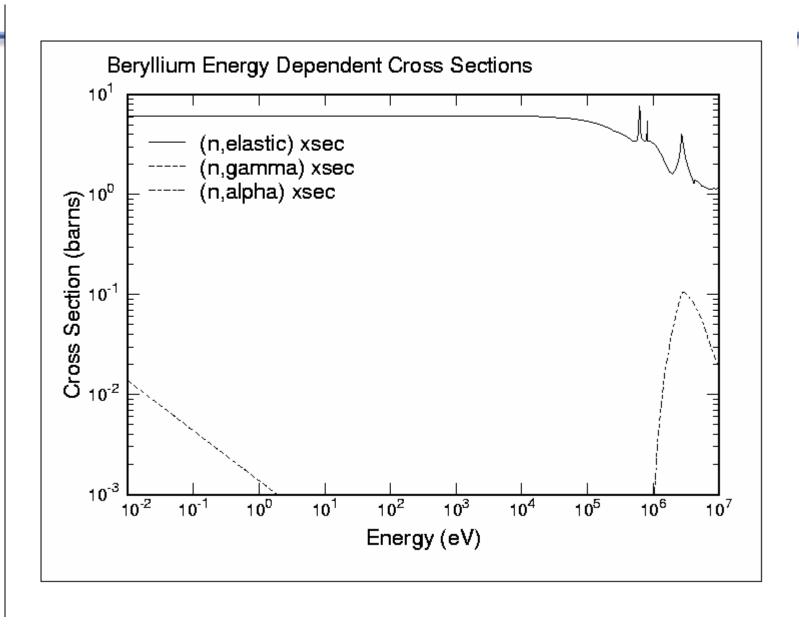






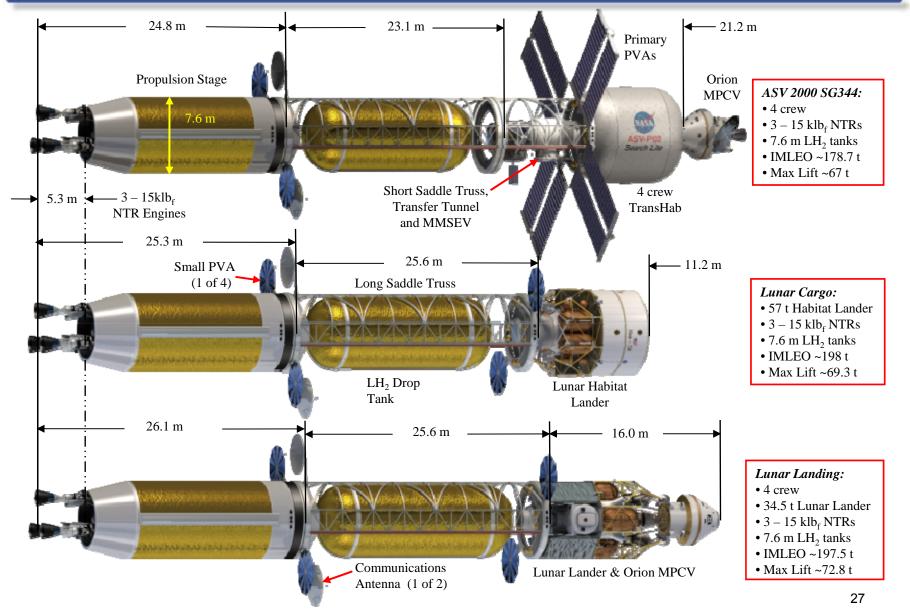






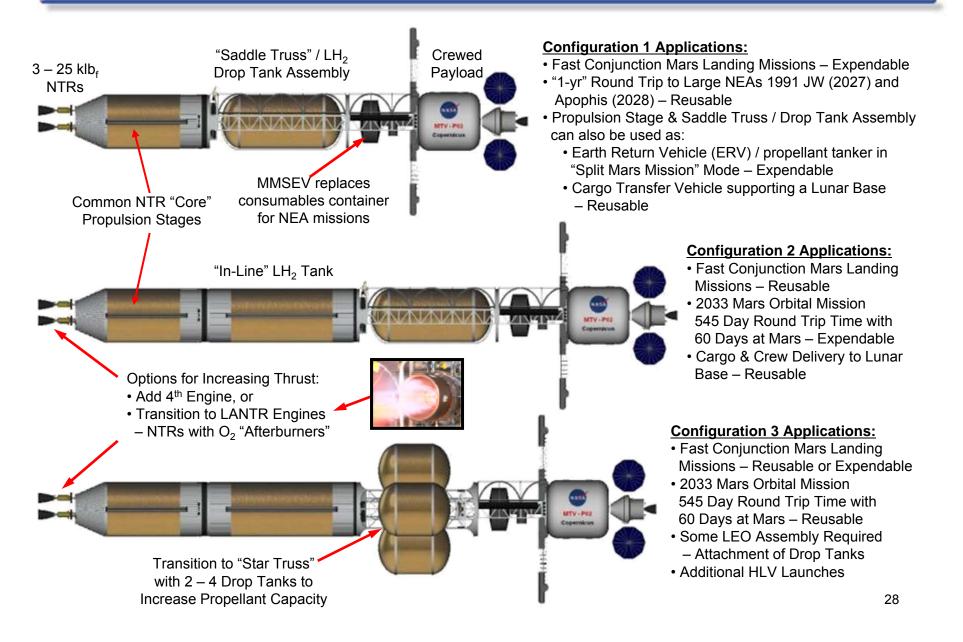


#### NTR Transfer Vehicles for Reusable NEA, Lunar Cargo and Crewed Landing Missions using ~70 t-class SLS (Courtesy Stan Borowski, NASA GRC)



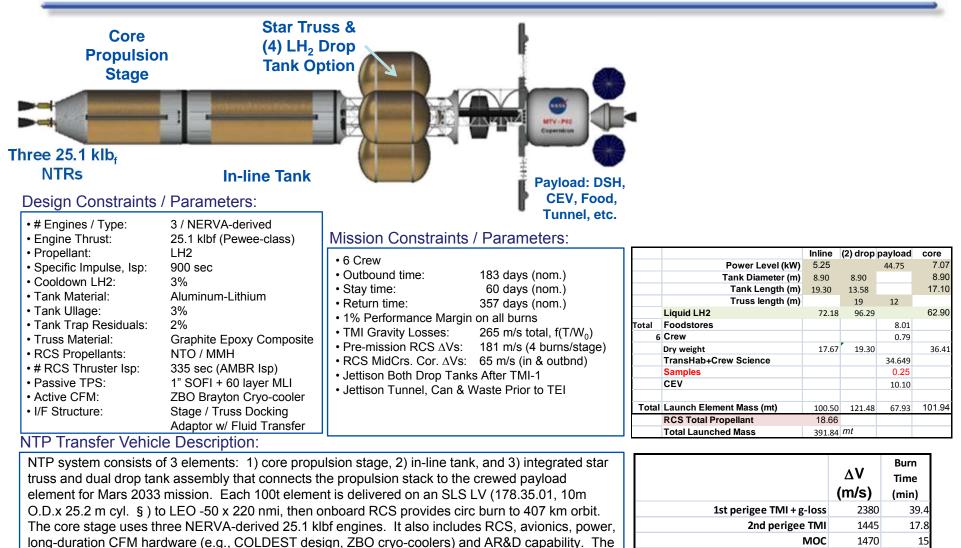


Growth Paths Identified using Modular Components to Increase Vehicle LH<sub>2</sub> Capacity & Mission Applications (Courtesy Stan Borowski, NASA GRC)





#### Notional NCPS Mission -- 2033 600 day Mars Piloted Stack Core Stage, In-line Tank, & Star Truss w/ (2) LH<sub>2</sub> Drop Tanks (Courtesy Stan Borowski, NASA GRC)



star truss uses Gr/Ep composite material & the LH2 drop tanks use a passive TPS. Interface structure includes fluid transfer, electrical, and communications lines.

Notional Example of Human Mars Mission

23.5

95.7

TEI

3080

8375



# W/UO<sub>2</sub> CERMET Fuel Element Fabrication: 7 Channel Element with Depleted Uranium



Above left/right: 7 channel W-UO<sub>2</sub> FE during HIP process





Left & above: LANL sample post fill and closeout prior to shipping







Above/Below: 7 channel  $WUO_2$  fuel element post HIP and cross sections





# Short, 7 Channel W/UO<sub>2</sub> Element Fabricated and Tested in Compact Fuel Element Environmental Tester (CFEET)

**CFEET System 50 kW Buildup & Checkout** 



Completed CFEET system. Ready for W-UO<sub>2</sub> and H<sub>2</sub> testing



Left: View looking down into the CFEET chamber during shakeout run 1. BN insulator and bright orange sample inside





Above/left: Pure W sample post shakeout run 2. Sample reached melting point (3695K) and was held in place by the BN insulator.

#### Initial Testing of Short W/UO<sub>2</sub> Element





#### **Coated Graphite Composite Development (ORNL)**






Right: Layoff base / Graphite insert






Above: Members of Oak Ridge National Laboratory fuels team with the graphite extruder; Left: Graphite extruder with vent lines installed for DU capability




Above: Test Piece highlighting ZrC Coating Right: Coating primarily on external surface






Above and Left: Extrusion samples using carbonmatrix/Ha blend .75" across flats, .125" coolant channels





#### Nuclear Thermal Rocket Element Environmental Simulator (NTREES)





New Cooling Water System now provides 2 separate systems that cool induction coil and power feedthrough, induction heater and  $H_2N_2$  mixer respectively

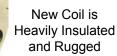
NTREES Phase 1 50kW (2011)

**General Description:** 

- Water cooled ASME coded test vessel rated for 1100 psi
- GN<sub>2</sub> (facility) and GH<sub>2</sub> (trailer) gas supply systems
- Vent system (combined GN<sub>2</sub>/GH<sub>2</sub> flow)
- 1.2 MW RF power supply with new inductive coil
- Water cooling system (test chamber, exhaust mixer and RF system)
- Control & Data Acquisition implemented via LabVIEW
   program
- Extensive H<sub>2</sub> leak detection system and O<sub>2</sub> monitoring system
- Data acquisition system consists of a pyrometer suite for axial temperature measurements and a mass spectrometer
- "Fail Safe" design

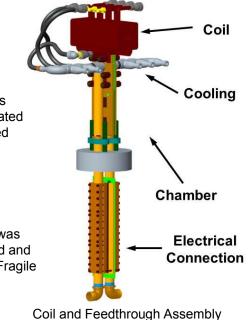
NTREES Phase 2 – 1MW Upgrade (2014)








Old Coil was Uninsulated and Somewhat Fragile



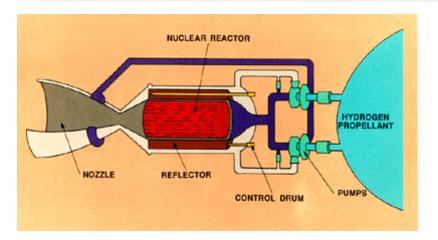


### **NTREES 1 MW Operational Readiness Inspection**

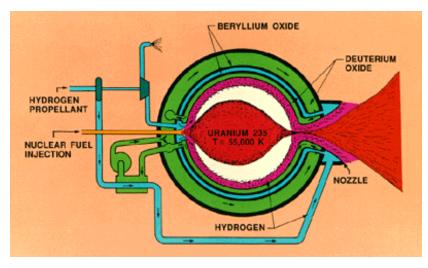
NTREES Walk-thru for ORI Board: 1/30/14



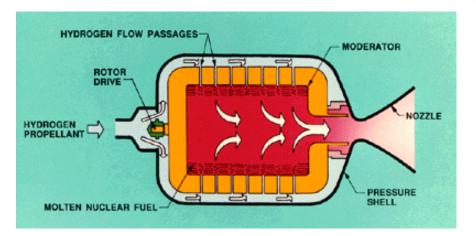
### Proposed Types of Nuclear Thermal Propulsion



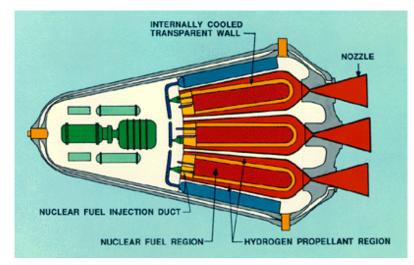
#### SOLID CORE NUCLEAR ROCKET



Open-Cycle Gas Core Nuclear Rocket



#### LIQUID CORE NUCLEAR ROCKET



Closed-Cycle Gas Core Nuclear Rocket



### **NTP Facts**



• The volume of a toy marble could contain the mass of uranium providing the NTP energy for the entire Mars Mission

 Standing next to an NTP engine before launch for one year is less radiation than diagnostic xrays







 NTP ground test regulations allow annual public dose to be 25% of what comes from all annual food you eat (e.g., bananas, potatoes, etc.), or 20 hours of plane flight





# NTP Facts (Cont'd)



Crews of nuclear submarines have lower radiation exposure than the general public above the water

• Using NTP for faster trip times to Mars exposes the astronauts to less galactic cosmic radiation





 NTP reactor fission products from the entire Mars mission is about equal to products formed after ~two weeks of runtime from a 10 MW college reactor



# NTP Facts (Cont'd)



 Using NTP saves up to 4 SLS launches for a human to mars mission and saves \$B's, shortens total launch schedule, and increases chances of mission success

 NERVA prototype flight engine was ready to be fabricated based on successful NTP ground test demonstrations in 1960's. Current TRL for new fuel ~4





 Low enriched uranium (LEU) design has much lower security costs/risks



#### Deaths by TeraWatt Hours (TWh) \*

Energy Source	Death Rate (per TWh)	Percent - World Energy /Electricity	
Coal (electricity, heating, cooking)	100	26% / 50%	
Coal (electricity -world average)	60	26% / 50%	
Coal (electricity, heating, cooking) - China	170		
Coal (electricity) - China	90		
Coal - USA	15		
Oil	36	36%	
Natural Gas	4	21%	
Biofuel / Biomass	12		
Peat	12		
Solar (rooftop)	0.44	0.2% of world energy for all solar	
Wind	0.15	1.6%	
Hydro	0.10 (Europe death rate)	2.2%	
Hydro (world including Banqiao dam failure)	<b>1.4</b> (About 2500 TWh/yr and 171,000 Banquio dead)		
Nuclear	0.04	5.9%	

60% for coal for electricity, cooking and heating in China. Pollution is 30% from coal power plants in China for the particulates and 66% for sulfur dioxide. Mining accidents, transportation accidents are mostly from coal for electricity.



#### **Nuclear Energy Myths**

#### **Top Ten Nuclear Energy Myths**

(Source: the American Nuclear Society)

# 1: Americans get most of their yearly radiation dose from nuclear power plants

Truth: We are surrounded by naturally occurring radiation. Only .005% of the average American's yearly dose comes from nuclear power, 100 times less than we get from coal<sup>1</sup>, 200 times less than a cross country flight, and about the same as eating one banana per year.<sup>2</sup>

# 2: A nuclear reactor can explode like a nuclear bomb

Truth: It is impossible for a reactor to explode like a nuclear weapon; nuclear weapons contain very special materials in very particular configurations, neither of which are present in a nuclear reactor.

#3: Nuclear energy is bad for the environment.

Truth: Nuclear reactors emit no greenhouse gases during operation. Over their full lifetimes, they result in comparable emissions to renewable forms of energy such as wind and solar.<sup>3</sup> Nuclear energy requires less land use than most other forms of energy.

#4: Nuclear energy is not safe.

Truth: Nuclear energy is as safe – or safer – than any other form of energy available. No member of the public has ever been injured or killed in the entire 50 year history of commercial nuclear power in the U.S. In, fact, recent studies have shown that it is safer to work in a nuclear power plant than an office.<sup>4</sup>

#5: There is no solution for huge amounts of nuclear waste being generated.

Truth: All of the nuclear fuel generated in every nuclear plant in the past 50 years would fit in a football field to a depth of less than ten yards, and 96% of this 'waste' can be recycled.<sup>5</sup> Used fuel is currently being safely stored. The U.S. National Academy of Sciences and the equivalent scientific advisory panels in every major country support geological disposal of such wastes as the preferred safe method for their ultimate disposal.<sup>6</sup>

- 1. National Council on Rad Protection and Measurements No. 92 and 95
- 2. CDR Handbook on Radiation Measurement and Protection
- 3 P.J. Meier, "Life-Cycle Assessment of Electricity Generation Systems and Applications for Climate Change Policy Analysis, 2002"

4. Nuclear Energy Institute (http://www.nei.org

5. K.S. Krane, Introductory Nuclear Physics, John Wiley and Sons, 1988

6. Progress Towards Geologic Disposal of Radioactive Waste: Where Do we Stand? Nuclear Energy Agency, OECD report, 1999 (http://www.nea.fr/rwm/reports/1999/progress.pdf)



#### **Nuclear Energy Myths, continued**

#### **Top Ten Nuclear Energy Myths**

# 6: Most Americans Don't Support Nuclear Power

Truth: The NEI reports (Feb. 2013) that in a national telephone survey of 1,000 U.S. adults, 68 percent said they favor nuclear energy, up from 65 percent in September 2012, while 29 percent opposed. Those strongly favoring nuclear energy outweigh those strongly opposed by more than a two-to-one ratio, 29 percent versus 13 percent.

#7: An American "Chernobyl" would kill millions of people.

Truth: A Chernobyl –type accident could not have happened outside of the Soviet Union because this type of reactor was never built or operated here. The known fatalities during the Chernobyl accident were mostly first responders.<sup>8</sup> Of the people known to have received a high radiation dose, the increase in cancer incidence is too small to measure due to other causes of cancer such as air pollution and tobacco use.

#8: Nuclear waste cannot be safely transported.

Truth: Used Fuel is being safely shipped by truck, rail, and cargo ship today. To date, thousands of shipments have been transported with no leaks or cracks of the specially designed casks.<sup>9</sup>

#9: Used nuclear fuel is deadly for 10,000 years.

Truth: Used nuclear fuel can be recycled to make new fuel and byproducts.<sup>10</sup> Most of the waste from this process will require a storage time of less than 300 years. Finally, less than 1% is radioactive for 10,000 years. This portion is not much more radioactive than some things found in nature, and can be easily shielded to protect humans and wildlife.

#10: Nuclear energy can't reduce our dependence on foreign oil.

Truth: Nuclear generated electricity powers electric trains and subway cars as well as autos today. It has also been used in propelling ships for more than 50 years. That use can be increased since it has been restricted by unofficial policy to military vessels and ice-breakers. In the near term, nuclear power can provide electricity for expanded mass-transit and plug-in hybrid cars. Small modular reactors can provide power to islands like Hawaii, Puerto Rico, Nantucket and Guam that run their electrical grids on imported oil. In the longer-term, nuclear power can directly reduce our dependence on foreign oil by producing hydrogen for use in fuel cells and synthetic liquid fuels.

7. Perspectives on Public Opinion, NEI publication, June 2008

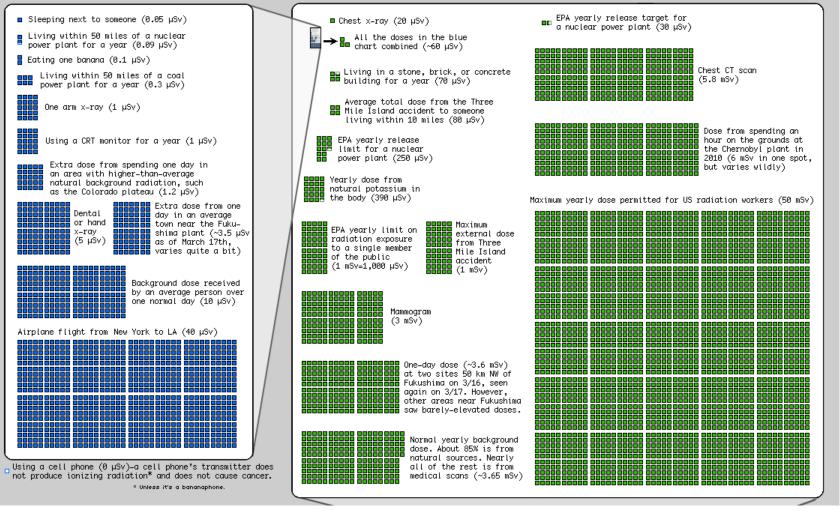
<sup>9.</sup> DOE Fact Sheet (http://ocrwm.doe.gov/factsheets/doeymp0500.shtml) 10. K.S. Krane, *Introductory Nuclear Physics*, John Wiley and Sons, 1988



# **Radiation Dose Chart**

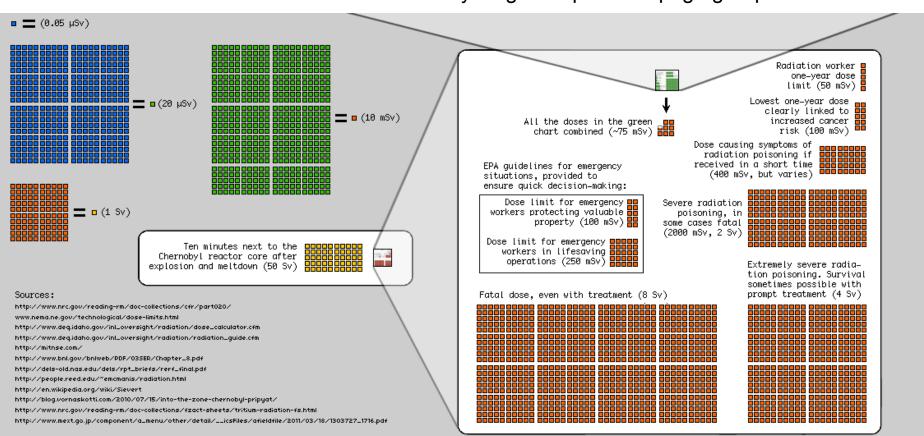
### Radiation Dose Chart

This is a chart of the ionizing radiation dose a person can absorb from various sources. The unit for absorbed dose is "sievert" (Sv), and measures the effect a dose of radiation will have on the cells of the body. One sievert (all at once) will make you sick, and too many more will kill you, but we safely absorb small amounts of natural radiation daily. Note: The same number of sieverts absorbed in a shorter time will generally cause more damage, but your cumulative long-term dose plays a big role in things like cancer risk.





# **Radiation Dose Chart (Cont'd)**



Everything from previous page grouped here

Chart by Randall Munroe, with help from Ellen, Senior Reactor Operator at the Reed Research Reactor, who suggested the idea and provided a lot of the sources. I'm sure I've added in lots of mistakes; it's for general education only. If you're basing radiation safety procedures on an internet PNG image and things go wrong, you have no one to blame but yourself.

#### 1 Sv=100 rem



- Space fission power and propulsion are game changing technologies for space exploration
- The NASA Nuclear Thermal Propulsion (NTP) project has 1 to 3 years to demonstrate the viability and affordability of NTP
- Participation is encouraged. Please feel free to contact the NTP project with interest or ideas (michael.houts@nasa.gov)