Application of Human-Autonomy Teaming (HAT) Patterns to Reduced Crew Operations (RCO)

R. Jay Shively¹, Summer L. Brandt², Joel Lachter², Mike Matessa³, Garrett Sadler⁴, and Henri Battiste⁴

¹NASA Ames Research Center, Moffett Field, USA ²San Jose State University, Moffett Field, USA ³Rockwell Collins, Moffett Field, USA ⁴NVH Human Systems Integration, Moffett Field, USA

Team (Merriam Webster)

Simple Definition of team

- : a group of people who compete in a sport, game, etc., against another group
- : a group of people [intelligent entities] who work together
- : a group of two or more animals used to pull a wagon, cart, etc.

Characteristics of Effective Teams*

- 1. There is a clear unity of purpose.
- 2. The group is self-conscious about its own operations.
- 3. The group has set clear and demanding performance goals
- 4. The atmosphere tends to be informal, comfortable, relaxed.
- 5. There is a lot of discussion in which virtually everyone participates,
- 6. People are free in expressing their feelings as well as their ideas.
- 7. There is disagreement and this is viewed as good.
- 8. Most decisions are made at a point where there is general agreement.
- 9. Each individual carries his or her own weight,
- 10. Criticism is frequent, frank and relatively comfortable.

^{*} http://web.stanford.edu/class/e145/2007_fall/materials/collins_effective_teams.html

Human-Autonomy Teaming

- Shared goals
- Communication shared language
- Trust
- Separate information that makes it suboptimal to make decisions separately
- Shared (but not completely) Info/SA
- Flexibility/Robust/Resilient
- Shared fate?

What is HAT?

- Collaboration
- Pilot directed dynamic interface
- Contextually driven levels of automation and interaction

Why HAT? Delta from current implementations

- Brittle
- Not Robust
- Not Resilient/Agile

- Thermostat
- Auto-pilot
- Anti-skid braking

Collaboration

- Not just a smart aid (FMS, auto-pilot)
- Mechanism to communicate
 - Common language
 - Natural language, Voice I/O [as a tool, not a research area]
- Characterized by:
 - Negotiation/discussion
 - Satisficing
 - Automation self-confidence
 - Joint decision making

Pilot Directed

- NOT intent inferencing
- Delegation of authority
 - Playbook
- Natural interface that allows users to "call-up" the level of automation needed

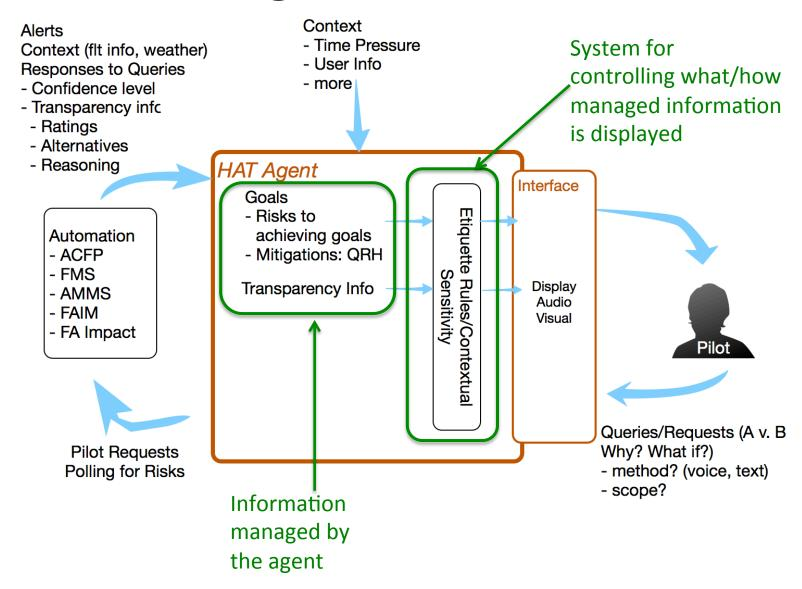
Contextual

- Time pressure not lots of info/options
- User expertise
- Airspace
- Weather
- Visibility
- A/C status
- Clearance
- Alternative airports
- Safety
- Auto reliability

Interface

- How does the pilot indicate their desires?
- How does the automation present selfconfidence?
- How do they communicate?
- Transparency?

HAT Agent Architecture



Why patterns?

Descriptive:

- Communicate
- ID characteristics that work/don't work with specific patterns

Prescriptive:

- Re-use
- Type of system and interaction desired leads to certain patterns/characteristics

Legend



Human Operator



Intelligent / Cognitive Agent



Automated Tools



Communication Only



Supervisory Relationship



Cooperative Relationship

Both imply
bi-directional
information flow
usually using
automated tools

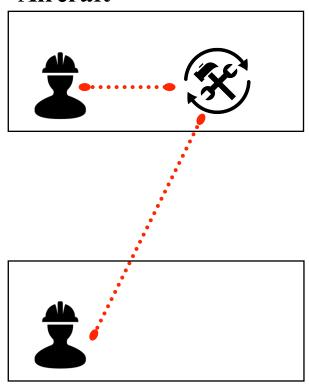


Co-location (e.g., onboard an airplane, in ground station)

RCO Use-Case

FLYSKY12 is en route from SFO to BOS. There is one POB and a dispatcher flight following.

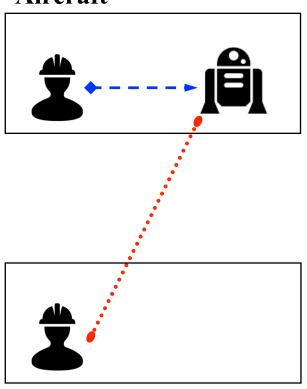
- Onboard automation detects fuel imbalance and alerts POB and dispatcher.
- POB requests automation diagnose fuel imbalance. Automation reports to POB a leak in left tank.
- POB requests that agent manage fuel. Agent opens the cross feed and turns off the pumps in the right side to draw fuel from the left.
- POB contacts dispatch about need to divert.
- Dispatcher requests divert planning from dispatch automation.
- Dispatcher uplinks flight plan to POB. POB inspects the flight plan and agrees.
- POB requests agent coordinate divert with ATC. Agent reports divert is approved. POB tells agent to execute.



Dispatch

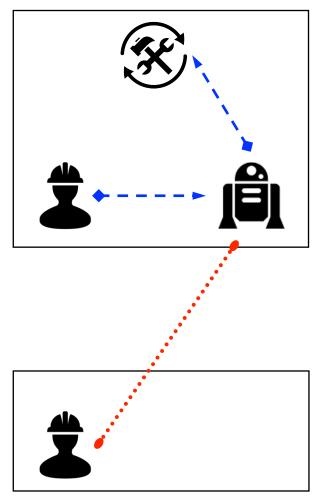
FLYSKY12 is en route from SFO to BOS. There is one POB and a dispatcher flight following.

Step 1. Fuel leak in the left fuel tank. Onboard automation detects fuel imbalance and alerts POB and dispatcher. This requires a communication link. Automation is shown as a tool because this could be something as simple as a sensor.



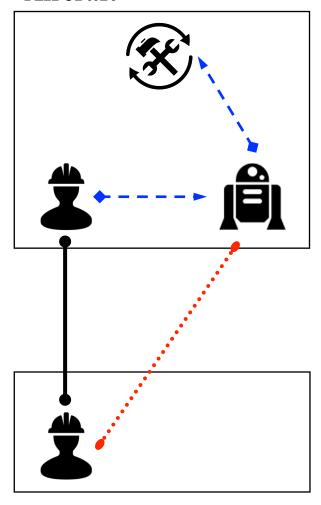
Dispatch

Step 2. Diagnosis. POB requests automation diagnose fuel imbalance. Automation reports to POB a leak in left tank. *The POB is asking for diagnosis, indicating supervisory control and that the automation has a certain level of intelligence, thus we have redrawn the automation as a cognitive agent.*



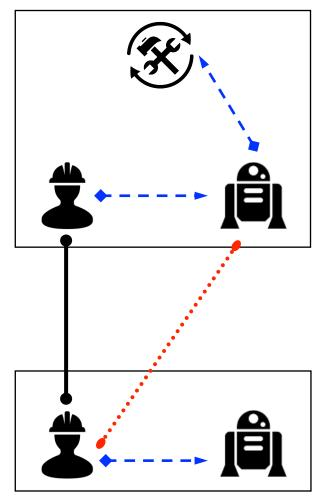
Dispatch

Step 3. Fault management. POB requests that agent manage fuel. Agent opens the cross feed and turns off the pumps in the right side to draw fuel from the left. *The POB is delegating control of the fuel system to the agent. The agent uses onboard tools to accomplish the task.*



Dispatch

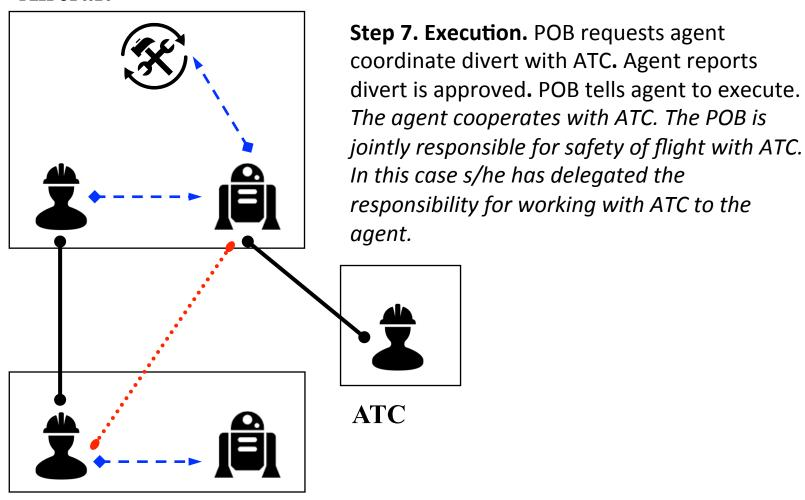
Step 4. Decision to divert. POB contacts dispatch about need to divert. *There is coordination between POB and dispatcher.*



Dispatch

Step 5. Divert planning. Dispatcher requests divert planning from dispatch automation. *The dispatcher is delegating to the automation.* Divert planning automation is shown as an agent because it uses multiple strategies to accomplish the task.

Step 6. Digital datalink. Dispatcher uplinks flight plan to POB. POB inspects the flight plan and agrees. *The dispatcher and POB cooperate to agree on the flight plan.*



Dispatch

Summary

- HAT is critical to going forward with increasingly autonomous systems
- Patterns can capture some of the complex relationships
- Patterns may provide a way forward

Next Steps

- Commonality
- Generalizability
- Communications
- Other options