

VELOCITY STATISTICS AND SPECTRA IN THREE-STREAM JETS

Tobias Ecker
K. Todd Lowe
Wing F. Ng
Virginia Tech

Brenda Henderson
NASA Glenn Research Center

Stewart Leib
Ohio Aerospace Institute

AIAA SciTech 2016



- **Background**
- **Time-resolved Doppler Global Velocimetry**
- **Facility and experiment**
- **Turbulence results**
- **Conclusions and next steps**

Acknowledgements:

This work supported by Commercial Supersonic Technology Project in the Advanced Air Vehicles Program and the US Office of Naval Research (ONR) through the Hot Jet Noise Basic Research Challenge

Mark Wernet for PIV data and support in planning and setup




Motivation

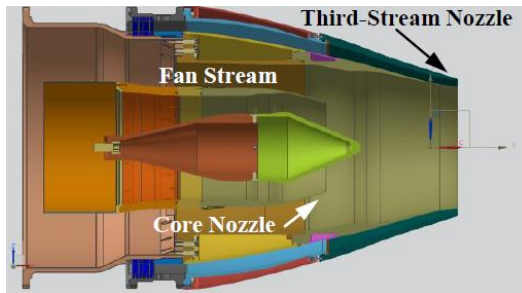
Persistent Jet Noise Challenge

- Supersonic transport unique jet noise problems
- Substantial impact on health of service persons

Instrument development goals

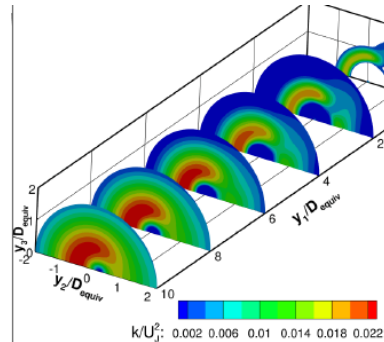
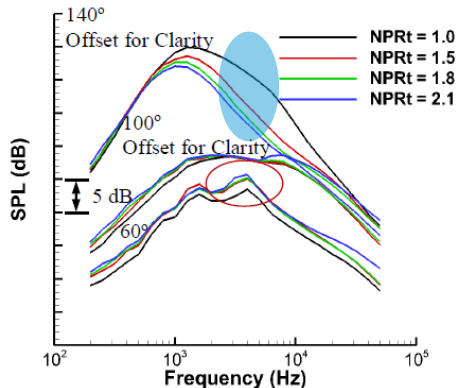
- New tools for turbulent plume details
- Data for development of models for jet noise prediction





Henderson (2012): Axisymmetric third stream:

- High frequency noise reduction
- Reduced impact with forward flight

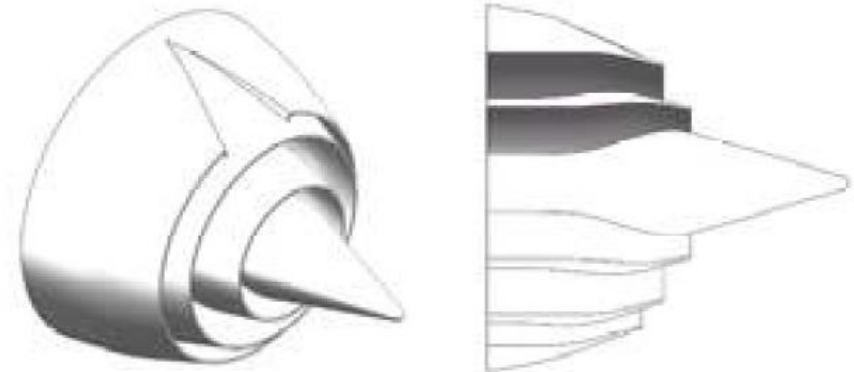
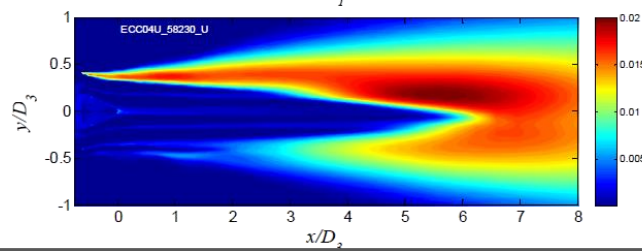


Henderson, Leib and Wernet (2015): *Asymmetric* third stream

- Dramatic reductions downstream
- Redistribution of TKE

Papamoschou et al. (2016): Even more creative third streams:


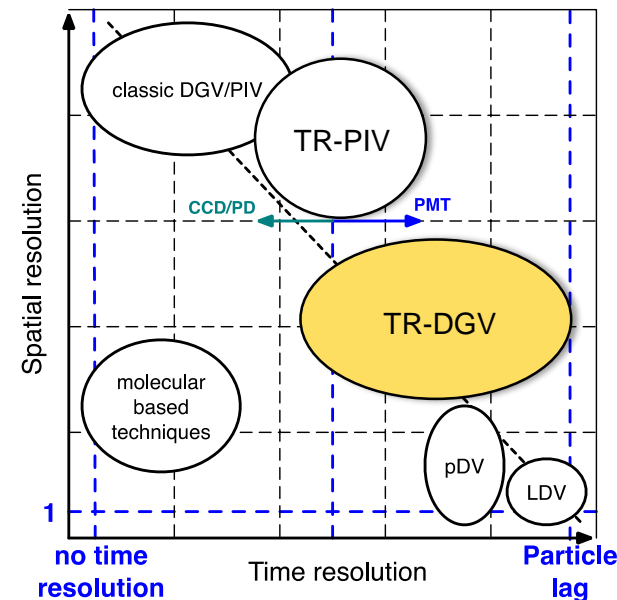
- RANS shows redistribution of TKE
- Dramatic noise downstream reduction



High speed jet instrumentation & measurements

High-data rate, non-intrusive measurements in **cold supersonic jets/ hot subsonic jets**:

- LDV, Kerhervé et al. (EIF 2004)
 - 2-point LDV in cold supersonic jet
 - Space-time correlations
- TR-PIV, Wernet and Bridges (2007)
 - Up to 50 kHz in subsonic hot jets
 - Spectral development
 - Space-time correlations
- Megahertz rate DGV (Thurow et al., 2005):
 - max. 1 MHz camera sampling rate (presented results up to 250 kHz), 1-comp
 - Supersonic cold jet
 - Convective velocities



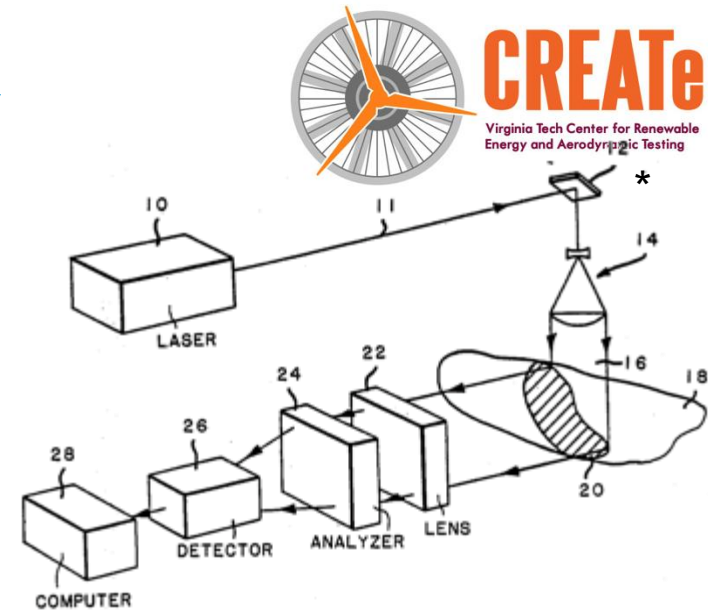
Doppler Global Velocimetry

Basics:

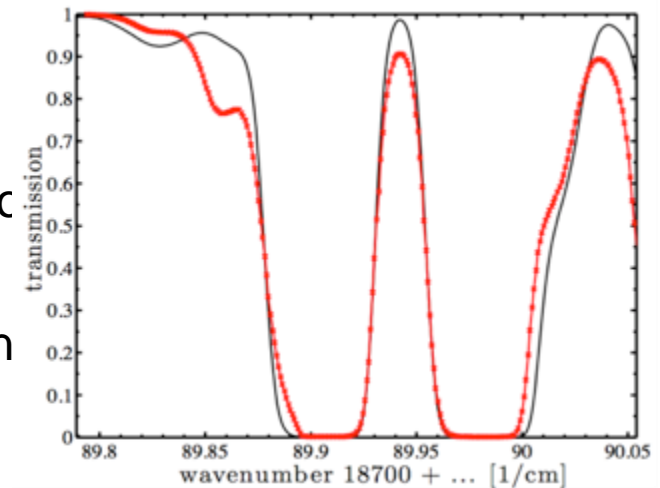
- First developed by Komine (Northrop Co) in 1990, refined by Meyers and Komine (1991)
- Mie scattered light is sent through a molecular gas cell (e.g. Iodine) and its frequency transduced to intensity (24 “optical frequency-to-intensity converter”)
- Using a reference or calibration the Doppler frequency shift can be determined:

$$f_D = \frac{\vec{o} - \vec{i}}{\lambda} \cdot \vec{V}$$

- Considered to be optimal for high speed flow due to absolute error
- Conventional systems have (mean) uncertainties in the range $\pm 0.5 \text{ m/s}$ to $\pm 3 \text{ m/s}$

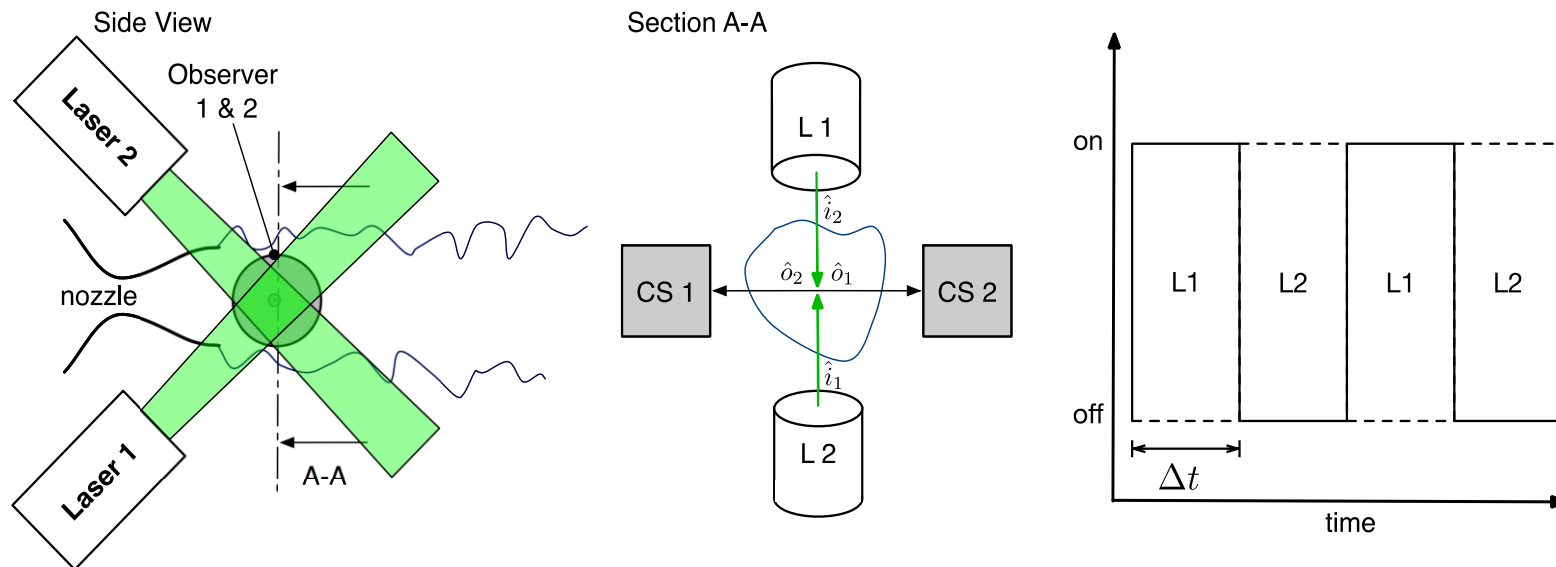


*Komine, System for measuring velocity field of fluid flow utilizing a laser-Doppler spectral image converter, US Patent No. 4 919 536, 1990



Iodine cell transmission scan

Time-resolved Doppler Global Velocimetry



Three-velocity component operation by velocity multiplexing:

$$f_D = \frac{\vec{o} - \vec{i}}{\lambda} \cdot \vec{V}$$

2 laser beam directions + 2 collection directions = 3 linearly independent Doppler directions + 1 redundant measurement

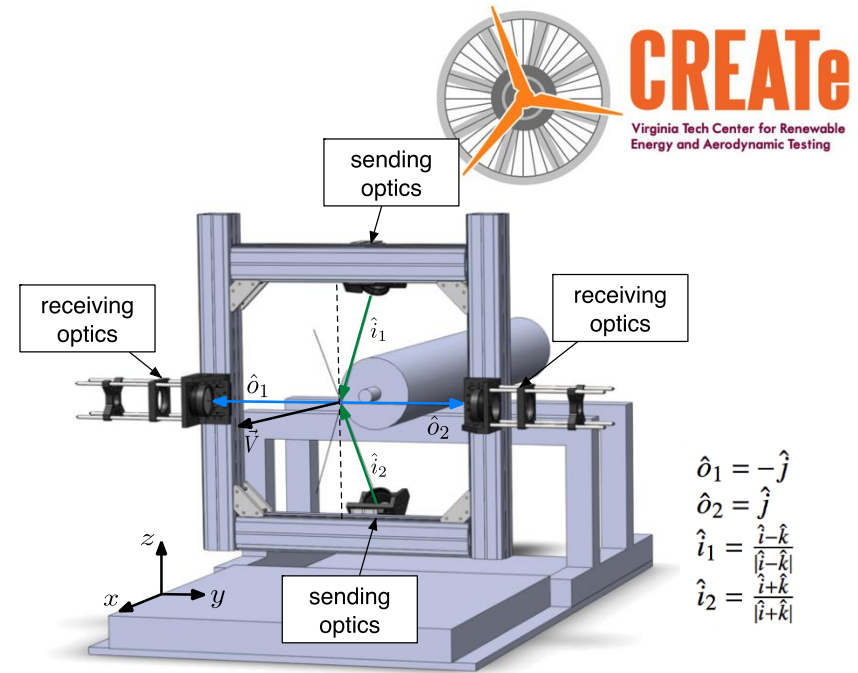
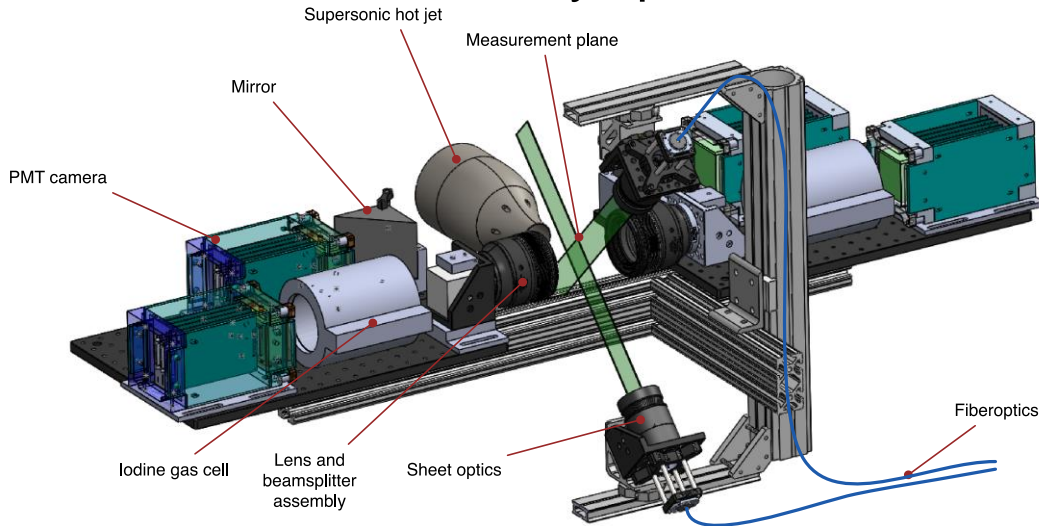
Previous TR-DGV

Thurow et al. (2005)

- High-Speed camera based

Ecker et al. (2014)

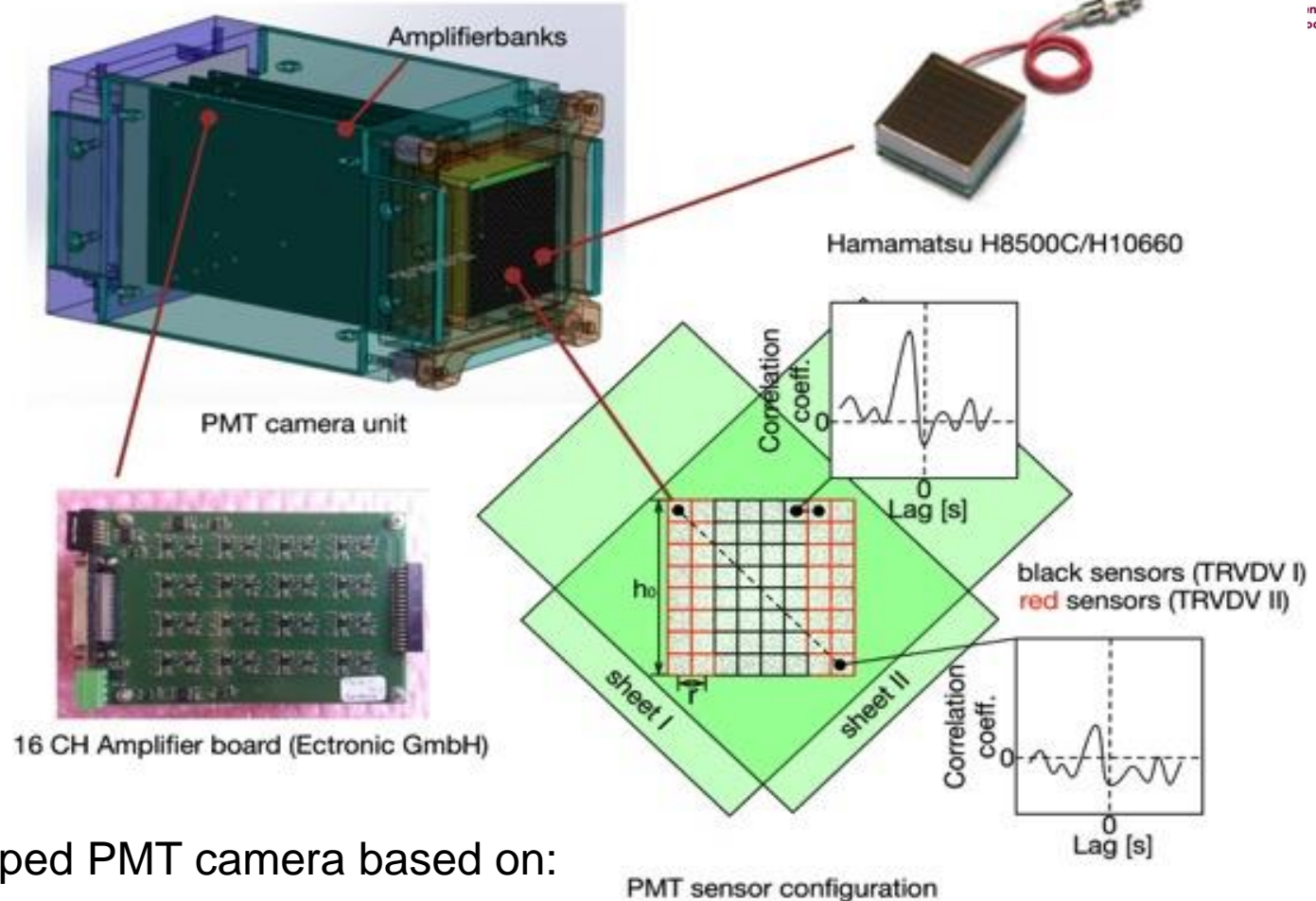
- Single point 3 component TR-DGV (PMT based)
- First approach to laser beam multiplexing
- Mean velocity, Reynolds shear stresses and velocity spectra



Ecker et al. (2015a,b,c)

- Multi-channel PMT cameras
- Convective velocities for heated supersonic jet
- Intermittency factor distribution
- Frequency dependent convective velocities



Key Development: PMT camera



Newly developed PMT camera based on:

- Hamamatsu H8500C/H10660 64 CH PMT array
- Custom 16 CH instrument amplifier boards
- FPGA based DAQ backend allows recording at 50MHz sampling rate. Preprocessing on the FPGA reduces actual streaming bandwidth to 10MS/s per channel


Time-resolved Doppler Global Velocimetry



Lens focal length	200 mm
Magnification	1.257
Sensor area (effective)	24.12 x 48.7 mm ²
Measurement area	30.32 x 61.22 mm ²
(horizontal) spatial resolution on measurement plane	7.58 mm

- **250 kHz flow sampling**
- **3-velocity component capability**
- **32-points simultaneously sampled**

Tests in Nozzle Acoustics Test Rig (NATR) and High Flow Jet Exit Rig (HFJER) at the NASA GRC Aero-Acoustics Propulsion Laboratory



- 65 feet high, 130 feet diameter AAPL dome
 - Anechoic testing environment
 - Engine component R&D
- NATR: 53 inch diameter, free-jet acoustic wind tunnel
- HFJER to mount test nozzle hardware within NATR

<http://facilities.grc.nasa.gov/aapl/>

Instrument arrangement in facility



Installation:

- Used NASA facility traverse
- All optics, electronics on traverse
- Acoustic box for acoustic and thermal shielding of Laser and reference gas cell

Notes:

- Operation robust over 25°C temperature changes (and freezing temps)
- More seeding than PIV
- Laser frequency stabilization

Configuration instantaneous velocity uncertainty $\pm 9 \text{ m/s}$

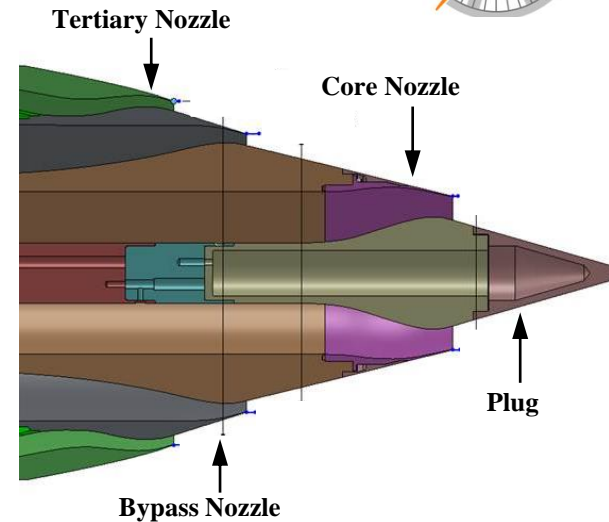
Three-stream experiments

Area ratio:	
A_t / A_c	1.0
A_b / A_c	2.5
Nozzle pressure ratio:	
NPR: core and bypass	1.8
NPR: tertiary	1.4
Nozzle temperature ratio:	
NTR: core	3.0

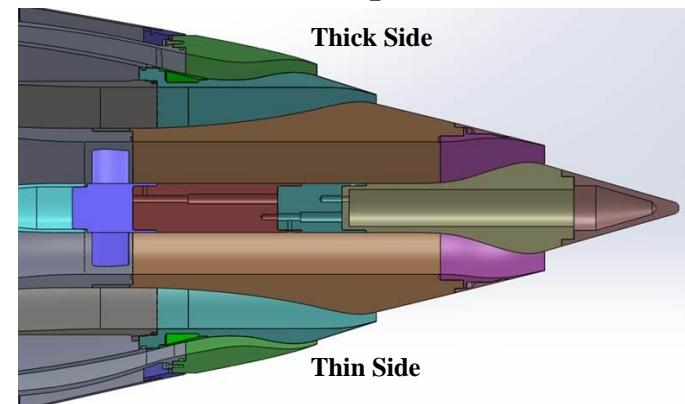
All experiments at 0 free jet Mach number

Flow seeding:

- 0.5 μm diameter alumina powder.
- Seeding colloid prepared using a pH stabilization technique (Wernet and Wernet 1994)



The axisymmetric-nozzle system used in the three-stream experiments.



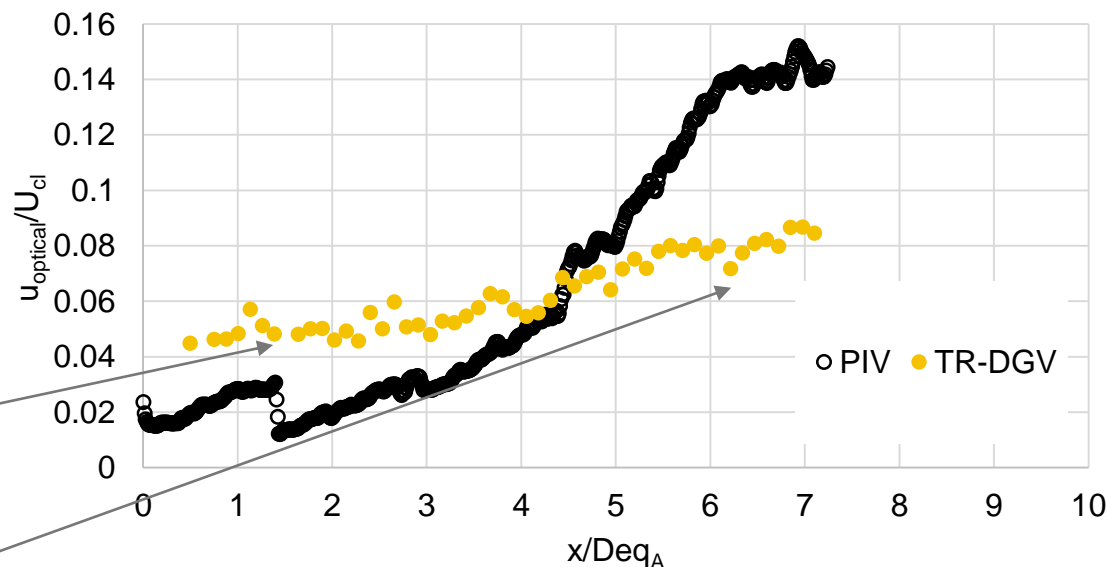
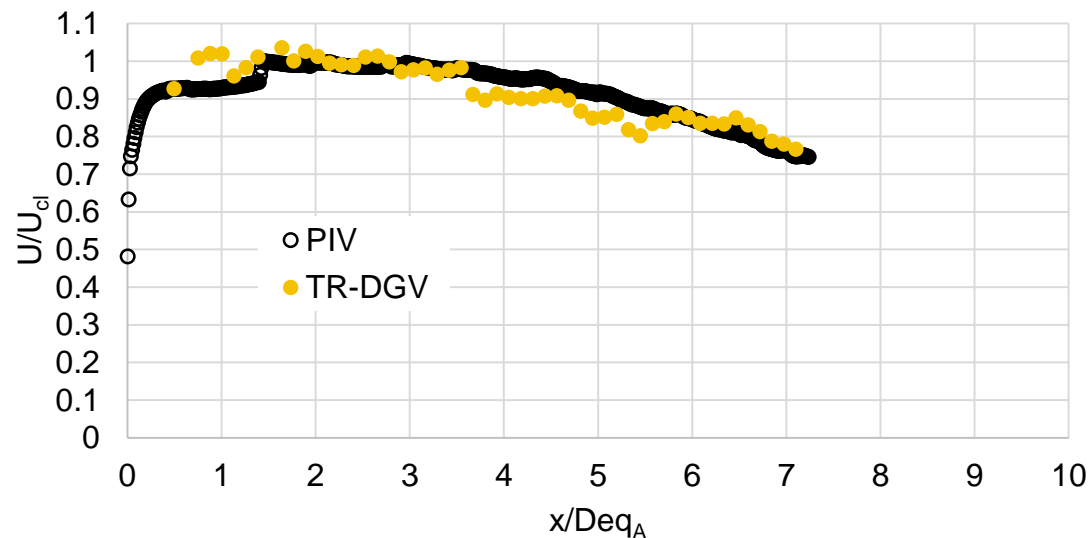
The offset nozzle system used in the three-stream experiments.

0.156" offset

Velocity results: Validation

Comparison PIV data:
Henderson and Wernet
(2016)

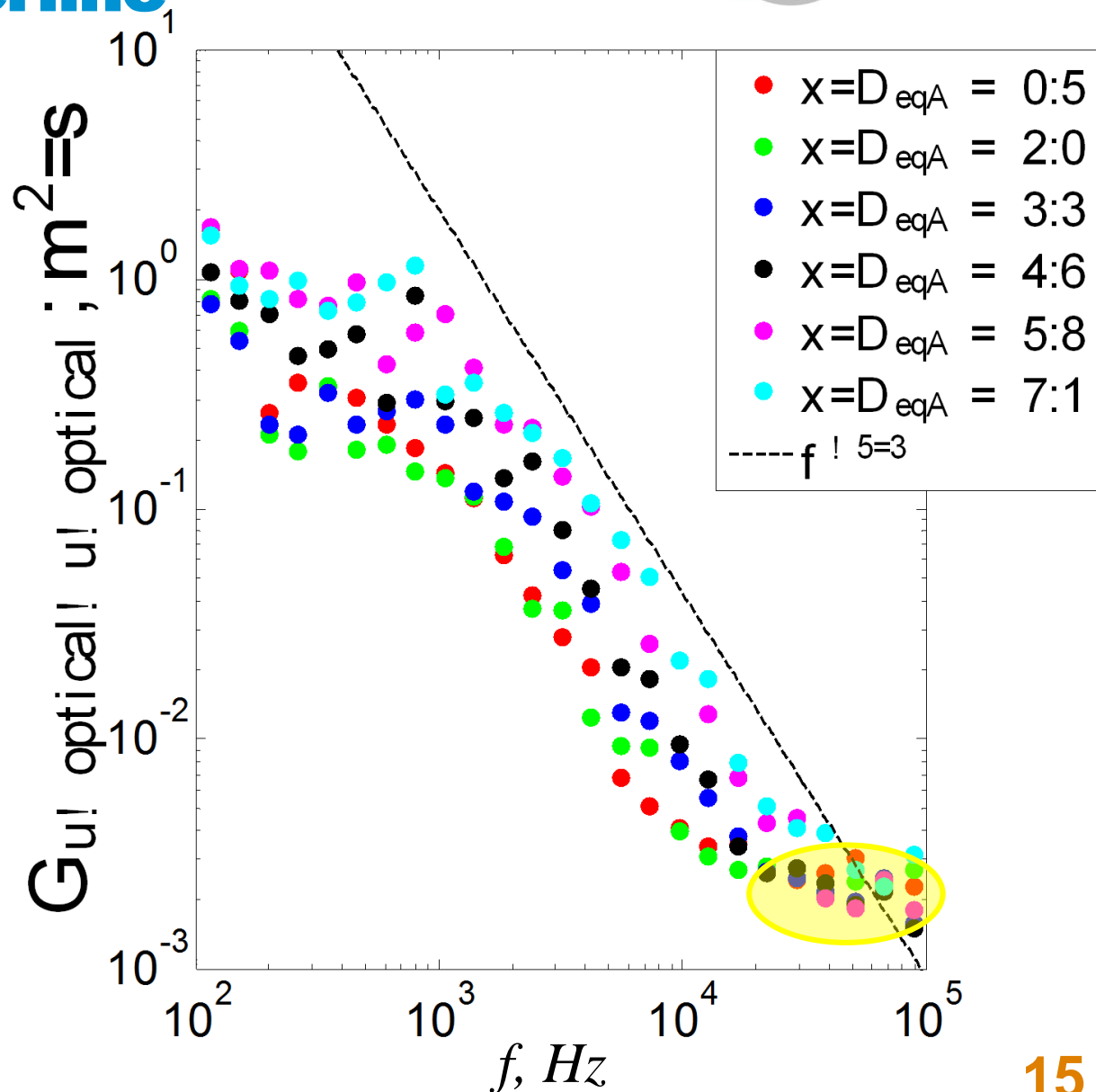
- Laser frequency fluctuations
- Mean velocity comparison reasonable
- Turbulence results show some differences
 - Instrument variance
 - “Missing” samples



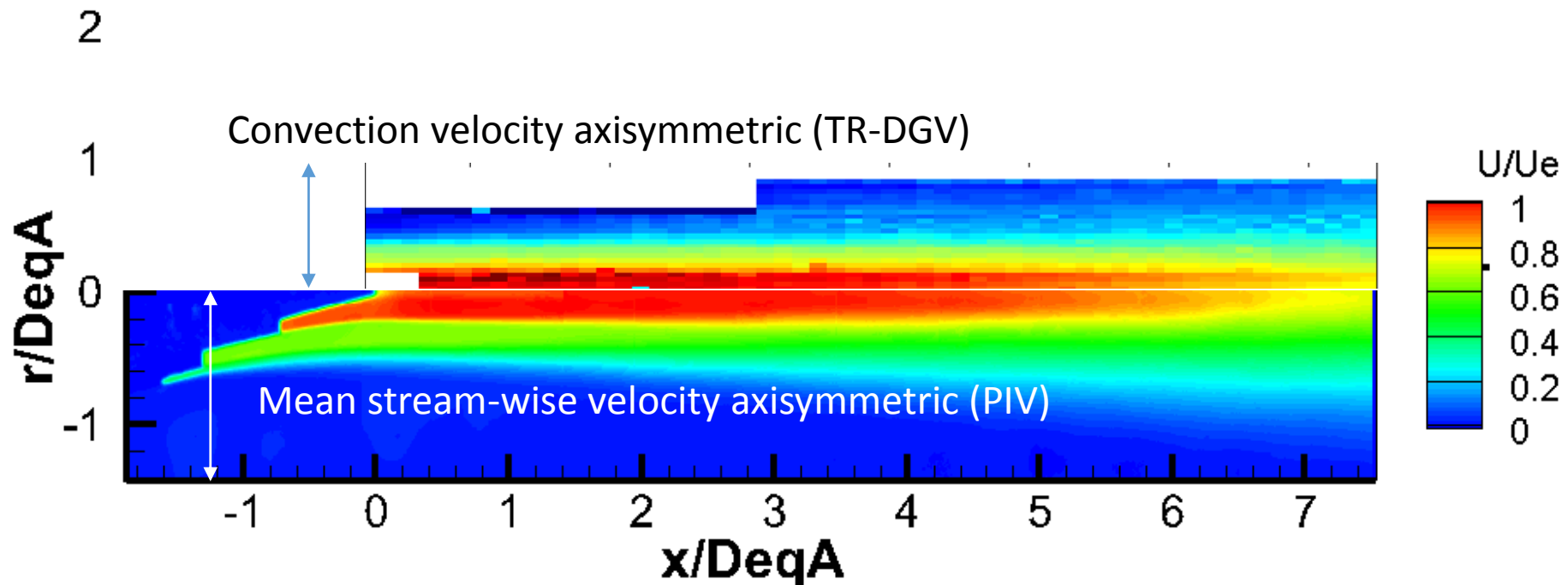
Velocity spectra: Axisymmetric nozzle on centerline

Stream-wise development of velocity spectra

- Consistent increase at all frequencies
- Spectral estimator important
 - Drop-out
 - Spectral variance
- Consistent instrumentation noise floor
- Spectral uncertainties still being quantified

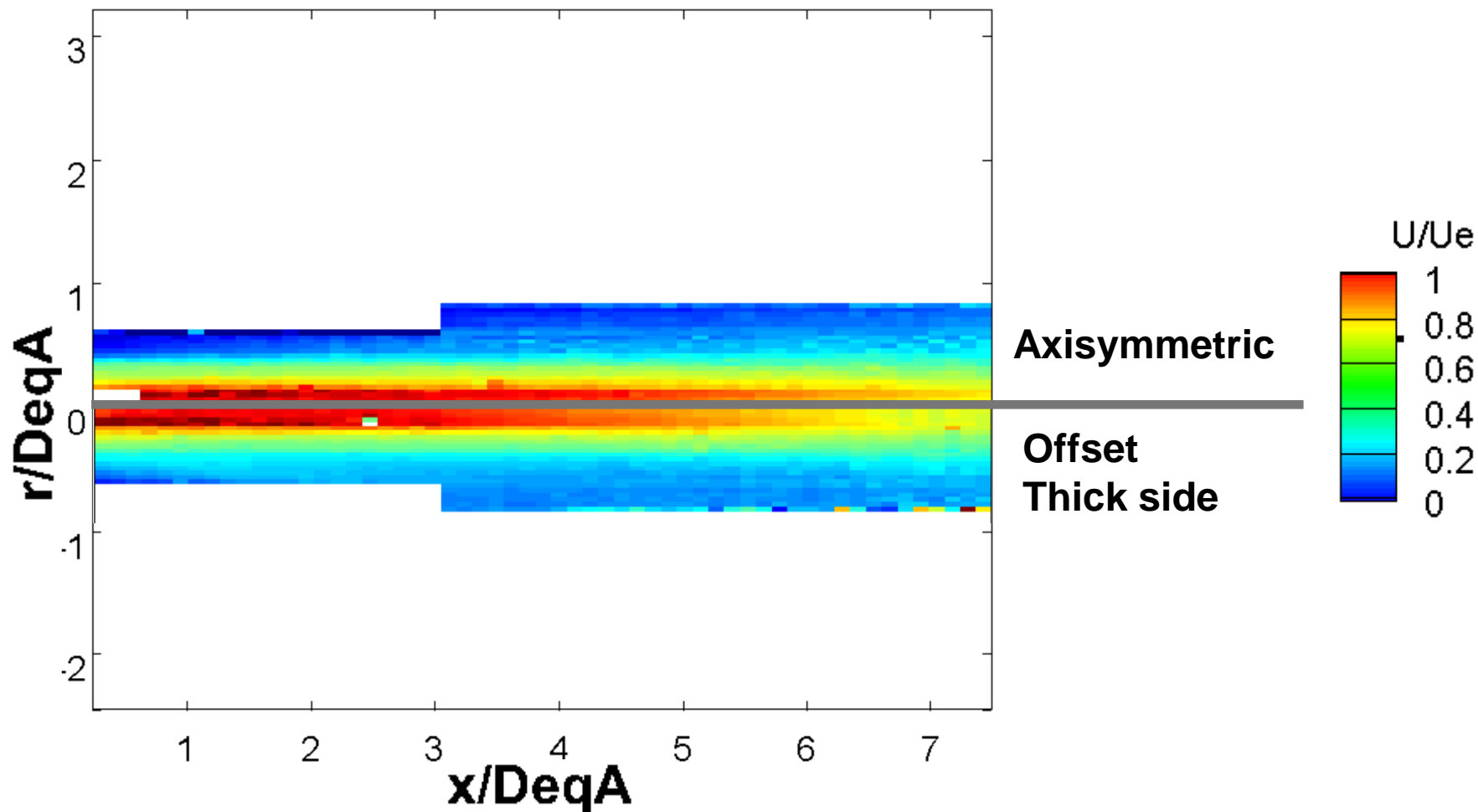


Convection velocity from time/space correlation
across stream-wise-spaced sensors (e.g., Ecker et
al. AIAA J. 2015, $\pm 6.5\%$ RMS uncertainties)



Comparison of convection and mean velocity

Convection velocity: Axisymmetric vs Offset

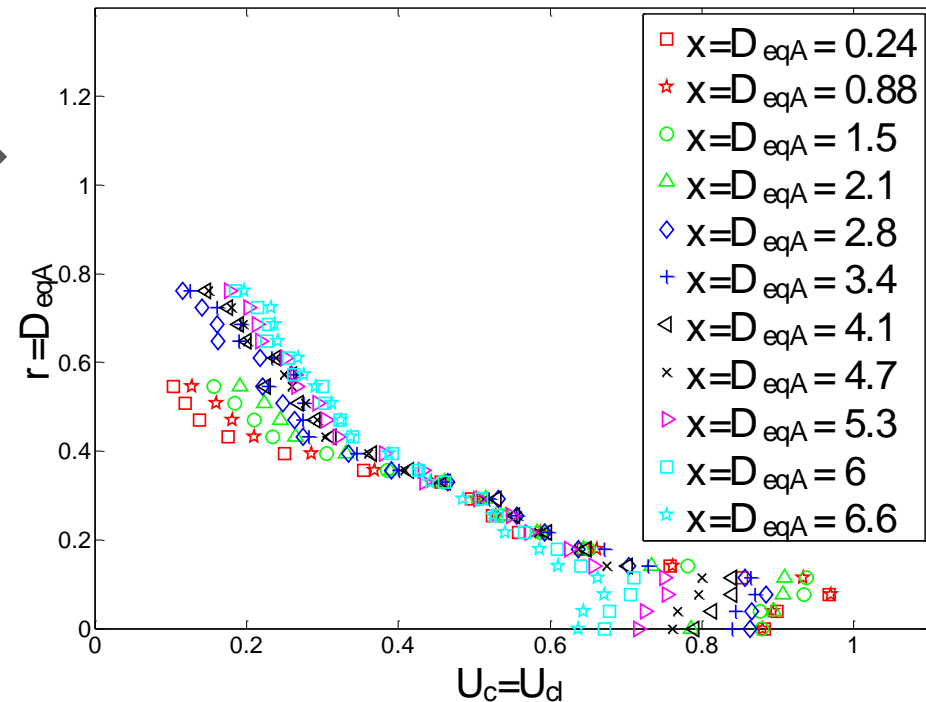
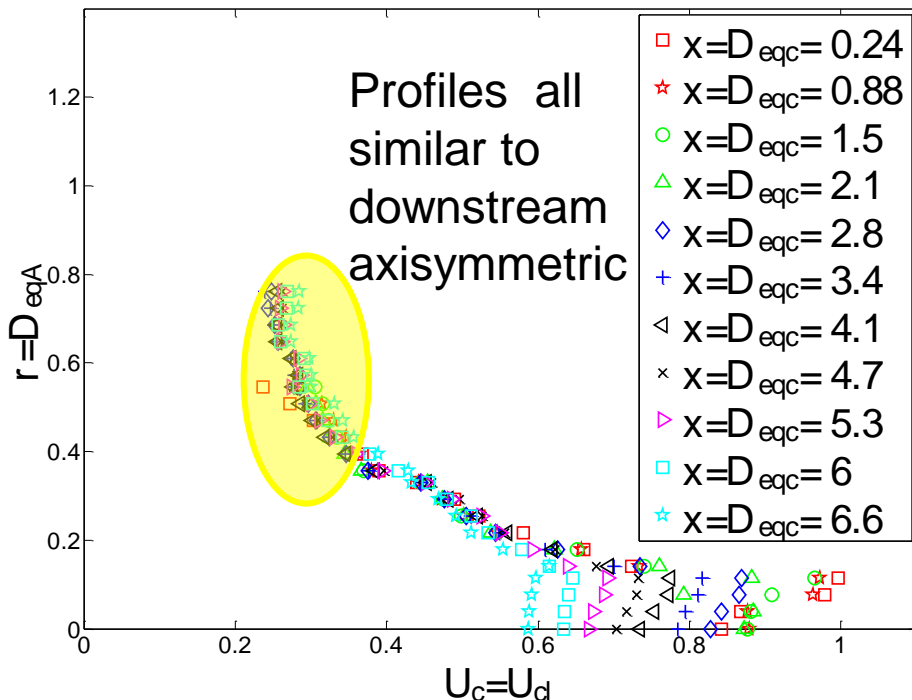


Offset clearly thickened for $x/DeqA < 3$
Diminishes as flow develops

Convection velocity

Axisymmetric
configuration

Development of profiles
throughout this region

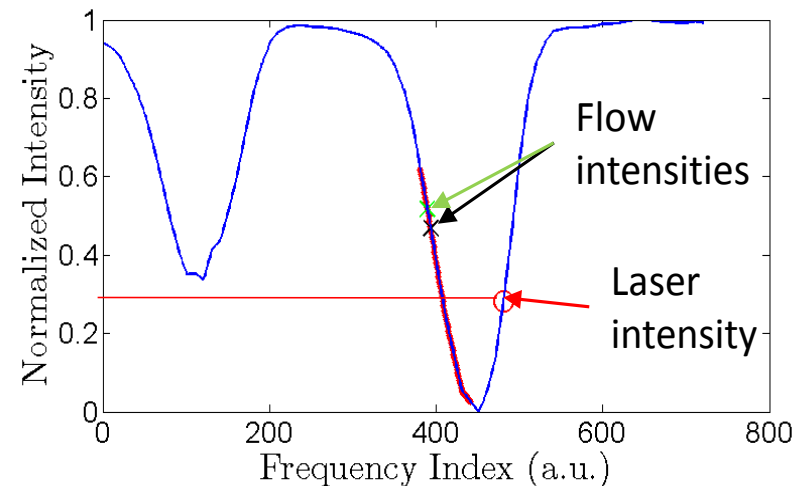
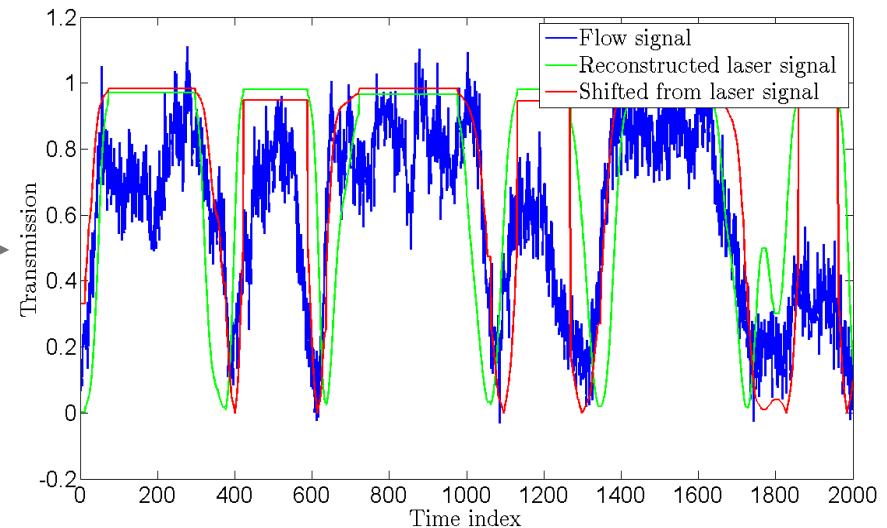


Offset
configuration

Virtually no change in profiles
for outer portions of shear layer

Regarding TR-DGV

- Discussed more instrumentation aspects in AIAA-2016-0029
- Laser frequency fluctuations
 - On-going work for signal processing
- Current results first for scaled-up arrangement
 - 250 kHz velocimetry
- Shows strength of method for time-resolved data
- Work confirms complementary role for TR-DGV in conjunction with PIV



Conclusions and next steps



- **Measurements using time-resolved velocimetry in 3-stream jet**
- **Good agreement of mean velocity data with PIV comparison data**
 - Turbulent intensity problematic due to noise influence, signal estimation
- **Used time-resolved data to begin analysis of statistical turbulence characteristics**
- **Next steps**
 - Continue refinement of velocity estimation
 - Use spectral and correlation data to update source models for three-stream jet predictions
 - Analyze physics using both PIV and TR-DGV insights
 - Process more data: two more configurations, one additional condition

Questions ?



Review 3-stream work

NASA results previously reported

Turbulence information in 3-stream jet noise predictions

Henderson, Brenda. "Aeroacoustics of three-stream jets." *18th AIAA/CEAS Aeroacoustics Conference*, Colorado Springs, CO, 4-6 June, 2012, AIAA Paper 2012- 2159.

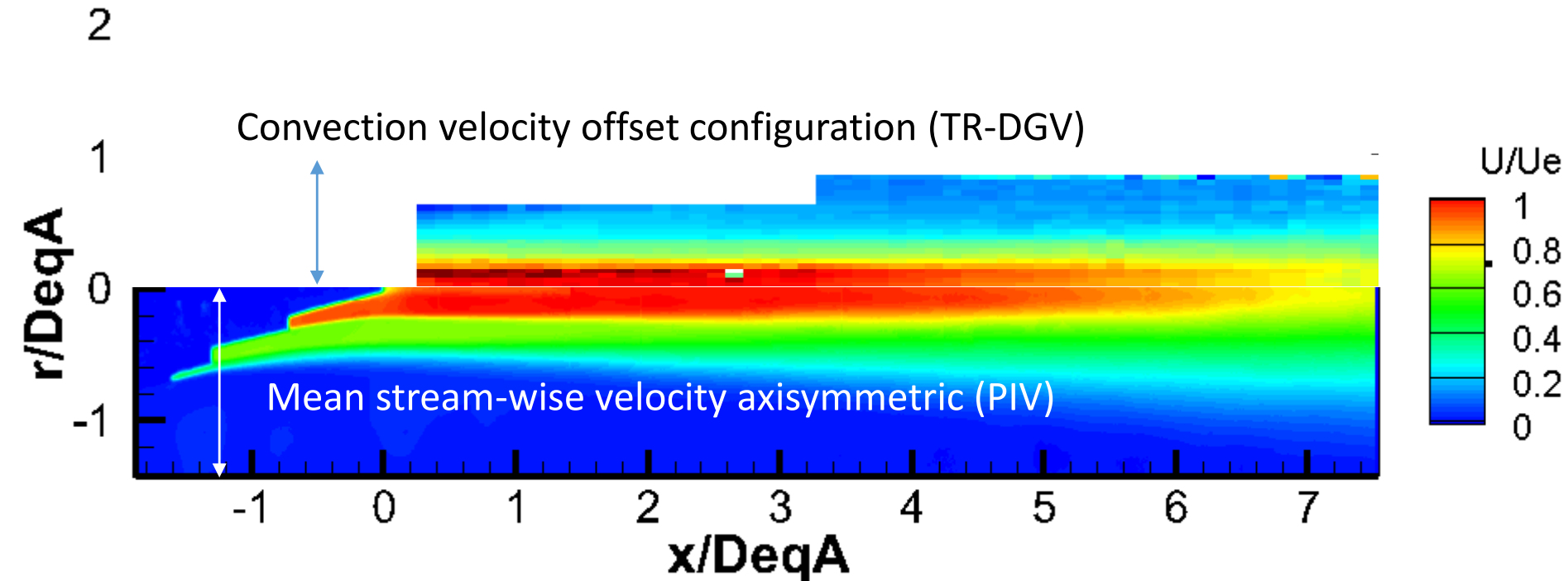
Papamoschou, D., Johnson, A. D., & Phong, V. Aeroacoustics of Three-Stream High-Speed Jets from Coaxial and Asymmetric Nozzles. *Journal of Propulsion and Power*, 30(4), 2014, 1055-1069.

Simmons, S. P., Henderson, B., & Khavaran, A. "Flow Field and Acoustic Predictions for Three-Stream Jets," *50th AIAA/ASME/SAE/ASEE Joint Propulsion Conf.*, Cleveland, OH, 2014.

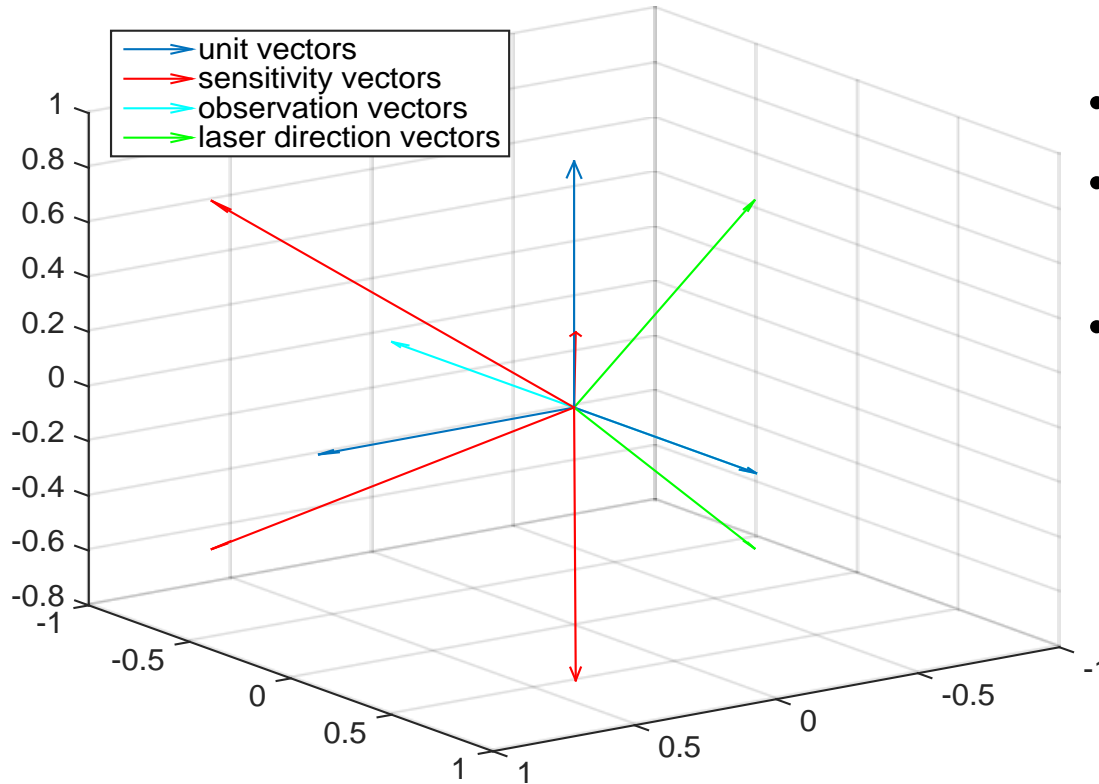
Henderson B. S., Bridges J. and Wernet M.P., "Jet Noise Reduction Potential From Emerging Variable Cycle Technologies," 48th Joint Propulsion Conference and Exhibit cosponsored by the AIAA, ASME, SAE, and ASE Atlanta, Georgia, July 30–August 1, 2012.

¹⁹Khavaran A. and Bridges J., "Jet Noise Scaling in Dual Stream Nozzles", AIAA–2010–3968, 2010.

Convection velocity: Offset



Offset configuration convection velocity compared to mean velocity of axisymmetric case (reference)



- 45 deg. arrangement
- Uncertainty (inst) 9.2 / 6.5 / 6.2 m/s
- Uncertainty (mean) 1.5 / 1.5 / 1.5 m/s

$$u_{optical} = -\frac{\sqrt{2}}{2}u + \frac{\sqrt{2}}{2}v + w$$

$$\delta u_i = \frac{c}{f_0} \sqrt{\left(\frac{df}{dT}\right)_i^2 (\delta T_i)^2 + T_i^2 \left[\delta \left(\frac{df}{dT}\right)_i\right]^2 + \frac{f_i^2}{f_0^2} \left\{ \left(\frac{df}{dT}\right)_0^2 (\delta T_0)^2 + T_0^2 \left[\delta \left(\frac{df}{dT}\right)_0\right]^2 \right\}} \quad (3)$$

$$\Delta U = \begin{pmatrix} \delta u_x \\ \delta u_y \\ \delta u_z \end{pmatrix} = \sqrt{\left(\begin{bmatrix} R_{11} & R_{12} & R_{13} \\ R_{21} & R_{22} & R_{23} \\ R_{31} & R_{32} & R_{33} \end{bmatrix} \right)^2 \begin{pmatrix} \delta u_1 \\ \delta u_2 \\ \delta u_3 \end{pmatrix}^2 + \left(\begin{bmatrix} \delta R_{11} & \delta R_{12} & \delta R_{13} \\ \delta R_{21} & \delta R_{22} & \delta R_{23} \\ \delta R_{31} & \delta R_{32} & \delta R_{33} \end{bmatrix} \right)^2 \begin{pmatrix} u_1 \\ u_2 \\ u_3 \end{pmatrix}^2} \quad (4)$$