


3D Printing Heat Shields

Stan Bouslog/NASA-JSC
Stan.a.Bouslog@nasa.gov
June 14, 2017



What are Heat Shields?



Space Vehicles are exposed to extreme heating returning to Earth or entering Mars atmosphere.



Heat shields protect the vehicle from high heating. Thermal Protection System (TPS)



Apollo heat shield




EFT-1 Orion heat shield 5 meter diameter



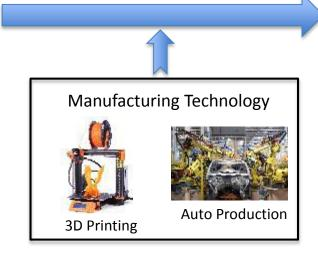
Changing the Way We Build Heat Shields

Past & Present



Labor intensive Heat Shield Manufacturing

- High cost
- Long duration builds
- Quality issues



Future



Automated Heat Shield Manufacturing

- Reduced cost
- Rapid build
- Improve Quality

The Challenge

Develop TPS materials compatible with additive manufacturing techniques.



Desired Thermal Protection Material Characteristics

- Typical heat shield materials consist of a binder/resin and fillers
 - Fillers: carbon or glass fibers; phenolic or glass microballoons
- Material Density < 0.7 g/cc
- Material Performance Goals
 - Well-behaved ablator during transient heating of at least 50 W/cm², preferably >100 W/cm²
 - Stable, robust char
 - Minimal spallation
 - High char yield
 - Low thermal conductivity
 - Low coefficient of expansion: CTE < 10 x e-06
- Integration onto Structure
 - Deposited directly onto pre-built structure (preferred)
 - Self-adhering or with adhesive layer already applied
 - Large surface areas 20+ m²
 - Thermal post-cure acceptable but limited to <350 F.

Approaches: 1) Modify current 3D printed materials with additives

2) Develop new materials



Potential 3D Printing Techniques

- Fused Deposition Modeling (FDM)
 - Filament or pellet feedstock
 - Several base materials Nylon, PEI (ULTEM), PEEK (KetaSpire)
 - Polymer additives fibers, microspheres, others
 - Machines under consideration Stratasys, Thermwood, Cosine Additive, Made-In-Space, Mark Forged, and open source consumer grade machines
- Contour Crafting
 - TBD 'slurry' deposited
 - Thermal curing or sintering



Stratasys FDM Systems



Thermwood LSAM




3D Concrete Printer



Opening the 3D Printing Trade Space

- Printing Thermoset Plastics
 - Carbon's Continuous Liquid Interface Production (CLIP)
 - Cyanate ester resin with additives
 - Thermal post-cure
- Challenge is how to apply, cure and attach thermoset materials onto a structure.






3D Printed TPS Material Screening

Manufacture Test Articles

Tensile Test Article



Thermal Test Article (30 mm)



Material Characterization

Thermal Decomposition

Tensile Strength



Air Plasma Tests

Manufacturing Demonstration Unit (MDU)



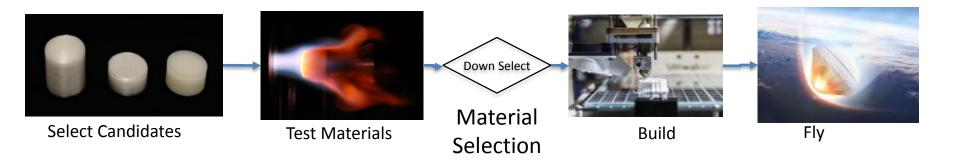
3D Print Heat Shield



Technical Goal: Build and Fly

Material Development

Flight Performance Demo



Fast Track TPS Materials to Flight