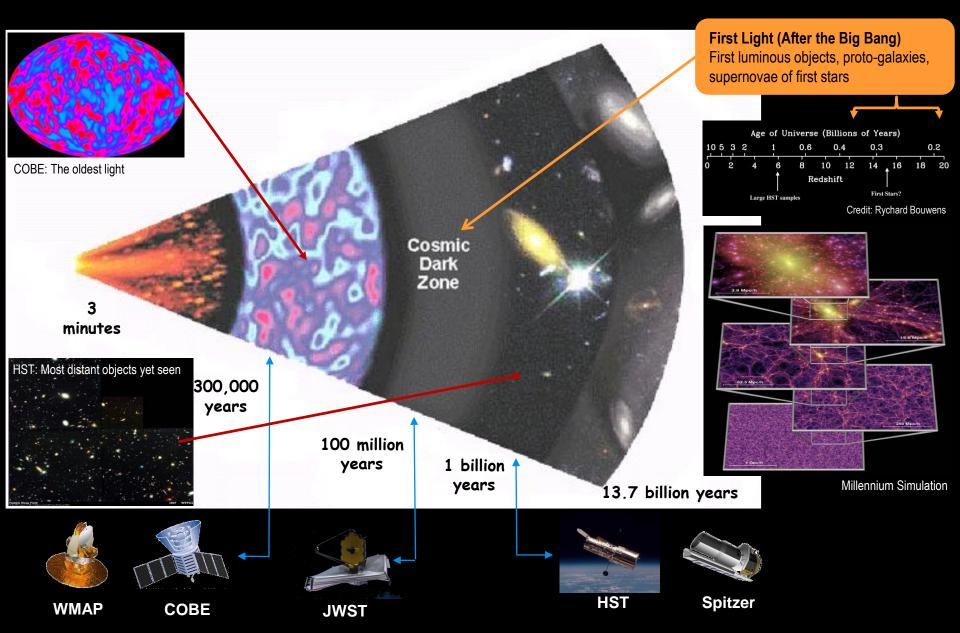
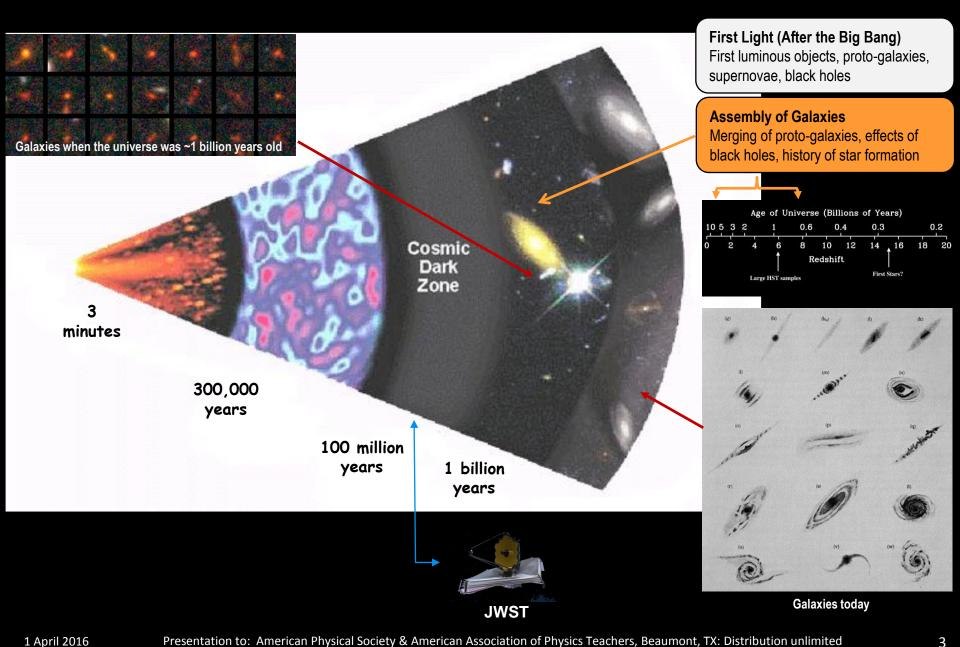


JWST is designed to look back in time to see the first galaxies



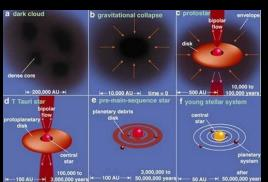
JWST will image the infrared universe with unprecedented clarity



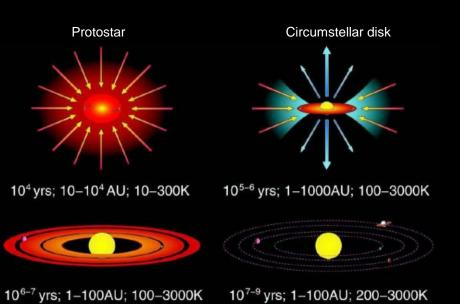
JWST will see how the structure and composition of galaxies evolve across cosmic time



JWST will see into the birthplaces of stars to reveal how they form







are produced

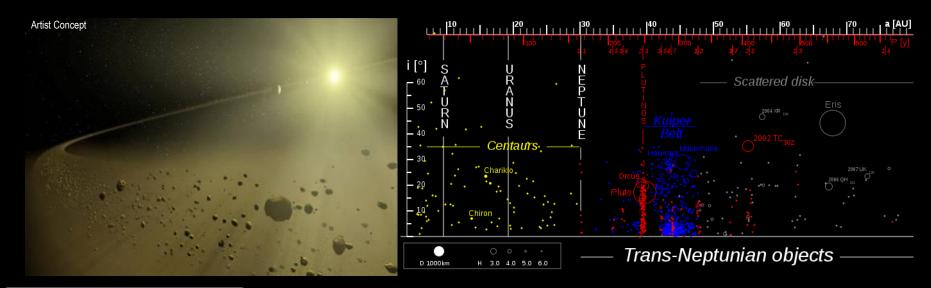
Birth of Stars and Planetary Systems
How stars form and chemical elements

The Eagle Nebula as seen in the near-infrared

Planetesimals

Mature planetary system

JWST will observe how planetary systems form and evolve



First Light (After the Big Bang)

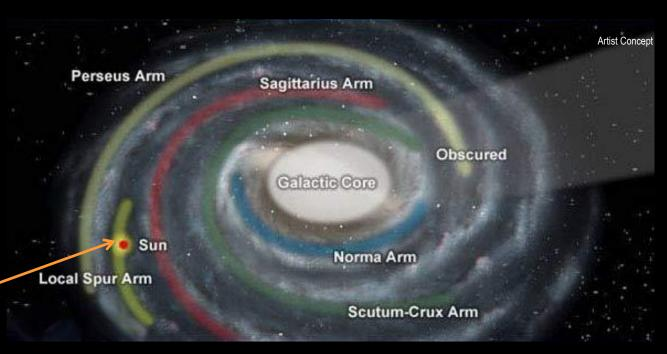
First luminous objects, proto-galaxies, supernovae, black holes

Assembly of Galaxies

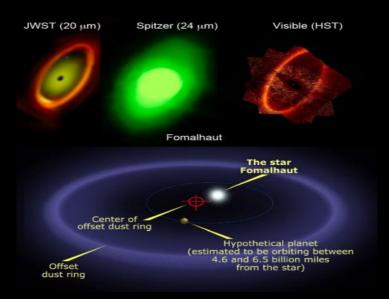
Merging of proto-galaxies, effects of black holes, history of star formation

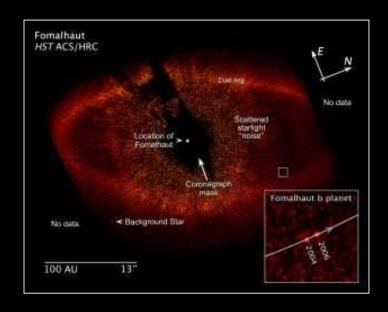
Birth of Stars and Planetary Systems How stars form and chemical elements are produced

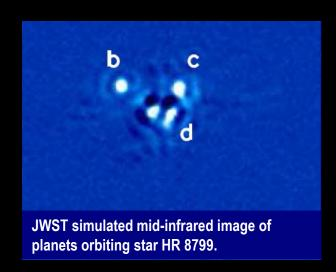
Planetary Systems & Origins of Life Formation of planets

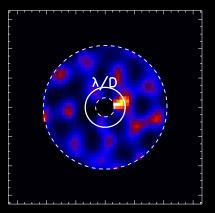


JWST will image exoplanets (planets orbiting stars other than the Sun)





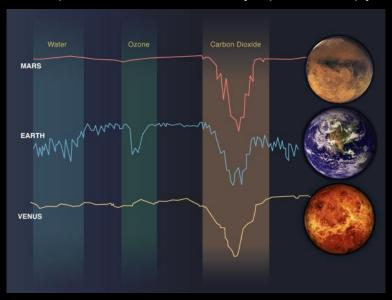


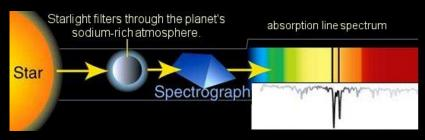


JWST simulated near-infrared image of a 1-2 $\rm M_{Jup}$ planet at ~1 AU of a M0V star 10 pc from the Sun.

JWST will revolutionize understanding of exoplanet atmospheres

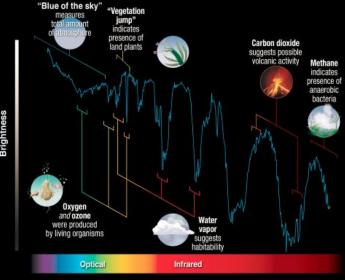
Composition is revealed by spectroscopy



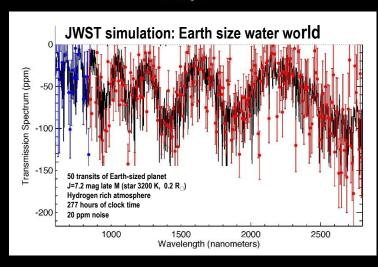


There are tens of billions of habitable worlds in our galaxy. JWST can detect liquid water on an exoplanet that is a few times the size of the Earth.

So is the presence of life!



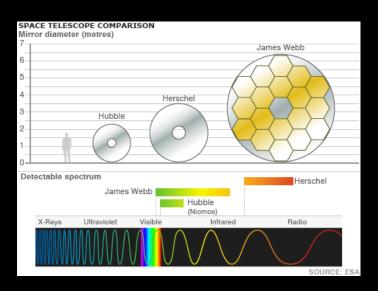
Wavelength

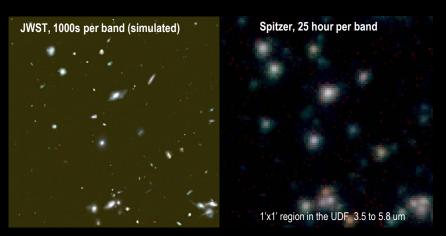


JWST requires the largest cryogenic telescope ever constructed

To achieve its science objectives, the JWST mission requires:

- 7X the light gathering capability of the Hubble Space Telescope
- Observing capability spanning the optical to mid-infrared spectrum
- Hubble-like angular resolution in the near-infrared





JWST will provide the first high definition view of the infrared universe

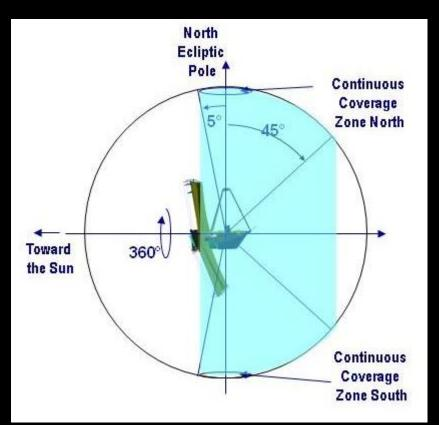
To meet these requirements, the JWST team had to solve two key problems:

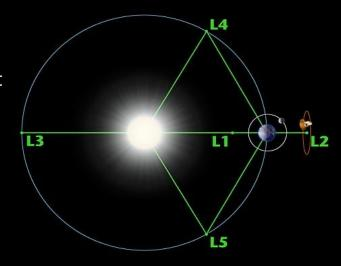
- Provide a primary mirror that is larger in diameter than available rocket fairings
- Achieve a high stability cryogenic 40K (-233 C, -388 F) operating temperature

The JWST will be placed in orbit about the Sun-Earth L2 point approximately 1.5 million km (1 million miles) from Earth

An L2 point orbit was selected for JWST to enable passive cryogenic cooling

- Station keeping thrusters are required to maintain this orbit
- Propellant sized for 11 years (delta-v ~ 93 m/s)
- ~100 day direct transfer trajectory





The JWST can observe the whole sky while remaining continuously in the shadow of its sunshield

- Field of Regard is an annulus covering 35% of the sky
- The whole sky is covered twice each year with small continuous viewing zones at the Ecliptic poles

The telescope requires a segmented deployable mirror



Ariane 5 ECA






- Ariane V ECA launch vehicle (5 m diameter fairing)
- Launch from Kourou Launch Center (French Guiana) with direct transfer to L2 point.
- 6530 kg payload launched at ambient temperature with on orbit cooling to 50 K via passive thermal radiators
- 40 deployable structures and 178 release devices



Deployment Sequence Overview



The JWST space vehicle consists of three elements

Optical Telescope Element (OTE)

Collects star light from distant objects

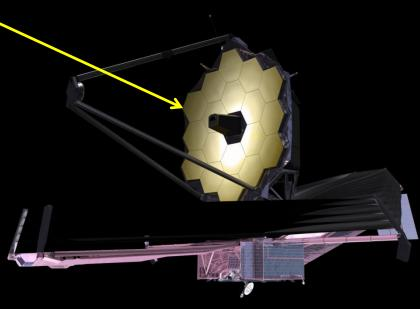
Integrated Science Instrument Module (ISIM)

Extracts physics information from star light

Spacecraft

Attitude control, telecom, power & other systems





The telescope mirrors are fabricated from Beryllium

Key physical properties of Beryllium:


- low coefficient of thermal expansion at 50 K
- high thermal conductivity
- high stiffness to mass ratio
- Type O-30 spherical powder
 - uniform CTE, high packing density, low oxide content

Primary mirror mass properties

- substrate: 21.8 kg
- segment assembly: 39.4 kg
- OTE area density: ~28 kg m⁻²
 - HST (ULE) ~ 180 kg m⁻² (~ 6X heavier)
 - Keck (Zerodur) ~ 2000 kg m⁻² (~71X heavier)




A specially instrumented space simulation chamber at Marshall Space Flight Center was used to optically test the primary mirror segments at 50 K (-225 C, -370 F)



Buildup of telescope flight structure is complete


The structure consists of ~3,200 bonded composite piece parts




OTE pathfinder structure manual deployment test: June 2014




The spacecraft bus structure is nearing completion




Spacecraft and OTE structure fit check has been completed



Integration of the flight telescope mirrors with the structure has been completed

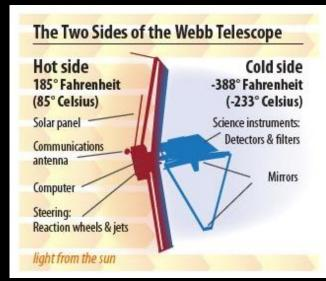


The JWST's 5 layer sunshield has an SPF of ~10⁶



Sunshield Facts

- Measures 73 x 40 feet and has 5 layers
- Made of heat-resistant Kapton coated with silicon on sun side and aluminum on other surfaces
- Sun side reaches 358 K (85° C), dark side stays at 40 K (-233° C)
- Each of 5 layers consist of 50 pieces to form shape
- Seaming involves 7,000 inches of thermal welds
- Seam-to-seam accuracy ~ 0.05 inch with shape of (tennis court size) layers accurate to a few tenths of an inch



Sunshield Manual Deployment Test: June 2014



The JWST space vehicle consists of three elements

Optical Telescope Element (OTE)

Collects star light from distant objects


Integrated Science Instrument Module (ISIM)

Extracts physics information from star light


Spacecraft

Attitude control, telecom, power & other systems






The NIRCam will image the earliest epoch of galaxy formation



NIRSpec can obtain spectra of 100 compact galaxies simultaneously




MIRI will provide humanity's first high definition view of the mid-infrared universe



FGS can sense pointing to 1 millionth degree precision NIRISS can image exoplanets that are too close to their star for coronagraphs



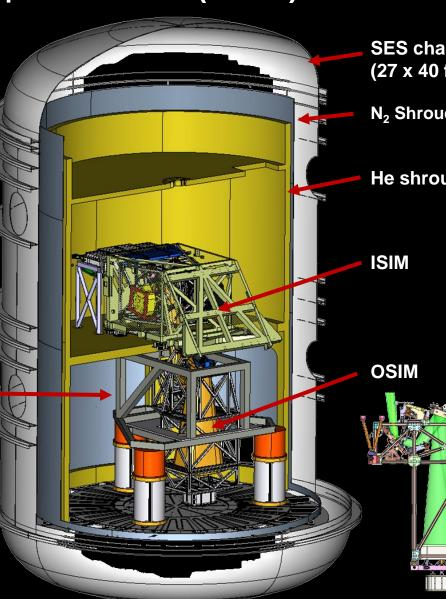
The science instrument payload (ISIM) began construction during 2006 and completed its final stage of testing during March 2016



ISIM is tested in the Goddard Space Environment Simulator (SES) chamber using a cryogenic telescope simulator (OSIM)

The 3rd of 3 100 day SES test cycles of the ISIM was completed during Feb 2016





SES chamber (27 x 40 ft)


N₂ Shroud

He shroud

The telescope and instrument module will be integrated to each other at GSFC and will then be sent to Johnson Space Flight Center during 2016

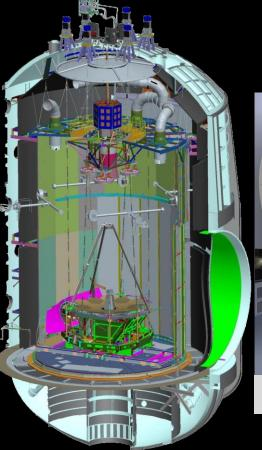








Then the OTE + ISIM will be tested in the largest space simulation chamber in the world

Apollo era facility extensively refurbished for JWST Largest deep cryogenic space simulation chamber in the world Performance certification completed during Aug 2012 13 K and 10⁻⁸ Torr reached during test





JSC Chamber A today




JSC Chamber A during Apollo

The Pathfinder telescope structure began cryogenic testing at Johnson Space Flight Center during May 2015


- The Pathfinder is flight-like in every respect expect:
 - Does not include the deployable "wings" of the backplane
 - Is populated with two flight spare mirror segments



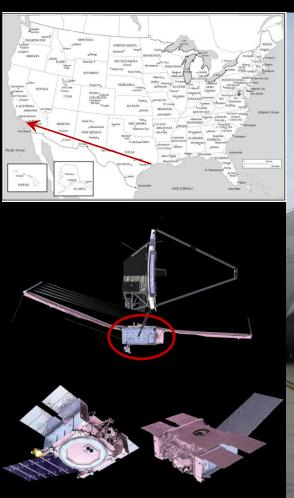


1 April 2016

Space simulation testing of the pathfinder telescope structure began during May 2015

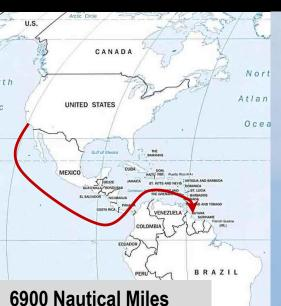


The telescope and instrument module will then be sent to Northrop Grumman Aerospace Systems for integration with the spacecraft bus and sunshield during June 2017





Then ... The JWST will be transported by ship through the Panama Canal to French Guiana for launch during 2018



Approximately 20 days

Roll on roll off transport ship built in the Netherlands by Merwede Shipyards Length 116m

Displacement about 4200 metric tons

Garage deck length 95m (plenty of room for STTARS)

Speed: 15 knots





Space Telescope Transporter for Air Road and Sea (STTARS)

The End (of this presentation)

But

with JWST, we will see the beginning of everything

The first galaxies
The origins of galactic structure
The birth of stars
The creation of planets
and more

٠

.

1 April 2016