Evaluation of Low-Pressure Cold Plasma for Disinfection of ISS Grown Produce and Metallic Instrumentation

Paul E. Hintze

- National Aeronautics and Space Administration, Kennedy Space Center, FL, 32899

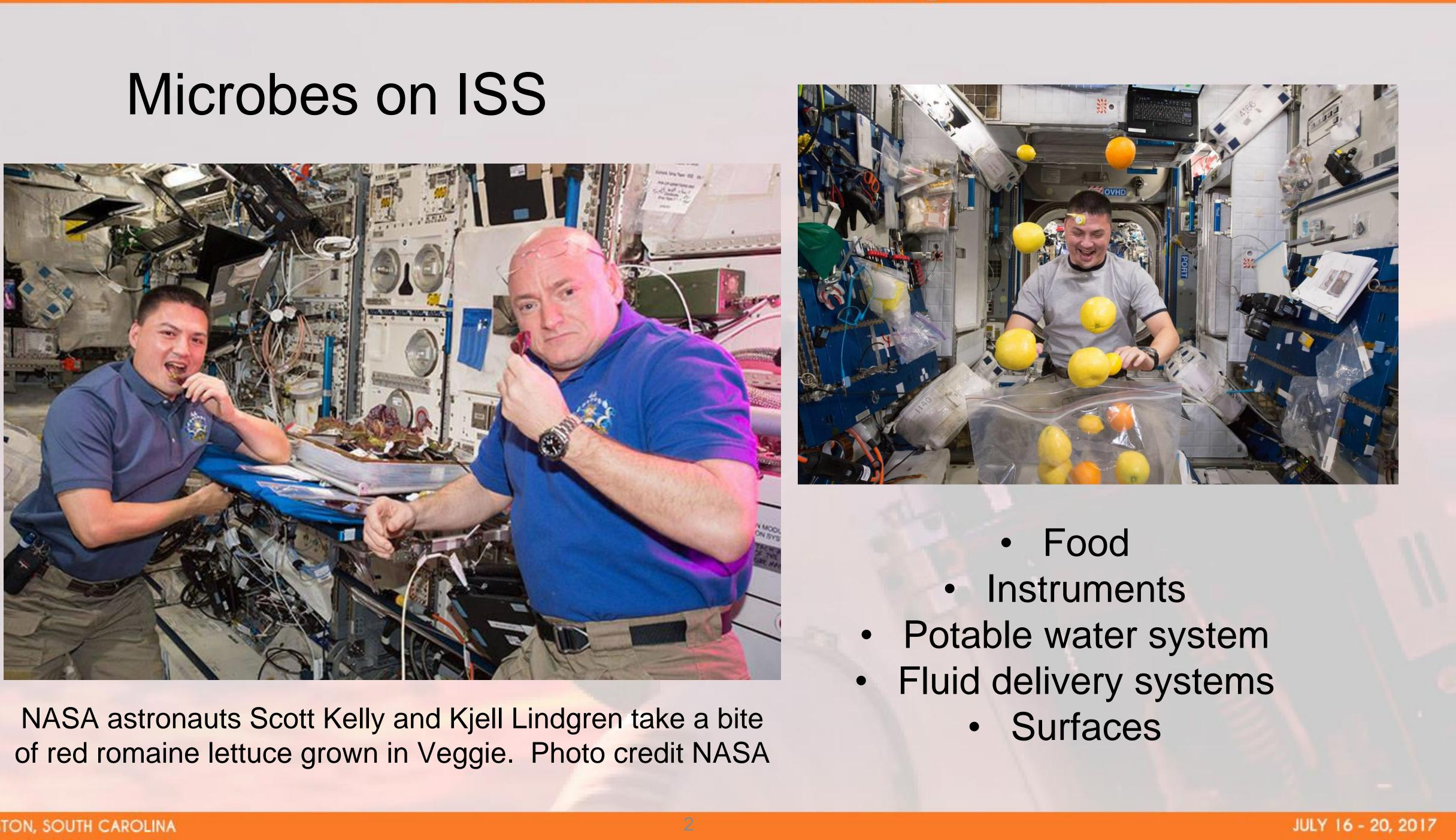
 - Mary E. Hummerick, Phil R. Maloney, Lashelle E. Spencer



Carolina Franco University of Space Research Administration – Kennedy Space Center, FL, 32899

Engineering Services Contract, Kennedy Space Center, FL 32899





Disinfection using plasma

- Kennedy Space Center.
- Relatively new technology being investigated for disinfecting agricultural commodities and medical instruments.
- broad-spectrum antimicrobial activity.
- able to penetrate even the smallest cracks and crevices.

Shown to be effective at precision cleaning aerospace hardware at

Plasma cleaning is a dry, non-thermal process, which can provide

Microgravity compatible since cold plasma uses no liquids and is



Objectives


- Determine plasma conditions, i.e. vacuum any effect on plant tissues.
- Evaluate the efficacy of plasma treatment for produce disinfection.
- Evaluate the efficacy of plasma treatment for utensils and medical supplies.

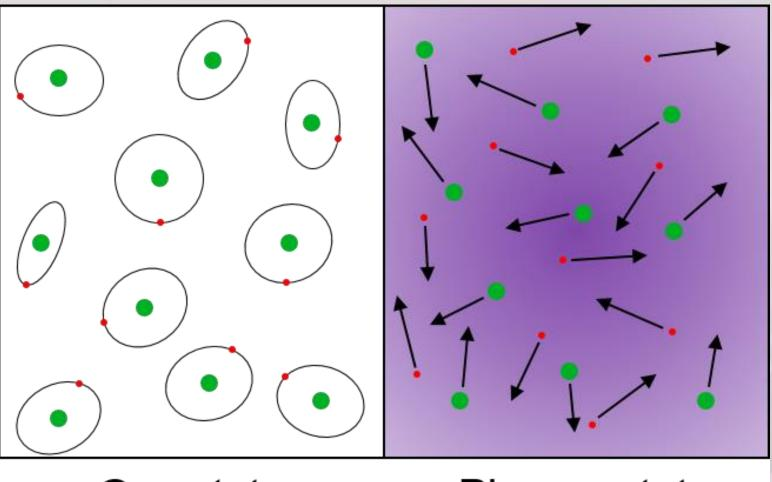
pressure and duration of plasma treatment and

disinfection/sterilization of solid items such as



Background






Gas state

Gas is excited by energy supplied in a vacuum. Reactive species and UV are generated dependent on source gas.

Plasma state

Oxidation of biomolecules Damage to DNA "Sandblasting" effect





Optimization

ltem	Pressure (mbar)	Quantity/Run	Exposure Time (min)
Metallic Coupons	0.10	Up to 10	5, 10, 15, 30, 60
Cherry Tomatoes	0.60 and 0.80	5	5, 10, 15
Radishes	0.80	3	5, 10, 15
Peppers	0.80	2	5, 10, 15
Cabbage	Could not be determined	2	None


 Conditions for metallic coupons were based on previous precision cleaning techniques. Moisture present in the produce required adjustments to the low pressure settings to be able to maintain plasma and the integrity of the item for the duration of testing




Metal Surfaces


- Coupons were inoculated with ~10⁷ Bacillus • pumilus spores or *E. coli* cells per coupon.
- Coupons exposed to plasma at different • exposure times, up to 60 min. Controls were subjected to low pressure only.
- Analysis done by: •
 - ✓ Scanning electron microscopy (SEM) imaging (B. *pumilus*)
 - Calculation of log reduction using Most Probable Number technique (*B. pumilus*)
 - ✓ Plate counts (*E. coli*)

47TH INTERNATIONAL CONFERENCE ON ENVIRONMENTAL SYSTEMS (2)





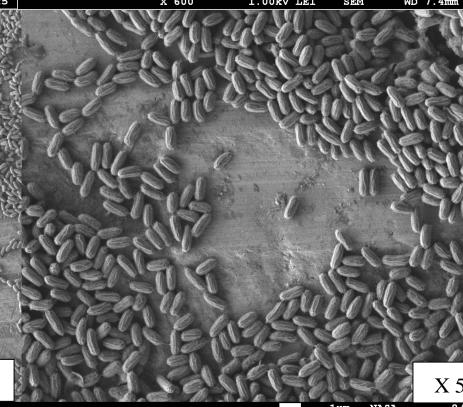
100



131



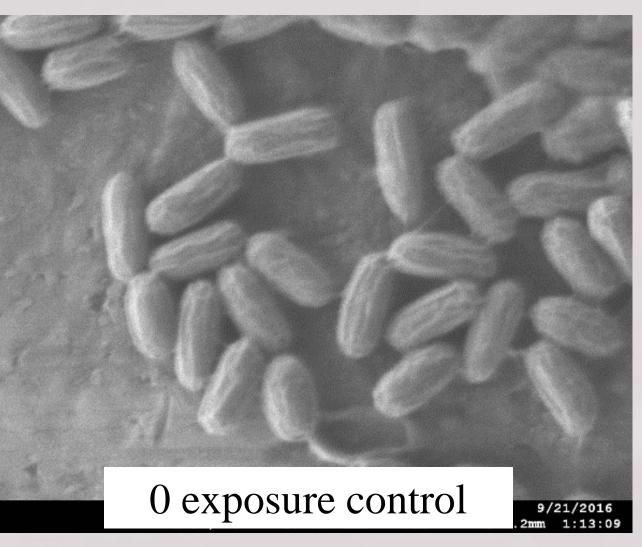


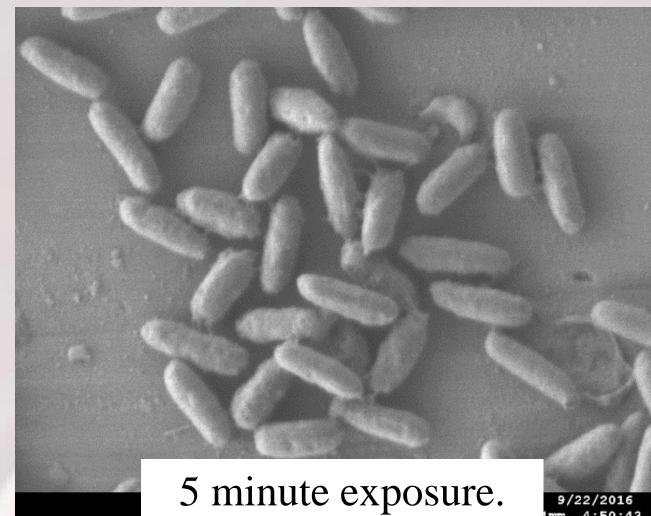


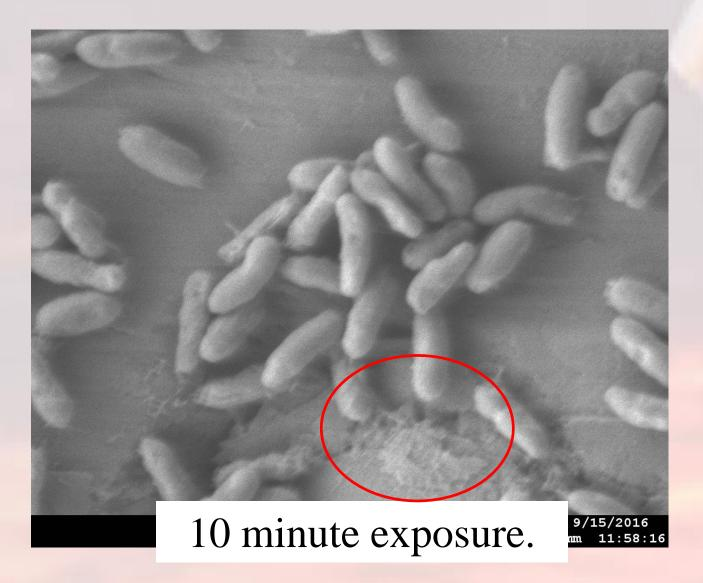
X 1,

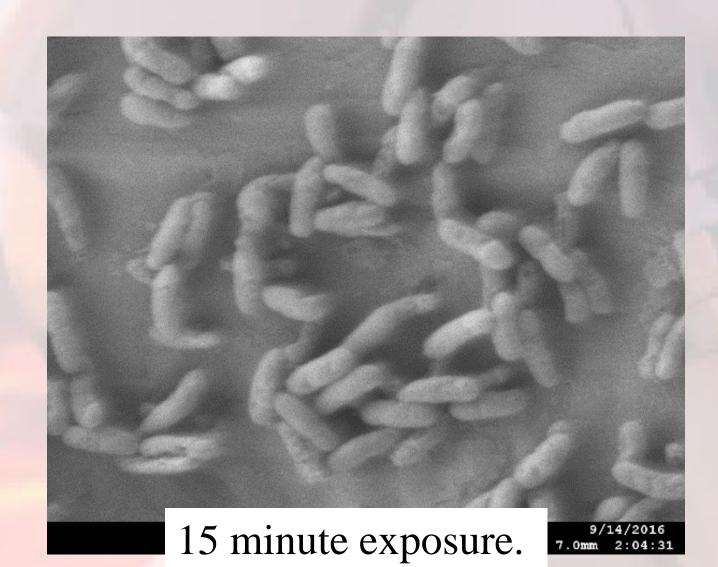


Results (SEM) Plasma treatments









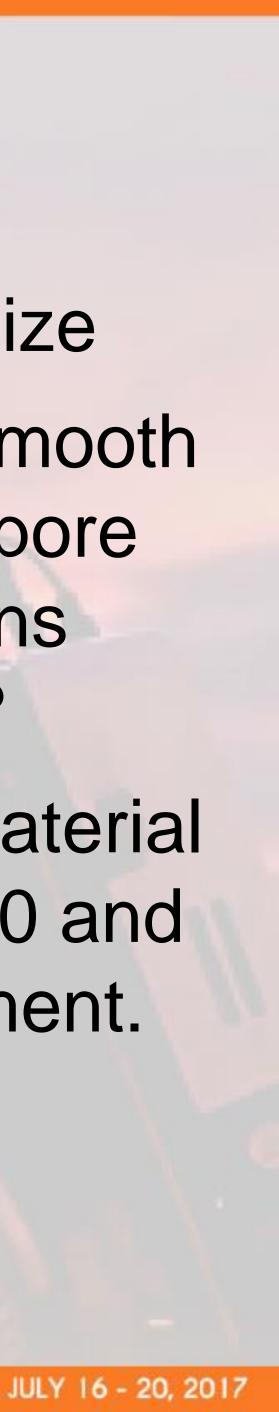
CHARLESTON, SOUTH CAROLINA

9/22/2016 1mm 4:50:43

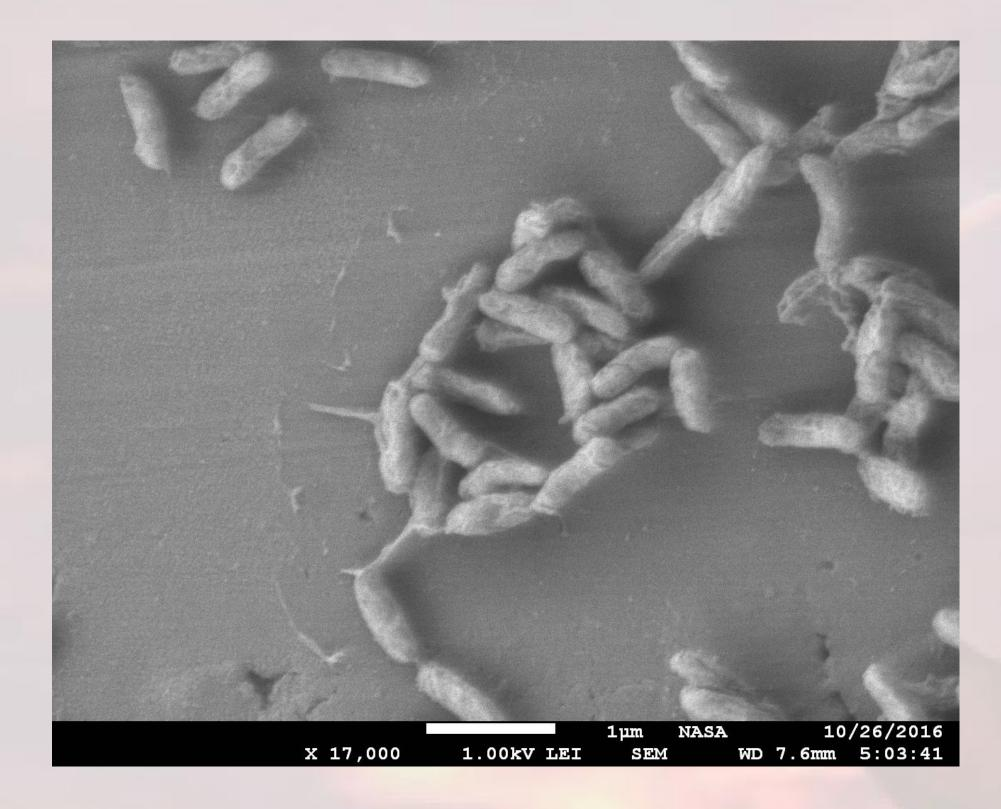
Smaller in size

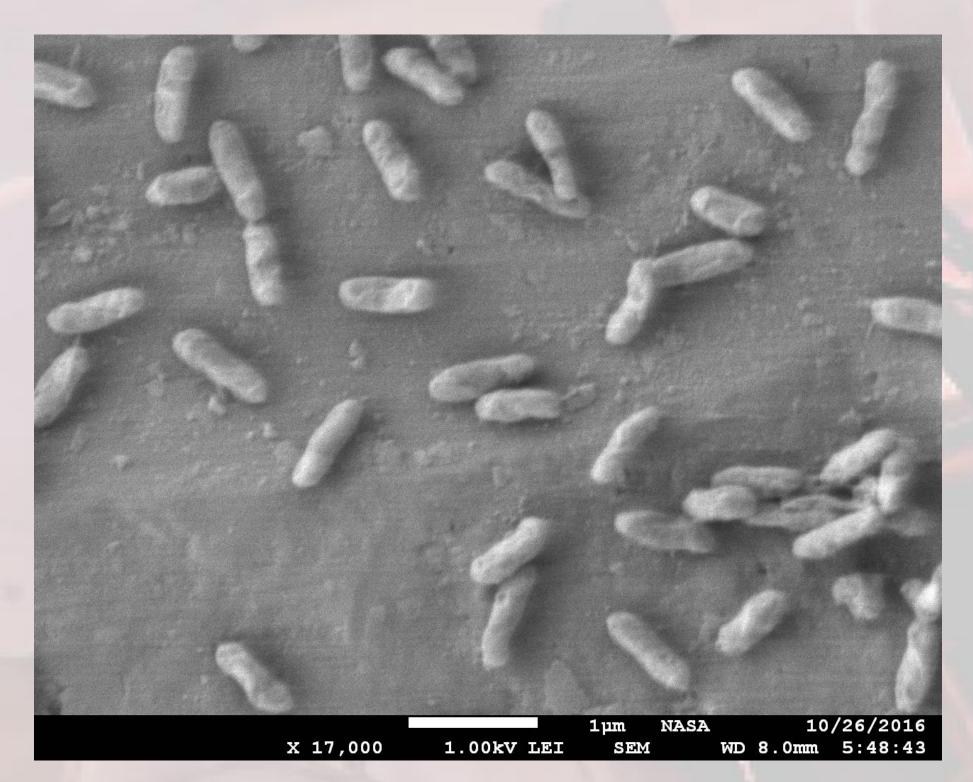
 Surfaces are smooth and pitted. Spore coat proteins affected?

 Extracellular material evident after 10 and 15 min treatment.



30 and 60 minute treatment.







Results. Viability

Maximum log reduction is • achieved with 10 minute treatment for E. coli and B. pumilus **Decimal reduction** value=1.9 minutes for B. pumilus. Treatment time for a single Log_{10} reduction calculated. Theoretically 15 min should reduce~ 7.5 log₁₀ Bacillus spores

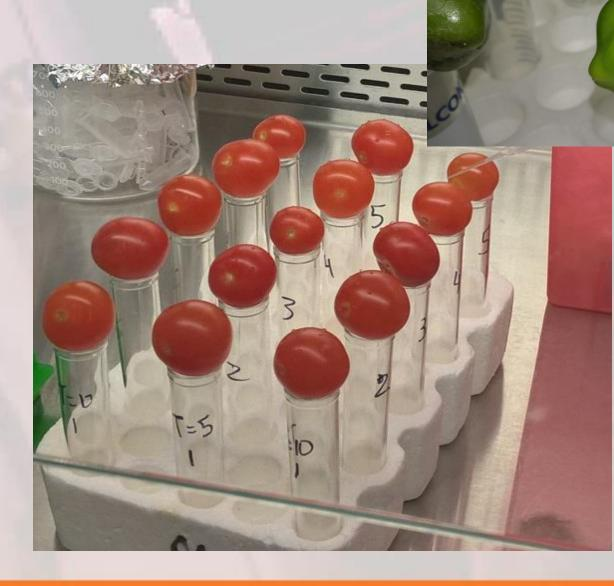
47TH INTERNATIONAL CONFERENCE ON ENVIRONMENTAL SYSTEMS (2)



Produce

- Produce grown in controlled environment chambers at KSC.
- Selected candidate crops for Veggie VPU.
- Inoculated with ~ $10^7 E$. coli cells/piece. •
- Exposure times tested were 0 (low pressure for 15) • min),5, 10 and 15 minutes.
- Analysis done by:
 - calculation of bacteria log reduction using plate counts
- No changes in temperature were observed when moisture was not present.
- Freezing or tissue damage was detected when water was present.








2.0

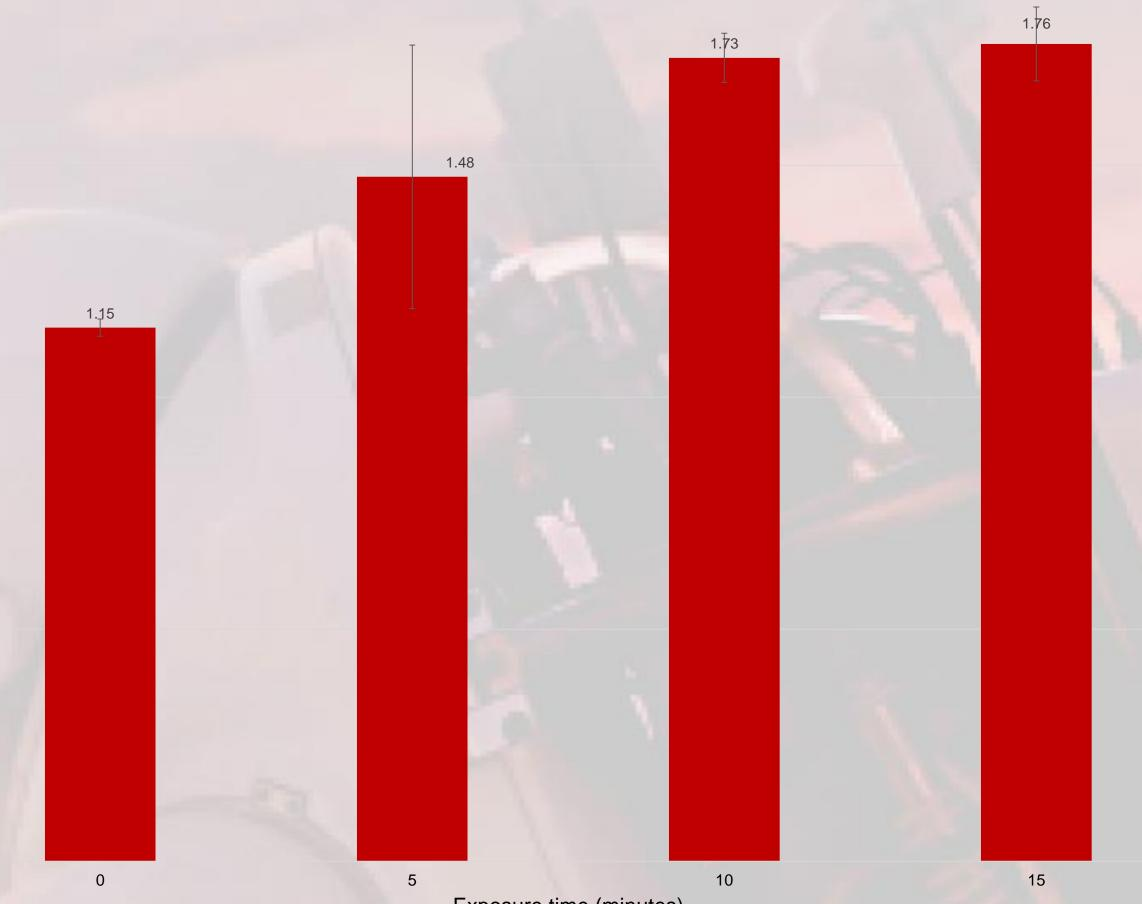
RADISHES

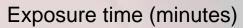
Did not present any damage that could lead to test failing



CHARLESTON, SOUTH CAROLINA

E. coli reduction on Radish







2.0

PEPPERS

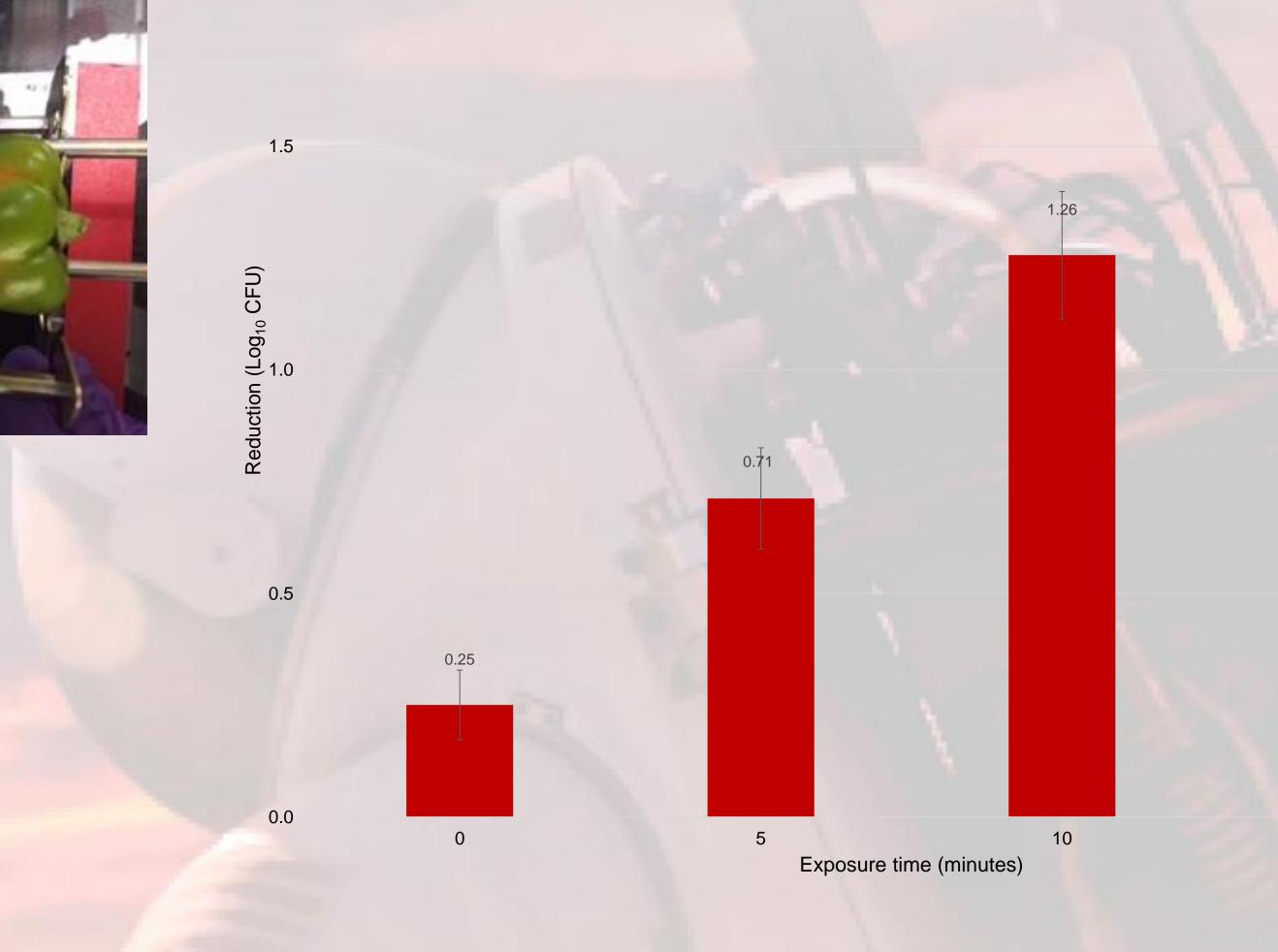
Open peppers could lead to test failure and skin damage





CHARLESTON, SOUTH CAROLINA

E. coli reduction on Pepper



15



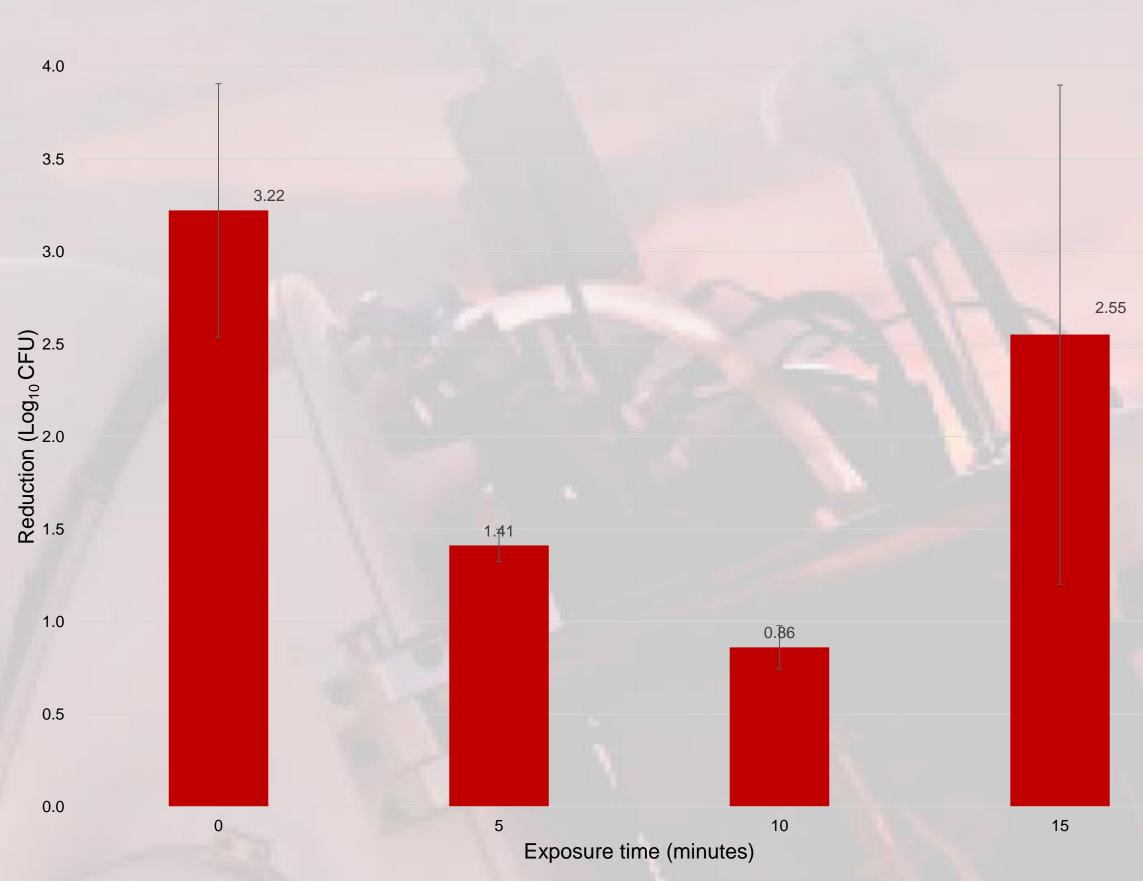
1.02

TOMATOES

 If tomato was very ripe and water detected through removed stalk considerable damage was observed



E. coli reduction on Tomato





CHINESE CABBAGE

- ✓ Failed due to water content
- ✓ Significant tissue damage

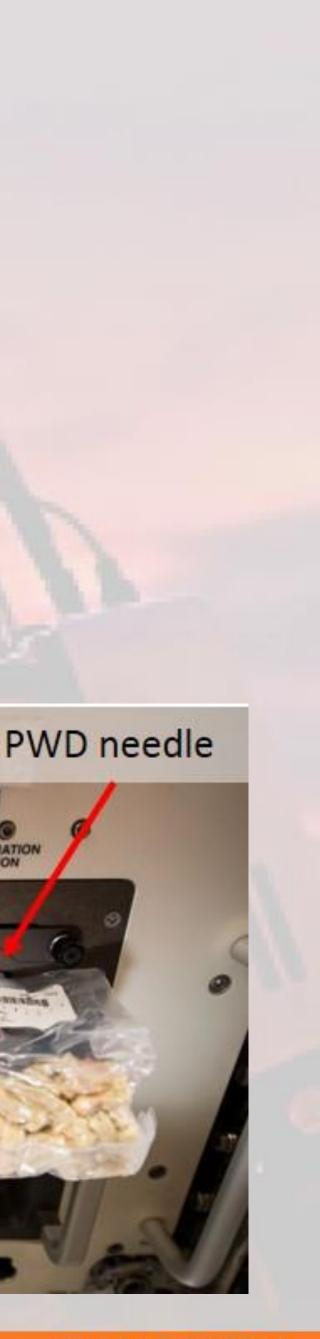


Potable Water Dispenser (PWD) Needle

- Successfully disinfected a piece of spaceflight hardware, the Potable Water Dispenser (PWD) needle that is used on the International Space Station (ISS). The needle is used by astronauts to rehydrate food packaging.
- The PWD needle was inoculated with a challenge organism inside the body of the needle and disinfected with cold plasma.



REHYDRATION



Conclusions

- on solid surfaces (>5.5 log reduction) within 10 minutes of exposure time.
- Treatment was less effective on reducing E. coli on produce.
- Low pressure cold plasma can effect plant tissues i.e. quality.

Plasma is effective in killing spores of B. pumilus and E. coli cells



Future work

- Test efficacy of process on solid items inoculated with the fungus Aspergillus • niger.
- Test sterilization of a variety of solid items inoculated with both test organisms.
 - ISS Potable water dispenser needle
 - Medical tools (ex. Hemostat, scalpel)
 - Plastic 3-D printed items



Acknowledgements:

- Steve Parks, KSC
- Lawrence Koss, KSC •
- Devin Lanz, KSC •
- Grace Douglas, JSC
- Cherie Oubre, JSC
- Sarah Foster, JSC

Questions?

