





TAIRS RESER

# Mission Design for Deep Space CubeSats



C. Scott Richey - Division Chief Mission Design Center <u>charles.s.richey@nasa.gov</u>

Butler Hine – Chief Technologist for Engineering <a href="mailto:butler.p.hine@nasa.gov">butler.p.hine@nasa.gov</a>







### NASA Ames' CubeSat Missions

### NASA Ames has the oldest NASA effort in CubeSats

- Peer-review Science with its CubeSat Missions since 2006
- 21 Mission flown (31 CubeSats) or in active development
- Deployed NASA's first 1U and 3U CubeSats from ISS (2012, '14)
- Developed the first CubeSat Science Swarms (Oct 2015, '16)
- Developing the first Beyond LEO Bio-nanosat (Biosentinal 2018)

### Ames CubeSats have been supporting the goals of:

- Space Biology Science,
- Swarm Science, and
- Technology Development.

10/30/2017







**Domain:** Low Earth Orbit

**Current State-of-the-Practice** 

**Deployment:** Secondary Payload

Hosted Payload

ISS

**Lifetime:** Weeks to Years (limited by orbital altitude)

**Trajectory:** Passive

**Differential Drag** 

Propulsion (in development but not yet routine)

Tracking: GPS

Transponders (in development)

**Communications:** UHF, S-band and X-band

Networked (Iridium, GlobalStar) (in development)

Optical (in development)

**Applications:** Education

Technology Demonstrations/Maturation

Space Biology/Life Sciences

Earth Science

6/11/15








### The Future Need

- Solar and space physics, Earth science and applications from space— Exploration of Earth's atmospheric boundary region. CubeSats are uniquely suited because of their expendability to explore the scientific processes that shape the upper atmospheric boundary using short-lifetime, low-altitude orbits.
- Earth science and applications from space—Multi-point, high temporal resolution of Earth processes. Satellite constellations in low Earth orbit could provide both global and diurnal observations of Earth processes that vary throughout the day, such as severe storms, and are currently under-sampled by Sun-synchronous observatories.
- Planetary science—In situ investigation of the physical and chemical properties of planetary surfaces or atmospheres. Deployable (daughter-ship) CubeSats could expand the scope of the motherships with complementary science or site exploration.
- Astronomy and astrophysics, solar and space physics—Low-frequency radio science. Interferometers made of CubeSats could explore the local space environment and also galactic and extragalactic sources with spatial resolution in ways not accessible from Earth.
- Biological and physical sciences in space—Investigate the survival and adaptation of organisms to space. CubeSats offer a platform to understand the effects of the environment encountered in deep space, such as microgravity and high levels of radiation.



Committee on Achieving Science Goals with CubeSats; Space Studies Board; Division on Engineering and Physical Sciences; National Academies of Sciences, Engineering, and Medicine, 2016, Committee Chair: Thomas Zurbuchen

The 2016 NAS/SSB report describes example science application areas for CubeSat-class missions.







# Challenges of Deep Space Applications

The Deep Space environment can be much more challenging than LEO in terms of:

Radiation

Thermal

**Deep Space Communications are much more difficult than LEO:** 

Range

Antenna Size

**Transmit Power** 

**Ground Networks** 

**Power:** Spacecraft are physically small, so require large area/mass SA

**Deep Space Missions frequently require active trajectory control:** 

Propulsion needed either: (1) to maintain the desired science orbit, or

(2) to get from the secondary payload drop-off to the desired destination

Use of propulsion implies: (1) tracking

(2) orbit determination

(3) scheduled communications passes, and

(4) maneuver planning and execution

**Deployment:** Hosted payload accommodation to destination

Transit from secondary payload drop-off to desired trajectory

Lots of impulsive dV or Low Thrust (high transit time in radiation belts)

6/11/15







# Challenges of Deep Space Applications

The low-cost LEO CubeSat operations model does not apply to Deep Space





Deep Space mission operations do not change based on the size or cost of the spacecraft!

6/11/15







# Mothership Concept

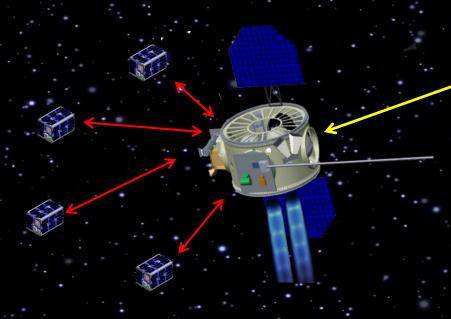
A larger spacecraft carries the CubeSats to their destination orbit, deploys them, and then supplies communications relay functions to Earth:

Propulsion is only required to maintain trajectory, not get them there

Communications becomes short range to the mothership

Less communications power results in smaller solar arrays

Relative navigation between CubeSats and Mothership









### Mission Design Center (MDC)

Provide Mission Concept and Spacecraft Design Support for NASA, Academia, other Government agencies.

- Dedicated team of experienced SMEs in all aspects of mission design with the capability to reach out to specialized areas for specific concept requirements.
- Integrated end-to-end mission design and simulation tools with ongoing development efforts to enhance current version and create new tools
- Extensive database of heritage flight hardware, instruments, and mission concepts to leverage for current and future concepts and spacecraft designs.
- Authors of the NASA SSTP State Satellite State of the Art Report imbedded in the concept teams to provide leading edge knowledge of spacecraft technology.
- Collaborative facilities and software tools which enhance the cooperative design environment of the MDC.
- Rapid prototyping capability with the Ames Space Shop (3D printing, CNC, laser cutting, etching, Raspberry Pi, Arduino, and other prototyping tools and systems.







# MDC provides comprehensive integrated end-to-end mission design to win proposals

**PI Concept Development** 

**Science Instrument Development** 

**Technology Development** 



**Geographic Region Coverage** 

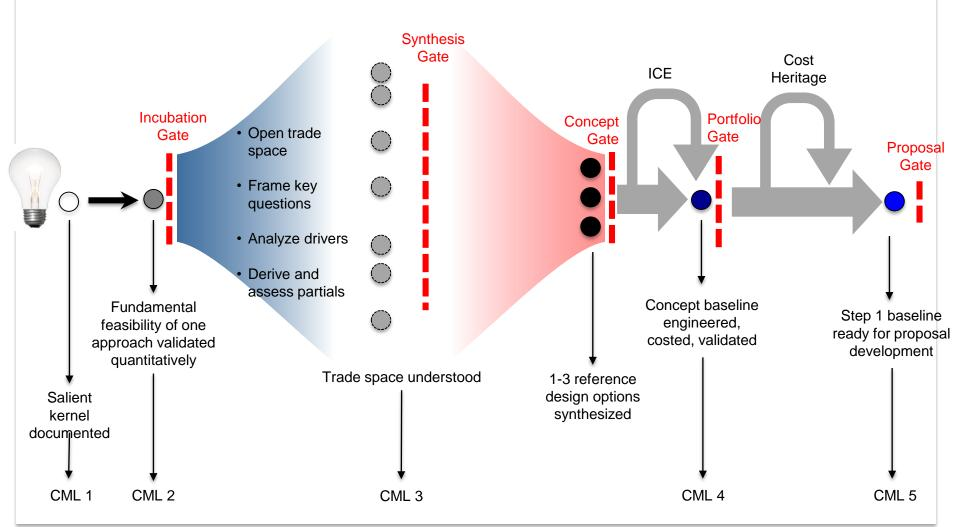
**Swarm Formation & Communications** 







## Ames' MDC supports concepts throughout development process









# Proposal and Project Development Support



The MDC develops marketing material for concepts through standard products and services

Feasibility Evaluation - for quick decision-making
Conceptual Whitepaper - key technical considerations
Technical Proposal – lays out credible solutions

MDC is also a shared, prioritized resource for all projects at any development phase.

Almost all spaceflight concepts are supported by the MDC at some point in planning or implementation

LCROSS, LADEE, IRIS, O/OREOS, TES 1-6, BioSentinel, NLAS, and other projects have all received MDC support

Concepts to Flight

MDC Supports Missions from Proposal to Operations





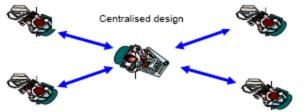


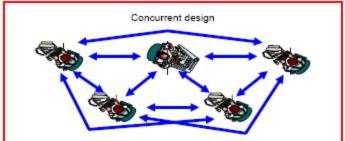
# **Concurrent Engineering**



# The ARC Mission Design Center is a concurrent engineering facility

- "War Room" environment for design teams
- Similar to Team X (JPL), COMPASS (GRC), MDL (GSFC), MDF (ESA), and several in industry, such as CIEL (Boeing)
- Uses small multi-disciplinary core team augmented with support from other specific subject matter experts





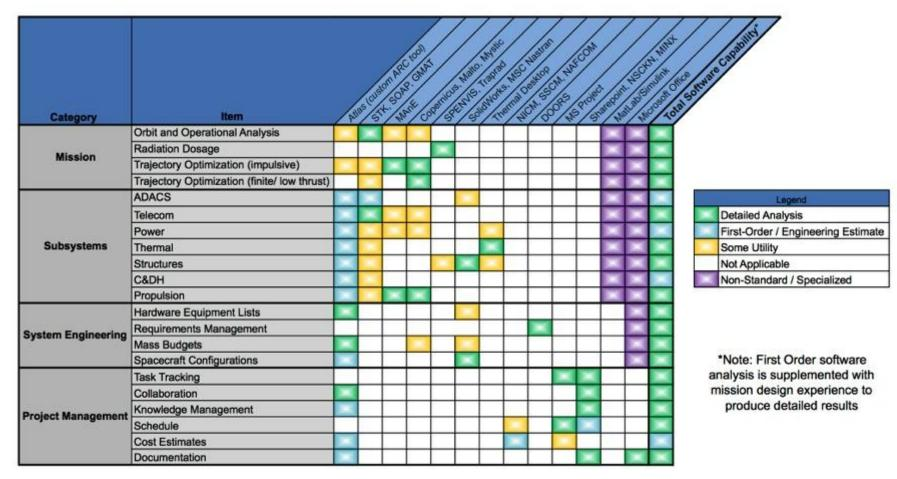
# **Leverage IT Product Development to Space Mission Design**

- Searchable database of previous mission designs
- Database of COTS hardware components and characteristics – Small Sat State of the Art Report
- Custom-built and commercial software tools comprise an Integrated Concurrent Engineering (ICE) environment









Ongoing Development is Focused on Providing High Fidelity
Day-in-the-life Mission Simulations







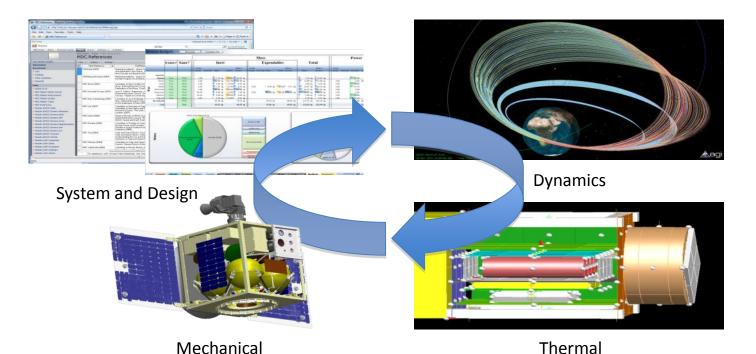
### Integrated Design & Simulation Tools

#### **Current Toolsets**

- Atlas and ICEicle Internal integrated concurrent engineering
- SharePoint Database, project storage
- STK / SOAP Trajectories, coverage
- Solidworks CAD, Mechanical Designs
- Matlab/Simulink GNC / ADCS modeling and analysis
- Thermal Desktop Thermal Analysis
- MSC Nastran FEA modeling

#### **Toolsets in Progress**

- Generation of xTEDS from database designs
- Integration of plug-and-play software into mission modeling
- Autocode of ConOps software
- Full simulation based design validation
- Autocoded control software

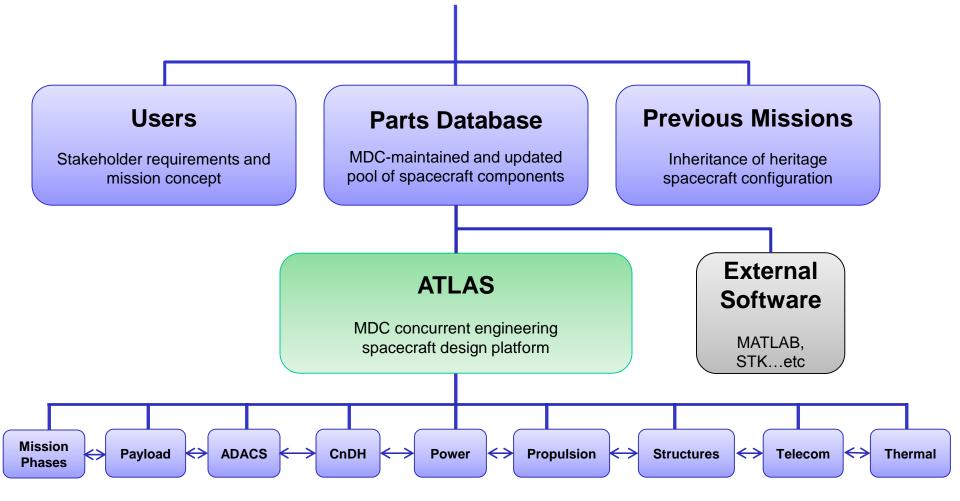






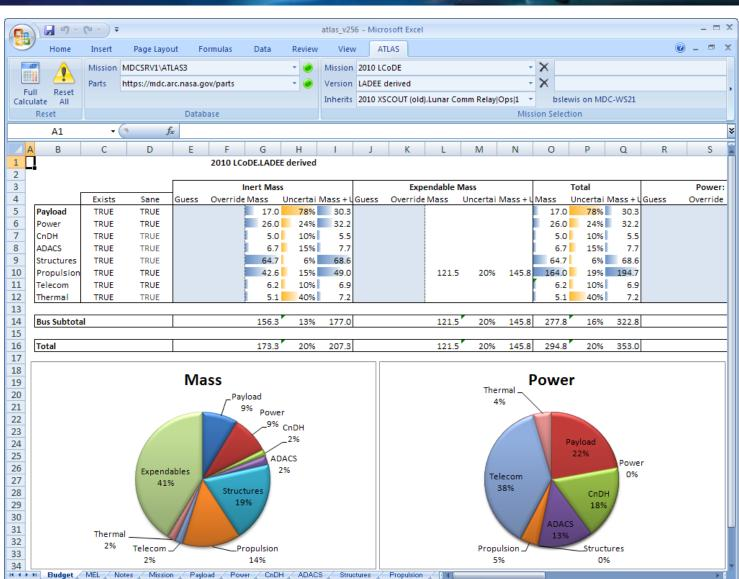


### Atlas Architecture





Calculate




III II II 100% (-)








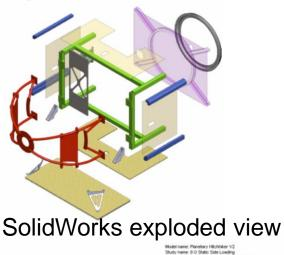
# Example: Spacecraft modeling and analysis



SolidWorks CAD model



Thermal Desktop model



Model name: Planetary Hitchhilder V2
Study name: 8 of Static Static Longing
Controls: Automatic of Static Static Longing
Controls: Automatic of Static Static Longing
Controls: Automatic of Static Static of Static of

SolidWorks Finite Element Analysis



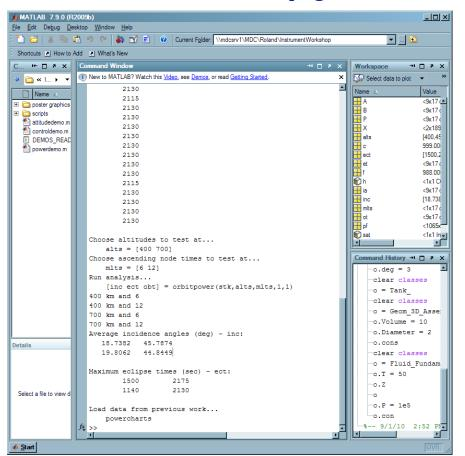


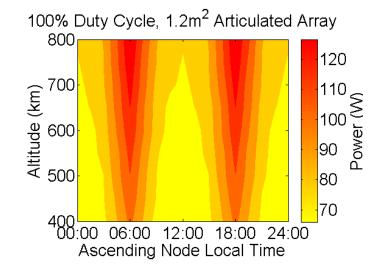


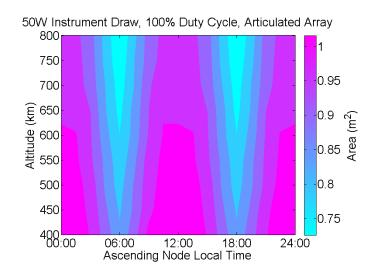
# Example: MATLAB Solar Electric Power Script

### **AGESS Power Analysis**

- MATLAB Attitude and Top Level Parameters
- STK Power and Orbit Propagation







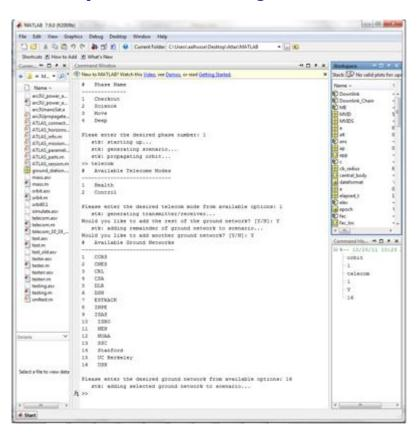





# Example: Atlas-STK Interface

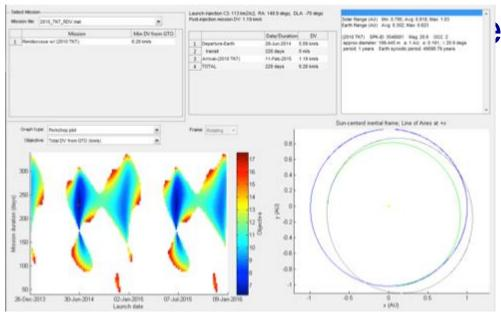
### ATLAS/STK Telecom Add-on:

- Exports ATLAS telecom design rapidly to STK
- Populates ground stations from MDC database
- Allows quick trades between ground networks









Find or concerning 2

Find or concerning 2

Find or concerning 3


Find or concerning 4

Flyby encounter optimizer

Interplanetary trajectory solver for NEOs and planets

### **In-House Trajectory Tools for:**

- Solving patched conic and N-body interplanetary trajectories to NEOs and planets
- Obtaining low-energy transfers to the Moon
- Optimizing flyby encounter characteristics
- Optimizing EP thruster maneuvers and trajectories



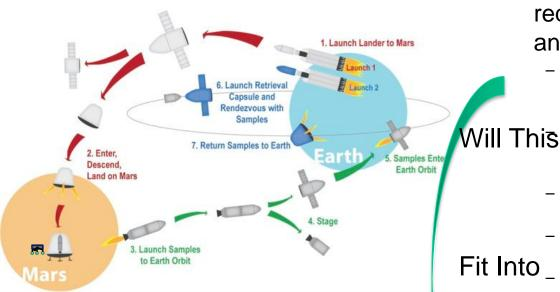
Secondary payload from GTO to the Moon transfer solver







Red Dragon Mars Sample Return Study
How much mass and volume is



Demonstrated that compact and efficient use of emerging commercial capabilities to perform a high priority science mission is feasible.

Capabilities of Mission Design Division used to augment analytical work from other Ames organizations

required for Earth return rocket and related subsystems?

Conduct parametric optimization study for Earth return rocket using in-house computational tool, HAVOC

Determine sensitivity of design to: propellant choice, rocket motor design, staging  $\Delta v$ , aerodynamics, etc.

- Choose baseline design for Earth return rocket
- Perform bottom-up design of Earth return rocket and related subsystems
- Develop solutions for support equipment

### How much mass and volume can Red Dragon deliver to Mars?

- Construct aerodynamic model of Dragon
- Include model of retro-propulsion system
- Compute EDL trajectories from entry interface down to surface
- Use in-house computational tool, TRAJ; commercially available tool, POST
- MARSGRAM atmospheric model
- Determine mass limit for successful EDL

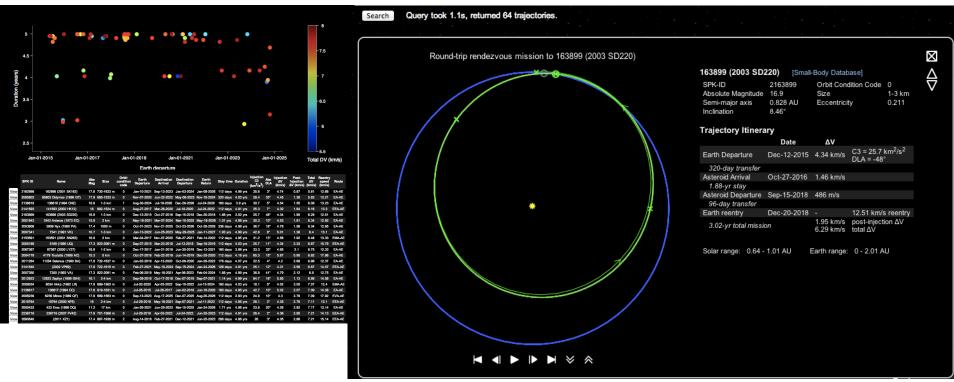
Will This

This?









- Web application for searching and assessing candidate mission trajectories
- Originally developed for internal use
- Now publicly accessible at http://trajbrowser.arc.nasa.gov







