

Nature-Inspired Motivation for Developing Self-healable Electrical Insulation

Tiffany S. Williams, Ph.D. Materials and Structures Division NASA Glenn Research Center Cleveland, OH

March 19, 2018



Examples of Self-healing in Nature

Self-healing vs. regeneration?

"<u>Self-healing</u>" to an engineer: The ability for a material or structure to restore normal functions

Algae recovery in progress: Formation of buds and nanofibrils

Living Things:

- Vertebrates
- Invertebrates
- Plants

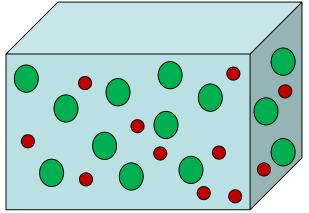




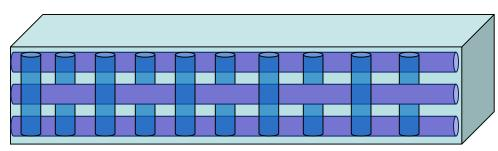
Regeneration in algae

Self-healing Mechanisms in Synthetic Materials

Extrinsic Healing



Embedded microcapsules filled with healing agents that flow and polymerize when cracks are formed.



Microvascular networks filled with healing agents that flow and polymerize when cracks are formed.

Intrinsic "Reversible" Healing



Ionic clusters and other bonds that can break and reform

The number of healing cycles is limited with extrinsic healing approaches



Motivation

- <u>Problem</u>: Polymeric aircraft electrical insulation is highly prone to damage by:
 - Corona discharge at altitude
 - Abrasion and cuts (maintenance)
 - Damage to electrical insulation leads to electrical shorts and/or fires
- **Objective:** To increase aircraft safety and longevity of electrical insulation over state-of-the-art insulation through self-healing

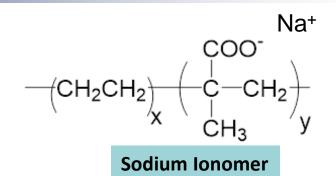
• State-of-the-Art Insulation: Polyimide

- Advantages
 - Good dielectric properties
 - High thermal stability
- Disadvantages
 - Moisture absorbance → Electrical fires





- Manufactured by DuPont.
 Ethylene methacrylic acid copolymer
- Commonly used as packaging materials – puncture resistance
- Previously investigated for impact-related healing.
- Thermal energy from impact believed to be high enough to initiate self-healing
- Ionic crosslinks thermally reversible
- Moisture absorption: < 1.3 % @ 70°C, 85% R.H.




Bullet penetration and healing schematic for intrinsically healable materials

[K. Gordon et. al, Puncture Self-healing Polymers for Aerospace Applications, NASA Langley]

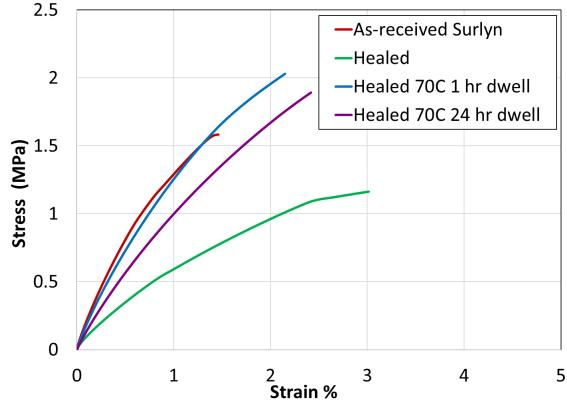


Recovery Strength Assessment









Surlyn film was cut and then heated to induce healing.

1st healing cycle → Only 67% recovery w/o additional heating

Elevated heating after mending is believed to activate ionic crosslinks.

Achieved 90-97% recovery when samples were dwelled at 70°C.

[†]Trade names and trademarks are used in this report for identification only. Their usage does not constitute an official endorsement, either expressed or implied, by the National Aeronautics and Space Administration.



Dielectric Breakdown: Polyimide vs. Surlyn


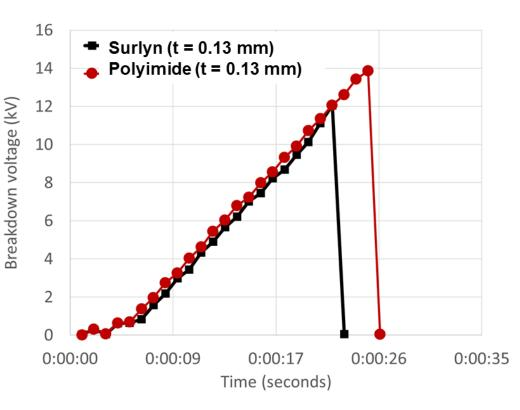


Image of arcing during breakdown.

Sample	Average Breakdown voltage (kV)	Average Dielectric Strength (kV/mm)
Polyimide (t=0.13 mm)	13.9	106.9
Surlyn (t=0.13 mm)	12.1	93.1

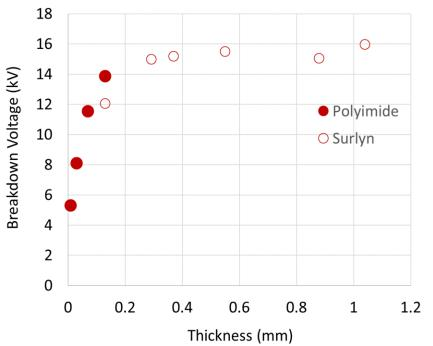
Eaton High Voltage Test Rig Output voltage AC: V_{max} 60 kV Test Environment: Air




⁺Trade names and trademarks are used in this report for identification only. Their usage does not constitute an official endorsement, either expressed or implied, by the National Aeronautics and Space Administration.



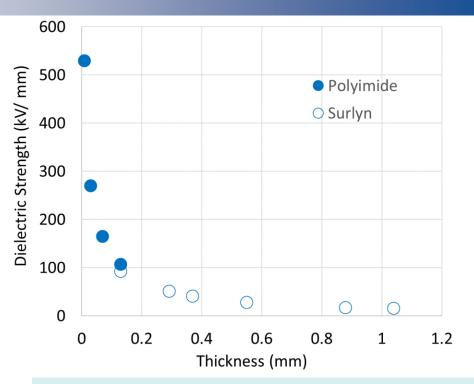
Effect of Thickness on Dielectric Breakdown (Air)



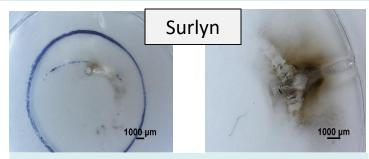
Breakdown voltage increases with increasing thickness.



Punctures (decreasing thickness); charring (increasing thickness)

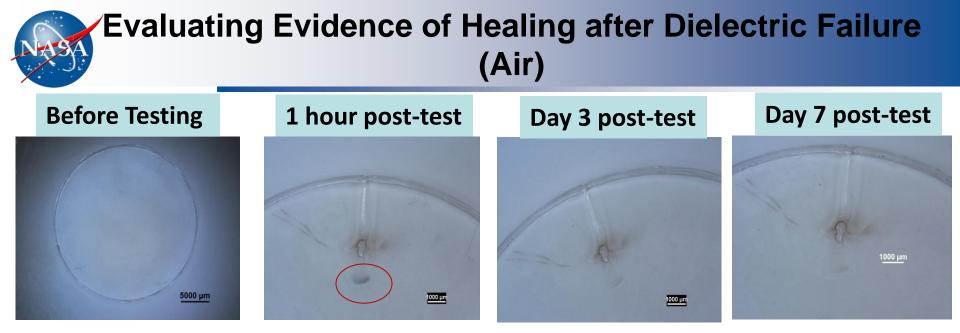


Dielectric strength decreases with increasing thickness.



Puncture damage, but punctures were less noticeable in thicker samples.

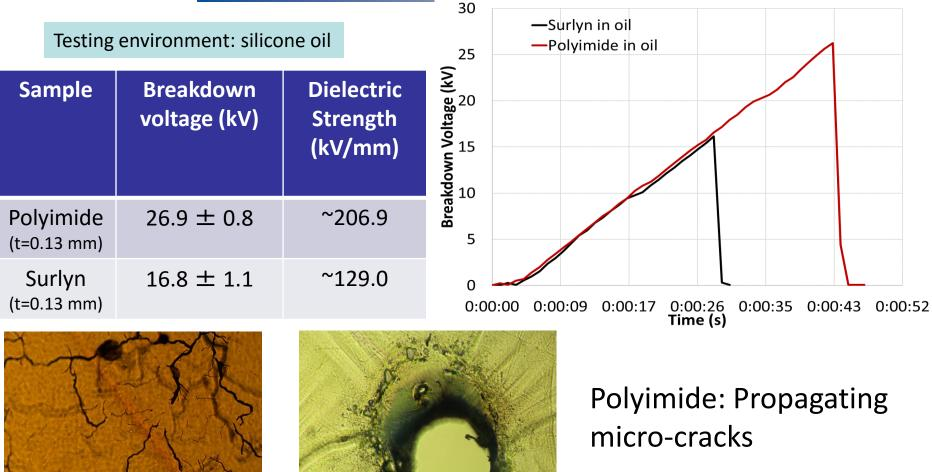
⁺Trade names and trademarks are used in this report for identification only. Their usage does not constitute an official endorsement, either expressed or implied, by the National Aeronautics and Space Administration.



- Samples were dwelled at 70°C for 7 days after testing.
- Surlyn did not show evidence of healing at most severe damage site
- Some discoloration cleared by day 7
- No healing can occur after thermal degradation
- Dielectric testing did not follow after dwelling at 70°C for 7 days because damage was still noticeable



Dielectric Breakdown: Polyimide vs. Surlyn (Oil)



Surlyn: Puncture

Polyimide: Crack propagation; charring

*Trade names and trademarks are used in this report for identification only. Their usage does not constitute an official endorsement, either expressed or implied, by the National Aeronautics and Space Administration.

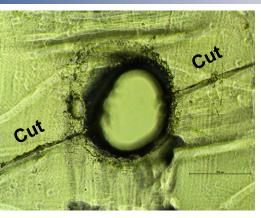
Surlyn: Punctures and


bubbling



Evaluating Evidence of Healing after Mechanical Damage (Oil)

Surlyn was cut and then tested on dielectric rig. Most severe damage site fell along the incision line.





[‡]Trade names and trademarks are used in this report for identification only. Their usage does not constitute an official endorsement, either expressed or implied, by the National Aeronautics and Space Administration.



Conclusions

- Achieving close to full recovery in mechanical strength and dielectric properties is desirable and obtainable through intrinsic healing
- Polyimide films displayed severe charring at V_{max} in air. Surlyn showed some evidence of reversible damage at breakdown voltage.
- Damage induced by cuts and abrasions demonstrated healing. At least 90% recovery in dielectric strength and mechanical properties following healing.
- Damage caused by thermal degradation due to dielectric failure is irreversible.

Future Work:

- Define healing and test conditions following exposure to voltage
- Determine the effect of processing temperature on dielectric strength stability in physically cross-linked materials
- Evaluate dielectric strength recovery following multiple healing cycles



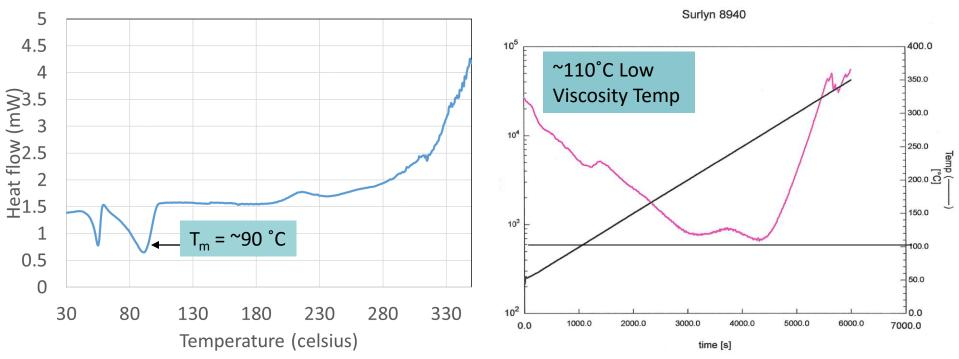
- Funding Program: Convergent Aeronautics Solutions (CAS) Program
- NASA Internship Program
 - Paula Mensah (NASA Undergraduate Scholarship)
 - Jeremy Walker (NASA Graduate Student Intern Program)



QUESTIONS?



Film Processing



Surlyn films were processed by using a hot press at 115 °C for 1.5 hrs.