

Biosensor Integration Development ExMC/Canadian Space Agency Collaboration

M. Krihak¹, S. Wolfe², A. Lindsey², C. Middour³, W. Toscano², S. Winther⁴, N. Marker⁵, and T. Shaw²

¹Universities Space Research Association, NASA Ames Research Center, Moffett Field, CA ²NASA Ames Research Center, Moffett Field, CA ³Millennium Engineering and Integration Co, NASA Ames Research Center, Moffett Field, CA ⁴Wyle Laboratories, NASA Ames Research Center, Moffett Field, CA ⁵SGT Inc., NASA Ames Research Center, Moffett Field, CA

2017 NASA Human Research Program Investigators' Workshop

25 January 2017





ExMC/CSA Biosensor Collaboration

- Background
 - Exploration Medical Capability (ExMC) Medical Data Architecture (MDA) Project objectives
 - Canadian Space Agency (CSA) collaboration objectives
- MDA System CSA Astroskin Integration
 - Astroskin overview
 - Astroskin configuration
 - Integration approach
- Summary & FY17 Next Steps



Exploration Medical Capability (ExMC) Risk & Gaps

ExMC Element Risk:

Risk of Adverse Health Outcomes & Decrements in Performance due to Inflight Medical Conditions

MDA Needs

ExMC Gap Med07: We do not have the capability to comprehensively process medical-relevant information to support medical operations during exploration missions.

ExMC Gap Med13: We do not have the capability to implement medical resources that enhance operational innovation for medical needs.

MDA Goal

The MDA will develop capabilities that support autonomous data collection, and necessary functionality and challenges in executing a self-contained medical system that approaches crew health care delivery without assistance from ground support.



nana Administratio

- The primary objectives of the MDA project are to establish a robust data architecture that:
 - Provides a unified ability to capture, collect, store, access, integrate, and analyze a spectrum of health-related data to create actionable insight and medical process support leading to an Exploration Medical System (EMS)
 - Provides the capability to manage and process medically relevant data from a variety of sources both medical and non-medical

⇒ Establishes interfaces for the integration of hardware and software components

 Enables data retrieval as meaningful information that can inform diagnosis, treatment and health management

Automates data transfers

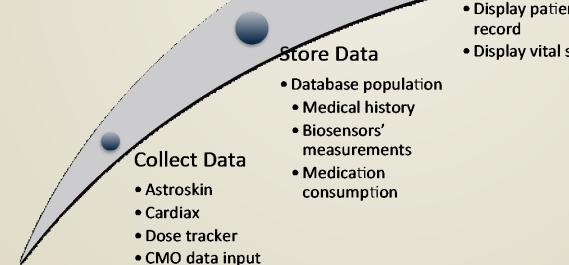
Expands the medical system to enable sophisticated data analytics and clinical decision support capability



Test Bed 1 Overview

Test Bed 1 Objectives

- Demonstrate data flow autonomy
- Establish data architecture foundation
- Develop a scalable data management system
- Utilize modular design and standardized interfaces



Demo

Provide Information

- Display patient medical
- Display vital signs

M. Krihak, PhD



ExMC/CSA Collaboration Objectives

- Establish a mutually beneficial working relationship
- Clinical decision support

Establish interfaces for the integration of CSA analytical tools as identified by the MDA system

- Advance MDA development
 - > Integration of the CSA biosensor tool Astroskin
 - Provides data source for MDA development and helps define integration interfaces for the integration of hardware and software components
- Advance biosensor development
 - Automates data transfers to facilitate streamed data acquisition
 - > Expand Astroskin capabilities and evaluate performance
 - Validate functionality in an operational environment
 - Validate operational feasibility for crew health monitoring & crew fitness evaluations



National Aeronautics and Space Administration

Astronaut BIO-MONITORING SYSTEM



Description

- Wearable garment-based continuous physiological monitoring system, reusable (washable)
- Secure wireless communication
- Physiological events detection & alerts (planned for future version)
- Decision support capabilities (planned for future version)

Sensors (embedded)

- 3-axis accelerometer (activity levels)
- Electrocardiogram (ECG) (3-lead)
 - QRS detection, heart rate, heart rate variability
- Respiration (respiration rate, respiration volume, minute ventilation)
- Oxygen saturation (SpO₂)
- Systolic Blood pressure (calculated)
- Skin temperature

Astroskin Configuration

Current Configuration

inace Administratio

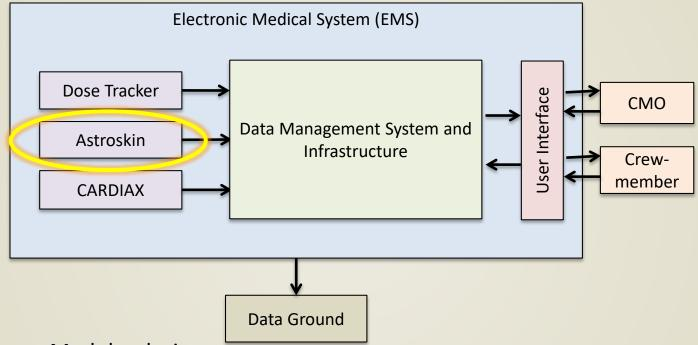
- Data storage contained in a module connected to the worn garment.
- Data is later transferred from the module to a laptop for offline processing, analyses, and viewing.
 - This approach used in the FY16 Human Exploration Research Analog (HERA) study.
 - Limits the ability to monitor biosensor data quickly and provide near real-time feedback to the subjects.

Proposed Configuration

- Collaborate with the Canadian Space Agency (CSA) to develop the appropriate interfaces to capture data in the MDA system.
 - CSA will provide a software application to serialize data and forward to MDA system.
 - NASA Ames Research Center will develop a 'receiver' to decode the data.

Approach facilitates automated data collection from the Astroskin.

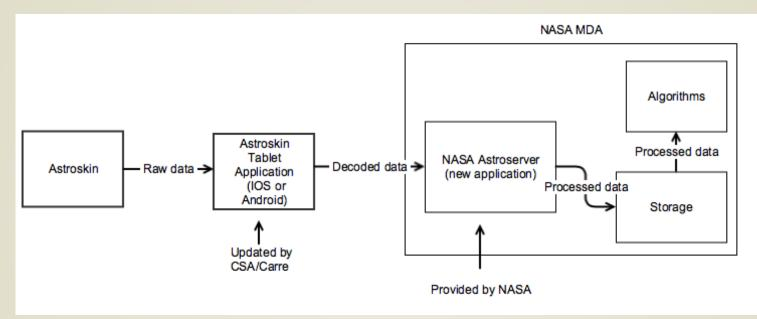
MDA Test Bed 1 Functional Block Diagram



- Modular design
 - Layers allow for organization of code and components
- Subsystems separated by interfaces
 - Drop-in replacements of systems in later versions (upgrades, etc)
- Biosensor device adapters are modular
 - Allows device modules to come and go as directed by the Element

National Aeronautics a Space Administration

Astroskin Data Processing Diagram



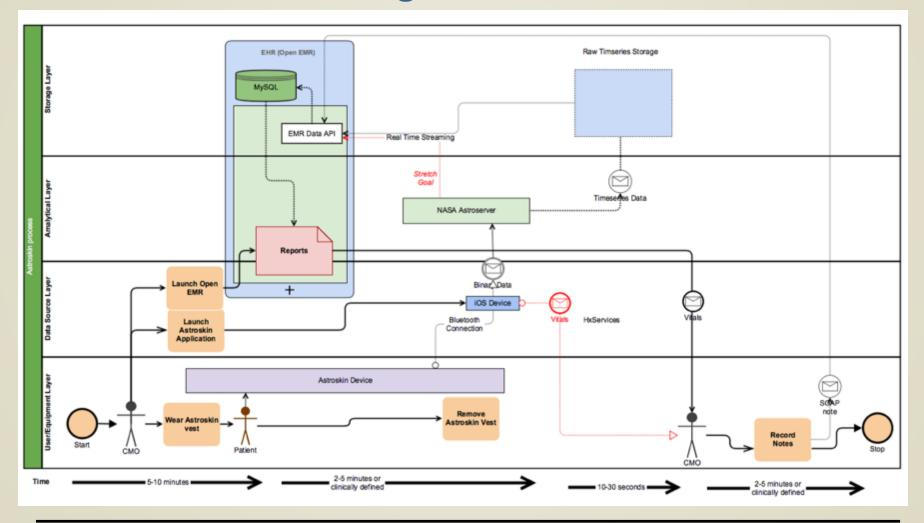
MDA system integration tests with the Astroskin scheduled for FY17

- Purpose of the ExMC/CSA study is to:
 - evaluate Astroskin performance and data receiver system with human participants during physical activities relevant to exploration missions (e.g. exercise)
 - validate functionality in an operational environment
 - validate operational feasibility for crew health monitoring and fitness evaluations

National Aeronautics and Space Administration



Astroskin Process Diagram




Innovations



National Aeronautics and Space Administration

Laboratory Testing Photos





Summary & FY17 Next Steps

- Astroskin Integration
 - CSA developed software app to stream data
 - ExMC developed server to accept and read data from iPad software app
 - Demonstrated feasibility of streaming data
- FY17 Objectives
 - Perform data streaming protocol tests with Astroskin
 - Submit a Step 2 Omnibus proposal for next generation CSA biosensor integration
 - Identify common areas of interest for clinical decision support, and development future collaborative investigations