Medical Risks and Capabilities for Human Exploration Spaceflight

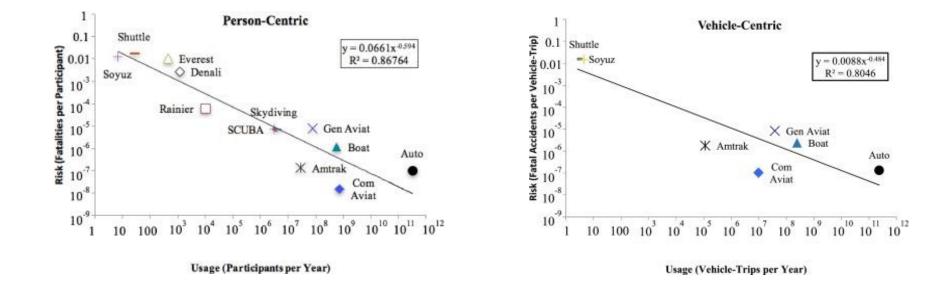
Benjamin Easter, MD, MBA

Assistant Professor Department of Emergency Medicine University of Colorado School of Medicine

Deputy Element Scientist Exploration Medical Capability (ExMC) NASA Human Research Program

Email: benjamin.easter@nasa.gov

Risk of Human Spaceflight



2

Outline

<u>Outline</u>

- Historical spaceflight medical kits/systems
- Historical occurrence of medical conditions
- Upcoming missions and medical challenges
- Medical risk and spaceflight events
- Medical system and technology integration

Objectives

- Describe the key principles of extreme environmental medicine
- Identify the challenges with telemedicine and remote medical support
- Analyze the steps necessary to increase clinical autonomy
- Outline how using systems engineering principles can improve medical system design

Project Mercury





FIGURE 4.1. Mercury medical kits containing items such as antibiotics, decongestants, stimulants, electrode paste, and medications to treat nausea and diarrhea. (Photo courtesy of NASA)



FIGURE 4.2. Mercury medical kit containing items such as saline solution, bandages, stimulants, and decongestants (Photo courtesy of NASA)

Principles of Clinical Medicine for Spaceflight Eds. Barratt, Pool, 2008

4

Gemini and Apollo

TABLE 4.1. Contents of the Gemini VII medical kit [10].

Medication	Indication	Dose	Amount
D-Amphetamine sulfate	Stimulant	5-mg tablets	8
Aspirin-phenacetin- caffeine	Pain	Tablets	16
Cyclizine HCl	Motion sickness	50-mg tablets	8
Diphenoxylate HCl	Diarrhea	2.5-mg tablets	16
Meperidine HCl	Pain	100-mg tablets	4
Methyl cellulose solution	Eye lubricant	15-ml bottle	1
Parenteral cyclizine	Motion sickness	45 mg (0.9-ml injector)	2
Parenteral meperidine HCI	Pain	90 mg (0.9-ml injector)	2
Pseudoephedrine HCI	Decongestant	60-mg tablets	16
Tetracycline HCl	Antibiotic	250-mg coated tablets	16
Triprolidine HCI	Decongestant	2.5-mg tablets	16



FIGURE 4.5. Apollo clinical physiological monitoring kit and emergency medical kit (Photo courtesy of NASA)




FIGURE 4.3. Apollo medical kit containing items such as skin cream, antibiotic ointment, nasal spray, band-aids, and stimulants (Photo courtesy of NASA)



FIGURE 4.4. Apollo Command Module medical kit (Photo courtesy of NASA)



FIGURE 4.6. Apollo emergency medical kit (Photo courtesy of NASA)



Principles of Clinical Medicine for Spaceflight Eds. Barratt, Pool, 2008

Space Shuttle



FIGURE 4.7. Shuttle Orbiter Medical System. Following redesign in 2000, components include Saline Supply Bag, EENT Subpack, IV Administration Subpack, Trauma Subpack, Sharps Container, Drug Subpack, and Airway Subpack (Photo courtesy of NASA)



Principles of Clinical Medicine for Spaceflight Eds. Barratt, Pool, 2008

6

Health and Medical on ISS

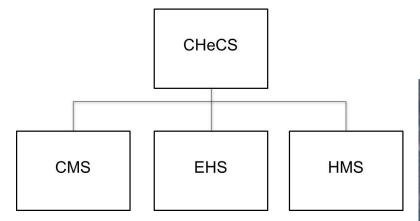




FIGURE 4.8. ISS Health Maintenance System. Components include (from left) defibrillator, Advanced Life Support Pack, Respiratory Support Pack, and Crew Medical Restraint System (Photo courtesy of NASA).



Do we need medicine in spaceflight?

Medical Condition	Events	Medical Condition	Events
Allergic reaction (mild to moderate)	11	Mouth ulcer	9
Ankle sprain/strain	11	Nasal congestion (space adaptation)	389
Back injury	31	Neck injury	9
Back pain (space adaptation)	382	Nose bleed (space adaptation)	6
Barotrauma (ear/sinus block)	31	Otitis externa	3
Choking/obstructed airway	3	Otitis media	3
Constipation (space adaptation)	113	Paresthesias	26
Diarrhea	33	Pharyngitis	11
Elbow sprain/strain	12	Respiratory infection	33
Eye abrasion (foreign body)	70	Shoulder sprain/strain	22
Eye chemical burn	6	Sinusitis	6
Eye infection	5	Skin abrasion	94
Finger dislocation	1	Skin infection	13
Fingernail delamination (EVA)	16	Skin laceration	1
Gastroenteritis	4	Skin rash	94
Headache (CO2 induced)	20	Smoke inhalation	3
Headache (late)	49	Space motion sickness (space adaptation)	325
Headache (space adaptation)	233	Urinary incontinence (space adaptation)	5
Hemorrhoids	2	Urinary retention (space adaptation) – female	5
Herpes Zoster reactivation (shingles)	1	Urinary retention (space adaptation) – male	4
Indigestion	6	Urinary tract infection – female	5
Influenza	1	Urinary tract infection – male	4
Insomnia (space adaptation	299	Visual impairment/increased intracranial pressure (space adaptation)	15
Insomnia (late)	133	Wrist sprain/strain	5
Knee sprain/strain	7		

How is medical care provided in mission?

Live remote guidance









• Live monitoring



Store and forward



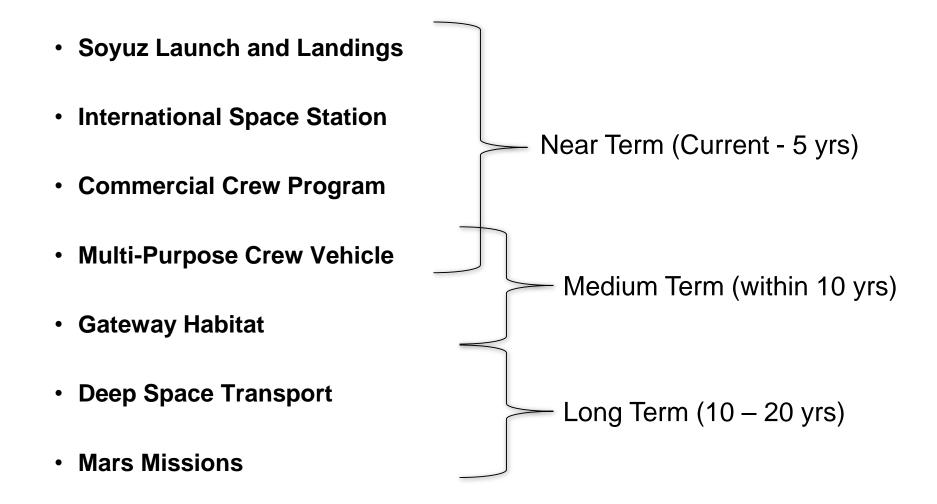






EXPLORATION SPACEFLIGHT

NASA Human Spaceflight Missions



Phase 1: Gateway

Orion

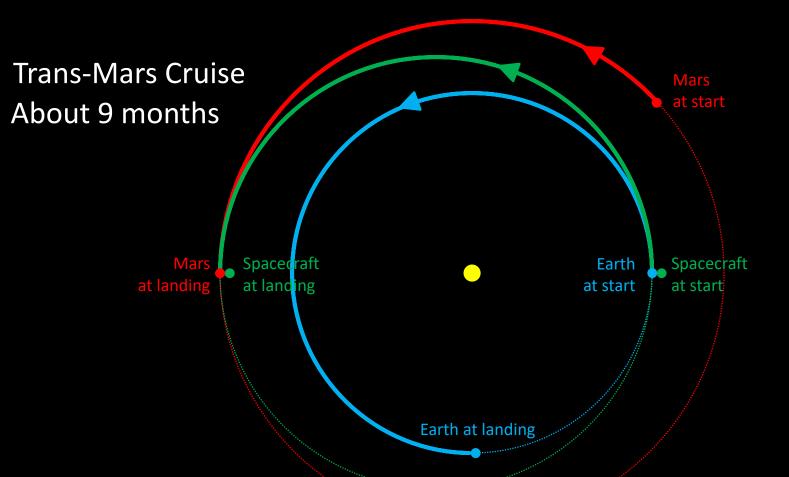
What about Mars?

- 1. Radiation
- 2. Isolation and Confinement
- 3. Altered Gravity Fields
- 4. Hostile/closed environments
- **5. Distance from Earth**

A Mars mission cannot use the current operational medical approach because that approach is dependent on evacuation for delivery of definitive care.



Access to the Deep Space Network for the vehicle may be as limited as 1 hour in a 24 hour period.



A Mars mission cannot use the current operational medical approach because that approach is totally dependent on real-time communication with the ground.

S. Love, E. Nelson, Mars Mission Concept of Operations, Aug 2016

A Mars mission cannot use the current operational medical approach because that approach requires frequent resupply.



A Mars mission cannot use the current operational medical approach because that approach requires significant, continuous ground support.

How do we scope a medical system to meet the needs of a planetary mission that is:

2-3 times as long as any prior mission

>500 times as far as any prior mission

Vehicle is committed after trans-Martian injection?

MEDICAL PROBABILISTIC RISK ANALYSIS

Exploration Medical Conditions

SKIN

Burns secondary to Fire Skin Abrasion Skin Laceration

EYES

Acute Glaucoma Eye Corneal Ulcer Eye Infection Retinal Detachment Eye Abrasion Eye Chemical Burn Eye Penetration

EARS, NOSE, THROAT

Barotrauma (sinus block) Nasal Congestion (SA) Nosebleed (SA) Acute Sinusitis Hearing Loss Otitis Externa Otitis Media Pharyngitis

DENTAL

Abscess Caries Exposed Pulp Tooth Loss Crown Loss Filling Loss

CARDIOVASCULAR

Angina/Myocardial Infarction Atrial Fibrillation / Atrial Flutter Cardiogenic Shock secondary to Myocardial Infarction Hypertension Sudden Cardiac Arrest Traumatic Hypovolemic Shock

GASTROINTESTINAL

Constipation (SA) Abdominal Injury Acute Cholecystitis Acute Diverticulitis Acute Pancreatitis Appendicitis Diarrhea Gastroenteritis Hemorrhoids Indigestion Small Bowel Obstruction

Pulmonary

Choking/Obstructed Airway Respiratory Infection Toxic Exposure: Ammonia Smoke Inhalation Chest Injury

*SA – Space Adaptation

NEUROLOGIC

Space Motion Sickness (SA) Head Injury Seizures Headache Stroke Paresthesia Headache (SA) Neurogenic Shock VIIP (SA)

MUSKULOSKELETAL

Back Pain (SA) Abdominal Wall Hernia Acute Arthritis **Back Injury** Ankle Sprain/Strain Elbow Dislocation Elbow Sprain/Strain **Finger Dislocation** Fingernail Delamination (EVA) Hip Sprain/Strain **Hip/Proximal Femur Fracture** Knee Sprain/Strain Lower Extremity Stress fracture Lumbar Spine Fracture Shoulder Dislocation Shoulder Sprain/Strain Acute Compartment Syndrome **Neck Injury** Wrist Sprain/Strain Wrist Fracture

PSYCHIATRIC

Insomnia (Space Adaptation) Late Insomnia Anxiety Behavioral Emergency Depression

GENITOURINARY

Abnormal Uterine Bleeding Acute Prostatitis Nephrolithiasis Urinary Incontinence (SA) Urinary Retention (SA) Vaginal Yeast Infection

INFECTION

Herpes Zoster (shingles) Influenza Mouth Ulcer Sepsis Skin Infection Urinary Tract Infection

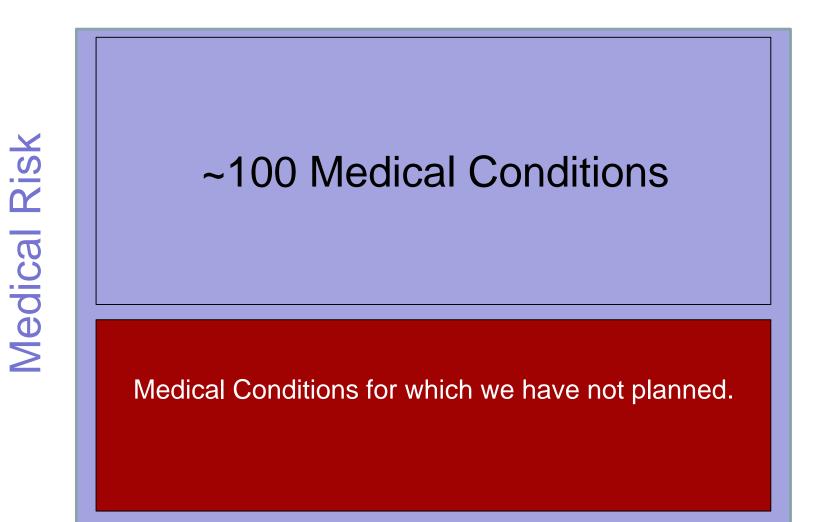
IMMUNE

Allergic Reaction Anaphylaxis Skin Rash Medication Reaction

ENVIRONMENT

Acute Radiation Syndrome Altitude Sickness Decompression Sickness (EVA) Headache (CO2)

Spaceflight Medical Risk



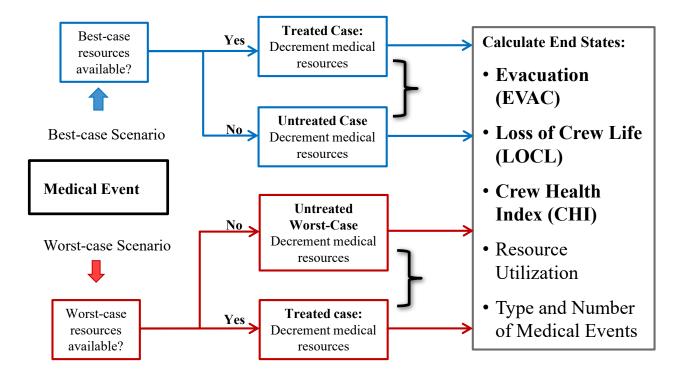
Extrapolating Medical Risk





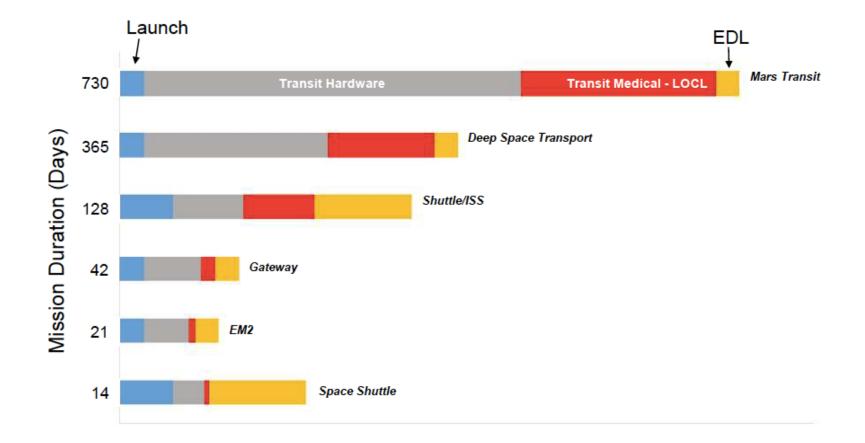
- Lack of single source for data
- Flight data- high internal validity, small volume
- Analog data- Lower validity, higher volume
- Expert opinion

Probabilistic Risk Assessment



Slide courtesy of E Kerstman

Proportion of Mission Risk attributable to Medical

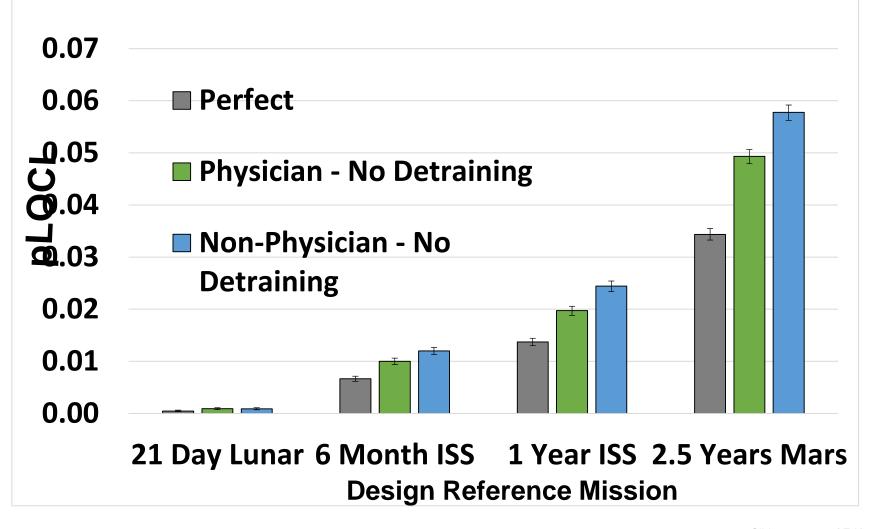


Mission Risk (LOC)

Some IMM Assumptions...


- 1. All diagnoses are 100% accurate.
- 2. All events receive appropriate treatment.
- 3. All meds and equipment are 100% reliable and effective.
- 4. All events respond as they would terrestrially.
- 5. No mistakes in medical procedures (regardless of training)
- 6. Power, water, oxygen unlimited

PRA Estimates of Loss of Crew Life



Slide courtesy of E Kerstman


Proportion of Mission Risk attributable to Medical



Mission Risk (LOC)

lational Aeronautics and Space Administration

ENGINEERING, LIFE SCIENCES, AND HEALTH/MEDICINE SYNERGY IN AEROSPACE HUMAN SYSTEMS INTEGRATION THE ROSETTA STONE PROJECT

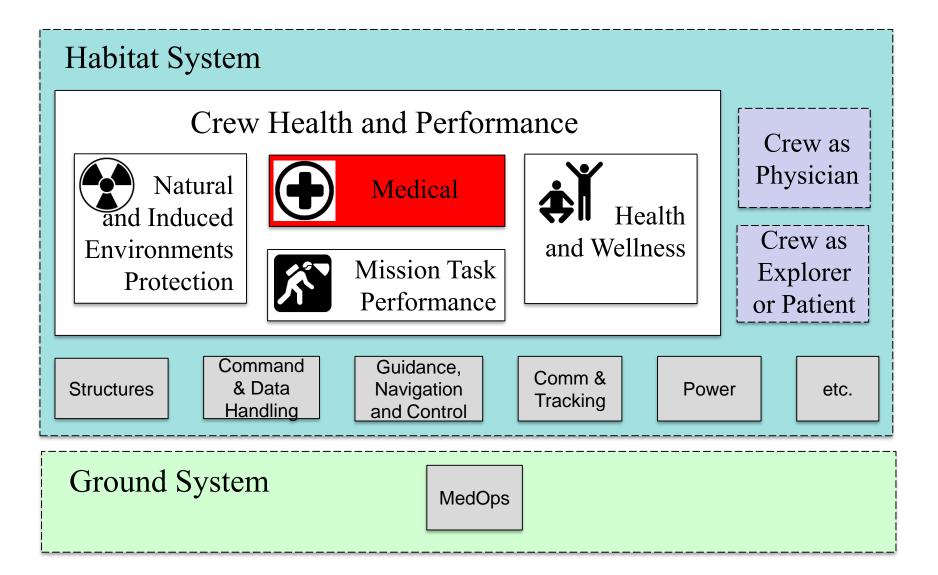


"...[The] assumption has been that risk of vehicle system malfunction far outweighs the risk of human system failure...NASA buys down the risk of failure of the human system through rigorous selection of individuals designed to minimize medical issues and optimize available capability in flight."

NASA SP-2017-0633

CREW HEALTH AND PERFORMANCE SYSTEM

Vehicle/Mission Architecture Integration



Crew Health and Performance System Must...

Protect from environmental hazards

- Radiation protection
- Noise, vibration, CO₂, etc.

Keep healthy crew well

- Exercise
- Other physiological countermeasures
- Food
- Behavioral health

Prevent, diagnose, treat, manage long-term health care

- Data system
 - Medical Data Capture
 - Medical Training
- Medical devices
- Medical supplies

Support crew to accomplish mission tasks

- Procedures
- Training
- User interfaces

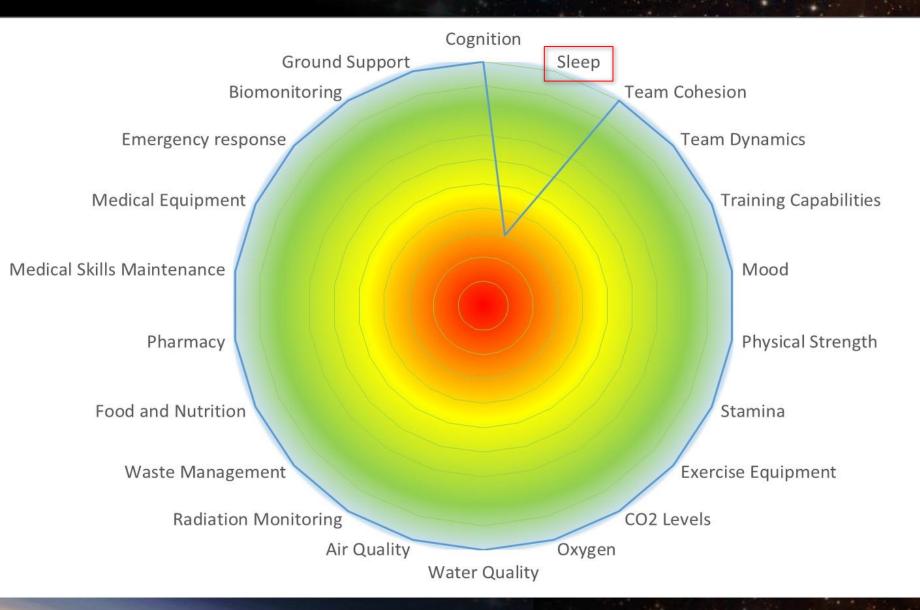








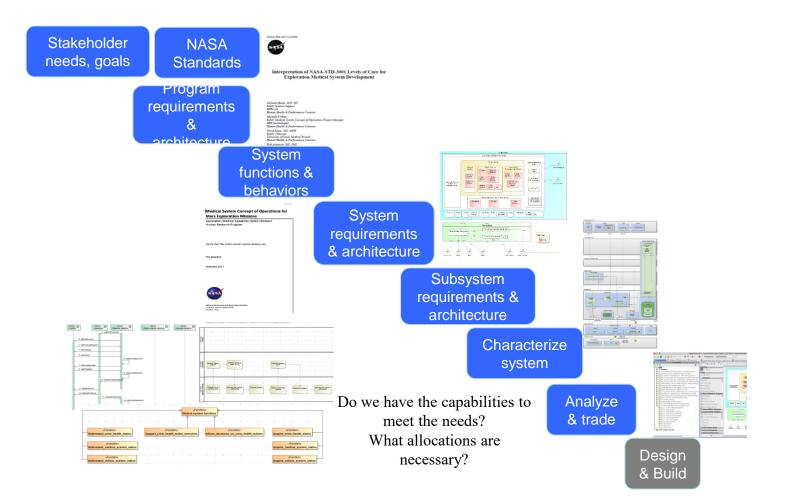
System Performance Threatened by Sleep Deficit



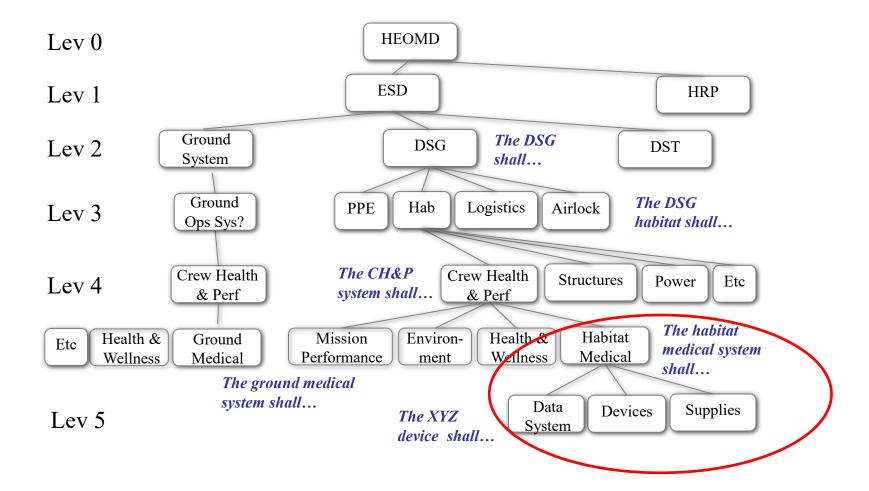
Sleep Deficit Affects Other System Aspects



Translate Medicine to Engineering

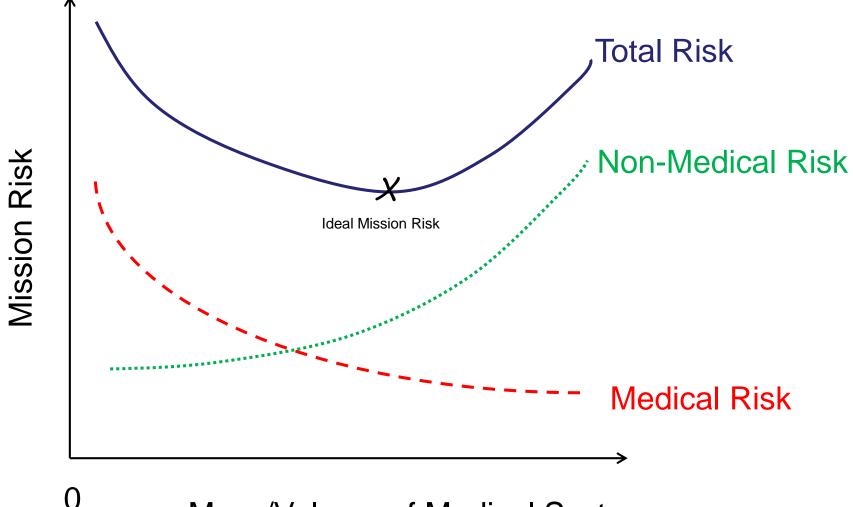


NOT Official – best guess on requirements context



TRADE SPACE ANALYSIS


Medical and Non-medical Risk



Mass/Volume of Medical System

Notional

Medical Systems Engineering



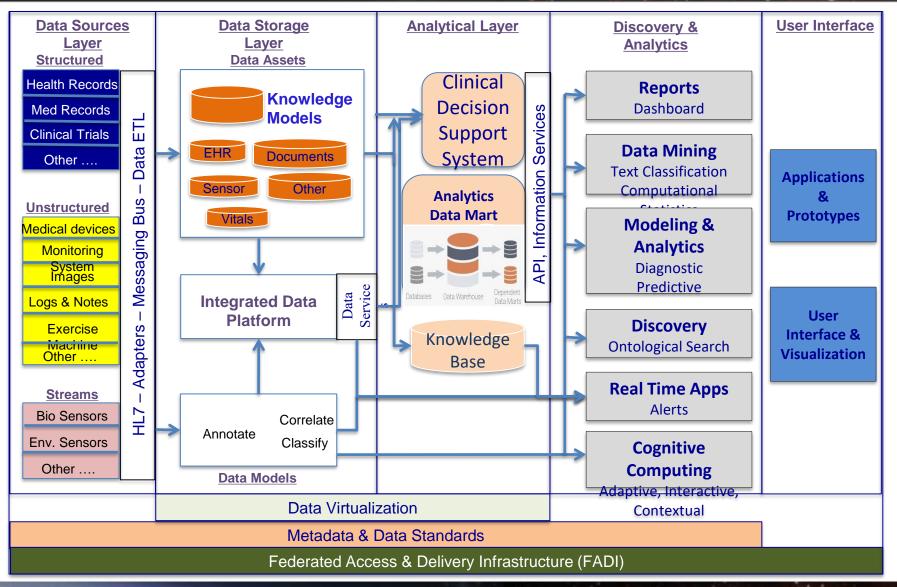
MEDICAL DATA ARCHITECTURE

We're not bringing an Intensive Care Unit but...

These technologies exist today Crew Health and Performance System es: Medical **Behavioral** Pharmacy diates Diagnosis EMR Dashboard Performance Nutrition Sleep Procedures References Laboratory 禹 Training CMO Only Environment Equipment Imaging Inventory **Medical** Phone Home

Notional

Where are we today? MDA



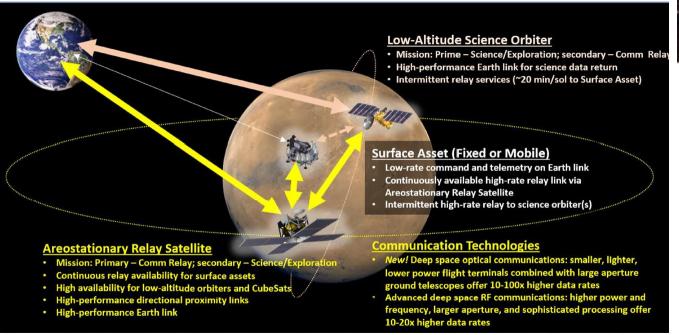


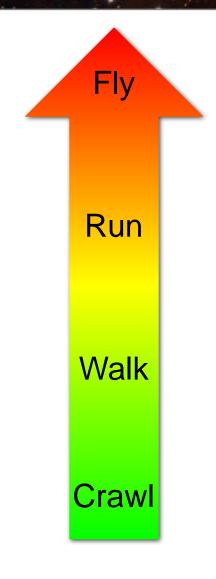
Figure 1. Advanced RF and optical communications technologies combined with using the areostationary orbit offer 100-1000x greater data return from Mars and nearly continuous availability.

	Frequency Band	Maturity	S/C Aperture	S/C Txmt Power	Ground Receiver	Data Rate (@ 2 AU)
Current State-of-the- Art (MRO)	X-band	Operational	3 m	100 W	34 m DSN BWG antenna	1 Mb/s
Next- Generation Trunk Line Options	Ka-band	TRL 6	3 m	200 W	34 m DSN BWG antenna	5 Mb/s
		TRL 3-4	5 m	1 kW	34 m DSN BWG antenna	70 Mb/s
	Optical (1550 nm)	TRL 6 (DSOC; to fly on 2023 Psyche Discovery Mission	22 cm	4 W	5 m ground telescope	1 Mb/s
		TRL 3	50 cm	50 W	12 m ground telescope	100 Mb/s

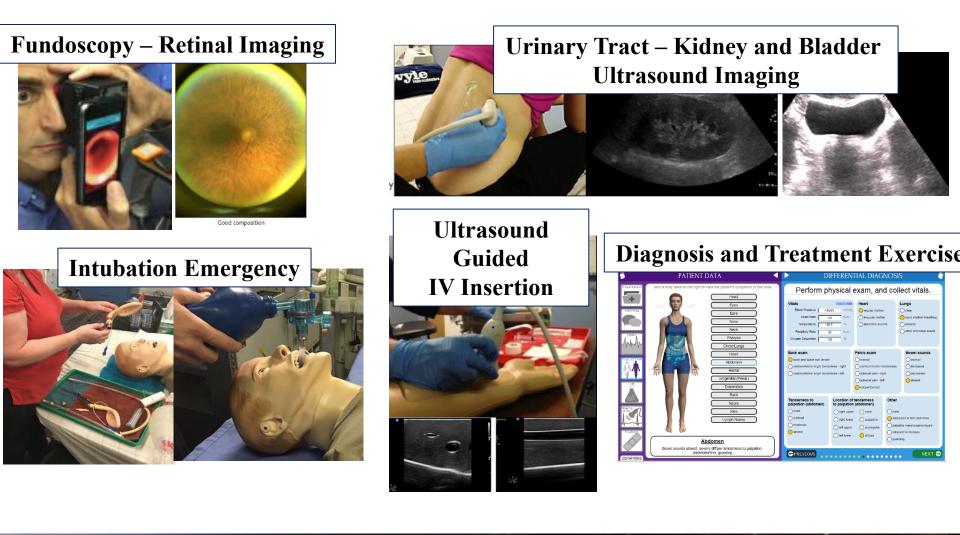
Table 1. High-Performance Mars-Earth Trunk Line Capability

Can we replace the doctor?

- Full Artificial Intelligence
- Integrative Health and Performance Prediction
- Condition Specific Guidance
- Differential Diagnosis Generation
- Automated Image/Data Analysis
- Knowledge Support/Known Algorithm Provision
- Preventive Care Strategies



Autonomy - COMfORT



Fundoscopy Module



TAKING A GOOD IMAGE: COMPOSITION

Tips for good composition:

To move the optic disc down the subject needs to look up.

To move the optic disc right the subject needs to look right.

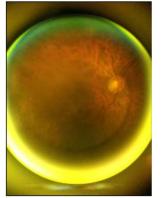
In a good composition the optic disc is centered.



Good composition

Bad composition


In poor composition, the optic disc is not centered or not visible.



Bad composition Optic disc is too far right



Bad composition Optic disc is too low

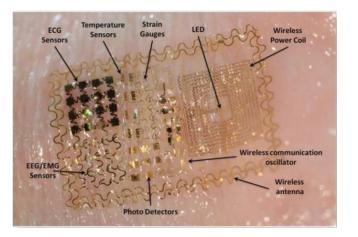


Medical Technology Development





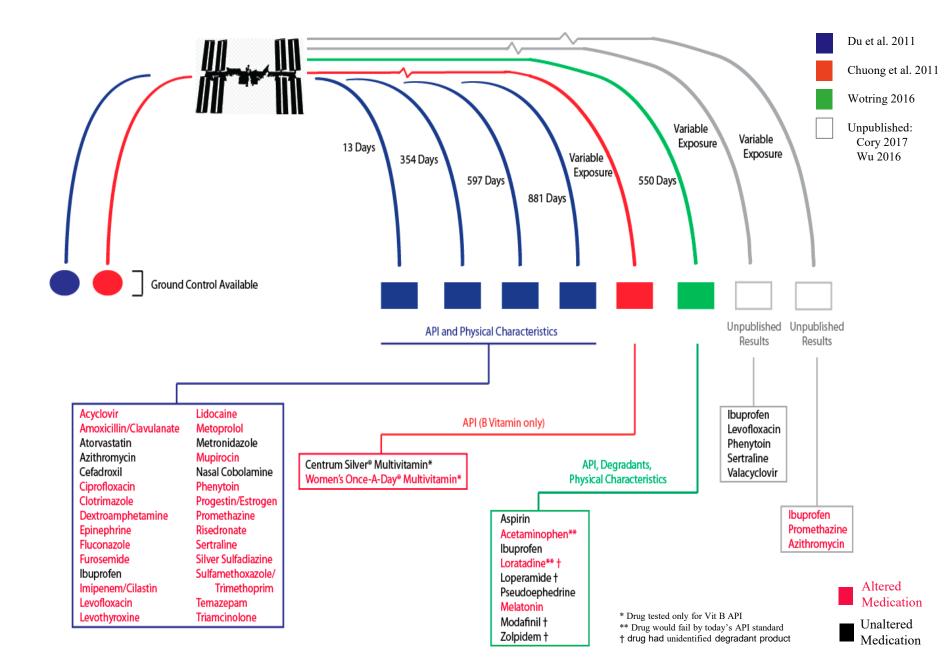
FUS moving stone in ER patient



SEEQ Mobile Cardiac Telemetry System: Medtronic




PHARMACY



Other Topics within In-Flight Medical Conditions

- Imaging
- Rehabilitation
- Lab Analysis
- Biomonitoring and Wearables
- Personalized Medicine
- Renal Stones

Safe Passage

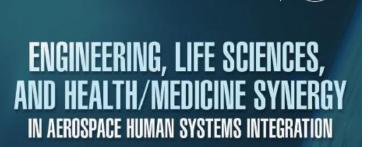


- From Conclusion 6:
- "The human being must be integrated into the space mission in the same way in which all other aspects of the mission are integrated."

Committee on Creating a Vision for Space Medicine During Travel Beyond Earth Orbit, Board on Health Sciences Policy and I. O. Medicine, *Safe Passage: Astronaut Care for Exploration Missions*, Institute of Medicine of the National Academies Press, 2001.

Rosetta Stone

National Aeronautics and Space Administration



THE ROSETTA STONE PROJECT



Edited by Richard S. Williams and Charles R. Doarn

Questions?



benjamin.easter@nasa.gov