

Experimental Design and Preliminary Analysis of a Mars CO₂ Rapid Cycle Adsorption Pump

Jared Berg Anthony Iannetti NASA Glenn Research Center

www.nasa.gov

Mars In-Situ Resource Utilization

- Use atmospheric CO₂ for propellant production
- Environment
 - 95% CO₂, 5% N₂, Ar, etc. at 5-9 Torr (~0.1 psia)
 - Day: 180-270 K
 - Night: 130-170 K



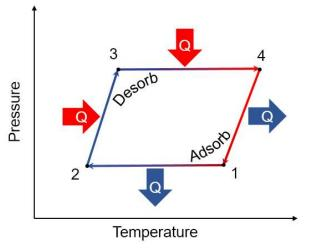
What are the options?

- Three ways to acquire Martian CO₂
 - Direct compression High energy, lots of moving parts
 - Cryofreezer Low temperatures, cycle limitations
 - Adsorption High mass, rate limited
- Adsorption can be reliable, utilize waste heat and environmental heat sinks

What is adsorption?

- Sorbents are microporous
- Certain gas species "stick" to surface
- Change temperature and pressure to adsorb or desorb CO₂
- Control flow in / out of a fixed volume yields a pump (batch process)





National Aeronautics and Space Administration

"Rapid" Cycling Advantages

- Original Mars adsorption concepts cycled over whole day
 - Leverages diurnal temperature variation
 - But: still requires active mechanisms for heating and cooling
- Rapid (~minutes-hours) cycling could reduce mass by more effectively utilizing sorbent mass

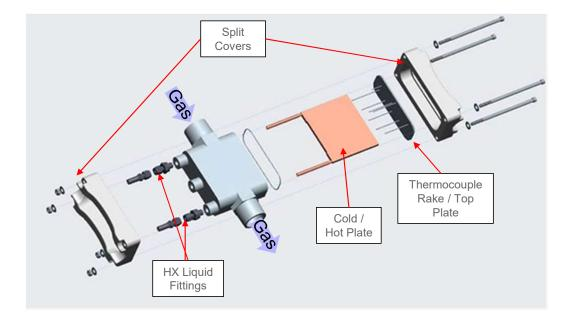
Rapid Cycling Challenges

- Heat transfer in sorbent mass (low conductivity, packed bed pellet contact)
- Mass transfer (CO₂ and inert gases must be moved in and out)
- Parasitic thermal masses (plumbing, valves, heat exchangers)
- Source of heating and cooling

6


RCAP Test Article

- Central heat exchanger plate, liquid (FC-770 Fluorinert)
- Flow-through design
- Designed to gather data for heat transfer modeling
 - Simple "plane wall" geometry
 - Flexible sorbent bed thickness
 - Bed instrumented with thermocouples









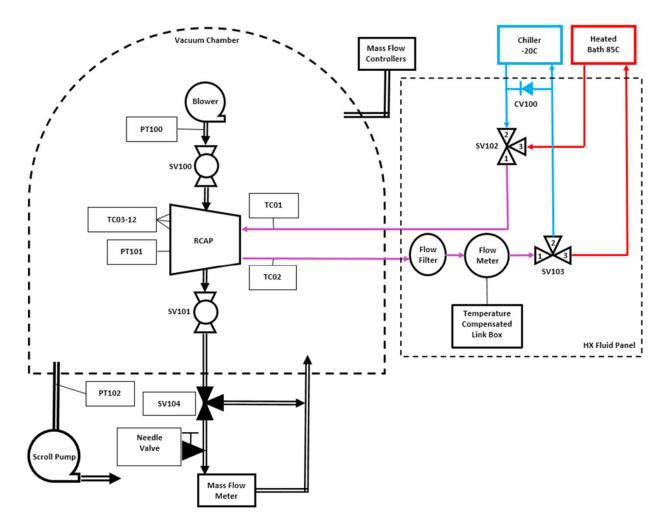





Experimental Design and Preliminary Analysis of a Mars CO₂ Rapid Cycle Adsorption Pump 8

Test Setup

- Chamber atmosphere managed by pressure controller upstream of scroll pump
- Hot / cold heat exchange liquid switched by 3-way valves
- Pump output routed to mass flow meter or back to chamber



National Aeronautics and Space Administration

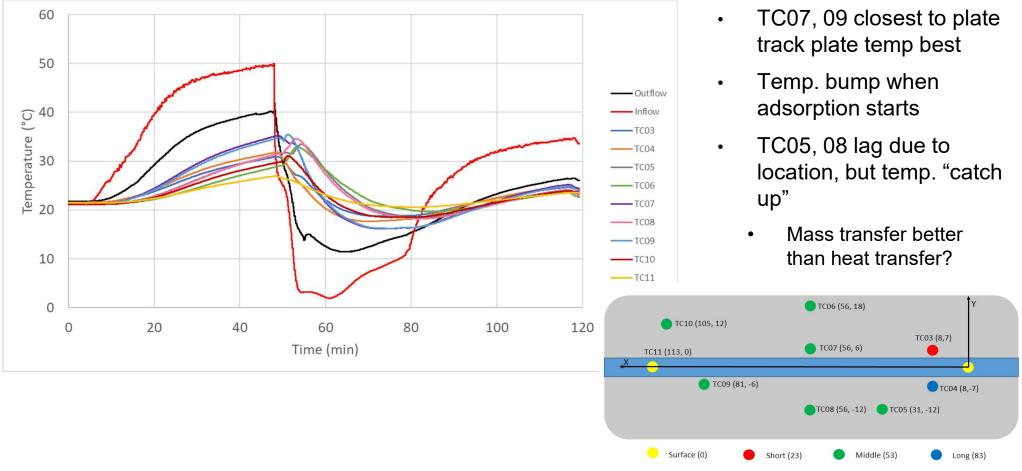


Experimental Design and Preliminary Analysis of a Mars CO₂ Rapid Cycle Adsorption Pump 10

Test Parameters

- Sorbent bed thickness
 - Heat transfer in packed bed, sorbent utilization
- Sorbent pellet size
 - Heat transfer, mass transport, packing efficiency
- Atmosphere
 - Pure CO₂ vs Mars simulated Residual gas effects

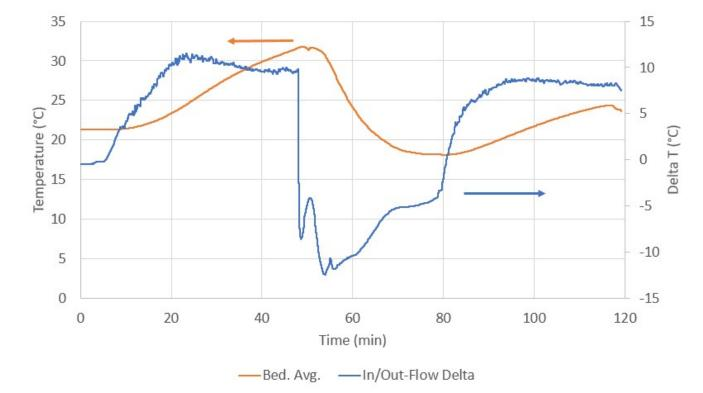
Large bed, large pellet, 30 minute hot / cold, CO₂



Experimental Design and Preliminary Analysis of a Mars CO₂ Rapid Cycle Adsorption Pump 12

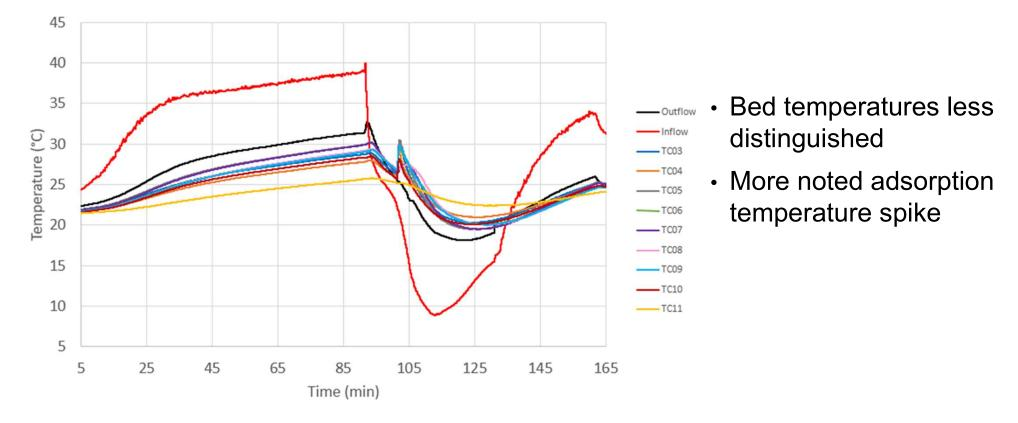
Average bed temperature, HX plate inflow / outflow

- Overall bed temperature swing only 5-6° C
- ~10° C temperature delta across plate
- Bad chiller performance

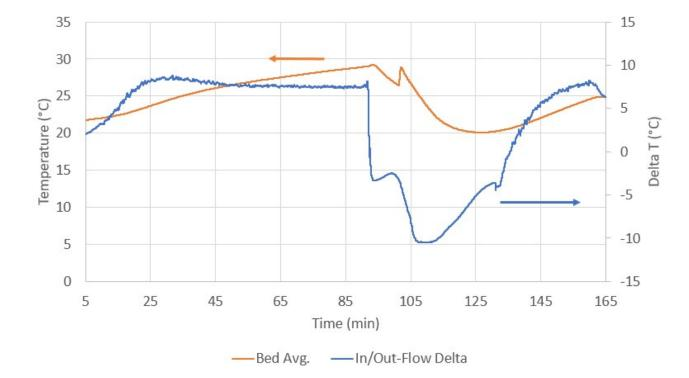


National Aeronautics and Space Administration

Small bed, medium pellet, 30 minute hot / cold, CO₂



Average bed temperature, HX plate inflow / outflow



- Bed temperature more affected by adsorption start
- Similar delta T across inflow / outflow
 - Plate / flowrate limited?

National Aeronautics and Space Administration

Tentative observations

- Heat transfer is even more challenging than anticipated
- Driving temperatures are critical and related to architecture choices
- Heat exchanger geometry may help, but has issues
- Trade of heat exchanger mass vs. bed mass, vs. average bed temperature

Forward Work

- Improve test setup
 - Correct poor chiller performance
 - Better pumps
- Complete test matrix
 - Full bed / pellet size comparison
 - Mars gas comparison
- Two-stage
- Full modeling

