## Supplementary Data for "Arctic Warming in Response to Regional Aerosol Emissions Reductions"

Michael Previdi<sup>1\*</sup>, Jean-François Lamarque<sup>2</sup>, Arlene M. Fiore<sup>1,3,4</sup>, Daniel M. Westervelt<sup>1,5</sup>, Drew T. Shindell<sup>6</sup>, Gustavo Correa<sup>1</sup>, and Gregory Faluvegi<sup>5,7</sup>

 <sup>1</sup>Lamont-Doherty Earth Observatory of Columbia University, Palisades, NY, USA
<sup>2</sup>National Center for Atmospheric Research, Boulder, CO, USA
<sup>3</sup>Department of Earth and Environmental Sciences, Columbia University, New York, NY, USA
<sup>4</sup>Department of Earth, Atmospheric, and Planetary Sciences, Massachusetts Institute of Technology, Cambridge, MA, USA
<sup>5</sup>NASA Goddard Institute for Space Studies, New York, NY, USA
<sup>6</sup>Nicholas School of the Environment, Duke University, Durham, NC, USA

<sup>7</sup>Center for Climate Systems Research, Columbia University, New York, NY, USA

\*Correspondence to <u>mprevidi@ldeo.columbia.edu</u>

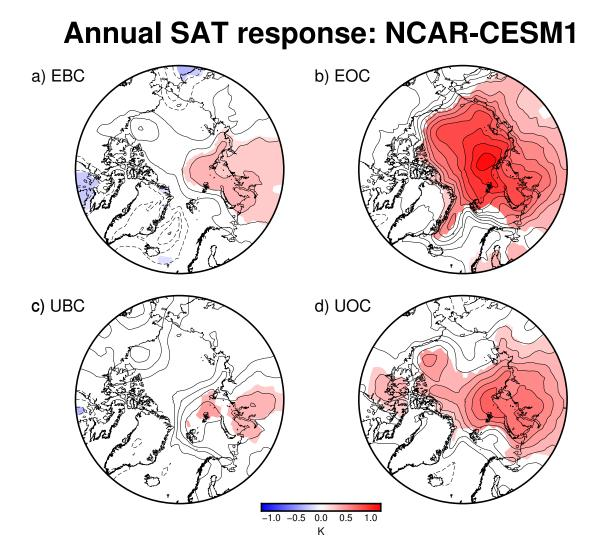


Figure S1. As in Figure 2, but for the additional experiments with NCAR-CESM1.

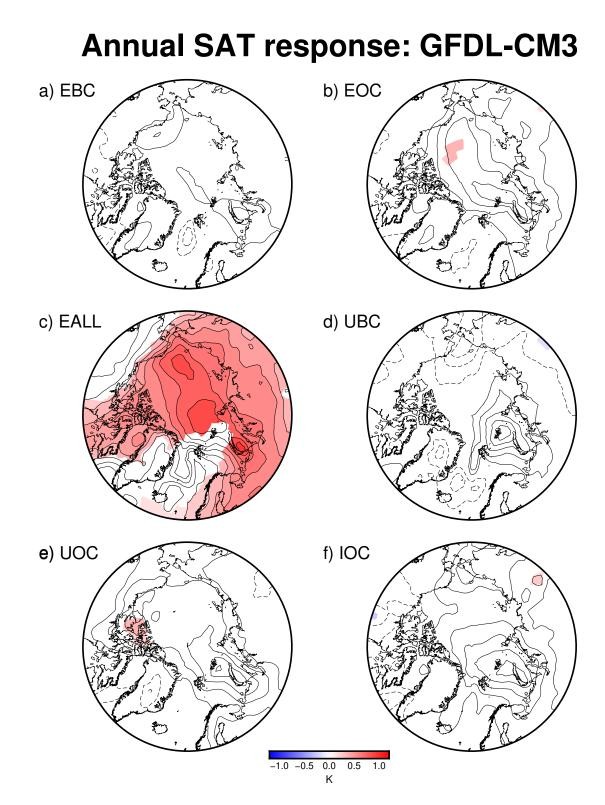


Figure S2. As in Figure 2, but for the additional experiments with GFDL-CM3.

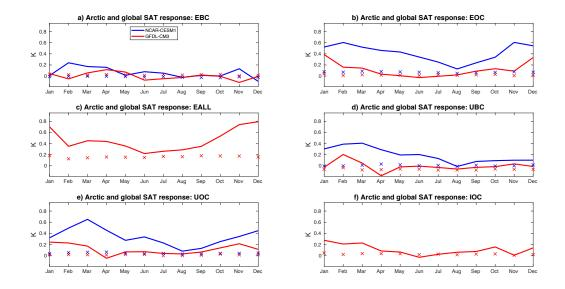


Figure S3. As in Figure 5, but for the additional experiments with NCAR-CESM1 and GFDL-CM3.